1883-4.

NEW SOUTH WALES.

## VOTES

AND

### **PROCEEDINGS**

OF THE

## LEGISLATIVE ASSEMBLY

DURING THE SESSION

OF

1883-4,

WITH THE VARIOUS DOCUMENTS CONNECTED THEREWITH.

IN ELEVEN VOLUMES. VOL. VIII.

SYDNEY:

THOMAS RICHARDS, GOVERNMENT PRINTER, PHILLIP-STREET.

1884.

### 1883-4.

### LEGISLATIVE ASSEMBLY. NEW SOUTH WALES.

# VOTES AND PROCEEDINGS.

**SESSION** 1883–4.

IN ELEVEN VOLUMES.

### TABLE OF CONTENTS.

			VOL.	VIII.			•				
Title-page.		ý									
Table of Contents.	•		•		•				,		
Index.	•	•			•					1	AGE
STATISTICS—	2										
Census of 1881	••• , •••	•••	• • ,•		. •••	•••	•••	•••	•••	•••	1
Statistical Regis	ster for 1882	•••		•••	••• (		٠	•••	•••	•••	175
Ditto	1883	•••	•••	•••	•••		•••	•••	•••		537
Vital Statistics-	-Twenty-seventh	Annua	l Repor	rt		8-0,0	•••	•••	•••	•••	909
Ditto -	-Twenty-eighth	di	tţo	• • •		•••	•••		•.••	• • •	969

# LEGISLATIVE ASSEMBLY. $\begin{tabular}{llll} N \ E \ W & S \ O \ U \ T \ H & W \ A \ L \ E \ S. \end{tabular}$

## INDEX

TO THE

## VOTES AND PROCEEDINGS

AND

## PAPERS LAID UPON THE TABLE

DURING THE SESSION

1883-4.

### ELEVEN VOLUMES.

references to the votes and proceedings, vol. 1—session 1883-4.		PAPERS.
	VOL.	PAGE.
<u> </u>		
$oldsymbol{A}$		
BATTOIRS, GLEBE ISLAND:		1
Motion made (Mr. Griffiths) in favour of provision for slaughtering stock in event of closing of,		
and negatived, 211: BBOTT, THE HON. JOSEPH PALMER:—		ļ
Privilege:—		` ,
Motion made (Mr. A. G. Taylor) that it be referred to the Committee of Elections and Qualifica-		
tions to inquire into and report whether The Hon. Joseph Palmer Abbott, Member for Gunnedah, was at the date of his election for Gunnedah capable of being so elected, on		
the ground that he then held an office of profit under the Crown, and that the Proclamation	l	
qualifying the Secretary for Mines for election to the Legislative Assembly was the sixth		
of such Proclamations made by His Excellency the Governor under the provisions of the 18th section of the Constitution Act, which legalizes only five such Proclamations, and		ļ
negatived, 191.		
ABERGELDIE" (See "IMMIGRATION.")	٠.	
BORIGINES:— Report of Board, laid on Table, 368	. 11	939
.CCOUNTS, PUBLIC (See "FINANCE.")		. 555
CTIONS FOR TRESPASS BILL (See "LIMITATION OF ACTIONS FOR TRESPASS BILL.")		
DAMS, MR. P. F., SURVEYOR-GENERAL:—	.3	313
Copy of letter recommending appointment of, as a Licensed Surveyor, laid on Table, 200		010
DDITIONAL CONDITIONAL PURCHASES DECLARATORY BILL:—	1	ļ. ·
Standing Orders suspended 586, read 1°, 588; read 2°, committed, reported with an amendment		
and report adopted, 592; read 3° and Message to Council, 594; returned without amendment 617; assent reported, 623.		
ADDITIONAL ESTIMATES (See "FINANCE.")		-
DDITIONAL LOAN ESTIMATE (See "FINANCE.")	,	
.DDRESS:— IN REPLY TO GOVERNOR'S OPENING SPEECH:—		
Select Committee appointed to prepare, 4; brought up, read by Clerk, and adopted, 5; presented	ı	
to Governor, and Speaker reports answer, 7.	1	1.
OF CONDOLENCE WITH HER MAJESTY THE QUEEN, ON THE DEATH OF PRINCE LEOPOLD:— Motion made (Mr. Stuart) for Select Committee to prepare, read by Clerk, and passed, 383		-
presented to Governor by Speaker, and replied to, 385; Speaker informs House of receipt	<u>'</u>	
of, by the Secretary of State, 515.	}	} .

REFERENCES TO THE VOTES AND PROCREDINGS, VOL. 1—SESSION 1883-4.		PAPERS.
	VOL.	PAGE.
<b>A</b>		
A DDDGGGG (ND oppose		
DDRESSES AND ORDERS:— Registers of	1	1085
DJOURNMENT:— OF THE HOUSE:—		
Motion made for and negatived, 3, 14, 34, 61, 66, 94, 108, 127, 135, 151, 159, 163, 169, 201, 223, 228, 240, 259, 285, 298, 299, 305, 310, 319, 330, 386, 418, 420, 434, 444, 448, 457, 465, 468, 471, 474, 479, 486, 491, 507, 511, 519, 522, 523, 547, 624, 646, 649, 675, 679, 701, 705, 708, 731, 768, 776, 784, 794.		
Motion made for, and passed, 41, 147, 267, 310, 325, 344, 371, 378, 479, 500, 513, 552, 620, 631, 643, 655, 671, 731.  Motion made for, and House counted out, 157, 281, 425.		
Motion made for, and House continued to sit until next sitting day (Crown Lands Bill), 170, 647. Motion made for, and withdrawn, 180, 472, 507, 559, 631, 643, 655, 671, 698. Motion made for, and no Tellers for the Ayes, 575.	•	
SPECIAL:—75, 83, 192, 395, 439, 631, 662, 686, 691, 788, 801, until 1 30 p.m. 805. FOR WANT OF A QUORUM:—		
Before commencement of business, 85, 379, 667. After commencement of business, 157, 281, 331, 360, 396, 425, 458, 487, 533, 588, 659, 676, 683, 686, 698, 701, 711, 717, 791.  DMINISTRATION OF JUSTICE:—		
THE CASE OF MRS. DAY:—  Motion made (Mr. A. G. Taylor) for copies of informations in incitement of prosecution of Mrs.  Day for perjury, 14; Return to Address laid on Table, 151  ME. MOORE, DIRECTOR OF BOTANIC GARDENS:—	6	. 1121
Motion made (Mr. Abigail) for copies of papers, &c., having reference to the decision of Mr. Marsh in case of, which was reversed by the Colonial Secretary, 27; Return to Address laid on Table, 27	11	• 749
Dunlop v. Moore:—  Motion made (Mr. Abigail) condemnatory of action of Colonial Secretary in case of, and withdrawn, 287.  Dulhunty v. Mostyn:—		, 20
Motion made (Mr. A. G. Taylor) for a copy of the information in the case of, 40; Return to Address, laid on Table, 73	6	1093
Motion made (Mr. Vaughn) for Select Committee to inquire into, arising out of the action Pearson v. Stevens, 70; Report brought up, 429	3	733
Return to Address, laid on Table, 73	-	1171
Motion made (Mr. Merriman) for copies of Depositions in case of, 94; Return to Address, laid on Table, 99		1095
MR. G. F. Cook:—  Motion made (Mr. A. G. Taylor) for copies of letters, &c., connected with his appointment to, and		1103
CASE OF DANIEL RYAN:— Papers connected with, laid on Table, 294 ALLOWANCE TO WITNESSES ATTENDING CRIMINAL TRIALS:—		1123
Motion made (Mr. Tarrant) for copies of correspondence, &c., respecting proposal to amend Schedule of, 357; Return to Order laid on Table, 392  M'NEVIN v. LOUISA BRADFORD:—	6	1143
Motion made (Dr. Ross) for copies of informations, &c., having reference to the case of, at Molong, 389; Return to Address laid on Table, 491		1107
Return to Address laid on Table, 700		1111
643; Motion rescinded, 742.  BRETTNALL BROTHERS:—  Motion made (Mr. Fremlin) for copies of correspondence between, and the Department of Justice, 646; Return to Address laid on Table, 700		1159
EDWARD ANDERSEN:—  Motion made (Mr. Hammond) for copies of depositions, &c., in case of, who was flogged, 649; Return to Address laid on Table, 662; Supplementary Return laid on Table, 700		ļ127, 113
Correspondence laid on Table, 674		1139
Return respecting prosecutions under, laid on Table, 781  VALOREM DUTIES (See "CUSTOMS.")  REEMENTS VALIDATING ACT AMENDMENT BILL:  Motion made (Mr. Fletcher) for leave to bring in, and read 1° 20; motion for 2° negatived 103.	11	977
Order of the Day discharged, and Bill withdrawn, 103.  **RICULTURAL PRODUCE:—  * Petition from Molong in favour of duty on imported, presented, 645  **BERT DISTRICT (See "MINERALS AND MINING")	7	585
MLLANSHAW" (See "IMMIGRATION.")  MOR, W. W., ESQ., J.P.:—  Motion made (Mr. Abigail) for copies of papers. &c., having reference to the case of in con-	}	
nection with the Licensing Bench at Grenfell, 678.  MOS & CO. (See "RAILWAYS.")  MSTERDAM INTERNATIONAL EXHIBITION, 1883:—  Report of Secretary laid on Table, 751		

REFERENCES TO THE VOTES AND PROCEEDINGS, VOL. 1—SESSION 1883-4.	. 1	APERS.
	VOL.	PAGE.
Δ .		•
A		
ATOMY:—		-
Motion made (Mr. Poole) for copies of reports and letters respecting school for study of, 474;	11	947
Return to Order laid on Table, 546		011
NANDALE BRIDGE (See "BRIDGES.")		
SWERS AND QUESTIONS:— Sessional Order passed, 11.	ļ	•
PELLATE JURISDICTION BILL (See "SUPREME COURT APPELLATE JURISDICTION	·	
BILL.") PRAISEMENT OF RUNS (See "RUNS.")		
PRAISEMENT OF TOWN LOTS, TEMORA (See "TEMORA.")		
PROPRIATION BILL:— Brought in and read 1°, 764; Motion made for 2° and debate adjourned, 774; read 2°, 785;		
committed, reported without amendment, report adopted, read 3°, and sent to Council, 786;		
returned without amendment, 801; assented to in Council Chamber, 809.		
RALUEN GOLD-FIELD (See "GOLD-FIELDS.") MIDALE POLICE COURT RECORDS (See "POLICE.")		
RMIDALE GAS COMPANY'S INCORPORATION BILL:—	. [	•
Petition presented (Mr. Sydney Smith) for leave to bring in, 210; leave given, and read 1°, 214; referred to Select Committee, 219; Report brought up, 286, Order of the Day postponed,		
316: 349, 365, 404, 415, 445, read 2°, committed, reported without amendment, and report		
adopted, 458; read 3° and sent to Council, 461; returned with an amendment, 499; Order of the Day postponed, 507; amendments agreed to, and Message to Council, 523; assent re-		
ported, 567	IJ	
RMIDALE (See "RAILWAYS.") RMSTRONG, CAPTAIN:—	$  \cdot  $	
Papers relating to the case of, laid on Table by Sir John Robertson, 108		76'
Motion made (Mr. Levien) for adoption of Report of Select Committee (Session 1883), and debate adjourned, 109, 181; resumed, 193; motion amended and agreed to, 194.	} 11	
Petition from respecting his removal from Lord Howe Island, presented, 245		77
Motion made (Mr. Day) to refer petition presented on 5th February, 1884, to Select Committee,		77
444, papers referred to Committee, 491; Report brought up, 639		
Amended Regulations laid on Table 9	7	125
Motion made (Mr. Burdekin) for copies of papers and plans connected with, and proposed alteration, 640.		i
Return respecting temporary, laid on Table, 658.	7	126
RT GALLERY AND NEW PUBLIC LIBRARY:— Motion made (Mr. Copeland) respecting exhibition of plans and drawings of, in the Parliamentary	`.	
Library, 499: Return to Order laid on Table (as an exhibit only), 539.	i l	l
Motion made (Mr. Copeland) in favour of erection of at top of King street, and House counted out, 701; Motion again made, and amendment carried in favour of erection of		
in the Domain, 708.		l
RTESIAN WELLS (See "WELLS, ARTESIAN.") RTILLERY FORCE, PERMANENT:		
BABRACK CANTEEN ACCOUNTS:—		
Motion made (Mr. McElhone) for copies of, and minutes respecting, and withdrawn, 110.  EXAMINATION OF SUBALTERNS IN:—		
Return to Address (Session 1883), laid on Table, 135	ا (را	32
Gunner Barrett:— Motion made (Mr. A. G. Taylor) for copies of evidence, minutes, &c., connected with the trial by		
Court-martial of, 151; Return to Address laid on Table, 196		38
COURT-MARTIAL, DESERTIONS, &c.:— Return respecting, laid on Table, 178		40
Do do 594		. 40
NEW SOUTH WALES:— Motion made (Mr. A. G. Taylor) for return detailing particulars of Courts-martial, with the list		
of sentences awarded, 180; Return to Address, laid on Table, 266		39
DISBANDING AND ABOLITION OF:— Motion made (Mr. Buchanan) in favour of, and negatived, 429.	$\begin{vmatrix} 1 & 6 \end{vmatrix}$	l .
REPORT AND RETURN OF :-	i	
Laid on Table, 506 Appointment to the vacant Captaincy:—		45
Papers respecting, laid on Table, 539		41
PERMANENT AND VOLUNTEER FORCES:—  Motion made (Mr. Slattery) for copies of annual reports and returns not already printed, 588:		
Return to Address, laid on Table, 662		42
WILLIAM JACKSON:— Petition from, respecting re-engagement of in, presented and read by Clerk, 781	/ I	41
RE-ENGAGEMENT OF NON-COMMISSIONED OFFICERS -		
Correspondence in reference to, laid on Table, 794	μ	40
ASSAYE'' (See "IMMIGRATION.") SSEMBLY:—		,
Proclamation opening Session, 1.		
Opening Speech, 3. Prorogation Speech, 810.		
Clerk reads Proclamation, 1.		
Clerk reads Address in Reply to Governor's Opening Speech, 5. Clerk reads Deputy Speaker's Commission, 13.	'	
Clerk lays on Table Proceedings and Evidence taken before Select Committee, 21.	/	ĺ
CD 1 24 C D1 14 C D1 15 C D D1 C D D1 D		
Clerk swears Members of Committee of Elections and Qualifications, 54, 61, 74, 82, 94, 421, 474, 627. Clerk reads Petitions, 69, 108, 130, 142, 157, 162, 196, 208, 227, 228, 255, 256, 266, 285, 291, 319.		•
Clerk swears Members of Committee of Elections and Qualifications, 54, 61, 74, 82, 94, 421, 474, 627. Clerk reads Petitions, 69, 108, 130, 142, 157, 162, 196, 208, 227, 228, 255, 256, 266, 285, 291, 319 385, 402, 422, 425, 470, 491 (2), 511, 562, 567, 575, 578, 591, 623, 674, 678 (2), 686, 688, 707		ļ
Clerk swears Members of Committee of Elections and Qualifications, 54, 61, 74, 82, 94, 421, 474, 627. Clerk reads Petitions, 69, 108, 130, 142, 157, 162, 196, 208, 227, 228, 255, 256, 266, 285, 291, 319 385, 402, 422, 425, 470, 491 (2), 511, 562, 567, 575, 578, 591, 623, 674, 678 (2), 686, 688, 707 716, 747, 756, 768, 781 (2).		
Clerk swears Members of Committee of Elections and Qualifications, 54, 61, 74, 82, 94, 421, 474, 627. Clerk reads Petitions, 69, 108, 130, 142, 157, 162, 196, 208, 227, 228, 255, 256, 266, 285, 291, 319 385, 402, 422, 425, 470, 491 (2), 511, 562, 567, 575, 578, 591, 623, 674, 678 (2), 686, 688, 707	-	·

PAPERS.

PAGE.

REFERENCES TO THE VOTES AND PROCEEDINGS, VOL. 1—SESSION 1883-4.	·.}
	AOT
<b>A</b>	
SEMBLY (continued) :—	
Clerk reads order of leave to bring in bill, 257, 617.	
Clerk reads Message withdrawing Estimates for 1884, 292.  Clerk informs House of absence of Speaker, 339, 459, 473, 477, 481, 485, 573, 577, 583, 587, 58	20
593, 597, 601, 650, 729.	,,
Clerk reads Address of Condolence with Her Majesty on the death of Prince Leopold, 383.	
Clerk reads report of Select Committee on the case of Mr. J. H. Handsaker, 419. Clerk reads report of Select Committee on Victorian Coal-mining Company's Bill, 425.	
Clerk reads papers in Mr. L. Buchanan's case, 499.	
Clerk reads writ served by Mr. A. G. Taylor, on the Speaker, 531. Clerk reads writ served by Mr. A. G. Taylor, on the Sergeant-at-Arms, 535.	.
Clerk reads writ served by Mr. A. G. Taylor, on the Chairman of Committees, 543.	
Clerk amends return on writ from "David Ryre" to "David Ryrie," 624.  Speaker reports issue and return of Writ 1 (2), 269.	
Speaker reads Governor's Opening Speech, 3.	
Speaker reports answer to Address in reply, 7.  Speaker lays papers on Table, 2, 13, 235, 261, 327, 641, 649, 657	2
Speaker lays Warrant of Elections and Qualifications Committee on Table, 23, 403, 462, 60	7:
reports maturity, 54, 421, 474, 627.	1
Speaker appoints first meeting of Elections and Qualifications Committee, 173. Speaker's rulings, 109, 180, 324, 336, 343 (2), 353, 536 (2), 748, 795.	
Speaker calls on business, after continuous sitting of House, on Crown Lands Bill, 170, 649.	
Speaker's remarks on breach of privilege by Mr. Wisdom, 240.  Speaker directs Clerk to read record in Votes respecting breach of privilege by Mr. Wisdom, 246	,
Speaker invites attention to amendments made by Council in the Constitution Act Amendments	nt
Bill, 257.  Speaker lays practice and regulations of various Assemblies and report of Select Committee	
House of Commons upon the Table, 261	2
Speaker lays Rules of Procedure adopted by the House of Commons upon the Table, 327	2
Speaker directs Sergeant-at-Arms to remove Mr. A. G. Taylor from the Chamber, 418, 422, 64 Speaker names Mr. A. G. Taylor, 408, 647,	
Speaker unavoidably absent, 339, 459, 473, 477, 481, 485, 573, 577, 583, 587, 589, 593, 597, 601, 65	0,
729. Speaker acquaints House that Clerk of the Parliaments had expunged certain paragraphs fro	m
Council's Message in reference to the Matrimonial Causes Act Amendment Bill. 529.	***
Speaker acquaints House that he had been served with a writ by Mr. A. G. Taylor, 531.  Speaker acquaints House that Sergeant-at-Arms had to communicate to House that he had been served with a writ by Mr. A. G. Taylor, 531.	
served with a writ by Mr. A. G. Taylor, 535.	
Speaker calls attention to character of amendments made by the Legislative Council in the Crow Lands Bill, 739.	m
Speaker presents Bills to Governor for Royal Assent in Council Chamber, 809.	
Chairman reports Point of Order from Committee of Ways and Means, 343.	]
Chairman reports that Mr. A. G. Taylor had been named by him, in Committee of Supply, 408. Chairman informs House that he had been served with a writ by Mr. A. G. Taylor, 543.	
Mr. Angus Cameron, Chairman of Committees, 12.	
Mr. Angus Cameron, Deputy Speaker, 339, 459, 473, 477, 481, 485, 573, 577, 583, 587, 583, 597, 601, 650, 729.	9,
Mr. Angus Cameron, complains of certain language addressed to him by Mr. Fremlin, 638.	j
Mr. John Lackey, as Deputy Chairman, 309. Mr. John F. Burns, as Deputy Chairman, 348, 474, 479, 483, 486.	-
Mr. Louis F. Heydon, as Deputy Chairman, 575, 577, 583, 587, 589, 593, 597, 601.	
Deputy Speaker's Commission, 13.  Members sworn, 1(2), 269, 311, 411, 436, 493, 589, 623.	
Usher of Black Rod delivers Message from Governor, 2, 809.	
Pro formå Bill read 1°, 3. Opening Speech, 3.	
Address in reply, 4, 5, 7.	-
Ministerial Statements, 9, 204, 239, 439.	
Standing Order rescinded—Exclusion of Strangers, 689. Sessional Orders passed, 9, 10, 11 (10), 12 (4), 113, 178, 314, 413, 457, 539, 689.	-
Fridays Sittings, 10, 113, 314, 413, 803.	
Tuesdays Sittings, 113, 178, 457.  Precedence of Government business after seven on Tuesdays and Fridays, 113.	
Instruction to Standing Orders Committee, 12.	
No Tellers on Division, 15, 180, 247, 296, 336, 419, 429, 499, 575, 654. Leave of absence to Mr. William Clarke, 20, 120.	
Leave of absence to Sir Henry Parkes, 201.	
Leave of absence to Mr. Alexander Ryrie, 382. Leave of absence to Mr. John Thomas Gannon, 382.	
Leave of absence to Mr. Edward Combes, 506.	.].
Leave of absence to Mr. Robert Butcher, 579.  Leave of absence to Mr. John Mitchell Purves, 630.	
Leave of absence to Mr. Richard Randolph Machattie, 643.	
Leave of Absence to Mr. Samuel William Gray, 705.	
Special Adjournment, 75, 83, 192, 395. 439, 631, 662, 686, 691, 788, 801 until 1.30 p.m., 805. No Quorum before commencement of business, 85, 379, 667.	
No Quorum after commencement of business, 157, 281, 331, 360, 396, 425, 458, 487, 533, 588, 659	9,
676, 683, 686, 698, 701, 711, 717, 791.  No Quorum reported from Committee of the Whole, 121, 208.	
Sittings after midnight, 94, 114, 127, 135, 143, 152, 163, 169, 172, 179, 187, 193, 201, 215, 233	3,
257, 273, 287, 292, 316, 326, 325, 331, 336, 343, 354, 357, 371, 378, 386, 390, 399, 404, 408, 420, 436, 439, 450, 454, 466, 468, 472, 475, 479, 483, 492, 495, 500, 503, 507, 513, 519, 528	3,
540, 547, 552, 559, 562, 568, 576, 586, 592, 594, 599, 606, 614, 618, 635, 643, 647, 650, 653	3,
• 679, 706, 731, 748, 752, 753, 759, 770, 773, 776, 782, 785, 796, 805.  Points of Order, 109, 180, 324, 336, 343 (2), 353, 536 (2), 748, 795.	
Ballot for Select Committee, 114.	
Suspension of Standing Orders, 186, 208, 230, 261, 294, 363, 413, 464, 539, 586, 609, 662, 704, 721, 895	5.
Member of Council as a Witness before Select Committee, 208, 219.  Members of Assembly as witnesses before Select Committee, 369, 466, 694.	1.
Orders of the Day discharged, 55, 103, 343, 415 (3), 446, 529, 570, 588, 617, 647, 649, 683, 692, 697 (2)	ا اور

REFERENCES TO THE VOTES AND PROCEEDINGS, VOL. 1—SESSION 1883-4.	-	PAPERS.
	VOL.	PAGE.
A		
BANN" (See "IMMIGRATION.")		
ARRACK CANTEEN ACCOUNTS:—		
Motion made (Mr. McElhone) for copies of, and minutes respecting, and withdrawn, 110.	] !	
ARRETT, GUNNER (See "ARTILLERY.") ARTON, THE HONORABLE EDMUND (See "PRIVILEGE.")		
ATHURST, PUBLIC EXPENDITURE IN CITY OF :		
Motion made (Mr. Dalton) for return showing particulars of, 157; Return to Order laid on Table		l
809 ATHURST PRESBYTERIAN CHURCH GRANT RESUMPTION BILL:—	11	643
Message No. 29, 363; motion made (Mr. Abbott) for Committee of the Whole, 369. House in		
Committee, and Resolution agreed to, 377; read 1°, 377; read 2°, committed, reported with	1	i •
out amendment, and report adopted, 390; read 3°, and sent to Council, 392; returned without amendment, 439; assent reported, 471	11	737
ATHURST PUBLIC SCHOOL (See "EDUCATION.")	**	701
CER, SPIRITS, AND WINE (See "SPIRITS, WINE, AND BEER.")		
BELGRAVÍA" (See "IMMIGRATION.")  ERMAGUI (See "YOUNG, MR. LAMONT, AND PARTY," also "GRAY, ALEXANDER.")		
Idas :		
Withdrawn, 55, 103, 343, 425, 446, 570, 617, 647, 683, 692, 697.	.	
Laid aside, 257. Recommitted, 262, 336, 343, 462, 507, 610.		
Registers of	1	1083
ACK ROD (See "USHER OF THE BLACK ROD.")	-	10,00
ACK, MR. JOHN (See "MONK-WEARMOUTH COLLIERY RAILWAY BILL.") ACKMAN AND STOBO, MESSRS. (See "CROWN LANDS.")		
ANDFORD PROPRIETARY SCHOOL BILL:—		
Petition presented (Mr. Burns), for leave to bring in, 478; leave given, 483; read 1°, 486; re-		
ferred to Select Committee, 606. AXLAND, MISS LOUISA AUSTRALIA:—		
Petition from, praying for a grant of the Newington Estate in recognition of the services randomed		
to the Colony by her late father, presented, 79	11	849
UE BOOK:— For 1882; laid on Table, 2		` -
For 1883; do 751	7 7	1 259
DARD OF HEALTH:	[ · · · ]	200
Return to Order (Session, 1883), laid on Table, 2	11	945
GGABRI (See "RAILWAYS.") PILERS INSPECTION BILL (See "LAND BOILERS INSPECTION BILL.")		
OOROWA ROMAN CATHOLIC CHURCH LAND SALE BILL:—	.	
Petition presented (Mr. Fletcher) for leave to bring in, 218; leave given, and read 1°, 222; re-	1 1	
ferred to Select Committee, 228; Report brought up, 377; order of the Day postponed, 405, 416, 446, 487, 506; read 2°, committed, reported with an amendment, and report adopted,		
570; read 3° and sent to Council, 575; returned without amendment, 609; assent		
reported, 623 CRENORE (See "RAILWAYS.")	11	9
ROUGHS OF RANDWICK AND PADDINGTON BILL:—		
Petition presented (Mr. Burns) for leave to bring in, 135; leave given, and read 1°. 142; referred		
to Select Committee, 157; Message to Council requesting attendance of the Honorable Charles		
Moore as witness, 208; Message giving leave, 219; Report brought up, 320; read 2°, committed, reported without amendment, and report adopted, 392; read 3°, and sent to Council.		
399; returned without amendment, 436; assent reported, 471	11	15
Petition from Randwick in favour of, presented, 185	11	<b>2</b> 5
TANIC GARDENS (See "MOORE, MR., DIRECTOR OF BOTANIC GARDENS.") DWRAL (See "RAILWAYS.")	,	
ADFORD, LOUISA (See "ADMINISTRATION OF JUSTICE.")		
ANDS:—  Reports for 1992 and 1992 of Durants of Mines Translation with his arm The Control of Mines Translation wi		<u> </u>
Reports for 1882 and 1883 of Branch of Mines Department, laid on Table, 66, 585	4.	707, 74
ENNING, CHARLOTTE (See "EDUCATION.")	, 1	
ETTNALL BROTHERS:—  Motion made (Ma Francis) for conice of communication between all the Decision of the conice of communication between all the Decision of the conice of	.	
Motion made (Mr. Fremlin), for copies of correspondence between, and the Department of Justice, 646. Return to Address laid on Table 700		1150
Justice, 646; Return to Address laid on Table, 700	6	1159
PUBLIC BRIDGES AND FERRIES:-		
Motion made (Mr. Wisdom), for return showing particulars of cost of, and revenue from, 83;  Return to Order laid on Table, 313		1105
HIGH-LEVEL BRIDGE ACROSS DARLING HARBOUR RAILWAY:	9	1107
Motion made (Mr. Merriman), for copies of letters, plans, &c., having reference to erection of, 103;	_	
Return to Order laid on Table, 532  Sportsman's Creek:—	5	989
Motion made (Mr. A. G. Taylor) for copies of correspondence, &c., respecting proposed site for.		
147; Return to Order laid on Table (not printed), 146.	- 1	
GLEBE ISLAND:— Motion made (Mr. Garrard) for abolition of tolls on, 286.	1	
Amount omitted for, from Estimates for 1884:—	İ	
Schedule showing, laid on Table, 313  NAMBUCCRA RIVER:—	)  ·	1013
MARIDUOUA INVER:—		
	1	
Motion made (Mr. R. B. Smith), for Committee of the Whole to consider resolution, 460;  Motion made that Mr. Deputy Speaker leave the Chair and House counted out 487. Odden		
Motion made (Mr. R. B. Smith), for Committee of the Whole to consider resolution, 460; Motion made that Mr. Deputy Speaker leave the Chair and House counted out, 487; Order of the Day restored, 499; Order of the Day postponed, 533, 620, 640, 658, 698, 739, 751, 781.	9	
Motion made (Mr. R. B. Smith), for Committee of the Whole to consider resolution, 460; Motion made that Mr. Deputy Speaker leave the Chair and House counted out, 487; Order of the Day restored, 499; Order of the Day postponed, 533, 620, 640, 658, 698, 739, 751, 781.  Annandale, over Johnstone's Creek:—	9	
Motion made (Mr. R. B. Smith), for Committee of the Whole to consider resolution, 460; Motion made that Mr. Deputy Speaker leave the Chair and House counted out, 487; Order of the Day restored, 499; Order of the Day postponed, 533, 620, 640, 658, 698, 739, 751, 781.  Annandale, over Johnstone's Creek:— Motion made (Mr. Gibbes), for copies of correspondence, &c., having reference to, 494; Return to Order laid on Table, 662	9	1101
Motion made (Mr. R. B. Smith), for Committee of the Whole to consider resolution, 460; Motion made that Mr. Deputy Speaker leave the Chair and House counted out, 487; Order of the Day restored, 499; Order of the Day postponed, 533, 620, 640, 658, 698, 739, 751, 781.  Annandle, over Johnstone's Creek:—  Motion made (Mr. Gibbes), for copies of correspondence, &c., having reference to, 494; Return to Order laid on Table, 662	9	1101
Motion made (Mr. R. B. Smith), for Committee of the Whole to consider resolution, 460; Motion made that Mr. Deputy Speaker leave the Chair and House counted out, 487; Order of the Day restored, 499; Order of the Day postponed, 533, 620, 640, 658, 698, 739, 751, 781.  Annandale, over Johnstone's Creek:— Motion made (Mr. Gibbes), for copies of correspondence, &c., having reference to, 494; Return to Order laid on Table, 662	9	1101 1069

	AND PROCEEDINGS, VOL. 1—SESSION 1883-4.		PAPERS.
	<u>_</u>	VOL.	PAGI
. •	В	•	
ROUGHTON VALE (See "FREE PU	BLIC LIBRARY.")		
ROWN, PATRICK (See "MINERALS ROWN'S CREEK MINE:—	1	•	
Notification of land resumed on road	to, laid on Table, 3OT, MESSRS. (See "CROWN LANDS.")	9	343
RYEN'S ESTATE LEASING BILL:—	<u>-</u>		
Petition presented (Mr. Proctor) for	r leave to bring in, 700; leave given, 705; read 1°, 705; 8; Report brought up, 722; Order of the Day postponed, 766;		٠,
read 2°, committed, reported wi	th an amendment, and report adopted, 790; read 3° and sent!	11	. 95
to Council, 795 : returned without UCHANAN, MR. L., CUSTOMS DEP.	out amendment, 805; assent reported, 808	11	27
Motion made (Mr. Buchanan), for c	opies of papers respecting proposed new appointment of, 494;	6	25
papers read by Clerk, 499; ord UDGET SPEECH (See "FINANCIAL	ered to be printed, 500	U	20
URDEKIN, MR. SYDNEY :—	·		
URNETT, MR., LATE LOCOMOTIVI	ney, in room of The Hon. G. H. Reid, 311.		
Motion made (Mr. McElhone) for c	opies of correspondence, &c., between, and Mr. Goodchap,	5	745
URNS, MR. JOHN F.:—	r. Burnett, 227; Return to Address, laid on Table, 232		, 10
Deputy Chairman of Committees, 34	8, 474, 479, 483, 486.		
URRAWANG (See "POLICE.")	ns and Qualifications Committee, 607, sworn, 627.		
USINESS DAYS:—	·		
Sessional Order passed, 9. USINESS OF THE HOUSE:—			
Sessional Order passed permitting to Day, 539.	he withdrawal or postponement of Notices and Orders of the		
USINESS OF THE SESSION:		7	- 001
Return	E CLOSE OF THE SESSION:—	1	821
Return	E CHOSE OF THE SESSION:—	1	813
UTCHER, MR. ROBERT:— Leave of absence to, 579.			
UTCHERS SHOPS (METROPOLITA)	N POLICE DISTRICT) SUNDAY CLOSING BILL:		
Motion made (Mr. O'Connor) for lean not regularly before the House	ave to bring in, and read 1°, 99; Speaker ruled that Bill was as it affected trade, and should have originated in Committee	•	
of the Whole, 180.			
			1
· '	AN POLICE DISTRICT) SUNDAY CLOSING BILL		
(No. 2):— Motion made (Mr. O'Connor) for Co	ommittee of the Whole, 186; House in Committee and reso-		
(No. 2):— Motion made (Mr. O'Connor) for Colution agreed to, 192; read 1°,	ommittee of the Whole, 186; House in Committee and reso- 194; read 2°, committed, reported with an amendment, and		
(No. 2):— Motion made (Mr. O'Connor) for Control lution agreed to, 192; read 1°, report adopted, 211; read 3°, an amendment agreed to, and mess	ommittee of the Whole, 186; House in Committee and reso- 194; read 2°, committed, reported with an amendment, and ad sent to Council, 214; returned with an amendment, 353; age to Council, 358; assent reported, 383.		
(No. 2):— Motion made (Mr. O'Connor) for Continuous agreed to, 192; read 1°, report adopted, 211; read 3°, as	ommittee of the Whole, 186; House in Committee and reso- 194; read 2°, committed, reported with an amendment, and ad sent to Council, 214; returned with an amendment, 353; age to Council, 358; assent reported, 383.		
(No. 2):— Motion made (Mr. O'Connor) for Colution agreed to, 192; read 1°, report adopted, 211; read 3°, as amendment agreed to, and mess UTTERLY, CATHERINE (See "RAILSY-LAWS:— LIALD ON TABLE:—	ommittee of the Whole, 186; House in Committee and reso-194; read 2°, committed, reported with an amendment, and all sent to Council, 214; returned with an amendment, 353; age to Council, 358; assent reported, 383.  LWAYS.")	9	977-9
(No. 2):— Motion made (Mr. O'Connor) for Clution agreed to, 192; read 1°, report adopted, 211; read 3°, an amendment agreed to, and mess UTTERLY, CATHERINE (See "RAILY-LAWS:— LAID ON TABLE:— Public Vehicles Regulation Act 2, 73 University of Sydney, 598	ommittee of the Whole, 186; House in Committee and reso- 194; read 2°, committed, reported with an amendment, and ad sent to Council, 214; returned with an amendment, 353; age to Council, 358; assent reported, 383. LWAYS.")	9 7	977-9 1197
(No. 2):— Motion made (Mr. O'Connor) for C. lution agreed to, 192; read 1°, report adopted, 211; read 3°, an amendment agreed to, and mess SUTTERLY, CATHERINE (See "RAIL SY-LAWS:— LAID ON TABLE:— Public Vehicles Regulation Act 2, 7°, University of Sydney, 598	committee of the Whole, 186; House in Committee and reso- 194; read 2°, committed, reported with an amendment, and ad sent to Council, 214; returned with an amendment, 353; age to Council, 358; assent reported, 383. LWAYS.")	97	
(No. 2):— Motion made (Mr. O'Connor) for Colution agreed to, 192; read 1°, report adopted, 211; read 3°, an amendment agreed to, and measuTTERLY, CATHERINE (See "RAIDY-LAWS:— LAID ON TABLE:— Public Vehicles Regulation Act 2, 7°, University of Sydney, 598	committee of the Whole, 186; House in Committee and reso- 194; read 2°, committed, reported with an amendment, and asent to Council, 214; returned with an amendment, 353; age to Council, 358; assent reported, 383.  LWAYS.")  19, 196, 250, 434, 578	97	1197 877 935 697, 8
(No. 2):—  Motion made (Mr. O'Connor) for Connor of the lution agreed to, 192; read 1°, report adopted, 211; read 3°, an amendment agreed to, and mess utterly, catherine (See "RAIJ V-LAWS:—  Laid on Table:— Public Vehicles Regulation Act 2, 7° University of Sydney, 598	ommittee of the Whole, 186; House in Committee and reso- 194; read 2°, committed, reported with an amendment, and all sent to Council, 214; returned with an amendment, 353; age to Council, 358; assent reported, 383.  LWAYS.")  0, 196, 250, 434, 578	97	1197 877 935
(No. 2):—  Motion made (Mr. O'Connor) for Clution agreed to, 192; read 1°, report adopted, 211; read 3°, an amendment agreed to, and mess UTTERLY, CATHERINE (See "RAIDY-LAWS:—  LAID ON TABLE:— Public Vehicles Regulation Act 2, 73 University of Sydney, 598	committee of the Whole, 186; House in Committee and reso- 194; read 2°, committed, reported with an amendment, and and sent to Council, 214; returned with an amendment, 353; age to Council, 358; assent reported, 383.  LWAYS.")  2, 196, 250, 434, 578	9 7	1197 877 935 697, 8 698 701 703, 7
(No. 2):—  Motion made (Mr. O'Connor) for C. lution agreed to, 192; read 1°, report adopted, 211; read 3°, ar amendment agreed to, and mess UTTERLY, CATHERINE (See "RAII Y-LAWS:—  LAID ON TABLE:— Public Vehicles Regulation Act 2, 79 University of Sydney, 598	ommittee of the Whole, 186; House in Committee and reso- 194; read 2°, committed, reported with an amendment, and ad sent to Council, 214; returned with an amendment, 353; age to Council, 358; assent reported, 383.  LWAYS.")  9, 196, 250, 434, 578  18 1e, 708	9 7	1197 877 935 697, 8 698 701 703, 7 721 723, 779
(No. 2):—  Motion made (Mr. O'Connor) for Clution agreed to, 192; read 1°, report adopted, 211; read 3°, an amendment agreed to, and mess UTTERLY, CATHERINE (See "RAIDY-LAWS:—  LAID ON TABLE:— Public Vehicles Regulation Act 2, 7°, University of Sydney, 598	ommittee of the Whole, 186; House in Committee and reso- 194; read 2°, committed, reported with an amendment, and an and to Council, 214; returned with an amendment, 353; age to Council, 358; assent reported, 383.  LWAYS.")  9, 196, 250, 434, 578  18 1e, 708	9 7	1197 877 935 697, 8 699 701 703, 7 721 723, 779 825, 8
(No. 2):—  Motion made (Mr. O'Connor) for C.  lution agreed to, 192; read 1°, report adopted, 211; read 3°, an amendment agreed to, and mess UTTERLY, CATHERINE (See "RAII Y-LAWS:—  LAID ON TABLE:—  Public Vehicles Regulation Act 2, 73 University of Sydney, 598 Free Public Library, Canterbury, 65  Do Broughton Va Borough of Waverley, 2, 250  Do Petersham, 2  Do Wentworth, 2  Do Marrickville, 2, 79  Do Redfern, 2  Do Newcastle, 2, 178, 185,  Do Young, 2, 503  Do West Maitland, 2	ommittee of the Whole, 186; House in Committee and reso- 194; read 2°, committed, reported with an amendment, and and sent to Council, 214; returned with an amendment, 353; age to Council, 358; assent reported, 383.  LWAYS.")  2, 196, 250, 434, 578  3  1e, 708.	9 7	11.97 877 935 697, 8 699 701 703, 7 721 723, 779 825, 8 725, 8
(No. 2):—  Motion made (Mr. O'Connor) for Connor and the lution agreed to, 192; read 1°, report adopted, 211; read 3°, and amendment agreed to, and mess utterly, Catherine (See "RAIJ Y-LAWS:—  Laid on Table:— Public Vehicles Regulation Act 2, 7°, University of Sydney, 598	ommittee of the Whole, 186; House in Committee and reso- 194; read 2°, committed, reported with an amendment, and all sent to Council, 214; returned with an amendment, 353; age to Council, 358; assent reported, 383.  LWAYS.")  0, 196, 250, 434, 578  18.  19.  19.  19.  19.  19.  19.  19	9 7	11.97 877 935 697, 8 699 701 703, 7 721 723, 779 825, 8 725, 8
(No. 2):—  Motion made (Mr. O'Connor) for Clution agreed to, 192; read 1°, report adopted, 211; read 3°, an amendment agreed to, and mess UTTERLY, CATHERINE (See "RAID ON TABLE:—  LAID ON TABLE:—  Public Vehicles Regulation Act 2, 75 University of Sydney, 598	ommittee of the Whole, 186; House in Committee and reso- 194; read 2°, committed, reported with an amendment, and all sent to Council, 214; returned with an amendment, 353; age to Council, 358; assent reported, 383.  JWAYS.")  9, 196, 250, 434, 578  18, 708.	9 7	11.97 877 935 697, 8 698 701 703, 7 723, 779 825, 8 725, 8 745 747
(No. 2):—  Motion made (Mr. O'Connor) for C.  lution agreed to, 192; read 1°, report adopted, 211; read 3°, an amendment agreed to, and mess UTTERLY, CATHERINE (See "RAII Y-LAWS:—  LAID ON TABLE:—  Public Vehicles Regulation Act 2, 73 University of Sydney, 598  Free Public Library, Canterbury, 65  Do Broughton Va Borough of Waverley, 2, 250  Do Petersham, 2  Do Wentworth, 2  Do Marrickville, 2, 79  Do Redfern, 2  Do Newcastle, 2, 178, 185,  Do Young, 2, 503  Do West Maitland, 2  Do Balranald, 2  Do Tamworth, 48  Do Blayney, 69  Do North Illawarra, 79  North Illawarra, 79	ommittee of the Whole, 186; House in Committee and reso- 194; read 2°, committed, reported with an amendment, and and sent to Council, 214; returned with an amendment, 353; age to Council, 358; assent reported, 383.  LWAYS.")  9, 196, 250, 434, 578  3. 1e, 708.	9 7	11.97 877 935 697, 8 699 701 703, 7 723, 779 825, 8 725, 8 738 741 745
(No. 2):—  Motion made (Mr. O'Connor) for Connor and the lution agreed to, 192; read 1°, report adopted, 211; read 3°, and amendment agreed to, and mess utterly, Catherine (See "RAIJ Y-LAWS:—  LAID ON TABLE:— Public Vehicles Regulation Act 2, 7°, University of Sydney, 598	ommittee of the Whole, 186; House in Committee and reso- 194; read 2°, committed, reported with an amendment, and all sent to Council, 214; returned with an amendment, 353; age to Council, 358; assent reported, 383.  WAYS.")  0, 196, 250, 434, 578  18	9 7	11.97 877 935 697, 8 699 701 703, 7 723, 779 825, 8 725, 8 741 745 747 763 755
(No. 2):—  Motion made (Mr. O'Connor) for Connor and the connor and connor an	ommittee of the Whole, 186; House in Committee and reso- 194; read 2°, committed, reported with an amendment, and all sent to Council, 214; returned with an amendment, 353; age to Council, 358; assent reported, 383.  JWAYS.")  9, 196, 250, 434, 578  11e, 708.	9 7	11.97 877 935 697, 8 698 701 703, 7 723, 779 825, 8 725, 8 741 742 747
(No. 2):—  Motion made (Mr. O'Connor) for Clution agreed to, 192; read 1°, report adopted, 211; read 3°, an amendment agreed to, and mess UTTERLY, CATHERINE (See "RAIDY-LAWS:—  LAID ON TABLE:—  Public Vehicles Regulation Act 2, 7°, University of Sydney, 598  Free Public Library, Canterbury, 6°, Do Broughton Va Borough of Waverley, 2, 250  Do Wentworth, 2  Do Marrickville, 2, 79  Do Redfern, 2  Do Mectersham, 2  Do Wentworth, 2  Do Wentworth, 2  Do Wentworth, 2  Do Marrickville, 2, 79  Do Redfern, 2  Do West Maitland, 2  Do Balranald, 2  Do Balranald, 2  Do Blayney, 69  Do North Illawarra, 79  Do Uralla, 79  Do St. Peters, 103  Do Nuisances Prevention A do	ommittee of the Whole, 186; House in Committee and reso- 194; read 2°, committed, reported with an amendment, and all sent to Council, 214; returned with an amendment, 353; age to Council, 358; assent reported, 383.  LWAYS.")  2, 196, 250, 434, 578  31  1e, 708  434, 474  ct, St. Leonards, 135  Balmain, 163	9 7	11.97 877 935 697, 8 699, 701 703, 7 723, 779 825, 8 725, 8 741 745 765 765 765 765 765 765
(No. 2):—  Motion made (Mr. O'Connor) for C. lution agreed to, 192; read 1°, report adopted, 211; read 3°, an amendment agreed to, and mess UTTERLY, CATHERINE (See "RAII Y-LAWS:—  LAID ON TABLE:— Public Vehicles Regulation Act 2, 73 University of Sydney, 598 Free Public Library, Canterbury, 65 Do Broughton Va Borough of Waverley, 2, 250  Do Petersham, 2 Do Wentworth, 2 Do Marrickville, 2, 79 Do Redfern, 2 Do Newcastle, 2, 178, 185,  Do Young, 2, 503  Do West Maitland, 2 Do Balranald, 2 Do Balranald, 2 Do Balranald, 2 Do North Illawarra, 79 Do Wralla, 79 Do Wilcannia, 93  Do Nuisances Prevention A Do Do do	ommittee of the Whole, 186; House in Committee and reso- 194; read 2°, committed, reported with an amendment, and all sent to Council, 214; returned with an amendment, 353; age to Council, 358; assent reported, 383.  WAYS.")  0, 196, 250, 434, 578  13	97	11.97 877 935 697, 8 698 701 703, 77 723, 779 825, 8 725, 8 747 742 742 763 756 766 963 771 959
(No. 2):—  Motion made (Mr. O'Connor) for Connor and the lution agreed to, 192; read 1°, report adopted, 211; read 3°, and amendment agreed to, and mess utterly, Catherine (See "RAIJ Y-LAWS:—  LAID ON TABLE:— Public Vehicles Regulation Act 2, 7°, University of Sydney, 598	ommittee of the Whole, 186; House in Committee and reso- 194; read 2°, committed, reported with an amendment, and all sent to Council, 214; returned with an amendment, 353; age to Council, 358; assent reported, 383.  JWAYS.")  0, 196, 250, 434, 578  31.  1e, 708.  1ct, St. Leonards, 135  Balmain, 163  Morpeth, 250  Gulgong, 357  Grafton, 460	97	11.97 877 935 697, 8 698 701 703, 7 723, 779 825, 8 725, 8 745 747 765 765 766 771 953 965
(No. 2):—  Motion made (Mr. O'Connor) for Connor and the lution agreed to, 192; read 1°, report adopted, 211; read 3°, and amendment agreed to, and mess utterly, Catherine (See "RAIJ Y-LAWS:—  LAID ON TABLE:— Public Vehicles Regulation Act 2, 7° University of Sydney, 598	ommittee of the Whole, 186; House in Committee and reso- 194; read 2°, committed, reported with an amendment, and all sent to Council, 214; returned with an amendment, 353; age to Council, 358; assent reported, 383.  LWAYS.")  2, 196, 250, 434, 578  31  1e, 708  1ct, St. Leonards, 135  Balmain, 163  Morpeth, 250  Gulgong, 357  Grafton, 460  Darlington, 503	97	11.97 877 935 697, 8 699, 701 703, 7 723, 779 825, 8 725, 8 741 742 743 743 745 765 765 765 965 967 967 968
(No. 2):—  Motion made (Mr. O'Connor) for Control lution agreed to, 192; read 1°, report adopted, 211; read 3°, at amendment agreed to, and mess UTTERLY, CATHERINE (See "RAIJ Y-LAWS:—  LAID ON TABLE:— Public Vehicles Regulation Act 2, 7°, University of Sydney, 598	committee of the Whole, 186; House in Committee and reso- 194; read 2°, committed, reported with an amendment, and all sent to Council, 214; returned with an amendment, 353; age to Council, 358; assent reported, 383.  WAYS.")  20, 196, 250, 434, 578  318  10, 196, 250, 434, 578  32  110, 196, 250, 434, 578  33  111, 198  111	97	11.97 877 935 697, 8 698 701 703, 779 825, 8 725, 8 747 742 743 755 765 766 963 963 964 965 967
(No. 2):—  Motion made (Mr. O'Connor) for C. lution agreed to, 192; read 1°, report adopted, 211; read 3°, an amendment agreed to, and mess UTTERLY, CATHERINE (See "RAIJ Y-LAWS:—  LAID ON TABLE:— Public Vehicles Regulation Act 2, 75 University of Sydney, 598 Free Public Library, Canterbury, 65 Do Broughton Va Borough of Waverley, 2, 250  Do Wester, 2 Do Marrickville, 2, 79 Do Redfern, 2 Do Mectern, 2 Do Newcastle, 2, 178, 185,  Do Young, 2, 503  Do West Maitland, 2 Do Balranald, 2 Do Tamworth, 48 Do Blayney, 69  Do Wilcannia, 93  Do Viralla, 79 Do Wilcannia, 93  Do Nuisances Prevention A Do	committee of the Whole, 186; House in Committee and reso- 194; read 2°, committed, reported with an amendment, and all sent to Council, 214; returned with an amendment, 353; age to Council, 358; assent reported, 383.  LWAYS.")  2, 196, 250, 434, 578  31e, 708  434, 474  ct, St. Leonards, 135  Balmain, 163  Morpeth, 250  Gulgong, 357  Grafton, 460  Darlington, 503  Kiama, 558  Wilcannia, 575  Inverell, 592.  Liverpool, 609	97	11.97 877 935 697, 8 698 701 703, 7 723, 779 825, 8 725, 8 745 746 747 766 766 766 966 971 956 967 967 967 967 967 967 967 967 967
(No. 2):—  Motion made (Mr. O'Connor) for Control lution agreed to, 192; read 1°, report adopted, 211; read 3°, an amendment agreed to, and mess UTTERLY, CATHERINE (See "RAIJY-LAWS:—  LAID ON TABLE:— Public Vehicles Regulation Act 2, 7°, University of Sydney, 598	ommittee of the Whole, 186; House in Committee and reso- 194; read 2°, committed, reported with an amendment, and all sent to Council, 214; returned with an amendment, 353; age to Council, 358; assent reported, 383.  LWAYS.")  2, 196, 250, 434, 578  31  1e, 708  32  33  1e, 708  3434, 474  355  36  37  38  38  38  39  49  49  40  40  40  40  40  40  40  4	97	11.97 877 935 697, 8 698 701 703, 7 723, 779 825, 8 725, 8 745 746 746 755 766 966 971 956 967 967 958
(No. 2):—  Motion made (Mr. O'Connor) for Connor of the lution agreed to, 192; read 1°, report adopted, 211; read 3°, an amendment agreed to, and mess UTTERLY, CATHERINE (See "RAIJY-LAWS:—  LAID ON TABLE:— Public Vehicles Regulation Act 2, 7°, University of Sydney, 598	committee of the Whole, 186; House in Committee and reso- 194; read 2°, committed, reported with an amendment, and all sent to Council, 214; returned with an amendment, 353; age to Council, 358; assent reported, 383.  LWAYS.")  2, 196, 250, 434, 578  38  1e, 708  434, 474  434, 474  434, 474  ct, St. Leonards, 135  Balmain, 163  Morpeth, 250  Gulgong, 357  Grafton, 460  Darlington, 503  Kiama, 558  Wilcannia, 575  Inverell, 592  Liverpool, 609  Wollongong, 624  Ryde, 624  Marrickville, 2.	97	11.97 877 938 697, 8 698 701 703, 7 723, 779 825, 8 725, 8 741 763 756 766 963 971 958 967 831 844 967 851 855
(No. 2):—  Motion made (Mr. O'Connor) for C.  lution agreed to, 192; read 1°, report adopted, 211; read 3°, an amendment agreed to, and mess UTTERLY, CATHERINE (See "RAIJ Y-LAWS:—  LAID ON TABLE:— Public Vehicles Regulation Act 2, 75 University of Sydney, 598	committee of the Whole, 186; House in Committee and reso- 194; read 2°, committed, reported with an amendment, and all sent to Council, 214; returned with an amendment, 353; age to Council, 358; assent reported, 383.  LWAYS.")  2, 196, 250, 434, 578  31  1e, 708  2t, St. Leonards, 135  Balmain, 163  Morpeth, 250  Gulgong, 357  Grafton, 460  Darlington, 503  Kiama, 558  Wilcannia, 575  Inverell, 592  Liverpool, 609  Wollongong, 624  Ryde, 624  Marrickville, 2  Waterloo, 662  Waterloo, 662  Waterloo, 662  Waterloo, 662  Waterloo, 662  Waterloo, 662	97	11.97 877 935 697, 8 698 701 703, 7 723, 779 825, 8 725, 8 745 765 765 766 766 966 831 844 966 831 844 966 857
(No. 2):—  Motion made (Mr. O'Connor) for C.  lution agreed to, 192; read 1°, report adopted, 211; read 3°, an amendment agreed to, and mess UTTERLY, CATHERINE (See "RAIJ Y-LAWS:—  LAID ON TABLE:— Public Vehicles Regulation Act 2, 7° University of Sydney, 598	committee of the Whole, 186; House in Committee and reso- 194; read 2°, committed, reported with an amendment, and all sent to Council, 214; returned with an amendment, 353; age to Council, 358; assent reported, 383.  LWAYS.")  20, 196, 250, 434, 578  313  1e, 708  324  33   1e, 708  35   Balmain, 163  Morpeth, 250  Gulgong, 357  Grafton, 460  Darlington, 503  Kiama, 558  Wilcannia, 575  Inverell, 592  Liverpool, 609  Wollongong, 624  Ryde, 624  Marrickville, 2  Waterloo, 662  Ashfield, 674  Ballina, 678	97	11.97 877 935 697, 8 698 701 703, 7 723, 779 825, 8 725, 8 745 746 746 755 766 966 967 956 967 957 851 851 861 878
(No. 2):—  Motion made (Mr. O'Connor) for Control lution agreed to, 192; read 1°, report adopted, 211; read 3°, an amendment agreed to, and mess cutterly, Catherine (See "RAIJ SY-LAWS:—  LAID ON TABLE:— Public Vehicles Regulation Act 2, 7° University of Sydney, 598	committee of the Whole, 186; House in Committee and reso- 194; read 2°, committed, reported with an amendment, and all sent to Council, 214; returned with an amendment, 353; age to Council, 358; assent reported, 383.  LWAYS.'')  2, 196, 250, 434, 578  33  1e, 708.  3434, 474  434, 474  435  Ct, St. Leonards, 135  Balmain, 163  Morpeth, 250  Gulgong, 357  Grafton, 460  Darlington, 503  Kiama, 558  Wilcannia, 575  Inverell, 592.  Liverpool, 609  Wollongong, 624  Ryde, 624  Marrickville, 2  Waterloo, 662  Ashfield, 674  Ballins, 678  Bourke, 794	97	11.97 877 935 697, 88 698 701 703, 77 723, 779 825, 8 725, 88 744 745 765 766 966 967 831 844 967 967 855 857 857 857
(No. 2):—  Motion made (Mr. O'Connor) for C.  lution agreed to, 192; read 1°, report adopted, 211; read 3°, an amendment agreed to, and mess UTTERLY, CATHERINE (See "RAIJ Y-LAWS:—  LAID ON TABLE:— Public Vehicles Regulation Act 2, 7°, University of Sydney, 598	committee of the Whole, 186; House in Committee and reso- 194; read 2°, committed, reported with an amendment, and a sent to Council, 214; returned with an amendment, 353; age to Council, 358; assent reported, 383.  LWAYS.")  2, 196, 250, 434, 578  33  le, 708  ct, St. Leonards, 135  Balmain, 163  Morpeth, 250  Gulgong, 357  Grafton, 460  Darlington, 503  Kiama, 558  Wilcannia, 575  Inverell, 592.  Liverpool, 609  Wollongong, 624  Ryde, 624  Marrickville, 2  Waterloo, 662  Ashfield, 674  Ballina, 678  Bourke, 794.  Hamilton, 794	97	11.97 877 935 697, 8 698 701 703, 7 723, 779 825, 8 725, 8 745 766 766 766 967 956 967 967 958 844 966 977 856 867 877 877 877 877 877 877
(No. 2):—  Motion made (Mr. O'Connor) for Control lution agreed to, 192; read 1°, report adopted, 211; read 3°, at amendment agreed to, and mess cutterly, Catherine (See "RAIJ SY-LAWS:—  LAID ON TABLE:— Public Vehicles Regulation Act 2, 7°, University of Sydney, 598	committee of the Whole, 186; House in Committee and reso- 194; read 2°, committed, reported with an amendment, and all sent to Council, 214; returned with an amendment, 353; age to Council, 358; assent reported, 383.  LWAYS.'')  2, 196, 250, 434, 578  33  1e, 708.  3434, 474  434, 474  435  Ct, St. Leonards, 135  Balmain, 163  Morpeth, 250  Gulgong, 357  Grafton, 460  Darlington, 503  Kiama, 558  Wilcannia, 575  Inverell, 592.  Liverpool, 609  Wollongong, 624  Ryde, 624  Marrickville, 2  Waterloo, 662  Ashfield, 674  Ballins, 678  Bourke, 794	97	11.97 877 935 697, 8 698 701 703, 7 723, 779 825, 8 725, 8 741 745 765 766 766 966 971 958 831 844 968 977 855 867 877 857 857 857 857 857

		<u> </u>	ì
•		VOL.	PAGE.
	B		
TT T 1 5570 (	· —		
Borovah		, ,	<b>#</b> 00
Do	of Newtown, 196		799 801
Do	Camperdown, 250		811
Do	Wagga Wagga, 330, 700	ł I	813, 931
Dо	Bathurst, 408	l 1	<b>817</b>
. Do	Musclebrook, 558		841
Do Do	Ryde, 592, 624, 707		851, 871, 9
$\mathbf{D}_{0}$	Burwood, 609 Liverpool, 609		853
Do	Wollongong, 624	La	855 857
. Do	Waterloo, 662	۱٬ ۱	879
$\mathbf{D}_{O}$	Grenfell, 662		889
$\mathbf{D}_{0}$	Hay, 674	11	907
$\mathbf{p}_{\mathbf{o}}$	Bega, 674		911
Do Do	Ashfield, 674		897
Do Do	Ballina, 678		921
$\widetilde{\mathbf{D}}_{0}^{0}$	Narrabri, 781		929 939
$\mathbf{D_0}$	Leichhardt, 805		957
YRON BAY:	<del></del>		
Report re	specting laid on Table, 779	11	437
•	·		
	C		
	•		
ALCUTTA IN	TERNATIONAL EXHIBITION, 1883-84:—		
Report of	Executive Commissioner, laid on Table, 575.	11	619
ALLAN PAR	K (See "ASYLUMS.")		010
CAMBODIA'	(See "IMMIGRATION.")		}
AMERON, MI	R. ANGUS (See also "CHAIRMAN OF COMMITTEES," also "PRIVILEGE") :-		l
	f, as Chairman of Committees, 12.		
Deputy S	peaker's Commission to, 13. hir of House, 339, 459, 473, 477, 481, 485, 573, 577, 583, 587, 589, 593, 597, 601, 650, 729.		
Complaint	of, against certain language addressed to him by Mr. Fremlin, 638.		
Motion m	ade (Mr. A. G. Taylor) respecting independence of voice and vote of, 638.		
${f AMPBELL}$ . ${f M}$	IR. GEORGE:—		
Appointed	a Member of the Elections and Qualifications Committee, 462.		
AMPBELLTO	WN AND CAMDEN TRAMWAY (See "TRAMWAYS.")		
ANALS AND	IRRIGATION IN INDIA:—		
DETUNACIONA PETUNACIONA	, laid on Table, 674	9	331
Motion m	ade (Mr. A. G. Taulor) respecting religious belief of 27		· .
ANTERBURY	(See "ELECTORAL" also "FREE PUBLIC LIBRARY")		
APE HAWKE	(See "TUG-BOAT AT CAPE HAWKE.")		ļ
ARCOAR (See	"ROADS.")		
CARDIGAN C	ASTLE" (See "IMMIGRATION.")		Į
ARGO (See "	OSTAL.")		
Motion m	EGULATION BILL.		
T has	ade (Mr. Alexander Ryrie) for Committee of the Whole, 528; House in Committee, esolution agreed to, 620; read 1°, 620; Order of the Day postponed, 649, 678, 705;		
read	2°, committed, reported with amendments, and report adopted, 766; read 3° and sent		1
to Co	ouncil, 768; returned with amendments, 785; amendments agreed to, 789; assent		
repor	ted, 807.		
ARVINGS (Se	e "POST OFFICE CARVINGS.")		
ATT TO A ST TO	RABBIT DISEASE IN TASMANIA:—		
TOTAL AND	3. 1810 On Table, 448	_	
ATTLE AND Report, &	1991.		275
TTLE AND Report, &	1991.		
TTLE AND Report, & INSUS FOR Report on	laid on Table, 219		1
TTLE AND Report, & INSUS FOR Report on ESSNOCK (Se IAIRMAN O	1881 :— laid on Table, 219 e "EDUCATION.") F COMMITTEES :—		
TTLE AND Report, & ENSUS FOR Report on ESSNOCK (Se HAIRMAN OF	l881 :— laid on Table, 219  " EDUCATION.") F COMMITTEES :— f Mr. Angus Cameron, 12.		
REPORT, & ENSUS FOR ENSUS FOR ESSNOCK (Se HAIRMAN OF Election of Reports no	laid on Table, 219		
Report, & ENSUS FOR ESSNOCK (Se HAIRMAN O Election o Reports n Mr. John	laid on Table, 219	8	
TTLE AND Report, & RNSUS FOR: Report on SSNOOK (Se IAIRMAN O Election o Reports no Mr. John Takes Cha	1881 : laid on Table, 219  a "EDUCATION.")  F COMMITTEES :  f Mr. Angus Cameron, 12.  Quorum in Committee of the Whole, 121.  Lackey, as Deputy, 309.  ir of House, 339, 459, 473, 477, 481, 485, 573, 577, 583, 587, 589, 593, 597, 601, 650, 729.	8	
Report, & RNSUS FOR: Report on SSNOOK (Se HAIRMAN O Election o Reports m Mr. John Takes Cha Reports P	1881 : laid on Table, 219  a "EDUCATION.")  F COMMITTEES : f Mr. Angus Cameron, 12.  Quorum in Committee of the Whole, 121.  Lackey, as Deputy, 309.  ir of House, 339, 459, 473, 477, 481, 485, 573, 577, 583, 587, 589, 593, 597, 601, 650, 729 oints of Order from Committee of Ways and Means, 343.	8	1
TTLE AND Report, & RSUS FOR Report on SSNOOK (Se IAIRMAN O Election on Reports on Mr. John Takes Cha Reports P Mr. John Reports th	List	8	1
TTLE AND Report, & RSUS FOR Report on SSNOCK (Se IAIRMAN O Election on Reports on Mr. John Takes Cha Reports P Mr. John Reports th Mr. Louis	B81 :	8	1
Report, & KNSUS FOR : Report on SSNOOK (SefAIRMAN OF REPORTS IN Mr. John Takes Charles P. Mr. John Reports P. Mr. John Reports the Mr. Louis (ALLENGED	1881:— 18id on Table, 219 2 "EDUCATION.") F COMMITTEES:— 6 Mr. Angus Cameron, 12. 6 Quorum in Committee of the Whole, 121. Lackey, as Deputy, 309. 10 of House, 339, 459, 473, 477, 481, 485, 573, 577, 583, 587, 589, 593, 597, 601, 650, 729 10 cints of Order from Committee of Ways and Means, 343. F. Burns, as Deputy, 348, 474, 479, 483, 486. 11 the had named Mr. A. G. Taylor, in Committee of Supply, 408. 12 F. Heydon, as Deputy, 575, 577, 583, 587, 589, 593, 597, 601.  VOTES OF MEMBERS:—	8	1
Report, & Roy Report, & RNSUS FOR : Report on SSNOOK (Se HAIRMAN O Election o Reports n Mr. John Takes Cha Reports P Mr. John Reports P Mr. Louis HALLENGED On 3° of O	1881:— laid on Table, 219	8	1
Report, & RNSUS FOR: Report on, RSNOCK (Se HAIRMAN O. Election o Reports n Mr. John Takes Cha Reports P Mr. John Reports th Mr. Louis HALLENGED On 3° of C IAPMAN, MI	1881 :	8	1
TTLE AND Report, & Report, on Report on RESNOOK (Se HAIRMAN OF Election of Reports no Mr. John Takes Cha Reports P Mr. John Reports th Mr. Louis HALLENGED On 3° of C HAPMAN, MI Election of Election of EARITIES, P	1881:— 18id on Table, 219 2 "EDUCATION.") 3 "GOMMITTEES:— 5 Mr. Angus Cameron, 12. 5 Quorum in Committee of the Whole, 121. Lackey, as Deputy, 309. 2 ir of House, 339, 459, 473, 477, 481, 485, 573, 577, 583, 587, 589, 593, 597, 601, 650, 729 2 ints of Order from Committee of Ways and Means, 343.  F. Burns, as Deputy, 348, 474, 479, 483, 486. at he had named Mr. A. G. Taylor, in Committee of Supply, 408. F. Heydon, as Deputy, 575, 577, 583, 587, 589, 593, 597, 601.  VOTES OF MEMBERS:— 2 irown Lands Bill, 654. 3 k. MICHAEL:— 3 c, for the Glebe reported, 1; sworn, 1.  UBLIC:—	8	1
TTLE AND Report, & Report, on Report on Resonce (Se HAIRMAN O Election o Reports m Mr. John Takes Cha Reports P Mr. John Reports th Mr. Louis HALLENGED On 3° of C HAPMAN, MI Election of HARITIES, P	1881:— laid on Table, 219	8	1
Report, & NSUS FOR Report on ESSNOOK (Se HAIRMAN O Election o Reports m Mr. John Takes Cha Reports P Mr. John Reports th Mr. Louis HALLENGED On 3° of C HAPMAN, MI Election o HARITIES, P Report for	1881:— laid on Table, 219  "EDUCATION.")  F COMMITTEES:—  f Mr. Angus Cameron, 12.  Quorum in Committee of the Whole, 121.  Lackey, as Deputy, 309. ir of House, 339, 459, 473, 477, 481, 485, 573, 577, 583, 587, 589, 593, 597, 601, 650, 729 oints of Order from Committee of Ways and Means, 343.  F. Burns, as Deputy, 348, 474, 479, 483, 486. at he had named Mr. A. G. Taylor, in Committee of Supply, 408.  F. Heydon, as Deputy, 575, 577, 583, 587, 589, 593, 597, 601.  VOTES OF MEMBERS:—  Frown Lands Bill, 654.  MICHAEL:—  f, for the Glebe reported, 1; sworn, 1.  UBLIC:—  1882, laid on Table, 2	8	637
Report, & NSUS FOR Report on ESSNOOK (Se HAIRMAN O Election o Reports m Mr. John Takes Cha Reports P Mr. John Reports th Mr. Louis HALLENGED On 3° of C HAPMAN, MI Election o HARITIES, P Report for	1881:— laid on Table, 219  "EDUCATION.")  F COMMITTEES:—  f Mr. Angus Cameron, 12.  Quorum in Committee of the Whole, 121.  Lackey, as Deputy, 309. ir of House, 339, 459, 473, 477, 481, 485, 573, 577, 583, 587, 589, 593, 597, 601, 650, 729 oints of Order from Committee of Ways and Means, 343.  F. Burns, as Deputy, 348, 474, 479, 483, 486. at he had named Mr. A. G. Taylor, in Committee of Supply, 408.  F. Heydon, as Deputy, 575, 577, 583, 587, 589, 593, 597, 601.  VOTES OF MEMBERS:—  Frown Lands Bill, 654.  MICHAEL:—  f, for the Glebe reported, 1; sworn, 1.  UBLIC:—  1882, laid on Table, 2	8	1
TTLE AND Report, & Report, on Report on Report on ESSNOCK (Se HAIRMAN O Election on Reports P Mr. John Takes Cha Reports Cha Reports Cha Reports Cha Mr. Louis HALLENGED On 3° of C IAPMAN, MI Election of HARITIES, P Report for HNESE CAM Reports on	1881:— 1 laid on Table, 219 2 "EDUCATION.") 3 "GOMMITTEES:— 5 Mr. Angus Cameron, 12. 5 Quorum in Committee of the Whole, 121. Lackey, as Deputy, 309. 2 ir of House, 339, 459, 473, 477, 481, 485, 573, 577, 583, 587, 589, 593, 597, 601, 650, 729 2 ints of Order from Committee of Ways and Means, 343.  F. Burns, as Deputy, 348, 474, 479, 483, 486. 3 at he had named Mr. A. G. Taylor, in Committee of Supply, 408.  F. Heydon, as Deputy, 575, 577, 583, 587, 589, 593, 597, 601.  VOTES OF MEMBERS:— 2 rown Lands Bill, 654. 3 the Glebe reported, 1; sworn, 1.  UBLIC:— 1882, laid on Table, 2	8 6 6	637
ATTLE AND Report, & ENSUS FOR Report on ESSNOCK (Se HAIRMAN O Election on Reports P Mr. John Takes Cha Reports P Mr. John Reports th Mr. Louis HALLENGED On 3° of C HAPMAN, MI Election of HARITIES, P Report for HINESE CAM Reports on	1881:— 1 laid on Table, 219 2 "EDUCATION.") 3 "GOMMITTEES:— 5 Mr. Angus Cameron, 12. 5 Quorum in Committee of the Whole, 121. Lackey, as Deputy, 309. 2 ir of House, 339, 459, 473, 477, 481, 485, 573, 577, 583, 587, 589, 593, 597, 601, 650, 729 2 ints of Order from Committee of Ways and Means, 343.  F. Burns, as Deputy, 348, 474, 479, 483, 486. 3 at he had named Mr. A. G. Taylor, in Committee of Supply, 408.  F. Heydon, as Deputy, 575, 577, 583, 587, 589, 593, 597, 601.  VOTES OF MEMBERS:— 2 rown Lands Bill, 654. 3 the Glebe reported, 1; sworn, 1.  UBLIC:— 1882, laid on Table, 2	8 6 6	637 693 659
TTLE AND Report, & ENSUS FOR Report on ESSNOOK (Se HAIRMAN O. Election or Reports on Mr. John Takes Cha Reports P Mr. John Reports th Mr. Louis HALLENGED On 3° of C HAPMAN, MI Election of HARITIES, P Report for INESE CAM Reports on IOCOLATE: Regulation	1881 :	6 6 11 7	1 637 693
TTLE AND Report, & ENSUS FOR Report on SSNOOK (Se HAIRMAN O. Election or Reports on Mr. John Takes Cha Reports P Mr. John Reports th Mr. Louis HALLENGED On 3° of C (APMAN, MI Election of HARITIES, P Reports for INESE CAM Reports on IOCOLATE: Repulation	1881 :	6 6 11 7	637 693 659
TTLE AND Report, Report on SSNOCK (Se IAIRMAN O Election of Reports on Mr. John Takes Cha Reports th Mr. Louis IALLENGED On 3° of C APMAN, MI Election of ARITIES, P Reports on OCOLATE; Reports on COCLATE; Regulation RISTIE, MR RCUIT AND	1881:— 1 laid on Table, 219 2 "EDUCATION.") 3 "GOMMITTEES:— 5 Mr. Angus Cameron, 12. 5 Quorum in Committee of the Whole, 121. Lackey, as Deputy, 309. 2 ir of House, 339, 459, 473, 477, 481, 485, 573, 577, 583, 587, 589, 593, 597, 601, 650, 729 2 ints of Order from Committee of Ways and Means, 343.  F. Burns, as Deputy, 348, 474, 479, 483, 486. 3 at he had named Mr. A. G. Taylor, in Committee of Supply, 408.  F. Heydon, as Deputy, 575, 577, 583, 587, 589, 593, 597, 601.  VOTES OF MEMBERS:— 2 rown Lands Bill, 654. 3 the Glebe reported, 1; sworn, 1.  UBLIC:— 1882, laid on Table, 2	6 6 11 7	637 693 659

REFERENCES TO THE VOTES AND PROCEEDINGS, VOL. 1—SESSION 1883-4.		PAPERS.
	VOL.	PAGE.
C		
CITY BANK ACT EXTENSION BILL:— Petition presented (Mr. Burns) for leave to bring in, 468; leave given and read 1°, 474; referred		
to Select Committe, 486; Report brought up, 506; Order of the Day postponed, 558; read 2°,		
committed, reported without amendment and report adopted, 602; read 3° and sent to Council, 606; returned without amendment, 650; assent reported, 675	11	. 35
CITY OF SYDNEY IMPROVEMENT BOARD (See "SYDNEY IMPROVEMENT BOARD.")		•
CIVIL SERVICE:— POSTAL AND TELEGRAPH DEPARTMENTS:—		
Return of appointments to, laid on Table, 3	9	573
Motion made (Mr. A. G. Taylor) respecting religious belief of, 27.		
Mr. H. O. Robertson:— Papers relative to appointment of, in Department of Lands, laid on Table, 93	3	119
Mr. Myring:—		
Papers in connection with appointment of, to Department of Mines, laid on Table, 99	. 4	369
Statement of charges, laid on Table, 108	)	23
Captain Rossi:— Motion made (Mr. Hugh Taylor) for copies of correspondence, &c., relative to his application for		
employment, 142; Return to Address laid on Table, 309		31
Petition from, respecting his appointment as Registrar of the District Court, Goulburn, presented and read by Clerk, 402		77
Mr. L. Buchanan: —	<b>6</b>	''
Motion made (Mr. Buchanan) for copies of papers respecting proposed new appointment of, 494; papers read by Clerk, 499; ordered to be printed, 500		25
RETIRING ALLOWANCES:— Opinion of Attorney-General on the provision made by the Constitution Act, laid on Table, 639		
OFFICERS APPOINTED BEFORE THE PASSING OF THE CONSTITUTION ACT:-		9
Motion made (Mr. Hutchinson) for Return giving names of, 643; Return to Order laid on Table,	ĺ	10
SUPERANNUATED PUBLIC OFFICERS:—	) '	19
Motion made (Mr. Slattery) for Return showing particulars of retirement of, payments to, and pensions, 683.		
OFFICERS TEMPORABILY EMPLOYED IN THE PUBLIC SERVICE:—		
Motion made (Mr. Purves) for return showing particulars of names and occupation of, 781.		
Motion made (Mr. Stuart) for Committee of the Whole, 186; House in Committee and Resolution		
agreed to, 201; Message No. 9, 201, read 1°, 635; Order of the Day discharged and Bill withdrawn, 647	6	1
CIVIL SERVICE BILL (No. 2):-		1
Message No. 78, 639; Motion made (Mr. Sluart) for Committee of the Whole, 643; House in Committee and resolution agreed to, 647; read 1°, 662; Order of the Day postponed, 679;		
House counted out while motion being made for 2°, 683; motion made for 2°, and debate adjourned, 692; debate resumed and adjourned, 708; read 2° and committed, 716; House		
again in Committee, 731, 739, 742; reported with amendments and report adopted, 742; read		
3° and sent to Council, 747; returned with amendments, 799; message to Council agreeing, disagreeing, and amending, 800; not insisting upon amendments disagreed to by the Assembly		,
and agreeing to the Assembly's amendment upon the Council's amendment, 804; assent		\
reported, 808	} 6	3 8
Do do do 716	5	7
CIVIL SERVICE SUPERANNUATION BILLS:—  Motions made (Mr. Abigail) for copies of, 205, 227, Return to Orders, laid on Table, 294	6	11
CLARKE, MR. HENRY:— Appointed a Member of the Elections and Qualifications Committee, 403; sworn, 421.	-	
CLARKE, MR. WILLIAM:—		
Leave of absence to, 20, 120. CLERK OF ASSEMBLY:—		
Reads Proclamation on opening the Session, 1.		
Reads Address in Reply to Governor's opening Speech, 5.  Reads Deputy Speaker's Commission, 13.		,
Lays on Table Proceedings and Evidence taken before Select Committee, 21.		1
Swears Members of Committee of Elections and Qualifications, 54, 61, 74, 82, 94, 421, 474, 627. Reads Petitions, 69, 108, 130, 142, 157, 162, 196, 208, 227, 228, 255, 256, 266, 285, 291, 319, 385,		
402, 422, 425, 470, 491 (2), 511, 562, 567, 575, 578, 591, 623, 674, 678(2), 686, 688, 707, 716, 747, 756, 768, 781 (2).		
Authorized to produce records in a Court of Law, 129.		
Reads report of Elections and Qualifications Committee, 200, 226, 304.  Reads letter from Mr. Suttor respecting his re-election, 231.		
Reads record in Votes respecting breach of privilege by Mr. Wisdom, 246.		
Reads order of leave to bring in Bill, 257, 617.  Reads Message withdrawing Estimates for 1884, 292.		
Informs House of absence of Speaker, 339, 459, 473, 477, 481, 485, 573, 577, 583, 587, 589, 593,		
597, 601, 650, 729.  Reads Address of Condolence with Her Majesty on the death of Prince Leopold, 383.		1
Reads report of Select Committee on the case of Mr. J. H. Handsaker, 419.  Reads report of Select Committee on Victorian Coal Mining Company's Bill, 425.		
Reads papers in Mr. L. Buchanan's case, 499.	•	1
Reads writ served by Mr. A. G. Taylor on the Speaker, 531.  Reads writ served by Mr. A. G. Taylor on the Sergeant at Arms, 535.		
Reads writ served by Mr. A. G. Taylor on the Chairman of Committees, 543.	• ,	
Amends return on writ from "David Ryrie" to "David Ryrie," 624.  CLERK OF THE PARLIAMENTS:—		1 :
Expunges paragraphs 4 and 5 of Message from the Council respecting the Matrimonial Causes Act		
Amendment Bill, 528. CLIFT BROTHERS; CONDITIONAL PURCHASES OF (See "CROWN LANDS.")	'i	1 -
COAL ON GREAT SOUTHERN RAILWAY (See "RAILWAYS:")	•	
1995 T		l.

REFERENCES TO THE YOTES AND PROCEEDINGS, VOL. 1—SESSION 1883-4.	١,	PAPERS.
	VOL.	PAGI
C		
OAL; WORKING OF, UNDER BAILWAYS, ROADS, AND STREETS:— Motion made (Mr. Tighe) for copies of reports, minutes, &c., having reference to, in the Newcastle		
District, 201; Return (in part) to Order, laid on Table, and not ordered to be printed, 352.		225
Report of Examiner laid on Table, 546	4.	557
Return showing supply of, laid on Table, 222	11	653
Petition from public meeting in Sydney in favour of employment of European crews in, presented		
and read by Clerk, 781	11	745
MINING COMPANY TRAMWAY BILL.") HEN, THE HONORABLE HENRY EMANUEL:—		
Motion made (Mr. A. G. Taylor), That it be referred to the Committee of Elections and Qualifi-	•	
cations to inquire into and report whether The Hon. Henry Emanuel Cohen, the Honorable Member for West Maitland, was not at the time of his election as Member for West Maitland	,	1
incapable of being so elected by reason of his then holding an office of profit under the Crown which had not been gazetted by His Excellency the Governor as carrying with it the qualifi-		,
cation of election to the Legislative Assembly, 185; Report brought up, 304	2	185
PHEN'S ESTATE BILL:— Petition presented (Mr. Burns) for leave to proceed with Bill of last Session, 40; read 1° and 2°, 40;		
Order of the Day postponed, 198; further considered in Committee, reported without amend-		
ment, and report adopted, 248; read 3°, and sent to Council, 251; returned with amendments, 369; Order of the Day postponed, 404; amendments agreed to, 414; assent reported,		
441. HN, MR. ISIDORE JAMES KNIGHT:		
Motion made (Mr. A. G. Taylor) for Committee of the Whole to consider sum as compensation to,		
for alleged misappropriation of sum by the Lands Department, 603; Order of the Day post- poned, 610, 624, 664, 678, 711.		
LE, CLAIM OF MR. STEPHEN:—  Motion made (Mr. Loughnan) for Select Committee to inquire into, as set forth in the Petition of		
Mrs. Cole, 287.		
Motion made (Mr. Loughnán) for copies of letters, minutes, &c., relating to, 309; Return to Address laid on Table (not ordered to be printed) and referred to Select Committee, 506.		
LE, MRS. ANNE FRANCES LILBURN:—	c	· ,
Petition from, respecting the claim of her husband, Mr. Stephen Cole, to a pension, presented, 267. LLIER'S CONDITIONAL PURCHASE (See "CROWN LANDS.")	6	79
Petition from Wine-growers of the Mudgee District respecting sale of, presented, 558	`	413
Do Grafton and Clarence River District, presented and read by Clerk, 575		418
Do Port Macquarie, do do 578	}11	413 413
Do Hunter River District, do 617  Do Manning River District, do 650		41° 41°
LONISTS, CONFERRING OF TITLES ON :—		
Motion made (Mr. Buchanan) for discontinuance of practice of, by the Imperial Government; and no tellers for the ayes, 429.		
MANS, JOHN, CONDITIONAL PURCHASE OF (See "CROWN LANDS.") MBES, MR. EDWARD, C.M.G.:—		
Leave of absence to, 506.		
MMERCIAL TRAVELLERS:— Despatch respecting privileges of, laid on Table, 300	11	697
MMISSION (See "RÔYAL COMMISSION.") MMITTEE OF THE WHOLE, DIVISIONS IN (See "DIVISIONS.")		
MMITTEES (See also "SELECT COMMITTEES"):		
Sessional Order passed, 11. Election of Mr. Angus Cameron as Chairman, 12.		
MMONS (See "WINDSOR AND RICHMOND COMMONS;" also "HARGRAVES COMMON.") MMONAGE BILL:—		
Motion made for leave to bring in, 721; read 1°, 727.		
MPANIES (EXTRA COLONIAL REGISTERS) BILL:— Received from Council, and read 1°, 449; Order of the Day postponed, 506, 571, 620, 646; read	,	
2°, committed, reported without amendment, and report adopted, 697; read 3° and returned to Council, 701; assent reported, 720.		
MPENSATION FOR LAND TAKEN FOR ROADS AND STREETS (See "ROADS AND		
STREETS.") ONDITIONAL PURCHASES (See "CROWN LANDS.")		
NDITIONAL PURCHASES ABOLITION BILL (See "MINERAL CONDITIONAL PURCHASES ABOLITION BILL.")		-
NDITIONAL PURCHASES DECLARATORY BILL (See "ADDITIONAL CONDITIONAL		
PURCHASES DECLARATORY BILL.") NDITIONAL PURCHASES REPEAL BILL (See "MINERAL CONDITIONAL PURCHASES		
REPEAL BILL.") INFERENCE (See "CONVENTION, INTERCOLONIAL," ALSO "FEDERAL COUNCIL BILL.")	•	
NROY, JOHN (See "CROWN LANDS.")		
NSERVATION OF WATER (See "WATER SUPPLY.") NSOLIDATED REVENUE FUND BILL:—		
Message No. 8, 178; Standing Orders suspended, 186; read 1°, 2°, committed, reported without amendment, report adopted, read 3° and sent to Council, 187; returned without amendment,	).	
193; assent reported, 232		1089
NSOLIDATED REVENUE FUND BILL (No. 2):— Message No. 15, 227; Standing Orders suspended, 230; read 1°, read 2°, committed, reported		
without amendment, report adopted, 233; read 3°, and sent to Council, 234; returned without amendment, 237; assent reported, 239	} 2	1001
DNSOLIDATED REVENUE FUND BILL (No. 3):—		1091
Message No. 20, 292; Standing Orders suspended, 294; leave given to bring in, 294; read 1°,	H	1
read 2°, committed, reported without amendment, report adopted, read 3°, and sent to	1 1	

REFERENCES TO THE VOTES AND PROCEEDINGS, VOL. I—SESSION 1883-4.	P	APERS.
	VOL.	PAGE.
<b>c</b>		
		•
ONSOLIDATED REVENUE FUND BILL (No. 4):— Message No. 29, and Standing Orders suspended, 363, brought in and read 1°, read 2°, committed,	)	
reported without amendment, report adopted, read 3°, and sent to Council, 370; returned	il l	
without amendment, 378; assent reported, 383		1095
DNSOLIDATED REVENUE FUND BILL (No. 5):— Message No. 40, 402, brought in and read 1°, 409; Standing Orders suspended, 413; read 2°,		
committed, reported without amendment, report adopted, read 3°, and sent to Council, 414;		1097
returned without amendment, 422; assent reported, 431	<u>[.]</u>	1037
Message No. 47, and Standing Orders suspended, 464; brought in and read 1°, read 2°, com-	(	
mitted, reported without amendment, report adopted, read 3°, and sent to Council, 466; returned without amendment, 468; assent reported, 481	[[. ]	1099
ONSOLIDATED REVENUE FUND BILL (No. 7):—		
Message No. 56, and Standing Orders suspended, 539; brought in and read 1°, read 2°, committed, reported without amendment, report adopted, read 3°, and message to Council, 540; returned	2	
without amendment, 547; assent reported, 567	-   -	· 1101
ONSOLIDATED REVENUE FUND BILL (No. 8):—		
Message No. 67, and Standing Orders suspended, 609; brought in and read 1°, read 2°, committed reported without amendment, report adopted, read 3°, and sent to Council, 610; returned		,
without amendment, 618; assent reported, 623		. 1103
ONSOLIDATED REVENUE FUND BILL (No. 9):— Message No. 79, 658; Standing Orders suspended, 662; leave given to bring in, read 1°, read 2°	] [	Ì
committed, reported without amendment, report adopted, read 3°, and sent to Council, 664		1105
returned without amendment, 676; assent reported, 683		1105
Message No. 92, and Standing Orders suspended, 704; leave given to bring in, read 1°, read 2°		
committed, reported without amendment, report adopted, read 3° and sent to Council, 706 returned without amendment, 716; assent reported, 737	:1 1	. 1107
ONSTITUTION ACT AMENDMENT BILL:-	i	
Standing Orders suspended, 208; leave given to bring in and read 1°, 208; read 2° and committed	<u>.</u>	
215; further considered in Committee, reported with amendments, and report adopted, 219 read 3° and sent to Council, 222; returned with amendments, and Bill laid aside, as amend		
ments were infractions of the privileges of the Assembly, 257.		
ONSTITUTION ACT AMENDMENT BILL (No. 2):— Clerk reads order of leave, and Bill read 1°, 257; Standing Orders suspended, 261; read 2°, com		
mitted, reported with amendments, and report adopted, 261; recommitted and reported 2°	,	
with further amendments, 262; read 3°, and sent to Council, 270; returned without amend ment, 292; assent reported, 295.	1	
ONTEMPT CASE AGAINST "SYDNEY MORNING HERALD" AND "ECHO":		
Motion made (Mr. R. B. Smith) for copies of proceedings filed against proprietors of the papers and copies of judgments delivered by the Judges, 12; Return to Address laid on Table, 73	6	1171
and copies of judgments derivered by the Judges, 12, leading to Radies and on Lable, 75		
ONTEMPTS PUNISHMENT BILL:—  Motion made (Mr. Buchanan) for leave to bring in, 151; read 1°, 151; Order of the Day post		
poned, 287, 230, 349, 365, 404, 415, 457, 487, 569, 671, 697.		
ONTINGENT NOTICES:—  Moved on motion for going into Committee of Ways and Means, by Sir John Robertson (Financia	1	}
Policy of the Government), 272.	<u>L</u>	
Moved on motion for going into Committee of Ways and Means, by Mr. Copeland (Ad Valoren Duties), 295, 306, 310, 320.	1	
Moved on motion for going into Committee of Supply, by Mr. Melville (the Case of Mr. J. H		
Handsaker), 418.  Moved on motion for going into Committee of Supply, by Mr. Combes (Rules of Procedure), 422, 436		
Moved on motion for going into Committee of Supply, by Mr. Buchanan (Strangers), 663.	ł	
Moved on motion for going into Committee of Supply, by Mr. Buchanan (Ad Valorem Duties), 705	1	
Moved on motion for going into Committee of Supply, by Mr. Fletcher (Narrabri-Walgett Bail way), 770, 773.	ł	`
Moved on motion for going into Committee of Supply, by Sir Henry Parkes (Engineer-in-Chief a	١	
the Bar of the House in reference to new Railway Proposals), 776.  ONTINUOUS SITTING OF HOUSE:—		
On Crown Lands Bill, 170, 649.		
ONTRACTORS PARLIAMENTARY DISQUALIFICATION BILL:—  Motion made (Mr. Poole) for leave to bring in, and read 1°, 314, read 2°, and committed, and n	)	1
Report from Committee, 364.		
ONVENTION, INTERCOLONIAL (See also "FEDERAL COUNCIL BILL"):—  Copy of telegram sent to Secretary of State for the Colonies, respecting the Pacific Islands, laid	i	}
on Table, 152	.  9	139
Report of, held in Sydney, laid on Table, 178	. 9 f	, T
the Day postponed, 786, 789, 801.	1	
Motion made (Mr. Dibbs) That Mr. Speaker do now leave the Chair, and previous question moved, 804; carried, 805.	1	-
ONVICTIONS (See "LICENSING ACT," also "CRIMINAL LAW CONSOLIDATION ACT."	)	
ONVICTS, FRENCH (See "NEW CALEDONIA.")		
OOK, MR. G. F.:— Motion made (Mr. A. G. Taylor) for copies of letters, &c., connected with his appointment an	1	1
removal from the Commission of the Peace, and negatived, 211.	ľ	
OOPERNOOK:— Notification of land resumed for wharfage purposes, laid on Table, 634	. 11	435
OOTAMUNDRA (See "WATER SUPPLY.")		
OOTAMUNDRY ROMAN CATHOLIC CHURCH LAND SALE BILL:— Petition presented (Mr. Fletcher) for leave to bring in, 218; leave given and read 1°, 222; referred	ı	
to Select Committee, 227; Report brought up, 377; Order of the Day postponed, 405, 410	,	
446, 487, 506; read 2°, committed, reported without amendment, and report adopted, 570 read 3°, and Message to Council, 575; returned without amendment, 609; assent reported, 634	11	41
OOTE, MR. JOSEPH (See "FISHERIES.")	1	1.
ORPORATION ACT AMENDMENT BILL (See "SYDNEY CORPORATION ACT AMEND		

REFERENCES TO THE VOTES AND PROCEEDINGS, VOL. 1—SESSION 1883-4.	<u> </u>	PAPERS.
·	VOL.	PAGE.
CORPORATION OF SYDNEY (See "SYDNEY CORPORATION.")		
OURT-HOUSE AND TELEGRAPH OFFICE, TUMBERUMBA:—		
Motion made (Mr. Lyne) for copies of petitions, &c., having reference to erection of, 99; Return to Order, laid on Table, 398	9	661
OURTS-MARTIAL (See "ARTILLERY FORCE.")		
RANES, GOVERNMENT (See "NEWCASTLE.") REDITORS REMEDIES EXTENSION BILL (See "JUDGMENT CREDITORS REMEDIES		,
EXTENSION BILL.")	ŀ	
RESSWELL, WILLIAM:— Petition from residents of Sydney and the Colony in favour of sending him to England to be		
identified as Arthur Orton, presented, and read by Clerk, 255	6	623
Motion made (Mr. Brunker) for copies of correspondence between the Government and the Imperial Government respecting, in connection with the Tichborne case, 271; Return to		
Address laid on Table, 634	. 6	593
RIMINAL LAW FURTHER AMENDMENT BILL:— Motion made (Mr. A. G. Taylor) for leave to bring in, and read 1°, 15; Order of the Day		,
postponed, 198, 298, 445, 487, 507; motion made for 2°, and debate adjourned, 602; Order of		٠.
the Day postponed, 664, 670, 678, 711, 790.  RIMINAL LAW AMENDMENT BILL (No. 2):—		
Received from Council and read 1° 378, read 2° committed reported with amountments, and		
report adopted, 399; read 3°, and returned to Council, 403; Message from Council agreeing to amendments, with a consequential amendment in the title, 434; amendment agreed to and		
Message to Council, 438; assent reported, 481.		
RIMINAL LAW CONSOLIDATION ACT:—  Motion made (Mr. A. G. Taylor) for return detailing particulars of convictions under, 512		<u>}</u>
Return to Address laid on Table, 678	6	1149
ROWN LANDS (See also "RUNS") :— RELIGIOUS AND PUBLIC PURPOSES :—		
Abstract of, dedicated for, laid on Table, 9, 79, 157, 196, 246, 319, 382, 448, 478, 503, 546, 578 (2)	h .	İ .
625, 653, 688, 700, 747, 809		871-907
Abstract of, reservation for, laid on Table, 9, 79, 157, 196, 246, 313, 382, 408, 503, 546, 578, 625,		
653, 688, 700, 747, 784, 809		909-977
Abstract of, laid on Table, 9, 79, 157, 196, 246, 313, 408, 448, 478, 503, 625, 653, 688, 700, 747, 784, 809	3	979-101
PASTORAL AND AGRICULTURAL ASSOCIATIONS:— Abstract of dedications for, laid on Table, 9, 448, 503, 578, 625, 653, 809		1010 100
DESIGNS FOR TOWNS AND VILLAGES:—		1013-102
Abstract of alterations in, laid on Table, 9, 382, 448, 546, 578, 625, 653, 688, 747, 809		1027-104
Reports for 1882 and 1883 laid on the Table, 20, 398		1,53
bootinitor Dimitor,		
Report on, under Mines Department, for 1882, laid on Table, 14  Do 1883, do 413	4, 4.	913 941
KINGBARKING ON:		
Return to Order (Session 1883), laid on Table, 14		279
Motion made (Mr. Abigail) for copies of reports, &c., having reference to 20: Return to Order		
laid on Table, and not ordered to be printed, 191; referred to Select Committee, 671.  Petition from W. F. Collier, praying to be heard by Counsel before the Committee presented, 683.	۱ ا	829
MYAN'S CONDITIONAL PURCHASES AT WAGGA WAGGA:—	1	
Motion made (Mr. Loughnan) for copies of papers, &c., having reference to, 26; Return to Order, laid on Table, 200; referred to Select Committee, 201		363
Motion made (Mr. Loughnan) for Select Committee to inquire into, 131; Report brought up, 398; adopted, 475		403
LAND OFFICE, WINGHAM:—		401
Motion made (Mr. Young) for copies of petitions, &c., having reference to the removal of, to		101
Taree, 26; Return to Order, laid on Table, 73; ordered to be printed, 108.  MARK DUFFY'S CONDITIONAL PURCHASE:—		121
Motion made (Mr. Loughnan) for copies of letters, &c., respecting selection made at Hillston		
Land Office, 69; Return to Order, laid on Table, 222; referred to Select Committee, 246 Motion made (Mr. Loughnan) for Select Committee to inquire into, 131; Return to Order referred		425
to Sèlect Committee, 246; Report brought up, 623; adopted, 676.  IN THE LIVERPOOL PLAINS DISTRICT:—		451
Return respecting unalienated land, laid on Table, 79	3	289
JOHN TUOHY'S CONDITIONAL PURCHASE AT MOLONG:—	i l	,
Motion made (Dr. Ross) for copies of papers, correspondence, &c., having reference to, 94; Return to Order, laid on Table, 222		661
ARBITRATION CASE, HICKEY AND GORDON, WARRANE RUN:-		
Motion made (Mr. Garvan) for copies of papers connected with, 94; Return to Order laid on Table, 330.		675
ALIENATION OF CROWN LANDS IN PARISHES OF WILLOUGHBY AND GORDON:— Motion made (Mr. Griffiths) for Select Committee to inquire into, 99: papers referred to Com-		
mittee, 135.		
Motion made (Mr. Griffiths) for copies of papers, &c., in reference to, 130; Return to Order laid on Table and referred to Select Committee, 135		90. <del>1</del>
supplementary Return, laid on Table, and not ordered to be printed, 232; referred to Select Com-	j	291
mittee, 236. The Land Laws:—	.	
Petition from H. W. S. Edmunds respecting, presented 103	}	861
J. J. THOMPSON'S CONDITIONAL PURCHASE ON KAROOLA RUN:—  Motion made (Dr. Ross) for copies of papers, minutes, &c., relating to, 151; Return to Order laid	-	-
on Table, and not ordered to be printed, 483.		
CLAIMS FOR LAND BY MESSRS. BROWN, SMITH, GREEN, AND GAROT:—  Motion made (Mr. Lyne) for copies of papers referring to, under the Mining and Land Acts, 151;		. •
Return (in part) to Order laid on Table 214. further Return laid on Table 202	4	599, 60
Motion made (Mr. Gill) for copies of applications of in county of Pottinger 169. Select Committee		
appointed to inquire into and report upon, 180: Return to Order laid on Table 363	3	463
Progress Report brought up, 799	3	513

<u> </u>	REFERENCES TO THE VOTES AND PROCEEDINGS, VOL. 1—SESSION 1883-4.		· PA	PERS.
			vol.	PAGE.
-	Ü			
TH A	LANDS (continued):— . Hough's Conditional Purchase at Corowa:—	· _		
Mo	tion made (Mr. Lyne) for copies of plans, correspondence, &c., in connection with, to Order laid on Table, 382	(78; Return	\ \	703
Coni Mo	ITIONAL PURCHASES MADE BY JAMES GLASS AND OTHERS:— tion made (Mr. Levien) for copies of applications for, 241; Return to Order laid or	Table, 474;		•
CONT	referred to Select Committee, 587			529
Mo	tion made (Mr. Levien) for Select Committee to inquire into, made by John M. transferred to James Glass and the Mercantile Bank, 475; Report brought up, 8	09		625
,	ition from Mr. F. A. A. Wilson, praying to be heard by Counsel or Solicitor, preferred to the Select Committee, 493			657
Pe	referred to the Select Committee, 519	esented and		. 659
CLAI	of Hugh Espie Stephenson:— port of Select Committee of Session 1883 adopted, 247.	ļ		
Mra	I H HANDSAKER LATE INSPECTOR OF CONDITIONAL PURCHASES:—	Datum to		
	tion made ( <i>Mr. Melville</i> ) for copies of documents relative to appointment of, 261 Address laid on Table, 300; further Return to Address laid on Table, 313 (one	paper)		. 131
. Ca	se of, referred to Select Committee, 315; Report brought up, 408; Motion made (1 to adopt Report on motion being made for House to go into Committee of S	ur. Mel $ville$ )	-  -	·
C-a	Report adopted, and read by clerk, 419			175
M.	otion made (Mr. Gould) for Select Committee to inquire into, made at Gunnedah, of	n 18th May,		757
Јон	1876, 277; Report brought up, 483			. '
M	otion made (Mr. Barbour) for copies of documents, &c., in connection with, 285 Order, laid on Table, 389	; Return to		719
CLAI	M OF RODERICK MACKENZIE:— otion made (Mr. H. H. Brown) for Select Committee to inquire into, at Mossgiel, 1			,
	301. TRY AND SUBURBAN LAND ALIENATED SINCE THE FOUNDATION OF THE COLON	,		• •
	Return showing quantity of, laid on Table, 305	• • • • • • • • • • • • • • • • • • •		311
$\mathbf{M}$	otion made (Mr. Quin) for return showing, 314.	•		•
GEO Fi	RGE MILLGATE v. THE HON. JOHN SMITH, M.L.C.:— rther correspondence on Conditional Purchase case, laid on Table, 352			. 697
Uns	TRYEYED CONDITIONAL PURCHASES:— turn showing number of, in 1882 and 1883, laid on Table, 413		11 1	315
APP	ication of John Conroy to Conditionally Purchase Land at Burrowa:-	_		,
	tion made (Mr. Slattery) for copies of papers, &c., having reference to, 428; Ret laid on Table, 493			769
Mr. M	FRANK HOBBS'S CONDITIONAL PURCHASE:— otion made (Mr. Garrett) for Select Committee to inquire into, and the circums	stances under	3	
P	which certificate was issued to Mr. M'Master, 429; Papers referred to Sclect Cotition from John A. McIntyre in reference to, praying to be heard by Counsel or A	mmittee, 522. gent, received		<b>a</b>
	and referred to Select Committee, 552	- ••••••		$259 \\ 261$
` Mrs	SES. BLACKMAN AND STOBO:— sturn relative to dispute between, in connection with conditional purchase of Mr. 1		11 1	
10	laid on Table, and referred to Select Committee on "Mr. Frank Hobbs's Com	ditional Pur-	4.1:	209
RES	chase," 522		11 1	. 200
	pinion of Attorney-General in reference to application of Section four of the Alienation Act of 1861, laid on Table, 438		. [ ]	317
Con	DITIONAL PURCHASES UNDER 12TH CLAUSE OF LANDS ACTS FURTHER AMENDM 1880:—	ENT ACT OF		•
	otion made (Mr. Wilson) for return showing particulars of, 453.  DITIONAL PURCHASE OF MR. ROBERT JACKSON, OF POKOLBIN:—			
. M	otion made (Mr. Burns) for copies of papers relating to, 552; Return to Order l	aid on Table	,	779
LAN	D LEGISLATION:— stition from districts of Bligh, Wellington, and the Warrego, in favour of certain as		11	•
	present law, presented and read by Clerk, 562			869
M	otion made (Mr. Buchanan) for copy of, presented to the Governor, 579; Return on Table, 625	to Order laid		789
Cox	DITIONAL PURCHASES MADE BY PAUPERS FROM ASYLUMS—POCKATAROO RUN:—	• • •		
	otion made (Mr. Suttor) for copies of minutes, &c., having reference to, on Po other runs, 586; Return to Order laid on Table, 738	CKRDATOO AIIC		. 319
Eva	N MCINTOSH'S CONDITIONAL PURCHASE:— otion made (Mr. Levien) for Select Committee to inquire into, situate at Currabub	la, 671.	.	
1/2	wn Lands Acts:— otion made (Dr. Ross) for return of cases arising out of litigation under, 683.			
LAN	D LAWS INQUIRY COMMISSION, $1882:$ —. otion made ( $Mr.\ Day$ ) for copies of evidence taken before, and return showing according to the contract of the contrac	unt of money	-	
	paid for, and House counted out, 698. DITIONAL PURCHASES AT TAMWORTH, BY MESSES. IVERY, ADAMS, FRITH		11 1	
	HAYDEN:— otion made (Mr. Melville) for copies of applications in connection with, 747			
	Order laid on Table, 803			791
· P	etition from; in reference to forfeited conditional purchase on Bukkulla Run, prese	nted, 799	ا (ا	831
W ONO	LANDS BILL:— otion made (Mr. Farnell) for Committee of the Whole, 12; resolution agree	to, and Bil	)	
v.	read 1°, 15; Message No. 2, from Governor, 15; motion made for 2°, and debe 80; debate resumed and adjourned, 83, 94, 99; amendment moved ( <i>Mr. A.</i> read Bill 2° this day six months, 99; debate resumed and adjourned, 114, 117,	$G.\ Taylor)$ to	نا	

	-	PAPERS.
	VOL.	PAGE.
C		
ROWN LANDS BILL (continued):	i	
143, 147, 152; Order of the Day postnoned, 163; debate on 2° resumed, and motion for		
adjournment of debate negatived, 169; motion made for adjournment of House, and House continued to sit until the next Sitting Day, 170; debate resumed, proposed amendment		
negatived, read 2° and committed, 172; House in Committee, 201, 205, 233, 238, 450, 454	1	
462, 466, 468, 475, 479, 483, 491, 495, 500, 503, 507, 513, 519, 528, 540, 547, 552, 559, 562, 568, 576, 581, 586, 592, 594, 599, 606; reported with amendments, 606; recommitted, 610;		
House again in Committee, 618, 624, 627; reported 2° with further amendments and report		
adopted, 627; motion made for 3° and debate adjourned 635; resumed and adjourned 640		
643; resumed, 647; motion made for adjournment of debate and negatived, 647; motion made for adjournment of House, 647; Mr. A. G. Taylor suspended, 647; debate on motion		
for adjournment of House continued, and House sat continuously to next sitting Day 647.		
debate on motion for 3° resumed and adjourned, 650; debate resumed and read 3°, 653; motion made for disallowance of Votes of certain Members, 654; sent to Council, 655;		
returned with amendments, 722; Speaker calls attention to character of amendments 730.	_	
motion made to lay the Bill aside, 747; amendments considered, 748; points of Order and Speaker's ruling, 748; amendments further considered, 752; amendments agreed to, disagreed	.	
to, and amended, 753; Message to Council, 756; question of privilege 757. Message from		
Council not insisting upon its amendments disagreed to by the Assembly, and agreeing to amendments upon Council's amendments, 768; assent reported, 781	, · ·	000
map showing Territorial Divisions of New South Wales under, laid on Table, 26		833 263
Petition from the Bogan Electorate, presented, and read by Clerk, 108  Do Adelong and district, presented, 127		835
New England presented, and read by Clerk 162		837 839
Do Barraba and Tamworth, presented, 210.		841
Do wentworth, presented, 210	3	843 845
Do Bombala, presented, 227 . Do Bago and Upper Tumberumba, presented, 237		847
Unban, Hay, and Hillston, presented, 237		849 851
Do Clarence District. presented, 237  Do The Hume Electorate, presented, and read by Clerk, 491	1	853
Do Wellington, do do, 747		855 857
Do Bundarra, do, 753 ULCAIRN (See "RAILWAYS.")	j [	859
UMBERLAND, RESUMPTION OF LAND IN COUNTY OF		
Motion made (Mr. Hutchinson) for return showing particulars of, 80.  Motion made (Mr. Burns) for return showing particulars of, 705.	1	
USTOMS (See also "TARIFF, THE;" also "PROPERTY TAX"):—		
AD VALOREM DUTIES:— Petition from furniture trades, in favour of, presented, 331		
RECEIPTS AND EXPENDITURE WEST OF THE 146TH MERIDIAN OF LONGITUDE	) :	581
Motion made (Mr. Quin) for return showing, 314.  STATISTICS:—		
For the year 1883, laid on Table, and not ordered to be printed, 335.		•
CHOCOLA'NS:— Regulation respecting duty on, laid on Table, 2		
BACON:—	7	545
Regulation respecting duty on, laid on Table, 2		547
Regulation laid on Table respecting wire, 460, 575		549, 551
DE BEER, HART & Co.:— Copy of letter to Colonial Treasurer, applying for a refund of Tobacco Duties, laid on Table, 478		
MR. D. BUCHANAN:—	,	557
Motion made (Mr. Buchanan) for copies of papers respecting proposed new appointment of, 494, Return to Order laid on Table, 499; papers read by Clerk, 499; ordered to be printed,		•
500	6	25
JSTOMS DUTIES BILL:— Brought in on Resolution of Ways and Means (Mr. Dibbs) and read 1°, 325, read 2°, committed		20
and reported without amendment, 335: Point of Order as to Bill being properly before the		
House, recommitted, reported 2° with further amendments, 343; Report adopted, 353; read 3° and sent to Council, 357; returned without amendment, 378; assent reported, 387.		•
, assent reported, 301.		
<b>D</b>	ŀ	
· · · ·		
DALLAM TOWER" (See "IMMIGRATION.")	ĺ	
LMS FOR PASTORAL PURPOSES BILL:—  Message from Council requesting attendance of Members as Witnesses before Select Committee		
on, 369; Message to Council in reply, granting leave, 369.		
AMS, TANKS, AND WELLS (See "TANKS, WELLS, AND DAMS.")		
Petition from Congregational Union of New South Wales respecting, presented, 80	11	795
NISH VESSELS:— Despatch respecting re-measurement of, laid on Table, 2		
LRLING HARBOUR (See "RAIT,WAYS.")	11	681
		•
ARLING HARBOUR HIGH-LEVEL BRIDGE (See "RAILWAYS")		
LRLING HARBOUR HIGH-LEVEL BRIDGE (See "RAILWAYS.") LRLINGHURST GAOL (See "GAOLS.") LRLINGHURST PUBLIC SCHOOL (See "EDUCATION.")		
RRING HARBOUR HIGH-LEVEL BRIDGE (See "RAILWAYS.") LRLINGHURST GAOL (See "GAOLS.")		

REFERENCES TO THE VOTES AND PROCEEDINGS, VOL. 1—SESSION 1883-4.	1 3	APERS.
	VOL:	PAGE.
<b>D</b>		
ECHASED PERSONS ESTATES BILL .—		
Motion made (Mr. Cohen) for leave to bring in, 35.		,
ECEASED PERSONS ESTATES BILL:—  Motion made (Mr. Cohen) for Committee of the Whole, 186; House in Committee, and Resolution		
agreed to, 202; read 1°, and Message No. 10, 204; read 2°, 721; committed, 722	6	1209
EFAMATÖRY WORDS AND LIBEL:—  Motion made $(Mr. \ Abbott)$ for leave to bring in Bill to amend law respecting, 54.		
ENILIQUIN (See "RAILWAYS.")		
ENMARK:— Despatch respecting agreement between, and Great Britain, for the relief of distressed Seamen,		
laid on Table, 196	, 11	691
FINT. MR., INSPECTOR OF WEIGHTS AND MEASURES:—		
Motion made (Mr. Proctor) for copies of minutes, opinions., &c., r reference to the appointment of, 142; Return to Order laid on Table, 298	11	807
EPUTY CHAIRMAN OF COMMITTEES:—		
Mr. John Lackey, as, 309. Mr. John F. Burns, as, 348, 474, 479, 483, 486.		
Mr. Louis F. Heydon, as, 575, 577, 583, 587, 589, 593, 597, 601.		
EPUTY SPEAKER:—  Receipt of Commission to Mr. Angus Cameron, reported by Speaker, 13.		
Mr. Angus Cameron, as, 339, 459, 473, 477, 481, 485, 573, 577, 583, 587, 589, 593, 597, 601, 650, 728	1	
ESPATCHES — LAID ON TABLE:—		
Tonnage measurement of Italian vessels, 2.  British and Italian distressed seamen, 2.	1)	683 699
Re-measurement of Danish steam-vessels, Z.	4	681
Treaty between Great Britain and Tonga, 3.  Do the United Kingdom and the Republic of Salvador, 3.	11	701 673
Fugitive Offenders Act, 93.  Treaty of Commerce and Navigation between Great Britain and Italy, 196, 803	.	679 685 75
British and Danish distressed Seamen, 196	4 i - 1	685, 75 691
Sydney Mint, 227 Commercial Travellers, 300		817 697
Vice Admiralty Courts 444	li i	703
Norwegian Ships, 478		747 693
DHARWAR" (See "IMMIGRATION.")		
FIAGRAM:— Illustrating the progress of the Survey of the City, laid on Table, 266	9	683
OILLON'S ESTATE BILL:—  Received from Council and read 1°, 662; Order of the Day postponed, 675; read 2° and com	1 ' 1	
mitted, 697; further considered in Committee, reported with amendments, and repor	š i	
adopted, 735; read 3° and returned to Council with amendments, 739; Message agreeing and disagreeing to amendments, 784; Message to Council not insisting upon amendment	sl .	
disagreed to by the Council, and agreeing to the Council's amendments upon the Assembly's		,
amendments, 789; Assent reported, 809. DISEASES IN SHEEP ACTS AMENDMENT ACT:—		
Regulations, laid on Table, 14, 503		263, 26
Motion made (Mr. Dangar) for particulars of last three, 138; Return to Order, laid on Table, 20	2	191
DISTRICT COURT PLAINTS:—  Return respecting, laid on Table, 135	6	1047
DISTRICT COURTS ACT OF 1858 —  Annual Returns under laid on Table, 35, 683	6	889, 967
		000, 001
Motion made (Mr. A. G. Taylor) for leave to bring in, and read 1°, 16; Order of the Day post poned, 198, 298, 316, 404, 415; motion made for 2°, and debate adjourned, 445; Order of the	el	
Day postponed, 506, 523, 533; motion for 2° negatived, 570; Order of the Day discharged	a	
and Bill withdrawn, 570. DISTRICT COURTS ACT FURTHER AMENDMENT BILL (No. 2):—		
Motion made (Mr. Gould) for leave to bring in, and read 1°, 60; read 2° and committed, 121; no Quorum in Committee, 121; House again in, Committee, 121; Order of the Day postponed	,	
197: further considered in Committee, 208: no Quorum in Committee, 208; Order of th	e ,	
Day postponed, 298, 316; further considered in Committee, and reported with amend ments, 392; report adopted, 445; Order of the Day postponed, 487, 507; recommitted	,	*
reported 2° with a further amendment, and report adopted; 507; read 3°, and sent to Council 512; returned with amendments, 579; amendments agreed to, and message to Council, 595	.4	
assent reported, 622.	"	
DISTRICT COURTS AND QUARTER SESSIONS:— Correspondence with the Judges respecting precedence of Civil over Criminal Business, laid or	n	
Table, 227	. 6	1049
DIVISIONS:— Attendance of Members in	. 1	819
IN THE HOUSE:— Business days—Friday sittings, 9, 10 (3), 314, 315.	-	
Business days—Tuesday sittings, 179.		
Special Adjournment, 192, 395 (2). Adjournment of Debate, 238, 273, 287, 445, 458, 647, 650.	1	}
Adjournment of the House, 310, 319, 479, 552.		
No Tellers for, 15, 180, 247, 296, 336, 419, 429, 499, 575, 654. No Quorum on, 331.	'	
Fire Brigades Bill, 36. Mineral Conditional Purchases Repeal Bill, 66.	1	
	1	ľ
Land Boilers Inspection Bill, 74.		ł.
Land Boilers Inspection Bill; 74. Agreements Validating Act Amendment Bill, 103. Government Business, 113 (2). Limitation of Actions for Trespass Bill, 138.		

PAPERS.

PAGE.

USIONS (continued):—  IN PUR HOURS (continued):— School Statistics, 190 (?). Privilege—Seat of the Hon. J. P. Abbott, 191. The cas of Captian Armstrone, 133 (?), 194 (?), 444. Railway Routa Committee, 197, 286. Constitution Act Amendment Bill, 215. Free Railway Passets School Children, 228. Privilege—Seat of Mr. Stutor, 237. Privilege—Seat of Mr. Vanghn, 238, 247. Ways and Manna, 273, 303, 236, 236. Globe Island Bridge, 238, 776, 776. Glibel Island Bridge, 238, 776, 777. Glibel Island Bridge, 238, 776, 776. Glibel Island Bridge, 238, 776, 777. Glibel Island Bridge, 238, 777, 776. Glibel Island Bridge, 238, 777, 777. Glibel Island Br					Ť
VISIONS (continued):— In THE HOUSE (continued):— School Statistic, 180 (?). Privilege—Seat of the Hon. J. P. Abbott, 191. The one of Coptain Armstrong, 183 (?), 194 (?), 444. Bitter of Coptain Armstrong, 183 (?), 194 (?), 444. Bitter of Coptain Armstrong, 183 (?), 194 (?), 444. Bitter of Lisard Abattoirs, 211. Constitution Act Amendment Bill, 215. Free Railway Passes to School Children, 228. Privilege—Seat of Mr. Vaughn, 238, 247. Ways and Mens, 273, 303, 238, 234. Ways and Mens, 273, 303, 238, 234. Gleice Island Bridge, 238. Religious persusions of pupils attending Public Schools, 287. Whaling Road, North Shore, 301. North Shore Steam Berry Service, 215. Vacating Beats by acceptance of Office, 302. Vacating Beats by acceptance of Office, 303. Ligar Practicutions of Amendment Bill, 361. Cautoms Futics Bill, 336. Railway Extension from Murrumburrah to Blayney, 342, 343. Sydney Corporation Act Amendment Bill, 564. Local Option, 354 (?). Locality Maps of Mining Districts, 413. Railway Rates for Goods, 434. Religues passes of Mining Districts, 413. Railway Rates for Goods, 434. Permanent Artillery Force, 429. District Courts Act Further Amendment Bill, 700. Privilege—May of Mining Districts, 413. Railway Rates for Goods, 434. Permanent Artillery Force, 429. District Courts Act Further Amendment Bill, 770. Privilege—Mr. Cameron, 543. District Courts Act Further Amendment Bill, 770. Privilege—Mr. Cameron, 543. District Courts Act Further Amendment Bill, 770. Privilege—Mr. Cameron, 543. District Courts Act Further Amendment Bill, 770. Privilege—Mr. Cameron, 549. District Courts Act Further Amendment Bill, 770. Privilege—Mr. Cameron, 549. District Courts Act Further Amendment Bill, 770. Privilege—Mr. Cameron, 549. District Courts Act Further Amendment Bill, 780. Privilege—Mr. Cameron, 549. District Courts Act Further Amendment Bill, 780. Privilege—Mr. Cameron, 549. District Courts Act Further Amendment Bill, 780. Privilege—Mr. Cameron, 549. District Courts Act Further Amendment Bill, 780. Privilege Act Amendment Bill,			*•		
IN THE HOUSE (continued):— School Statistics, 180 (?). Privilege—Seat of the Hon. J. P. Abbott, 191. The case of Captain Armstrong, 193 (?), 194 (?), 444. Railway Route Committee, 197, 286. Constitution Act Amendment Bill, 215. Free Railway Passes to School Children, 282. Privilege—Seat of Mr. Stutch, 237. Privilege—Seat of Mr. Vaughn, 283, 247. Ways and Manna, 273, 392, 323, 324. Supply, 409, 406, 603, 705, 773, 776. Gitec Island Bridge, 289. Ways and Manna, 273, 392, 324. Supply, 409, 406, 603, 705, 773, 776. Gitec Island Bridge, 289. Walning Road, North Shore, 301. North Shore Steam Ferry Service, 315. Vocating Seats by acceptance of Office, 330. Mr. Sharts's Mineral Conditional Purchases, 331. Legal Practitioners Amalgamation Bill, 331. Customs Duties Bill, 335. Tobacco Bill, 336. Tobacco Bill, 436. Bill, 4		D	: .	-	
IN THE HOUSE (continued):— School Statistics, 180 (?). Privilege—Seat of the Hon. J. P. Abbott, 191. The case of Captain Armstrong, 193 (?), 194 (?), 444. Railway Route Committee. 197, 286. Constitution Act Amendment Bill, 215. Free Railway Passes to School Children, 282. Privilege—Seat of Mr. Stutce, 337. Privilege—Seat of Mr. Vaughn, 238, 247. Ways and Means, 273, 392, 324. Supply, 409, 406, 603, 705, 773, 776. Gitec Island Bridge, 229. Rivilege—Seat of Mr. Stutch, 327. Walning Road, North Shore, 301. North Shore Steam Ferry Service, 315. Vocating Seats by acceptance of Office, 330. Mr. Shart's Mineral Conditional Purchases, 331. Legal Practitioners Amelgamation Bill, 331. Crastoms Duties Bill, 335. Tobacco Bill, 336. Tobacco Bill, 436. Bill, 43	visio	NS (continued)			
School Statistics, 180 (2).  Privilege—Seat of the Hon. J. P. Abbott, 191. The case of Captain Armstrong, 193 (2), 194 (2), 444. Railway Rudt Committee, 197, 285. Glube Island Absticity, 211.  Glube Island Absticity, 211.  Frea Railway Passes to School Children, 228. Privilege—Seat of Mr. Suttor, 337.  Privilege—Seat of Mr. Suttor, 337.  Fray Railway Passes to School Children, 228. Privilege—Seat of Mr. Suttor, 337.  Ways and Means, 273, 320, 323, 324.  Supply, 409, 486, 663, 705, 773, 776.  Glube Island Bridge, 296.  Religious permusions of pupils attending Public Schools, 287.  Whaling Rood, North Shore, 301.  315.  Vacating Rood, North Shore, 301.  315.  Vacating Rood, North Shore, 301.  316.  Vacating Rood, North Shore, 301.  317.  Vacating Rood, North Shore, 301.  318.  Castoms Duties Bill, 385.  Tobacco Bill, 336.  Railway Extension from Murrumburrah to Blayney, 342, 343.  Syringr Corporation Act Amendment Bill, 364.  Local Option, 384 (7).  Freiblage—Statistics, 131.  Railway Rates for Goods, 414.  Reliway Rates for Goods, 414.  Rermanent Artillery Force, 429.  District Courts Act Further Amendment Bill, 570.  Frivilege—Taylor v. Cameron, 543.  District Courts Act Further Amendment Bill, 570.  Frivilege—Paylor v. Cameron, 543.  District Courts Act Further Amendment Bill, 570.  Privilege—State of Mr. Trictest, 679.  Raclasion of Strangers, 663, 668, 668().  Dillion's Estate Bill, 507.  Raclasion of Strangers, 663, 668, 668().  Dillion's Estate Bill, 507.  Raclasion of Strangers, 663, 668, 668().  Dillion's Estate Bill, 507.  Reconsidered Bill, 856, 866(), 887).  Directed Amendment Bill, 720, 729.  Raclasion of Actions for Treepas Bill, 331, 852.  Consolidated Revenue Fund Bill, 834.  Rood, 93, 946, 93, 930, 930, 930, 930, 930, 930, 930,			••		1
The case of Captain Armstrong, 198 (2), 194 (2), 444. Railway, Routz Committee, 197, 286. Glebe Lisland Abstators, 211. Constitution Act Amendment Bill, 215. Free Railway Fasses to School Onlideron, 228. Privilege—Seat of Mr. Vaughn, 238, 247. Ways and Means, 273, 320, 323, 324. Supply, 490, 486, 663, 765, 773, 776. Glebe Island Bridge, 296. Religious perusasions of pupils attending Public Schools, 287. Whaling Road, North Shore, 301. North Shore Steam Rerry Scenario, 215. Vacading Seats by acceptance of Public Schools, 287. Whaling Road, North Shore, 301. North Shore Steam Rerry Scenario, 215. Vacading Seats by acceptance of Public Schools, 287. Whaling Road, North Shore, 301. North Shore Steam Rerry Scenario, 215. Vacading Seats by acceptance of Public Schools, 287. Whaling Road, North Shore, 301. North Shore Steam Rerry Schools, 303. Vacading Seats by acceptance of Public Schools, 287. Vacading Seats by acceptance of Public Schools, 287. Vacading Seats by acceptance of Public Schools, 287. Vacading Seats by acceptance of Schools, 287. Vacading Seats by acceptance of Schools, 287. Vacading Seats by acceptance of Schools, 287. Vacading Seats by acceptance of Schools, 287. Vacading Seats by acceptance of Schools, 287. Vacading Seats by acceptance of Schools, 287. Vacading Seats by acceptance of Schools, 287. Vacading Seats by acceptance of Schools, 287. Vacading Seats by acceptance of Schools, 287. Vacading Seats by acceptance of Schools, 287. Vacading Seats Schools, 287. Vacading Seats Schools, 287. Vacading Seats Schools, 287. Vacading Seats Schools, 287. Vacading Seats Schools, 287. Vacading Seats Schools, 287. Vacading Seats Schools, 287. Vacading Seats Schools, 287. Vacading Schools, 287. Vacading Schools, 287. Vacading Schools, 287. Vacading Schools, 287. Vacading Schools, 287. Vacading Schools, 287. Vacading Schools, 287. Vacading Schools, 287. Vacading Schools, 287. Vacading Schools, 287. Vacading Schools, 287. Vacading Schools, 287. Vacading Schools, 287. Vacading Schools, 287. Vacading Schools, 287. V				•	
Railway Route Committee, 197, 286. Glebe Island Autstoris, 211. Constitution Act Amendment Bill, 215. Fere Kallway Planes to School Children, 228. Pringes—set of Mr. Nowada, 28, 247. Ways and Menns, 223, 320, 323, 244. Ways and Menns, 223, 320, 323, 244. Supply, 409, 406, 603, 705, 773, 776. Glebe Island Bridge, 286. Religious persuasions of pupils attending Public Schools, 287. Whaling Road, North Shore, 301. North Shore Steam Erry Service, 315. Vacating Seats by acceptance of Office, 330. Mr. Stuart's Mineral Conditional Purchases, 331. Vacating Seats by acceptance of Office, 330. Mr. Stuart's Mineral Conditional Purchases, 331. Contourn Duties Bill, 335. Tobaco Bill, 336. Tobaco Bill, 336. Tobaco Bill, 336. Tobaco Hill, 348. Tobaco Hill,	Pri Trk.	rilege—Seat of the Hon. J. P. Abbott, 191.	•		
Glebe Jaland Abattors, 211. Constitution Act Amendment Bill, 215. Free Railway Passes to School Children, 228. Frivilege—Seat of Mr. Natuch, 237. Frivilege—Seat of Mr. Vaughn, 238, 247. Ways and Mens, 273, 503, 238, 234. Stepply, 404. Stepp					
Free Railway Passes to School Children, 228. Privilege—Seat of Mr. Vaughn, 238, 247. Privilege—Seat of Mr. Vaughn, 238, 247. Nays and Mems, 273, 230, 233, 234. Supply, 409, 496, 605, 705, 773, 776. Glebe Island Bridge, 286. Glebe Island Bridge, 286. Whaling Road, North Shore, 301. North Shore Steam Forry Service, 315. Vacating Seats by acceptance of Office, 330. Mr. Stunct* Mineral Conditional Purchases, 331. Legal Practitioners Amalgamation Bill, 331. Customs Duties Bill, 335. Tobacco Bill, 336. Mineral Conditional Purchases Abolition Bill, 403. Criminal Lew Amendment Bill (No. 2), 403. Suspension of Mr. A. G. Taylor, 409. Locality Maps of Mining Districts, 413. Railway Rates for Goods, 414. Perranent Artillery Broce, 429. District Courts Act Further Amendment Bill, 700. Privilege—Mr. Cameron, 639. Sydney Steets Municipal Loan Bill, 486. District Courts Act Further Amendment Bill, 570. Privilege—Mr. Cameron, 639. District Courts Act Further Amendment Bill, 770. Privilege—Mr. Cameron, 639. District Courts Act Further Amendment Bill, 570. Privilege—Mr. Cameron, 639. District Courts Act Further Amendment Bill, 570. Privilege—Seat of Mr. Trickett, 679. Exclusion of Stranger, 636, 686, 689(7). Diceased Persons Estates Bill, 721, 722. Divorce Amendment Bill, 877. National Art Gallery and Public Library, 708, 709(*). Deceased Persons Estates Bill, 731, 732. Divorce Amendment Bill, 879, 736(*). Limitation of Actions for Treepass Bill, 831, 832. Fire Brigades Bill, 838, 826(*), 827(*). Limitation of Actions for Treepass Bill, 831, 832. Fire Brigades Bill, 838, 826(*), 827(*). District Courts Act Further Amendment Bill, 879, 891(*), 890(*), 900(*), 903 (*), 9					
Privilege—Seat of Mr. Suttor, 237. Privilege—Seat of Mr. Suttor, 237. Privilege—Seat of Mr. Suttor, 237. Privilege—Seat of Mr. Vaughn, 238, 247. Ways and Means, 273, 320, 323, 324. Supply, 499, 485, 663, 705, 773, 776. Glebe Island Bridge, 286. Religious permanence of pupils attending Public Schools, 287. Whaling Read, North Shore, 303. Mr. Shart's Mineral Conditional Purchases, 331. Legal Practitioners Amalgamation Bill, 331. Customs Duties Bill, 335. Tobacco Bill, 336. Railway Extension from Murrumburrah to Blayner, 342, 343. Sydney Corporation Act Amendment Bill, 364. Local Option, 384 (*). Mineral Conditional Purchases Abolition Bill, 403. Criminal Law Amendment Bill (No. 2), 403. Simpension of Mr. A. Of. Splor, 409. Mineral Conditional Purchases Abolition Bill, 403. Criminal Law Amendment Bill (No. 2), 408. Simpension of Mr. A. Of. Splor, 409. Bailway Rafes for Goods, 414. Permanent Artillery Force, 429. District Courts Act Further Amendment Bill (No. 2), 445. Medical Bill, 458. Electoral Act Amendment Bill, 478. Sydney Streets Municipal Loan Bill, 486. Frivilege—Taylor v. Cameron, 543. District Courts Act Further Amendment Bill, 570. Privilege—Mr. Cameron, 543. District Courts Act Further Amendment Bill, 570. Privilege—Mr. Cameron, 548. Electoral Act Amendment Bill, 478. Sydney Streets Municipal Loan Bill, 486. Frivilege—Taylor v. Cameron, 549. Exclusion of Strongers, 563, 585, 689 (*). Dillon's Batsta Bill, 677. National Art Gallery and Public Library, 708, 709 (*). Deceased Persons Estates Bill, 677. National Art Gallery and Public Library, 708, 709 (*). Exclusion of Strongers, 563, 585, 689 (*). Brie Bingades Bill, 588, 586 (*), 887. See See See See See See See See See See					- 1
Privilege—Seat of Mr. Vaughn, 238, 247.  Ways and Mems, 273, 202, 323, 324.  Supply, 409, 436, 633, 705, 773, 776.  Gleic Island Bridge, 286.  Religious persuasions of pupils attending Public Schools, 287.  Whaling Road, North Shore, 301.  North Shore Steam Ferry Service, 316.  Logal Practitioners Amalgamation Bill, 331.  Cuttoms Duties Bill, 335.  Tobacco Bill, 336.  Tobacco Bill, 336.  Tobacco Bill, 338.  Tobacco Bill, 338.  Tobacco Bill, 338.  Tobacco Bill, 338.  Tobacco Bill, 348.  Railway Stetamion from Murrumburrah to Blayney, 342, 343.  Sydney Corporation Act Amendment Bill, 603.  Nuspension of Mr. A. G. Taylor, 409.  Locality Maps of Mining Districts, 413.  Railway Rates for Goods, 414.  Remanent Artillory Force, 429.  Medical Bill, 458.  Relectoral Act Amendment Bill, 478.  Sydney Streets Municipal Loan Bill, 486.  Privilege—Taylor v. Cameron, 543.  District Courts Act Further Amendment Bill, 570.  Privilege—Mr. Cameron, 639.  Correspondence relative to the steamship "Zealandis," 676.  Privilege—Mr. Cameron, 639.  Correspondence relative to the steamship "Zealandis," 676.  Privilege—Mr. Cameron, 639.  Correspondence relative to the steamship "Zealandis," 676.  Privilege—Seat of Mr. Trickett, 679.  Exclusion of Strangers, 635, 635, 639 (59).  Notice and Cameron Strangers, 638, 639, 639 (7).  Rain Bill, 436.  Religion of Act Amendment Bill, 720, 722.  Divore Amendment Bill, 730, 736 (7).  Rain Bill, 436, 436 (7).  Rai					
Ways and Means, 273, 320, 323, 324. Supply, 493, 483, 603, 705, 773, 776. Glebe Island Bridge, 286. Religious persuasions of pupils attending Public Schools, 287. Whaling Road, North Shore, 301. North Shore Mineral Conditional Purchases, 331. Legal Practitioners Analgamation Bill, 330. Mr. Sharet's Mineral Conditional Purchases, 332. Legal Practitioners Analgamation Bill, 331. Customs Bills Bill, 335. Sydney Corporation Act Anandment Bill, 364. Railway Extension from Murrumburrah to Blayney, 342, 343. Sydney Corporation Act Anandment Bill, 364. Local Option, 384 47. Mineral Conditional Purchases Abolition Bill, 403. Criminal Law Amendment Bill (No. 2), 403. Suspension of Mr. A. G. Taylor, 409. Locality Maps of Mining Districts, 413. Railway Rates for Goods, 414. Permanent Artillery Force, 429. District Courts Act Further Amendment Bill (No. 2), 445. Medical Bill, 485. Electomal Act Amendment Bill, 472. Sydney Streets Municipal Loan Bill, 486. Frivilege—Taylor w Cameron, 483. District Courts Act Further Amendment Bill, 570. Terringer—Taylor w Cameron, 483. District Courts Act Further Amendment Bill, 570. Correspondent Strapter, 636, 685, 689(2). Dillon's Estate Bill, 697. National Art Gallery and Public Library, 708, 709(2). Deceased Persons Estates Bill, 721, 722. Divorce Amendment Bill, 747, 732. Divorce Amendment Bill, 747, 732. Divorce Amendment Bill, 747, 735(7). Carriages Regulation Bill, 768, 685, 689(2). Dillon's Estate Bill, 697. National Art Gallery and Public Library, 708, 709(2). Deceased Persons Estates Bill, 721, 722. Divorce Amendment Bill, 747, 735(7). Carriages Regulation Bill, 769. Signey Street of the Wholes— Licensing Acts Amendment Bill, 780, 791. Intercolonial Convention—Previous question, 805. It Committees of Att Amendment Bill, 780, 781. Signey Street of the Wholes— Licensing Acts Amendment Bill, 780, 781. Signey Street Street Wholes— Licensing Acts Amendment Bill, 780, 781. Signey Street Street Wholes— Signey Street Street Wholes— Signey Street Street Wholes— Signey Street Street Wholes					
Supply, 409, 436, 633, 705, 773, 776. Glebe Island Bridge, 286. Religious persuasions of pupils attending Public Schools, 287. Whaling Road, North Shore, 301. North Shore Steam Ferry Service, 315. Valouting Seats by acceptance of Office, 330. Mr. Staart's Mineral Conditional Purchases, 331. London Bull, 336. Tohacco Bill, 336. Tohacco Bill, 336. Tohacco Bill, 336. Tohacco Bill, 338. Sydney Corporation Act Amendment Bill, 364. Local Option, 384 (*). Mineral Conditional Purchases Abolition Bill, 403. Criminal Law Amendment Bill (No. 2), 403. Suspension of Mr. A. G. Taylor, 409. Locality Maps of Mining Districts, 413. Railway Rates for Goods, 414. Permanent Artillery Force, 4mendment Bill (No. 2), 445. Medical Bill, 478. Sydney Streets Municipal Loan Bill, 478. Sydney Streets Municipal Loan Bill, 478. Sydney Streets Municipal Loan Bill, 478. Sydney Streets Municipal Loan Bill, 478. District Courts Act Further Amendment Bill, 570. Privilege—Aff. Cameron, 543. District Courts Act Further Amendment Bill, 570. Privilege—Mr. Cameron, 543. District Courts Act Further Amendment Bill, 570. Privilege—Mr. Cameron, 549. District Courts Act Further Amendment Bill, 570. Privilege—Seat of Mr. Trictett, 679. Exclusion of Strangers, 653, 655, 689(*). Dillion's Bates Bill, 679. Raclasion of Strangers, 653, 655, 689(*). Dillion's Bates Bill, 670. National Art Gallery and Public Library, 708, 709(*). Deceased Persons Estates Bill, 721, 722. Diroce Amendment Bill, 784, 735(*). Cormitations Bill, 386(*). Segle), 387(*). Sydney System					
Religious persuasions of pupils attending Public Schools, 287.  Whaling Road, North Shore, 301.  North Shore Steam Ferry Service, 315.  Yacating Seats by acceptance of Office, 330.  Mr. Stuart's Mineral Conditional Purchases, 331.  Customs Duties Bill, 335.  Tobacco Bill, 336.  Railway Extension from Murrumbursh to Blayner, 342, 343.  Sydney Corporation Act Amendment Bill, 364.  Local Option, 384 (2).  Mineral Conditional Furchases Abolition Bill, 403.  Mineral Conditional Furchases Abolition Bill, 403.  Mineral Conditional Furchases Abolition Bill, 403.  Superation of Mr. A. G. Taylor, 409.  Locality Maps of Mining Districts, 413.  Railway Raice for Goods, 414.  Permanent Artillery Force, 429.  District Counts Act Further Amendment Bill (No. 2), 445.  Medical Bill, 458.  Electoral Act Amendment Bill, 472.  Sydney Streets Municipal Loan Bill, 486.  Privilege—Taylor v. Cameron, 543.  District Counts Act Further Amendment Bill, 570.  Privilege—Taylor v. Cameron, 543.  Correspondence relative to the steamship "Zealandia," 676.  Privilege—Mr. Cameron, 639.  Correspondence relative to the steamship "Zealandia," 676.  Privilege—Seat of Mr. Trickett, 679.  Exclusion of Stranger, 655, 658, 689().  Dillon's Estate Bill, 697.  National Art Gallery and Public Library, 708, 709(*).  Decessed Persons Estates Bill, 721, 722.  Divroce Amendment Bill, 747, 735(*).  Carriages Regulation Bill, 768.  Five Bigades Bill, 828, 826(*), 827(*).  Limitation of Actions for Trespass Bill, 831, 832.  Five Bigades Bill, 828, 826(*), 827(*).  Limitation of Actions for Trespass Bill, 831, 832.  Five Bigades Bill, 828, 826(*), 837(*), 897(*), 997(*), 907(*), 908(*), 909, 910(*), 910(*), 910(*), 909, 910(*), 910(*), 910(*), 909, 910(*),					1
Whaling Road, North Shore, 301. North Shore Steam Erry Service, 315. Vacating Seats by acceptance of Office, 330. Mr. Stuart's Mineral Conditional Purchases, 331. Legal Practitioners Amalgamation Bill, 331. Customs Dinties Bill, 335. Tobacco Bill, 336. Railway Extension from Murrumburrah to Blayney, 342, 343. Sydney Corporation Act Amendment Bill, 364. Local Option, 334 (*). Mineral Conditional Purchases Abolition Bill, 403. Criminal Law Amendment Bill (No. 2), 409. Suspension of Mr. A. G. Taylor, 409. Locality Maps of Mining Districts, 413. Railway Rates for Goods, 414. Permasent Artillery Force, Amendment Bill (No. 2), 445. Medical Bill, 458. Relectoral Act Amendment Bill, 472. Sydney Streets Municipal Loan Bill, 488. Relectoral Act Amendment Bill, 472. Sydney Streets Municipal Loan Bill, 488. Privilege —Taylor v. Camenon, 543. District Courts Act Further Amendment Bill, 570. Privilege—Mr. Cameron, 639. Correspondence relative to the steamship "Zealandia," 676. Privilege—Seat of Mr. Trickett, 679. Exclusion of Strangers, 663, 685 (889). Dillon's Betate Bill, 677. National Art Gallery and Public Library, 708, 709 (*). Deceased Persons Estates Bill, 721, 722. Divorce Amendment Bill, 734, 736 (*). Locarriages Regulstion Bill, 766. Licensing Acts Amendment Bill, 780. Intercolonial Convention—Pervious question, 805. IN COMMITTER OF THE WINDLE— Licensing Acts Amendment Bill, 823. Fire Brigades Bill, 825, 826 (*), 827 (*). District Courts & Act Further Amendment Bill (No. 2), 829 (*), 867 (*). Limitation of Actions for Trespass Bill, 831, 832. Free Brigades Bill, 825, 826 (*), 827 (*), 877, 880 (*), 830 (*), 937, 938 (*), 939 (*), 940 (*), 943, 944, 945 (*), 943 (*), 944, 945 (*), 943 (*), 944, 945 (*), 945				, <b>4</b>	l
North Shore Steam Berry Service, 215. Vacating Seats by acceptance of Office, 330. Mr. Stuart's Mineral Conditional Purchases, 331. Legal Practitioners Amalgamation Bill, 331. Customs Duties Bill, 335. Tobacco Bill, 336. Railway Extension from Murrumburrah to Blayney, 342, 343. Sydney Corporation Act Amendment Bill, 364. Local Option, 394 (*). Mineral Conditional Purchases Abolition Bill, 403. Criminal Law Amendment Bill (No. 2), 403. Suspension of Mr. A. G. Taylor, 409. Suspension of Mr. A. G. Taylor, 409. Leading Market for Goods, 414. Permanent Artillery Force, 429. District Courts Acts Further Amendment Bill (No. 2), 445. Medical Bill, 458. Electoral Act Amendment Bill, 472. Sydney Streets Municipal Loan Bill, 488. Privilege—Taylor v. Cameron, 543. District Courts Acts Further Amendment Bill, 570. Privilege—Mr. Cameron, 639. Correspondence relative to the steamship "Zealandia," 676. Privilege—Mr. Cameron, 639. Correspondence relative to the steamship "Zealandia," 676. Privilege—Seat of Mr. Trickett, 679. Exclusion of Strangers, 663, 855, 689 (*). Dilloris Estate Bill, 697. National Art Gallery and Public Library, 708, 709 (*). Decessed Persons Estates Bill, 721, 722. Divorce Amendment Bill, 754, 736 (*). Curriages Regulation Bill, 766. Incensing Acts Amendment Bill, 790, 791. Licensing Acts Amendment Bill, 825, 826 (*), 827 (*). District Courts & Ad Further Amendment Bill, 833. Fire Brigades Bill, 825, 826 (*), 827 (*). District Courts & Ad Further Amendment Bill, 831, 832. Fire Brigades Bill, 826, 838 (*), 834 (*), 880 (*), 891 (*), 905 (*), 904 (*), 905, 904 (*), 905, 906 (*), 907 (*), 906 (*), 907 (*), 908 (*), 907 (*), 908 (*), 907 (*), 908 (*), 907 (*), 908 (*), 907 (*), 908 (*), 907 (*), 908 (*), 907 (*), 908 (*), 907 (*), 908 (*), 907 (*), 908 (*), 907 (*), 908 (*), 907 (*), 908 (*), 907 (*), 908 (*), 907 (*), 908 (*), 907 (*), 908			,		
Vacating Seats by acceptance of Office, 330. Mr. Stuart's Mineral Conditional Purchases, 331. Legal Practitioners Amalgamation Bill, 331. Customs Duties Bill, 335. Tobacco Bill, 336. Railway Extension from Murrumburrah to Blayney, 342, 343. Sydney Corporation Act Amendment Bill, 364. Local Option, 384 (*). Mineral Conditional Purchases Abolition Bill, 403. Criminal Law Amendment Bill (No. 2), 403. Suspension of Mr. A. G. Taylor, 409. Locality Map of Mining Districts, 413. Railway Rates for Goods, 414. Permanent Artillory Force, 422. District Courts Act Further Amendment Bill (No. 2), 445. Medical Bill, 487. Setuer Streets Municipal Loan Bill, 488. Fririlega — Taylor ex Comeon, 543. District Courts Act Further Amendment Bill, 570. Privilega—Taylor ex Cameon, 543. District Courts Act Further Amendment Bill, 570. Privilega—Mr. Cameron, 639. Correspondence relative to the steamship "Zealandia," 676. Privilega—Mr. Cameron, 639. Correspondence relative to the steamship "Zealandia," 676. Privilega—Seate of Mr. Trickett, 679. Exclusion of Strangers, 663, 685, 689(*). Dillon's Bateta Bill, 1877. Dillon's Bateta Bill, 1877. National Art Gallery and Public Library, 708, 709(*). Deceased Persons Estates Bill, 731, 722. Divorce Amendment Bill, 734, 735(*). Carriages Regulation Bill, 766. Licensing Acts Amendment Bill, 780. Intercolonial Convention—Pervious question, 805. Is Committee of the Whole: Licensing Acts Amendment Bill, 823. Fire Brigades Bill, 825, 826(*), 837(*). District Courts Act Further Amendment Bill (No. 2), 829(*), 867(*). S89(*), 890, 822, 839(*), 834(*), 837(*), 838(*), 831, 832. Fire Brigades Bill, 835(*), 837(*), 837(*), 838(*), 831, 832. Crovn Lands Bill, 836(*), 839, 877(*), 839(*), 836(*), 937(*), 936(*), 937, 938(*), 939(*), 936(*), 937(*), 938(*), 939(*), 936(*), 937(*), 938(*), 939(*), 936(*), 937(*), 938(*), 939(*), 936(*), 937(*), 938(*), 939(*), 936(*), 937(*), 938(*), 939(*), 939(*), 939(*), 939(*), 939(*), 939(*), 939(*), 939(*), 939(*), 939(*), 939(*), 939(*), 939(*), 939(*), 939(*), 939(*),				•	
Mr. Stuart's Mineral Conditional Purchases, 331. Legal Practitioners Amalgamation Bill, 331. Customs Duties Bill, 335. Tobacco Bill, 336. Railway Extension from Murrumburrah to Blayney, 342, 343. Sydney Corporation Act Amendment Bill, 364. Local Option, 334 (*). Mineral Conditional Purchases Abolition Bill, 403. Criminal Law Amendment Bill (No. 2), 403. Suspension of Mr. A. G. Taylor, 409. Locality Maps of Mining Districts, 413. Railway Rates for Goods, 414. Permanent Artillery Force, 429. District Courts Act Further Amendment Bill (No. 2), 445. Medical Bill, 458. Electoral Act Amendment Bill, 472. Sydney Streets Minnicpal Loan Bill, 486. Privilege—Taylor o. Cameron, 543. District Courts Act Further Amendment Bill, 570. Privilege—Mr. Cameron, 659. Scorrespondence relative to the steamship "Zeslandia," 676. Privilege—Mr. Cameron, 659. Scorrespondence relative to the steamship "Zeslandia," 676. Privilege—Mr. Cameron, 659. Scolusion of Strangers, 663, 685, 689(*). Dillon's Steate Bill, 577. National Art Gallery and Public Library, 708, 709(*). Deceased neone Bisles Bill, 721, 722. Deceased neone Bisles Bill, 721, 722. Deceased neone Bisles Bill, 721, 722. Carriages Regulation Bill, 766. Licensing Acts Amendment Bill, 789. Licensing Acts Amendment Bill, 823. Fire Brigades Bill, 852, 852(*), 827(*). District Courts Act Further Amendment Bill (No. 2), 829(*), 867(*). Limitation of Actions for Trespass Bill, 831, 832. Consolidated Revenue Fund Bill, 834. Crown Lands Bill, 366(*), 839, 877, 878(*), 880(*), 881, 882(*), 885(*), 885(*), 886(*), 887, 889(*), 890, 892, 893(*), 990(*), 90(*)					
Customs Duties Bill, 336.  Railway Extension from Murrumburrah to Blayney, 342, 343.  Sydney Opporation Act Amendment Bill, 364.  Local Option, 384 (*).  Mineral Conditional Purchases Abolition Bill, 403.  Criminal Law Amendment Bill (No. 2), 403.  Suspension of Mr. A. G. Taylor, 409.  Locality Maps of Mining Districts, 413.  Railway Rates for Geods, 414.  Permanent Artillery Force, 429.  District Courts Act Further Amendment Bill (No. 2), 445.  Medical Bill, 458.  Electoral Act Amendment Bill, 472.  Sydney Streets Municipal Loan Bill, 486.  Privilege—Taylor v. Cameron, 543.  District Courts Act Further Amendment Bill, 570.  Privilege—Mr. Cameron, 639.  Correspondence relative to the steamship "Zealandis," 676.  Privilege—State Bill, 687.  Exclusion of Strangers, 663, 685, 689(*).  Dillon's Estate Bill, 677.  National Art Gallery and Public Library, 708, 709(*).  Deceased Persons Estates Bill, 721, 722.  Divorce Amendment Bill, 734, 735(*).  Carriages Regulation Bill, 766.  Licensing Acts Amendment Bill, 780, 791.  Intercolonial Convention—Pervious question, 805.  In Committee of the Winols—  Licensing Acts Amendment Bill, 780, 791.  Intercolonial Convention—Pervious question, 805.  In Committee of the Winols—  Licensing Acts Amendment Bill, 825, 826(*), 827(*).  District Courts Act Further Amendment Bill (No. 2), 829(*), 867(*).  Limitation of Actions for Trespass Bill, 831, 832.  Cronsolidated Revenue Fund Bill, 834.  Crown Lands Bill, 836(*), 839, 877, 878(*), 889(*), 881, 882(*), 883, 884(*), 885, 6(*), 887, 887(*), 890, 892, 839(*), 894(*), 935(*), 937, 938(*), 934(*), 935(*), 936(*			•	•	-
Tobacco Bill, 336. Railway Extension from Murrumburrah to Blayney, 342, 343. Sydney Corporation Act Amendment Bill, 364. Local Option, 384 (*). Mineral Conditional Purchases Abolition Bill, 403. Criminal Law Amendment Bill (No. 2), 403. Suspension of Mr. A. G. Taylor, 409. Locality Maps of Mining Districts, 413. Railway Rates for Goods, 414. Permanent Artillery Force, 429. District Courts Act Further Amendment Bill (No. 2), 445. Medical Bill, 458. Electoral Act Amendment Bill, 472. Sydney Streets Municipal Loan Bill, 486. Privilege—Taylor v. Cameron, 543. District Courts Act Further Amendment Bill, 570. Privilege—Mr. Cameron, 639. Correspondence relative to the steamship "Zealandia," 676. Privilege—Seat of Mr. Trickett, 679. Exclusion of Strangers, 663, 855, 689 (*). Dillon's Betate Bill, 697. National Art Gallery and Public Library, 708, 709 (*). Decased Persons Betates Bill, 721, 722. Divorce Amendment Bill, 734, 735 (*). Carriages Regulation Bill, 766. Licensing Acts Amendment Bill, 780. Intercolonial Convention—Previous question, 805. IV COMMUTES OF THE WINDS: Licensing Acts Amendment Bill, 823. Fire Brigades Bill, 825, 826 (*), 827 (*). District Courts Acts Further Amendment Bill (No. 2), 829 (*), 867 (*). Limitation of Actions for Theepass Bill, 831, 832. Consolidated Revenue Fund Bill, 834. Crown Lands Bill, 386 (*), 839, 877, 878 (*), 889 (*), 891, 892 (*), 905 (*), 904 (*), 905, 904 (*), 905, 907 (*), 905 (*), 909 (*), 901 (*),					
Railway Extension from Murrumburrah to Blayney, 342, 343. Sydney Corporation Act Amendment Bill, 364. Local Option, 384 (?). Mineral Conditional Purchases Abolition Bill, 403. Criminal Law Amendment Bill (No. 2), 403. Suspension of Mr. A. G. Taylor, 409. Locality Maps of Mining Districts, 413. Railway Rates for Goods, 414. Permanent Artillery Force, 429. District Courts Act Further Amendment Bill (No. 2), 445. Kedical Bill, 458. Fletcoral Act Amendment Bill, 472. Sydney Streets Municipal Loan Bill, 486. Frivilege — Taylor v. Omeron, 543. District Courts Act Further Amendment Bill, 570. Privilege — Taylor v. Omeron, 543. Oistrict Courts Act Further Amendment Bill, 570. Privilege— Mr. Cameron, 639. Correspondence relative to the steamship "Zealandia," 676. Privilege—Seat of Mr. Trickett, 679. Exclusion of Strangers, 653, 655, 659 (?). Dillon's Estate Bill, 697. National Art Gallery and Public Library, 708, 709 (?). Deceased Persons Estates Bill, 721, 722. Divorce Amendment Bill, 734, 735 (?). Carriages Regulation Bill, 766. Licensing Acts Amendment Bill, 790, 791. Intercolonial Coveration—Previous question, 805. In Committee or The Whole— Licensing Acts Amendment Bill, 823. Fire Brigades Bill, 825, 826 (?), 827 (?). District Courts Act Further Amendment Bill (No. 2), 829 (?), 867 (?). Limitation of Actions for Trepnss Bill, 331, 832. Crossolidated Revenue Frund Bill, 844. Crown Lands Bill, 836 (?), 839, 877, 878 (?), 880 (?), 881, 882 (?), 883, 884 (?), 885 (?), 986 (?), 997 (?), 903 (?), 909, 910 (?), 911 (?), 912 (?), 913, 915, 916 (?), 917 (?), 903 (?), 909, 910 (?), 911 (?), 912 (?), 913, 915, 916 (?), 917 (?), 903 (?), 909, 910 (?), 911 (?), 912 (?), 913, 915, 916 (?), 917 (?), 903 (?), 909, 910 (?), 911 (?), 912 (?), 913, 915, 916 (?), 917 (?), 903 (?), 909, 910 (?), 911 (?), 912 (?), 913, 915, 916 (?), 917 (?), 903 (?), 909, 910 (?), 911 (?), 912 (?), 913, 915, 916 (?), 917 (?), 903 (?), 909, 910 (?), 911 (?), 912 (?), 913, 915, 916 (?), 917 (?), 903 (?), 909, 910 (?), 917 (?), 918 (?), 918 (?), 918 (?), 9				•	
Sydney Corporation Act Amendment Bill, 364. Local Option, 384 (?). Mineral Conditional Purchases Abolition Bill, 403. Criminal Law Amendment Bill (No. 2), 403. Suspension of Mr. A. G. Taylor, 409. Locality Maps of Mining Districts, 413. Railway Rates for Goods, 414. Permanent Artillery Force, 429. District Courts Act Further Amendment Bill (No. 2), 445. Medical Bill, 458. Electoral Act Amendment Bill, 472. Sydney Streets Municipal Loan Bill, 486. Privilege—Taylor v. Cameron, 543. District Courts Act Further Amendment Bill, 570. Privilege—Mr. Cameron, 639. Correspondence relative to the steamship "Zealandia," 676. Privilege—Seat of Mr. Trickett, 679. Exclusion of Strangers, 663, 685, 689(2). Dillon's Estate Bill, 697. Rational Art Gallery and Public Library, 708, 709(?). Deceased Persons Estates Bill, 724, 732(?). Carriages Regulation Bill, 766. Licensing Acts Amendment Bill, 790, 791. Intercolonial Convention—Trevious question, 805. IN COMMITTEE OF HIE WHOLE:— Licensing Acts Amendment Bill, 782. Fire Brigades Bill, 828, 826(?), 827(?). District Courts Act Further Amendment Bill (No. 2), 829(?), 867(?). Limitation of Actions for Trespass Eill, 831, 832. Crown Lands Bill, 836(?), 839, 877, 878(.), 880(?), 831, 882(?), 883, 884(?), 895(?), 906(?), 907(?), 903(?), 909, 910(?), 911(?), 912(?), 913, 915, 916(?), 917, 918(?), 919(?), 902(?), 924(?), 936(.), 937, 930(.), 931(.), 931(.), 932(.), 934(.), 935(.), 937, 938(.), 937, 938(.), 937, 938(.), 937, 938(.), 937, 938(.), 937, 938(.), 937, 938(.), 937, 938(.), 937, 938(.), 937, 938(.), 937, 938(.), 937, 938(.), 937, 938(.), 936(.), 937, 938(.), 937, 938(.), 937, 938(.), 937, 938(.), 937, 938(.), 937, 938(.), 937, 938(.), 937, 938(.), 937, 938(.), 937, 938(.), 937, 938(.), 937, 938(.), 937, 938(.), 938(.), 937, 938(.), 937, 938(.), 937, 938(.), 937, 938(.), 937, 938(.), 937, 938(.), 937, 938(.), 937, 938(.), 937, 938(.), 937, 938(.), 937, 938(.), 937, 938(.), 937, 938(.), 938(.), 938(.), 938(.), 938(.), 938(.), 938(.), 938(.), 938(.), 938(.), 938(.), 938(.), 938(.), 9					
Local Option, 384 (?).  Mineral Conditional Purchases Abolition Bill, 403.  Criminal Law Amendment Bill (No. 2), 403.  Suspension of Mr. A. G. Taylor, 409.  Locality Maps of Mining Districts, 413.  Railway Rates for Goods, 414.  Permanent Artillery Force, 429.  District Courts Act Further Amendment Bill (No. 2), 445.  Medical Bill, 458.  Electoral Act Amendment Bill, 472.  Sydney Streets Municipal Loan Bill, 486.  Frivilege—Taylor v. Cameron, 543.  District Courts Act Further Amendment Bill, 570.  Privilege—Mr. Cameron, 639.  Correspondence relative to the steamship "Zealandia," 676.  Privilege—Seat of Mr. Trickett, 679.  Exclusion of Strangers, 653, 685, 686(?).  Dillon's Estate Bill, 697.  National Art Gallery and Public Library, 708, 709(?).  Deceased Persons Estates Bill, 721, 722.  Divorce Amendment Bill, 734, 735(?).  Carriagea Regulation Bill, 736, 73(?).  Carriagea Regulation Bill, 766.  Licensing Acts Amendment Bill, 823.  Fire Brigades Bill, 825, 826(?), 827(?).  District Courts Act Further Amendment Bill (No. 2), 829(?), 867(?).  Limitation of Actions for Treepass Bill, 81, 83, 82.  Consolidated Revenue Fund Bill, 834.  Crown Lands Bill, 836(?), 839, 877, 878(?), 880(?), 881, 882(?), 883, 884(?), 885(?), 886(?), 887, 883(?), 890, 892, 890(?), 901(?), 903(?), 901(?), 912(?), 913, 915, 916(?), 917, 918(?), 919(?), 902, 922(?), 934(?), 926(?), 927, 930(?), 931(?), 932(?), 933(?), 934(?), 936(?), 937, 930(?), 931(?), 932(?), 934(?), 936(?), 937, 930(?), 931(?), 932(?), 934(?), 936(?), 937, 930(?), 931(?), 932(?), 934(?), 936(?), 937, 930(?), 931(?), 932(?), 936(?), 936(?), 937, 938(?), 939, 940(?), 939, 940(?), 930(?), 944, 945(?), 246, 965(?), 967(?), 964, 965(?), 967(?).  Constitution Act Amendment Bill, 832.  Consolidation Act					
Mineral Conditional Purchases Abolition Bill, 403. Criminal Law Amendment Bill (No. 2), 408. Suspension of Mr. A. G. Taylor, 409. Locality Maps of Mining Districts, 413. Railway Rates for Goods, 414. Permanent Artillery Force, 429. District Courts Act Further Amendment Bill (No. 2), 445. Medical Bill, 458. Electoral Act Amendment Bill, 472. Sydney Streets Municipal Loan Bill, 486. Privilege—Taylor v. Cameron, 543. District Courts Act Further Amendment Bill, 570. Privilege—Mr. Cameron, 639. Correspondence relative to the steamship "Zealandia," 676. Privilege—Mr. Cameron, 639. Correspondence relative to the steamship "Zealandia," 676. Privilege—Seat of Mr. Tricket, 679. Exclusion of Strangers, 663, 685, 689(2). Dillon's Estate Bill, 697. National Art Gallery and Public Library, 708, 709(2). Deceased Persons Estates Bill, 721, 722. Divorce Amendment Bill, 734, 735(2). Carriages Regulation Bill, 766. Licensing Acts Amendment Bill, 760. Licensing Acts Amendment Bill, 780, 791. Intercolonial Convention—Previous question, 805. IN COMMITTEE OF ATTE WHOLE:— Licensing Acts Amendment Bill, 823. Fire Brigades Bill, 825, 826(2), 827(2). District Courts Act Further Amendment Bill (No. 2), 829(2), 867(2). Limitation of Actions for Trespass Eill, 831, 832. Crown Lands Bill, 836(2), 839, 877, 878(2), 880(2), 831. S82(3), 890, 892, 893(3), 894(3), 897, 898(3), 890(3), 907(3), 904(3), 905, 906(7), 907(3), 905(3), 909, 910(7), 911(3), 912(3), 913(3), 914(3), 917(3), 918(3), 937, 938(3), 934, 945(3), 937, 938(3), 938(3), 934(4), 935(3), 938(3), 934(4), 935(3), 938(3), 934(4), 935(3), 938(3), 934(4), 937(3), 936(3), 937(4), 935(3), 937, 938(3), 938					-
Suspension of Mr. A. G. Taylor, 409. Locality Maps of Mining Districts, 413. Railway Rates for Goods, 414. Permanent Artillery Force, 429. District Courts Act Further Amendment Bill (No. 2), 445. Medical Bill, 458. Electoral Act Amendment Bill, 472. Sydney Streets Municipal Loan Bill, 486. Privilege—Taylor v. Cameron, 543. District Courts Act Further Amendment Bill, 570. Privilege—Mr. Cameron, 639. Correspondence relative to the steamship "Zealandia," 676. Privilege—Mr. Cameron, 639. Correspondence relative to the steamship "Zealandia," 676. Privilege—Seat of Mr. Trickett, 679. Exclusion of Strangers, 663, 685, 689(?). Dillon's Estate Bill, 677. National Art Gallery and Public Library, 708, 709 (?). Deceased Persons Batates Bill, 721, 722. Divorce Amendment Bill, 784, 735 (?). Carriages Regulation Bill, 786. Licensing Acts Amendment Bill, 790, 791. Intercolonial Convention—Previous question, 805. In Committee of the Whole— Licensing Acts Amendment Bill, 823. Fire Brigades Bill, 825, 826 (?), 827 (?). District Courts Act Further Amendment Bill (No. 2), 829 (?), 867 (?). Limitation of Actions for Trespass Bill, 831, 832. Consolidated Revenue Fund Bill, 834. Crown Lands Bill, 836(?), 839, 877, 878 (?), 880 (?), 881, 882 (?), 883, 884 (?), 885 (?), 887, 889 (?), 890, 892, 893 (?), 890, 990 (?), 901 (?), 901 (?), 902 (?), 904 (?), 926 (?), 907 (?), 905 (?), 909, 901 (?), 911 (?), 912 (?), 913, 915, 916 (?), 917 (?), 919 (?), 929 (?), 924 (?), 926 (?), 927 (?), 930 (?), 901 (?), 911 (?), 912 (?), 913, 915, 916 (?), 917 (?), 919 (?), 929 (?), 924 (?), 926 (?), 927 (?), 930 (?), 931 (?), 932 (?), 934 (?), 935 (?), 936 (?), 937 (?), 930 (?), 931 (?), 932 (?), 943, 944 (.), 945 (.), 94	Min	eral Conditional Purchases Abolition Bill, 403.			
Locality Maps of Mining Districts, 413. Railway Rates for Goods, 414. Permanent Artillery Force, 429. District Courts Act Further Amendment Bill (No. 2), 445. Medical Bill, 458. Electoral Act Amendment Bill, 472. Sydney Streets Municipal Loan Bill, 486. Privilege—Taylor v. Cameron, 543. District Courts Act Further Amendment Bill, 570. Privilege—Mr. Cameron, 639. Correspondence relative to the steamship "Zealandia," 676. Privilege—Seat of Mr. Trickett, 679. Exclusion of Strangers, 663, 685, 689(2). Dillor's Estate Bill, 697. National Art Gallery and Public Library, 708, 709(2). Deceased Persons Estates Bill, 721, 722. Divorce Amendment Bill, 724, 735(2). Carriages Regulation Bill, 744, 735(2). Carriages Regulation Bill, 745, 735(2). Carriages Regulation Corrention—Previous question, 805. IN COMMITTER OF THE WHOLE:— Licensing Acts Amendment Bill, 790, 791. Intercolonal Convention—Previous question, 805. IN COMMITTER OF THE WHOLE:— Licensing Acts Amendment Bill, 823. Fire Brigades Bill, 825, 826(2), 827(2) District Courts Act Further Amendment Bill (No. 2), 829(2), 867(2). Limitation of Actions for Trespass Bill, 831, 832. Crown Lands Bill, 836(2), 839, 877, 878(2), 880(2), 881, 882(2), 883, 884(2), 885(2), 896(2), 997(2), 903(2), 904(2), 905, 906(2), 907(2), 903(2), 901(2), 91(2), 903(3), 904(2), 902(2), 924(2), 926(2), 927(3), 930(2), 931(3), 931(2), 931(3), 931(2), 931(3), 931(2), 93					
Railway Rates for Goods, 414. Permanent Artillery Frore, 429. District Courts Act Further Amendment Bill (No. 2), 445. Medical Bill, 458. Electoral Act Amendment Bill, 472. Sydney Streets Municipul Loan Bill, 486. Frivilege—Taylor v. Cameron, 543. District Courts Act Further Amendment Bill, 570. Privilege—Mr. Cameron, 639. Correspondence relative to the steamship "Zealandia," 676. Privilege—Seat of Mr. Torkett, 679. Exclusion of Strangers, 653, 658, 658(?). Dillon's Estate Bill, 677. National Art Gallery and Public Library, 708, 709(?). Deceased Persons Estates Bill, 721, 722. Divorce Amendment Bill, 734, 735(?). Carriages Regulation Bill, 766. Licensing Acts Amendment Bill, 790, 791. Intercolonial Convention—Previous question, 805. In Committee of the Wholk:— Licensing Acts Amendment Bill, 823. Fire Brigades Bill, 835, 826(?), 827(?). Limitation of Actions for Treepase Bill, 831, 832. Consolidated Revenue Fund Bill, 834. Consolidated Revenue Fund Bill, 834. Consolidated Revenue Fund Bill, 834. S89(?), 890, 892, 893(?), 893(?), 897(.), 897(.), 997(.), 997(.), 908(.), 990, 910(?), 911(.), 912(.), 920, 992(.), 994(.), 916(.), 927(.), 934(.), 935(.), 937(.), 938(.), 939(.), 939(.), 939(.), 910(.), 911(.), 912(.), 920(.), 944(.), 945(.), 927(.), 926(.), 927(.), 934(.), 944, 945(.), 946(.), 961(.), 961(.), 966(.), 966(.), 967					.
Permanent Artillery Force, 429. District Courts Act Further Amendment Bill (No. 2), 445. Medical Bill, 458. Electoral Act Amendment Bill, 472. Sydney Streets Municipal Loan Bill, 486. Privilege—Taylor v. Cameron, 543. District Courts Act Further Amendment Bill, 570. Privilege—Mr. Cameron, 639. Correspondence relative to the steamship "Zealandia," 676. Privilege—Seat of Mr. Trickett, 679. Exclusion of Strangers, 663, 685, 689(9). Dillor's Estate Bill, 697. National Art Gallery and Public Library, 708, 709(7). Deceased Persons Betates Bill, 721, 722. Divorce Amendment Bill, 734, 735(7). Carriages Regulation Bill, 736, 735(7). Carriages Regulation Bill, 736, 735(7). Carriages Regulation Bill, 736, 735(7). Limitation Convention—Previous question, 805. IN COMMITTEE OF THE WHOLE: Licensing Acts Amendment Bill, 823. Fire Brigades Bill, 825, 826(8), 827(8). District Courts Act Further Amendment Bill (No. 2), 829(2), 867(2). Limitation of Actions for Trespass Bill, 831, 832. Crown Lands Bill, 836(7), 839, 877, 878(2), 880(8), 892(2), 890(3), 904(2), 905, 906(2), 907(2), 903(3), 904(2), 903, 909, 910(7), 911(7), 912(7), 913, 915, 916(4), 917, 918(7), 919(7), 922(9), 924(7), 926(7), 927, 930(7), 931(7), 932(7), 933(7), 934(7), 935(7), 936(7), 936(7), 937, 938(2), 939(2), 943, 944, 945(2), 946, 961, 932(7), 934(2), 943(7), 936(7), 936(7), 937, 938(2), 939(2), 943, 944, 945(2), 946, 961, 963(7), 964, 965(3), 966(3), 967(3). Constitution Act Amendment Bill, 837, 838. Constitution Act Amendment Bill, 837, 838. Constitution Act Amendment Bill, 836, 838. Constitution Act Amendment Bill, 837, 838. Constitution Act Amendment Bill, 847, 848(7), 849(7). Contractors Parliamentary Disqualification Bill, 855. Sydney Corporation Act Amendment Bill, 866. Matrimonial Causes Act Amendment Bill, 856. Matrimonial Causes Act Amendment Bill, 868(4). Nuscull, 858(4). Nuscull, 858(4). Nuscull, 858(4). Nuscull, 858(					-
Medical Bill, 458. Electoral Act Amendment Bill, 472. Sydney Streets Municipal Loan Bill, 486. Privilege—Taylor v. Cameron, 543. District Courls Act Further Amendment Bill, 570. Privilege—Mr. Cameron, 659. Correspondence relative to the steamship "Zealandia," 676. Privilege—Seat of Mr. Trickett, 679. Exclusion of Strangers, 663, 685, 688(2). Dillon's Estate Bill, 697. National Art Gallery and Public Library, 708, 709(2). Decessed Persons Estates Bill, 721, 722. Divorce Amendment Bill, 734, 735(2). Carriages Regulation Bill, 736. Licensing Acts Amendment Bill, 790, 791. Intercolonial Convention—Previous question, 805. IN COMMITTEE OF THE WHOLE— Licensing Acts Amendment Bill, 823. Fire Brigades Bill, 823, 826(2), 827(2). District Courts Act Further Amendment Bill (No. 2), 829(2), 857(2). Limitation of Actions for Trespass Bill, 831, 832. Crown Lands Bill, 836(2), 839, 877, 878(2), 881, 882(2), 883, 884(3), 885(2), 886, 884(2), 897, 898(3), 899(2), 900(2), 901(2), 903, 904(2), 905, 906(2), 907(3), 903(2), 909, 910(2), 911(2), 912(2), 913, 915, 916(3), 917, 918(2), 912(3), 924(3), 924(3), 926(3), 927, 930(3), 931(3), 934(2), 935(4), 935(4), 936(3), 936					
Electoral Act Amendment Bill, 472. Sydney Streets Municipal Loan Bill, 486. Privilege—Taylor v. Cameron, 543. District Courts Act Further Amendment Bill, 570. Privilege—Mr. Cameron, 639. Correspondence relative to the steamship "Zealandia," 676. Privilege—Seat of Mr. Tricketk, 679. Exclusion of Strangers, 653, 655, 658(2). Dillon's Estate Bill, 697. National Art Gallery and Public Library, 708, 709(2). Deceased Persons Estates Bill, 721, 722. Divorce Amendment Bill, 746. Licensing Acts Amendment Bill, 790, 791. Intercolonial Convention—Previous question, 805. IN COMMITTEE 07 the WHOLE:— Licensing Acts Amendment Bill, 827(2). District Courts Act Further Amendment Bill (No. 2), 829(2), 867(2). Limitation of Actions for Trespass Bill, 831, 832. Consolidated Revenue Fund Bill, 834. Crown Lands Bill, 836(2), 839, 877, 878(2), 880(2), 881, 882(2), 883, 884(2), 885(2), 886(2), 887, 889(2), 890, 892, 893(3), 894(2), 897, 898(3), 899(2), 900(2), 907(3), 908(2), 909, 910(2), 911(2), 912(2), 913, 915, 916(3), 917, 918(2), 919(3), 904(2), 907, 909(3), 909, 910(2), 911(2), 912(2), 913, 915, 916(3), 917, 918(2), 919(3), 924(3), 924(3), 925(3), 930(3), 834(2), 935(3), 934(3), 93			•		
Sydney Streets Municipal Loan Bill, 486. Privilege—Taylor v. Cameron, 539. District Courts Act Further Amendment Bill, 570. Privilege—Mr. Cameron, 639. Correspondence relative to the steamship "Zealandia," 676. Privilege—Seat of Mr. Trickett, 679. Exclusion of Strangers, 663, 668, 689(2). Dillon's Estate Bill, 697. National Art Gallery and Public Library, 708, 709(2). Deceased Persons Estates Bill, 721, 722. Divorce Amendment Bill, 734, 735(2). Carriages Regulation Bill, 766. Licensing Acts Amendment Bill, 790, 791. Intercolonial Convention—Previous question, 805. In COMMITTEE OF THE WHOLE:— Licensing Acts Amendment Bill, 823. Fire Brigades Bill, 825, 826(2), 827(2). District Courts Act Further Amendment Bill (No. 2), 829(3), 867(2). Limitation of Actions for Trespass Bill, 831, 832. Consolidated Revenue Fund Bill, 834. Crown Lands Bill, 836(3), 839, 877, 878(2), 880(2), 881, 882(3), 883, 884(2), 885(3), 895, 887, 889(3), 890, 892, 883(3), 894(2), 887, 889(3), 890, 892, 883(3), 894(2), 887, 889(3), 890, 892, 893(3), 894(2), 997(3), 907(3), 908(3), 909, 910(7), 911(3), 912(3), 913, 915, 916(4), 917, 918(3), 919(3), 990, 910(7), 911(3), 912(3), 913, 915, 916(4), 917, 918(3), 919(3), 920, 922(3), 924(3), 926(4), 927, 930(3), 91(1), 932(3), 934(3), 934(3), 935(4), 935(4), 935(4), 939, 940(3), 943, 944, 945(2), 945, 944, 945(2), 945, 944, 945(2), 945, 944, 945(2), 945, 944, 945(2), 945, 944, 945(2), 945, 944, 945(2), 945, 944, 945(2), 945, 944, 945(2), 945, 944, 945(2), 945, 944, 945(2), 945, 944, 945(2), 945, 945, 944, 945(2), 945, 945, 945, 945, 945, 945, 945, 945				. *	
Frivilege—Taylor v. Cameron, 543. District Courts Act Further Amendment Bill, 570. Privilege—Mr. Cameron, 639. Correspondence relative to the steamship "Zealandia," 676. Privilege—Seat of Mr. Tricketk, 679. Exclusion of Strangers, 663, 685, 689(2). Dillon's Estate Bill, 697. National Art Gallery and Public Library, 708, 709(2). Deceased Persons Estates Bill, 734, 735(2). Carriages Regulation Bill, 766. Licensing Acts Amendment Bill, 790, 791. Intercolonial Convention—Previous question, 805. IN COMMITTEE OF THE WHODE: Licensing Acts Amendment Bill, 820, 827(2). District Courts Act Further Amendment Bill (No. 2), 829(2), 867(2). Limitation of Actions for Trespass Bill, 831, 832. Crown Lands Bill, 836(2), 839, 877, 878(2), 881, 882(2), 883, 884(3), 885(2), 883, 884(3), 885(2), 893, 893, 893, 893, 893, 893, 893, 893					1
District Courts Act Further Amendment Bill, 570. Privilege—Mr. Cameron, 639. Correspondence relative to the steamship "Zealandia," 676. Privilege—Seat of Mr. Trickett, 679. Exclusion of Strangers, 663, 685, 689(3). Dillon's Estate Bill, 697. National Art Gallery and Public Library, 708, 709(2). Deceased Persons Estates Bill, 721, 722. Divorce Amendment Bill, 734, 735(2). Carriages Regulation Bill, 736. Licensing Acts Amendment Bill, 790, 791. Intercolonial Convention—Previous question, 805. IN COMMITTEE OF THE WHOLE— Licensing Acts Amendment Bill, 823. Fire Brigades Bill, 825, 826(2), 827(2). District Courts Act Further Amendment Bill (No. 2), 829(2), 857(2). Limitation of Actions for Trespass Bill, 831, 832. Consolidated Revenue Fund Bill, 834. Crown Lands Bill, 836(2), 839, 877, 878(2), 880(2), 881, 882(2), 883, 884(2), 885(2), 887, 889(2), 890, 892, 893(3), 894(2), 897, 898(3), 899(2), 900(2), 901(3), 903, 909, 910(3), 911(3), 912(3), 913, 915, 916(3), 917, 918(3), 919(3), 909, 910(3), 911(3), 912(3), 913, 915, 916(3), 917, 918(3), 919(3), 920, 922(3), 924(3), 924(3), 945, 944, 945(2), 946, 961, 963(3), 964, 96(2), 967(3), 960(3), 967(3). Constitution Act Amendment Bill, 817, 838. Constitution Act Amendment Bill, No. 2), 841, 842(3). Customs Duties Bill, 845, 846(2), 847. Tobacco Bill, 847, 848(3), 849(3). Constitution Act Amendment Bill, 851, 861, 869. Custroors Farliamentary Disqualification Bill, 855. Sydney Corporation Act Amendment Bill, 861, 879. Electoral Act Amendment Bill, 882. Oyster Fisheries Bill, 888(2). Trustees Act Amendment Bill, 881. Trustees Act Amendment Bill, 881. Trustees Regulation Bill, 978(3). Musculm, 858(3). Grants in aid to Public Institutions, 859. Petty Sessions, 859(7), 880. Prisons, 860. Conditional Land Sales			-	•	1
Privilege—Mr. Cameron, 639. Correspondence relative to the steamship "Zealandia," 676. Privilege—Seat of Mr. Trickett, 679. Exclusion of Strangers, 663, 685, 689(2). Dillon's Estate Bill, 697. National Art Gallery and Public Library, 708, 709(2). Deceased Persons Estates Bill, 721, 722. Divorce Amendment Bill, 734, 735(2). Carriages Regulation Bill, 766. Licensing Acts Amendment Bill, 790, 791. Intercolonial Convention—Previous question, 805. IN COMMITTES OF THE WHOLE:— Licensing Acts Amendment Bill, 821. Fire Brigades Bill, 825, 826(2), 827(2). District Courts Act Further Amendment Bill (No. 2), 829(2), 867(2). Limitation of Actions for Trespass Bill, 831, 832. Consolidated Revenue Fund Bill, 834. Crown Lands Bill, 836(2), 839, 877, 878(2), 880(2), 881. 882(2), 883, 884(3), 885(2), 887, 889(3), 899(2), 990(2), 901(2), 903(3), 904(2), 905, 906(2), 907(2), 903(3), 909, 910(7), 911(2), 912(2), 913, 915, 916(3), 917(9), 913(9), 905(2), 924(2), 924(2), 924(2), 924(3), 946, 961, 963(2), 964, 965(3), 966(2), 937(3), 936(2), 937, 938(2), 939, 940(2), 943, 944, 945(2), 946, 961, 963(2), 964, 965(3), 966(2), 967(3). Constitution Act Amendment Bill, 837, 838. Constitution Act Amendment Bill (No. 2), 841, 842(2). Customs Duties Bill, 845, 846(2), 847. Tobacco Bill, 847, 845(3), 849(2). Contractors Parliamentary Disqualification Bill, 855, 856. Sydney Corporation Act Amendment Bill, 861, 879. Electoral Act Amendment Bill, 882. Oyster Fisheries Bill, 888(2). Trustees Act Amendment Bill, 882. Oyster Fisheries Bill, 888(2). Trustees Regulation Bill, 969, 970. Public Works Loan Bill, 978(2). IN SUPPLY:— Grneral Estimates for 1884:— Treasury, 843. Miscellaneous—Advertising for the Public Service, 843. Public Instruction under-the Act 43 Vic. No. 23, 851, 852(3), 853(2), 854(3), 856, 857(3), 858(2). Museum, 858(2). Grants in aid to Public Institutions, 859. Petty Sessions, 859(2), 860. Prisons, 860. Conditional Land Sales Branch, 863, 864(3). Miscellaneous Services—Secretary for Lands, 864. Department of Public Works, 865.			•		-
Privilege—Seat of Mr. Trickett, 679. Exclusion of Strangers, 663, 685, 689(2). Dillon's Estate Bill, 697. National Art Gallery and Public Library, 708, 709(2). Deceased Persons Estates Bill, 721, 722. Divorce Amendment Bill, 734, 735(2). Carriages Regulation Bill, 766. Licensing Acts Amendment Bill, 790, 791. Intercolonial Convention—Previous question, 805. In Committee of the Whole— Licensing Acts Amendment Bill, 823. Fire Brigades Bill, 825, 826(2), 827(2). District Courts Act Further Amendment Bill (No. 2), 829(2), 867(2). Limitation of Actions for Treepass Bill, 831, 832. Consolidated Revenue Fund Bill, 384. Crown Lands Bill, 836(2), 839, 877, 878(2), 880(2), 881. 882(2), 883, 884(2), 885(2), 886, 882(2), 890, 892, 893(2), 990(2), 901(2), 91(2), 91(3), 930(3), 937, 938(2), 939(2), 901(2), 91(2), 91(3), 932(3), 934(3), 935(3), 91(3),	Pri	ilege—Mr. Cameron, 639.			ı
Exclusion of Strangers, 663, 685, 689(2). Dillon's Estate Bill, 697. National Art Gallery and Public Library, 708, 709(2). Deceased Persons Estates Bill, 721, 722. Divorce Amendment Bill, 734, 735(2). Carriages Regulation Bill, 766. Licensing Acts Amendment Bill, 790, 791. Intercolonial Convention—Previous question, 805. IN COMMITTEE OF THE WINDS:— Licensing Acts Amendment Bill, 823. Fire Brigades Bill, 825, 826(2), 827(2). District Courts Act Further Amendment Bill (No. 2), 829(2), 867(2). Limitation of Actions for Trespass Bill, 831, 832. Consolidated Revenue Fund Bill, 834. Crown Lands Bill, 836(2), 839, 877, 878(2), 880(2), 881. 882(2), 883, 884(3), 885(2), 887, 889(2), 890, 892, 893(2), 894(2), 897, 898(3), 899(7), 900(2), 901(2), 903(3), 901(2), 911(2), 912(2), 913, 915, 916(3), 917, 918(2), 919(3), 907(3), 931(2), 932(3), 934(2), 935(3), 934(2), 935(3), 936(2), 937, 938(2), 939, 940(2), 922(2), 924(3), 924(3), 946, 961, 963(3), 964, 965(3), 966(2), 967(3). Constitution Act Amendment Bill, 837, 838. Constitution Act Amendment Bill, 873, 838. Constitution Act Amendment Bill, 873, 838. Constitution Act Amendment Bill, 873, 838. Constitution Act Amendment Bill, 874, 842(3). Customs Duties Bill, 4845, 846(2), 847. Tobacco Bill, 847, 848(2), 849(2). Contractors Parliamentary Disqualification Bill, 856. Matrimonial Causes Act Amendment Bill, 866. Matrimonial Causes Act Amendment Bill, 882. Oyster Fisheries Bill, 888(3). Trustees Act Amendment Bill, 881, 882. Oyster Fisheries Bill, 888(3). Trustees Act Amendment Bill, 941(4), 942. Exclusion of Strangers, 949, 950. Trades Hall, 950. Civil Service Bill (No. 2), 953, 954(2), 955, 956(2), 957(2), 958(4), 959(2), 979(2). Carriages Regulation Bill, 998, 970. Public Works Loon Bill, 978(2). IN SUPERY:— Treasury, 843. Miscellaneous—Advertising for the Public Service, 843. Public Instruction under-the Act 43 Vic. No. 23, 851, 852(3), 853(3), 854(3), 856, 857(3), 858(1). Museum, 858(3). Grants in aid to Public Institutions, 859. Petty Sessions, 859(2), 860. Prisons, 860.				·	Ì
Dillon's Estate Bill, 697.  National Art Gallery and Public Library, 708, 709(2).  Deceased Persons Estates Bill, 721, 722.  Divorce Amendment Bill, 734, 735(3).  Carriages Regulation Bill, 766.  Licensing Acts Amendment Bill, 790, 791.  Intercolonial Convention—Previous question, 805.  IN COMMITTEE OF THE WHOLE:—  Licensing Acts Amendment Bill, 823.  Fire Brigades Bill, 285, 826(2), 827(2).  District Courts Act Further Amendment Bill (No. 2), 829(2), 867(2).  Limitation of Actions for Trespass Bill, 831, 832.  Consolidated Revenue Fund Bill, 834.  Crown Lands Bill, 836(2), 839, 877, 878(2), 880(2), 881, 882(2), 883, 884(3), 885(2), 886, 889(2), 907(2), 901(2), 902, 293(3), 884(2), 897, 898(3), 898(3), 899(2), 900(2), 901(2), 903, 904(2), 905(2), 907(2), 905(3), 909, 910(7), 911(2), 912(3), 913, 915, 916(3), 917, 918(2), 919(2), 924(3), 926(2), 927, 930(2), 931(2), 932(3), 933(2), 934(2), 935(2), 935(2), 937, 938(2), 939, 940(2), 943, 944, 945(2), 946, 961, 963(2), 966(2), 966(2), 966(2), 966(2), 966(2), 967(3).  Constitution Act Amendment Bill, 837, 838.  Constitution Act Amendment Bill (No. 2), 841, 842(3).  Customs Duties Bill, 845, 846(2), 847.  Tobacco Bill, 847, 848(3), 849(2).  Contractors Parliamentary Disqualification Bill, 855, 856.  Sydney Corporation Act Amendment Bill, 886.  Matrimonial Causes Act Amendment Bill, 886.  Matrimonial Causes Act Amendment Bill, 882.  Oyster Fisheries Bill, 888(3).  Trustees Act Amendment Bill, 882.  Oyster Fisheries Bill, 888(3).  Trustees Act Amendment Bill, 941(4), 942.  Exclusion of Strangers, 949, 950.  Trades Hall, 950.  Civil Service Bill (No. 2), 953, 954(2), 955, 956(2), 957(2), 958(4), 959(2), 979(2).  Carriages Regulation Bill, 969, 970.  Tradest Hall, 950.  Civil Service Bill (No. 2), 953, 954(2), 955, 956(2), 957(2), 958(4), 959(2), 979(2).  Carriages Regulation under-the Act 43 Vic. No. 23, 851, 852(3), 853(3), 854(3), 856, 857(3), 858(2).  Museum, 858(2).  Grants in aid to Public Institutions, 859.  Petty Sessions, 859(2), 850.  Prisons, 860.  Conditional					İ
National Art Gallery and Public Library, 708, 709(2).  Deceased Persons Estates Bill, 721, 722.  Divorce Amendment Bill, 734, 735(2).  Carriages Regulation Bill, 766.  Licensing Acts Amendment Bill, 790, 791.  Intercolonial Convention—Previous question, 805.  IN COMMITTER OF THE WHOLE:—  Licensing Acts Amendment Bill, 823.  Fire Brigades Bill, 825, 826(2), 827(2).  District Courts Act Further Amendment Bill (No. 2), 829(2), 867(2).  Limitation of Actions for Trespass Bill, 831, 832.  Consolidated Revenue Fund Bill, 834.  Crown Lands Bill, 836(2), 839, 87, 878(2), 880(2), 881, 882(2), 883, 884(3), 885(2), 886, 887, 889(2), 890, 892, 893(3), 894(2), 897, 898(3), 899(2), 990(2), 991(2), 903, 904(2), 905, 907(3), 909, 910(7), 911(2), 912(3), 913, 915, 916(3), 917, 918(2), 919(3), 924(3), 924(3), 926(3), 981(3), 932(3), 933(3), 934(3), 935(3), 937, 938(3), 939, 940(2), 924(3), 926(3), 927, 930(3), 931(3), 932(3), 934(3), 936(3), 937, 938(3), 939, 940(2), 933(3), 944, 945(2), 926(3), 946, 961, 963(3), 963(3), 966(2), 967(3).  Constitution Act Amendment Bill, 837, 838.  Constitution Act Amendment Bill (No. 2), 841, 842(3).  Customs Duties Bill, 845, 846(2), 847.  Tobacco Bill, 847, 848(3), 849(3).  Customs Duties Bill, 845, 846(2), 847.  Tobacco Bill, 847, 848(3), 849(3).  Constitution Act Amendment Bill, 856.  Matrimonial Causes Act Amendment Bill, 856.  Matrimonial Causes Act Amendment Bill, 881.  Trustees Act Amendment Bill, 882.  Oyster Fisheries Bill, 886(3).  Trustees Act Amendment Bill, 882.  Oyster Fisheries Bill, 886(3).  Trustees Act Amendment Bill, 892.  Trustees Act Amendment Bill, 892.  Trustees Act Amendment Bill, 882.  Orstriages Regulation Bill, 969, 970.  Public Works Loan Bill, 998 (2).  IN SUPPLY:—  General Estimates for 1884:—  Treasury, 843.  Miscellaneous—Advertising for the Public Service, 843.  Public Instruction under-the Act 43 Vic. No. 23, 851, 852(3), 853(3), 854(3), 856, 857(3), 658(2).  Museum, 858(3).  Conditional Land Sales Branch, 863, 864(2).  Miscellaneous Services—Secretary for Land					
Deceased Persons Estates Bill, 721, 722. Divorce Amendment Bill, 734, 735(2). Carriages Regulation Bill, 766. Licensing Acts Amendment Bill, 790, 791. Intercolonial Convention—Previous question, 805. IN COMMITTER OF THE WHOLE:— Licensing Acts Amendment Bill, 823. Fire Brigades Bill, 825, 826(2), 827(2). District Courts Act Further Amendment Bill (No. 2), 829(2), 867(2). Limitation of Actions for Trespass Bill, 831, 832. Consolidated Revenue Fund Bill, 834. Crown Lands Bill, 836(2), 839, 877, 878(2), 880(2), 881, 882(2), 883, 884(3), 885(2), 886(2), 887, 889(2), 890, 892, 893(3), 894(4), 897, 898(2), 899(2), 900(2), 901(2), 903, 904(2), 905, 906(2), 907(3), 908(3), 909, 910(7), 911(2), 912(3), 913, 915, 916(3), 917, 918(2), 919(3), 924(3), 924(3), 926(3), 927, 930(3), 931(3), 932(3), 934(2), 935(2), 936(2), 937, 938(2), 939, 940(2), 943, 944, 945(2), 946, 961, 963(2), 964, 965(3), 966(2), 967(3). Constitution Act Amendment Bill, 837, 838. Constitution Act Amendment Bill (No. 2), 841, 842(3). Customs Duties Bill, 845, 846(2), 847. Tobacco Bill, 847, 848(3), 849(3). Customs Duties Bill, 845, 846(2), 847. Tobacco Bill, 847, 848(3), 849(3). Contractors Parliamentary Disqualification Bill, 855, 856. Sydney Corporation Act Amendment Bill, 886. Matrimonial Causes Act Amendment Bill, 886. Matrimonial Causes Act Amendment Bill, 882. Oyster Fisheries Bill, 888(3). Trustees Act Amendment Bill, 882. Oyster Fisheries Bill, 888(3). Trustees Act Amendment Bill, 941(4), 942. Exclusion of Strangers, 949, 950. Trades Hall, 950. Civil Service Bill (No. 2), 953, 954(2), 955, 956(2), 957(2), 958(4), 959(2), 979(2). Carriages Regulation Bill, 969, 970. Public Works Loan Bill, 978(2). IN SUPERY:—  General Estimates for 1884:— Treasury, 843. Miscellaneous—Advertising for the Public Service, 843. Public Instruction under-the Act 43 Vic. No. 23, 851, 852(3), 853(3), 854(3), 856, 857(3), 858(2). Museum, 858(2). Grants in aid to Public Institutions, 859. Petty Sessions, 859(2), 860. Prisons, 860. Conditional Land Sales Branch, 865.				· · ·	
Carriages Regulation Bill, 766. Licensing Acts Amendment Bill, 790, 791. Intercolonial Convention—Previous question, 805. IN COMMITTEE OF THE WHOLE:— Licensing Acts Amendment Bill, 823. Fire Brigades Bill, 825, 826(2), 827(2). District Courts Act Further Amendment Bill (No. 2), 829(2), 867(2). Limitation of Actions for Trespass Bill, 831, 832. **Consolidated Revenue Fund Bill, 834. Crown Lands Bill, 836(2), 839, 877, 878(2), 880(2), 881. 882(2), 883, 884(3), 885(2), 886(2), 887, 889(3), 899, 892, 893(3), 894(2), 897, 898(3), 899(2), 900(2), 901(2), 903, 904(2), 905, 906(2), 907(3), 908(2), 909, 911(2), 912(2), 913, 915, 916(3), 917, 918(2), 919(2), 924(3), 922(2), 924(3), 922(2), 924(3), 926(2), 927, 930(3), 931(2), 932(3), 933(2), 934(2), 935(2), 936(3), 937, 938(3), 939, 940(2), 943, 944, 945(3), 946, 965(3), 966(2), 967(3). Constitution Act Amendment Bill, 837, 838. Constitution Act Amendment Bill, 87,  Sydney Corporation Act Amendment Bill, 861, 879. Electoral Act Amendment Bill, 882. Oyster Fisheries Bill, 888(3). Trustees Act Amendment Bill, 941(4), 942. Exclusion of Strangers, 949, 950. Trades Hall, 950. Civil Service Bill (No. 2), 953, 954(2), 955, 956(2), 957(2), 958(4), 959(2), 979(2). Carriages Regulation Bill, 969, 970. Public Works Loan Bill, 978(3).  IN SUPPTY:— General Estimates for 1884:— Treasury, 843. Miscellaneous—Advertising for the Public Service, 843. Public Instruction under-the Act 43 Vic. No. 23, 851, 852(3), 853(3), 854(3), 856, 857(3), 858(2). Museum, 958(2). Grants in sid to Public Institutions, 859. Petty Sessions, 859(3), 860. Prisons, 860. Conditional Land Sales Branch, 863, 864(3). Miscellaneous Service				* •	
Licensing Acts Amendment Bill, 790, 791. Intercolonial Convention—Previous question, 805. IN COMMITTEE OF THE WHOLE: Licensing Acts Amendment Bill, 823. Fire Brigades Bill, 825, 826(2), 827(2). District Courts Act Further Amendment Bill (No. 2), 829(2), 867(2). Limitation of Actions for Trespass Bill, 831, 832. Consolidated Revenue Fund Bill, 834. Crown Lands Bill, 836(2), 839, 877, 878(2), 880(2), 881. 882(2), 883, 884(2), 885(2), 887, 839(2), 890, 892, 893(3), 894(2), 897, 898(3), 899(2), 900(2), 901(2), 903, 904(2), 905, 906(2), 907(3), 908(3), 909, 910(7), 911(3), 912(3), 913, 915, 916(3), 917, 918(3), 919(3), 905, 906(2), 924(3), 926(3), 927, 930(3), 931(3), 932(3), 933(3), 934(2), 935(2), 936(2), 937, 938(2), 939, 940(2), 943, 944, 945(2), 943, 945, 945(3), 944, 945(3), 946(2), 947, 948(3), 948(4), 945(3), 966(2), 967(3). Constitution Act Amendment Bill, 837, 838. Constitution Act Amendment Bill (No. 2), 841, 842(3). Customs Duties Bill, 845, 846(2), 847. Tobacco Bill, 847, 848(3), 849(2). Contractors Parliamentary Disqualification Bill, 855, 856. Sydney Corporation Act Amendment Bill, 866. Matrimonial Causes Act Amendment Bill, 866. Matrimonial Causes Act Amendment Bill, 882. Oyster Fisheries Bill, 888(3). Trustees Act Amendment Bill, 941(4), 942. Exclusion of Strangers, 949, 950. Trades Hall, 950. Civil Service Bill (No. 2), 953, 954(2), 955, 956(2), 957(2), 958(4), 959(2), 979(2). Carriages Regulation Bill, 969, 970. Public Works Loan Bill, 978(2). IN SUPPTY:—  GENERAL ESTIMATES FOR 1884:— Treasury, 843. Miscellaneous—Advertising for the Public Service, 843. Public Instruction under-the Act 43 Vic. No. 23, 851, 852(3), 853(3), 854(3), 856, 857(3), 858(2). Museum, 858(2). Grants in aid to Public Institutions, 859. Petty Sessions, 859(3), 860. Prisons, 860. Conditional Land Sales Branch, 863, 864(3). Miscellaneous Services—Secretary for Lands, 864. Department of Public Works, 865.			•		1
Intercolonial Convention—Previous question, 805.  IN COMMITTEE OF THE WHOLE:—  Licensing Acts Amendment Bill, 823. Fire Brigades Bill, 825, 826(2), 827(2).  District Courts Act Further Amendment Bill (No. 2), 829(2), 867(2).  Limitation of Actions for Treepass Bill, 831, 832.  Consolidated Revenue Fund Bill, 834.  Crown Lands Bill, 836(2), 839, 877, 878(2), 880(2), 881, 882(2), 883, 884(3), 885(2), 887, 889(2), 890, 892, 893(3), 894(2), 897, 898(3), 899(2), 900(2), 901(2), 903, 904(2), 905, 906(2), 907(3), 905(3), 909, 910(7), 911(3), 912(3), 918, 915, 916(3), 917, 918(3), 919(2), 924(3), 926(2), 924(3), 926(2), 924(3), 926(2), 924(3), 926(2), 924(3), 926(2), 944, 945(2), 946, 961, 963(2), 964, 965(3), 966(2), 967(3).  Constitution Act Amendment Bill, 837, 838.  Constitution Act Amendment Bill (No. 2), 841, 842(3).  Customs Duties Bill, 845, 846(2), 847.  Tobacco Bill, 847, 848(3), 849(3).  Contractors Parliamentary Disqualification Bill, 855, 856.  Sydney Corporation Act Amendment Bill, 861, 879.  Electoral Act Amendment Bill, 882.  Oyster Fisheries Bill, 888(3).  Trustees Act Amendment Bill, 882.  Oyster Fisheries Bill, 888(3).  Trustees Act Amendment Bill, 982.  Oyster Fisheries Bill, 888(3).  Trustees Act Amendment Bill, 980.  Civil Service Bill (No. 2), 953, 954(2), 955, 956(2), 957(2), 958(4), 959(2), 979(2).  Carriages Regulation Bill, 978(2).  IN SUPPLY:—  General Estimates for 1884:—  Treasury, 843.  Miscellaneous—Advertising for the Public Service, 843.  Public Instruction under the Act 43 Vic. No. 23, 851, 852(3), 853(3), 854(3), 856, 857(3), 858(2).  Museum, 858(2).  Grants in aid to Public Institutions, 859.  Petty Sessions, 859(2), 860.  Prisons, 860.  Conditional Land Sales Branch, 863, 864(3).  Miscellaneous Services—Secretary for Lands, 864.  Department of Public Works, 865.			•		
In Committee of the Wiole:— Licensing Acts Amendment Bill, 823. Fire Brigades Bill, 825, 826(2), 827(2). District Courts Act Further Amendment Bill (No. 2), 829(2), 867(2). Limitation of Actions for Trespass Bill, 831, 832.  Consolidated Revenue Fund Bill, 834. Crown Lands Bill, 836(2), 839, 877, 878(2), 880(2), 881, 882(2), 883, 884(3), 885(2), 886(2), 887, 889(2), 890, 892, 893(3), 894(2), 897, 898(3), 899(2), 900(2), 901(2), 903, 904(2), 905, 906(2), 907(3), 903(2), 909, 910(7), 911(3), 912(3), 913, 915, 916(3), 917, 918(2), 919(2), 924, 924(3), 926(2), 927, 930(3), 931(2), 932(3), 933(2), 934(2), 935(2), 937, 938(2), 939, 940(2), 943, 944, 945(2), 946, 961, 963(3), 964, 965(3), 966(2), 967(3). Constitution Act Amendment Bill, (No. 2), 841, 842(3). Customs Duties Bill, 845, 846(2), 847. Tobacco Bill, 847, 848(3), 849(3). Contractors Parliamentary Disqualification Bill, 855, 856. Sydney Corporation Act Amendment Bill, 861, 879. Electoral Act Amendment Bill, 882. Oyster Fisheries Bill, 886(3). Trustees Act Amendment Bill, 881. Constitution of Strangers, 949, 950. Trades Hall, 950. Civil Service Bill (No. 2), 953, 954(2), 955, 956(2), 957(2), 958(4), 959(2), 979(3). Carriages Regulation Bill, 969, 970. Public Works Loan Bill, 978(2). In Supply:— General Estimates for 1884:— Treasury, 843. Miscellaneous—Advertising for the Public Service, 843. Public Instruction under the Act 43 Vic. No. 23, 851, 852(3), 853(3), 854(3), 856, 857(3), 858(2). Museum, 858(3). Grants in aid to Public Institutions, 859. Petty Sessions, 859(7), 850. Prisons, 860. Conditional Land Sales Branch, 863, 864(3). Miscellaneous Services—Secretary for Lands, 864. Department of Public Works, 865.					
Fire Brigades Bill, 825, 826(2), 827(2).  District Courts Act Further Amendment Bill (No. 2), 829(2), 867(2).  Limitation of Actions for Trespass Bill, 831, 832.  Consolidated Revenue Fund Bill, 834.  Crown Lands Bill, 836(2), 839, 877, 878(2), 880(2), 881. 882(2), 883, 884(3), 885(2), 886(2), 887, 889(3), 890, 892, 893(3), 894(2), 897, 898(4), 899(2), 900(2), 901(2), 903, 904(2), 905, 906(2), 907(3), 908(3), 909, 910(2), 911(2), 912(2), 913, 915, 916(3), 917, 918(2), 919(2), 920, 922(2), 924(7), 926(3), 927, 930(3), 931(2), 932(3), 932(2), 934(2), 935(2), 936(2), 937, 938(2), 939, 940(2), 943, 944, 945(2), 943, 943(2), 964, 965(3), 966(2), 967(3).  Constitution Act Amendment Bill, 837, 838.  Constitution Act Amendment Bill (No. 2), 841, 842(3).  Customs Duties Bill, 845, 846(2), 847.  Tobacco Bill, 847, 848(3), 849(3).  Contractors Parliamentary Disqualification Bill, 855, 856.  Sydney Corporation Act Amendment Bill, 861, 879.  Electoral Act Amendment Bill, 882.  Oyster Fisheries Bill, 888(3).  Trustees Act Amendment Bill, 891, 879.  Electoral Act Amendment Bill, 941(4), 942.  Exclusion of Strangers, 949, 950.  Civil Service Bill (No. 2), 953, 954(2), 955, 956(2), 957(2), 958(4), 959(2), 979(2).  Carriages Regulation Bill, 969, 970.  Public Works Loan Bill, 978(2).  IN SUPPLY:—  GENERAL ESTIMATES FOR 1884:—  Treasury, 843.  Miscellaneous—Advertising for the Public Service, 843.  Public Instruction under-the Act 43 Vic. No. 23, 851, 852(3), 853(3), 854(3), 856, 857(3), 858(2).  Museum, 858(7).  Grants in aid to Public Institutions, 859.  Petty Sessions, 859(2), 860.  Conditional Land Sales Branch, 863, 864(3).  Miscellaneous Services—Secretary for Lands, 864.  Department of Public Works, 865.			•		
District Courts Act Further Amendment Bill, 831, 832.  Consolidated Revenue Fund Bill, 834, 832.  Consolidated Revenue Fund Bill, 834.  Crown Lands Bill, 836(2), 839, 877, 878(2), 880(2), 881, 882(2), 883, 884(3), 885(2), 886, 889(2), 890, 892, 893(3), 894(2), 897, 898(3), 899(2), 900(2), 901(2), 903, 904(2), 905, 906(2), 907(3), 908(3), 909, 910(2), 911(3), 912(2), 913, 915, 916(3), 917, 918(2), 919(2), 920, 922(2), 924(3), 926(2), 927, 930(3), 931(2), 932(3), 933(2), 934(2), 935(2), 936(2), 937, 938(3), 939, 940(2), 943, 944, 945(2), 946, 961, 963(3), 964, 965(3), 966(2), 967(3).  Constitution Act Amendment Bill, 837, 838.  Constitution Act Amendment Bill, 80, 2), 841, 842(3).  Customs Duties Bill, 845, 846(2), 847.  Tobacco Bill, 847, 848(3), 849(3).  Contractors Parliamentary Disqualification Bill, 855, 856.  Sydney Corporation Act Amendment Bill, 861, 879.  Electoral Act Amendment Bill, 882.  Oyster Fisheries Bill, 888(3).  Trustees Act Amendment Bill, 882.  Oyster Fisheries Bill, 888(3).  Trustees Act Amendment Bill, 941(4), 942.  Exclusion of Strangers, 949, 950.  Trades Hall, 950.  Civil Service Bill (No. 2), 953, 954(2), 955, 956(2), 957(3), 958(4), 959(2), 979(2).  Carriages Regulation Bill, 969, 970.  Public Works Loan Bill, 978(2).  IN SUPPLY:—  GENERAL ESTIMATES FOR 1884:—  Treasury, 843.  Miscellaneous—Advertising for the Public Service, 843.  Public Instruction under the Act 43 Vic. No. 23, 851, 852(3), 853(3), 854(3), 856, 857(3), 858(2).  Museum, 858(2).  Grants in aid to Public Institutions, 859.  Petty Sessions, 859(2), 860.  Conditional Land Sales Branch, 863, 864(3).  Miscellaneous Services—Secretary for Lands, 864.  Department of Public Works, 865.					
Limitation of Actions for Trespass Bill, 831, 832.  Consolidated Revenue Fund Bill, 834.  Crown Lands Bill, 836(²), 839, 877, 878(²), 880(²), 881. 882(²), 883, 884(³), 885(²), 886(²), 887, 889(²), 890, 892, 893(³), 894(²), 897, 898(³), 899(²), 900(²), 961(²), 903, 904(²), 905, 906(²), 907(³), 908(²), 909, 910(²), 911(²), 912(²), 913, 915, 916(³), 917, 918(²), 919(²), 920, 922(²), 924(³), 926(²), 927, 930(³), 931(²), 938(²), 933(²), 934(²), 935(²), 936(²), 937, 938(²), 939, 940(²), 943, 944, 945(²), 946, 961, 963(²), 964, 965(³), 966(²), 967(³).  Constitution Act Amendment Bill, 837, 838.  Constitution Act Amendment Bill, 837, 838.  Constitution Act Amendment Bill, 847.  Tobacco Bill, 847, 848(³), 849(³).  Customs Duties Bill, 845, 846(²), 847.  Tobacco Bill, 847, 848(³), 849(³).  Contractors Parliamentary Disqualification Bill, 855, 856.  Sydney Corporation Act Amendment Bill, 856.  Matrimonial Causes Act Amendment Bill, 861, 879.  Electoral Act Amendment Bill, 882.  Oyster Fisheries Bill, 888(³).  Trustees Act Amendment Bill, 881.  Trustees Act Amendment Bill, 941(*), 942.  Exclusion of Strangers, 949, 950.  Trades Hall, 950.  Civil Service Bill (No. 2), 953, 954(²), 955, 956(²), 957(²), 958(¹), 959(²), 979(²).  Carriages Regulation Bill, 969, 970.  Public Works Loan Bill, 978(²).  IN SUFFIY:—  GENERAL ESTIMATES FOR 1884:—  Treasury, 843.  Miscellaneous—Advertising for the Public Service, 843.  Public Instruction under-the Act 43 Vic. No. 23, 851, 852(³), 853(³), 854(³), 856, 857(³), 858(²).  Museum, 858(²).  Grants in aid to Public Institutions, 859.  Petty Sessions, 859(²), 860.  Conditional Land Sales Branch, 863, 864(³).  Miscellaneous Services—Secretary for Lands, 864.  Department of Public Works, 865.					
Consolidated Revenue Fund Bill, 834. Crown Lands Bill, 836(2), 839, 877, 878(2), 880(2), 881, 882(2), 883, 884(3), 885(2), 886(2), 887, 889(2), 890, 892, 893(3), 894(2), 897, 898(3), 899(2), 900(2), 901(2), 903, 904(2), 905, 906(2), 907(3), 908(2), 909, 910(2), 911(2), 912(2), 913, 915, 916(3), 917, 918(2), 919(3), 920, 922(2), 924(3), 926(2), 927, 930(3), 931(2), 932(2), 933(2), 934(2), 935(2), 936(2), 937, 938(2), 939, 940(2), 943, 944, 945(2), 946, 961, 963(2), 964, 965(3), 966(2), 967(3). Constitution Act Amendment Bill, 837, 838. Constitution Act Amendment Bill, 80, 20, 841, 842(3). Customs Duties Bill, 845, 846(2), 847. Tobacco Bill, 847, 848(3), 849(3). Contractors Parliamentary Disqualification Bill, 855, 856. Sydney Corporation Act Amendment Bill, 856. Matrimonial Causes Act Amendment Bill, 861, 879. Electoral Act Amendment Bill, 882. Oyster Fisheries Bill, 888(3). Trustees Act Amendment Bill, 941(4), 942. Exclusion of Strangers, 949, 950. Trades Hall, 950. Civil Service Bill (No. 2), 953, 954(2), 955, 956(2), 957(2), 958(4), 959(2), 979(2). Carriages Regulation Bill, 969, 970. Public Works Loan Bill, 978(2). IN SUPPLY:— Treasury, 843. Miscellaneous—Advertising for the Public Service, 843. Public Instruction under-the Act 43 Vic. No. 23, 851, 852(3), 853(3), 854(3), 856, 857(3), 858(2). Museum, 858(2). Grants in aid to Public Institutions, 859. Petty Sessions, 859(2), 860. Prisons, 860. Conditional Land Sales Branch, 863, 864(3). Miscellaneous Services—Secretary for Lands, 864. Department of Public Works, 865.			•		
889(2), 890, 892, 893(3), 894(2), 897, 898(3), 899(2), 900(2), 961(2), 903, 904(2), 905, 906(2), 907(3), 908(3), 909, 910(2), 911(2), 912(3), 915, 916(3), 917, 918(2), 919(2), 920, 922(2), 924(3), 926(2), 927, 930(3), 931(2), 932(3), 934(2), 935(2), 936(2), 937, 938(2), 939, 940(2), 943, 944, 945(2), 946, 961, 963(2), 964, 965(3), 966(2), 967(3).  Constitution Act Amendment Bill, 837, 838.  Constitution Act Amendment Bill (No. 2), 841, 842(3).  Customs Duties Bill, 845, 846(2), 847.  Tobacco Bill, 847, 848(3), 849(3).  Contractors Parliamentary Disqualification Bill, 855, 856.  Sydney Corporation Act Amendment Bill, 861, 879.  Electoral Act Amendment Bill, 882.  Oyster Fisheries Bill, 888(3).  Trustees Act Amendment Bill, 941(4), 942.  Exclusion of Strangers, 949, 950.  Trades Hall, 950.  Civil Service Bill (No. 2), 953, 954(2), 955, 956(2), 957(2), 958(4), 959(2), 979(2).  Carriages Regulation Bill, 969, 970.  Public Works Loan Bill, 978(2).  IN SUPELY:—  General Estimates for 1884:—  Treasury, 843.  Miscellaneous—Advertising for the Public Service, 843.  Public Instruction under-the Act 43 Vic. No. 23, 851, 852(3), 853(3), 854(3), 856, 857(3), 858(2).  Museum, 858(2).  Grants in aid to Public Institutions, 859.  Petty Sessions, 859(2), 860.  Conditional Land Sales Branch, 863, 864(3).  Miscellaneous Services—Secretary for Lands, 864.  Department of Public Works, 865.	*Con	solidated Revenue Fund Bill, 834.			1
907(3), 908(3), 909, 110(2), 911(2), 912(2), 913, 915(3), 916(3), 917, 918(2), 920, 922(2), 924(3), 926(2), 927, 930(3), 931(2), 932(3), 933(2), 934(2), 935(2), 936(2), 937, 938(2), 939, 940(2), 943, 944, 945(2), 946, 961, 963(2), 965(3), 966(2), 967(3).  Constitution Act Amendment Bill, 837, 838.  Constitution Act Amendment Bill (No. 2), 841, 842(3).  Customs Duties Bill, 845, 846(2), 847.  Tobacco Bill, 847, 848(3), 849(3).  Contractors Parliamentary Disqualification Bill, 855.  Sydney Corporation Act Amendment Bill, 856.  Matrimonial Causes Act Amendment Bill, 861, 879.  Electoral Act Amendment Bill, 882.  Oyster Fisheries Bill, 888(3).  Trustees Act Amendment Bill, 941(4), 942.  Exclusion of Strangers, 949, 950.  Trades Hall, 950.  Civil Service Bill (No. 2), 953, 954(2), 955, 956(2), 957(2), 958(4), 959(2), 979(2).  Carriages Regulation Bill, 969, 970.  Public Works Loan Bill, 978(2).  IN SUFPLY:—  GENEBAL ESTIMATES FOR 1884:—  Treasury, 843.  Miscellaneous—Advertising for the Public Service, 843.  Public Instruction under the Act 43 Vic. No. 23, 851, 852(3), 853(3), 854(3), 856, 857(3), 858(2).  Museum, 858(2).  Grants in aid to Public Institutions, 859.  Petty Sessions, 859(2), 860.  Prisons, 860.  Conditional Land Sales Branch, 863, 864(3).  Miscellaneous —Services —Secretary for Lands, 864.  Department of Public Works, 865.	Cro	vn Lands Bill, 836(2), 839, 877, 878(2), 880(2), 881, 882(2), 88	33, 884(³), 885(	(2), 886(2), 88°	7,
924(*), 926(*), 927, 930(*), 931(*), 932(*), 933(*), 934(*), 935(*), 936(*), 937, 938(*), 939, 940(*), 943, 944, 945(*), 946, 961, 963(*), 966(*), 967(*).  Constitution Act Amendment Bill, 837, 838.  Constitution Act Amendment Bill (No. 2), 841, 842(*).  Customs Duties Bill, 845, 846(*), 847.  Tobacco Bill, 847, 848(*), 849(*).  Contractors Parliamentary Disqualification Bill, 855, 856.  Sydney Corporation Act Amendment Bill, 856.  Matrimonial Causes Act Amendment Bill, 861, 879.  Electoral Act Amendment Bill, 882.  Oyster Fisheries Bill, 888(*).  Trustees Act Amendment Bill, 941(*), 942.  Exclusion of Strangers, 949, 950.  Trades Hall, 950.  Civil Service Bill (No. 2), 953, 954(*), 955, 956(*), 957(*), 958(*), 959(*), 979(*).  Carriages Regulation Bill, 969, 970.  Public Works Loan Bill, 978(*).  IN SUPPLY:—  General Estimates for 1884:—  Treasury, 843.  Miscellaneous—Advertising for the Public Service, 843.  Public Instruction under the Act 43 Vic. No. 23, 851, 852(*), 853(*), 854(*), 856, 857(*), 858(*).  Museum, 858(*).  Grants in aid to Public Institutions, 859.  Petty Sessions, 859(*), 860.  Prisons, 860.  Conditional Land Sales Branch, 863, 864(*).  Miscellaneous Services—Secretary for Lands, 864.  Department of Public Works, 865.		$889(^2)$ , $890$ , $892$ , $893(^3)$ , $894(^2)$ , $897$ , $898(^3)$ , $899(^2)$ , $900(^2)$ , $900(^3)$ ,	$91(^2), 903, 904$	$(^{2}), 905, 906(^{2})$	),
943, 944, 945(*), 946, 961, 963(*), 964, 965(*), 967(*).  Constitution Act Amendment Bill, 837, 838.  Constitution Act Amendment Bill (No. 2), 841, 842(*).  Customs Duties Bill, 845, 846(*), 847.  Tobacco Bill, 847, 848(*), 849(*).  Contractors Parliamentary Disqualification Bill, 855, 856.  Sydney Corporation Act Amendment Bill, 856.  Matrimonial Causes Act Amendment Bill, 861, 879.  Electoral Act Amendment Bill, 882.  Oyster Fisheries Bill, 888(*).  Trustees Act Amendment Bill, 941(*), 942.  Exclusion of Strangers, 949, 950.  Trades Hall, 950.  Civil Service Bill (No. 2), 953, 954(*), 955, 956(*), 957(*), 958(*), 959(*), 979(*).  Carriages Regulation Bill, 969, 970.  Public Works Loan Bill, 978(*).  IN SUFFLY:—  GENERAL ESTIMATES FOR 1884:—  Treasury, 843.  Miscellaneous—Advertising for the Public Service, 843.  Public Instruction under the Act 43 Vic. No. 23, 851, 852(*), 853(*), 854(*), 856, 857(*), 858(*).  Museum, 858(*).  Grants in aid to Public Institutions, 859.  Petty Sessions, 859(*), 860.  Prisons, 860.  Conditional Land Sales Branch, 863, 864(*).  Miscellaneous Services—Secretary for Lands, 864.  Department of Public Works, 865.		924(3), 926(2), 927, 930(3), 931(2), 932(3), 933(2), 934(2), 935(2),	17, 918(*), 919 936(²)  937  938	(*), 920, 922(* (*) 939 940(*)	34
Constitution Act Amendment Bill, 837, 838.  Constitution Act Amendment Bill (No. 2), 841, 842(3).  Customs Duties Bill, 845, 846(2), 847.  Tobacco Bill, 847, 848(3), 849(3).  Contractors Parliamentary Disqualification Bill, 855, 856.  Sydney Corporation Act Amendment Bill, 856.  Matrimonial Causes Act Amendment Bill, 861, 879.  Electoral Act Amendment Bill, 882.  Oyster Fisheries Bill, 888(3).  Trustees Act Amendment Bill, 941(4), 942.  Exclusion of Strangers, 949, 950.  Trades Hall, 950.  Civil Service Bill (No. 2), 953, 954(2), 955, 956(2), 957(2), 958(4), 959(2), 979(2).  Carriages Regulation Bill, 969, 970.  Public Works Loan Bill, 978(2).  IN SUPLY:—  General Estimates for 1884:—  Treasury, 843.  Miscellaneous—Advertising for the Public Service, 843.  Public Instruction under the Act 43 Vic. No. 23, 851, 852(2), 853(3), 854(3), 856, 857(3), 858(2).  Museum, 858(2).  Grants in aid to Public Institutions, 859.  Petty Sessions, 859(2), 860.  Prisons, 860.  Conditional Land Sales Branch, 863, 864(3).  Miscellaneous Services—Secretary for Lands, 864.  Department of Public Works, 865.		$943, 944, 945(^2), 946, 961, 963(^2), 964, 965(^3), 966(^2), 967(^3).$	,,,,,,,,,,,,,,,,,,,,,,,,,,,,,,,,,,,,,,,	(),000,0±0(	ッ
Customs Duties Bill, 845, 846(2), 847. Tobacco Bill, 847, 848(3), 849(3). Contractors Parliamentary Disqualification Bill, 855, 856. Sydney Corporation Act Amendment Bill, 856. Matrimonial Causes Act Amendment Bill, 861, 879. Electoral Act Amendment Bill, 882. Oyster Fisheries Bill, 888(3). Trustees Act Amendment Bill, 941(4), 942. Exclusion of Strangers, 949, 950. Trades Hall, 950. Civil Service Bill (No. 2), 953, 954(2), 955, 956(2), 957(2), 958(4), 959(2), 979(2). Carriages Regulation Bill, 969, 970. Public Works Loan Bill, 978(2). IN SUFPLY:— GENERAL ESTIMATES FOR 1884:— Treasury, 843. Miscellaneous—Advertising for the Public Service, 843. Public Instruction under-the Act 43 Vic. No. 23, 851, 852(3), 853(3), 854(3), 856, 857(3), 858(2). Museum, 858(2). Grants in aid to Public Institutions, 859. Petty Sessions, 859(2), 860. Prisons, 860. Conditional Land Sales Branch, 863, 864(3). Miscellaneous Services—Secretary for Lands, 864. Department of Public Works, 865.		stitution Act Amendment Bill, 837, 838.		•	ĺ
Tobacco Bill, 847, 848(3), 849(3). Contractors Parliamentary Disqualification Bill, 855, 856. Sydney Corporation Act Amendment Bill, 856. Matrimonial Causes Act Amendment Bill, 861, 879. Electoral Act Amendment Bill, 882. Oyster Fisheries Bill, 888(3). Trustees Act Amendment Bill, 941(4), 942. Exclusion of Strangers, 949, 950. Trades Hall, 950. Civil Service Bill (No. 2), 953, 954(2), 955, 956(2), 957(2), 958(4), 959(2), 979(2). Carriages Regulation Bill, 969, 970. Public Works Loan Bill, 978(2). IN SUPPLY:— General Estimates for 1884:— Treasury, 843. Miscellaneous—Advertising for the Public Service, 843. Public Instruction under-the Act 43 Vic. No. 23, 851, 852(3), 853(3), 854(3), 856, 857(3), 858(2). Museum, 858(2). Grants in aid to Public Institutions, 859. Petty Sessions, 859(2), 860. Prisons, 860. Conditional Land Sales Branch, 863, 864(3). Miscellaneous Services—Secretary for Lands, 864. Department of Public Works, 865.					İ
Contractors Parliamentary Disqualification Bill, 855, 856.  Sydney Corporation Act Amendment Bill, 856.  Matrimonial Causes Act Amendment Bill, 861, 879.  Electoral Act Amendment Bill, 882.  Oyster Fisheries Bill, 888(3).  Trustees Act Amendment Bill, 941(4), 942.  Exclusion of Strangers, 949, 950.  Trades Hall, 950.  Civil Service Bill (No. 2), 953, 954(2), 955, 956(2), 957(2), 958(4), 959(2), 979(2).  Carriages Regulation Bill, 969, 970.  Public Works Loan Bill, 978(2).  IN SUPPLY:—  General Estimates for 1884:—  Treasury, 843.  Miscellaneous—Advertising for the Public Service, 843.  Public Instruction under-the Act 43 Vic. No. 23, 851, 852(3), 853(3), 854(3), 856, 857(3), 858(2).  Museum, 858(2).  Grants in aid to Public Institutions, 859.  Petty Sessions, 859(2), 860.  Prisons, 860.  Conditional Land Sales Branch, 863, 864(3).  Miscellaneous Services—Secretary for Lands, 864.  Department of Public Works, 865.				•	İ
Sydney Corporation Act Amendment Bill, 856.  Matrimonial Causes Act Amendment Bill, 861, 879.  Electoral Act Amendment Bill, 882. Oyster Fisheries Bill, 888(3).  Trustees Act Amendment Bill, 941(4), 942.  Exclusion of Strangers, 949, 950.  Trades Hall, 950.  Civil Service Bill (No. 2), 953, 954(2), 955, 956(2), 957(2), 958(4), 959(2), 979(2).  Carriages Regulation Bill, 969, 970.  Public Works Loan Bill, 978(2).  IN SUPPLY:—  General Estimates for 1884:—  Treasury, 843.  Miscellaneous—Advertising for the Public Service, 843.  Public Instruction under the Act 43 Vic. No. 23, 851, 852(3), 853(3), 854(3), 856, 857(3), 858(2).  Museum, 858(2).  Grants in aid to Public Institutions, 859.  Petty Sessions, 859(2), 860.  Prisons, 860.  Conditional Land Sales Branch, 863, 864(3).  Miscellaneous Services—Secretary for Lands, 864.  Department of Public Works, 865.			*	•	
Matrimonial Causes Act Amendment Bill, 861, 879. Electoral Act Amendment Bill, 882.  Oyster Fisheries Bill, 888(3).  Trustees Act Amendment Bill, 941(4), 942.  Exclusion of Strangers, 949, 950.  Trades Hall, 950.  Civil Service Bill (No. 2), 953, 954(2), 955, 956(2), 957(2), 958(4), 959(2), 979(2).  Carriages Regulation Bill, 969, 970.  Public Works Loan Bill, 978(2).  IN SUPPLY:—  General Estimates for 1884:—  Treasury, 843.  Miscellaneous—Advertising for the Public Service, 843.  Public Instruction under the Act 43 Vic. No. 23, 851, 852(3), 853(3), 854(3), 856, 857(3), 858(2).  Museum, 858(2).  Grants in aid to Public Institutions, 859.  Petty Sessions, 859(2), 860.  Prisons, 860.  Conditional Land Sales Branch, 863, 864(3).  Miscellaneous Services—Secretary for Lands, 864.  Department of Public Works, 865.					
Oyster Fisheries Bill, 888(3). Trustees Act Amendment Bill, 941(4), 942. Exclusion of Strangers, 949, 950. Trades Hall, 950. Civil Service Bill (No. 2), 953, 954(2), 955, 956(2), 957(2), 958(4), 959(2), 979(2). Carriages Regulation Bill, 969, 970. Public Works Loan Bill, 978(2).  IN SUPPLY:— GENERAL ESTIMATES FOR 1884:— Treasury, 843. Miscellaneous—Advertising for the Public Service, 843. Public Instruction under-the Act 43 Vic. No. 23, 851, 852(3), 853(3), 854(3), 856, 857(3), 858(2). Museum, 858(2). Grants in aid to Public Institutions, 859. Petty Sessions, 859(2), 860. Prisons, 860. Conditional Land Sales Branch, 863, 864(3). Miscellaneous Services—Secretary for Lands, 864. Department of Public Works, 865.				-	
Trustees Act Amendment Bill, 941(4), 942. Exclusion of Strangers, 949, 950. Trades Hall, 950. Civil Service Bill (No. 2), 953, 954(2), 955, 956(2), 957(2), 958(4), 959(2), 979(2). Carriages Regulation Bill, 969, 970. Public Works Loan Bill, 978(2). IN SUPPLY: General Estimates for 1884:— Treasury, 843. Miscellaneous—Advertising for the Public Service, 843. Public Instruction under the Act 43 Vic. No. 23, 851, 852(3), 853(3), 854(3), 856, 857(3), 858(2). Museum, 858(2). Grants in aid to Public Institutions, 859. Petty Sessions, 859(2), 860. Prisons, 860. Conditional Land Sales Branch, 863, 864(3). Miscellaneous Services—Secretary for Lands, 864. Department of Public Works, 865.					١.
Exclusion of Strangers, 949, 950. Trades Hall, 950. Civil Service Bill (No. 2), 953, 954(2), 955, 956(2), 957(2), 958(4), 959(2), 979(2). Carriages Regulation Bill, 969, 970. Public Works Loan Bill, 978(2).  IN SUPPLY:—  GENERAL ESTIMATES FOR 1884:— Treasury, 843. Miscellaneous—Advertising for the Public Service, 843. Public Instruction under the Act 43 Vic. No. 23, 851, 852(3), 853(3), 854(3), 856, 857(3), 858(2). Museum, 858(2). Grants in aid to Public Institutions, 859. Petty Sessions, 859(2), 860. Prisons, 860. Conditional Land Sales Branch, 863, 864(3). Miscellaneous Services—Secretary for Lands, 864. Department of Public Works, 865.			•		
Trades Hall, 950. Civil Service Bill (No. 2), 953, 954(2), 955, 956(2), 957(2), 958(4), 959(2), 979(2). Carriages Regulation Bill, 969, 970. Public Works Loan Bill, 978(2). IN SUPPLY:— GENERAL ESTIMATES FOR 1884:— Treasury, 843. Miscellaneous—Advertising for the Public Service, 843. Public Instruction under the Act 43 Vic. No. 23, 851, 852(3), 853(3), 854(3), 856, 857(3), 858(2). Museum, 858(2). Grants in aid to Public Institutions, 859. Petty Sessions, 859(2), 860. Prisons, 860. Conditional Land Sales Branch, 863, 864(3). Miscellaneous Services—Secretary for Lands, 864. Department of Public Works, 865.				,	-
Carriages Regulation Bill, 969, 970. Public Works Loan Bill, 978(2).  IN SUPPLY:— GENERAL ESTIMATES FOR 1884:— Treasury, 843. Miscellaneous—Advertising for the Public Service, 843. Public Instruction under the Act 43 Vic. No. 23, 851, 852(3), 853(3), 854(3), 856, 857(3), 858(2). Museum, 858(2). Grants in aid to Public Institutions, 859. Petty Sessions, 859(2), 860. Prisons, 860. Conditional Land Sales Branch, 863, 864(3). Miscellaneous Services—Secretary for Lands, 864. Department of Public Works, 865.	Tra	les Hall, 950.	•	•	- [
Carriages Regulation Bill, 969, 970. Public Works Loan Bill, 978(2).  IN SUPPLY:— GENERAL ESTIMATES FOR 1884:—, Treasury, 843. Miscellaneous—Advertising for the Public Service, 843. Public Instruction under the Act 43 Vic. No. 23, 851, 852(3), 853(3), 854(3), 856, 857(3), 858(2). Museum, 858(2). Grants in aid to Public Institutions, 859. Petty Sessions, 859(2), 860. Prisons, 860. Conditional Land Sales Branch, 863, 864(3). Miscellaneous Services—Secretary for Lands, 864. Department of Public Works, 865.	Civi	Service Bill (No. 2), 953, 954(2), 955, 956(2), 957(2), 958(4), 95	$59(^2), 979(^2).$		
IN SUPPLY:— GENERAL ESTIMATES FOR 1884:— Treasury, 843. Miscellaneous—Advertising for the Public Service, 843. Public Instruction under the Act 43 Vic. No. 23, 851, 852(3), 853(3), 854(3), 856, 857(3), 858(2). Museum, 858(2). Grants in aid to Public Institutions, 859. Petty Sessions, 859(2), 860. Prisons, 860. Conditional Land Sales Branch, 863, 864(3). Miscellaneous Services—Secretary for Lands, 864. Department of Public Works, 865.	Car	iages Regulation Bill, 969, 970.			
GENERAL ESTIMATES FOR 1884:— Treasury, 843. Miscellaneous—Advertising for the Public Service, 843. Public Instruction under the Act 43 Vic. No. 23, 851, 852(3), 853(3), 854(3), 856, 857(3), 858(2). Museum, 858(2). Grants in aid to Public Institutions, 859. Petty Sessions, 859(2), 860. Prisons, 860. Conditional Land Sales Branch, 863, 864(3). Miscellaneous Services—Secretary for Lands, 864. Department of Public Works, 865.			•	•	
Miscellaneous—Advertising for the Public Service, 843.  Miscellaneous—Advertising for the Public Service, 843.  Public Instruction under-the Act 43 Vic. No. 23, 851, 852(3), 853(3), 854(3), 856, 857(3), 858(2).  Museum, 858(2).  Grants in aid to Public Institutions, 859.  Petty Sessions, 859(2), 860.  Prisons, 860.  Conditional Land Sales Branch, 863, 864(3).  Miscellaneous Services—Secretary for Lands, 864.  Department of Public Works, 865.	GEN	RAL ESTIMATES FOR 1884:—			
Miscellaneous—Advertising for the Public Service, 843. Public Instruction under the Act 43 Vic. No. 23, 851, 852(3), 853(3), 854(3), 856, 857(3), 858(2). Museum, 858(2). Grants in aid to Public Institutions, 859. Petty Sessions, 859(2), 860. Prisons, 860. Conditional Land Sales Branch, 863, 864(3). Miscellaneous Services—Secretary for Lands, 864. Department of Public Works, 865.	Tre	sury, 843.	•		
Museum, 858(2). Grants in aid to Public Institutions, 859. Petty Sessions, 859(2), 860. Prisons, 860. Conditional Land Sales Branch, 863, 864(3). Miscellaneous Services—Secretary for Lands, 864. Department of Public Works, 865.	Mis	ellaneous—Advertising for the Public Service, 843.			٠
Museum, 858(2). Grants in aid to Public Institutions, 859. Petty Sessions, 859(2), 860. Prisons, 860. Conditional Land Sales Branch, 863, 864(3). Miscellaneous Services—Secretary for Lands, 864. Department of Public Works, 865.	Pub	ic Instruction under the Act 43 Vic. No. 23, 851, 852(3), 853(3)	, 854(³), 856, 8	57(³), 858(²).	
Petty Sessions, 859(2), 860. Prisons, 860. Conditional Land Sales Branch, 863, 864(3). Miscellaneous Services—Secretary for Lands, 864. Department of Public Works, 865.	Mus	eum, 858( <sup>2</sup> ).			١.
Prisons, 860.  Conditional Land Sales Branch, 863, 864(3).  Miscellaneous Services—Secretary for Lands, 864.  Department of Public Works, 865.	Pati	v Sessions, 859(2), 860.			
Conditional Land Sales Branch, 863, 864(3). Miscellaneous Services—Secretary for Lands, 864. Department of Public Works, 865.	Pris	ons, 860.		•	
Miscellaneous Services—Secretary for Lands, 864. Department of Public Works, 865.	Con	litional Land Sales Branch, 863, 864(3).			1
Department of Public Works, 865.				. •	
LOLONDO ANGUSTOCK Public Montes and Unitediana OFFICE AT F TO TO O 14 and the first	Mis		and the second second		

REFERENCES TO THE VOINS AND PROCHEDINGS, VOL. 1—SESSION 1883-4.	<u>                                     </u>	APERS.
	VOL.	PAGE.
D		
IVISIONS (continued) :		
GENERAL ESTIMATES FOR 1884 (continued):-		
Roads—Construction and Maintenance, 869, 870. Post Office, 871.		
Legislative Assembly, 872.		
Public Parks, 872. Convalescent and Fever Hospital, Little Bay, 873.	!	
Legislative Council, 875.		
Immigration, 876(2).		
Supplementary Estimates for 1983 and Previous Years:— Services of 1983, 947(2), 943(2).		
Additional Estimates for 1884:—		
Administration of Justice—Muster in Equity, 951.  Loan Estimate for 1884:—		
Harbour Works, Lake Macquarie, 958.		
Improvements to Entrance to Nambuccra River, 968.	, ,	
Wood-paving, Circular Quay, 969. Railways—City Extension, 971.		
" Mudgee to Walgett via Coonamble, 972(2).		
" Inverell to Glen Innes, 973. " South Grafton to Glen Innes, 973.		
" Grafton to the Tweed River, via Casino, Lismore, and the Brunswick, 974.		
,, Tarago to Braidwood, 974. ,, Bowrul to Robertson, 975.	}	
VORCE AMENDMENT BILL (See also "MATRIMONIAL CAUSES ACT AMENDMENT		
BILL"): —  Matien made (Mr. Buckergu) fortengets being in and used 18, 469. Onder of the Day restranged 569.		
Motion made (Mr. Buchanan) for icave to bring in and read 1°, 468; Order of the Day postponed, 562, 671, 678; motion for 2° negatived, 734.		
DBBYN, MRS. (See "POSTAL")		
OCKER, MR. DISTRICT COURT JUDGE:— Correspondence with, respecting precedence of Civil over Criminal business, laid on Table, 227	6	1049
ACT:—	1 1	
Return, showing Police Districts to which extended, laid on Table, 221	11	761
Motion made (Mr. M'Court) for leave to bring in, and read 1°, 222; Order of the Day postponed,	.]	
316, 404, 415; read 2°, committed, reported without amendment, and report adopted, 457;		
read 3° and sent to Council, 461. OGGETT, MESSRS. (See "POLICE.")	1 1	
OG TAX:—	,,	500
Petition from Broken Back, Mount Vincent, &c., against, presented, 448	11	763
OUGHERTY, GEORGE (See "CROWN LANDS.")		
OWNE, MR. (sec "TRAMWAYS.") UBBO CATTLE SALE YARDS BILL:—		
Petition presented (Sir Patrick Januings) for leave to bring in, 8; leave given, 14; read 1°, 26;		
referred to Select Committee, 36; Report brought up, 93; Order of the Day postponed, 197;	1	
read, 2°, committed, reported with an amendment, and report adopted, 223; read 3° and sent to Council, 230; returned with an amendment, 335; amendment agreed to and message to		
Council, 349; assent reported, 384		47
UBBO GAS COMPANY'S INCORPORATION BILL:— Petition presented (Mr. Cass) for leave to bring in, 3; read 1°, 12; referred to Select Committee,		
14; Report brought up, 60; Order of the Day postponed, 198, 298, 316, 349, 365, 404, 415,	,	
445; read 2°, committed, reported without amendment, and report adopted, 458; read 3° and sent to Council, 462; returned with amendments, 511; amendments agreed to and message	. 1	
to Council, 523; assent reported, 553		53
UFFY, MARK (See "CROWN LANDS.") UKE OF ALBANY (See "ADDRESS.")		
ULHUNTY V. MOSTYN:—		
Motion made (Mr. A. G. Taylor) for a copy of the information in case of, 40; Return to Address		1000
laid on Table, 73	6	1093
Motion made (Mr. Sydney Smith) for copies of letters, &c., having reference to the ordering of,		
from Carson, Woods, & Co., 363; Return to Order laid on Table, 478; referred to Select Committee on "Purchase of Railway Rolling Stock," 670.		447
UNCAN, JESSIE JANE :-		110.00
Correspondence respecting charge of perjury against, at Quirindi, in "Reginar. Green and Warring," laid on Table, and not ordered to be printed, 634; portion of correspondence ordered to be	1	
printed, 643; motion rescinded, 742.	i l	
UNLOP V. MOORE:-		
Motion made (Mr. Abigail) condemnatory of action of Colonial Secretary in case of, and with- drawn, 287.		
· · · · · · · · · · · · · · · · · · ·		
${f E}$		
AST SYDNEY (See "ELECTORAL.")		
echo" (see "Còntempt case agáinst sydney morning herald" and 'echo.'") dmunds, mr. h. w. s.:—		
Petition from, respecting the Land Laws, presented, 103	3	861
DUCATION:		302
REPORT FOR 1882;— Laid on Table, 9		587
Laig on Table, 9	]	901
REPORT FOR 1883:—		
Report for 1883:— Laid on Table, 394 Public Schools:—	7	763
REPORT FOR 1883:—	7	763 1003, 11 1145

	-	PAPERS.
E ·	VOL.	PAGE.
<del>-</del>		
UCATION (continued) : LAND RESUMED FOR PURPOSES OF :	<u> </u>	
Notifications laid on Table, 9, 14, 151, 256, 305, 377, 389, 422, 453, 511, 653, 708, 742, 799.	}	1147-118
MR. KNOPP, PUBLIC SCHOOL TEACHER:—		
Motion made (Mr. O'Mara) for correspondence, &c., having reference to removal of, from Coomand Mittagong, 12; Return to Order laid on Table, 20	1	1029
Motion made (Mr. A. G. Taulor) for copies of letters, &c., having reference to attempted remova	11.1	1020
of, from Mittagong, and the removal of any other teacher, 21. Return to Order laid or	ni!	7,000
Table, 35	$\cdot   \  $	1039
Motion made (Mr. M'Court) for copy of the evidence taken against one of the teaching staff, 48		1
Return to Order, laid on Table, 53	.] [	1035
Teachers acting as Local Preachers or Lay-Readers:— Correspondence laid on Table, 35		1023
ME. THOMAS HOLMES, LATE PUBLIC SCHOOL TEACHER AT POKOLEIN:-	11	1040
Motion made (Mr. Burns) for copies of correspondence on the subject of the retiring allowance	e [	
to, 82; Return to Order laid on Tuble, 178	.  [	1041
Public School at Wallalone:— Motion made (Mr. Wisdom) for copies of correspondence relating to, 83; Return to Order laid or		
Table, 256	11 3	1057
Motion made (Mr. Wisdom) for copies of correspondence respecting, and teachers residence, 640	:11	
Return to Order laid on Table, 688  ROMAN CATHOLIC DENOMINATIONAL SCHOOLS:—	·	1063
Correspondence relative to inspection of laid on Table 93	]] :	1129
Superior Public School, Wagga Wagga:		
Motion made (Mr. Loughnan) for copies of correspondence, &c., in regard to the conduct of, 94  Return to Order laid on Table, 322	;	1077
SCHOOLS IN THE NAMOI ELECTORATE -		1011
Motion made (Mr. Dangar) for return of particulars respecting, 157; Return to Order Isid or	ı	
Table, 348	-	1127
Motion made (Mr. Murray) for return, showing the religious persuasions of children and teachers	.	
179; motion amended and negatived, 180.	11 :	
FREE RAILWAY PASSES TO SCHOOL CHILDREN:— Motion made (Mr. M'Laughlin) in favour of, who do not attend Public schools, and negatived, 228	.] [	
PUBLIC SCHOOL, DARLINGHURST—MR. HARDY:—	11	İ
Information respecting establishment of and arrangements made for the provision of a teacher	,	
laid on Table, 232	-	1117
Motion made (Mr. A. G. Taylor) for copy of Inspector Jones's Report on the girls department	d i	
white Mrs. Bardwell was Mistress, 233; Return to Order laid on Table, 280	-	1049
Cost of construction of certain Public Schools:—  Motion made (Mr. W. J. Fergusson) for return showing, 236; Return to Order Inid on Table, 341	1 7	1131
Wingham Public School:—	11	1101
Return respecting class-room, laid on Table, 241	.	1115
Unmarried Teachers in Public Schools:—  Motion made (Mr. Buchanan) for return showing particulars of appointments of, 247; Return to	_	
Order laid on Table, 558	31 —	1123
DAIRURGI END IMMETER IURLIO MCHODIS:	4.1	İ
Return respecting teachers in, laid on Table, 250	11	1113
Motion made (Mr. A. G. Taylor) against keeping record of, and dehate adjourned 286. Order o	1	
the Day postponed, 316, 331, 364, 392, 404, 414, 445, 487, 507; debate resumed and adjourned	,	ı
570; Order of the Day postponed, 640, 664, 670, 678, 756, 781.  REPORT OF DR. CLARK AND DR. MACKELLAR ON SANITARY CONDITION OF PUBLIC SCHOOLS:—		·
Laid on Table, 305	.] [	1007
PUBLIC SCHOOL, CESSNOOK:—		! !
Correspondence respecting conduct of teacher of, laid on Table, 322.  Teachers employed by the Department of Public Instruction:—	.]	1101
Motion made (Mr. Abigail) for particulars respecting classification of 348: Return to Order laid	ı  İ	
on Table and not ordered to be printed, 678; ordered to be printed, 694	-	909
EXPENDITURE UNDER PUBLIC INSTRUCTION ACT:— Motion made (Mr. Suttor) for return showing, in 1882 and 1883, 348; Return to Order laid or	,	
Table, 511	]]	1005
School Attendance Branch:— Information respecting, laid on Table, 368, 425	11	1100 3-0
CROWN-STREET PUBLIC SCHOOL:—	11	1133, 113
Correspondence respecting alloged drunkenness of a teacher, laid on Table, 402	.] [	1119
WORKMISTRESSES:— Regulations laid on Table, 468	11	1100
EMOLUMENTS OF TEACHERS:—	11	1139
Regulations laid on Table, 493	.] [	1141
CLEANING PUBLIC SCHOOLS:—  Motion prode (Mr. Russialis) for Committee of the William (Committee	11	
Motion made (Mr. Burdekin) for Committee of the Whole to consider Address to Governor, 603	<b>i</b>	
Order of the Day postponed, 635, 646, 664, 671, 678. Order of the Day discharged, 697	11	
Public School, Seven Hills:—	11	
Public School, Seven Hills:— Motion made (Mr. Abigail) for copies of letters, plans, &c., relating to erection of, 626.		}
Order of the Day postponed, 635, 646, 664, 671, 678; Order of the Day discharged, 697.  Public School, Seven Hills:—  Motion made (Mr. Abigail) for copies of letters, plans, &c., relating to erection of, 626.  Public School Bulldings at Mongeth:—	,	
Order of the Day postponed, 635, 646, 664, 671, 678; Order of the Day discharged, 697.  Public School, Seven Hills:— Motion made (Mr. Abigail) for copies of letters, plans, &c., relating to erection of, 626.  Public School Bulldings at Morfeth:— Motion made (Mr. Wisdom) for return respecting, 639; Return to Order laid on Table and no ordered to be printed, 693.	1	
Order of the Day postponed, 635, 646, 664, 671, 678; Order of the Day discharged, 697.  Public School, Seven Hills:—  Motion made (Mr. Abigail) for copies of lotters, plans, &c., relating to erection of, 626.  Public School Buildings at Morreth:—  Motion made (Mr. Wisdom) for return respecting, 639; Return to Order laid on Table and no ordered to be printed, 693.  Public School, Taralga:—	11	
Order of the Day postponed, 635, 646, 664, 671, 678; Order of the Day discharged, 697.  Public School, Seven Hills:— Motion made (Mr. Abigail) for copies of letters, plans, &c., relating to erection of, 626.  Public School Bulldings at Morfeth:— Motion made (Mr. Wisdom) for return respecting, 639; Return to Order laid on Table and no ordered to be printed, 693.	11	ļ ī
Order of the Day postponed, 635, 646, 664, 671, 678; Order of the Day discharged, 697.  Public School, Seven Hills:—  Motion made (Mr. Abigail) for copies of letters, plans, &c., relating to erection of, 626.  Public School Bulldings at Monreth:—  Motion made (Mr. Wisdom) for return respecting, 639; Return to Order laid on Table and no ordered to be printed, 693.  Public School, Taralga:—  Correspondence respecting use of a room in the teacher's residence as a class-room, laid on Table, 70.  Charlotte Brenning:—  Petition from, complaining of her dismissul as a teacher, presented, 738.	1	1137
Order of the Day postponed, 635, 646, 664, 671, 678; Order of the Day discharged, 697.  Public School, Seven Hills:— Motion made (Mr. Abigail) for copies of letters, plans, &c., relating to erection of, 626.  Public School Bulldings at Morreth:— Motion made (Mr. Wisdom) for return respecting, 639; Return to Order laid on Table and no ordered to be printed, 693.  Public School, Taralga:— Correspondence respecting use of a room in the teacher's residence as a class-room, laid on Table, 70.  Charlotte Brenning:— Petition from, complaining of her dismissul as a teacher, presented, 738		1137
Order of the Day postponed, 635, 646, 664, 671, 678; Order of the Day discharged, 697.  Public School, Seven Hills:— Motion made (Mr. Abigail) for copies of letters, plans, &c., relating to erection of, 626.  Public School, Bulldings at Morfeth:— Motion made (Mr. Wisdom) for return respecting, 639; Return to Order laid on Table and no ordered to be printed, 693.  Public School, Taralga:— Correspondence respecting use of a room in the teacher's residence as a class-room, laid on Table, 70- Charlotte Brenning:— Petition from, complaining of her dismissul as a teacher, presented, 738		1137
Order of the Day postponed, 635, 646, 664, 671, 678; Order of the Day discharged, 697.  Public School, Seven Hills:— Motion made (Mr. Abigail) for copies of letters, plans, &c., relating to erection of, 626.  Public School Bulldings at Morreth:— Motion made (Mr. Wisdom) for return respecting, 639; Return to Order laid on Table and no ordered to be printed, 693.  Public School, Taralga:— Correspondence respecting use of a room in the teacher's residence as a class-room, laid on Table, 70.  Charlotte Brenning:— Petition from, complaining of her dismissul as a teacher, presented, 738	x	1137

REFERENCES TO THE VOTES AND PROCEEDINGS, VOL. 1—655510N 1883-4.		PAPERS.
	VOL.	PAGE.
E		
EGYPT:—		
Despatch respecting agreement between, and Great Britain, laid on Table, 803  ELECTIONS AND QUALIFICATIONS COMMITTEE (See "ELECTORAL")  ELECTORAL:—	11	693
PADDINGTON:— Re-election of The Honorable William Joseph Trickett, 1; sworn, 1.		
THE GLEBE:— Election of Mr. Michael Chapman in room of Sir Wigram Allen, 1; sworn, 1.		
ELECTIONS AND QUALIFICATIONS COMMITTER:—  Speaker's Warrant laid on Table, 23, appointing Mr. Henry Clarke in room of Mr. W. H. Pigott, 403; appointing Mr. George Campbell in room of Mr. Atkinson Alfred Patrick Tighe, 462; appointing Mr. John Fitzgeruld Burns in room of Mr. Robert Lucas Tooth, 607; maturity reported, 54, 421, 474, 627; Members sworn, 54, 61, 74, 82, 94, 421, 474, 627.  First meeting appointed by Speaker, 173.		
Leave given to adjourn for more than seven days, 192.  PRIVILEGE—SEATS OF THE HON. G. H. REID, AND MR. F. B. SUTTOR—EAST SYDNEY, AND		•
BATHURST:— Motion made (Mr. A. G. Taylor) that it be referred to the Committee of Elections and Quali-	l_ i	
fications to inquire and report whether the Honorable George Houstoun Reid, the Honorable Member for East Sydney, and Mr. Francis Bathurst Suttor, the Honorable Member for Bathurst, were not each incapable of being elected or of sitting or voting as a Member of the Legislative Assembly, no notice to that effect having been published in the Government Gazette on their respective acceptances of the office of Minister for Public Instruction, 172; Report brought up, 200; Letter from Mr. Suttor to Speaker, stating his intention to seek re-election, and read by Clerk, 231; Mr. Suttor's seat declared yearnt, 237; Ministerial Statement respecting Mr. Reid, 239; Mr. Suttor re-elected and sworn, 269; Mr. Reid's seat declared yearnt, 292; Mr. Burdekin elected and sworn, 311		153
Motion made (Mr. McCulloch) that it be referred to the Committee of Elections and Qualifications to inquire and report whether Mr. Robert Matteson Vaughn, the Honorable Member for Grenfell, has not since the date of his election, in conjunction with another person, undertaken a contract for or on account of the Public Service, and whether he has not thereby become incapable of sitting as such Member, and whether the said Robert Matteson Vaughn did not, since the date of his election, in conjunction with another person, enter into such a contract, and whether his Seat as such Member has not thereby become void, 185; Report brought up, 226; Motion made (Mr. McCulloch) to declare Mr. Vaughn's seat void, and debate adjourned, 237; Debate resumed and motion negatived, 246		169
SEAT OF THE HON. H. E. COHEN, WEST MAITLAND:—  Motion made (Mr. A. G. Taylor) that it be referred to the Committee of Elections and Qualifications to inquire into and report whether the Honorable Henry Emanuel Cohen, the Honorable		
Member for West Maitland, was not, at the time of his election as Member for West Maitland, incapable of being so elected by reason of his then holding an office of profit under the Crown, which had not been gazetted by His Excellency the Governor as carrying with it the qualification of election to the Legislative Assembly, 185; Report brought up, 304	11	183
SRAT OF THE HON. J. P. ABBOTT:— Motion made (Mr. A. G. Taylor) that it be referred to the Committee of Elections and Qualifications to inquire into and report whether the Honorable Joseph Palmer Abbott, Member for Gunnedah, was at the date of his election for Gunnedah capable of being so elected, on the ground that he then held an office of profit under the Crown, and that the Proclamation qualifying the Secretary for Mines for election to the Legislative Assembly was the sixth of such Proclamations made by His Excellency the Governor under the provisions of the 18th section of the Constitution Act, which legalizes only five such Proclamations, and negatived 191.		
SEAT OF THE HON. W. J. TRICKETT:— Motion made (Mr. A. G. Taylor) to refer question of validity of Seat to Committee of Elections and Qualifications, and negatived, 679.  VACATING SEATS BY ACCEPTANCE OF OFFICE—MINISTERIAL OFFICES:—		
Motion made (Mr. O'Mara) against, and negatived, 330. STATISTICS:— Laid on Table, 392		145
Laid on Table and not ordered to be printed, 422.  Number of Electors on Rolls, and Additional Members:—  Return showing particulars of, laid on Table, 708		149
Gundagai: Resignation of Mr. Arthur Bruce Smith, 393; Mr. James Watson elected for, 423; sworn, 436.		
CANTERBURY:— Resignation of Mr. William Hilson Pigott, 395; Mr. Mark John Hammond elected for, and sworn, 411.	l l	
NORPHUMBELIAND: Resignation of Mr. Atkinson Alfred Patrick Tighe, 447; Mr. Richard Charles Luscombe, elected for, and sworn, 493.	l	
West Macquarie:— Resignation of Mr. Thomas Henry Hellyer, 535; Mr. Lewis Lloyd, elected for, 587; sworn, 589	)	
MONARO:—  Resignation of Mr. Robert Lucas Tooth, 589; Mr. David Ryric, elected for, 621; sworn, 623  Clerk amends return by substituting "David Ryric" for "David Ryre," 624.  ELECTORAL ACT AMENDMENT BILL:—	;	
Motion made (Mr. R. B. Smith) for leave to bring in, and read 1°, 14; Order of the Day post poned, 66, 197, 261, 349, 416, read 2°, and committed, 472; Order of the Day postponed, 523 further considered in Committee, reported without amendment, and report adopted, 602 Order of the Day postponed, 610, 624, 630, 646, 658; Motion made for 3°, and House counted out, 686; Motion made to restore Order of the Day, and House counted out, 716.  ELECTRIC LIGHT (See "RAILWAYS.")	;	:
"ELLORA" (See "IMMIGRATION.") EMIGRATION (See "IMMIGRATION.") EMMAVILLE (See "MINERALS AND MINING.") ENDOWMENT OF MUNICIPALITIES (See "MUNICIPALITIES.")		

XX

preferences to the votes and proceedings, vol. 1—session 1883-4.		PAPERS.
	VOL.	PAGE.
E		<u> </u>
NGINEERING ASSOCIATION INCORPORATION BILL:— Petition presented (Mr. Poole) for leave to bring in, 285; leave given, and read 1°, 291; referred to Select Committee, 298; Report brought up, 300; Order of the Day postponed, 349, 405; read 2°, committed, reported without amendment, and report adopted, 457; read 3°, and sent to Council, 460; returned with an amendment, 500; Order of the Day postponed, 507;		
amendment agreed to, and message to Council, 620; assent reported, 675  RROWANBANG STATION (See "SCAB IN SHEEP.")  STATES BILL (See "DECEASED PERSONS ESTATES BILL.")  STIMATES (See "FINANCE.")  UROPEAN CREWS IN COASTING VESSELS:—  Petition from public meeting in Sydney in favour of employment of, presented, and read by	11	59
VELEIGH (See "RAILWAYS.") XHIBITION CALCUTTA. (See "CALCUTTA.") XHIBITION, AMSTERDAM. (See "AMSTERDAM")	11	745
XPENDITURE AND RECEIPTS IN THE WEST OF THE COLONY (See "CROWN LANDS.")  XPLANATORY ABSTRACTS:— Of sums estimated and voted	2	1109
·	_	
F		
AHY v. WRIGHT:		
Motion made (Mr. Dalton) for copies of evidence in reference to the decision of the Bench at Orange in case of, 169; Return to Address laid on Table, 250  EDERAL COUNCIL BILL:  Motion made (Mr. Heydon) that before passing of, by the Imperial Parliament, it should be	6	1103
submitted to the Parliament of this Colony, 363; Message No. 31, 383.  EMALE REFUGE (See "HOUSE OF THE GOOD SHEPHERD AND SYDNEY FEMALE REFUGE.")  EMALE PRISONERS, INTIMACY WITH (See "GAOLS.")  ENCING BILL:—		•
Motion made (Mr. Abbott) for leave to bring in, 40. ERRIES AND BRIDGES:—		
Motion made (Mr. Wisdom) for return showing particulars of cost of, and revenue from, 83;  Return to Order laid on Table, 313  ERRY, STEAM, NORTH SHORE:—  Motion made (Mr. Hutchinson) disapproving of establishment of, by the Government, 315.  Motion made (Mr. Holtermann) for Committee of the Whole to consider rescission of Resolution,  460; Order of the Day postponed, 506; discharged, 588.	9	1107
Motion made (Mr. Purves) for copy of letter from the Company to the Colonial Treasurer, dated 25th February, 1884, 472.  Petition from public meeting at St. Leonards in favour of, presented, and read by Clerk, 422  EVER (See "TYPHOID FEVER.")  INANCE:—	9	1111
Public Accounts:— Abstracts of, for 1882, laid on Table by Speaker, 2 Do 1883, do 641	] ]	761 873
For quarters ended 31st March and 30th June, 1883, laid on Table, 2 For quarter ended 30th September, 1883, do 80		1077, 1079 1081
Do 31st December, 1883, do 300  Do 31st March, 1884, do 506  Do 30th June, 1884, do 678		1083 1085 1087
APPLICATION OF BALANCES:— Minute of Governor, laid on Table by Speaker, 13, 235, 649, 657 THE THERE MILLION LOAN:— Motion reads (Mr. M. 1814—) 6	2	1065-1071
Motion made (Mr. McElhone) for copies of correspondence, &c., in reference to the floating of, in London, 49; Return to Order laid on Table, 270  INSCRIBED STOCK ACT:— First Report under, laid on Table, 80		1059
ABSTRACTS OF REVENUS. RECEIPTS, AND EXPENDITURE:— For quarter ended 30th June, 1884, laid on Table, 575		1029 1013
For DIVISIONS in Supply (See "SUPPLY.") Sessional Order passed, 11. House resolved itself into Committee, 186. House in Committee, 186, 219, 233, 294, 325, 337, 354, 357, 370, 371, 378, 386, 390, 399, 404, 408,		
Resolutions reported, 186, 219, 233, 294, 370, 409, 465, 540, 610, 663, 706, 759, 785.  Resolutions agreed to, 186, 219, 233, 294, 370, 409, 465, 540, 610, 663, 706, 759, 785.  Resolutions agreed to, 186, 219, 233, 294, 370, 409, 465, 540, 610, 664, 706, 764, 788.  Mr. A.G. Taylor, named in Committee of, 408.		
Contingent notice moved by Mr. Mclville (The case of J. H. Handsaker), 418.  Do do Mr. Combes (Rules of Procedure), and debate adjourned, 422;  resumed, 436.  Do do Mr. Phylosop (Change)		_
Do do Mr. Buchanan (Strangers), 663.	Ţ	•

3			VOL.	PAGE.
<i>₹</i> •		,	, 101.	TAGE.
	${f F}$	• · · · · · · · · · · · · · · · · · · ·		. •
INANCE (continued) :-	·	•		
WAYS AND MEANS:-	•			
Sessional Order passed, 1 House resolved itself into				
House in Committee, 186	, 219, 233, 251, 257, 272, 277, 291, 2	294, 320, 343, 370, 409, 465, 540, 610,		,
664, 706, 764, 789.				
	5, 233, 277, 294, 320, 344, 370, 409, 4			
For 1884 (Mr. Dibbs), lai	id on Table, 221, 292	109, 465, 540, 610, 664, 706, 764, 789.	2	569, 665
Contingent notice moved	by Sir John Robertson (Financial I	Policy of the Government), 272.	`	.,,
Do do	Mr. Copeland (Ad Valorem Dut	ties), 295, 306, 310, 320.		1
Motion made (Mr. Div.	os) that Mr. Speaker do now leav eland and debate adjourned 295:	ve the Chair, contingent amendment resumed and adjourned, 306, 310;		•
resumed, and Speake	er left the Chair, 320.	robanica and dajournou, coo, cro,		
Chairman reports point o	f order from Committee, 343.			
	ution on Tobacco Bill being properly	y before the Committee, and ruling of		
Mr. Speaker, 343. Votes of Credit:—	•			
Messages, laid on Table,	178, 227, 292, 363, 402, 464, 539, 60	9, 658, 704	)	1089-1107
FINANCIAL STATEMENT:—	909 #00			
Made by Mr. Dibbs, 219,	292, 706. tance of to England, laid on Table.	285		1011
ESTIMATES FOR 1884, AND	SUPPLEMENTARY ESTIMATES FOR	R 1883 AND PREVIOUS YEARS:		1011
Message No. 12 transmit	ting, laid on Table, 210		] ] }	197
Estimates for 1884, laid (	on Table, 210 tor 1883 and previous years laid o	n Table, 210		199 349
Message No. 18 withdraw	ving, laid on Table, 291			365
AMENDED ESTIMATES FOR	1884, and Supplementaby Estima:	tes for 1883 and previous years:—		
Message No. 19 transmitt	ing, laid on Table, 292	······································		367
Amended Supplementary	Estimates for 1883 and previous ve	ears, laid on Table, 292		369 515
ADDITIONAL ESTIMATES F	OR 1884, AND FURTHER SUPPLEM:	ENTARY ESTIMATES FOR 1883:		
Message No. 91 transmit	ting, laid on Table, 701			531
Endured Additional Es	TIME THE TOP 1884	for 1883, laid on Table, 701	1 2 1	533, 54 <b>5</b>
Message No. 93 transmit	ting, laid on Table, 716			551
Further Additional Estin	nates for 1884, laid on Table, 716	• • • • • • • • • • • • • • • • • • • •	]]	553
LOAN ESTIMATES FOR 188	4:—			557
Loan Estimates for 1884	, laid on Table, 721	***********************************		559
ADDITIONAL LOAN ESTIM	IND DOD 1884	.\		
Message No. 102 transmi	itting, laid on Table, 784			563
EXPLANATORY ABSTRACTS	l :	•	1 1	565
Of sums estimated and v	oted	• • • • • • • • • • • • • • • • • • • •	'	1109
GOVERNMENT SAVINGS BA	NK:—	······································	,	1073
Amended regulations laid	i on Table, 609	· · · · · · · · · · · · · · · · · · ·	11	1075
AMOUNTS OMITTED ON Es	TIMATES FOR ROADS AND BRIDGES	s <del>:</del> ,		
With the state of Woman a	on Dunrya Wonga .	······································	11	
Petition from public mee	ting, Sydney, against, presented, 331	<b>.</b>	11	765
TRE BRIGADES BILL:—	•			
Motion made (Mr. Stuar	t) for Committee of the Whole, 12	; House in Committee, and resolution 2°, and committed, 36; further con-		
sidered in Committe	e, 55; further considered in Comm	ittee, reported with amendments, and		
report adopted, 61	Motion to re-commit Bill negat	ived, 74; read 3°, and Message to		·
Council, 74; retur	med with amendments, 131; amendments, 131; amendments, 131;	ndments agreed to, and Message to		CCF
Regulations laid on Tabl	e, 594	**************************************		667 669
TISHERĬES :—			١ ,	547, 549
Regulations under Act, I	aid on Table, 2, 163, 196, 799		1	551, 55
Report of Commissioners	s to end of 1883, laid on Table, 398			447
Motion made (Mr. A. C	7. Taylor) for copies of papers, &c	., connected with the charges made by		
	Harser against Inspector Quinlan,	603; Return to Order laid on Table		
not printed), 708. FISHERIES ACT AMENDM	ENT BILL (See "OYSTER FIST	HERIES BILL.")	11	
ISH RIVER CAVES (See a	lso "RAILWAYS.")	,		<u> </u>
LANAGAN, SERGEANT (S	See "POLICE.")	•	11	
LOGGING ABOLITION B Motion made $(Mr. A.$	G. Taylor) for leave to bring in	, and read 1°, 16; Order of the Day	.	
postponed, 198, 624	, 664, 678; Motion being made for	2°, and House counted out, 711.	<b>[</b> ]	
COODS ADULTERATION A	ACT:—	•		077
ORBES (See also "RAILWA	(YS''):=		יוי	977
Proclamation extending	provisions of Country Towns Water	r and Sewerage Act to, laid on Table	i	1
634			9	309
Report for 1882 - 3 laid	MINES DEPARTMENT:— on Table, 428		4	879
FOREST LODGE NEAR TA	ARLO ESTATE BILL:—	•	1	""
Petition presented (Mr.	Teece) for leave to bring in, 218; le	eave given, and read 1°, 222; referred	1	
to Select Committee	e, zzi; Report brought up, 281; O: 2°, committed, reported without a	rder of the Day postponed, 316, 349 mendment, and report adopted, 458	2	1.
read 3°, and sent to	Council, 461; returned without am	endment, 499; assent reported, 554	11	67
FORMAL BUSINESS:—	•	1, , , , , , , , , , , , , , , , , , ,	1	
	1 <b>-</b> 1			
Sessional Order passed, 1 FOWLER, MR. JOHN, C.E.	11. ·			

REFERENCES TO THE VOTES AND PROCEEDINGS, VOL. 1—SESSION 1883-4.	]	PAPERS.
	VOL.	PAGE.
F	,	:
FREE PUBLIC LIBRARY (See also "ART GALLERY") :—		
Report for 1883-4, laid on Table, 341	7	1217 1229
By-laws, Canterbury, laid on Table, 653	9 -	877
By-laws, Broughton Vale, laid on Table, 708	9	935
FRENCH CONVICTS (See "NEW CALEDONIA.") FRENCH POSTAL REGULATIONS:—		<i>:</i>
Agreement for regulating, laid on Table, 3	9	577
FRIDAY SITTINGS:— Sessional Order respecting seven o'clock, 10.		
Government business after seven o'clock, 113.	,	
Motion made (Mr. Lyne) for discontinuance of, and negatived, 314.  Motion made (Mr. W. J. Fergusson) for rescission of 7 o'clock rule, 413.		
Motion made (Mr. Dibbs) for precedence of Government business, 803.  FRITH, J. (See "CROWN LANDS.")		
FUGITIVE OFFENDERS ACT:—		
Despatch, laid on Table, 93	11	679
FURTHER ADDITIONAL ESTIMATES (See "FINANCE.")		
$\mathbf{G}$		
GANNON, MR. JOHN THOMAS:—		
Leave of absence to, 382.		
GAOLS:— Prisoners Flogged in Darlinghurst:—		
Motion made (Mr. A. G. Taylor) for copies of depositions, &c., in cases of, 36.		
Prison Labour, Mudgre:— Motion made (Mr. A. G. Taylor) for Return showing particulars of articles made by, 120; Return		
to Order laid on Table (not printed), 250.  Motion made (Mr. A. G. Taylor) for Return detailing each separate job performed, 147; Return		
to Order laid on, Table (not printed), 250.		
DARLINGHURST:— Motion made (Mr. A. G. Taylor) for Return detailing ages of male officers in, 130.		•
INTIMACY WITH FRMALE PRISONERS IN:— Motion made (Mr. A. G. Taylor) for copies of all complaints, &c., against persons suspected		
of, 136; Return to address laid on Table, 319	6	881
Wellington:— Report on management of, laid on Table, 389	c	877
PRISONERS IN:—  Motion made (Mr. Buchanan) for return showing number of, through drink, 465; Return (in		όι <i>ι</i>
part) to Order laid on Table, 522; Further Return (in part) laid on Table, 658	,	
GAROT, BROWN, SMITH, & GREEN, MÉSSRS. (See "CRÒWN LANDS.") GARRETT AND M'KENZIE, MESSRS. (See "MINERALS AND MINING.")		
GAS BILL (See "MUNICIPAL GAS BILL.")		
GENERAL BUSINESS (See also "GOVERNMENT BUSINESS") :— Sessional Order passed, 11, 113, 178:		,
GENERAL POST OFFICE (APPROACHES IMPROVEMENT) BILL:—  Motion made (Mr. Stuart) for Committee of the Whole, 670; Message No. 81, 670; House in	٦	
Committee, and Resolution agreed to, 676; réad 1°, 676; Order of the Day discharged, and		597
Bill withdrawn, 692 Petition from Thomas Holt (by his Attorney), praying to be heard by Counsel against, presented		
and read by Clerk, 678 Do Clarissa Perkins, and Henry A. Perkins do do 688	9	591 593
FENERAL POST OFFICE (APPROACHES IMPROVEMENT) BILL (No. 2):—	i	
Motion made (Mr. Stuart) for Committee of the Whole, 691; Message No. 89, 692; House in Committee and Resolution reported, 694; agreed to, 708	.	589
Petition from W. H. Paling, by his Attorney, against, presented, 747 GEORGE-STREET (See "RESUMPTION OF LAND IN GEORGE AND PITT STREETS.")		595
GERMANTON (See "RAILWAYS.")	,	·
GILLESPIE, GEORGE (See "ROADS.") GLADESVILLE (See "ASYLUMS.")	,	
GLADSTONE (See "MAGISTRATES, WEST KEMPSEY AND GLADSTONE.") 'GLADSTONE" (See "IMMIGRATION.")	·	
GLASS, JAMES, AND OTHERS (See "CROWN LANDS.")		
GLEBE ISLAND (See "ABATTOIRS, GLEBE ISLAND; also "BRIDGES.") GLEN INNES (See "RAILWAYS.")		
GOLD-FIELDS (See also "MINERALS AND MINING"):— MINERAL AND GOLD LEASES:—		
Motion made (Mr. W. J. Fergusson) in favour of the publishing in the Government Gazette of		
particulars of, 66. Araluen :—		
Petition from John Wallace, J.P., respecting dedication of, presented, 156		55 <b>5</b>
Petition from alleging that they are the discoverers of the first payable gold-field in Australia,	4	553
ringhantar 600	1 1	ยยย
presented, 688		± م ب
presented, 688		563

REFERENCES TO THE VOTES AND PROCEEDINGS, VOL. 1—SESSION 1883-4.		APERS.
	VOL.	PAGE.
G		
<b>G</b>		
DULBURN HOSPITAL SITE SALE BILL:—		
Petition presented (Mr. Teece) for leave to bring in, 630; leave given and read 1°, 635; referred to Select Committee, 640; Report brought up, 756; read 2°, Committed reported without		
amendment, and report adopted, 790; read 36 and sent to Council, 794; returned without amendment, 804; assent reported, 808		
OVERNMENT ASYLUMS (See "ASYLUMS.")		73
OVERNMENT ADVERTISEMENTS:— Statement showing amounts paid for, in 1883, laid on Table, 305	• •	657
OVERNMENT BUSINESS:—	.	097
Sessional Order passed, 11, 113, 178.  Motion made (Mr. Stuart) for precedence of, on Tuesdays and Fridays from seven o'clock, and		
amended, 113.  Motion made (Mr. Farnell) for precedence of Private Business on Tuesdays after seven o'clock		
for this day only, and amendment carried that Private Business take precedence on all Tuesdays, 178.		
Motion made (Mr. Stuart) for precedence of, on Tuesdays, 457.	11	•
Motion made (Mr. Dibbs) for precedence of, on Fridays, 803.  OVERNMENT CRANES (See "NEWCASTLE.")		
OVERNMENT DEPARTMENTS:—  Return showing supply of coals to, laid on Table, 222		CED
OVERNMENT, LANDS RESUMED OR PURCHASED BY:		653
Motion made (Mr. Brunker) for return giving particulars of, since 6th June, 1856, 804.  OVERNMENT PREMISES AND PROPERTY:—		
Motion made (Mr. Poole) for Return showing particulars of, 109; Return (in part) to Order laid on Table, 352, 448		837, 83
OVERNMENT PRINTING OFFICE:—		,
Motion made (Mr. Hutchinson) for return showing annually particulars of work done in, 444;  Return to Order laid on Table, 771		931
OVERNMENT SAVINGS BANK (See "SAVINGS BANK.") OVERNOR:—		
Proclamation of, on opening Session, 1.		
Message from, delivered by Usher of Black Rod, 2, 809.  Opening Speech, 3.	٠,	
Answer to Address in Reply, 7.		
Prorogation Speech, 810. RAFTON LIGHTING COMPANY'S BILL:—		
Petition presented (Mr. Purves) for leave to bring in, 157; leave given and read 1°, 169; referred to Select Committee, 171; Report brought up, 257; Order of the Day postponed, 316, 404.		
415, 445; read 2°, committed, reported without amendment, and report adopted, 457; read 3°, and sent to Council, 461; returned without amendment, 499; assent reported, 553	1	79
RAFTON (See "RAILWAYS.")		
RAMMAR SCHOOL, SYDNEY :— Report for 1882, laid on Table, 394	7	1205
Do 1883, do 742RANT OF LAND TO DAVID SCOTT (See "SCOTT, DAVID.")	7	1211
RAY, ALEXANDER:—	] ;	
Petition from, respecting his services in connection with the search for Mr. Lamont Young and party at Bermagui, presented, 624	4	547
RAY, MR. SAMUEL WILLIAM:— Leave of absence to, 705.		
REAT BRITAIN (See "DESPATCHES.")		,
REAT COBAR COPPER MINING COMPANY TRAMWAY BILL:— Petition presented (Mr. Hutchinson) for leave to bring in, 204; leave given, 210; referred to		
Select Committee, 214; Report brought up, 285; Order of the Day postponed, 349, 365, 404 read 2°, committeed, reported without amendment, and report adopted, 415; read 3°, and sent		
to Council, 418; returned without amendment, 449; assent reported, 505	11	89
REAT SOUTHERN COAL-MINING COMPANY RAILWAY BILL:— Petition presented (Mr. Hammond) for leave to bring in, 682; leave given and read 1°, 686	;	
referred to Select Committee, 689. REEN, BROWN, SMITH, & GAROT, MESSRS. (See "CROWN LANDS.")		
UNDAGAI (See "ELECTORAL.")		-
WINDAGAI BENCH OF MAGISTRATES:—  Motion made (Mr. A. G. Taylor) for copies of letters, papers, &c., in connection with the com		110-
plaint against, in the case Matchell v. Smith, 404; Return to Address laid on Table, 506	6	1185
UNPOWDER ACT:—	11	74]
Return of Inspectors appointed under, in the District of Shoulhaven, laid on Table 646 UNPOWDER AND EXPLOSIVES RATES BILL:—	1	'**
Motion made (Mr. Dibbs) for Committee of the Whole, 742; Message, No. 97, 737; House in Committee, and resolution agreed to, 749; read 1°, 749; read 2°, committee, reported without	t l	l 
amendment, and report adopted, 752; read 3° and sent to Council, 754; returned withou amendment, 771; assent reported, 793	t	
amenument, 111; assent repution, 100		!
$oldsymbol{H}$		
	İ	
HALLORAN, HENRY, ESQUIRE, C.M.G.:—	à	
Further correspondence respecting land taken from on the Parramatta Road by the Ashfiel	u į	
Further correspondence respecting land taken from, on the Parramatta Road, by the Ashfiel Borough Council, laid on Table, 14	11	649

REFERENCES TO THE VOTES AND PROCEEDINGS, VOL. 1—SESSION 1883-4.	] ]	PAPERS.
	VOL.	PAGE.
H		
HANDSAKER, MR.:		,
Motion made (Mr. Melville) for copies of documents relative to appointment of, as Inspector of Conditional Purchases, 261; Return to Address laid on Table, 300, 313; case of, referred to	k	
Select Committee, 315; Report brought up, 408; motion made (Mr. Melville) to adopt Report on motion being made for House to go into Committee of Supply, 418; Report adopted	]	
and read by Clerk, 419  HANNAN, PATRICK (See "MINERALS AND MINING.")	3	131, 175
HANSARD, THE:—		
Motion made (Mr. A. G. Taylor) for copies of correspondence relative to the earlier publication of, 348; Return to Order laid on Table, 585	2	127
HARDOUR WORKS (See "KIAMA," also "WOLLONGONG.")	-	12,
Return to Order (Session 1883), laid on Table, 2  HARDY, MR. (See "EDUCATION.")	11	421
HARNETT, MR. L. J. (See "PRIVÍLEGE." also "SERGEANT AT ARMS")		
HARGRAVES COMMON:  Motion made (Mr. Buchanan) for copies of papers, &c., having reference to sale of portion of, 558,		
HARSER, MR. (See "FISHERIES.")		
HARTIGAN, MICHAEL (See "POSTAL.") HASTINGS, THE :—	-	-
Statement showing public expenditure in Electorate of, from 1879 to 1883, laid on Table, 313 HATFIELD AND LARRAGHEY (See "ADMINISTRATION OF JUSTICE.")	11	637
HAY, SIR JOHN (See "QUARANTINE.") HAYDEN, T. (See "CROWN LANDS.")		
HEFFERNAN AND MARSHALL (See "MINERALS AND MINING")		
Resignation of as Member for West Macquarie 535		
HEYDON, MR. LOUIS FRANCIS:— Deputy Chairman of Committees, 575, 577, 583, 587, 589, 593, 597, 601		•
HICKEY AND GORDON (See "CROWN LANDS.") HOBBS, MR. FRANK (See "CROWN LANDS.")		
HULMES, MR. THOMAS (See "EDITCATION")		•
HOLT, THOMAS (See "GENERAL POST OFFICE (APPROACHES IMPROVEMENT) BILL.") HORTON, MR. THOMAS, CLAIM OF:—		
Motion made (Mr. Purves) for copies of correspondence, &c., relating to, for Silver sold to the Sydney Mint, 94; Return to Order laid on Table, 127; referred to Select Committee, 301	11	819
brought up, 588 Report	11	825
HOSPITALS (See also "GOULBURN HOSPITAL SITE SALE BILL"):— ACCOMMODATION, SYDNEY:—	11	020
Correspondence laid on Table, 2	)	493
Notification of land resumed for, laid on Table, 245		505, 50 <b>7</b>
Motion made (Mr. Abigail) for return showing particulars of cost of land and buildings 208.	6	•
Return to Order laid on Table, 335		50 <b>3</b>
Petition from Windsor, Richmond, and the Hawkesbury Valley, in favour of establishment of, in Sydney, presented, 392  HOUGH, H. A., CONDITIONAL PURCHASE OF (See "CROWN LANDS.")		491
IOOD OF COMMOND ORESTANDING DRIVER COMMONICATION	<sup>-</sup>	101
HOUSE OF THE GOOD SHEPHERD AND SYDNEY FEMALE REFUGE:—  Motion made (Mr. Poole) for copies of letters, &c., in reference to application, for permission		
to occupy land in Pitt-street South, 131; Return to Order laid on Table, 368	11	865
HUMPHERY, MR. FREDERICK THOMAS.—		
Message from Council requesting leave for, to attend Select Committee on Bankruptcy Procedure Bill, 466; leave given, 466.		
HUTCHINSON ESTATE BILL:—  Petition presented (Mr. Burns) for leave to bring in, 47; leave given and read 1°, 55; referred to	ļ	
committed, reported without amendment and report adopted 222, and 22 committed reported without amendment and report adopted 222, and 222 committed reported without amendment and report adopted 222 conditions a		•
Council, 228; returned with amendments, 272; Order of the Day postponed, 287, 298; amendments agreed to, and Message to Council, 301; assent reported, 322		
series of the Motengo to Council, 501; assent reported, 522	11	97
$oldsymbol{I}$		
ILLAWARRA" (See "IMMIGRATION," also "RAILWAYS.")		
LLEGAL LOTTÈRIES BILL:—  Received from Council and read 1°, 580; Order of the Day postponed, 646, 698, 735, 790.		
MMIGRATION:— Report for 1882, laid on Table, 2	,	
Report for 1883, laid on Table, 460		81 <b>87</b>
Further Return to Address (Session 1876-7) respecting the ships,—  "Allanshaw," laid on Table, 2		155
"Cardigan Castle," do 2 "Lochee," do 2	6	167 171
"Samuel Plimsoll," do 2" "Illawarra," do 2"		175 179
"Assaye," do 2	ا ز	183

	•					AOF'	PAGE.
	٠	,					
			· I				
355000			•	•			
	MON (continued):			ing the ching			
rurun			ession 1876–7) respect	ing one surps,—	·	γ .	187
•	"Smyrna,"	do				i .	193
	"Gladstone,"	do	66		• • • • • • • • • • • • • • • • • • •		197
	"Ellora,"	do				1.	201
	"Dallam (Famor)	, do		······································		1	207
	"Dallam Tower," "Star of India,"	'do					211
	"Rialto,"	do		······································			)
	"Sydenham,"	do		•••••••			215
	" North,"	do	196	• • • • • • • • • • • • • • • • • • • •		1	( - 210
	"Pericles,"	do					) 997
	"Selkirkshire,"	do		•••••		1	227 231, 23
	"Abergeldie,"	do		· · · · · · · · · · · · · · · · · · ·			231, 241
	"Peterborough," "Lusitania,"	do do		· · · · · · · · · · · · · · · · · · ·			241
	"Stirlingshire,"	.do		******************************			247
	"Warwick,"	do					253
	"Cambodia,"	do	434	******	·	li	279
	"Belgravia,"	do		······································			283
•	"Texan,"	do					287 291
	"Bann," "Australasian,"	do		· · · · · · · · · · · · · · · · · · ·		H .	291
Рампи	"Australasian," LETS, &C.:—	do	700	••••••••••••••••••••••••••••••••••••••	• • • • • • • • • • • • • • • • • • • •		200
		arrard)	for copies of Minn	tes, &c., having reference t	o, and copies of.		
i	ssued by the Agen	it-Gene	ral, 48; Return (in n	part) to Order laid on Table	, 196; Return in	li	
c	completion, laid on	Table,	398; Further Return	n, laid on Table, 700		H	95, 107,
			IP "NORTHAMPTON"				
				to inquire into, for losses			1
	beaching of the vestible Committee, 61.		Donany Bay, 27; Re	ports on the ship "Northam	hron tererred to	١٢	,
	ATIONS:—		•				
				***************************************		l İ	93
ASSISTE	D:					[	ļ
Petiti	ion from Public M	ceting,	Sydney, against; pre	sented (read by Clerk),	196		299
Do		_	do	đo	227		301
Do			do	do	228		303
Do			Balmain	do	276, 385	H	305, 30
Do Do			Bulti Clifton and District	do do	309 313		311
			Officer and District				
-							313
Do		÷	Parramatta	do	319		4 .
-		÷	Parramatta Newtown	do do			4 .
Do Do			Parramatta Newtown	do do King-street; presented	319 331		315
Do Do Do Do Do			Parramatta Newtown at the Albert Statue, Bay-street, Glebe; p Redfern	do do King-street; presented oresented do	319 331 402 402		315
Do Do Do Do Do		,	Parramatta Newtown at the Albert Statue, Bay-street, Glebe; p Redfern Petersham	do do King-street; presented oresented do do	319		313 315 317
Do Do Do Do Do Do			Parramatta Newtown at the Albert Statue, Bay-street, Glebe; p Redfern Petersham Greta	do do King-street; presented oresented do do do do	319		315
Do Do Do Do Do Do Retu	rn of applications f		Parramatta Newtown at the Albert Statue, Bay-street, Glebe; p Redfern Petersham Greta m 1st January to 11th	do do King-street; presented presented do do do do March, 1884, laid on Table,	319		315 317 319
Do Do Do Do Retur	rn of applications f	aid on '	Parramatta Newtown at the Albert Statue, Bay-street, Glebe; p Redfern Petersham Greta m 1st January to 11th Table, 493	do do King-street; presented oresented do do do do March, 1884, laid on Table,	319		315 317 319
Do Do Do Do Retur	rn of applications f	aid on '	Parramatta Newtown at the Albert Statue, Bay-street, Glebe; p Redfern Petersham Greta m 1st January to 11th Table, 493	do do King-street; presented oresented do do do do March, 1884, laid on Table,	319		315 317 319
Do Do Do Do Do Do Retur Teleg Arriva Motic	rn of applications f rams respecting, la LL OF IMMIGRANTS on made ( <i>Mr. Abig</i>	nid on ' s :— gail) fo	Parramatta Newtown at the Albert Statue, Bay-street, Glebe; p Redfern Petersham Greta m 1st January to 11th Table, 493 or return showing pa	do do King-street; presented presented do do do do March, 1884, laid on Table,	319		315 317 319 153
Do Do Do Do Do Do ARetur Teleg ARRIVA Motio	rn of applications frams respecting, lead of Immigrants on made ( <i>Mr. Abig</i> 1883, 246; Return Migration:—	aid on 's :— gail) for to Or	Parramatta Newtown at the Albert Statue, Bay-street, Glebe; p Redfern Petersham Greta m 1st January to 11th Table, 493 or return showing pa der, laid on Table, 24	do do King-street; presented oresented do do do a March, 1884, laid on Table, articulars of nationality and	319		315 317 319 153
Do Do Do Do Do Do ARetur Teleg ARRIVA Motic I AND E:	rn of applications frams respecting, lands of Immigrants on made ( <i>Mr. Abig</i> 1883, 246; Return Migration:— on made ( <i>Mr. Ham</i> on made ( <i>Mr. Ham</i>	aid on ' s:— gail) fo n to Or nmond)	Parramatta Newtown at the Albert Statue, Bay-street, Glebe; p Redfern Petersham Greta m 1st January to 11th Table, 493 or return showing pa der, laid on Table, 24 , for return showing p	do do King-street; presented bresented do do do March, 1884, laid on Table, maticulars of nationality and articulars of, from 1850 to 18	319		315 317 319 153 149
Do Do Do Do Do Do Co Do Actur Teleg ARRIVA Motic I AND E: Motic	rn of applications frams respecting, land of IMMIGRANTS on made ( <i>Mr. Abig</i> 1883, 246; Return MIGRATION:—on made ( <i>Mr. Ham</i> 150 Order laid on Ta	aid on series :—  gail) for to Or  mond)  able, 53	Parramatta Newtown at the Albert Statue, Bay-street, Glebe; p Redfern Petersham Greta m 1st January to 11th Table, 493 or return showing pa der, laid on Table, 24 , for return showing p	do do King-street; presented oresented do do do a March, 1884, laid on Table, articulars of nationality and	319		315
Do Do Do Do Do Do Retur Teleg ABRIVA Motic I AND E: Motic	rn of applications frams respecting, land of Immigrants on made ( <i>Mr. Abig</i> 1883, 246; Return MIGRATION:—on made ( <i>Mr. Ham</i> 200 Order laid on Table of STOCK ACT A	nid on S s :— gail) for n to Or nmond) able, 53	Parramatta Newtown at the Albert Statue, Bay-street, Glebe; p Redfern Petersham Greta m 1st January to 11th Table, 493 or return showing pa der, laid on Table, 24 , for return showing p 39 DMENT BILL:	do do King-street; presented bresented do do do March, 1884, laid on Table, articulars of nationality and articulars of, from 1850 to 18	319		315 317 319 153 149
Do Do Do Do Do Do Retur Teleg ARRIVA Motic I AND E: Motic IPORTEI	rn of applications for trams respecting, land of the secon	nid on to s:—  gail) for to Or  mond)  able, 53  AMEN  ott) for	Parramatta Newtown at the Albert Statue, Bay-street, Glebe; p Redfern Petersham Greta m 1st January to 11th Table, 493 or return showing pa der, laid on Table, 24 , for return showing p 39 DMENT BILL:— r leave to bring in, 546	do do King-street; presented bresented do do do March, 1884, laid on Table, maticulars of nationality and articulars of, from 1850 to 18	319		315 317 319 153 149
Do Do Do Do Do Do Do Retur Teleg Arriva Motic t Motic t PORTEI	rn of applications frams respecting, later Immigrants on made (Mr. Abig. 1883, 246; Return Migration:— on made (Mr. Ham. 1880) Order laid on Table of the control of the co	nid on to s:— gail) for to Or mond) able, 53 AMEN ott) for to, and	Parramatta Newtown at the Albert Statue, Bay-street, Glebe; p Redfern Petersham Greta m 1st January to 11th Table, 493 or return showing pa der, laid on Table, 24 , for return showing p DMENT BILL:— t leave to bring in, 546 report adopted, 624;	do do King-street; presented oresented do do do March, 1884, laid on Table, articulars of nationality and 6 articulars of, from 1850 to 18	319		315 317 319 153 149
Do Do Do Do Do Do Co Do Retur Teleg ARRIVA Motic t CPORTEI Motic	rn of applications frams respecting, lead of Immigrants on made (Mr. Abig. 1883, 246; Return Migration:— on made (Mr. Ham. o Order laid on Tello STOCK ACT Action made (Mr. Abbowithout amendmen	nid on to s:— gail) for to Or mond) able, 53 AMEN ott) for to, and	Parramatta Newtown at the Albert Statue, Bay-street, Glebe; p Redfern Petersham Greta m 1st January to 11th Table, 493 or return showing pa der, laid on Table, 24 , for return showing p DMENT BILL:— t leave to bring in, 546 report adopted, 624;	do do King-street; presented oresented do do do a March, 1884, laid on Table, articulars of nationality and articulars of, from 1850 to 18 6; read 1°, 547; read 2°, con read 3° and sent to Counc	319		315 317 319 153 149
Do Do Do Do Do Do Retur Teleg ARRIVA Motic I AND E: Motic PORTEI Motic V O DIA:	rn of applications for trams respecting, land of Immigrants on made (Mr. Abig. 1883, 246; Return MIGRATION:— on made (Mr. Ham. to Order laid on Tation of Tation made (Mr. Abbowithout amendments, 688.	nid on series in the series of	Parramatta Newtown at the Albert Statue, Bay-street, Glebe; p Redfern Petersham Greta m 1st January to 11th Table, 493 or return showing pa der, laid on Table, 24 , for return showing p DMENT BILL:— r leave to bring in, 540 report adopted, 624; mendments agreed to,	do do King-street; presented bresented do do do March, 1884, laid on Table, articulars of nationality and articulars of, from 1850 to 18 c; read 1°, 547; read 2°, con read 3° and sent to Counce and message to Council, 671	319		315 317 319 153 149 151
Do Do Do Do Do Do Retur Teleg ARRIVA Motio  L AND E: Motio  FORTE: Motio  COLA: Repo:	rn of applications frams respecting, land of Immigrants on made (Mr. Abig. 1883, 246; Return migration:— on made (Mr. Hammoo Order laid on Table on made (Mr. Abbewithout amendments, 088.  rt on Canals and Immigration of the control	nid on series in the series of	Parramatta Newtown at the Albert Statue, Bay-street, Glebe; p Redfern Petersham Greta m 1st January to 11th Table, 493 or return showing pa der, laid on Table, 24 , for return showing p DMENT BILL:— r leave to bring in, 540 report adopted, 624; mendments agreed to,	do do King-street; presented oresented do do do a March, 1884, laid on Table, articulars of nationality and articulars of, from 1850 to 18 6; read 1°, 547; read 2°, con read 3° and sent to Counc	319		315 317 319 153 149
Do Do Do Do Do Do Retur Teleg ARRIVA Motic I AND E: Motic SANE:— Repo: SANE:—	rn of applications frams respecting, last of Immigrants on made (Mr. Abig. 1883, 246; Return Migranton:— on made (Mr. Ham. 1900 Order laid on Tate of STOCK ACT Abig. 1900 on the control of the control	aid on 's :	Parramatta Newtown at the Albert Statue, Bay-street, Glebe; p Redfern Petersham Greta Ist January to 11th Table, 493  or return showing peder, laid on Table, 24 , for return showing p BMENT BILL:— releave to bring in, 540 report adopted, 624; mendments agreed to, on in, laid on Table, 6	do do King-street; presented bresented do do a March, 1884, laid on Table, articulars of nationality and articulars of, from 1850 to 18 f; read 1°, 547; read 2°, con read 3° and sent to Counc and message to Council, 671	319	9	315 317 319 153 149 151
Do Do Do Do Do Do Retur Teleg ARRIVA Motic I AND E: Motic SANE:— Repo: SANE:—	rn of applications frams respecting, le L OF IMMIGRANTS on made (Mr. Abig. 1883, 246; Return MIGRATION:— on made (Mr. Ham. 1900) Order laid on Tate of Control of the Without amendment with amendments, 1888.  rt on Canals and Interest of Inspector-Ge	mid on 's:	Parramatta Newtown at the Albert Statue, Bay-street, Glebe; p Redfern Petersham Greta m 1st January to 11th Table, 493 or return showing peder, laid on Table, 24 , for return showing p DMENT BILL:— r leave to bring in, 54 report adopted, 624; mendments agreed to, on in, laid on Table, 6 for 1882, laid on Table	do do King-street; presented bresented do do do March, 1884, laid on Table, articulars of nationality and articulars of, from 1850 to 18 c; read 1°, 547; read 2°, con read 3° and sent to Counce and message to Council, 671	319	9	315 317 319 153 149 151
Do Do Do Do Do Do Do Retur Teleg ARRIVA Motic  t PORTEI Motic SANE:— Repor	rn of applications frams respecting, late of Immigrants on made (Mr. Abig. 1883, 246; Return Migration:— on made (Mr. Ham. 250 Order laid on Table of Mr. Abig. 250 order laid on Table of Mr. Abig. 250 order laid on Table of Mr. Abig. 250 order laid on Table of Mr. Abig. 250 order laid on Table of Mr. Abig. 250 order laid on Table of Mr. Abig. 250 order laid on Table of Mr. Abig. 250 order laid of Mr. Abig. 250 order laid of Mr. Abig. 250 order laid of Mr. Abig. 250 order laid of Mr. Abig. 250 order laid of Mr. Abig. 250 order laid of Mr. Abig. 250 order laid of Mr. Abig. 250 order laid of Mr. Abig. 250 order laid of Mr. Abig. 250 order laid of Mr. Abig. 250 order laid of Mr. Abig. 250 order laid of Mr. Abig. 250 order laid of Mr. Abig. 250 order laid of Mr. Abig. 250 order laid of Mr. Abig. 250 order laid on Table 150 order laid on Ta	mid on 's :	Parramatta Newtown at the Albert Statue, Bay-street, Glebe; p Redfern Petersham Greta m 1st January to 11th Table, 493 or return showing pa der, laid on Table, 24 , for return showing p BMENT BILL:— report adopted, 624; mendments agreed to, on in, laid on Table, 6 for 1882, laid on Table for 1883, laid on Table for 1883, laid on Table	do do King-street; presented oresented do do do a March, 1884, laid on Table, articulars of nationality and articulars of, from 1850 to 18 6; read 1°, 547; read 2°, con read 3° and sent to Counc and message to Council, 671 74	319	9 66	315 317 319 153 149 151 331 515 545
Do Do Do Do Do Do Do Retur Teleg ARRIVA Motic  t PORTEI Motic SANE:— Repor	rn of applications frams respecting, late of Immigrants on made (Mr. Abig. 1883, 246; Return Migration:— on made (Mr. Ham. 250 Order laid on Table of Mr. Abig. 240) without amendments, of the control o	mid on 's :	Parramatta Newtown at the Albert Statue, Bay-street, Glebe; p Redfern Petersham Greta m 1st January to 11th Table, 493 or return showing pa der, laid on Table, 24 , for return showing p BMENT BILL:— report adopted, 624; mendments agreed to, on in, laid on Table, 6 for 1882, laid on Table for 1883, laid on Table for 1883, laid on Table	do do King-street; presented oresented do do do a March, 1884, laid on Table, articulars of nationality and articulars of, from 1850 to 18 6; read 1°, 547; read 2°, con read 3° and sent to Counc and message to Council, 671 74	319	9 66	315 317 319 153 149 151
Do Do Do Do Do Do Do Retur Teleg ARRIVA Motic  I AND E: Motic  COLVEN SOLVEN	rn of applications frams respecting, la L. OF IMMIGRANTS on made (Mr. Abig. 1883, 246; Return MIGRATION:— on made (Mr. Ham. 1995) Order laid on Table of the control of the	mid on 's : gail) for to Or mond) able, 53 AMEN of the foliate and 661; and correct, in the foliate and for Tale e "MA	Parramatta Newtown at the Albert Statue, Bay-street, Glebe; p Redfern Petersham Greta Ist January to 11th Table, 493  or return showing peder, laid on Table, 24 , for return showing p DMENT BILL:— r leave to bring in, 54 report adopted, 624; mendments agreed to, on in, laid on Table, 6 for 1882, laid on Table for 1883, laid on Table for 1883, laid on Table CNAB, MR. FRANC	do do King-street; presented bresented do do do a March, 1884, laid on Table, articulars of nationality and articulars of, from 1850 to 18 f; read 1°, 547; read 2°, con read 3° and sent to Counce and message to Council, 671  74	319	9 66	315 317 319 153 149 151 331 515 545
Do Do Do Do Do Do Do Retur Teleg ARRIVA Motic I AND E: Motic SANE: Repor SANE: Repor SCRIBE: First SOLVEN	rn of applications frams respecting, last of Immigrants on made (Mr. Abig. 1883, 246; Return Migranton:— on made (Mr. Ham. 1883) of the control of the contr	mid on 's : gail) for to Or mond) able, 53 AMEN oft; for the feet of the feet of the feet on the feet on Tale of Tale of Tale of MANTIOI	Parramatta Newtown at the Albert Statue, Bay-street, Glebe; p Redfern Petersham Greta Ist January to 11th Table, 493  or return showing peder, laid on Table, 24 , for return showing p BMENT BILL:— report adopted, 624; mendments agreed to, on in, laid on Table, 6 for 1882, laid on Table for 1883, laid on Table for 1883, laid on Table (CNAB, MR. FRANCE) (See "CONVENT	do do King-street; presented oresented do do do a March, 1884, laid on Table, articulars of nationality and articulars of, from 1850 to 18 6; read 1°, 547; read 2°, con read 3° and sent to Counc and message to Council, 671 74	319	9 66	315 317 319 153 149 151 331 515 545
Do Do Do Do Do Do Do Retur Teleg ABRIVA Motio  I AND E: Motio  EIPORTEI Motio SANE: Repor SCRIBE: First SCRIBE: TERCOI	rn of applications frams respecting, la La OF IMMIGRANTS on made (Mr. Abig. 1883, 246; Return MIGRATION:— on made (Mr. Ham. 1983) on Table (Mr. Abig. 1983) on Table (Mr. Abig. 1983) on Canals and Interpretation of Inspector-Ge.  To STOCK ACT:  do D STOCK ACT: Report under, laid TESTATES (Sec. 1984) on VELONIAL CONVELONIAL FREE 1984.	mid on 's : gail) for to Or mond) able, 52 AMEN ott) for tt, and 661; and meral, it is more all on Ta e "MANTIOI TRADI	Parramatta Newtown at the Albert Statue, Bay-street, Glebe; p Redfern Petersham Greta m 1st January to 11th Table, 493 or return showing pa der, laid on Table, 24 , for return showing p DMENT BILL:— releave to bring in, 546 report adopted, 624; mendments agreed to, on in, laid on Table, 6 for 1882, laid on Table for 1883, laid on Table solution. CNAB, MR. FRANC N (See "CONVENT:	do do King-street; presented bresented do do do a March, 1884, laid on Table, articulars of nationality and articulars of, from 1850 to 18 f; read 1°, 547; read 2°, con read 3° and sent to Counc and message to Council, 671 f4	319	9 66 6 2	315 317 319 153 149 151 331 515 545
Do Do Do Do Do Retur Teleg ARRIVA Motic  FORTE Motic  SANE:— Repo: SANE:— Repo: SCRIBE First SOLVEN TERCOI Motic	rn of applications frams respecting, lat of Immigrants on made (Mr. Abig. 1883, 246; Return migration of Temperature of The STOCK ACT of Managements, of the Control of Temperature of Temperature of Temperature of Temperature, laid of Testates (Seconial Contal Green made (Mr. Abig. 1888.)	mid on 's : gail of a to Or mond) able, 52 AMEN oft; for the formeral, in the central of the c	Parramatta Newtown at the Albert Statue, Bay-street, Glebe; p Redfern Petersham Greta m 1st January to 11th Table, 493 or return showing pa der, laid on Table, 24 , for return showing p MENT BILL:— releave to bring in, 546 report adopted, 624; mendments agreed to, on in, laid on Table, 6 for 1882, laid on Table for 1883, laid on Table ble, 80 CNAB, MR. FRANC N (See "CONVENT: E:— favour of removing t	do do King-street; presented bresented do do a March, 1884, laid on Table, articulars of nationality and articulars of, from 1850 to 18 f; read 1°, 547; read 2°, con read 3° and sent to Counce and message to Council, 671  74	319 331 402 402 402 402 696 486 (not printed) religion, during 380, 494; Return amitted, reported il, 626; returned; assent reported,	9 6 6 2	315 317 319 153 149 151 331 515 545
Do Do Do Do Do Do Do Co Do Do Co Co Co Co Co Co Co Co Co Co Co Co Co	rn of applications frams respecting, la L. OF IMMIGRANTS on made (Mr. Abig. 1883, 246; Return MIGRATION:— on made (Mr. Ham. 1995) Order laid on Table of the control of the	mid on 's : gail) for to Or mond) able, 53 AMEN of the foliation of the	Parramatta Newtown at the Albert Statue, Bay-street, Glebe; p Redfern Petersham Greta Ist January to 11th Table, 493  or return showing peter, laid on Table, 24  for return showing p MENT BILL:— reave to bring in, 54 report adopted, 624; mendments agreed to, on in, laid on Table, 6 for 1882, laid on Table for 1883, laid on Table CNAB, MR. FRANC N (See "CONVENTE" E:— favour of removing tees of New South Wa 404; discharged, 415	do do King-street; presented bresented do do do a March, 1884, laid on Table, articulars of nationality and articulars of, from 1850 to 18 f; read 1°, 547; read 2°, con read 3° and sent to Counce and message to Council, 671  74	319 331 402 402 402 402 696 486 (not printed) religion, during 380, 494; Return mitted, reported il, 626; returned ; assent reported, we charged on the 69; Order of the	9 66 2	315 317 319 153 149 151 515 545 1029
Do Do Do Do Do Do Do Co Do Do Co Do Do Do Do Do Do Do Do Do Do Do Do Do	rn of applications frams respecting, la L. OF IMMIGRANTS on made (Mr. Abig. 1883, 246; Return MIGRATION:— on made (Mr. Ham. 1995) Order laid on Table of the control of the	mid on 's : gail) for to Or mond) able, 53 AMEN of the foliation of the	Parramatta Newtown at the Albert Statue, Bay-street, Glebe; p Redfern Petersham Greta Ist January to 11th Table, 493  or return showing peter, laid on Table, 24  for return showing p MENT BILL:— reave to bring in, 54 report adopted, 624; mendments agreed to, on in, laid on Table, 6 for 1882, laid on Table for 1883, laid on Table CNAB, MR. FRANC N (See "CONVENTE" E:— favour of removing tees of New South Wa 404; discharged, 415	do do King-street; presented bresented do do do a March, 1884, laid on Table, articulars of nationality and articulars of, from 1850 to 18 f; read 1°, 547; read 2°, con read 3° and sent to Counc and message to Council, 671 f4	319 331 402 402 402 402 696 486 (not printed) religion, during 380, 494; Return mitted, reported il, 626; returned ; assent reported, we charged on the 69; Order of the	9 6 6 2	315 317 319 153 149 151 331 515 545 1029
Do Do Do Do Do Do Do Do Do Retui Teleg ABRIVA Motic  I AND E: Motic  EIPORTE: Motic  SANE: Repo: SCRIBE: First SCLVEN TERCOI TERCOI TERCOI Petiti TERRUI	rn of applications frams respecting, land of Immigrants on made (Mr. Abig. 1883, 246; Return Migrants — on made (Mr. Ham. 1990) of the control of the contro	mid on 's : gail of a to Or amond) able, 53 AMEN oft; for tt, and 661; and arrigation are "MANTIOI TRADITADI in ufactur 3, 298, Oavies, S	Parramatta Newtown at the Albert Statue, Bay-street, Glebe; p Redfern Petersham Greta m 1st January to 11th Table, 493 or return showing peter, laid on Table, 24 , for return showing peter, laid on Table, 24 , for return showing peter, laid on Table, 24 , for return showing peter, laid on Table, 24 , for return showing peter, laid on Table, 624; mendments agreed to, on in, laid on Table, 6 for 1882, laid on Table for 1883, laid on Table for 1883, laid on Table for 1883, laid on Table for 1883, laid on Table for 1883, laid on Table for 1883, laid on Table for 1883, laid on Table for 1883, laid on Table for 1883, laid on Table for 1883, laid on Table for 1883, laid on Table for 1883, laid on Table Secretary of the Farm	do do King-street; presented bresented do do do a March, 1884, laid on Table, articulars of nationality and articulars of, from 1850 to 18 f; read 1°, 547; read 2°, con read 3° and sent to Counce and message to Council, 671  74	319 331 402 402 402 402 696 486 (not printed) religion, during 380, 494; Return mitted, reported il, 626; returned ; assent reported, we charged on the 69; Order of the	9 66 2	315 317 319 153 149 151 515 545 1029
Do Do Do Do Do Do Do Do Retur Teleg ARRIVA Motic  I AND E Motic  FORTE  Motic  SANE:  Repor SCRIBE First SOLVEN TERCOI Motic TERCOI TERRUI TO bu	rn of applications frams respecting, late of Immigrants on made (Mr. Abig. 1883, 246; Return Migration:—  on made (Mr. Ham. of Order laid on Tag. of STOCK ACT in Michael (Mr. Abig. without amendments, of the control	mid on 's : gail of a to Or mond) able, 52 AMEN off) for the foliation of the control of the c	Parramatta Newtown at the Albert Statue, Bay-street, Glebe; p Redfern Petersham Greta m 1st January to 11th Table, 493 or return showing pa der, laid on Table, 24 , for return showing p 99 DMENT BILL:— releave to bring in, 546 report adopted, 624; mendments agreed to, on in, laid on Table, 6 for 1882, laid on Table for 1883, laid on Table for 1883, laid on Table solution. CNAB, MR. FRANC N (See "CONVENT: E:— favour of removing t es of New South Wa 404; discharged, 415 Secretary of the Farm 5, 804.	do do King-street; presented bresented do do do a March, 1884, laid on Table, articulars of nationality and articulars of, from 1850 to 18 f; read 1°, 547; read 2°, con read 3° and sent to Counc and message to Council, 671 f4	319 331 402 402 402 402 696 486 (not printed) religion, during 380, 494; Return mitted, reported il, 626; returned ; assent reported, we charged on the 69; Order of the	9 66 2	315 317 319 153 149 151 515 545 1029
Do Do Do Do Do Do Do Do Do Do Co Do Do Do Do Do Do Do Do Do Do Do Do Do	rn of applications frams respecting, le L. OF IMMIGRANTS on made (Mr. Abig. 1883, 246; Return MIGRATION:— on made (Mr. Ham. to Order laid on Table of the Control of the Co	mid on 's :	Parramatta Newtown at the Albert Statue, Bay-street, Glebe; p Redfern Petersham Greta m 1st January to 11th Table, 493 or return showing peder, laid on Table, 24 , for return showing p BMENT BILL:— r leave to bring in, 54 report adopted, 624; mendments agreed to, on in, laid on Table, 6 for 1882, laid on Table for 1883, laid on Table CNAB, MR. FRANC N (See "CONVENT: E:— favour of removing t es of New South Wa 404; discharged, 415 Secretary of the Farm 5, 804. ISONERS (See "GA	do do King-street; presented oresented do do do a March, 1884, laid on Table,  articulars of nationality and articulars of, from 1850 to 18  articulars of, from 1850 to 18  articulars of nationality and control of the control and message to Council, 671  74	319 331 402 402 402 402 696 486 (not printed) religion, during 380, 494; Return mitted, reported il, 626; returned ; assent reported, we charged on the 69; Order of the	9 66 2	315 317 319 153 149 151 515 545 1029
Do Do Do Do Do Do Do Do Co Do Do Do Do Do Do Do Do Do Do Do Do Do	rn of applications frams respecting, la LOF IMMIGRANTS on made (Mr. Abig. 1883, 246; Return MIGRATION:— DO OTHER LOOK ACT AND MIGHT AND	mid on 's : gail' in to Or amond') able, 53 AMEN oft') for tt, and 661; an arrigation meral, in a c "MANTIOI FRADITIES, 298, bavies, 122, 436 OF RE	Parramatta Newtown at the Albert Statue, Bay-street, Glebe; p Redfern Petersham Greta Ist January to 11th Table, 493  or return showing peter, laid on Table, 24 for return showing peter, laid on Table, 24 for return showing peter, laid on Table, 24 for return showing peter, laid on Table, 24 for return showing peter, laid on Table, 624; mendments agreed to, on in, laid on Table, 6 for 1882, laid on Table for 1883, laid on Table for 1883, laid on Table for 1883, laid on Table for 1883, laid on Table See "CONVENT" E:— favour of removing tees of New South Wa 404; discharged, 415 Secretary of the Farm ISONERS (See "GA GGISTRATION OF:	do do King-street; presented bresented do do do do i March, 1884, laid on Table, articulars of nationality and articulars of, from 1850 to 18 f; read 1°, 547; read 2°, con read 3° and sent to Counce and message to Council, 671 f4	319 331 402 402 402 696 486 (not printed) religion, during 880, 494; Return amitted, reported il, 626; returned; assent reported, we charged on the 69; Order of the nted, 73	9 66 2	315 317 319 153 149 151 515 545 1029
Do Do Do Do Do Do Do Do Do Do Do Do Do D	rn of applications frams respecting, land of Immigrants on made (Mr. Abig. 1883, 246; Return Migrants — on made (Mr. Ham. 1990) of the control of the contro	mid on 's : gail' in to Or amond') able, 53 AMEN oft') for tt, and 661; and rrigation eneral, in TRADITRADITRADITRADITRADITRADITRADITRADI	Parramatta Newtown at the Albert Statue, Bay-street, Glebe; p Redfern Petersham Greta m 1st January to 11th Table, 493  or return showing peter, laid on Table, 24 , for return showing peter, laid on Table, 24 , for return showing peter, laid on Table, 24 , for return showing peter, laid on Table, 24 , for return showing peter, laid on Table, 62  on in, laid on Table, 62 for 1882, laid on Table for 1883, laid on Table for 1883, laid on Table for 1883, laid on Table for 1883, laid on Table for 1883, laid on Table for 1883, laid on Table for 1883, laid on Table for 1883, laid on Table for 1883, laid on Table for 1883, laid on Table for 1883, laid on Table for 1883, laid on Table Secretary of the FRANC N (See "CONVENT: E:— favour of removing t es of New South Wa 404; discharged, 415 Secretary of the Farm is, 804. ISONERS (See "GA EGISTRATION OF:	do do King-street; presented oresented do do do a March, 1884, laid on Table,  articulars of nationality and articulars of, from 1850 to 18  articulars of, from 1850 to 18  articulars of nationality and control of the control and message to Council, 671  74	319 331 402 402 402 696 486 (not printed) religion, during 380, 494; Return amitted, reported il, 626; returned; assent reported, we charged on the 69; Order of the nted, 73	9 6 6 2 7	315 317 319 153 149 151 515 545 1029
Do Do Do Do Do Do Do Do Do Do Do Do Do D	rn of applications frams respecting, land of Immigrants on made (Mr. Abig. 1883, 246; Return Migrants — on made (Mr. Ham. 1990) of the control of the contro	mid on 's : gail' in to Or mond') able, 53 AMEN off; for the first and 661; and for the first and fo	Parramatta Newtown at the Albert Statue, Bay-street, Glebe; p Redfern Petersham Greta m 1st January to 11th Table, 493 or return showing pa der, laid on Table, 24 , for return showing p DMENT BILL:— releave to bring in, 546 report adopted, 624; mendments agreed to, on in, laid on Table, 6 for 1882, laid on Table for 1883, laid on Table for 1883, laid on Table see "CONVENT: E:— favour of removing t es of New South Wa 404; discharged, 415 Secretary of the Farm 5, 804. ISONERS (See "GA GGISTRATION OF: laid on Table, 738	do do King-street; presented bresented do do do do March, 1884, laid on Table, articulars of nationality and articulars of, from 1850 to 18 f; read 1°, 547; read 2°, con read 3° and sent to Counc and message to Council, 671 f4	319 331 402 402 402 696 486 (not printed) religion, during 380, 494; Return amitted, reported il, 626; returned; assent reported, we charged on the 69; Order of the nted, 73	9 6 6 2 7	315 317 319 153 149 151 545 1029
Do Do Do Do Do Do Do Do Do Do Do Do Co Do Do Do Do Do Do Do Do Do Do Do Do Do	rn of applications frams respecting, la LOF IMMIGRANTS on made (Mr. Abig. 1883, 246; Return MIGRATION:— DO STOCK ACT AD MIGRATION:— DO STOCK ACT AD MIGRATION:— DO STOCK ACT AD MIGRATION:— TO MIGRATION:— DO STOCK ACT AD MIGRATION:— TO MIGRATION:— TO STOCK ACT:— Report under, laid on TESTATES (Seconial FREE TO MIGRATION FREE TO MIGRATION MIGRATIO	mid on 's : gail' in to Or amond') able, 53 AMEN oft') for tt, and 661; an arrigation of the meral, in the meral, in the meral, in the meral of the meral, in the meral of the meral, in the meral of the meral, in the meral of the meral, in the meral of the meral o	Parramatta Newtown at the Albert Statue, Bay-street, Glebe; p Redfern Petersham Greta Ist January to 11th Table, 493  or return showing peter, laid on Table, 24 , for return showing peter, laid on Table, 24 , for return showing peter, laid on Table, 24 , for return showing peter, laid on Table, 24 , for return showing peter, laid on Table, 624; mendments agreed to, on in, laid on Table, 6 for 1882, laid on Table for 1883, laid on Table for 1883, laid on Table for 1883, laid on Table for 1883, laid on Table See "CONVENTE" E:— favour of removing tees of New South Wa 404; discharged, 415 Secretary of the Farm E:, 804. ISONERS (See "GA GGISTRATION OF:	do do King-street; presented bresented do do do a March, 1884, laid on Table, articulars of nationality and articulars of, from 1850 to 18 articulars of, from 1850 to 18 articulars of council, 671 articulars of, from 1850 to 18 articulars of, from 1850 to 18 articulars of, from 1850 to 18 articulars of, from 1850 to 18 articulars of, from 1850 to 18 articulars of, from 1850 to 18 articulars of, from 1850 to 18 articulars of, from 1850 to 18 articulars of, safe, sa	319 331 402 402 402 696 486 (not printed) religion, during 880, 494; Return amitted, reported il, 626; returned; assent reported, we charged on the 69; Order of the nted, 73	9 6 6 2 7	315 317 319 153 149 151 545 1029 583
Do Do Do Do Do Do Do Do Do Do Do Do Do D	rn of applications frams respecting, la LOF IMMIGRANTS on made (Mr. Abig. 1883, 246; Return MIGRATION:— DO STOCK ACT AD MIGRATION:— DO STOCK ACT AD MIGRATION:— DO STOCK ACT AD MIGRATION:— TO MIGRATION:— DO STOCK ACT AD MIGRATION:— TO MIGRATION:— TO STOCK ACT:— Report under, laid on TESTATES (Seconial FREE TO MIGRATION FREE TO MIGRATION MIGRATIO	mid on 's : gail' in to Or amond') able, 53 AMEN oft') for tt, and 661; an arrigation of the meral, in the meral, in the meral, in the meral of the meral, in the meral of the meral, in the meral of the meral, in the meral of the meral, in the meral of the meral o	Parramatta Newtown at the Albert Statue, Bay-street, Glebe; p Redfern Petersham Greta Ist January to 11th Table, 493  or return showing peter, laid on Table, 24 , for return showing peter, laid on Table, 24 , for return showing peter, laid on Table, 24 , for return showing peter, laid on Table, 24 , for return showing peter, laid on Table, 624; mendments agreed to, on in, laid on Table, 6 for 1882, laid on Table for 1883, laid on Table for 1883, laid on Table for 1883, laid on Table for 1883, laid on Table See "CONVENTE" E:— favour of removing tees of New South Wa 404; discharged, 415 Secretary of the Farm E:, 804. ISONERS (See "GA GGISTRATION OF:	do do King-street; presented bresented do do do a March, 1884, laid on Table, articulars of nationality and articulars of, from 1850 to 18 articulars of, from 1850 to 18 articulars of council, 671 articulars of, from 1850 to 18 articulars of, from 1850 to 18 articulars of, from 1850 to 18 articulars of, from 1850 to 18 articulars of, from 1850 to 18 articulars of, from 1850 to 18 articulars of, from 1850 to 18 articulars of, from 1850 to 18 articulars of, safe, sa	319 331 402 402 402 696 486 (not printed) religion, during 880, 494; Return amitted, reported il, 626; returned; assent reported, we charged on the 69; Order of the nted, 73	9 6 6 2 7	315 317 319 153 149 151 331 515 545 1029 583 683
Do Do Do Do Do Do Do Do Retur Teleg ARRIVA Motic  I AND E Motic  FORTE  CONTENT  CON	rn of applications frams respecting, lat of Immigrants on made (Mr. Abig. 1883, 246; Return Migration:— on made (Mr. Ham. of Order laid on Tr. of Stock ACT in made (Mr. Abig. without amendments, 688.  To contact and the contact and the contact and the contact and the contact and the contact and the contact and the contact and the contact and the contact and the contact and the contact and manual postponed, 198 on from George Deption:— Insiness, 193, 240, 42, 200 on Table and Indexes to, for the contact and the contact an	mid on 's :— gail' fon to Or mond') able, 53 AMEN off; for the formal, in the following in	Parramatta Newtown at the Albert Statue, Bay-street, Glebe; p Redfern Petersham Greta m 1st January to 11th Table, 493 or return showing pa der, laid on Table, 24 , for return showing p 99 DMENT BILL:— releave to bring in, 546 report adopted, 624; mendments agreed to, on in, laid on Table, 6 for 1882, laid on Table for 1883, laid on Table for 1883, laid on Table see "CONVENTE E:— favour of removing t es of New South Wa 404; discharged, 415 Secretary of the Farm 5, 804. ISONERS (See "GA GISTRATION OF: laid on Table, 738  measurement of vessels istressed seamen, laid	do do King-street; presented bresented do do do do March, 1884, laid on Table, articulars of nationality and articulars of, from 1850 to 18 f; read 1°, 547; read 2°, con read 3° and sent to Counc and message to Council, 671 f4	319 331 402 402 402 402 696 486 (not printed) religion, during 380, 494; Return amitted, reported il, 626; returned ; assent reported, w charged on the 69; Order of the nted, 73	9 6 6 2 7	315 317 319 153 149 151 515 545 1029 583

REFERENCES TO THE VOTES AND PROCEEDINGS, VOL. 1—SESSION 1883-4.	<del></del>	PAPERS.
	VOL.	PAGE.
J		
JACKSON, MR. ROBERT (See "CROWN LANDS.") JACKSON, WILLIAM (See "ARTILLERY FORCE, PERMANENT.") JENKINS, W. J. R. and R. T. (See "VICTORIAN COAL MINING COMPANY'S BILL (No. 2.)") JENNINGS, SIR PATRICK:—		
Ministerial statement respecting resignation of, as Vice-President of the Executive Council, 9. JOACHIM, MR., PETITION OF (See "CROWN LANDS.") JOHNSTONE'S CREEK. (See "BRIDGES.") JUDGMENT CREDITORS REMEDIES EXTENSION BILL:—		·.
Motion made (Mr. Levien) for leave to bring in and read 1°, 386; Order of the Day postponed, 404, 445, 506, 523, 571, 588, 602, 620, 670, 697.		•
K		
KAROOLA RUN (See "CROWN LANDS.")		
KENNA, MR. (See "POLICE.") KIAMA HARBOUR WORKS:—  Motion made (Mr. T. R. Smith) for return showing amount expended in constructing, &c., and		
amount collected for Harbour and Wharfage dues, 49; Return to Order, laid on Table, 319; further Return laid on Table, 398  KNOPP, MR. (See "EDUCATION.")		425, 427
KNOX, THOMAS FORSTER (See "MITTAGONG COAL-MINING COMPANY'S RAILWAY BILL.")		
LACKEY, MR. JOHN:-		
Deputy Chairman of Committees, 309.  LAING, MR. W. (See "MINERALS AND MINING.")  LAKE MACQUARIE:—		
Statement showing amount expended annually on, from September, 1878, to October, 1883, laid on Table, 53	11	429
Motion made (Mr. Gould) for return showing names of persons to whom permission has been granted to mine under, 54; Return to Order laid on Table, 146	4.	595
Notification of land resumed at, laid on Table, 781  LAND BILL (See "CROWN LANDS BILL.")  LAND BOILERS INSPECTION BILL:—	11	431
Motion made (Mr. Dibbs) for Committee of the Whole, 35; House in Committee, and Resolution agreed to, 41; Message No. 5 from Governor, 54; Order of the Day postponed, 61; read 2 <sup>c</sup>		
and committed, 74; Order of the Day postponed, 99, 114, 117, 131, 135, 541	11	739
Motion made (Mr. Day) for copies of evidence taken before, and return showing account of money paid for, and House counted out, 698.  LAND LEGISLATION (See "CROWN LANDS.")  LAND TAKEN FOR ROADS (See "ROADS.")		
LAND TAKEN FROM MR. HENRY HALLORAN (See "HALLORAN, HENRY, ESQUIRE, C.M.G.") LAND TITLES OFFICE:—		
Motion made ( <i>Mr. Withers</i> ) for return showing number of cases passed through in 1882 and 1883, 479; Return to Order laid on Table, 522	11	861
Report for 1882, laid on Table, 20  Do for 1883, do, 398	} 3	1 53
Do for 1883, do, 398  Papers relative to appointment of Mr. H. O. Robertson, laid on Table, 93  COMPENSATION TO ISIDORE JAMES KNIGHT COHN:—	)	119
Motion made (Mr. A. G. Taylor) for papers respecting, 603; Order of the Day postponed, 610. LANDSDOWNE RIVER:		
Notification of resumption of land at, for wharfage purposes, laid on Table, 634	11	435
LANDS FOR PUBLIC PURPOSES ACQUISITION ACT:— Notifications of resumptions, laid on Table, 3(1), 9(2), 14, 146, 151, 227, 245, 246, 256, 305, 377, 389, 422, 453, 511, 528, 634(2), 653, 708, 742, 781, 799, 805		
LAND RESUMED OR PURCHASED BY THE GOVERNMENT:— Motion made (Mr. Brunker) for return giving particulars of, since 6th June, 1856, 804.  LAND TAKEN FOR RAILWAY PURPOSES:—		
Motion made (Mr. Brunker) for return showing particulars of, since the Return printed on 12th March, 1879, 804.  LANGWORTHY SENIOR SERGEAND, (See a DOLLOW)		
LANGWORTHY, SENIOR-SERGEANT (See "POLICE.") LARGS (See "TELEGRAPHS.") LARRAGHEY V. HATFIELD (See "ADMINISTRATION OF JUSTICE.")		
LAW OF SEDUCTION AMENDMENT BILL:—  Motion made (Mr. Buchanan) for leave to bring in, 151; read 1°, 151; Order of the Day postponed, 230, 287, 349, 365, 404, 415, 457, 487, 569; motion made for 2° and debate adjourned, 671;		
Order of the Day postponed, 697, 747, 781.  LEAVE OF ABSENCE:—  To Mr. William Clarke, 20, 120.		
To Sir Henry Parkes, 201. To Mr. Alexander Ryrie, 382. To Mr. John Thomas Gannon, 382.		
To Mr. Edward Combes, 506. To Mr. Robert Butcher, 579. To Mr. John Mitchell Purves, 630.		
To Mr. Richard Randolph Machattie, 643. To Mr. Samuel William Gray, 705.		

REFERENCES TO THE VOTES AND PROCEEDINGS, VOL. 1—SESSION 1883-4.						APERS.
•		L			VOL.	PAGE.
Т.Т.Т.Т. Ф.М. Ф.	IAM (See "REAL PROPER!		•			
EGAL PRACTI	TIONERS AMALGAMATIO	ON BILL:—				
Motion ma	de ( $Mr.\ A.\ G.\ Taylor$ ) for land, $41,198$ ; Motion made for	leave to bring in,	9; read 1°, 12; Ord	er of the Day	7	
EGAL PRACT.	ITIONERS AMALGAMATI	ON BILL, (NO. 2	8) :—		1	
Motion ma	de $(Mr.\ A.\ G.\ Taylor)$ for lead with amendments, and report	eave to bring in an	d read 1°, 342; read	2°, committed	2	
EGISLATIVE .	ASSEMBLY QUORUM BIL	LL:			:	
	de ( $Mr.\ A.\ G.\ Taylor$ ) for lend, $66,\ 197,\ 287,\ 349,\ 365,\ 400$			ler of the Day	у] .	ļ
EGISLAŤIVÉ :	COUNCIL (See "PRIVILEG	€E.")			_	
	DMINISTRATION (See "PI ENCE BILL.")	ROBATE AND L	ETTERS OF ADMI	NISTRATIO	۱۲	
IABILITIES F	OR NUISANCES LIMITAT		10 10 0 1 0 1			
	de ( <i>Mr. Garrard</i> ) for leave to 98, 298, 392, 445, 457, 523, 5					
withdr	awn, 697.		•	, 6		
	ee "DEFAMATORY WORI ND CONTEMPT OF COUR		)		1.	
Petition fro	m Wallsend and Plattsburg,	•	presented,	3	. ]]	
Do Do	Citizens of Sydney, Albury,		. do do	3 3		
Do	Newcastle,		do	8		1215
Doʻ	St. Leonards, Forbes,		do do	8		H
Do	Cooma,		do	20	-11	
Do Do	Randwick, Glen Innes,		do do	20 26		1217
$\mathbf{D_0}$	Hamilton,		do '	35	1 1	)
Do Do	Waratah, Leichhardt,		do do	35 35 <b>.</b> .	11	1219
Do	Tenterfield,		do	35	. 6	β.
. $\mathbf{D_0}$	Milton, West Maitland,		do do	47 47	1 1	[1]
Do Do	Broughton Creek & Bomade	erry,	do	47	11	<u> </u>
Do Do	Kiama, Gerringong,		do do	47 47	1 i	1221
Do Do	Hill End,		do do	53 53	11	122
Do	Balranald, Hay,	•	do	53 53	::	<u> </u>
Do Do	Alexandria, Goulburn,		do do	60 65		
Do	Casino,		do	69	1.1	1228
Do Do	Central Shoalhaven, Broughton Vale,		do do	69 80	11	1225
	TOTAL TOTAL TOTAL	" also "A D/D CLAT				
	FREE PUBLIC LIBRARY,	, also Ani GAL	LERY.")			
IBRARY COM		, also ARI GAL	LERY.")	-		.:
IBRARY COM Sessional C ICENSES ANI	MITTEE :— order passed, 11. o WHARFS :—					
IBRARY COM Sessional C ICENSES AND Motion ma ICENSES (See	MITTEE:— rder passed, 11. ) WHARFS:— de ( <i>Mr. Abigail</i> ) for Return sl "PUBLICANS LICENSES.	howing revenue from	m, in the City of Syd			
IBRARY COM Sessional C ICENSES AND Motion ma ICENSES (See ICENSED VEI	MITTEE:— rder passed, 11. ) WHARFS:— de ( <i>Mr. Abigail</i> ) for Return sl "PUBLICANS LICENSES. HCLES (See "PASSENGEI	howing revenue from ") RS PROTECTION	m, in the City of Syd			
IBRARY COM Sessional C ICENSES AND Motion ma ICENSES (See ICENSED VEI ICENSING AC Petition fr	MITTEE:— rder passed, 11.  ) WHARFS:— de ( <i>Mr. Abigail</i> ) for Return sl "PUBLICANS LICENSES. HCLES (See "PASSENCE) T (See also "POLICE v. KE om Manly, Sydney, and Subu	howing revenue from ") RS PROTECTION ENNA"):—	m, in the City of Sydness.") repeal of clauses respe	ney, 606.		905
IBRARY COM Sessional C ICENSES ANI Motion ma ICENSES (See ICENSED VEI ICENSING AC Petition fr and St	MITTEE:— rder passed, 11. 0 WHARES:— de (Mr. Abigail) for Return al "PUBLICANS LICENSES. HICLES (See "PASSENCEI ET (See also "POLICE v. KE om Manly, Sydney, and Subu	howing revenue from ") RS PROTECTION ENNA"):— urbs, in favour of r	m, in the City of Sydn BILL.") repeal of clauses responders	ney, 606. ecting traveller 93	.]] .	283
IBRARY COM Sessional C ICENSES AND Motion ma ICENSES (See ICENSED VEH ICENSING AC Petition fr and Su Do Do	MITTEE:  rder passed, 11.  ) WHARFS:  de (Mr. Abigail) for Return sl "PUBLICANS LICENSES.  HCLES (See "PASSENGER T (See also "POLICE v. KE om Manly, Sydney, and Subu mday closing, Watson's Bay (read by Cle Manly and Sydney	howing revenue from ") RS PROTECTION ENNA"):— urbs, in favour of r	m, in the City of Sydi BILL.") repeal of clauses response presented, do do	ney, 606.  octing traveller 93 69		283
IBRARY COM Sessional C ICENSES AND Motion ma ICENSES (See ICENSED VEI ICENSING AC Petition fr and St Do	MITTEE:— rder passed, 11. 0 WHARFS:— de (Mr. Abigail) for Return sl "PUBLICANS LICENSES. HICLES (See "PASSENGER ET (See also "POLICE v. KE om Manly, Sydney, and Subunday closing, Watson's Bay (read by Ch Manly and Sydney Sydney and Suburbs Botany and Waterloo	howing revenue from ") RS PROTECTION ENNA"):— urbs, in favour of rerk)	m, in the City of Sydn BILL.") repeal of clauses response presented, do	ney, 606.  Setting traveller 93 69 69		
IBRARY COM Sessional C ICENSES ANI Motion ma ICENSES (See ICENSED VEI ICENSING AC Petition fr and St Do Do Do Do Do	MITTEE:— rder passed, 11. 0 WHARFS:— de (Mr. Abigail) for Return sl "PUBLICANS LICENSES. HICLES (See "PASSENGER ET (See also "POLICE v. KE om Manly, Sydney, and Subu unday closing, Watson's Bay (read by Cle Manly and Sydney Sydney and Suburbs Botany and Waterloo Sandringham, Newtown, a	howing revenue from ") RS PROTECTION ENNA"):— urbs, in favour of reck) and Cook's River	m, in the City of Sydn BILL.") repeal of clauses respectively, do do do do do do	ney, 606.  seting traveller 93 69 69 69		
IBRARY COM Sessional C ICENSES ANI Motion ma ICENSES (See ICENSED VEI ICENSING AC Petition fr and St Do Do Do Do	MITTEE:— rder passed, 11. 0 WHARFS:— de (Mr. Abigail) for Return sl "PUBLICANS LICENSES. HICLES (See "PASSENGER ET (See also "POLICE v. KE om Manly, Sydney, and Subunday closing, Watson's Bay (read by Ch Manly and Sydney Sydney and Suburbs Botany and Waterloo	howing revenue from ") RS PROTECTION ENNA"):— Inbs, in favour of rect.  and Cook's River Frley	m, in the City of Sydness BILL.") repeal of clauses respondented, do do do do do	ney, 606.  ecting traveller 93 69 69		281
IBRARY COM Sessional CICENSES AND Motion ma ICENSES (See ICENSED VEH ICENSING AC Petition fr and St Do Do Do Do Do Do Do Do Do	MITTEE:— rder passed, 11. ) WHARFS:— de (Mr. Abigail) for Return sl "PUBLICANS LICENSES. HCLES (See "PASSENGER T (See also "POLICE v. KE om Manly, Sydney, and Subu inday closing, Watson's Bay (read by Cle Manly and Sydney Sydney and Suburbs Botany and Suburbs Botany and Waterloo Sandringham, Newtown, a Coogee, Bondi, and Wave Sydney and surrounding d Sydney and Suburbs (2)	howing revenue from ") RS PROTECTION ENNA"):— Inbs, in favour of rect.  and Cook's River Frley	m, in the City of Sydner, in the City of Sydn	ney, 606.  seting traveller 93 69 69 69 69 108 135		281 285 285 287
IBRARY COM Sessional C ICENSES ANI Motion ma ICENSES (See ICENSED VEI ICENSING AC Petition fr and St Do Do Do Do Do Do Do Do Do Do Do Do	MITTEE:— rder passed, 11. ) WHARFS:— de (Mr. Abigail) for Return sl "PUBLICANS LICENSES. HCLES (See "PASSENGER T (See also "POLICE v. KE om Manly, Sydney, and Subu unday closing, Watson's Bay (read by Cle Manly and Sydney Sydney and Suburbs Botany and Waterloo Sandringham, Newtown, a Coogee, Bondi, and Wave Sydney and surrounding d	howing revenue from ") RS PROTECTION ENNA"):— Inbs, in favour of rect.  and Cook's River Frley	m, in the City of Syding BILL.") repeal of clauses respectively, do do do do do do do do do do do	ecting traveller 93 69 69 69 69 108 147		281 285 287 288 289 291
IBRARY COM Sessional C ICENSES ANI Motion ma ICENSES (See ICENSED VEI ICENSING AC Petition fr and St Do Do Do Do Do Do Do Do Do Do Do Do Do	MITTEE:— rder passed, 11.  0 WHARFS:— de (Mr. Abigail) for Return sl "PUBLICANS LICENSES. HCLES (See "PASSENGEI T (See also "POLICE v. KE om Manly, Sydney, and Subu unday closing, Watson's Bay (read by Cle Manly and Sydney Sydney and Suburbs Botany and Waterloo Sandringham, Newtown, a Coogee, Bondi, and Wave: Sydney and surrounding d Sydney and Suburbs (2) Sydney and Suburbs St. Leonards Canterbury	howing revenue from ") RS PROTECTION ENNA"):— Inbs, in favour of rect.  and Cook's River Frley	m, in the City of Sydney BILL.") repeal of clauses response presented, do do do do do do do do do do do do do d	cting traveller  93 69 69 69 69 108 147 169		281 285 287 288 291 293
IBRARY COM Sessional C ICENSES ANI Motion ma ICENSES (See ICENSED VEI ICENSING AC Petition fr and St Do Do Do Do Do Do Do Do Do Do Do Do Do	MITTEE:— rder passed, 11. 0 WHARFS:— de (Mr. Abigail) for Return al "PUBLICANS LICENSES. HICLES (See "PASSENCEI ET (See also "POLICE v. KE om Manly, Sydney, and Subunday closing, Watson's Bay (read by Ch Manly and Sydney Sydney and Suburbs Botany and Waterloo Sandringham, Newtown, a Coogee, Bondi, and Wave: Sydney and Suburbs (2) Sydney and Suburbs (2) Sydney and Suburbs St. Leonards Canterbury Sydney and Districts Paddington and Sydney	howing revenue from ") RS PROTECTION ENNA"):— Inbs, in favour of rect.  and Cook's River Frley	m, in the City of Sydn BILL.") repeal of clauses respected, do do do do do do do do do do do do do	ney, 606.  seting traveller 93 69 69 69 69 108 135 147 169 172 178		281 285 287 288 291 293 294 378
IBRARY COM Sessional C ICENSES ANI Motion ma ICENSES (See ICENSED VEI ICENSING AC Petition fr and St Do Do Do Do Do Do Do Do Do Do Do Do Do	MITTEE:— rder passed, 11. 0 WHARFS:— de (Mr. Abigail) for Return sl "PUBLICANS LICENSES. HICLES (See "PASSENGER ET (See also "POLICE v. KE om Manly, Sydney, and Subunday closing, Watson's Bay (read by Ch Manly and Sydney Sydney and Suburbs Botany and Waterloo Sandringham, Newtown, a Coogee, Bondi, and Wave: Sydney and Suburbs (2) Sydney and Suburbs St. Leonards Canterbury Sydney and Districts Paddington and Sydney Sydney and Sydney Sydney and Suburbs	howing revenue from ") RS PROTECTION ENNA"):— Inbs, in favour of rect.  and Cook's River Frley	m, in the City of Sydn BILL.") repeal of clauses resperented, do do do do do do do do do do do do do	cting traveller 93 69 69 69 69 108 147 169 178 211 227		281 285 287 288 291 293 294 378
IBRARY COM Sessional C ICENSES ANI Motion ma ICENSES (See ICENSED VEI ICENSING AC Petition fr and St Do Do Do Do Do Do Do Do Do Do Do Do Do	MITTEE:— rder passed, 11.  0 WHARFS:— de (Mr. Abigail) for Return sl "PUBLICANS LICENSES. HCLES (See "PASSENGEI T (See also "POLICE v. KE om Manly, Sydney, and Subu unday closing, Watson's Bay (read by Ch Manly and Sydney Sydney and Suburbs Botany and Waterloo Sandringham, Newtown, a Coogee, Bondi, and Wave: Sydney and surrounding d Sydney and Suburbs St. Leonards Canterbury Sydney and Districts Paddington and Sydney Sydney and Suburbs	howing revenue from ") RS PROTECTION ENNA"):— Inbs, in favour of rect.  and Cook's River Frley	m, in the City of Sydratic BILL.") repeal of clauses respected, do do do do do do do do do do do do do	ecting traveller  93 69 69 69 69 108 147 169 172 178 211 227 245		281 285 287 288 291 293 294 378
IBRARY COM Sessional C ICENSES ANI Motion ma ICENSES (See ICENSED VEI ICENSING AC Petition fr and St Do Do Do Do Do Do Do Do Do Do Do Do Do	MITTEE:— rder passed, 11. 0 WHARES:— de (Mr. Abigail) for Return al "PUBLICANS LICENSES. HICLES (See "PASSENGED TO KEE also "POLICE v. KE om Manly, Sydney, and Subunday closing, Watson's Bay (read by Che Manly and Sydney Sydney and Suburbs Botany and Waterloo Sandringham, Newtown, ac Coogee, Bondi, and Waves Sydney and Suburbs (2) Sydney and Suburbs St. Leonards Canterbury Sydney and Districts Paddington and Sydney Sydney and Suburbs  Canterbury Sydney and Suburbs Canterbury Sydney and Suburbs Canterbury Sydney and Suburbs Paddington and Sydney Sydney and Suburbs do Paddington Sydney and Suburbs	howing revenue from ") RS PROTECTION ENNA"):— Inbs, in favour of rect.  and Cook's River Frley	m, in the City of Sydness response presented, do do do do do do do do do do do do do d	cting traveller  93 69 69 69 69 108 147 169 172 178 211 227 245 250	11	281 285 287 288 291 293 294 378
IBRARY COM Sessional C ICENSES ANI Motion ma ICENSES (See ICENSED VEI ICENSING AC Petition fr and St Do Do Do Do Do Do Do Do Do Do Do Do Do	MITTEE:— rder passed, 11. 0 WHARFS:— de (Mr. Abigail) for Return sl "PUBLICANS LICENSES. HICLES (See "PASSENGEI ET (See also "POLICE v. KE om Manly, Sydney, and Subu unday closing, Watson's Bay (read by Cle Manly and Sydney Sydney and Suburbs Botany and Waterloo Sandringham, Newtown, a Coogee, Bondi, and Wave: Sydney and Suburbs (2) Sydney and Suburbs St. Leonards Canterbury Sydney and Districts Paddington and Sydney Sydney and Suburbs Ado Paddington Sydney and Suburbs Kisma and Sydney Glebe and Sydney	howing revenue from ") RS PROTECTION ENNA"):— Inbs, in favour of rect.  and Cook's River Frley	m, in the City of Sydramics BILL.") repeal of clauses respersented, do do do do do do do do do do do do do	ney, 606.  Teting traveller  93 69 69 69 69 108 135 147 169 172 211 227 245 250 250	11	281 285 287 288 291 293 294 378
IBRARY COM Sessional C ICENSES ANI Motion ma ICENSES (See ICENSED VEI ICENSING AC Petition fr and St Do Do Do Do Do Do Do Do Do Do Do Do Do	MITTEE:— rder passed, 11. b WHARFS:— de (Mr. Abigail) for Return al "PUBLICANS LICENSES. HICLES (See "PASSENGER ET (See also "POLICE v. KE om Manly, Sydney, and Subunday closing, Watson's Bay (read by Ch Manly and Sydney Sydney and Suburbs Botany and Waterloo Sandringham, Newtown, a Coogee, Bondi, and Wave: Sydney and Suburbs (2) Sydney and Suburbs St. Leonards Canterbury Sydney and Districts Paddington and Sydney Sydney and Suburbs do Paddington Sydney and Suburbs Liama and Sydney	howing revenue from ") RS PROTECTION ENNA"):— Inbs, in favour of rect.  and Cook's River Frley	m, in the City of Sydnepal of clauses resperied, do do do do do do do do do do do do do	ney, 606.  seting traveller 93 69 69 69 69 108 135 147 169 172 211 227 245 245 250 250 255 261	11	281 285 287 289 291 293 295 375 375
IBRARY COM Sessional C ICENSES ANI Motion ma ICENSES (See ICENSED VEI ICENSING AC Petition fr and St Do Do Do Do Do Do Do Do Do Do Do Do Do	MITTEE:— rder passed, 11. 0 WHARFS:— de (Mr. Abigail) for Return al "PUBLICANS LICENSES. HICLES (See "PASSENCEI ET (See also "POLICE v. KE om Manly, Sydney, and Subunday closing, Watson's Bay (read by Ch Manly and Sydney Sydney and Suburbs Botany and Waterloo Sandringham, Newtown, a Coogee, Bondi, and Wave: Sydney and Suburbs (2) Sydney and Suburbs St. Leonards Canterbury Sydney and Districts Paddington and Sydney Sydney and Suburbs do Paddington Sydney and Suburbs Kiama and Sydney Glebe and Sydney Arncliffe, &c. Sydney and Suburbs Sydney and Suburbs Sydney and Suburbs Kiama and Sydney Glebe and Sydney Arncliffe, &c. Sydney and Districts	howing revenue from ") RS PROTECTION ENNA"):— Inbs, in favour of rect.  and Cook's River Frley	m, in the City of Sydness response presented, do do do do do do do do do do do do do	ney, 606.  Teting traveller  93 69 69 69 69 108 135 147 169 178 211 227 245 250 255 261 261	11	281 285 287 289 291 293 295 375 375
IBRARY COM Sessional CICENSES ANI Motion ma ICENSES (See ICENSED VEI ICENSING AC Petition fr and St Do Do Do Do Do Do Do Do Do Do Do Do Do	MITTEE:— rder passed, 11.  WHARFS:— de (Mr. Abigail) for Return si "PUBLICANS LICENSES. HCLES (See "PASSENGEI T (See also "POLICE v. KE om Manly, Sydney, and Subu unday closing, Watson's Bay (read by Ch Manly and Sydney Sydney and Suburbs Botany and Waterloo Sandringham, Newtown, a Coogee, Bondi, and Wave: Sydney and Suburbs (2) Sydney and Suburbs St. Leonards Canterbury Sydney and Districts Paddington and Sydney Sydney and Suburbs do Paddington Sydney and Suburbs Kiama and Sydney Glebe and Sydney Arncliffe, &c. Sydney and Suburbs	howing revenue from ") RS PROTECTION ENNA"):— Inbs, in favour of rect.  and Cook's River Frley	m, in the City of Sydnepal of clauses resperied, do do do do do do do do do do do do do	cting traveller  93 69 69 69 69 69 108 147 148 147 121 227 245 250 250 251 261 261 261 261	11	281 285 287 289 291 293 295 375 375
IBRARY COM Sessional C ICENSES ANI Motion ma ICENSES (See ICENSED VEI ICENSING AC Petition fr and St Do Do Do Do Do Do Do Do Do Do Do Do Do	MITTEE:— rder passed, 11.  WHARFS:— de (Mr. Abigail) for Return sl "PUBLICANS LICENSES. HCLES (See "PASSENGEI ET (See also "POLICE v. KE om Manly, Sydney, and Subur and Sydney and Subur bs Botany and Suburbs Botany and Waterloo Sandringham, Newtown, a Coogee, Bondi, and Wave: Sydney and Suburbs (2) Sydney and Suburbs St. Leonards Canterbury Sydney and Districts Paddington and Sydney Sydney and Suburbs Canterbury Sydney and Suburbs Kiama and Sydney Sydney and Suburbs Kiama and Sydney Chebe and Sydney Arncliffe, &c. Sydney and Districts St. Leonards and Sydney Chebe and Sydney Arncliffe, &c. Sydney and Districts St. Leonards and Sydney do Sydney and Suburbs	howing revenue from ") RS PROTECTION ENNA"):— Inbs, in favour of rect.  and Cook's River Frley	m, in the City of Sydratic BILL.") repeal of clauses responses do do do do do do do do do do do do do	cting traveller  93 69 69 69 69 69 108 147 169 172 178 211 227 245 250 250 251 261 261 261 261	11	281 285 287 289 291 293 295 375 375
IBRARY COM Sessional C ICENSES ANI Motion ma ICENSES (See ICENSED VEI ICENSING AC Petition fr and St Do Do Do Do Do Do Do Do Do Do Do Do Do	MITTEE:— rder passed, 11. bw HARFS:— de (Mr. Abigail) for Return sl "PUBLICANS LICENSES. HICLES (See "PASSENGER ET (See also "POLICE v. KE om Manly, Sydney, and Subunday closing, Watson's Bay (read by Che Manly and Sydney Sydney and Suburbs Botany and Waterloo Sandringham, Newtown, at Coogee, Bondi, and Wave: Sydney and Suburbs Sydney and Suburbs St. Leonards Canterbury Sydney and Districts Paddington and Sydney Sydney and Suburbs Kiama and Sydney Sydney and Suburbs Kiama and Sydney Glebe and Sydney Arncliffe, &c. Sydney and Suburbs Sydney and Districts St. Leonards and Sydney Arncliffe, &c. Sydney and Districts St. Leonards and Sydney do Sydney and Suburbs Sydney and Districts St. Leonards and Sydney do Sydney and Suburbs do Albury and Suburbs	howing revenue from ") RS PROTECTION ENNA"):— Inbs, in favour of rect.  and Cook's River Frley	m, in the City of Sydness respectively.  repeal of clauses respectively.  do do do do do do do do do do do do do	ney, 606.  seting traveller  93 69 69 69 69 108 135 147 169 172 245 245 250 255 261 261 261 261 261 261 261 261 261 261	11	281 285 287 289 291 293 295 375 375
IBRARY COM Sessional C ICENSES ANI Motion ma ICENSES (See ICENSED VEI ICENSING AC Petition fr and St Do Do Do Do Do Do Do Do Do Do Do Do Do	MITTEE:— rder passed, 11.  of WHARFS:— de (Mr. Abigail) for Return si "PUBLICANS LICENSES. HICLES (See "PASSENGEI ET (See also "POLICE v. KE om Manly, Sydney, and Subunday closing, Watson's Bay (read by Cle Manly and Sydney Sydney and Suburbs Botany and Waterloo Sandringham, Newtown, at Coogee, Bondi, and Wave: Sydney and suburbs (2) Sydney and Suburbs St. Leonards Canterbury Sydney and Districts Paddington and Sydney Sydney and Suburbs Kiama and Sydney Glebe and Sydney Arncliffe, &c. Sydney and Suburbs Sydney and Suburbs Sydney and Districts St. Leonards Canterbury Sydney and Suburbs Kiama and Sydney Glebe and Sydney Arncliffe, &c. Sydney and Districts St. Leonards and Sydney do Sydney and Suburbs Sydney and Districts St. Leonards and Sydney Arncliffe, &c. Sydney and Suburbs Sydney and Suburbs Sydney and Suburbs Albury and Sydney Paddington and Sydney	howing revenue from ") RS PROTECTION ENNA"):— Inbs, in favour of rect.  and Cook's River Frley	m, in the City of Sydness resperies presented, do do do do do do do do do do do do do d	ney, 606.  seting traveller 93 69 69 69 69 69 108 135 147 169 172 245 245 250 255 251 261 261 261 261 261 261 261 261 261	11	281 285 287 289 291 293 295 375 375
IBRARY COM Sessional C ICENSES ANI Motion ma ICENSES (See ICENSED VEI ICENSING AC Petition fr and St Do Do Do Do Do Do Do Do Do Do Do Do Do	MITTEE:— rder passed, 11. 0 WHARES:— de (Mr. Abigail) for Return al "PUBLICANS LICENSES. HICLES (See "PASSENGED TO See also "POLICE v. KE om Manly, Sydney, and Subunday closing, Watson's Bay (read by Che Manly and Sydney Sydney and Suburbs Botany and Waterloo Sandringham, Newtown, at Coogee, Bondi, and Wavet Sydney and Suburbs (2) Sydney and Suburbs St. Leonards Canterbury Sydney and Districts Paddington and Sydney Sydney and Suburbs do Paddington Sydney and Suburbs Kiama and Sydney Glebe and Sydney Arncliffe, &c. Sydney and Suburbs St. Leonards and Sydney Arncliffe, &c. Sydney and Suburbs Sydney and Suburbs Sydney and Suburbs Sydney and Suburbs Kiama and Sydney Arncliffe, &c. Sydney and Suburbs Sydney and Suburbs Sydney and Suburbs Sydney and Suburbs Sydney and Suburbs Sydney and Suburbs Sydney and Suburbs Albury and Sydney Paddington and Sydney Cooma and Sydney	howing revenue from ") RS PROTECTION ENNA"):— Inbs, in favour of rect.  and Cook's River Frley	m, in the City of Sydness response presented, do do do do do do do do do do do do do d	ney, 606.  seting traveller  93  69  69  69  108  135  147  169  172  245  245  245  250  250  255  255  261  261  261  261  261  261	11	281 285 287 289 291 293 295 375 379
IBRARY COM Sessional C ICENSES ANI Motion ma ICENSES (See ICENSED VEI ICENSING AC Petition fr and St Do Do Do Do Do Do Do Do Do Do Do Do Do	MITTEE:— rder passed, 11.  ob (Mr. Abigail) for Return al "PUBLICANS LICENSES. HICLES (See "PASSENGER To See also "POLICE v. KE om Manly, Sydney, and Subunday closing, Watson's Bay (read by Che Manly and Sydney Sydney and Suburbs Botany and Waterloo Sandringham, Newtown, at Coogee, Bondi, and Wave: Sydney and Suburbs St. Leonards Canterbury Sydney and Suburbs St. Leonards Canterbury Sydney and Districts Paddington and Sydney Sydney and Suburbs Kiama and Sydney Sydney and Suburbs Kiama and Sydney Arncliffe, &c. Sydney and Suburbs Sydney and Suburbs Sydney and Suburbs Kiama and Sydney Arncliffe, &c. Sydney and Suburbs Sydney and Suburbs Sydney and Suburbs Sydney and Suburbs Sydney and Suburbs Sydney and Suburbs Sydney and Suburbs Sydney and Suburbs Sydney and Suburbs Ao Sydney and Suburbs Co Sydney and Sydney Paddington and Sydney Co Cooma and Sydney St. Leonards and Sydney St. Leonards and Sydney St. Leonards and Sydney	howing revenue from ") RS PROTECTION ENNA"):— Inbs, in favour of rect.  and Cook's River Frley	m, in the City of Sydness respectively.") repeal of clauses respectively. do do do do do do do do do do do do do	ney, 606.  setting traveller  93  69  69  69  108  135  147  169  172  178  211  227  245  245  250  250  255  255  261  261  261  261  261  261	11	283 281 285 287 289 291 293 295 375 379
IBRARY COM Sessional C ICENSES ANI Motion ma ICENSES (See ICENSED VEI ICENSING AC Petition fr and St Do Do Do Do Do Do Do Do Do Do Do Do Do	MITTEE:— rder passed, 11. 0 WHARES:— de (Mr. Abigail) for Return al "PUBLICANS LICENSES. HICLES (See "PASSENGED TO See also "POLICE v. KE om Manly, Sydney, and Subunday closing, Watson's Bay (read by Che Manly and Sydney Sydney and Suburbs Botany and Waterloo Sandringham, Newtown, at Coogee, Bondi, and Wavet Sydney and Suburbs (2) Sydney and Suburbs St. Leonards Canterbury Sydney and Districts Paddington and Sydney Sydney and Suburbs do Paddington Sydney and Suburbs Kiama and Sydney Glebe and Sydney Arncliffe, &c. Sydney and Suburbs St. Leonards and Sydney Arncliffe, &c. Sydney and Suburbs Sydney and Suburbs Sydney and Suburbs Sydney and Suburbs Kiama and Sydney Arncliffe, &c. Sydney and Suburbs Sydney and Suburbs Sydney and Suburbs Sydney and Suburbs Sydney and Suburbs Sydney and Suburbs Sydney and Suburbs Albury and Sydney Paddington and Sydney Cooma and Sydney	howing revenue from ") RS PROTECTION ENNA"):— Inbs, in favour of rect.  and Cook's River Frley	m, in the City of Sydness response presented, do do do do do do do do do do do do do d	ney, 606.  setting traveller  93  69  69  69  108  135  147  169  172  178  211  227  245  245  250  250  255  255  261  261  261  261  261  261	11	281 285 287 289 291 293 295 375 375

			,	VOL.	- Pag
					PAG
			L		
Tatora					·
			(continued):—  Sydney and Suburbs in favour of repeal of clauses respecting travellers and		ĺ
_ 001			closing, presented, 266	٠.	h .
	Do	•	do do 266	i .	,
•	Do Do		Canterbury do 266 Paddington and Sydney do 270		b 38
	$\mathbf{D}_{0}$		Paddington and Sydney do 270  Waverley and Paddington do 270	'	
	$\mathbf{Do}$		Sydney and Suburbs do 276		i I
	Do		Parramatta and Sydney do 285	·	ı ۲
	Do Do		Sydney and Suburbs do 285 Walgett and Sydney do 285		1
	Do		Walgett and Sydney do 285 Wollongong and Sydney do 285		
	Do		Wagga Wagga and Sydney do 285		<u> </u>
	Do.		Kiama and Sydney do 285 '		} 38
	Do Do		Sydney and Suburbs do 291 do do 291		
	Do		Cook's River and Sydney do 291		
	Dο		West Botany do 291		
•	Do		Sydney and Suburbs do 298		ز
	Do Do	•	do do 300 Paddington and Sydney do 261		)
	Do		Sydney and Suburbs do 300		
	Dο		do do 305		. 1
	Do Do		Cowra and Sydney do 305	]	
	Do Do		Camden and Sydney do 305 Mudgee and Sydney, do 305		38
	Do		Newtown and Sydney do 305		
	Dο		Botany do 309	i l	
	Do Do		Sydney do 309		. [
	Do		Penrith and Sydney do 309 Tambaroora and Sydney do 313		₹
	Do		Sydney and Suburbs do 313	1. 1	
	D٥		Sydney do 313	-	
	Do Do		Paddington and Sydney do 313		39
	$\mathbf{D}_{0}$		Narrandera and Sydney do 319 Lake Macquarie and Sydney do 322	•	
	Do		The Namoi and Sydney do 322		
	$\mathbf{D}_{0}$	•	Sydney do 322	1 1	j
	Do Do		Parramatta and Sydney do 329 George's River do 329	ļ [	j
	$\mathbf{D_o}$		George's River do 329 Sydney do 330		
	Do		St. Leonards and Sydney do 330	· `	
	Do		do do 335		
	Do Do		Redfern         do         335           The Glebe         do         335	·	1 .
	Do		The Glebe do 335 Sydney do 335	11	
	Dο		Sydney and Suburbs do 335	[ ]	<b>}</b> 39
	Do D		Paddington and Sydney do 335	} }	
	Do Do		Sydney do 335 Bulli and Sydney do 335		1
	Dο		Bulli and Sydney do 335 The Glebe do 342		1
	Dο		East Sydney do 342		1
	$D_0$		Sydney do 342		
	Do Do		Sydney and Suburbs do 342 The Glebe do 348		<i>.</i>
	Do		Manly and St. Leonards and Sydney do 348		].
	Do		Sydney and Suburbs do 352		İ
	Do Do		do do 352•		i
	Do Do		Kogarah do 352 Manly and St. Leonards do 357		.]
;	Dο		Sydney and Suburbs do 357 do 357		
	Dο		do do		39
	Do Do		Parramatta and Sydney do 357		
	$D_0$		Sydney do 357 Sydney and Suburbs do 357		1
	Do		do do 357		1
	Dο		East Sydney and Suburbs do 360		1
	Do Do		Sydney and Suburbs do 360 Newtown and Sydney and Suburbs do 362	.	ļ
	$\mathbf{D}_{0}$		Newtown and Sydney and Suburbs do 362 Newcastle and Sydney do 362		1
	Dο		Pyrmont do 369		39
	Dο		Wagga Wagga and Sydney do 377		į
	Do Do		Sydney and Suburbs do 377  National Division Sons of Temperance do 382	.	)
	$\mathbf{D_0}$		National Division Sons of Temperance do 382 Young, Temora, and Sydney do 386		29 40
	Do		Sydney and Suburbs do 395		9±∪. }
	Dο		Coogee, Randwick, and Paddington do 395	j .]	İ
	Do Do		Redfern and Waterloo do 395 Pyrmont do 398		40
	Do.		Pyrmont do 398 Sydney and Suburbs do 398		-3
]	Dο, .	•	Redfern and Waterloo do 398		)
	Do Do		Sydney do 418		40
	Do Do	٠.	Kiama do 421 Paddington and Sydney do 443		,
	Do Do		Pannith de 10	-	40
. ]	Do		Condination of Continue to		
	Do		do do 464	ŀ	<b>41</b> :
	Do		East Sydney do 468 Sydney and Suburbs do 468	1	1

	REFERENCES TO	THE VOTES AND PROC	EEDINGS, VOL. 1-	-session 1883-4.	· 1		PAPERS.
•			•			VOL.	PAGI
			•				
		L					
		1					
CENSING	ACT (continued)	<u></u>	7		•		
Petition	from Woollahra,	Darling Point, &c., in	favour of repeal	of clauses respect	ting travellers	· 1	.]
	Sunday closing,			presented,	470 470		
Do. Do	Wagga W	agga nd Suburbs		do	470	1 1	<b>411</b>
Do	Bondi and	l Waverley	,	ďο	470	.1 1	
Do	Sydney an	nd Suburbs,		do do	470 470	.	
Do Do	Sydney an	on and Woollahra nd Suburbs	•	do	56 <b>7</b>		299
Do	Newcastle	and District, respecting	g Sunday closing	and local option, pre	esented, 642	.	30
Motion	made (Mr. Hutch	hinson) for return of cor-General of Police re	onvictions under,	281. of laid on table, 4	93		25
Motion	made (Mr. Fletc)	her) for copies of corr	espondence. &c.,	naving reference to	) informamons	ı I	٥.
of 1	oreaches of, at Ne	ewcastle, by Mr. Orlan	do, 546; Return	to Order laid on <b>T</b> a	able, 700	. 1	257
CENSING	ACTS AMEND	MENT BILL:—  6) for Committee of th	o Whole 36. He	use in Committee	and resolution	   } <b>1</b> 1	
9.01	eed to 36 · Ord	ler of the Day postpo	oned, 70, 197, 287	, 364, 416; motion	made for Z,		İ
and	l debate adiourn	1ed. $472:$ Order of the	: Day postponed,	ouo; debate resum	eu, and mouse	[] : [	
cou	nted out, 588; O	Order of the Day restor	ed, 609; postpon	ed, 646, 664, 698, 7	711; debate on		
Patition	resumed, and Ho	use counted out, 790. rke, Chairman of Dele	gates of Good Te	mplars, presented,	69		30
Do	J. H. Goo	dlet, President of the	N.S.W. Local Opt	ion League, do	73	11	30
Do	Congregat	ional Union of New So	outh Wales,	do do	80	1 I	79 30
Do Do	Congregat	ional Union of New S	outh Wales.	. do	80	H	30
, Do	New Sout	h Wales and Queer	island Conference	e of the Australa	sian . Wesleyan		31
Do	Methodist	Church, presented, 82	}		. <b> </b> .	11 .	31
Do Do		Christian Temperance	do	82		.	31
Do	Licensed \	Victuallers,	do	103		V	31
CENSING	BENCH AT G	RENFELL (See "AM	IOR, W. W., Esc	l., J.P.")			ļ
LMITATIO. Motion	Mode (Mr. Head	S FOR TRESPASS I	sidd:— e in and read 1°.	14: Order of the	Day postponed,	,	
4.1	.66 ⋅ read 2° and	committed, 138 : furt	her considered in	Committee, reporte	ed with amend-	1 .	1
me	ents and report as	donted, 223, read 3°, a	nd sent to Counci	i, 228; returned wit	h amendments,	, i	
27	L; Order of the L	Day postponed, 287; a	mendments agree	a to, and message o	o Councii, 548 ;	ή.	
INNEAN S	ent reported, 383 OCIETY INCO	RPORATION BILL	:			1	
Receive	ed from Conneil a	and read 1°. 169 : Orde	er of the Day pos	stponed, 198; read	2°, committed	2	
re	ported without a	amendment, and repor	rt adopted, 223;	read 3, and ret	arnea without	1	<b>!</b> *.
ISMORE F	ENCH OF MA	assent reported, 239. GISTRATES:—			•		
Motion	made ( $Mr. Abig$	ail) for copies of paper	rs, &c., relating to	the case of the inv	estigation, 552	<i></i>	
Remove	turn to Address l R. (See "GOLD	laid on Table (not prin	ited), 746.	•			ļ
ITIGATIO	N UNDER CRO	OWN LANDS ACTS	:	•		1	İ
Motion	made (Dr. Ross)	) for return of cases of	f, 683.				
IVERPOOI	L PLAINS:—	Crown Land in district	t of laid on Table	79		. 3	28
IVE STOC	K TRAFFIC (S	ee "RAILWAYS.")	, oi, mid on 2001	,			
TOVD ME	LEWIS :-	•	0.3945 (331	itt ITalleau K	97. amam 580		
Return NAN RILL	ed as Member for	r West Macquarie in ro V WORKS LOAN BI	om of Mr. Thom: [T.T.:")	is Henry Henyer, 5	67.; sworn, 909	1	
OAN ESTI	MATE (See "F	INANCE.'')		•			1
		WAYS"; also "FIN.	ANCE.")				l.
	TON : n from Good Tem	plars of Port Macquari	e in favour of exter	asion of principle of,	presented, 92	.h	h
Petitio	0	Orange		do	. 92	·Hi.	
Petitio D	o '	Spring Grove Spring Hill		do do	92		
Petitio D D							11
Petitio D D D	o	Parramatta		do	92		1.1
Petitio D D D D D	o o o	Rylstone		do do	92		
Petitio D D D D D	o o o o	Rylstone Araluen		do do do	92 92		
Petitio D D D D D D D	o o o o	Rylstone Araluen Cobar		do do	92 92 92 92		
Petition D D D D D D D D D D D D D D D D D	o o o o o	Rylstone Araluen Cobar Balmain Molong		do do do do do do	92 92 92 92 92		
Petition D D D D D D D D D D D D D D D D D D D	0 0 0 0 0 0 0	Rylstone Araluen Cobar Balmain Molong Field of Mars		do do do do do do do	92 92 92 92 92 92		
Petition D D D D D D D D D D D D D D D D D D D	0 0 0 0 0 0 0 0	Rylstone Araluen Cobar Balmain Molong Field of Mars Granville		do do do do do do	92 92 92 92 92 92 92		
Petition D D D D D D D D D D D D D D D D D D D	0 0 0 0 0 0 0 0 0	Rylstone Araluen Cobar Balmain Molong Field of Mars Granville Prospect Inverell		do do do do do do do do	92 92 92 92 92 92 92 92		
Petition D D D D D D D D D D D D D D D D D D D	0 0 0 0 0 0 0 0 0	Rylstone Araluen Cobar Balmain Molong Field of Mars Granville Prospect Inverell Inverell		do do do do do do do do	92 92 92 92 92 92 92 92		3
Petition D D D D D D D D D D D D D D D D D D D	0 0 0 0 0 0 0 0 0	Rylstone Araluen Cobar Balmain Molong Field of Mars Granville Prospect Inverell Inverell East Maitland		do do do do do do do do	92 92 92 92 92 92 92 92		3
Petition D D D D D D D D D D D D D D D D D D D	000000000000000000000000000000000000000	Rylstone Araluen Cobar Balmain Molong Field of Mars Granville Prospect Inverell Inverell East Maitland West Sydney		do do do do do do do do do do do do do d	92 92 92 92 92 92 92 92 92 92 92 92		3
Petition D D D D D D D D D D D D D D D D D D D		Rylstone Araluen Cobar Balmain Molong Field of Mars Granville Prospect Inverell Inverell East Maitland West Sydney Sydney Carcoar		do do do do do do do do do do do do do d	92 92 92 92 92 92 92 92 92 92 92 92 92 92		3
Petition D D D D D D D D D D D D D D D D D D D	000000000000000000000000000000000000000	Rylstone Araluen Cobar Balmain Molong Field of Mars Granville Prospect Inverell Inverell East Maitland West Sydney Sydney Carcoar Molong		do do do do do do do do do do do do do d	92 92 92 92 92 92 92 92 92 92 92 92 92 92 92 92 92 92		3
Petition D D D D D D D D D D D D D D D D D D D		Rylstone Araluen Cobar Balmain Molong Field of Mars Granville Prospect Inverell Inverell East Maitland West Sydney Sydney Carcoar Molong Goulburn Uralla		do do do do do do do do do do do do do d	92 92 92 92 92 92 92 92 92 92 92 92 92 92 92 92 92 92		3
Petition D D D D D D D D D D D D D D D D D D D		Rylstone Araluen Cobar Balmain Molong Field of Mars Granville Prospect Inverell Inverell East Maitland West Sydney Carcoar Molong Goulburn Uralla Broulee		do do do do do do do do do do do do do d	92 93		3
Petition D D D D D D D D D D D D D D D D D D D		Rylstone Araluen Cobar Balmain Molong Field of Mars Granville Prospect Inverell Inverell East Maitland West Sydney Sydney Carcoar Molong Goulburn Uralla Broulee Broulee		do do do do do do do do do do do do do d	92 92 92 92 92 92 92 92 92 92 92 92 92 92 92 92 93 93 93	11	3
		Rylstone Araluen Cobar Balmain Molong Field of Mars Granville Prospect Inverell Inverell East Maitland West Sydney Carcoar Molong Goulburn Uralla Broulee Broulee Brogo West Maitland		do do do do do do do do do do do do do d	92 92 92 92 92 92 92 92 92 92 92 92 92 92 92 92 92 92 92 93 93 93		3
Petition D D D D D D D D D D D D D D D D D D D		Rylstone Araluen Cobar Balmain Molong Field of Mars Granville Prospect Inverell Inverell East Maitland West Sydney Carcoar Molong Goulburn Uralla Broulee Broulee Brogo West Maitlan Redfern		do do do do do do do do do do do do do d	92 92 92 92 92 92 92 92 92 92 92 92 92 92 92 92 92 92 92 93 93 93 93		3
Petition D D D D D D D D D D D D D D D D D D D		Rylstone Araluen Cobar Balmain Molong Field of Mars Granville Prospect Inverell Inverell East Maitland West Sydney Carcoar Molong Goulburn Uralla Broulee Broulee Brogo West Maitland		do do do do do do do do do do do do do d	92 92 92 92 92 92 92 92 92 92 92 92 92 92 92 92 92 92 92 93 93 93		3

• • • · · · ·		<del>- :</del> -		VOTES AND PROCEEDINGS,		<del>4'</del>	<del></del>	<u> </u>	PAPERS.
						-		VOL.	PAGE
			-	L	•				
CAL	OPTION	V (contin	ued) :—						
Pet	ition fro	m Good	Templars	of East Sydney in favour	of extension of pr	inciple of,	presented, 93	h l	<u>)</u>
	Do Do			Waverley Armidale	. d		93 93		İ.
	Do			Glen Innes	d.		98		
	Do Do			Wollombi	ď		98		ľ
	Do		,	South Sydney	. d		98		Ì
	Dσ			City of Sydney Morpeth	d d		98 98		Ì
	Do	- '		Campbelltown	d		98		!
	Do			Queanbeyan	$\mathbf{d}$		98		
	Do Do			Broughton Creek Ashfield	. di		98	i	} 351
	Do			Petersham	de de		98 98		, .
	Do .			Newtown	d		98		·
	$\mathbf{D_o}$			Gerringong	d		98	.	i
	Do			Lismore Richmond River	de de		102	}	. .
	Do			Alstonville	de de		102 103		
	Do			Broadwater	d		103		
	Do Do			Narrabri Monana	. de		103		ļ
	Do			Monaro Orange	de de		103		₹ .
	$\mathbf{D}_{0}$		•	Orange	de		108 108		. <del> </del>
	Do .			Scone	de	)	108		1'
	Do Do			Hinton Newtown	do		108		f
	Do			Bathurst	de de		108 108	·	, į
	Do			$\mathbf{Sydney}$	de		108		
	Do Do			Adaminaby	do	)	112		355
	Dó			Molong Molong	◆ do		112		
	Do			Illawarra	. do		112 $112$		ļ ·
	Do			Jamberoo	do		112	"	t
	Do Do			St. Leonards Bathurst	, do		112	j	
	Do			Parramatta	de de		. 120 127		<u>}</u>
	Do	_	1	Parramatta and Granville			Clerk), 130		I.
	Do	•		Orange	de	)	130	1 1	1
	Do Do			Deniliquin Mulbring	do		135		
, .	Do		, .	Orange	d: <b>d</b> c		135 138		
	$\cdot { m D}^{o}$			Bathurst	do		138	1 .	357
•	Do Do			"Phœnix" Lodge	do		138		
٠.	$\cdot D_0$			Monaro Bathurst	do		138	<b>}</b> 11	
	Do			Ulladulla	do do		138 138	1 1	
	Do			East Maitland	do	)	138		}
	$_{ m Do}^{ m Do}$			Local Option League	do		142		359
	Dó			Camden Haven Monaro	do do		142 $146$		)
	Do			Balmain	do		146		
	Do			Mount Macquarie	đơ		146		361
	Do Do			Eden	do		151	1 1	ľ
	$\mathbf{D_0}$			Sydney Marrickville	do do		151 162	-	900
	Dΰ			Northumberland	do		178	-	363
	Do Do			Newcastle	do		191	į į	
	$D_0$			Newcastle Wallsend	do do		191 191		365
	Ďο			Tamworth	do do		191		
	Do			Wallsend and Plattsburg	, do		191	<b>i</b> [	<b>)</b> *
	$_{ m D_0}^{ m D_0}$	•		Tighe's Hill	do		196		j.
	Do.			Sydney St. Silas	do		196 196		i ·
	$\mathbf{D}_{0}$			Sydney	do do		196		<u> </u>
	Do.			St. Philips	do		196	1 1	<b> </b>
	Do Do			Balmain Captain Cook Tent	do do		196 196		000
	$\mathbf{D}_{0}$			Rookwood	do do		200		<b>3</b> 69
	Do Do	*		Sydney	do	ı	200		1
	$\mathbf{D_o}$			New Lambton Bellinger River	do		200		<u>[</u> :
	Ďο			Ryde	do do		200 201		1
	Do		• •	Bundanoon	do do		204		<b>]</b> ::
	Do Do			Sydney and Suburbs	ďo		208	1 1	367
	$D_0$			Olive Branch East Sydney	do		210		373
	$\mathbf{Do}$	٠		Nil Desperandum	do do		210 211		371
	Do			Crystal Spring	do		214		) '
	Do Do			Blayney	do		219	] [}	373
	Do Do		• • •	Raymond Terrace St. Paul's	do		219		<i>)</i> ;
	$\mathbf{Do}$			Newtown	do do		226 226		i
	До			Shellharbour	đo	,	226	] [	A
	Do Do		•	Southern Coast ·	do		226	j ti	37 <b>7</b>
	טעג			Kiama Southern Cross	: do		226	1 1	ļŗ

REFERENCES TO THE VOTES AND PROCEEDINGS, VOL. I—SESS	10N 1883-4.	j P	APERS.
${f L}$		VOL.	PAGE.
LOCAL OPTION (continued) : Petition from Good Templars of Mudgee, in favour of extension of princ	ciple of, presented, 232	ان <u>را</u>	} 377
Do Murray Valley Tent Do Parramatta	do 232 do 245 do 245		j
Do Pyrmont Do No. 9, Grand Division, S.O.T.	do 250 do <b>25</b> 6	 	381
Do Hope of Lambton Do Pride of the West Do St. Stephen's Temperance Association	do 266 do 270 do 425		387 405
Motion made (Mr. Abigail), in favour of, and negatived, 384.  Motion made (Mr. Abigail), for copy of report of the Inspector Ge  Return to Order laid on Table, 594		ا ۲	319
Petition from Ashfield in favour of passing of, before taxation is propo Clerk, 266		7	565
LORD HOWE ISLAND (See "ARMSTRONG, CAPTAIN, THE CASE LOTTERIES BILL (See "ILLEGAL LOTTERIES BILL")			F00 F10
Reports of Master in, for 1882 and 1883, laid on Table, 82, 674 LUNATIC ASYLUMS (See "ASYLUMS.") LUSCOMBE, MR. RICHARD CHARLES:—			509, 513
Returned as Member for Northumberland, in room of Mr. Atkinson sworn, 493. 'LUSITANIA' (See "IMMIGRATION.")	n Alfred Patrick Tighe, and		
Household (000 interest )			
'Sh FF			
M			
MACHATTIE, MR. RICHARD RANDOLPH:— Leave of absence to, 643. MACKAY, JAMES. (See "POLICE.")			
MACLEAY LICENSING CASES (See "PUBLICANS LICENSES KEMPSEY.") MACLEAY RIVER (See "MAGISTRATES.")	GRANTED AT WES	r	,
MACLEAY, THE: Statement showing Public Expenditure in Electorate of, from 1879 to MACNAB, MR. FRANCIS, OFFICIAL ASSIGNEE:			637
Motion made (Mr. Griffiths) for copies of correspondence in reference Treasury, of moneys realized in Insolvent Estates, 40; Return to M'DONALD, COLIN (See "CROWN LANDS.")	Order laid on Table, 113.	. 6	1115
M'GREGOR, ELIZABETH (See "TRAMWAYS.") M'ILLVEEN AND CLIFT BROTHERS CONDITIONAL PURCHASES M'INTOSH, EVAN (See "CROWN LANDS.") M'INTYRE, JOHN (See "CROWN LANDS.")	(See "CROWN LANDS."	2)	
M'INTYRE, Mr. J. A. (See "CROWN LANDS.") M'IVOR, MR. MATTHEW (See "MINERALS AND MINING.") M'KENZIE. RODERICK (See "CROWN LANDS.")	.·	'	
M'KENZIE AND GARRETT, MESSRS. (See "MINERALS AND MIN M'MANAMY, CONSTABLE (See "POLICE.") M'MASTER, JOHN (See "CROWN LANDS.") M'MULLEN, JAMES (See "CROWN LANDS.")	ING.")		
M'NEVIN V. LOUISA BRADFORD:—  Motion made (Dr. Ross), for copies of informations, &c., having 1  Molong, 389; Return to Address laid on Table, 491	······	6	1107
MAGISTRATES ACT AMENDMENT BILL (See METHOTOMIA)  AMENDMENT BILL.")  MAGISTRATES—  Bench of, at West Kempsey and Gladstone:—	AN MACISTRATES AC		
Motion made (Mr. Abigail) for copies of complaints, minutes, reports  Return to Address laid on Table, 634; (in substitution) 643  Bench of, Gundagai:—		6	1193
Motion made (Mr. A. G. Taylor), for copies of letters, &c., in conagainst, in the case of Matchell v. Smith, 404; Return to Address Bench of, Lismore:—	ss laid on Table, 506	] 6	1185
Motion made (Mr. Abigail) for copies of papers, &c., relating to the confidence Return to Address laid on Table, and not ordered to be printed, POLICE MAGISTRATE, QUEANBEYAN:—	<b>74</b> 6.		
Motion made (Mr. Teece) for copies of correspondence respecting r 592.  POLICE MAGISTRATES FOR THE MACLEAY RIVER:—	•		
Motion made (Mr. R. B. Smith) for copies of correspondence, &c., of, 751.  MAITLAND ROAD (See "MINERALS AND MINING.")	relating to the appointmen	nc	
MANILDRA (See "RAILWAYS.")  MANLY GASLIGHT AND COKE COMPANY BILL:—  Petition presented (Mr. Dibbs) for leave to bring in, 113; leave given to Select Committee, 256; Report brought up, 330; read 2°, c amendment, and report adopted, 365; read 3° and sent to Cou	committed, reported withou	at	
amendment, and report anopted, 505; read 5 and sent to Cou amendment, 449; Order of the Day postponed, 506; amendment Council, 523; Assent reported, 554	nt agreed to, and Message	to	105
Motion made (Mr. Lyne), for copies of applications, &c., in connection property at Fairlight, 370; Return to Order laid on Table, (not	n with, opposite Mr. Woods printed) 498.	3's	

REFERENCES TO THE VOTES AND PROCEEDINGS, VOL. 1—SESSION 1883-4.	1	PAPERS.
M	VOL.	PAGE.
MAPS:— Showing Territorial Divisions of New South Wales under Crown Lands Bill, laid on Table, 26 Motion made (Mr. W. J. Fergusson), in favour of compiling locality maps of mining districts, 413.  MARBLE STATUES (See "STATUES, MARBLE.")  MARGULES, MR. H. (See "MINERALS AND MINING.")  "MARIAN MAYFIELD" (See "TUG-BOAT AT CAPE HAWKE.")  MASTER IN LUNACY:—	, <b>3</b>	263
Reports of, for 1882 and 1883, laid on Table, 82, 674	. 6	509, 513
MATRIMONIAL CAUSES ACT:— Rules and Regulations, laid on Table, 3  MATRIMONIAL CAUSES ACT AMENDMENT BILL (See also "DIVORCE AMENDMENT BILL"):—	6	1079
Received from Council and read 1°, 322; read 2° and committed, 353; further considered in Committee, and reported with amendments, 378; recommitted, reported 2° without further amendment, and report adopted, 462; returned with amendments, 465; Message from Council, agreeing and disagreeing, 494; Order of the Day postponed, 500; Message from Council, requesting leave to expunge part of former Message, 524; Message from Assembly, acceding to Council's request, 524; paragraphs 4 and 5 expunged by Clerk of the Parliaments, 528; Order of the Day for consideration in Committee of first Message discharged, 529; House in Committee to consider amended Message not insisting on amendment disagreed to by Council, 540; assent reported, 585.  MEADER, F. WILLIAM (See "POSTAL.")  MEDICAL BILL:—		
Motion made (Mr. Tarrant) for Committee of the Whole, 131; House in Committee and Resolution, agreed to, 136; read 1°, 136; Order of the Day postponed, 197; Message No. 11, 204; motion made for 2°, and debate adjourned, 241; Order of the Day postponed, 316, 445; motion made for adjournment of debate on 2°, and negatived; motion moved, and agreed to, that Mr. Abigail be now heard, debate on motion for 2° reading continued, and House sounted out, 458; Order of the Day restored, 465; referred to Select Committee, 533; Petition of R. N. Sadleir referred to Committee, 579.  Petition from Richard Sadleir, R.N., on behalf of Homeopathists of Sydney, respecting, presented	) 	963
and read by Clerk, 156  Do from Scone, in favour of certain amendments, presented, 197  Do from Sydney do do 236  Do do do do 236	11	965 967 969 971
Do from Medical Practitioners of New South Wales, in favour of certain amendments presented, 309  Do from Windsor, Richmond, &c., in favour of certain amendments, presented, 309  MEETING OF THE HOUSE:— Sessional Order passed, 12.  MEMBERS SWORN:— 1 (2) 269, 311, 411, 436, 493, 589, 623.  MESSAGES— MESSAGES—  New South Wales, in favour of certain amendments, presented, 309		973 975
Transmission of, between the two Houses:— Sessional Order passed, 11. From Governor:—		
Summoning Assembly to Council, 2, 809.  No. 1. Assenting to Tramways Declaratory Bill, 1.  2. Crown Lands Bill, 15  3. Fire Brigades Bill, 15  4. Public Watering Places Bill, 53  5. Land Boilers Inspection Bill, 54  6. Postal Contract with the Orient Steam Navigation Company, 54	3 11 9 11 9	833 667 311 739 555
7. Assenting to Seamen's Laws Amendment Bill, 157. 8. Vote of Credit, 178 9. Civil Service Bill, 201 10. Deceased Persons Estates Bill, 204 11. Medical Bill, 204	2 ·6 6 11	1089 1 1209 963
12. Estimates for 1884, and Supplementary Estimates for 1883 and previous years, 210	6	197 1211
14. Assenting to Fire Brigades Bill, 219. 15. Vote of Credit, 227  16. Assenting to Consolidated Revenue Fund Bill, 232. 16. Do Linnean Society's Incorporation Bill, 239.	2	1091
17. Do Consolidated Revenue Fund Bill (No. 2), 239. 18. Withdrawing Estimates for 1884, 291	2	365
years, 292  20. Vote of Credit, 292  21. Assenting to Constitution Act Amendment Bill (No. 2), 295.  22. Do Walgett English Church and Parsonage Land Sale Bill, 295.  23. Do St. Philip's Parsonage Bill, 295.  24. Do Consolidated Revenue Fund Bill (No. 3), 309.  25. Do Saywell's Tramway Bill, 322.  26. Do Hutchinson Estate Bill, 322.  27. Do Metropolitan Magistrates Act Amendment Bill, 352.	2 2	367 1093
28. Do Tobacco Bill (No. 2), 352.  29. Vote of Credit, 363  30. Assenting to Bathurst Presbyterian Church Grant Resumption Bill, 363.  31. Federal Council Bill, 383.  32. Assenting to Limitation of Actions for Trespass Bill, 383.  33. Do Butchers Shops (No. 2) (Metropolitan Police District), Sunday Closing Bill, 383.  34. Do Consolidated Revenue Fund Bill (No. 4), 383.	2	1095
35. Do Dubbo Cattle Sale-yards Bill, 384. 36. Address of Condolence with Her Majesty on the death of Prince Leopold, 385. 37. Assenting to Customs Duties Bill, 387. 38. Do Necropolis Act Amendment Bill, 387.	,	
39. Do Tobacco Bill (No. 2), 402. 40. Vote of Credit, 402 41. Assenting to Consolidated Revenue Fund Bill (No. 5), 431.	2	1097

<del></del>		TO THE VOTES AND PROCEEDINGS, VOL. 1—SESSION 1883-4.	1	
. /		**************************************	¥OL.	PAGI
00 1 0 720	· · · · · · · · · · · · · · · · · · ·	<b>M</b>		
	(continued) :- overnor (con			
42.	Assenting to	Metropolitan Magistrates Act Amendment Bill, 438.		
43.		Moffitt's Estate Leasing Enabling Bill, 441.		
44.		Mort Bay Improvement Bill, 441.		
45.		Cohen's Estate Bill, 441.		
46.		Fisheries Act Amendment Bill, 444. lit, 464	2	109
⊈7. 4.Q	Assenting to	University Extension Bill, 471.		200
49.		Walsh's Grant Bill, 471.		
50.		Bathurst Presbyterian Church Grant Resumption Bill, 471.	· ·	
51.		Singleton Gas Bill, 471.		
<b>52</b> .		Boroughs of Randwick and Paddington Bill, 471.		
53.		Consolidated Revenue Fund Bill (No. 6), 481.		
54. 55.		Criminal Law Amendment Bill, 481.		
		Great Cobar Copper Mining Company Tramway Bill, 505. lit, 539	2	110
57.	Assenting to	Dubbo Gas Company's Incorporation Bill, 553.		-
58.		Windsor Gaslight Company Bill, 553.		١.
<b>5</b> 9.		Sydney Streets Municipal Loan Bill, 553.	<b>'</b>	
60.		Grafton Lighting Company's Bill, 553.		
61.		Manly Gaslight and Coke Company's Bill, 554.		
62. 63.		Forest Lodge near Tarlo Estate Bill, 554.		·
64.		Consolidated Revenue Fund Bill (No. 7), 567.  Armidale Gas Company's Incorporation Bill, 567.	ŀ	
65.		Prisoners' Labour Sentences Bill, 585.	l	
. 66.		Matrimonial Causes Act Amendment Bill, 585.		
		lit, 609	2	110
		Oyster Fisheries Bill, 622.	i	
69.		District Courts Act further Amendment Bill (No. 2), 622.		
70. 71.		Sydney Corporation Act Amendment Bill (No. 2), 622. Consolidated Revenue Fund Bill (No. 8), 623.	1	
72.		Additional Conditional Purchases Declaratory Bill, 623.	ľ	1
73.		O'Doud's Estate Leasing Bill, 623.	ļ.	
74.		Boorowa Roman Catholic Church Land Sale Bill, 623.	Į.	
75.		Tamworth Cattle Sale-yards Bill, 623.		1
• 76.		Cootamundry Roman Catholic Church Land Sale Bill, 634.	10	1
77.	Patents and	Trade Marks Bill, 639	10	
		e Bill (No. 2), 639	1 ~	114
80	Genéral Pos	dit, 658t Office (Approaches Improvement) Bill,,670	9	5
		Mining Act Further Amendment Bill, 675.	1	
82.		Engineering Association Incorporation Bill, 675.		
83.		Stirling's Trusts Bill, 675.		
84		City Bank Act Extension Bill, 675.	]	1
85.		Consolidated Revenue Fund Bill (No. 9), 683.	1.	
- 86 87		Supreme Court Appellate Jurisdiction Bill, 688. Imported Stock Act Amendment Bill, 688.		
87		Victorian Coal Mining Company's Bill (No. 2), 688.	,	1
89	. General Pos	t Office (Approaches Improvement) Bill (No. 2), 692	9	5
90	. Prickly Pear	r Destruction Bill (No. 2), 695	11	7
91.	. Additional 1	Estimates for 1884, and Further Supplementary Estimates for 1883, 701	2 2	5
92.	. Vote of Cree	dit, 704		11 5
				ĺ
95	. Loan Estim	o Companies (Extra Colonial Registers) Bill, 720. ate for 1884, 721	2	5
96	. Assenting to	Consolidated Revenue Fund Bill (No. 10), 737.	1	
97	. Gunpowder	and Explosives Rates Bill, 737	11	7
		Serisier's Estate Bill, 780.	ļ.	}
99. <b>1</b> 00		Mining Lease Validating Bill, 780.	i .	
1.01		Crown Lands Bill, 787. Public Watering Places Bill (No. 2), 781.	1	
102	. Additional I	Loan Estimate for 1884, 784.	. 2	. 5
103	. Assenting to	Gunpowder and Explosives Rates Bill, 793.	1	1
<b>1</b> 04	$\mathbf{D}_{0}$	Municipal Gas Bill (No. 2), 807.	1	
105		Public Parks Bill (No. 2), 807.	1	
106 107		Carriages Regulation Bill, 807. Goulburn Hospital Site Sale Bill, 808.		1
107		Bryen's Estate Bill, 808.		1
109		Civil Service Bill (No. 2), 808.		
110	. Do	Saint John's Church (Mudgee) Leasing Bill, 808.		İ
111		Sales of Reversions Law Amendment Bill, 808.		1
112		Mittagong Coal-mining Company's Railway Bill, 808.	ŀ	,
113 Enov. 4	. Do	Dillon's Estate Bill, 809.	1	1
		council:— en's Laws Amendment Bill, 60.	1	1
		Brigades Bill, 74.		ŀ
	Oo Consol	lidated Revenue Fund Bill, 187.	1.	1
	o Butch	ers Shops (Metropoliton Police District) Sunday Closing Bill (No. 2), 214.	1	·}
	Oo Const	itution Act Amendment Bill, 222.	1	1
		ation of Actions for Trespass Bill, 228.	1	
		ninson Estate Bill, 228.	1	
	o St. Pl O Walgo	nilip's Parsonage Bill, 229. ett English Church and Parsonage Land Sale Bill, 229.		1
	Do Saywe	ell's Tramway Bill, 229.		Į.
		o Cattle Sale Yards Bill, 230.		
	Oo Conso	lidated Revenue Fund Bill (No. 2), 237.		-
	Oo. Conso	lidated Revenue Fund Bill (No. 2), 234.	1 .	1
I		to Talente, There against the contract of the		1
I I	o Cohen	's Estate Bill, 251. itution Act Amendment Bill (No. 2), 270.		1

PAPERS.

PAGB.

			-
	'	70	VO
rmaa	Lama Line	M :	
	AGES (conti	muea) :— LY TO COUNCIL (continued) :—	1
		Consolidated Revenue Fund Bill (No. 3), 295.	
	Do Do	Customs Duties Bill, 357.	
٠.	Do Do	Necropolis Act Amendment Bill, 357.  Tobacco Bill (No. 2), 363.	
	· Do	Consolidated Revenue Fund Bill (No. 4), 370:	
	Do	Sydney Corporation Act Amendment Bill, 371.	
	Do ·	Legal Practitioners Amalgamation Bill (No. 2), 371.  Manly Gas-light and Coke Company's Bill, 371.	
	Do	Metropolitan Magistrates Act Amendment Bill, 382.	
	$\mathbf{p}_{\mathbf{o}}$	Walsh's Grant Bill, 391.	
	Do Do	Bathurst Presbyterian Church Grant Resumption Bill; 392: Boroughs of Randwick and Paddington Bill; 399:	
	Do	Singleton Gas Bill, 399.	}
	. <u>D</u> o	University Extension Bill, 402.	
	Do Do	Criminal Law Amendment Bill (No. 2), 404. Consolidated Revenue Bill (No. 5), 414.	
	Do	Moffitt's Estate Leasing Enabling Bill, 418.	
٠.	Do	Great Cobar Copper-mining Company Tramway Bill; 418.	l
	$\mathbf{p}_{\mathbf{o}}$	Engineering Association Incorporation Bill, 461.	
	Do Do	Dog Act Further Amendment Bill, 461. Grafton Lighting Company's Bill, 461.	
	Do	Forest Lodge near Tarlo Estate Bill, 461.	
	$\mathbf{p}_{\mathbf{o}}$	Armidale Gas Company's Incorporation Bill; 461:	,
	Do Do	Dubbo Gas Company's Incorporation Bill, 462. Consolidated Revenue Fund Bill (No. 6), 466.	
	$\dot{\mathbf{D}_0}$	Oyster Fisheries Bill, 491.	
	Do .	Windsor Gaslight Company Bill, 491.	1
•	Do	Sydney Streets Municipal Loan Bill, 494.	
	Do Do	Sydney Corporation Act Amendment Bill (No. 2), 498.  District Courts Act Further Amendment Bill (No. 2), 512.	
	Do	O'Doud's Estate Leasing Bill, 539.	1
	Do.	Tamworth Cattle Sale Yards Bill, 539.	1
	Do Do	Consolidated Revenue Fund Bill (No. 7), 541. Supreme Court Appellate Jurisdiction Bill, 547.	1
	$\mathbf{D_o}$	Cootamundry Roman Catholic Church Land Sale Bill, 575.	1
	Do	Boorowa Roman Catholic Church Land Sale Bill, 575.	
	, Do Do	Petty Sessions Jurisdiction Extension Bill, 575.  Additional Conditional Purchases Declaratory Bill, 594.	
	Do	Victorian Coal Mining Company's Bill (No. 2), 594.	1
	Dо	City Bank Act Extension Bill, 606.	1
	$\mathbf{D}_{0}$	Stirling's Trusts Bill, 606.	
	Do Do	Consolidated Revenue Fund Bill (No. 8), 610.  Mining Act Further Amendment Bill, 617.	
	Do	Imported Stock Act Amendment Bill, 626.	ļ
	Do	Municipal Gas Bill (No. 2), 635.	
	Do · Do	Crown Lands Bill, 655. Consolidated Revenue Fund Bill (No. 9), 664.	
	· Do	Public Watering-places Bill (No. 2), 670.	
	Do	Probate and Letters of Administration Evidence Bill, 675.	ļ
	Do Do	Municipal Ways Improvement Bill, 701. Consolidated Revenue Fund Bill (No. 10), 706	}
	$\mathbf{D_o}$	Public Parks Bill (No. 2), 720.	
	Dó	Mining Lease Validating Bill, 727.	1
	Do '	Sérisier's Estate Bill, 738.	۱.
	$egin{array}{c}  m D_0 \  m D_0 \end{array}$	Civil Service Bill (No. 2), 747. Gunpowder and Explosives Rates Bill, 754.	1
	Do	Carriages Regulation Bill, 768.	
	$\mathbf{D}_{0}$	Appropriation Bill, 786.	
	Do Do	Goulburn Hospital Site Sale Bill, 794. Bryen's Estate Leasing Bill, 795.	
	Do	Public Works Loan Bill, 796.	
		innean Society Incorporation Bill, without amendment, 229.	1
		Matrimonial Causes Act Amendment Bill, with amendments, 465.  Prisoners Labour Sentences Bill, without amendment, 546.	
		Companies (Extra Colonial Registers) Bill without amendment, 701.	· .
	Do	Dillon's Estate Bill, with amendments, 739.	
-		Mittagong Coal Mining Company's Railway Bill, with amendments, 772.	1
		St. John's Church (Mudgee) Leasing Bill, without amendment, 795.  Sales of Reversions Law Amendment Bill, without amendment, 795.	ļ
		Amendments in Fire Brigades Bill, 201.	1
	Dо	Hutchinson Estate Bill, 301.	
	Do Do	Saywell's Tramway Bill, 301. Limitation of Actions for Trespass Bill, 349.	
	Ďo	Dubbo Cattle Sale-yards Bill, 349.	1
	Dо	Butchers Shops (Metropolitan Police District) Sunday Closing Bill	1
	n,	. (No. 2), 358. Cohen's Estate Bill 415	Ï
	Do Do	Cohen's Estate Bill, 415.  Mort Bay Improvement Bill, 415.	1
	$\cdot \tilde{\mathrm{Do}}$	Criminal Law Amendment Bill (No. 2), 439.	1
	Do	Singleton Gas Bill, 445.	1
	$egin{array}{c} \egin{array}{c} \egin{array}{c} \egin{array}{c} \egin{array}$	Sydney Streets Municipal Loan Bill, 519. Manly Gaslight and Coke Company Bill, 523.	1
	Do	Armidale Gas Company's Incorporation Bill, 523.	
	Do	Dubbo Gas Company's Incorporation Bill, 523.	1
	Do Do	Windsor Gaslight Company Bill, 524.	1
	Do	Oyster Fisheries Bill, with amendments, 578.	1
	_	Sydney Corporation Act Amendment Bill (No. 2), 581.	1
	Do Do Do	Sydney Corporation Act Amendment Bill (No. 2), 581. District Courts Act Further Amendment Bill (No. 2), 595. Tamworth Cattle Sale Yards Bill, 603.	<u>.</u>

	REFERENCES TO VOTES AND PROCEEDINGS, VOL. 1—SESSION 1883-4.	₽.	APERS.
		VOL.	PAGE.
	. THE		
MESSAGES (co	ntinued):—		
From Asser	MELY TO COUNCIL (Continued):— to Amendments in Engineering Association Incorporation Bill, 620.		
Do	Victorian Coal-mining Company's Bill (No. 2), 665.	1	
Do Do	Supreme Court Appellate Jurisdiction Bill, 670. Imported Stock Act Amendment Bill, 671.		
Dо	Public Watering Places Bill (No. 2), 752.		
Do Do	Municipal Gas Bill (No. 2), 786. Public Parks Bill (No. 2), 789.		
Do	Carriages Regulations Bill, 789.		
	ing on Amendment disagreed to by Council in the Matrimonial Causes Act Amendment		
Bill, Agreeing	to, disagreeing to, and amending amendments, in the Crown Lands Bill, 756.	}	
Not insist	ting upon amendments disagreed to by the Council, and agreeing to the Council's adments upon the Assembly's amendments in Dillon's Estate Bill, 789.		
Agreeing	to, disagreeing to, and amending amendments in the Civil Service Bill (No. 2), 890.		
Requestir	g attendance of the Hon. Charles Moore, as a witness, 208.	]	
Giving lea	we to certain Members to attend as witnesses before Select Committee, 369, 466, 694. we to proper officer of Council to expunge part of message respecting the Matrimonial		
Caus	es Act Amendment Bill, 524.		
FROM COUR Returning	GIL TO ASSEMBLY:— g Seamens Laws Amendment Bill, without amendment, 94.		
Do	Consolidated Revenue Fund Bill, without amendment, 193.	} }	
Do Do	Consolidated Revenue Fund Bill (No. 2), without amendment, 237.  Constitution Act Amendment Bill, with amendments, 257.		
Do	Limitation of Actions for Trespass Bill, with amendments, 271.		
Do Do	Hutchinson Estate Bill, with amendments, 272. Saywell's Tramway Bill, with amendments, 272.	1 1	
Do	St. Philip's Parsonage Bill, without amendment, 271.	i i	
Do	Walgett English Church and Parsonage Land Sale Bill, without amendment, 271. Constitution Act Amendment Bill (No. 2), without amendment, 292.		
Do Do	Consolidated Revenue Fund Bill (No. 3), without amendment, 305.	{	
Do	Dubbo Cattle Sale-vards Bill, with an amendment, 335.		
Do	Butchers Shops (Metropolitan Police District) Sunday Closing Bill (No. 2), with an amendment, 353.	'	
$\mathbf{p}_{\mathbf{o}}$	Cohen's Estate Bill, with amendments, 369.	1	
Do Do	Customs Duties Bill, without amendment, 378.  Necropolis Act Amendment Bill, without amendment, 378.	1 1	
Do	Consolidated Revenue Fund Bill (No. 4), without amendment, 378.	1 1	
Do Do	Mort Bay Improvement Bill, with amendments, 386.  Tobacco Bill (No. 2) without amendment, 389.		
$\widetilde{\mathbf{D}}$	Metropolitan Magistrates Act Amendment Bill, without amendment, 400.		i
Do Do	Consolidated Revenue Fund Bill (No. 5), without amendment, 422.  Singleton Gas Bill, with amendments, 435.	ł	
Do	Boroughs of Randwick and Paddington Bill, without amendment, 436.		
Do Do	Wulsh's Grant Bill, without amendment, 439.  Bathurst Presbyterian Church Grant Resumption Bill, without amendment, 439.		
100	University Extension Bill, without amendment, 439.		
Do Do	Great Cobar Copper-mining Company Tramway Bill, without amendment, 449.  Manly Gas-light and Coke Company Bill, with an amendment, 449.	1	
D <sub>0</sub>	Consolidated Revenue Fund Bill (No. 6), without amendment, 468.	ļ	
Do	Grafton Lighting Company's Bill, without amendment, 499. Forest Lodge near Tarlo Estate Bill, without amendment, 499.	-	
Do Do	Armidale Gas Company's Incorporation Bill, with an amendment, 499.	1	ĺ
Do	Engineering Association Incorporation Bill, with an amendment, 500.	}	
Do Do	Dubbo Gas Company's Incorporation Bill with amendment, 511. Windsor Gas-light Company Bill, with an amendment, 512.		[ ]
Do	Sydney Streets Municipal Loan Bill, with amendments, 512.	1	Ì
Do Do	Consolidated Revenue Fund Bill (No. 7), without amendment, 547.  Oyster Fisheries Bill, with amendments, 563.		
Do	Sydney Corporation Act Amendment Bill (No. 2) with amendments, 563.	•	
Do Do	Tamworth Cattle Sale Yards Bill, with amendments, 579. District Courts Act Further Amendment Bill (No. 2), with amendments, 579.		
Do	O'Doud's Estate Leasing Bill, without amendment, 594.	ĺ	
Do Do	Cootamundry Roman Catholic Church Land Sale Bill, without amendment, 609.  Boorowa Roman Catholic Church Land Sale Bill, without amendment, 609.		
Do	Additional Conditional Purchases Declaratory Bill, without amendment, 617.	1	
Do Do	Consolidated Revenue Fund Bill (No. 8), without Amendment, 618.  Victorian Coal-mining Company's Bill (No. 2), with amendments, 626.	1	1
Ď	Cootamundry Roman Catholic Church Land Sale Bill, without amendment, 635.		
1)o 1)o	Mining Act Further Amendment Bill, without amendment, 639. Stirling's Trusts Bill, without amendment, 649.		
Do	City Bank Act Extension Bill, without amendment, 650.	ł	1
))o	Imported Stock Act Amendment Bill, with amendments, 661. Supreme Court Appellate Jurisdiction Bill, with amendments, 661.		
Do 1)o	Consolidated Revenue Fund Bill (No. 9), without amendment, 676.		
$\mathbf{D}_{0}$	Consolidated Revenue Fund Bill (No. 10), without amendment, 716.		
Do Do	Crown Lands Bill, with amendments, 722. Public Watering Places Bill (No. 2), with an amendment, 743.		
Do	Mining Lease Validating Bill, without amendment, 758.		
Do Do	Public Parks Bill (No. 2), with amendments, 768.  Municipal Gas Bill (No. 2), with amendments, 769.	}	
Do	Serisier's Estate Bill, without amendment, 770.		1
Do Do	Gunpowder and Explosives Bill, without amendment, 771.  Carriages Regulation Bill, with amendments, 785.		1
Do	Civil Service Bill, with amendments, 799.	1	
Dο		1	1
Do			

BEFERENCES TO THE VOTES AND PROCEEDINGS, VOL. 1—SESSION 1883-4.	<u> </u>	PAPRRS.
	AOT"	PAGE
M		
ESSAGES (continued):—	Ì	
FROM COUNCIL TO ASSEMBLY (continued):-		ĺ
Returning Bryen's Estate Leasing Bill, without amendment, 805.		
Transmitting Linnean Society Incorporation Bill, 169. Do Prisoners Labour Sentences Bill, 192.		
Do Matrimonial Causes Act Amendment Bill, 322,		
Do Moflitt's Estate Leasing Enabling Bill, 336. Do Criminal Law Amendment Bill (No. 2), 378.	ļ	
Do Companies (Extra Colonial Registers) Bill, 449.		]
Do Illegal Lotteries Bill, 580. Do Mittageng Coal-mining Company's Railway Bill, 580.	•	
Do Dillon's Estate Bill, 662.		
Do Sales of Reversions Law Amendment Bill, 752. Do Pastoral Dams Bill, 758.		
Do Saint John's Church (Mudgee) Leasing Bill, 758.	ļ	
Giving leave to the Hon. Charles Moore, as witness before Select Committee, 219.  Requesting attendance of certain Members as witnesses before Select Committee, 369, 466, 694.		
Agreeing to amendments in the Criminal Law Amendment Bill (No. 2), with a consequential		
amendment in the title, 434.		
Agreeing and disagreeing to Assembly's amendments in the Matrimonial Causes Act Amendment Bill, 494.	<u> </u>	
Requesting that leave be given to proper officer of the Council to expunge part of message		
respecting the Matrimonial Causes Act Amendment Bill, 524.  Agreeing to Assembly's amendments upon Council's amendments in the Oyster Fisheries Bill, 594.		
Not insisting upon its amendments disagreed to by the Assembly, and agreeing to Assembly's		
amendments upon the Council's amendments in the Crown Lands Bill, 768.		
Agreeing and disagreeing to amendments in Dillon's Estate Bill, 784.  Agreeing to amendments in the Mittagong Coal Mining Company's Railway Bill, 785.		
Not insisting upon amendments disagreed to by the Assembly, and agreeing to the Assembly's	<b>!</b>	
amendment upon the Council's amendment in the Civil Service Bill (No. 2), 804.  ETROPOLITAN MAGISTRATES ACT AMENDMENT BILL:—		
Motion made (Mr. Cohen), for Committee of the Whole, 342; Mcssage No. 27, 352; House in		
Committee and Resolution agreed to, 353; read 1°, 353; read 2°, committed, reported without amendment, and report adopted, 378; read 3° and sent to Council, 382; returned without		
amendment, 400; assent reported, 438	6	1213
DNIGHT:— Sittings after, 94, 114, 127, 135, 143, 152, 163, 169, 172, 179, 187, 193, 201, 215, 233, 267, 273,		
287, 292, 316, 320, 325, 331, 336, 343, 354, 357, 371, 378, 386, 390, 399, 404, 408, 420, 436,	ļ i	
439, 450, 454, 466, 468, 472, 475, 479, 483, 492, 495, 500, 503, 507, 513, 519, 528, 540, 547, 552, 559, 562, 568, 576, 586, 592, 594, 599, 606, 614, 618, 685, 643, 647, 650, 653, 679, 706,		
731, 748, 752, 753, 759, 770, 773, 776, 782, 785, 796, 805.		
ILES, JOHN ROXBURGH (See "RAILWAYS.")		
ILLER'S CREEK RUN (See "CROWN LANDS.") ILLGATE, GEORGE (See "CROWN LANDS.")		
LITARY FORCE (See "ARTILLERY FORCE, PERMANENT.")		
ILLS, F. M. (See "MINERALS AND MINING.") (LLER'S CREEK RUN (See "CROWN LANDS.")		
LSON'S POINT, NORTH SHORE:—		
Motion made (Mr. Holtermann) for copies of original grant, plans, &c., to — Milson, 247; Return		D41
to Order laid on Table, 352  NERAL CONDITIONAL PURCHASES ABOLITION BILL:—	11	841
Motion made (Mr. Farnell), for leave to bring in, 402; read 1°, 408; Order of the Day discharged		
and Bill withdrawn, 446. NERAL CONDITIONAL PURCHASES REPEAL BILL:—	. [	
Motion made (Mr. W. J. Fergusson) for leave to bring in, and read 1°, 48; motion made for 2°.		
and Bill ordered to be read 2° this day four weeks, 66; Order of the Day postponed, 197, 287, 349, 365, 404, 415.		
NERALS AND MINING (See also "GOLD-FIELDS"):—	]	
APPLICATIONS FOR A MINERAL CONDITIONAL PURCHASE AT EAST MAITLAND:— Return to Order (Session 1882), laid on Table, 9	,	975
OCCUPATION BRANCH OF MINES DEPARTMENT:	1 1	375
Report for 1882, laid on Table, 14	1	913
Do 1883, laid on Table, 413		941
Report for 1882, laid on Table, 14	4	1
Do 1883 do 511		151 879
MINING UNDER LAKE MACQUARIE:	1 1	010
Motion made (Mr. Gould) for return showing names of persons to whom permission has been granted to mine under Lake Macquaric, 54; Return to Order laid on Table, 146		FOE
MINERAL CONDITIONAL PURCHASES:—	[ ا	595
Motion made (Mr. W. J. Fergusson) for return of particulars of, made since 1st January	1	
1870, 55. MINERAL AND GOLD LEASES:—	j	
Motion made (Mr. W. J. Fergusson) in favour of the publishing in the Government Gazette of		
particulars of, 66.  Patrick Hannan's Mining Claim at Temora:—		
Motion made (Mr. Spring) for Select Committee to inquire into alleged illegal transfer of, 192.		
Papers referred to Committee, 314, 357; Report brought up, 578.  Petition from H. Margules against adoption of Report, presented and read by Clerk, 674	]	473 480
Mr. Myring:		489
Papers in connection with appointment of, to Department of Mines, Isid on Table, 99		<b>36</b> 9
M'Ivor, Mr. Matthew:	4	
Motion made (Mr. Fletcher) for copies of letters, minutes, &c., relative to the claim of to a tind	. * (	
Motion made (Mr. Fletcher) for copies of letters, minutes, &c., relative to the claim of to a tin- mine at Pheasant's Creek, 214; Return to Order, laid on Table, 285; case referred to Select	] ]	
mine at Pheasant's Creek, 214; Return to Order, laid on Table, 285; case referred to Select Committee, 364; papers referred to Select Committee, 443; Report brought up, 758		395, 41
mine at Pheasant's Creek, 214; Return to Order, laid on Table, 285; case referred to Selecti		395, 41 441

REFERENCES TO THE VOTES AND PROCEEDINGS, VOL. 1—SESSION 1883-4.	P	APERS.
	VOL.	PAGE.
M		
INERALS AND MINING (continued):— MINERAL CONDITIONAL PURCHASES MADE BY MR. ALEXANDER STUART AND OTHERS:— Motion made (Mr. McElhone) in favour of appointing Special Inspector or Commissioner to report on, 109; and negatived, 110.		
MINERAL CONDITIONAL PURCHASES MADE BY F. M. MILLS, W. LAING, AND W. B. CHRISTIE — Motion made (Mr. Murray) for copies of applications, letters, &c., having relation to, and to the		
claims of M'Neil, M'Grath, Daly, Edwards, and others, 171; Return to Order laid on Table, 352		635
Motion made (Mr. Vaughn) for copies of papers, reports, &c., in connection with the application to lease, by Hefferman and Murshall, 320; Return to Order laid on Table, not ordered to be printed, and referred to Select Committee on "Patrick Hannan's mining claim at Temora," 357; ordered to be printed, 640	f	579
MB. STUART'S MINERAL CONDITIONAL PURCHASES:— Motion made (Mr. McElhone) for Scloct Committee to inquire into improvements on, contiguous to the Illawarra Railway, and negatived, 331.  MINERAL LEASES:—		
Regulation in lieu of Regulation No. 14, laid on Table, 413		565
Motion made (Mr. W. J. Fergusson), in favor of compiling, 413.  MR. H. MARGULES, LATE MINING REGISTRAR AT TEMORA:—  Motion made (Mr. Vaughn) for copies of papers, minutes, &c., bearing upon disputes, &c., 421;	4	
Return to Order hid on Tuble, 532		443
Potition from Emmaville respecting granting of mining leases on, presented, 434  Reservation of Areas for Mining Purposes:— Opinion of Attorney-General, laid on Table, 438		979 317
MINING UNDER ROADS AND RESERVES:— Report of Examiner, laid on Table, 546	4.	557
Motion made (Mr. W. J. Fergusson) in favour of publishing in Government Gazette particulars as to, 781.  Patrick Brown, and Duncan M'Rae:—		
Petition from, relative to mineral conditional purchase made by them, presented, 567; motion made (Mr. Melville) for Select Committee to inquire into claim of, and debate adjourned 603; Order of the Day postponed, 620; discharged, 649	]	549
Motion made (Mr. Melville) for copies of correspondence relative to, 609.  Mining under Railways:  Motion made (Mr. Melville) for copies of letters, &c., in reference to, under Great Northern		
Railway from Anvil Creek or Greta collieries, and under Bullock Island Railway, 663.  Gold-mining Leases:—		<b>.</b>
Regulations laid on Table, 730		563 567
J. PRICE'S APPLICATION FOR A MINERAL CONDITIONAL PURCHASE:—  Motion made (Mr. Melville) for copies of documents, reports, &c., in reference to, 747. Return to Order laid on Table, 803	,  [ *	697
INING ACT FURTHER AMENDMENT BILL:— Motion made (Mr. Abbott) for leave to bring in, 528; read 1°, 538; read 2° and committed, 613 reported with amendments and report adopted, 614; read 3° and sent to Council, 617 returned without amendment, 639; assent reported, 675.		
INING LEASE VALIDATING BILL:— Standing Orders suspended, leave given to bring in, read 1°, read 2°, committed, reported with amendments, and report adopted, 721; read 3° and sent to Council, 727; returned without amendment, 758; assent reported, 780.		
INING UNDER STREETS BILL:— Motion made (Mr. Melville) for leave to bring in, 701. INISTERIAL OFFICES (See "ELECTORAL.")		
INISTERIAL STATEMENTS: Made by Mr. Stuart, 9, 204, 239, 439. INT, SYDNEY:		
Motion made (Mr. Purves) for copies of correspondence, &c., relating to claim of Mr. Thoma. Horton for money due for silver sold to, 94; Return to Order, laid on Table, 127; Selec Committee appointed to inquire into Mr. Horton's claim, and papers referred, 301; Report brought up, 588		819, 8
Despatch respecting, laid on Table, 227 ITTAGONG PUBLIC SCHOOL (See "EDUCATION") ITTAGONG COAL-MINING COMPANY'S RAILWAY BILL:— Received from Council and read 1°,580; Order of the Day postponed, 640, 658, 675, 701; read 2	11	817
and committed, 735; further considered in Committee, reported with amendments, and reported adopted, 766; Order of the Day postponed, 768; read 3° and returned with amendments 771; amendments agreed to, 785; assent reported, 808.	t ,	
Petition from Thomas Forster Knox against, praying to be heard by counsel, presented and read by Clerk, 623; prayer granted, 658	.  11	111 113
OFFITT'S ESTATE LEASING ENABLING BILL:— Received from Council and read 1°, 336; Order of the Day postponed, 365, 404; read 2°, committed reported without amendment, and report adopted, 414; read 3° and returned to Council, 418 assent reported, 441.		
[OLONG (See "RAILWAYS.") [ONK-WEARMOUTH COLLIERY RAILWAY BILL:— Petition presented (Mr. Burns) for leave to bring in, 120; leave given, and read 1°, 130; referred to Select Committee, 178; Report brought up, 281; Order of the Day postponed, 349, 36;	5.]	
392, 405, 416, 446, 487; read 2°, and committed, 569; further considered in Committee, 620 Order of the Day postponed, 646, 670, 689, 747, 766, 781	. 11	115
291 Petition respecting, from the owners and lessees of Scott's Grant, presented, 298.	. 11	125 123

REFERENCES TO THE VOTES AND PROCEEDINGS, VOL. 1—88830N 1883-4.	1	APERS.
	VOL.	PAGR
M		
IONARO (800 "ELECTORAL.") IOORE, MR., DIRECTOR OF BOTANIC GARDENS:—		
Motion made (Mr. Abigail) for copies of papers, &c., having reference to the decision of Mr.		
Marsh in the case of, which was reversed by the Colonial Secretary, 27; Return to Address, laid on Table, 27	11	749
Motion made (Mr. Abigai') condemnatory of action of Colonial Secretary in case of Dunlop		
against, and withdrawn, 287. OORE, THE HONORABLE CHARLES, M.L.C.:—		
Message to Council, requesting attendance of, before Select Committee on Boroughs of Randwick and Paddington Bill, 208; Message giving leave, 219.		
ORNING STAR EXTENDED QUARTZ CLAIM (See "MINERALS AND MINING.")		
ORPETH (See "EDUCATION.") ORT BAY IMPROVEMENT BILL:—		
Petition presented (Mr. Cameron) for leave to bring in, 102; leave given, 108; read 1°, 109;		
referred to Select Committee, 114; Report and Evidence of former Session referred to Committee, 197; Report brought up, 248; read 2°, and committed, 287; further considered in		
Committee, reported without amendment, and Report adopted, 292; read 3°, and sent to		
Council, 294; returned with amendments, 386; Order of the Day postponed, 404; amendments agreed to, and message to Council, 415; assent reported, 441	11	127
OSS VALE (See "RAILWAYS.") OTIONS:		
Withdrawal and postponement of, sessional order passed, 539.		
TUDGEE (See "GAOLS"; also, "RAILWAYS.") TUDGEE CHURCH LEASING BILL (See "SAINT JOHN'S CHURCH (MUDGEE) LEASING		
BILL.")		
UNICIPAL GAS BILL:— Motion made (Mr. Stuart) for Committee of the Whole, 588; House in Committee, and resolution		
agreed to, 592; Order of the Day discharged, and Bill withdrawn, 617.		
UNICIPAL GAS BILL (No. 2):—  Motion made (Mr. Stuart) that former order of leave be read by Clerk, 617; Bill read 1°, 617;		
read 2°, committed, reported with amendments, and report adopted, 630; read 3°, and sent to Council, 635; returned with amendments, 769; amendments agreed to, and Message to		
Council, 786; assent reported, 807.		
UNICIPAL LOÁN ÉILL (Se <sup>t</sup> SYDNEY STREETS MUNICIPAL LOAN BILL.") UNCIPAL WAYS IMPROVEMENT BILL:—		
Motion made (Mr. Stuart) for leave to bring in, 678; read 1°, 686; read 2°, committed, reported		
with amendments, and report adopted, 694; read 3° and sent to Council, 701.  Petition from the Leichhardt Ratepayers Association against, presented, 742	9 1	695
UNICIPALITIES ACT (See "BY-LAWS.") UNICIPALITIES (See also "SYDNEY CORPORATION") :—	,	
REVENUE OF:—	[ ]	
Return (in part) to Order, (Session 1883) laid on Table, 270	"	689
Motion made ( <i>Mr. Proctor</i> ) for Committee of the Whole to consider Address, and withdrawn, 413. URRAY, MR. GEORGE A. (See "MITTAGONG COAL-MINING COMPANY'S RAILWAY	]	
BILL.")		
IURRAY, MR. DISTRICT COURT JUDGE:— Correspondence with, respecting precedence of Civil over Criminal Business, laid on Table, 227	6	1049
URRUMBIDGEE RIVER RAILWAY BRIDGE (Sec "RAILWAYS.")		1010
URRUMBURRAH-BLAYNEY RAJLWAY (See "RAJLWAYS.") USEUM :		
Report for 1883 laid on Table, 511	7	<b>12</b> 31
Papers in connection with appointment of, to Department of Mines, laid on Table, 99	4,	369
N		
AMBUCCRA RIVER (See "BRIDGES.")		
ARRABRI (See "RAILWAYS.") ATIONAL PARK:—	.,	
Report on, for 1883, laid on Table, 674	11	755
AVAL VOLUNTEER ARTILLERY:— Regulations laid on Table, \$30	6	473
ECROPOLIS ACT AMENDMENT BILL:		710
Motion made (Mr. Cohen) for Committee of the Whole, 186; House in Committee, and resolution agreed to, 202; read 1', 300; read 2', committed, reported without amendment, and report		
adopted, 353; read 3°, and sent to Council, 357; returned without amendment, 378; assent		
· reported, 387. EVERTIRE (See "RAILWAYS.")		
EW CALEDÔNIA:— Correspondence respecting deportation of French convicts to, laid on table, 483	9	185
EWCASTLE:-		700
TRAMWAY TO PLATTSBURG:— Plan, Section, and Book of Reference laid on Table (as exhibits) 631; approved, 649		
Government Cranes:—		
Motion made (Mr. Ellis) for copies of papers and evidence taken by commission, and report on, 751. EWCASTLE STREETS BILL:—		
Petition presented (Mr Fletcher) for leave to bring in, 696; leave given and read 1°, 701; referred to Select Committee, 705; Report brought up, 751; Order of the Day postponed, 781	11	139
EW ENGLAND (See "RAILWAYS.")	**	100
EW GUINEA AND NEW HEBRIDES:— Correspondence respecting proposed annexation of, laid on Table, 82	h l	141
	[] [	169
Further correspondence, laid on Table, 232	li n 1	
Further correspondence, laid on Table, 232  Do do 720  Do do 784  Do do 794		171 175

REFERENCES TO THE VOTES AND PROCEEDINGS, VOL. 1—SESSION 1883-4.	P	APERS.
	VOL.	PAGE.
<b>N</b>		
VEWINGTON DOMATE (See also W DIAVIAND MITSO I A 22)		
IEWINGTON ESTATE (See also "BLAXLAND, MISS L. A."):— Motion made (Mr. McElhone) for copies of correspondence, &c., in reference to resumption of	,	
for a powder magazine, 287; Return to Order laid on table; 448	11	843
Motion made (Mr. R. B. Smith) for return showing particulars of, published in the Colony, 48:		
EWSPAPERS, GOVERNMENT ADVERTISEMENTS IN:— Statement showing amounts paid for, in 1883, laid on Table, 305	11	657
EW SOUTH WALES ARTILLERY (See "ARTILLERY FORCE, PERMANENT.") EWTOWN ROAD (See "ROADS.")		
ICOLLE, MR. E. D. (See "VICTORIAN COAL-MINING COMPANY'S BILL.")		
O QUORUM:— In House, before commencement of business, 85, 379, 667.		•
In House after commencement of business, 157, 281, 331, 360, 396, 425, 458, 487, 533, 588, 659 676, 683, 686, 698, 701, 711, 717, 791.	,	
Reported from Committee, 121, 208.		•
O REPORT:— From Committee on Bill, 364, 620.		;
NORTH " (See "IMMIGRÁTION.")		
NORTHAMPTON" (See "IMMIGRATION.") ORTHUMBERLAND (See "ELECTORAL.")		
ORTH SHORE (See "MILSON'S POINT, NORTH SHORE"; also "ROADS"; also "RAIL WAYS.")	-	
ORTH SHÓRE STEAM FERRY SERVICE :		
Motion made ( <i>Mr. Hutchinson</i> ) disapproving of establishment of, by the Government, 315. Motion made ( <i>Mr. Holtermann</i> ), for Committee of the Whole, to consider rescission of resolution	,	
460; Order of the Day postponed, 506; discharged, 588.  Motion made (Mr. Purves), for copy of letter from the Company to the Colonial Treasurer		
dated 25th February, 1884, 472.	1	
Petition from public meeting at St. Leonards in favour of, presented and read by Clerk, 422 **ORTON, THE HONORABLE JAMES :	9	1111
Ministerial statement made by The Honorable Alexander Stuart on appointment of, as Post master-General, 439.	1 [	
ORWEGIAN SHIPS:—		
Despatch respecting, laid on table, 478  O TELLERS:—	11	74 <b>7</b>
On Division, 15, 180, 247, 296, 336, 419, 429, 499, 575, 654.		
OTICES OF MOTIONS:— Postponed, to follow the Orders of the Day, 789.		
OTIFICATIONS OF RESUMPTION OF LAND (See "LANDS FOR PUBLIC PURPOSES ACQUISITION ACT.")	1	•
IOXIOUS TRADES:—		
Motion made (Mr. Fremlin) in favour of setting apart land for purposes of carrying on, 69.  NUISANCES LIMITATION BILL (See "LIABILITIES FOR NUISANCES LIMITATION")	-	
BILL.") NUISANCES PREVENTION ACT (See "BY-LAWS.")		
YYNGAN (See "RAILWAYS.")		
<b>0</b>		
BERON (See "RAILWAYS.")		
CONNOR, MR., RESUMPTION OF PROPERTY OF, NEAR DOUBLE BAY:— Motion made (Mr. McElhone) for copies of letters, &c., relating to, or connected with, for a Pos		
and Telegraph Office, 285, 330; Return to Orders laid on Table (not printed), 448.	1	
DDFELLOWS HALL, ELIZABETH-STREET:— Motion made (Mr. Sutherland) for Select Committee to inquire into damage done to the Society	,	-
of Oddfellows by the running of the Tram Motors, 114; Report brought up, 758 D'DONNELL, SARAH AND FRANCIS (See "VICTORIAN COAL-MINING COMPANY'S BILI	. 11	909
No. 2.'')		
'DOUD'S ESTATE LEASING BILL:— Petition presented (Mr. Day) for leave to bring in, 444; leave given and read 1°, 449; referred to	,	
Select Committee, 453; Report brought up, 513; read 2°, committed, reported withou amendment, and report adopted, 533; read 3°, and sent to Council, 539; returned withou	į.	
amendment, 594; assent reported, 623	11	145
OFFICERS OF THE SUPREME COURT (See "SUPREME COURT.") OFFICIAL ASSIGNEE (See "MACNAB, MR. FRANCIS, OFFICIAL ASSIGNEE.")		
PINION OF ATTORNEY-GENERAL:— On reservation of areas for Mining Purposes, laid on Table, 438	3	0.15
On retiring allowances to non-political officers of the Government, laid on Table, 639	6	<b>317</b> 9
RANGE (See "RAILWAYS.")	1	
	1 1	.·
Discharged, 55, 103, 343, 415 (3), 446, 529, 570, 588, 617, 647, 649, 683, 692, 697 (2).	1	
Discharged, 55, 103, 343, 415 (3), 446, 529, 570, 588, 617, 647, 649, 683, 692, 697 (2). Restored, 465, 499, 609. Withdrawal or Postponement of, 539		
Discharged, 55, 103, 343, 415 (3), 446, 529, 570, 588, 617, 647, 649, 683, 692, 697 (2).  Restored, 465, 499, 609.  Withdrawal or Postponement of, 539  RDNANOE LANDS TRANSFER BILL:—  Read 1° pro forma, 3.		
Discharged, 55, 103, 343, 415 (3), 446, 529, 570, 588, 617, 647, 649, 683, 692, 697 (2).  Restored, 465, 499, 609.  Withdrawal or Postponement of, 539  PRDNANOE LANDS TRANSFER BILL:—  Read 1° pro forma, 3.  PRIENT STEAM NAVIGATION COMPANY (See "POSTAL.")		
Discharged, 55, 103, 343, 415 (3), 446, 529, 570, 588, 617, 647, 649, 683, 692, 697 (2).  Restored, 465, 499, 609.  Withdrawal or Postponement of, 539  DRDNANCE LANDS TRANSFER BILL:—  Read 1° pro forma, 3.  DRIENT STEAM NAVIGATION COMPANY (See "POSTAL.")  DRLANDO, MR. (See "LICENSING ACT.")  DRPHAN SCHOOLS (See "PARRAMATTA.").		
Discharged, 55, 103, 343, 415 (3), 446, 529, 570, 588, 617, 647, 649, 683, 692, 697 (2).  Restored, 465, 499, 609.  Withdrawal or Postponement of, 539  PRDNANCE LANDS TRANSFER BILL:—  Read 1° pro forma, 3.  PRIENT STEAM NAVIGATION COMPANY (See "POSTAL.")  PRIENT STEAM NAVIGATION COMPANY (See "POSTAL.")  PRIENT STEAM (See "LICENSING ACT.")  PRPHAN SCHOOLS (See "PARRAMATTA.").  PROTON, ARTHUR (See "CRESWELL, WILLIAM.")  PYSTERS, CULTIVATION OF:—		
Restored, 465, 499, 609. Withdrawal or Postponement of, 539 DRDNANCE LANDS TRANSFER BILL:—	. 11	<b>5</b> 59

	<del>i</del>	1
	VOL.	PAGE.
n di di di di di di di di di di di di di		
Vaniar matricities ratif	i i	İ
YSTER FISHERIES BILL:— Motion made (Mr. Stuart) for Committee of the Whole, 434; Message No. 46, 444; House in Com-		}
mittee, resolution agreed to, and read 1°, 449; Order of the Day postponed, 465; read 2°.		
committed, reported with amendments, and report adopted, 483; read 3° and sent to Council, 491; returned with amendments, 563; amendments agreed to with amendments, 576; Message		
to Council, 578; Assembly's amendments upon Council's amendments agreed to by Council.		-
594; assent reported, 622	11	557
Regulations laid on Table, 799	11	553
	, ,	
${f P}$		
ACIFIC ISLANDS:—		
Further Correspondence respecting proposed Annexation of, laid on Table, 784	,9	175
ADDINGTON (See "ELECTORAL"; also "BOROUGHS OF RANDWICK AND PADDINGTON	9	183
TRANSFER BILL.")	1	
ALING'S PROPERTY IN GEORGE-STREET (See also "GENERAL POST OFFICE (APPROACHES IMPROVEMENT) BILL"):—		
Motion made (Mr. Suttor) for copies of letters, papers, &c., having reference to the purchase of		
by the Government, 163; Return to Order laid on Table, 357  ARKES (See "WATER SUPPLY.")	9	649
ARKES GOVERNMENT, WORKS OF ART PURCHASED BY:—  Return to Order (Session 1883), laid on Table, 2		<b>5</b>
ARKES, SIR HENRY, K.C.M.G.:—	11	797
Leave of absence to, 201.		
ARK (See "NATIONAL PARK.") ARKS BILL (See "PUBLIC PARKS BILL.")		
ARLIAMENT:—		
Opening of the Session, 1.  Motion made (Mr. Dangar) for particulars of last three dissolutions of, 138; Return to Order		
laid on Table, 204	2	191
DISQUALIFICATION BILL.")		-
ARLIAMENTARY PROROGATION CURTAILMENT BILL .—		
Motion made (Mr. A. G. Taylor) for leave to bring in, and read 1°, 15; Order of the Day postponed, 66, 197, 287, 316, 404, 415, 445, 506, 523, 571, 602, 664, 670, 678.	,	
ARRAMATTA (See also "ASYLUMS"):—		
Orphan Schools:— Motion made (Mr. Abigail) for returns showing particulars of management of, 143.	,	
STREET, WOODEN BLOCKS:—	.	
Return showing cost of, laid on Table, 146	9	685
Motion made (Mr. Abigail) for Committee of the Whole 445. House in Committee and resolution		
agreed to, 457; read 1°, 457; Order of the Day postponed, 487, 523, 602, 664, 734, 753, 790.  ASSENGERS PROTECTION BILL (See "CARRIAGES REGULATION BILL.")		
ASTURAL DAMS BILL:—		
Received from Council and read 1°, 758; Order of the Day postponed, 776.		
Motion made (Mr. Targett) in favour of amending 413		
ATENTS AND TRADE MARKS' BILL:—  Motion made (Mr. Stuart) for Committee of the Whole, 630; Message No. 77, 639; House in		
Committee, and resolution agreed to, 643.	10	1
ATENTS (See "INVENTIONS.") ATIENTS IN LUNATIC ASYLUMS (See "ASYLUMS.")		
EARCE'S CORNER (See "RAILWAYS.")	. ]	
ENRITH (See "RAILWAYS.") ENRITH PUBLIC SCHOOL (See "EDUCATION.")	.	
EPPER TOWN (See "MINERALS AND MINING")		• •
PERICLES" (See "IMMIGRATION")	, }	٠
ERKINS, CLARISSA, AND HENRY AUSTRALIA (See "GENERAL POST OFFICE (APPROACHES IMPROVEMENT) BILL."		
ERMANENT FORCE (See "ARTILLERY FORCE, PERMANENT.") ERSONAL INTEREST (See "CHALLENGED VOTES.")		
PETERBOROUGH" (See "IMMIGRATION.")	,	
Sessional Order passed, 12.		
Weekly Abstracts of, Nos. 1 to 51	1	981-108
TTY SESSIONS JURÍSDICTION EXTENSION BILL:—  Motion made (Mr. A. G. Taylor) for leave to bring in, and read 1°, 16; Orders of the Day post-		
pouldi, 130, 430, 343, 333; read Z. committed reported with an amandment and report		•
adopted, 570; read 3° and Message to Council, 575.  GOTT, MR. WILLIAM HILSON:—		
Resignation of, as Member for Canterbury, 395; Mr. Mark J. Hammond returned in room of		•
adu sworn, 411.		
TT STREET (See "RESUMPTION OF LAND IN GEORGE AND PITT STREETS.")  OCKATAROO BUN (See "CROWN LANDS.")	-	
DINT PIPER ROAD (See "ROADS.") DINTS OF ORDER (See also "SPEAKER") :—		
109, 180, 324, 336, 343 (²), 353, 536 (²), 748, 795.	1	
OKOLBIN (See "CROWN LANDS.") OLICE:—	1	
ARMIDALE COURT RECORDS:— Motion made (Mr. Proctor) for copies of letters, &c., having reference to the refusal of the Police	. •	

REFERENCES TO THE VOTES AND PROCEEDINGS, VOL. 1—SESSION 1883-4.	i	PAPERS.
	VOL.	PAGE.
P	ł	}
POLICE (continued) :		
CONSTABLE M'MANAMY:— Motion made (Mr. A. G. Taylor) for copies of papers, &c., in connection with the reduction in	۱ ۱	
rank of, 103; Return to Order laid on Table, 127		829
Motion made (Mr. M'Court) for copies of letters, &c., in connection with applications for, 109;  Return to Order laid on Table, 250		855
SUCCESSOR TO CAPTAIN ZOUCH:—		
Motion made (Mr. A. G. Taylor) for copies of correspondence, &c., connected with the appointment of, 147; Return to Address, laid on Table, 236		821
Senior-Sergrant Langworthy:— Motion made (Mr. Levien) for copies of letters and papers having reference to complaint made		
against, by H. J. Woodley, 151; Return to Order laid on Table, 163	i I - I	845
Motion made (Mr. Dalton) for copies of evidence, &c., relating to the decision of the Licensing  Bench at Orange, in case of, 169; Return to Order laid on Table, 250		1099
SERGEANT JOHN FLANAGAN:—  Motion made (Mr. Levien) for copies of letters, &c., with reference to the reduction and resignation		1000
of, at Barraba, 179; Return to Order laid on Table, 196		835
DISTRIBUTION OF FORCE:— Return showing, laid on Table, 192		815
Report on Department for 1883:— Laid on Table, 256		807
THE POLICE FORCE: —  Motion made (Mr. Olliffe) in favour of augmenting, and withdrawn, 315.		
CLAIM OF EX-SENIOR CONSTABLE JAMES MACKAY:—		
Motion made (Mr. A. G. Taylor) for copies of correspondence, &c., respecting, 402.  LICENSING ACT:—		
Statement from Inspector General respecting breaches of, laid on Table, 493 THE CASE OF THOMAS SCOLLINS:—	11	255
Motion made (Mr. Olliffe) for copies of papers relating to, 503; Return to Order laid on Table, 688 MAGISTRATE, QUEANBEYAN:—	6	825
Motion made ( $Mr$ . Teece) for copies of correspondence against, residing at Bungendore, 592.		<u> </u>
ALFRED JOHN, AND BENJAMIN DOGGETT:— Correspondence respecting alleged employment of, by, laid on Table, 738	6	849
MAGISTRATE, MACLEAY RIVER:— Motion made (Mr. R. B. Smith) for copies of correspondence, &c., relating to the appointment of,		
751. POLSON, MR. (See "ROADS.")		
PORT MACQUARIE AND WALCHA ROADS (See "ROADS.") POSTAL:—	•	
General Post Office:—		
Notification of land resumed for, laid on Table, 3	.	343
Return laid on Table, 3  CONTRACT WITH THE ORIENT STEAM NAVIGATION COMPANY:—		573
Correspondence laid on Table, 3; Message No. 6 from Governor, 54		553, 55 <b>5</b>
Committee and resolutions agreed to, 61.		
POSTAL RELATIONS:— Agreement for regulating, between France and her Colonies, and the Australian Colonies, laid on		
Table, 3 Department:—		577
Report for 1882, laid on Table, 14		355 443
Compensation to Mrs. Dobbyn, and to Michael Hartigan:—  Motion made (Mr. Copeland) for copies of papers and correspondence having reference to, 99;		
Return to Order laid on Table (not printed), 192.		
Post Office, Waverley:—  Motion made (Mr. McElhone) for copies of correspondence, &c., having reference to sum of		
money, said to have been lost, 180; Return to Order laid on Table (not printed), 448.  Post and Telegraph Office, Woollahra:—	9	
Motion made (Mr. McElhone) for copies of letters, petitions, &c., in reference to the purchase of Mr. O'Connor's property for, 285, 330; Return to Orders laid on Table (not printed), 448.		
POST AND TELEGRAPH DEPARTMENT:— Motion made (Mr. W. J. Fergusson) for return showing the names of officers in, suspended or		1
disrated, and withdrawn, 445.  Post and Telegraph Office, Cargo:—		
Motion made (Mr. William Clarke) for copies of correspondence, &c., in connection with erection		
of, 691. F. William Meader:—		
Petition from, respecting dismissal as postman, at Dubbo, presented, 784		575
POST OFFICE CARVINGS:—  Motion made (Mr. Teece) for copy of the Report of the Colonial Architect in reference to 606;		
Return to Order laid on Table, 653		557
the Commission, and copy of the statement submitted by the Colonial Architect to the		F.00
Commissioners, 663; Return to Order laid on Table, 674  POST OFFICE APPROACHES BILL (See "GENERAL POST OFFICE (APPROACHES IM-		563
PROVEMENT) BILL.") POSTPONEMENT AND WITHDRAWAL OF BUSINESS:—		
Sessional Order passed, 539.  PRACTICE AND REGULATIONS OF VARIOUS ASSEMBLIES (See "ASSEMBLY.")		<u> </u>
PRACTITIONERS AMALGAMATION BILL (See "LEGAL PRACTITIONERS AMALGAMATION BILL.")		
PREMISES RENTED BY THE GOVERNMENT (See "PROPERTY HELD AND PREMISES RENTED BY THE GOVERNMENT.")		
	Ł	1.4

REFERENCES TO THE VOTES AND PROCEEDINGS, VOL. I—SESSION 1883-4.	:	PAPERS.
P	VOL.	PAGE.
PRESBYTERIAN CHURCH GRANT RESUMPTION BILL (See "BATHURST PRESBYTERIAN CHURCH GRANT RESUMPTION BILL.") PREVIOUS QUESTION:—		
Moved by Sir John Robertson on the Intercolonial Convention Resolutions, 804.  PRICE, MR. J. (See "MINERALS AND MINING.")  PRICKLY PEAR DESTRUCTION BILL:—		٠.
Motion made (Mr. Abbott) for leave to bring in, 40.  PRICKLY PEAR DESTRUCTION BILL (No. 2):—		
Motion made (Mr. Abbott) for Committee of the Whole, 370; House in Committee and Resolution agreed to, 377; Message No. 90, 695  PRINCE ALFRED HOSPITAL (See "HOSPITALS.") PRINCE LEOPOLD (See "ADDRESS.")	11	735
PRINTING OFFICE (See "GOVERNMENT PRINTING OFFICE.") PRISONERS LABOUR SENTENCES BILL:—		
Received from Council and read 1°, 192; read 2°, committed, reported without amendment, and report adopted, 541; returned without amendment, 546; assent reported, 585.  PRISONERS BILL (See "SENTENCES OF CONVICTED PRISONERS BILL.")		
PRISONERS — Flogged in Darlinghurst Gaol:— Motion made (Mr. A. G. Taylor) for copies of Depositions, &c., in cases of, 36.		
IN GAOLS:  Motion made (Mr. Buchanan) for return showing number of, through drink, 465; Return (in part) to Order laid on Table, 522; Further return (in part) to Order laid on Table, 658		587, 589
PRISON LABOUR, MUDGEE GAOL:— Motion made (Mr. A. G. Taylor) for particulars of, 120; Return laid on Table (not printed), 250 Motion made (Mr. A. G. Taylor) for return detailing each separate job performed, 147; Return to Order laid on Table (not printed), 250.		
PRISONS:— Report for 1882, laid on Table, 3	5	867
Do. for 1881, do. 394 Do. for 1883, do. 700 PRIVATE BILLS:—	} 6	863 873
Vote of Chairman of Select Committee, Sessional Order passed, 11. PRIVATE BUSINESS (See "GENERAL BUSINESS.") PRIVILEGE:—		
SEATS OF THE HON. G. H. REID, AND MR. F. B. SUTTOR:—  Motion made (Mr. A. G. Täylor), That it be referred to the Committee of Elections and Qualifications to inquire and report whether the Hon. George Houstoun Reid, a Member for East Sydney,		
and Mr. Francis Bathurst Suttor, Member for Bathurst, were not each incapable of being elected or of sitting or voting as a Member of the Legislative Assembly, no notice to that effect having been published in the Government Gazette on their respective acceptances of the office of Minister for Public Instruction, 172; Report brought up, 200; Letter from Mr. Suttor to Speaker, stating his intention to seek re-election, and read by Clerk, 231; Mr. Suttor's seat declared vacant,		
237; Ministerial statement made respecting Mr. Reid, 239; Mr. Suttor re-elected and sworn, 269; Mr. Reid's seat declared vacant, 292; Mr. Burdekin elected and sworn, 311	2	153
Motion made (Mr. McCulloch), That it be referred to the Committee of Elections and Qualifications to inquire and report whether Mr. Robert Matteson Vaughn, the Honorable Member for Grenfell, has not since the date of his election, in conjunction with another person, undertaken a contract for or on account of the Public Service, and whether he has not thereby become incapable of sitting as such Member: and whether the said Robert Matteson Vaughn did not, since the date of his election, in conjunction with another person, enter into such a contract, and whether his Seat as such Member has not thereby become void, 185;	-	
Report brought up, 226; Motion made (Mr. McCulloch) to declare Mr. Vaughn's seat void, and debate adjourned, 237; debate resumed and motion negatived, 246	2	169
cations to inquire into and report whether the Hon. Henry Emanuel Cohen, the Honorable Member for West Maitland, was not at the time of his election as Member for West Maitland incapable of being so elected by reason of his then holding an office of profit under the Crown which had not been gazetted by his Excellency the Governor as carrying with it the qualifi-		
cation of election to the Legislative Assembly, 185; Report brought up, 304  Seat of the Hon. J. P. Abbott:—	2.	183
Motion made (Mr. A. G. Taylor), That it be referred to the Committee of Elections and Qualifications to inquire into and report whether the Hon. Joseph Palmer Abbott, Member for Gunnedah, was at the date of his election for Gunnedah capable of being so elected, on the ground that he then held an office of profit under the Crown, and that the Proclamation qualifying the Secretary for Mines for election to the Legislative Assembly was the sixth of such Proclamations made by His Excellency the Governor under the provisions of the 18th section of the Constitution Act, which legalizes only five such Proclamations, and negatived, 191.		
SEAT OF THE HON. W. J. TRICKETT:—  Motion made (Mr. A. G. Taylor) respecting validity of, and to refer question to Committee of Elections and Qualifications, 678.  Breach of, by a Member:—		
Brought under notice by Mr. Abbott, in reference to Mr. Wisdom, and Mr. Buchanan, 240, 246.  LEGISLATIVE COUNCIL:—  Motion made (Mr. O'Connor) respecting animal versions of certain Members of, on the proceedings		
of the Assembly, and withdrawn, 468.  TAYLOR v. Barton:—  Speaker acquainted House that he had been served with a writ by Mr. A. G. Taylor, 531; writ read by Clerk, and leave given to Speaker to appear and plead, and that the Attorney- General be directed to defend, 531; Point of Order raised, on motion made by Mr. Buchanan, that Counsel should appear for Mr. Taylor, and Speaker's ruling, 536.		
TAYLOR v. HARNETT:—  Speaker acquainted House that Sergeant-at-Arms had a communication to make to the House, 535; Sergeant informed House that he had been served with a writ by Mr. A. G. Taylor, 535; writ read by Clerk, and leave given to Sergeant-at-Arms to appear and plead, and that the Attorney-General be directed to defend, 535; Point of Order raised, on motion made by Mr. Buchanan, that Counsel should appear for Mr. Taylor, and Speaker's ruling, 536.		

Sá.

REFERENCES TO THE VOTES AND PROCEEDINGS, VOL. 1-1883-4.		PAPERS.
	VOL.	PAGE.
P		
PRIVILEGE (continued):— TAYLOB v. CAMERON:—		. :
Mr. Angus Cameron, informs House that he had been served with a writ by Mr. A. G. Tayl	or,	·.
543; writ read by Clerk, and leave given to Mr. Cameron to appear and plead, and that Attorney-General be directed to defend, 543; amendment that Counsel be instructed	to to	-
appear for Mr. A. G. Taylor, negatived, 543.		
Mr. Cameron:— Complaint of against certain language addressed to him by Mr. Fremlin, 638; motion may	đe	,
(Mr. A. G. Taylor) respecting independence of voice and vote of, 638.		
CROWN LANDS BILL:— Motion made ( $Mr. Garrett$ ) respecting amendments made by the Legislative Council in, 757.		
PROBATE AND LETTERS OF ADMINISTRATION EVIDENCE BILL:—		
Motion made (Mr. McLaughlin) for leave to bring in, and read 1°, 663; read 2°; committ reported without amendment, and report adopted, 671; read, 3°, and sent to Council, 675.	d,	
PROCLAMATION:		
Opening of the Session, 1. Rabbit Nuisance Act, laid on Table, 14	9	269
PRODUCTION OF RECORDS:—		203
In a Court of Law, 129. 'RODUCE (See "AGRICULTURAL PRODUCE.")		1.
PROPERTY HELD, AND PREMISES RENTED BY THE GOVERNMENT:—	ļ	·
Motion made (Mr. Poole) for return showing particulars of, 109; Return (in part) to Order, l	id	
on Table, 352, 448	i i	
Petition from Ashfield presented (and read by Clerk), 266	h	565
Do Berrima do 270 Do Petersham do 285	11	563 569
Do Sydney do (and read by Clerk), 291		573
Do Macleay River presented, 294 Do Burrawang presented, 305		571 567
PROROGATION SPEECH:	ر	001
Delivered by Governor, 810. PUBLIC ACCOUNTS (See "FINANCE.")		
PUBLIC CHARITIES (See "CHARITIES, PUBLIC.")		
PUBLIC LIBRARY AND ART GALLERY (See also "FREE PUBLIC LIBRARY"):—  Motion made (Mr. Copeland) respecting exhibition of plans and drawings of, in the Parliaments	٠ .	
Library, 499; Return to Order (plans and drawings as exhibits), laid on Table, 539; mot	onl	
made (Mr. Copeland) in favour of erection of, at top of King-street, and House counted of	ut.l	
701; motion again made, and amendment carried in favour of erection of, in the Domain, 7 PUBLIC SCHOOLS (See "EDUCATION.")	.   .	
PUBLIC SERVICE (See "CIVIL SERVICE.")		
PUBLIC VEHICLES REGULATION ACT (See "BY-LAWS.") PUBLIC EXPENDITURE (See "BATHURST"; also "MACLEAY"; also "HASTINGS.")		
PUBLIC PARKS BILL:—		
Motion made (Mr. Stuart) for leave to bring in, 670; read, 1°, 674; Order of the Day discharge and Bill withdrawn, 683.	ed	
PUBLIC PARKS BILL (No. 2) :		İ
Motion made (Mr. Stuart) for leave to bring in, and read 1°, 692; read 2°, and committed, 69 further considered in Committee, reported with amendments, and report adopted, 71	4;	
read 3°, and sent to Council, 720; returned with amendments, 768; Order of the Day po	st-	
poned, 786; amendments agreed to, and Message to Council, 789; assent reported, 807. PUBLIC WATERING-PLACES BILL:—	ľ	
Motion made (Mr. Abbott) for leave to bring in, 35; read 1°, 36; Message No. 4 from Govern	or,	
53; Order of the Day discharged and Bill withdrawn, 55	9	311
Motion made (Mr. Abbott) for Committee of the Whole, 69: House in Committee and Resolut	on	ļ
agreed to, 74; read 1°, 75; Order of the Day postponed, 99, 114, 117, 131, 135; read committed, reported with amendments, and report adopted, 663; read 3°, and sent	2°,	
Council, 670; returned with an amendment, 743; amendment agreed to, and Message	to	
Council, 752; assent reported, 781. PUBLIC WORKS (See "VOTES FOR PUBLIC WORKS.")	1	
UBLICANS LICENSES:—		1
To Mr. Russell:— Motion made (Mr. McElhone) for copies of letters, police objections, &c., against application		ļ
renewal of, 110; Return to Order laid on Table, 250	or	273
Granted at West Kempsey:—	++	
Motion made (Mr. Abigail) for copies of applications, &c., in connection with the granting of, 2',  Return to Order laid on Table, 330; ordered to be printed, 377	1; 11	267
Renewal of :		. 201
Motion made (Mr. Abigail) for copies of communications between the police referring to, 56  Return to Order laid on Table, 700	7;	261
PUBLIC WORKS LOAN BILL:—	Ρ	201
Brought in and read 1°, 789; Standing Orders suspended, Point of Order, read 2°, and committ 795; reported without amendment, report adopted, read 3°, and sent to Council, 79	d,	••
returned without amendment, 804; assented to in Council Chamber, 809.	٠,	:
PURCHASE OF RAILWAY ROLLING STOCK ("See RAILWAYS.") PURVES, MR. JOHN MITCHELL:—		
Leave of absence to, 630.		
PYRMONT BRIDGE (See "BRIDGES.")		1
NII A D A NIJITNIE.	ŀ	
UARANTINE:— For Sheep:—	ľ	1
Notice of number of dressings for, laid on Table, 14	9	261
CLAIM FOR KILLING A RAM AT CANTERBURY:— Motion made (Mr. Coonan) for copies of papers, &c., in connection with, by Sir John Hay, 10	9.	
Return to Order laid on Table, 185	9	255
	-)	1

## REFERENCES TO THE VOTES AND PROCEEDINGS, VOL. 1-SESSION 1883-4.

Q QUESTIONS (continued):—

ALBURY (continued):—

Fencing in front of Court-house, 47.

Girls School, 59.

Level crossing at Wilson-street, 311.

Fencing at Public School, 312.

Water supply, 463, 502, 584, 590.

ALLAN, MAXWELL RENNIE:—Gratuity to widow of, 755.

ALLANDALE:—Railway Platform, 33, 642, 741.

ANDERSEN, EDWARD:—Case of, 652.

ANNANDALE:— QUESTIONS:-ABATTOIRS:—
Glebe Island, 25, 59, 746.
Proposed new, 146. Road, 307. Road, 307.
Driving cattle to, 469.
Landing cattle, 755.

Aboriginals:—
At the Barrington, 67.
Liquor supplied to, at Walgett, 517.

Accounts (See also "Finance")—
Supreme Court, 127.

Acetic Acto:—Quantity in bond, 269.

Acting Secretary for Public Works:—Salary of, 368.

Addison, Mr. Stipendiary Magistrate:—Case of Mrs.
Smith before, 376.

Adding:— Annandale:—
Bridge, 642.
Public School, 798.
Annexation Convention:—New South Wales Representatives, 125.
Apple-tree Flat:—Gold-field, 51.
Araluen:—Public School, 260.
Archer, Mr.:—Conditional purchase of, 123.
Arcent, Mr.:—Appointment of, in the Department of Mines, 90.
Armidale:— Annandale :-Smith before, 376.

ADELONG:—
Post Office, 528.
And Gundagai Road, 551.

ADMINISTRATION OF JUSTICE:—
Release of a female prisoner, 19.
Mrs. Osman Day, 20, 52.
Case of Mr. Moore, before Mr. Marsh, 29, 329.
Appointment of Mr. A. J. Cavanagh to the Commission of the Peace, 31.
Case of attempted rape at Orange, 46.
Treatment of seamen on the "Highmoor," 88.
Appointment of Mr. Silas Rose as a Justice of the Peace, 90.
Dubbo calf-killing case, 96, 137. ARMIDALE:—
Telegraph Office, 59, 253, 254.
Public School Buildings, 59, 260.
Trial Survey to Trial Bay, 77.
Lands Office, 115. Reserve in parish of, 115

Land resumed for railway, 137.

Goods traffic between, and Glen Innes, 605, 630.

Railway Refreshment Room, 733.

Goods and revenue at Railway Station, 755.

ART GALLERY:—Certain particulars, 285, 657, 677, 90.

Dubbo calf-killing case, 96, 137.
Removal of beacon at Clarence Heads, 105.
Crown Prosecutors defending prisoners, 107.
Fagan's sheep-stealing case, 116.
Messrs. Cooke and Kinkead, 142.
The case of Jeremiah Jones, 149.
Case of Percy Solomon, 154.
Case of Feehilly and Fagan, 184.
Case of Jane Booty, 134, 168, 264, 509.
Mr. Thomas Hungerford, 260.
The case of Walsh, 284.
Daniel Ryan's case, 293.
Joseph Maitland, 334, 347, 360.
Case of Barney M'Donald, 345.
Case of Matthew Lahy, 347.
Stewart's case, 359.
Oriental interpreter, 373. ARTILLERY:—
Promotions and Examination of Officers, 68, 490, 505, 518.
Lieutenant Morris, 18.
Courts-martial, 149, 587, 593.
Alleged insult to a non-commissioned officer at Government House, 175.
Particulars of force, 176, 532, 574, 793.
Colonel Richardson, 177.
Lieutenat Rouseig, 177. Colonel Richardson, 177.
Lieutenant Bouverie, 177.
Oath of Allegiance, 244, 260
Free tram passes to married men, 321.
Arrest of a trumpeter, 329.
Encampments at Middle Head, 455.
Re-engagement of men, 506.
Punishment of prisoners, 601.
ASHBURNHAM:—Reserve in County of, 120.
ASHFIELD:—Subway at Alt-street, 412, 711.
ASYLUMS:— Case of Matthew Lahy, 347.
Stewart's case, 359.
Oriental interpreter, 373.
Mr. Addison, S.M., 376.
Stewart's case, 382.
James M'Grath, 391.
Alfred Duneen, 412.
Alphonse Bechet, 424, 704, 715.
Case of rape at Quirindi, 477, 510, 522, 545, 550, 562, 569, 686.
The case of Cordini, 477.
James M'Elroy, 490.
Coady's case, 516.
At Walgett, 517.
John Ambrose Murray, 544.
Mrs. Louisa Bradford, 544.
Wollongong Magistrates, 593.
Case of Mrs. Chapman, 602.
Webber v. Traill, 617, 699.
Mr. Stocks, J.P., 625, 699.
The case of Potter, 638.
The case of Potter, 638.
The case of Edward Andersen, 652.
Deniliquin Sessions, 657.
Case of Emma Smyrke, 673.
Case of the Frenchman tried at the Water Police Court, 699.
Mr. Thomas Johnston, J.P., 729. ASYLUMS :-ASYLUMS:—
Dietary allowance, 52.
Randwick, 88, 334.
North Shore, 134.
Maintenance of children, 168.
Pay of Attendants on Lunatics, 300.
The case of Fryer at Gladesville, 798.
ATLAS ENGINEERING COMPANY:—Tender for Dredges, &c., 64, 82.
AUSTRALIAN AGRICULTURAL COMPANY:—Grant of land AUSTRALIAN AGRICULTURAL COMPANY:—Grant of to, 629, 634.

AVISFORD:—Public School, 516, 536.

BAKER, MR.:—Certificate of conformity to, 741.

"BALLINA":—Removal of wreck of, 81.

BALMAIN:—Reclamation of land at, 587.

BALOOLA:—Wells, 738.

BANDO STATION:—Compensation to Mr. Coll, 516.

BANKING ACCURATE—State of Government, 96, 16. BANDO STATION:—Compensation to Mr. Coll, 516.
BANKING ACCOUNT:—State of Government, 96, 102.
BANKS, COLONIAL:—Quarterly Returns, 7.
BANKS'S MEADOW:—Reserve, 25.
BANKSTOWN:—Reformatory, 617.
BANQUET AT ALBURY:—Invitations to, 18.
BARDWELL, MRS.:—Public School teacher, 209, 221.
BARRACKS, PADDINGTON:—Land between, and 1 Road, 460.
BARRAGAN:—Public School, 755.
BARRINGTON:—Aboriginals, 67.
BARWIN RIVER:—Clearing of, 34.
BATHS:— Case of the Frenchman tried at the Water Police Court, 699.

Mr. Thomas Johnston, J.P., 729.
The case of John Cook, 730.
The case of James Hall, 730.
The case of William Lloyd Small, 780.
Liberation of railway guard convicted of assault, 783.
ADULTERATION:—Of food and drink, 68, 482, 661.
ADVANCE ACCOUNT:—Balance, 585.
ADVARTISEMENTS:—Government, in Newspapers, 254, 536.
AGENTA-GENERAL'S DEPARTMENT:—Officers in, 577. Parramatta, 140, 328, 573. Lavender Bay, 362. AGENT-GENERAL'S DEPARTMENT:—Officers in, 577. AGENT-GENERAL'S DEFARTMENT:
AGRICULTURE:—
Vote for Societies, 31, 550.
Society, Wingham, 32.
Collection of Statistics, 64.
Duty on implements, 171.
Agricultural Schools, 184, 793.
Returns, 303.
School of Chemistry, 505, 521.
Armery.— BATHURST:—Public School, 249.
Road, 557, 622.
Water Supply, 682.
BAULKHAM HILLS:—Tramway to Parramatta, 351. Public School, 44.
Road to Botobolar, 526.
BAYLY'S CONDITIONAL PURCHASE:—On Premer Run, 483.
BEACON, CLARENCE HEADS:—Removal of, 105.
BEALES, Mr. R. P.:—School teacher, 674. ALBURY: Invitations to Banquet, 18. Diamond Drill, 32. Telegraph Station, 47, 550.

```
QUESTIONS (continued):—
BRIDGES (continued):—
QUESTIONS (continued):—
BEAR, MR.:—Superintendent of Fire Brigades, 787.
                                                                                                                                                                                                                                Sportsman's Creek, 140.
Jindalee, 141.
Railway iron, 126, 130, 141, 160, 209 225, 255, 308.
359, 373, 398.
Greg Greg, 145.
Glebe Island, 162.
Railway, Singleton, 165.
Railway, Stammore, 166.
Paddy's River, 190.
Harris Park, 199.
William Henry-street, 217, 470, 569.
Duck Rivér Creek, 218, 254
Johnston's Creek, 236, 376.
Cook's River, 266.
Lake Macquarie, 276.
              BEARDY :-
              Station buildings at, 715.
Postal communication with, 779.
BECHET, ALPHONSE:—Anticipated release of, 424, 704,
              BEDFORD AND LIBERTY STREETS:—Connection of, 161. "Belle Brandon":—Pearlshell fishing license to, 481. Bellinger River:—Tug for, 176. Bellinger South:—Public School, 478.
               BENEVOLENT ASYLUM :--
              Site for, 43.

North Shore, 134.
Resumption of site for railway purposes, 438.
Removal of children to Orphan Schools, 578.

BEN LOMOND:—Postal communication with, 779, 121.

BERRIDALE:—Public School, 45.
                                                                                                                                                                                                                                    Lake Macquarie, 276.
Return of cost of, 312.
Fitzroy, 313.
                                                                                                                                                                                                                             Fitzroy, 313.
Mulbring Creek, 327, 621.
Mudgee electorate, 361.
Widden Creek, 544.
Over George's River at Liverpool, 574.
Orphan School Creek, 584.
Hawkesbury, 630.
Annandale, 642.
Plans for Railway, 681.
Mandagery Creek, 741.
Middle Harbour, 794.
BRINDELBURA: —Police Station, 137.
BRISBANE WATER: —Removal of bar, 129.
BRISSENDEN, MR.:—Conditional purchase of, 260.
BRITISH ASSOCIATION:—Invitation to visit Australia
                 Berrima :-
               Colliery, 290.
Coal, 340.
Police district, 346.
BLACK, MR. A. B.:—Tender of, for coal, for the Public Service, 452.
                 BLACKTOWN:
                        Stationmaster's residence, 573, 597, 637.
                Road, 620.

BLASTING:—In Sewers, 797.

BLIGH-STREET AND MISSENDEN ROAD:—Formation of,
               236.
BLUE GUM FLAT:—Public School, 556.
BLUE METAL:—At Rookwood, 566.
BOAT:—Forbes, 619.
BOGGY CREEK:—Tanks, 71.
BOILER EXPLOSIONS:—Accidents through, 72.
BOLAND ROGER:—Conditional purchase of, 374, 389.
BOMBOWLEE:—School Buildings, 551.
BOMBEIA:—Public School, 532.
BONDED STOCKS:—Mode of computing, 485.
BONDEI:—
                              236.
                                                                                                                                                                                                                             BRISSENDEN, MR.:—Conditional purchase of, 260.
BRITISH ASSOCIATION:—Invitation to visit Australia, 711.
BROUGHAM, MR.:—Police Magistrate, Bingera, 703.
BUCHANAN, MR. L.:—Customs Department, 490.
BUDGET SPEECH:—Report of, to England, 284.
BUNDARRA:—Post and Telegraph Office, 115, 387, 469.
BURKE'S GRANT:—Road through, 707.
BURNETT, MR.:—Contract for Bridges, 24.
BURTON, MR.:—Examiner of Titles, 787.
BUSINESS OF THE HOUSE:—On Tuesdays and Fridays, 367.
                Bondi:—
Sewer, 203.
Tramway, 470, 482, 489, 490.
Book Book Station:—Conditional purchases on, 554.
Boon, William:—Compensation to widow of, 73
Booty, Jane:—Case of, 134, 168, 264, 509.
Borenoro:—Trial survey to Forbes, 360.
Boring Machine:—Purchase of, at Gunnedah, 23, 126.
Borough Councils:—By-laws, 190.
Rotany:—
                                                                                                                                                                                                                                            367.
                                                                                                                                                                                                                              BYE ROCK:—
Railway to, 452, 593.
Tank on road, 566.
                                                                                                                                                                                                                             Tank on road, 500.

By-Laws:—

Of Borough Councils, 190.

Narrabri, 359, 470.

Darlington, 373.

Byrnes, Mrs. Patrick:—Deposit on conditional purchase by, 207.

Calf-Killing Case:—At Dubbo, 96; 137.

Callan Park Eunatic Asylum:—Gas for, 340.
                 BOTANY:—
Land resumed at, 23.
Reserve in parish, 78.
BOTANIC GARDENS:—
                         Holiday on Boxing Day to employés, 213.
Entrance from Macquarie-street to, 477.
                                                                                                                                                                                                                              CALLAN PARK EUNATIC ASYLUM:—Gas for, 340.

CAMDEN:—
Tramway, 226.
Road to The Oaks, 625.

CAMPBELL, Mr. F.:—Claim for Services at Quarantine Station, 401.

CANOWINDRA:—Police, 518.

CANTERBURY:—Increase of number of electors, 642.
                  BOTOBOLAR:—
Public School, 24.
Road, 526, 549.
                Road, 526, 549.

BOURKE-STREET:—
Branch Sewers, 398, 470.
Public School, 427, 443.
Land facing, 451.

BOUVERIE, LIEUTENANT:—Promotion of, 177.
BOW BOW CREEK:—Teacher at school, 340.
BOWN, Mr. T. J.:—Fire brigade apparatus imported by, 775.

BOWRAL:—Lock-up, 82.
BOYS:—Reformatory for, 53, 249, 328.
BRADFORD, Mrs. LOUISA:—Case of, 544.
BRAIDWOOD:—Electoral Roll, 741.
BRANDS BRANCH:—Duties in, 25.
BREWARRINA:—
                                                                                                                                                                                                                                 CAPERTEE :-
                                                                                                                                                                                                                               Water Supply, 554.
Railway to, 584.
CARAWOBITY:—Public School, 232.
                                                                                                                                                                                                                               CARCOAR:—
Police Magistrate, 141.
Police buildings, 155.
School buildings, 155.
                                                                                                                                                                                                                                       Telegraph Operator, 111.
Common, 453.
Post and Telegraph Office, 691.
                   Brewarrina:—
Public School, 244.
Railway, 355.
Bricks:—Used in Sewers and Tunnels, 756.
Bridges:—
                                                                                                                                                                                                                                        Police, 696.
                                                                                                                                                                                                                                  "CARRACCIOLA" :- Legal proceedings against Officers
                                                                                                                                                                                                                                 of, 78.
CARUMBIE RUN:—Particulars of, 24.
                           RIDGES:—
Pyrmont, 14, 195, 502, 558, 569.
Mr. Burnett, contractor, 24.
Meroo Creek, 33, 544.
Snowy River, 44.
Wilbetree Crossing, 51, 544.
Clarke's Creek, 67, 549.
Railway, 68.
                                                                                                                                                                                                                                 CARVINGS:—On the Post Office, 290.
CASSILIS:—
                                                                                                                                                                                                                                 CASSILIS:—
Teacher's residence, 154.
Public School, 341.
CASTLE HILL:—
Public School, 231, 254, 284.
Tramway to Parramatta, 351, 394, 608.
                           Clarke's Creek, 67, 549.
Railway, 68.
High-level at Petersham, 72, 290.
High-level, Darling Harbour, 82, 169, 334.
Across Parramatta Tramway, 89.
Wagga Wagga, 91.
Oakey Creek, Cudal, 96.
North Shore, 102, 270, 276, 308, 468, 714.
Denman, 111, 308.
Waratah Railway, 112.
Coopernook, 120.
                                                                                                                                                                                                                                 CATTLE:—
Trucking of, 160, 162, 259.
Driving of, to Abattoirs, 469.
Sent by rail, Homebush to Dubbo, 765.
                                                                                                                                                                                                                                CAVANAGH, MR. A. J.:—Appointment of, to Commission of the Peace, 31.

CEDAR FORESTS:—Protection of, 130.

CEMENT COMPANY:—Shareholders in, 328.
                             Coopernook, 120.
```

۵

```
QUESTIONS (continued) :-
                               Pyramul, 19, 521.
Cudgegong, 19.
Mudgee, 20, 334, 554.
Wallerawang, 57.
                    Wallerawang, 57.
Junee, 290.
Merrendee, 549.
Central Police Court:—Tenders for, 522.
Certificates:—To Engineers, 473, 621.
Cessnock:—Public School, 126, 142 293.
Chapman, Mrs.:—Case of, 602.
Chaffleld, Jane:—Conditional purchase of, 590.
Cheeseman's Creek:—Travelling Stock Reserve, 111.
Cheshire and Knoblanche:—Lease of Copper-mine to, 44.
                    44.
CHILDREN:—Removal of, from Benevolent Asylum to Orphan Schools, 578.
CHINESE LABOUR:—On mail steamers, 775.
CHRISTMAS HOLIDAYS:—Government, 184.
CHURCH AND SCHOOL PURFOSES:—Grants of land for, 565
              CHRISTMAS HOLIDAYS:—Government, 184.
CHURCH AND SCHOOL PURPOSES:—Grants of land for 565.
CIRCUIT COURTS:—
Forbes, 142.
Business of, 619.
CIRCULAR QUAY:—
Wharfage accommodation, 88.
Railway, 250.
CIVIL SERVICE:—
Clerkships in Department of Public Instruction, 19.
Stock and Brands Branch, 25.
Salaries of Civil Servants, 73.
Appointment of Mr. Robertson, 89.
Appointment of Mr. Myring, 97.
Captain Rossi, 106, 290.
Travelling allowances to Public Officers, 107.
Registrar-General's Department, 334, 374.
Mr. E. G. Ward, Registrar-General, 339.
Appointment of Mr. Mitchell, 398.
Introduction of Bill, 412.
Mr. F. W. Croft, 456.
Mr. L. Buchanan, 490.
Mr. G. J. Martin, 517.
Officers in the Agent-General's Department, 577.
Mr. Morris, 598.
Retiring allowances, 638.
Superannuation Fund, 703.
Temporary Staff under Bill, 765.
Dismissal of certain Public Officers, 775.
CLARENCE HEADS:—
Removal of beacon, 105.
Works, 431, 745.
CLARENCE NO. 3 Run:—Reserve on, 153.
CLARENCE CREEK:—
Provisional School, 32, 526.
Bridge, 67, 549.
                 CLARKE'S CREEK:—
Provisional School, 32, 526.
Bridge, 67, 549.
CLARK, MR.:—Report of, on Sydney drainage, 89.
CLAYTON, FRANK:—Application of, for an improvement purchase, 452.
CLERKS OF PETTY SESSIONS:—
Mudgee, 51, 290 527.
Queanbeyan, 101.
Appointments of 263.
Cooma. 299.
                 Cooma, 299.
Parkes, 605.
CLOUDY, Mr.:—Appointment of, as a Locker, 411.
COADY'S CASE:—Decision in, 516.
              COAL:—
Supplied to Government Departments, 200.
Coal at Berrima, 340.
Tender of Mr. A. B. Black for supplying, 452.
Mining for, under Maitland Road, 516.
Haulage of, on Western Railway, 584, 591.
COAL CLIFF COMPANY:—Wharfs for, 719.
COLL, Mr.:—Compensation to, 516.
COLLIERY INSPECTOR:—For Southern District, 81.
COLLIERY:—At Berrima, 290.
COLLINS, Mr. Edward:—Teacher of Redbank Public School, 276.
COMMISSION:—
                  COMMISSION:
                            On iron bridges, 126, 130, 141, 160, 209, 225, 255, 308, 359, 373, 398.
On conservation of water, 448, 700.
                Evidence taken before, 490.
Land Inquiry, 714.
Dismissal of certain Public Officers, 775.
Commissioner for Railways:—
Alleged disagreement of, with Engineer-in-Chief, 196,
                           Coal land held by, 183.
Duties of, 255.
Report of, for 1883, 638, 776.
```

```
QUESTIONS (continued):—
COMMISSIONERS OF CROWN LANDS:—Power of, to commit
for Contempt, 382.
                   COMMONS:
                          ommons:—
Field of Mars, 40.
Richmond and Windsor, 91, 106.
Gulgong, 112.
Cargo, 453.
Narrabri, 501, 621.
Mudgee, 536.
Hargraves, 557.
Pyramul, 753.
ONDITIONAL PURCHASES (See "16")
                Pyramul, 753.

CONDITIONAL PURCHASES (See "Crown Lands.")

CONDOBOLIN:—Post and Telegraph Office, 73, 438.

CONNELLY, Mr.:—Foreman, Darling Harbour yard, 195.

CONNORS, MICHAEL:—Retirement of, as a Warder, 433.

CONSERVATION:—Of water, 98, 124, 448.

CONSOLIDATED REVENUE ACCOUNTS:—Balance at credit of, 260, 269.

CONSULTATIONS:—Legality of, 46.

CONTRACTS:—
                 CONSULTATIONS:—Legalic
CONTRACTS:—
For Public Works, 107.
May & Vaughn's, 184.
Non-fulfilment of, 184.
Government, 593.
               Government, 593.
Roads, 607.
Convent of Good Samaritan:—Holding of, 57.
Convention, Annexation:—New South Wales Representatives, 125.
Cooke and Kinkead, Messrs.:—Appointment of, to the Commission of the Peace, 142.
Cook, John:—The case of, 730.
Cook's River:—Bridge, 266.
Coolac:—Railway to, 573.
Cooma:—
                COOMA :-
                  COOMA:—
Public School, 67.
Land sale, 160.
Railway, 259.
Clerk of Petty Sessions, 299.
COONABARABRAN:—Local School Board, 120.
               COOPERNOOK:
Bridge, 120.
Wharf and Store, 126.
COOTAMUNDRA:
                        Gaol, 141.
School buildings, 141.
Railway to Gundagai, 681.
                COOYAL:
                          Public School, 24, 554.
                Road, 44.
Copy-rights:—Registration of, 245.
               CORPTE :— Newcastle, 367.
Cordner :— Newcastle, 367.
Corpses :— Conveyed by Railway, 95.
Country Residence :— For Governor, 45, 557.
               COURT-HOUSE:—
Goulburn, 24.
Mudgee, 29.
Manilla, 33.
          Mudgee, 29.
Manilla, 33.
Liverpool, 45.
Albury, 47.
Parramatta, 89, 605.
Gladstone, 102, 236, 498
Uralla, 115.
Cudal, 116, 199.
Merriwa, 159, 341.
Narrabri, 166, 423, 729.
And Telegraph Office, Tumberumba, 236.
Mount Hope, 401.
Tingha, 485, 730.
Inverell, 485 (2).
St. Leonards, 556, 794.
Windeyer, 557.
Greta, 681, 707.
Court of Petty Sessions:—
Windeyer, 39.
Millie, 633.
Courts: Martial (See "Artillery.")
Cowra:—Police buildings, 156.
Craoe, Mr. E. K.:—Alleged obstruction of road by, 259.
Criminal Law Consolidation Act:—Bill to amend, 135.
Criminals:—Flogging of, by Warders, 19.
Croft, Mr. F. W.:—Retiring allowance to, 456.
Crooked Creek:—Right of way to, 189, 375, 536.
Crookwell:—Railway to, 608.
Crown Lands:—
Messrs. Morris and Ranken, 19.
            CROOKWELL:—Railway to, 608.
CROWN LANDS:—
Messrs. Morris and Ranken, 19.
John Hanber's purchase, 29.
Office, Gulgong, 32, 536.
William Russell's application for land, 44.
Provisions of Land Bill, 58.
Liverpool Plains District, 71.
```

```
QUESTIONS (continued):—
Pre-leases held by James M'Laurin and John Ross, 116.
Pre-leases, 120, 127, 150.
Archer's conditional purchase, 123.
Mr. P. J. O'Donnell's conditional purchases, 124.
Pre-leases held by selectors, 127, 150.
James Hacks's conditional purchase, 150.
Second reading of Crown Lands Bill, 150.
Mr. Stent's conditional purchase, 160.
Land sale, Cooma, 160.
Richard Pomroy's conditional purchase, 162.
G. F. Millgate's conditional purchase, 163.
Transfer of conditional purchases by executors, 175.
Mrs. Patrick Byrnes 207.
Mr. Dunn's conditional purchase, 254.
Land Agent, Molong, 255, 308, 585.
William Pocknall's conditional purchase, 255.
Mr. Brissenden's additional conditional purchase, 260.
Hall's conditional purchases, 264, 346.
Unsurveyed conditional purchases, 275.
Consolidated pre-leases, 328.
Arrears of unalienated land in Eastern, Central, and Western divisions, 345.
Millgate v. The Hon. John Smith, 347.
The Joachim family, 367.
Roger Boland's conditional purchase, 374, 389.
John Tuohy's conditional purchase, 376, 686.
Ryans conditional purchase, 381.
Commissioners, 382.
Selections on Karoola Run, 432.
Conditional purchase on Vegetable Creek Mining Reserve, 487.
Frank Clayton's application for an improvement purchase, 452.
Conditional purchases at Deniliquin, 464.
Conditional purchases, 469.
Bayly's conditional purchase, 527.
                                                                                                                                                                                                                                                                                                                                                                  QUESTIONS (continued):—
DARLING HARBOUR:—
High-level Bridge, 82, 169, 334.
Railway, 284, 468, 551, 561, 565.
Railway Crossing, 468.
State of yard, 638.
Reclamation, 798.
DARLINGHURST GAOL (See "GAOLS.")
DARLINGTON:—By-laws of, 373.
DARVALL, MR.:—Free pass to, 787.
DAY, MRS. OSMAN:—Case of, 20, 52.
DE BEER, HART, AND Co.:—Refund of Tobacco Duties to, 477.
DEEDS OF GRANT:—For Roman Catholic Churches, 557.
DEFACED SILVER COIN:—In circulation, 634.
DEFENCES:—
                                                                                                                                                                                                                                                                                                                                                                                              DEFENCES:—
Gun and Torpedo Boats, 7.
Instruction in Gunnery and Fortifications, 33.
                                                                                                                                                                                                                                                                                                                                                                                            Instruction in Gunnery and Fortifications, 33.

Deniliouin:
Licensing Bench, 33.
Conditional Purchases at, 464.
Cases at Sessions, 657.

Denman:—Bridge, 111, 308.
Denominational Schools (See "Education.")
Dent, Mr.:—Late Inspector of Weights and Measures,
221.
                                                                                                                                                                                                                                                                                                                                                                                                DEPUTY HARBOUR MASTER:—Newcastle, 746. DESTRUCTION OF MARSUPIALS:—Sum for, 81. DETECTIVES:—Badges for, 703.
                                                                                                                                                                                                                                                                                                                                                                                              DETECTIVES:—Badges for, 703.

DIAMOND DRILLS:—
Albury, 32.
Particulars of, 333.

DINGO CREEK:—Public School, 590.

DIRECTORS:—Pastures and Stock, Mudgee, 199.

DISCHARGING OF SHIPS:—Hours for, 304.

DISPEASES IN SHEEP ACTS:—Contributions under, 408.

DISTRICT COURT:—Parkes, 142.

DISTRICT COURTS:—
Number of plaints. 87.
                                       purchase, 452.
Conditional purchases at Deniliquin, 464.
Conditional purchases, 469.
Bayly's conditional purchase, 483.
James Marsh's conditional purchase, 527.
Mrs. Louisa Bradford, 544.
Boundaries of conditional purchases, 550.
Conditional Purchases on Book Book Station, 554.
Held under pre-emptive lease, 566.
Conditional Purchases on Memagong Station, 574, 633.
Conditional Purchase of Edward Watkins, 585.
Conditional Purchase of Jane Chatfield, 590.
Unoccupied, 616.
Land Sale, Manildra, 616, 783.
Grant to Mrs. Jessié Pegler, 630.
Re-selection of forfeited conditional purchases, 646.
William Rogers's conditional purchase, 704.
Irregular applications for Land by the Hon. G. Lord,
Sir Saul Samuel, and the Hon. J. Frazer, 715.
Dedication of land at Lawson, 729.
John M'Donald's conditional purchase, 751.
Selections on Rigney's preleases at Coonamble, 775.
Village of Lawson, 779.
GROWN PROSECUTORS:—Defending prisoners, 107.
GROWN STREET:—
Teacher in Public School. 280.
                                                                                                                                                                                                                                                                                                                                                                                             DISTRICT COURTS:—
Number of plaints, 87.
Issue of ca. sa. summonses, 266.
Business of, 619.
DISTRICT COURT JUDGES:—Civil and Criminal Business before, 225, 304.
DOCKER, MR., DISTRICT COURT JUDGE:—Civil and Criminal Business before, 225, 304.
DOG ACT:—Extension of, 221.
DOGGETT, ALFRED AND BENJAMIN:—Informations by, against publicans in Goulburn, 713.
DOGS:—Importation of, 96.
DOMAIN:—
                                                                                                                                                                                                                                                                                                                                                                                                 Entrance to, from Sir John Young Crescent, 459.
Entrance from Macquarie-street to Botanic Gardens, 477.
DONNELLY, MR. JAMES:—Compensation to, 289, 437.
                                                                                                                                                                                                                                                                                                                                                                                                  DRAINAGE :-
                                                                                                                                                                                                                                                                                                                                                                                                             Of Sydney and Suburbs, 89.
Of Government Establishments, Parramatta, 140, 428, 538, 574.
                                                                                                                                                                                                                                                                                                                                                                                                DRAUGHTSMEN:—
Private work done by, 265.
In Registrar-General's Office, 448, 538.
Insolvency of, in Railway Department, 518.
                              CROWN PROSECUTORS:—Defendi
CROWN STREET:—
Teacher in Public School, 280.
Wooden Pavement, 738.
                             Cudal:—
Bridge, Oakey Creek, 96.
Court-house, 116, 199.
Boundary of, 368.
Post Office, 768.
                                                                                                                                                                                                                                                                                                                                                                                                 Pay of temporary, 746.
Drink and Food:—Adulteration of, 68, 482, 661.
                                                                                                                                                                                                                                                                                                                                                                                              DRINK AND FOOD:—Adulteration of, 68, 482, 66
DUBBO:—
Calf-killing case at, 96, 137.
Public Buildings, 102.

DUCK CREEK:—Bridge, 218, 590s
DULHUNTY, MR. R. G.:—Sheep Inspector, 116.
DULWICH:—Public School, 498.

DUMP CARS:—Particulars respecting, 473, 719.

DUNEEN, ALFRED:—Case of, 412.

DUNGOWAN:—School Buildings, 34.

DUNLOF v. MOORE:—Case of, 29, 329.

DUNN, MR.:—Conditional Purchase of, 254.

DURAL:—
                              CUDGEGONG:—
Cemetery, 19.
Telegraph Office, 29.
CURBAN:—
                                 Road near, 44.

CURRAN, MR.:—Compensation to, 51, 177.

CUSTOM-HOUSE:—Additions to, 31.
                             Custom-house:—Additions to, 31.

Customs:—
Duty on agricultural implements, 171.
Duty on fencing wire, 185.
Statistics, 236.
Duty on tea, 240.
Acetic acid, 269.
Officer in Department, Registrar of Births, Deaths, &c.,
Randwick, 407.
Appointment of Mr. Cloudy, 411.
Applications for employment in Department, 427.
Mode of Computing Stocks in Bond, 485.
Revenue of the Colony, 489.
Mr. L. Buchanan, 490.
CYLINDER MACHINE:—Townshend's, 356.
''DALLAM TOWER':—Immigrants by, 209.
DAMS:—
                                                                                                                                                                                                                                                                                                                                                                                              DURAL:—
Public School, 45.
Road to Hornsby, 555.

DYNAMITE:—Outrages by, 510.

EAST SYDNEY:—Electoral Rolls, 557.

EASTERN CREEK:—Road to Liverpool Road, 550, 641.

EDGINGTON, MR.:—Appointment of, as Member of Commission on Iron Bridges '26, 130, 141.
                                                                                                                                                                                                                                                                                                                                                                                                 EDUCATION :
                                                                                                                                                                                                                                                                                                                                                                                                             DUCATION:—
Removal of Mr. Knopp from Cooma, 8.
Free, 18, 24.
Clerkships in Department of Public Instruction, 19.
Public School Board District No. 36, 19.
School Teachers as Sunday School Teachers, 8, 24, 516,
Public School, Botobolar, 24.
Do Cooyal, 24, 554.
Do Redbank, 25, 532.
Do Keepit, 31.
                              DAMS:—
Construction of, 124.
                                             Nepean, 321.
Return respecting, 733.
```

REFERENCES TO THE VOTES AND PROCEEDINGS, VOL. I—SESSION 1883-4.

```
ESTIONS (continued):—
EDUCATION (continued):—
School Buildings in Bourke-street, 427, 443.
Certificates to School Teachers, 442.
Public School Teacher, Hartley, 452.
Mr. John Hember, 456.
Public School, South Goulburn, 474.
Do Bellinger South, 478.
Scripture Lessons, 482.
Kindergarten School, 482, 497.
Public School, Nambuccra Heads, 489.
Do Dulwich, 498.
Examination of Pupil Teachers, 503.
Appointment of Under Secretary, 510.
Public School, Sally's Flat, 516, 521.
Do Avisford, 516, 536.
Do Wollar, 521, 598.
Do Wilpinjong, 532 (2).
Do Bombria, 532.
Do Menah, 532.
Sweeping allowance to Teachers, 549.
Buildings at Ferndale, Bombowlee, and Tumut Plains, 551.
Public School, Blue Gum Flat, 556.
Expenditure under Parkly
                                                  STIONS (continued):—
EDUCATION (continued):—
Public School, Rylstone, 32, 185.
High School, Mudgee, 32, 161, 549.
Provisional School, Clarke's Creek, 32, 526.
Drill-master, Mudgee Schools, 33.
Public School, Milliwindi, 34.
Do Upper Manilla, 34.
Do Dungowan, 34.
School at Tabrabucca, 39, 545.
Public School, Sawyer's Point, 40.
Do Bayly, 44.
Do Berridale, 45.
Do Dural, 45.
Classification of Inspectors, 46.
Mr. Sladen, School Attendance Officer, 46, 107.
Public School, Parramatta North, 53, 249, 333, 394.
Do Hill End, 57.
Do Tallewang, 57.
School Buildings, Armidale, 59, 260.
Girls School, Quipolly Creek, 60, 177.
Do Munghorn, 63.
Do Pyangle, 63, 185, 526, 645.
Do Cooma, 67.
Do Williamstown, 68.
Inspection of Scholastic Institutions, 68.
Roman Catholic Denominational Schools, 72.
Local-School Boards, 77.
Teachers Good Service Certificates, 78.
Candidates for Training School, Fort-street, 96.
Public School, Uralla, 106.
Mr. G. F. Poole, 107.
Public School, Mittagong, 108, 346.
Do Hillston, 119.
Local School Boards, Narrabri, Walgett, and Coonabarabran, 120.
Evening School, Singleton, 120.
Public School, Harris Park, 196
QUESTIONS (continued) :—
EDUCATION (continued) :-
                                                                                                                                                                                                                                                                                                                                                                                                                                                                                                                                                                                                  QUESTIONS (continued) :-
                                                                                                                                                                                                                                                                                                                                                                                                                                                                                                                                                                                                                                Buildings at Ferndale, Bombowlee, and Tumut Plains
551.

Public School, Blue Gum Flat, 556.

Expenditure under Public Instruction Act, 557.

Religious Instruction in Public Schools, 562, 574.

Grants of Land for Church and School purposes, 565.

Public School, Wee Waa, 574.

Do Manilla, 574.

Do Dingo Creek, 590.

Ex-students of Training School, 616.

Shorthand Writing in High Schools, 616.

Planting School Grounds with trees, 669.

Mr. R. P. Beales, 674.

Public School, Taralga, 691.

Do St. James's, 696.

Do Morlarbein, 715.

Do Wollongong, 742.

Do Hamilton, 746.

Do Barragan, 755.

Teacher at Public School, Round Swamp, 798.

Public School, North Annandale, 798.

Eight-hour System of Labour:

In the Public Service, 65.
                                                  Public School, Mittagong, 108, 346.
Do Hillston, 119.
Local School Boards, Narrabri, Walgett, and Coonabarabran, 120.
Evening School, Singleton, 120.
Public School, Harris Park, 126.
Do Cessnock, 126, 142, 293.
Do Glenmore Road, 129.
Female Students, Hurlstone College, 133, 185, 232, 250, 279, 284, 290, 509.
School Buildings, Cootamundra, 141.
Teacher's Residence, Cassilis, 154.
School Buildings, Carcoar, 155.
Public School, Narrabri, 161, 729.
Messrs. Pitt and Loban, 161.
Assistant School Inspectors, 161.
Public School, Tunnabutta, 167, 322, 531.
Do Teachers, 171.
Do Greenwich Park, 177.
Do Parramatta, 199.
Do Wingham, 209.
Mrs. Bardwell, 209, 221.
Mr. Hardy, Teacher at Darlinghurst, 213
Sanitary condition of Public Schools, 214.
Reading-books used in Public Schools, 217.
Public School, Castle Hill, 231, 254, 284.
High School, Forbes, 232.
Public School, Forbes, 232.
Public School, Brewarrina, 244.
Do Bathurst and Penrith, 249.
Miss Melville, 253.
Standard of efficiency for School Teachers, 255.
Public School, Araluen, 260.
Do Pokolbin, 263.
Mr. Edward Collins, 276.
Teacher in Crown-street Public School, 280, 391.
Classification of Teachers, 299, 585.
Drill-master, Parramatta, 300.
Public School, Smithfield, 303.
Water Supply for Schools in the Gloucester Electorate, 311.
Public School, Alawk's Nest, 312.
Fencing at School, Albury, 312.
                                                                                                                                                                                                                                                                                                                                                                                                                                                                                                                                                                                                                                                          In the Public Service, 65.
On roads, 124.
                                                                                                                                                                                                                                                                                                                                                                                                                                                                                                                                                                                                                                    On roads, 124.

ELBCTORAL:—

Roll for Wellington, 376.

Statistics, 385.

Rolls for East Sydney and Redfern, 557.

Electors in Canterbury, 642.

Polling-place, Sally's Flat, 544, 719.

Braidwood Roll, 741.
                                                                                                                                                                                                                                                                                                                                                                                                                                                                                                                                                                                                                                Braidwood Roll, 741.

EMMAVILLE:—

Water Supply, 300.

Road from, to Deepwater, 715.
Silver mining, 797, 803.

EMU:—Trucks for Station, 264.

ENGINEER CORPS:—Particulars of, 340.

ENGINEER-IN-CHIEF FOR RAILWAYS:—

Duties of, 255.

Alleged disagreement of, with Commissioner, 196, 373.

ENGINEERS:—Certificates to, 473, 621.

ENGINES:—Old Locomotive, 460.

ERYSIPELAS PATIENTS:—In cabs, 367.

EUGOWRA:—Post and Telegraph Office, 243.

EVELEIGH:—

Running-shed, 355.
                                                                                                                                                                                                                                                                                                                                                                                                                                                                                                                                                                                                                                  EVELEIGH:

Running-shed, 355.

Lighting of workshops, 411.

Turn-table and Engine-shed, 482.

EXAMINER OF TITLES:—Work of, 787.

EXECUTIVE COUNCIL:—Vice-President of, 18.

EXPENDITURE OF THE COLONY:—For 1884, 620.

FACTORY ACT:—Introduction of, 682.

FAGAN:—Sheep-stealing case of, 116.

FAGAN AND FEEHILLY:—Cases of, 184.

FAIRFIELD:—
                                                    Water Supply for Schools in the Gloucester Electorate, 311.

Public School, Hawk's Nest, 312.
Fencing at School, Albury, 312.

Public School, near Gerogery, 312, 385, 417.

Do Major's Plain, 329, 463.

Do Rolland's Plains, 340.

Do Bow Bow Creek, 340.

Do Cassilis, 341.

Schools in the Namoi Electorate, 346.

Attendance at Schools, 351, 368.

Working of Compulsory Clause of Act, 356.

Examination of Teachers, 359.

Half-time Schools, Glencoe and Graham's Valley, 374.

Water for Country Schools, 389.

Public School, Mount Hope, 397.

Do Toogong, 417.

Water Supply, Public School, Walgett 421.

School Statistics, 423.

Public School, Tent Hill, 427.
                                                                                                                                                                                                                                                                                                                                                                                                                                                                                                                                                                                                                                FAGAN AND FEEHILLY:—Cases of, 184.

FAIRFIELD:—

Traffic at Station, 95.
Road to Bridge, 107.
Telegraph Office, 265.
Siding at Station, 311.

FAIRLIGHT:—Reserve, 200, 300.

FARLEY:—Road through, 767.
FEDERAL COUNCIL BILL:—Preparation of, 232, 625, 742.
FEDERATION OF THE COLONIES:—Consideration of, 566, 637.
                                                                                                                                                                                                                                                                                                                                                                                                                                                                                                                                                                                                                                  FEEHILLY AND FAGAN:—Cases of, 184.
FEMALE IMMIGRANTS:—Introduction of, 328, 329, 433.
455, 456, 741.
FEMALE PRISONERS:—Alleged intimacy of, with Warders
                                                                                                                                                                                                                                                                                                                                                                                                                                                                                                                                                                                                                                  or others, 96, 318.
Female Refuge:—Holding of, 57.
Fencing:—Bill to deal with, 124.
Ferndale:—School Building, 551.
```

```
QUESTIONS (continued):—
GAOLS (continued):—
Mr. Allen McInnes, 73.
Widow of the late William Boon, 73.
Port Macquarie, 87.
Dubbo calf-killing case, 96.
Case of female prisoner, Darlinghurst, 96, 318.
Case of female prisoner, Tamworth, 96, 318.
Sale of wood, Mudgee, 101, 137.
Pay of acting Gaolers, 116, 207.
Cootamundra, 141.
Visits to Prisoners, Darlinghurst, 166.
Case of Elizabeth Phillips, 168.
Gambling, Darlinghurst, 177.
Travelling allowances to Warders, 265.
Trial Bay, 284.
Walgett, 356.
Wellington, 387.
Juvenile Prisoners, 394, 433.
Employment as Warders in, 427.
Michael Connors, 433.
Charge against Officer, Darlinghurst, 510.
Holidays for Warders, 558.
GANNON's Forest:—Road, 190.
GARDEN ISLAND:—Proposed works at, 64.
GARDEN HILL ESTATE, WOLLONGONG:—Sale of, 562.
GARRETT & M'KENZIE:—Mining leases held by, 253.
GAS:—For Callan Park Lunatic Asylum, 340.
GAS BILL:—Introduction of, 97.
GATES:—On road from Molong to Cudal, 111.
GEOFGE'S RIVER:—Bridge at Liverpool, 574.
GEORGE-STREET:—Purchase of land in, by Government, 126, 129, 150, 241.
GEORGE-STREET WEST:—Wooden pavement in, 141, 297, 442, 637.
GERMANTON:—Road to Jingellic, 753.
QUESTIONS (continued):—
FERNMOUNT:—Punt, 102.
FERRETS:—Purchased by the Government, 375.
                                   FERRIES :-
                                                   Tolls on, 68
                                              Tolls on, 68.
Bridge to North Shore, 102.
Steam to North Shore, 102, 270, 308, 468.
Steam, 270, 276.
Return of cost of, 312.
TELD OF MARS COMMON:—
Cutting of timber on, 40.
Conditional Mineral Purchases, 797.
                                   FINANCE :
                                                     Three millions Loan, 7, 34, 43, 133, 185
Quarterly returns of Colonial Banks, 7.
Financial Statement, 17.
                                                  Three million surplus, 17.
Three million surplus, 17.
State of Government Banking Account, 96, 102, 707.
Surplus Revenue Account, 117, 260, 616, 681, 714.
Loan on London Market, 134.
Returns for Financial Debate, 240, 241.
Consolidated Revenue and Trust Fund Accounts, 260,
                                   269.
Report of Budget Speech to England, 284.
Two millions loan, 502.
Treasurer's Advance Account, 585.
Expenditure for 1884, 620.
Position of the Colony, 637, 645 (2).
Supply Bill, 652.
Issue of Funded Stock, 678.
Interest on Loans, 682.
FINGER-POSTS:—Erection of, 538, 561.
FIRE BRIGADES:—
                              FINGER-POSTS:—Erection of, 538, 561.

FIRE BRIGADES:—
Appointment of Superintendent, 291.
Regulations, 619.
Contributions under, 583.
Steam engines for, 703.
Arrangements for the preservation of life, 738.
Apparatus imported by Mr. T. J. Bown, 775.
Mr. Bear, 787.
FISHERIES ACT:—
Extension of provisions of, 150.
Assistant Inspector, 519.
Regulations, 787.
FISH RIVER CAVES:—Change of name of, 532.
FITZ ROY IRON BRIDGE:—Opening of, 313.
FLAGSTAFF HILL:—Hospital, 53:
FLOGGING OF CRIMINALS:—
By Warders, 19.
Cat-o'-nine tails for, 33.
FLOODING OF PROPERTY:—
At Wentworth Park, 527.
Lincoln Crescent, 545, 682.
FLYING FOXES:—Bill to eradicate, 17.
FOOD AND DRINK:—Adulteration of, 68, 482, 661.
FOOTPATHS:—Fines for loitering on, 432.
FORBES:—
Post and Telegraph Office, 34, 232, 438.
                                     FIRE BRIGADES:
                                                                                                                                                                                                                                                                                                                                                                                                                                                                                                                      442, 637.
Germanton:—Road to Jingellic, 753.
                                                                                                                                                                                                                                                                                                                                                                                                                                                                                                                    GERMANION .—Itself to Congress of Change of Change of Change of Change of Change of Change of Change of Change of Change of Change of Change of Change of Change of Change of Change of Change of Change of Change of Change of Change of Change of Change of Change of Change of Change of Change of Change of Change of Change of Change of Change of Change of Change of Change of Change of Change of Change of Change of Change of Change of Change of Change of Change of Change of Change of Change of Change of Change of Change of Change of Change of Change of Change of Change of Change of Change of Change of Change of Change of Change of Change of Change of Change of Change of Change of Change of Change of Change of Change of Change of Change of Change of Change of Change of Change of Change of Change of Change of Change of Change of Change of Change of Change of Change of Change of Change of Change of Change of Change of Change of Change of Change of Change of Change of Change of Change of Change of Change of Change of Change of Change of Change of Change of Change of Change of Change of Change of Change of Change of Change of Change of Change of Change of Change of Change of Change of Change of Change of Change of Change of Change of Change of Change of Change of Change of Change of Change of Change of Change of Change of Change of Change of Change of Change of Change of Change of Change of Change of Change of Change of Change of Change of Change of Change of Change of Change of Change of Change of Change of Change of Change of Change of Change of Change of Change of Change of Change of Change of Change of Change of Change of Change of Change of Change of Change of Change of Change of Change of Change of Change of Change of Change of Change of Change of Change of Change of Change of Change of Change of Change of Change of Change of Change of Change of Change of Change of Change of Change of Change of Change of Change of Change of Change of Change of Change of Change of Change of Change of Change of Change of Change of Ch
                                                                                                                                                                                                                                                                                                                                                                                                                                                                                                                   Public School near, 312, 385, 417.

GIRILAMBONE:—
Tank, 97, 146, 168.
Railway, 98, 146.

GLADESVILLE HOSPITAL:—
Rations at, 526.
The case of Fryer, 798.
GLADSTONE:—Court-house, 102, 236, 498.
GLEBE:—Tramway, 243.
GLEBE ISLAND:—
Abattoirs, 25, 59, 566, 746.
Bridge, 162.
Landing cattle, 755.
GLENCOE:—Half-time School, 374.
GLEN INNES:—
Gaol, 30, 318, 550, 641, 714.
                                                                                                                                                                                                                                                                                                                                                                                                                                                                                                                      GLEN INNES:—
Gaol, 30, 318, 550, 641, 714.
Railway, 210, 362, 467, 550, 634.
Water Supply, 300.
Railway Crossing at Store-street, 339.
Approaches to Hawes-street, 339.
Trucking Yards, 493.
Traffic at Station, 713, 755, 775.
GLENMORE RÖAD:—Public School, 129.
GOLD-FIELDS:—Appletree Flat, 51.
GOOD SAMARITAN CONVENT:—Holding of, 57.
GORE'S HILL:—Reserve, 557.
GOULBURN:—
                                                       ORBES:—
Post and Telegraph Office, 34, 232, 438.
Circuit Court, 142.
Wilcannia Railway, 221, 260.
High School, 232.
                                     High School, 232.
Boat, 619.
Small-pox at, 652.
Fortifications:—
Instruction in building, 33.
Newcastle, 117.
Forster:—Land business, 498.
Fort-street Training School:—Examination of candidates, 96.
Frazer, The Hon. John:—Applications for land by, 715.
Free Public Library:—Transfer of Periodicals, 362.
French Criminals:—From New Caledonia, 250, 486.
Frenchman:—Case of, tried at the Water Police Court, 699.
                                                                                                                                                                                                                                                                                                                                                                                                                                                                                                                         GOULBURN:—Court-house, 24.
Water Supply, 502, 590.
Railway Crossings, 577.
GOULBURN-STREET:—Opening of, 34, 780.
                                                                                                                                                                                                                                                                                                                                                                                                                                                                                                                      Government:—
Banking Account, State of, 96, 102, 707:
Business after 7 o'clock on Tuesday, 126.
Do on Tuesdays and Fridays, 367.
Coal supplied to Departments, 200.
Drainage of Establishments, Parramatta, 140, 428, 538.
Property resumed in Elizabeth, Market, and Castlereagh Streets, 412.
Drainage of Establishments at Parramatta, 428.
Advertisements, 254, 536.
Employment of labour by contractors, 593.
Officials, Service of Process on, 645.
Governor:—Residence of, at Sutton Forest, 45, 557.
Govern's Leaf:—
Road to, 490.
                                                                                          699.
                                          FRIDAYS:—Government Business on, 367.
FRIENDLY SOCIETIES:—
Introduction of Bill, 68, 527, 677.
                                        Cost of Commission, 591.
FRUIT TRUCKS:—From Parramatta, 318.
FRYER:—The case of, 798.
FUNDED STOCK:—Issue of, 678.
GALATHERA:—Tanks, 71.
                                           GAOLS :-
                                                        AOLS:—
Release of female prisoners, 19.
Flogging.of criminals by Warders, 19.
Gaoler's residence, Mudgee, 25, 189, 554.
Glen Innes, 30, 318, 550, 641, 714.
Cat-o'-nine tails, 33.
Prison labour, Mudgee, 40, 95, 101, 119, 133, 213, 289.
Saddles made in, 44, 516.
Separate cells for prisoners, 51.
Dietary allowance, 52.
                                                                                                                                                                                                                                                                                                                                                                                                                                                                                                                                           Road to, 490.
Guard Rails at, 490.
                                                                                                                                                                                                                                                                                                                                                                                                                                                                                                                            GRAFTON:
                                                                                                                                                                                                                                                                                                                                                                                                                                                                                                                         Graffon:—
Railway trial survey to Morpeth, 32, 125, 642, 673.
Road to Armidale, 602:
And Inverell Road, 745.
Graham's Valley:—Half-time School, 374.
                                                                                                                                                         1235-
```

Q

```
QUESTIONS (continued):—
Grants of Land:—For Church and School purposes, 565.
Gray, Mr. Samuel:—Selections of, 58.
                                                                                                                                                                                                                                     QUESTIONS (continued): HILL END (continued):
                                                                                                                                                                                                                                                    And Turon Road, 536.
Road, 557.
HILLSTON:—Public School, 119.
            Gray, Mr. Samuel:—Selections of, 58.
Granville:—
Railway Station, 218, 235, 254.
Police Protection, 269.
Water Supply, 303, 318.
Greg Greg:—Bridge, 145.
Green Gully:—Post Office, 544.
Green, Mr.:—Road through property of, 555.
Greenwich Park:—Public School, 177.
Greenell:—Water Supply, 311.
Greta:—
                                                                                                                                                                                                                                                     HOLIDAYS :-
                                                                                                                                                                                                                                                    Parramatta, 167.
Christmas, 184.
Public, 467.
HOLMAN & PAYNE:—Mining case of, 617.
HOLMOYD, MR.:—
                                                                                                                                                                                                                                                   Attendance of, at office, 279.
Retirement of, 498.
Action of, in the Hutchinson Estate, 591.
HOMEBUSH:—
                      Waiting-room at Station, 327.
Road to Cessnock, 517.
Petty Debts Court, 597, 677.
Court House, 681, 707.
                                                                                                                                                                                                                                                   HOMEBUSH:—
Resumption of Land at, by the Government, 428.
Railway platform at, 485, 546.
Station, 502, 783.
Reclamation of land in Bay, 561.
Cattle sent to Dubbo, 765.
Supply of liquor to navvies on Waratah extension, 771.
HORSE-BOXES:—Attached to express trains to Melbourne, 102.
            Court House, 661, 701.

Gulgong:—
Show-ground, 20.
Crown Lands Office, 32, 536.
Water supply, 51.
Common, 112.
Gun-boats:—Order for, in England, 7.
                                                                                                                                                                                                                                                                   102
                                                                                                                                                                                                                                                    HOSPITAL:-
                                                                                                                                                                                                                                                           OSPITAL:—
Mudgee, 44, 334.
Lock, 53, 60.
Flagstaff Hill, 53.
Molong, 72.
Prince Alfred, 139, 516.
Attendants on Lunatics, 284, 300.
Accommodation in the City, 441, 516, 720.
Gladesville, 526
                     UNDAGAI :—
Railway to Tumut, 527.
Repairs, to Road, 551.
Railway Station, 573.
Railway from Cootamundra, 681.
              GUNNEDAH :
             GUNNEDAH:—
Tanks between and Coonabarabran, 72.
Road to Barraba, 79.
Railway to Narrabri, 240.
GUNNERY:—Instruction in, 33.
GUNPOWDER:—
Storage of, 177.
Sale of, at Shoalhaven, 622, 645.
                                                                                                                                                                                                                                                            Gladesville, 526.
Macquarie-street, 620.
                                                                                                                                                                                                                                                   Mucquarie-street, 020.

HUDSON BROTHERS:—Keeping of permanent-way by, 90.

HUGHES, WILLIAM:—Retirement of, from the Police, 46.

HULME, MR.: Salary of, 171.

HUNGERFORD, MR.:—Case against, by John M'Donald,
            Solage of, 177.

Sale of, at Shoalhaven, 622, 645.

GYRAH:—

Traffic at Station, 713.
Road to Inverell, 745.
Survey of, 755.

HACKS, JAMES:—Conditional Purchase of, 150.

HALL, MR.:—Road through conditional purchases of, 264, 346, 589.

HALL, JAMES:—The case of, 730.

HAMILTON:—Public School, 746.

HAMMOND:—Smallpox patient, 720 (2)

HANDER, JOHN:—

Conditional purchase of, 29.
Grant of road to, 536.

HANSARD:—Particulars respecting, S2, 130, 304, 555, 566, 578, 598, 651.

HARBOURS AND RIVERS DEPARTMENT:—Expenditure on Public Works in, 334.

HARBOUR IMPROVEMENTS:—Mr. Oscar Schultz's Scheme, 794.
                                                                                                                                                                                                                                                                            260.
                                                                                                                                                                                                                                                    HUNTER RIVER:—Protection of banks, 68, 497.
                                                                                                                                                                                                                                                  HUNTER RIVER:—Protection of banks, 68, 497.

HUNTER, THE:—

Roads in the Electorate of, 119.

Water Supply, 515, 537, 630.

HUNTLEY:—Siding at Station, 361.

HURLSTONE COLLEGE:—Female Students, 133, 185, 232, 250, 279, 284, 290, 509.

HYNDES'S GRANT:—Resumption of, for Park, 621.
                                                                                                                                                                                                                                                   ILFORD :-
                                                                                                                                                                                                                                                   Telegraph Office, 29.
Public Well, 64.
ILLAWARRA:—
                                                                                                                                                                                                                                                           Contracts for Railway, 8, 90, 97, 98, 156, 327, 345, 347, 375, 437.
                                                                                                                                                                                                                                                            Volunteers, 442.
                                                                                                                                                                                                                                                  Volunteers, 442.

IMMIGRATION:—
Papers on, 162.
Contract with Orient Steam Company, 167.
Immigrants by "Dallam Tower," 209.
Female Immigrants, 328, 329, 433, 455, 456, 741.
Assisted Immigrants, 346, 477, 482, 486, 516.
Immigrants by "Warwick," 361.
Deposits, 597.

Arrangements for despetabling from London, 606.
                                     794.
             HARBOUR MASTER:—Newcastle, 746.
HARDY, Mr.:—Public School Teacher, 213.
HARBAVES:—
            Hargraves:—
Gold-mining Leases, 387.
Common, 557.

Harris Park:—
Post and Telegraph Office, 126, 199.
Public School, 126, 199.
Bridge and Platform, 199, 318, 783.
Road to Railway Platform, 669.
Harrley:—Public School Teacher, 452
Harrley Vale:—Police Protection, 527.
Hatfield, Constable:—Case of, 149.
Havilah:—Roads at, 297.
Hawes-street, Glen Innes:—Approaches to, 339.
Hawkesbury River:—
Oyster Fisheries, 125.
Bridge, 630.
                                                                                                                                                                                                                                                   Arrangements for despatching from London, 696.
INFIRMARY:—Macquarie-street, 620.
INQUEST ON FIRE:—At Neaves's store, 112.
                                                                                                                                                                                                                                                    INSOLVENCY
                                                                                                                                                                                                                                                          Estate of the late Mr. Sempill, 68, 393.
Examination of accounts of Official Assignees, 89.
Mr. F. D. Miller, and Mr. Sandeman, 184, 467 517,

545.
                                                                                                                                                                                                                                                  o45.
Estate of the late James M'Nab, 279.
Claim of Mr. Watman, 397.
Of Draughtsman in Railway Department, 518.
INSPECTOR :—Of Scholastic Institutions, 68.
INSPECTOR OF STOCK:—
Appointment of 115.
             Bridge, 630.
HAWK'S NEST:—Public School, 312.
          Hawk's Nest:—Public School, 312.

Hay:—Railway to, 166.

Headland:—Railway accident to, at Bathurst, 321.

Heads of Departments:—Communication of, with Mémbers, 681.

Heathcote:—Reserve in parish of, 90.

Hember, Mr. John:—Salary claimed by, 456.

Hexham:—Waiting-room, 67, 783.

Hibble, Mr.:—Employment of, at Little Bay Sanatorium, 125.

"Highmoor":—Treatment of Seamen on the, 88.

High Schools (See "Education.")

High Street:—Penrith, 550.

Hill End:—

Water Supply, 51.

Public School, 57.

Mail between, and Mudgee, 265.

Jurors Fees, 293.

Postal Service, 521.
                                                                                                                                                                                                                                                   Appointment of, 115.
Mr. R. G. Dulhunty, 116.
INVENTIONS:—Letters of Registration of, 88, 346.
                                                                                                                                                                                                                                                Inventions:—Letters of Registration of, 88, 346.

Inverell:—
Railway, 31, 65.
Court-house, 485 (2).
And Grafton Road, 745.
And Gyrah Road, 745.
Railway traffic, 755, 775.

ITALIAN SHIP OF WAR, "CARRACCIOLA":—Legal proceedings against Officers of, 78.

JAMEEROO:—Borings in Swamp, 616.

JENOLAN:—Caves at, 532.

JERILDERIE:—Railway to Deniliquin, 537, 598.

JINDALEE:—
                                                                                                                                                                                                                                                   JINDALEE:
                                                                                                                                                                                                                                                           Road to Cullinga, 141.
                                                                                                                                                                                                                                                           Bridge, 141.
```

### REFERENCES TO THE VOTES AND PROCEEDINGS, VOL. 1—SESSION 1883-4.

Q

```
QUESTIONS (continued) :-
                                                                                                                                                                                                                                                   QUESTIONS (continued) :-
                                                                                                                                                                                                                                                                   LICENSING BENCH:
Deniliquin, 33.
Macleay River, 243.
Lismore, 545.
Ryde, 608.
LICENSING ACT:
Consideration
                 JINDERA:
                JINDERA:—
Telegraph Office, 312.
'Cutting away Gap, 463.
JOACHIM FAMILY:—Position of, 367.
JOHNSTON'S CREEK:—Bridge, 236, 375.
JOHNSTON, MR. THOMAS, J.P.;—Conviction for assault, 729
                                                                                                                                                                                                                                                                            Convictions under, at Parramatta, 264.
Convictions under, at Parramatta, 264.
Quarterly meeting, 374, 388.
Working of, 388.
Breaches of, 482.
Prohibitions under, 519.
Amendment of, 538.
Mr. Orlando, 555.
Police Parouts on the Court under, 658.
                 JONES, JEREMIAH: —The case of, 149.
JONES, RAILWAY GUARD: —Family of, 703.
JOURNALS OF LEGISLATIVE COUNCIL: —Cost of, 556, 583,
                 JUNEE :-
                 Railway to Albury, 141.
Cemetery, 290.
Public School, 240, 329.
JURORS FEES:—Payment of, at Hill End, 293.
JUVENILE CRIMINALS:—
                                                                                                                                                                                                                                                                               Police Reports on the Court under, 658.
                                                                                                                                                                                                                                                                     LICENSES :-
                                                                                                                                                                                                                                                                               Renewal of, 355, 447.
                 Reformatory for, 53, 433.
Separation of, 394.
KAROOMBA:—Selections on, 432.
KATOOMBA:—Chief Weigher at Mine, 183.
KEEPIT:—Public School, 31.
KEMPSEY:—
                                                                                                                                                                                                                                                                     Tobacco, 452.

Lincoln Crescent:—Flooding of, 545, 682, 707.

Lismore:—Magistrates, 545, 617, 625.

List, Mr.:—Certificate to, for land at Lane Cove, 673.

Lithgow:—Water Supply, 734.

Little Bay:—Sanatorium, 125.
                          Police quarters, 77, 236.
Post and Telegraph Office, 102, 236.
                                                                                                                                                                                                                                                                     LIVERPOOL:—
Court-house, 45.
                Post and Telegraph Office, 102, 230.

Kiama:—
Volunteers, 442.
Post Office clock, 478.

Kiandra:—Police Station, 160.

Kindergarten School:—Continuance of, 482, 497.

Kinkead & Cooke, Messes:—Appointments of, to the Commission of the Peace, 142.

Knopp, Mr.:—Removal of, as teacher from Cooma, 8.

Kogarah Road:—Expenditure on, 490.

Labour:—Employment of, by Government Contractors, 593.
                                                                                                                                                                                                                                                                     Railway, 218.

Police Magistrate, 333, 591.

LIVERPOOL PLAINS DISTRICT:—Crown Lands in, 71.

LIVERPOOL-STREET:—Land at corner of, 303, 451.
                                                                                                                                                                                                                                                                               Special trains for, in the Colony, in 1882 and 1883, 244. Boards, 424.
                                                                                                                                                                                                                                                                      Conveyance of, by Railway, 517.
Loans (See "Finance.")
                                                                                                                                                                                                                                                                     LOBAN, MR.:—Promotion of, 161.
LOBAN, MR. J. L.:—Application of, to mine under
Roads in the Mudgee district, 557.
LOCAL GOVERNMENT BILL:—Introduction of, 412, 652,
                  593.

LACHLAN RIVER:—Weir across, 26, 391.

LACKEY, Mr.:—Appointment of, 78.

LAHY, MATTHEW:—The case of, 347.

LAKE MACQUARIE:—
                                                                                                                                                                                                                                                                      LOCAL OPTION:—Number of Public Houses, 431. LOCK HOSPITAL:—Miller's Point, 53, 60.
                  LAKE MACQUARIE:—
Amount expended on, 52.
Bridge, 276.
LAND AGENTS:—
Molong, 255, 308, 585.
Certificates obtained by, 412.
Information obtained by, 464.
Posles 508
                                                                                                                                                                                                                                                                     LOCK HOSPITAL:—Wither S 1 one, 55, 55.

LOCKUP:—
Manilla, 33.

Bowral, 82.

LOITERING ON FOOT-PATHS:—Fines for, 432.

LORD HOWE ISLAND:—Communication with, 153.

LORD, THE HON. GEORGE:—Application for land by, 67,
                  Information oddlined by, Parkes, 598.

LAND BILL:—Provisions of, 58.

LAND BOILERS INSPECTION BILL:—Passing of, 720.

LAND INQUIRY COMMISSION:—Fees to, 714.

LAND IN GEORGE AND PITT STREETS:—Purchase of by Government, 126, 129.
                                                                                                                                                                                                                                                                       715.
LUDDINGTON, JOSEPH:—Tender for Post Office, Scone, 97.
LUNATIC ASYLUMS:—
Detention of Lunatics, 63.
Attendants at, 284, 300.
Gas, Callan Park, 340.
MACLEAY AND HASTINGS:—Public Expenditure in Electorates of, 308.
MACHAN RYPER : Licensing Court 242
                   Government, 126, 128.

LAND OFFICE:—
Oberon, 57.
Armidale, 115.
Forster and Wallamba River, 498.
                                                                                                                                                                                                                                                                       torates of, 308.

Macleau River:—Licensing Court, 243.

M'Caughey, Mr.:—Travelling sheep by, 311.

M'Donald, Barney:—The case of, 345.

M'Donald, John:—Conditional purchase of, 751.

M'Donough, Mr.:—Compensation to, 51, 177.

M'Elroy, James:—Case of, 490.

M'Grath, James:—Case of, 391.

M'Gregor, Mr.:—Sum for widow of, 77.

M'Innes, Mr. Allen:—Retiring allowance as Warder, 73.

M'Kenyle & Garrett:—Mining Leases held by 253.
                   Forster and Wallamba River, 498.

Land resumed:
For road purposes, 17, 780.
At Waterloo and Botany, 23.
For Railway purposes, Armidale, 137.

Land Surveying:—Cost of, 154.

Land:—At corner of Liverpool and Thomson Streets, 303 451.

Land and Property:—Returns for Financial Debate, 240, 241.

Lands Department:—
Working expenses of, 7.
Appointment of Mr. Robertson, 89.

Land Titles Office:—
Salary to Officer in, 407.
Work in, 517, 538, 746.

Lane Cove:—Roads, 537.

Lavender Bay:—Baths, 362.

Lawson:—
                                                                                                                                                                                                                                                                      M'Innes, Mr. Allen:—Retiring allowance as wards
73.

M'Kenzie & Garrett:—Mining Leases held by, 253.

M'Laurin, James:—Pre-leases held by, 116.

M'Mahon Shaft:—Tambaroora, 119.

M'Nab, James:—Estate of, 279.

Magistrates:—
Rylstone, 39, 557.
Police, 39, 46, 91, 141, 333, 347, 359, 434.

Wee Waa, 381.

Mount Hope, 401, 459.
Lismore, 545, 617, 625.
Queanbeyan, 565.

Walgett, 565.
Ryde, Parramatta, and Liverpool, 333, 591.

Wollongong, 593.

Mr. Brougham, Bingera. 703.

Mails (See "Postal.")

Mail Steamers:—Chinese labour on, 775.

Maitland, Joseph:—Claim of 334, 347, 360.

Maitland:—
Second plotform at Station, 408
                     Telegraph operator for, 447.
Dedication of Land at, 729.
Crown Lands Sale, 779.
                   Crown Lands Sale, 779.

Crown Lands Sale, 779.

Lectures:—

At University, 59, 279.

University Evening, 59.

Sunday, in Theatres, 532, 615.

Legislative Assembly:—Salaries, printing, and binding of Department, 556, 584.

Legislative Council:—Salaries, printing, and binding of Department, 556, 583.

Leprosy:—Quarantining of vessels having had infected persons on board, 115.

Letter-Carriers:—Free travelling of, 447.

Libel Law:—Introduction of Bill, 81.

Liberty and Bedford Streets:—Connection of, 161.

Library, Free:—Transfer of Periodicals, 362.

Licensed Surveyors:—Fees of, 166.
                                                                                                                                                                                                                                                                          MAITLAND:
                                                                                                                                                                                                                                                                         MATHAND:—
Second platform at Station, 408.
Roads under Council, 550.
MAJOR'S PLAIN:—Public School, 329, 463.
MANDURAMA:—Roads near, 235, 293.
MANDURAMA:—Roads near, 235, 293.
                                                                                                                                                                                                                                                                         Manildra:—
Trial Survey to Canowindra, 72.
Survey and design of, 308.
```

#### REFERENCES TO THE VOTES AND PROCEEDINGS, VOL. 1--SESSION 1883-4.

Q QUESTIONS (continued):--MANILDRA (continued):-QUESTIONS (continued) :-Molong:—
Hospital, 72.
Road to Boree, 218.
Crown Lands Agent, 255, 308, 585.
Land Agent 255, 308.
And Parkes Road, 263, 469.
Railway to Manildra, 312, 360, 443, 526.
Railway station, 591.
Land for Railway purposes, 734.
Molonglo:—Copper leases at, 245.
Moore, Mr. J. D.:—Suspension of, as Teacher, at Junee, 240, 329.
Moore, Mr.:—Case of, before Mr. Marsh, 29, 329.
Moore, Mr.:—Case of, before Mr. Marsh, 29, 329.
Moore, Mr.:—Railway to Grafton, 32, 125, 642, 673.
Morris & Ranken:—Sums paid to, 19.
Morris, Lieutenant:—Appointment of, in the Artillery, 18.
Morris, Mr. William:—Petition to the Governor, 329, 456.
Morris, Mr.:—Appointment of, in the Attorney-Gene-MOLONG Land sale, 616, 783.

MANILLA:—
Court-house and Lockup, 33.
Public School, 574. Public School, 574.

Manly:—
Reserve, 177, 300.
Reserve at Fairlight, 200, 300.
Water Frontage, 300.

Mara, Patrick:—Compensation to, 437.
Marrickville:—Tramway, 102.
Marsh, James:—Conditional purchase of, 527.
Marsupials:—Destruction of, 81, 428.
Martin, Mr. G. J.:—Appointment of, as Clerk of Petty Sessions, 517.

Masonic Hall:—As a Police Court, 317.
Master In Equity:—
Attendance of at office, 279.
Retirement of, 498.
Action of in the Hutchinson Estate, 591.
May & Vaughn:—Contract of, 184.
Meat at Glebe Island:—Sale of, 566.
Mechanics Institute:—Walgett, 125.
Melville, Miss:—Appointment of, as Teacher, 253.
Memagong Station:—Conditional Purchases on, 574, 633.
Members:—Communication of with Heads of Departments, 681.
Menah:—Public School, 532.
Meroo Creek:—Bridge, 33, 544.
Merrendee:—Cemetery, 549.
Merrendee:—Cemetery, 549.
Merrendee:—Court House, 159, 341.
Metropolitan District Court:—Issue of ca. sa. summonses, 266.
Middle Harbour:—Bridge, 794. MORRIS, MR.:—Appointment of, in the Attorney-General's Department, 598.

MORROW, MISS:—Salary of, as Teacher, 263.

MOTHER-OF-DUCKS:—Railway to, 115. MOTHER-OF-DUCKS:—Railway to, 115.

MOUNT HOPE:—
Public School, 397.
Resident Magistrate, 401, 459.
Telegraph Line to Euabalong, 401.
Court-house, 401.
Diamond Drill, 455.
Tanks and Reservoirs, 455.
Town Common, 455.

MOUNT STROMLOW:—North Shore, 249, 793.
MOUNT VICTORIA:—
Police Protection, 527.
Refreshment room, 704.
MUDGEE:— METROPOLITAN DISTRICT COURT:—Issue of ca. sa. s monses, 266.

MIDDLE HARBOUR:—Bridge, 794.

MIDDLE HEAD:—Encampments at, 455.

MILITARY (See "ARTILLERY.")

MILLER, MR.:—Salary of, 171.

MILLER, MR. F. D.:—Claim of to dividend, 184.

MILLGATE, G. F.:—

Conditional Purchase of, 168.

Case against the Hon. John Smith, 347.

MILLING COMPANY'S SIDING:—Spring Grove, 111.

MILLIWINDI:—Public School, 34.

MILLIWINDE:—Railway Station, 490, 597, 687, 767.

MINING:— Refreshment room, 704.

MUDGEE:—
Post and Telegraph Office, 19.
Cemetery, 20, 334, 554.
Mail services in District, 24, 185, 265, 652.
Gaoler's residence, 25, 189, 554.
Letter-carrier, 25, 549.
Court-house, 29.
Public works in Electorate, 29, 112.
High School, 32, 161, 549.
Drill-master for Schools, 33.
Prison labour in gaol, 40, 95, 119, 133, 213, 289.
Saddles made in gaol, 44.
Hospital, 44, 433.
Stock road to station, 44, 645.
Water supply, 51, 544.
Assistant Clerk of Petty Sessions, 51, 290, 527.
Road between, and Wollar, 63.
Sale of wood in gaol, 101, 137.
Directors under Pastures and Stock Act, 199.
Railway, 204.
Subsidy to Pastures and Stock Society, 321.
Roads and Bridges, 361
Roads in Electorate, 521, 522.
Approaches to terminus, 532.
Common, 536.
Railway to Gulgong, 557.
Special railway carriage from, 713.
MULBRING CREEK:—Bridge, 327, 621.
MULLION CREEK RAILWAY STATION:—Road from Ophir to, 767.
MUNDAWADDERA RUN:—Ringbarking on, 360. MINING:—
Amendment of Laws, 17. Amendment of Laws, 17.
Purchase of boring-machine at Gunnedah, 23, 126.
Inspection of mineral leases, 30.
Diamond drill, 32, 333.
Reserve, Vegetable Creek, 39, 140, 407, 437.
Amended Act, 43.
On private property, 43.
Cheshire and Knoblanche's lease of copper-mine, 44.
Mr. Stuart's mineral conditional purchases, 52, 58, 125, 167, 646, 653, 685.
Mr. Gray's mineral conditional purchases, 58. 167, 646, 653, 685.
Mr. Gray's mineral conditional purchases, 58.
Mineral leases, 63.
Establishment of Mining Schools, 67.
Colliery Inspector for Southern District, 81.
Mr. Argent, Department of Mines, 90.
Mr. Pitman, Chief Mining Surveyor, 91.
Appointment of Mr. Myring, 97.
M'Mahon shaft, Tambaroora, 119.
Schools, 154. Appointment of Mr. Myring, 97.

M'Mahon shaft, Tambaroora, 119.
Schools, 154.
Katoomba Mine, 183.
Trial shafts, Murray Hut, 231.
Copper leases at Molonglo, 245.
Leases held by Messrs. Garrett and M'Kenzie, 253.
Report on Mines Department, 290.
Leases, Vegetable Creek, 339.
Leases at Hargraves, 387.
Regulations, 470.
Returns of Mineral Leases, 502.
Mining for Coal under Maitland Road, 516.
Mineral Conditional Purchases, 556.
Mr. J. L. Loban, 557.
The case of Holman and Payne, 617.
Under public roads, 619.
Miners rights, Silverton, 695.
Registrars, Silverton, 729.
On Botanical Garden's Reserve, Newcastle, 734, 746.
Silver Mining, Emmaville, 797, 803.
Mineral Purchases on Field of Mars Common and St.
Leonards, 797.
MISSENDEN ROAD AND BLIGH-STREET:—Formation of,
236.
MINCHELL. MR.—Appointment of in Works Depart. to, 767.

MUNDAWADDERA RUN:—Ringbarking on, 360.

MUNGHORN:—Public School, 63.

MUNICIPALITIES:— MUNICIPALITIES:—

Planting trees in, 47.
Revenue of, 47, 142, 270.
Endowment of, 231, 519.
Ratable property, 241.

MURRAY HUT:—
Trial shafts, 231.
Tank, 231.
Well, 289. Well, 289.

MURRAY, MR., DISTRICT COURT JUDGE:—Civil and Criminal business before, 225, 304.

MURRAY, JOHN AMBROSE:—Case of, 544.

MURRUMBURRAH:—Resumption of land for police purposes, 265.
MUSWELLBROOK: Muswellbrook:—
Trial survey to Cassilis, 30.
Post and Telegraph Office, 140.
Railway to Merriwa, 308.

Myring, Mr. Thomas D.:—Appointment to Mining Department, 97.

Nambucca Heads:—Public School, 489.

Namol Electorate:—Schools in, 346. MISSENDEN KOAD AND BLIGH-STREET:—236.
MITCHELL, Mr.:—Appointment of, in ment, 398.
MITTAGONG:—Public School, 108, 346.
MODEL FARMS:—Establishment of, 793. Mr. :-Appointment of, in Works Depart-

#### REFERENCES TO THE VOTES AND PROCEEDINGS, VOL. 1—SESSION 1883-4.

Q

```
QUESTIONS (continued) :-
                                                                                                                                                                                                                                                                                   QUESTIONS (continued) :--
                NARRABRI:—
Local School Board, 120.
Railway Station, 159.
Public School, 161, 729.
Court House, 166, 423, 729.
Streets, 166.
Railway Reserve, 195.
Railway, 226, 423.
By-laws of Council, 359, 470.
Postage and Telegrams to, 474.
Common, 501, 621.
Railway Survey to Walgett, 589.
Trucking yards, 751.
Railway to Walgett, 756.
NARRANDERA:—Railway Bridge, 25.
NATHAN, LIEUTENANT:—Application for Police Appointment, 146, 150, 162, 321.
NEAVES'S STORE:—Inquest on fire at, 112.
NEPEAN:—
                                                                                                                                                                                                                                                                                                               RANGE:—
Railway to Forbes, 33, 375, 767, 797.
Railway to Molong, 72, 168, 204, 522.
Railway Station, 124, 687, 734, 767.
Distance to Forbes, 255.
                            Local School Board, 120.
                                                                                                                                                                                                                                                                                                     Railway Goods Shed, 437.
Assistant Station-master, 442.
Land for Railway purposes, 734.
Railway Buildings between Orange and Molong, 766.
ORIENT COMPANY:—
Postal contract with, 53.
                                                                                                                                                                                                                                                                                                    Postal contract with, 53.
Pilot and harbour dues paid by, 59.
Immigration Contract with, 167.
Oriental Interpreter:—Efficiency of, 373.
Oriando, Mr.:—Convictions obtained by, under Licensing Act, 555.
Orphan Schools:—
Parramatta, 97, 159, 263.
Randwick, 88, 162.
Removal of children from Benevolent Asylum to, 578.
Orphan School Creek:—
                 Neaves's Store:—Inquest on fire at, 112.

Nefean:—
Waterworks, 52, 341, 362.
Dam, 321.
Piles in river, 335.

Neutral Bay:—
Wharf, 134.
Alienation of land near, 704.

Nevertire:—Railway Traffic, 140.

New Caledonia:—French criminals from, 250, 486.

Newcastle:—
                                                                                                                                                                                                                                                                                                       ORPHAN SCHOOL CREEK:—
Bridge, 584.
OUTRAGES:—By dynamite, 510.
                                                                                                                                                                                                                                                                                                       OWEN, LIEUTENANT:—Appointment of, 555.
OYSTERS:—
                                                                                                                                                                                                                                                                                                                Hawkesbury River Fisheries, 125.
Culture, 381.
                 New Caledonia:—French criminals from, 250, 486.

Newcastle:—
Wharf, 30.
Shipping seamen at, 45.
Fortifications, 117.
Coroner, 367.
Railway paymaster, 544.
Mail train, 593.
Harbour, 669.
Mail train, 699.
Mining on Botanical Gardens Reserve, 734, 746.
Deputy Harbour Master's residence, 746.

New Guinea:—Exploration of, and Steam Launch
"Neva," 607.

New South Head Road:—Post and Telegraph Office, 270.

Newspapers:—
                                                                                                                                                                                                                                                                                                    Culture, 381.
Dredging Port Hacking, 397.
Assistant Inspector, 519.
PACIFIC MAIL SERVICE:—Subsidy in aid of, 615.
PADDINGTON:—Land between Barracks and Park Road, 460, 475, 476.
PADDY'S RIVER:—Bridge, 190.
PALING'S PROPERTY:—Purchase of, 126, 129, 150, 241, 615.
PARKEL POST:—Establishment of, 498.
PARK ROAD:—Land between, and Paddington Barracks, 460. 475.
                                                                                                                                                                                                                                                                                                                         460, 475.
                                                                                                                                                                                                                                                                                                      PARKS :-
                                                                                                                                                                                                                                                                                                       Parramatta, 68, 89.
Survey of, 368.
Wentworth, 561, 608, 720.
Hyndes's Grant, 527, 621.
Parks Bill:—Trustees under, 693.
                   Newspapers:—
Non-delivery of, 207.
Government advertisements in, 254, 536.
                                                                                                                                                                                                                                                                                                      PARKES:—
District Court, 142.
Land Agent, 598.
Clerk of Petty Sessions, 605
                  Newtown:—
Road, 102, 375, 474, 577.
Tramway, 102, 243.
Bedford and Liberty Streets, 161.
Temperance Hall, 642.
NIES, CONSTABLE:—Complaints against, 317.
NORMISTON:—Wells, 738.
NORTH ANNANDALE:—Public School, 798.
NORTH COAST RAILWAY:—Survey of, 17, 217, 346, 555, 642, 753.
                    NEWTOWN:
                                                                                                                                                                                                                                                                                                      PARRAMATTA:—
Public School, Parramatta North, 53, 249, 333, 394.
                                                                                                                                                                                                                                                                                                                Public School, Parramatta North, 53, Station-master's residence, 65.
Barrack-wall, Police Office, 68.
Public Park, 68, 89.
Railway Crossing, Sydney Road, 72.
Weigh-bridge at Station, 73.
Approaches to Station, 73.
Tramway, 89.
Court-house, 89, 605.
Dwarf wall round Park, 89.
Telegraphic rate, 95.
                   642, 753.
North Shore:—
                 NORTH SHORE:—
Steam Ferry and Bridge, 102, 270, 276, 308, 468, 714.
Reserve, 140.
Tramway, 226, 376, 388, 794.
Public Works, 134, 190.
Benevolent Asylum, 134.
Post and Telegraph Office, 245, 556, 794.
Resumption of Mount Stromlow, 249, 793.
Branch Railway, 455, 556, 794.
Water Supply, 279, 556, 794.
Resumption of land for railway purposes, 793.
Court-house and Police Station, 556, 794.
Conditional Mineral Purchases at, 797.
NORTH WILLOUGHBY:—Wright's Grant, 134.
NOWRA:—Wharf, 362.
NOXIOUS TRADES WORKS:—Site for, 146, 652.
NUISANCES:—Police inspection of, 298.
NYNGAN:—
Railway, 140, 166.
                                                                                                                                                                                                                                                                                                            Court-house, 89, 605.
Dwarf wall round Park, 89.
Telegraphic rate, 95.
Orphan Schools, 97, 159.
Sewerage system, 120, 129, 140, 538, 573, 574.
School of Arts, 125.
Baths, 140, 328, 573.
Public Holiday, 167.
Bridge and Platform, Harris Park, 199, 318.
Public Schools, 199.
Post and Telegraph Office, Harris Park, 126, 199.
Railway Bridge, 213.
Railway Bridge, 213.
Railway Station, 218, 235. 254(²)
Convictions under Licensing Act, 264.
Police Protection, 269,
Post & Telegraph Office, 290, 538.
Drill Master for Schools, 300.
Sub-way at Station, 318.
Post Office, Parramatta North, 333, 367.
Police Magistrate, 333, 371, 591.
Rifle Range, 394.
Doubling Line to Penrith, 401, 550.
Drainage of Government Establishments, 428, 538, 574.
Railway Bridge across River, 498.
Removal of Children from Benevolent Asylum to Orphan Schools, 578.
Railway to Castle Hill, 608.
Approach to Goods-shed, 608.
Footpaths, 780.
PARRAMATTA-STREET:—Wooden Pavement, 141, 297, 442, 637.
                            Railway, 140, 166.
Tank on road, 566.
Railway Survey, 734.
                      OBERON:
                  CBERON:—
Land Office, 57.
Railway Survey, 734.
OBLEY, JANE BOOBY:—Case of, 134.
O'BRIEN, MR.:—Employment of, in Tramway Depart-
                O'BRIEN, MR.:—Employment of, in Tramway Department, 518.
O'CONNELL, JAMES:—Dismissal of, from Tramway Department, 509.
O'CONNOR, MR.:—Property of at Woollahra, for Post Office, 319.
O'DONNELL, MR. P. J.:—Conditional purchases of, 124.
OFFICIAL ASSIGNEES:—
Estate of the late Mr. Sempill, 68.
Examination of accounts of, 89, 184.
OLDEN'S CONDITIONAL PURCHASE:—Tank on, 240.
                                                                                                                                                                                                                                                                                                      PARRAMATTA-STREET:—Wooden Pavement, 141, 297,
                                                                                                                                                                                                                                                                                                                          442, 637.
                                                                                                                                                                                                                                                                                                     PASTURES AND STOCK DIRECTORS:—Mudgee, 199, 321. PATENT CEMENT COMPANY:—Shareholders in, 328. PATENT LAW:—Bill for amending, 236, 779.
```

REFERENCES TO THE VOTES AND PROCEEDINGS, VOL. 1-SESSION 1883-4.

Q

QUESTIONS (continued):—
PATENTS:—Letters of Registration of, 88, 346, 551.
PAUPERS:—Detention of, 63.
PEARCE'S CORNER:—Branch Railway to, from North . Shore, 455, 556, 794.
PEARLSHELL FISHING:—License to the "Belle Brandon," 481.
PEAT'S FERRY:—Destruction of Rabbits, 362.
PEGLER, MRS. JESSIE:—Grant of land to, 630.
PENNANT HILLS:—Road, 433.
PENRITH:— QUESTIONS (continued) :-PORT MACQUARIE:—
Removal of the wreck of the "Ballina," 81. Removal of the wreck of the "Ballina," 81.
Gaol, 87.
PORT STEPHENS:—Harbour of, 497.
POSTAL:—
Post and Telegraph Office, Mudgee, 19.
Mail service between Mudgee and Green Gully, 24.
Letter-carrier, Mudgee, 25, 549.
Office, Waverley Station, 32, 554.
Contract with Orient Company, 53.
Post and Telegraph Office, Condobolin, 73, 438.
Post Offices, Pyrnont, 88.
Joseph Luddington's tender, Post Office, Scone, 97.
Post and Telegraph Office, Kempsey, 102, 236.
Post and Telegraph Office, Bundarra, 115, 388, 469.
Post and Telegraph Office, Harris Park, 126, 199.
Office, Uriana, 133.
Post and Telegraph Office, Muswellbrook, 140.
Extension of the penny postage system, 184.
Mail services, Mudgee District, 24, 185, 265, 652.
Placards near General Post Office, 225.
Non-delivery of Newspapers, 207.
Post and Telegraph Office, Forbes, 34, 232, 438.
do do do Eugowra, 243.
do do fo Eugowra, 243.
do do fo Eugowra, 245.
Mail between Hill End and Mudgee, 265.
Post and Telegraph Office, New South Head Road, 270.
do Parramatta, 290, 538.
Post Office, William Street, 297.
Post and Telegraph Office, Woollahra, 319.
Post Office, William Street, 297.
Post and Telegraph Office, Wanren, 397.
Applicants for employment in the Department, 427.
Free travelling of Letter-carriers, 447.
Postage to Narrabri, 474.
Clock, Kiama, 478.
Parcel Post, 498.
Service, Hill End, 521.
Office, Adelong, 528.
Office, Green Gully, 544.
Unclaimed letters, 558.
Pacific Mail Service, 615.
Communication between Cudgegong and Rylstone, 616.
Post Office, Cudal, 768.
Communication between Cudgegong and Rylstone, 616.
Post Office, Cudal, 768.
Communication with Ben Lomond, 779 (°)
do do Beardy, 779.
Post and Telegraph Office, Cargo, 691.
Salaries of Country Postmasters, 719.
Post office, Cudal, 768.
Communication with Ben Lomond, 779 (°)
do do Beardy, 779.
Post and Telegraph Office, Ostony, 779.
Post and Telegraph Office, Ostony, 779.
Post and Telegraph Office, Ostony, 779.
Post and Telegraph Office, Ostony, 779.
Post and Telegraph Office, Ostony, 779.
Post and Telegraph Gaol, 87.
PORT STEPHENS:—Harbour of, 497: Penrith:—
Railway yards, 8.
Railway Station, 218.
Public School, 249.
Shunters and Porters, 255.
Railway Refreshment Rooms, 269, 443.
Railway to Wallerawang, 463.
High-street, 550.
Railway to Capertee, 584.
PERMANENT DEFENCE FORCE (See "ARTILLERY.")
PERRICOOTA:—Reserves, 79.
PERROTT, MR.:—Police Magistrate, Waratah, 347, 359.
PETERSHAM:—
High-level Bridge, 72, 290.
Railway Offices, 421.
Railway Station, 670.
PETTY DEBTS COURT:—At Greta, 597.
PHILLIPS, ELIZABETH:—Case of, 168.
PICTON:— PENRITH :-Рістом :-PICTON:—
Water for Railway Station, 226.
And Burragorang Road, 598.
PIGEON GROVE ESTATE:—Road through, 190, 459, 590.
PIPER'S FLAT:—Road from, to Mitchell's Creek Silver Mines, 687.
PIPES:—Hunter River Water Supply, 630.
PITMAN, MR.:—Appointment of, as Chief Mining Surveyor, 91 PITMAN, MR.:—Appointment of, as Chief Mining Surveyor, 91.

PITT, MR.:—Promotion of, 161.

PITT-STREET:—Purchase of land in, by the Government, 126, 129, 150, 241.

PLACARDS:—Near General Post Office, 225.

POCKNALL, WILLIAM:—Conditional Purchase of, 255.

POKOLBIN:—School, 263.

POLICE:—
OPERINGER PURCHASE 90 POCKNALL, WILLIAM:—Conditional Purchase of, 255.
POROLBIN:—School, 263.
POLICE:—
Quarters, Rylstone, 29.
Windeyer, 32.
Magistrate, Rylstone, 39, 557.
Quarters, Wollar, 43, 616.
Salaries of Magistrates, 46.
Retirement of William Hughes, 46.
Office, Parramatta, 68.
Quarters, Kempsey, 77, 236.
Magistrate, Queanbeyan, 91.
Station, Cudal, 116, 199.
Station, Brindelburra, 137.
Magistrate, Carcoar, 141.
Lieutenant Nathan, 146, 150, 162.
Case of Constable Hatfield, 149.
Buildings, Carcoar, 155.
Buildings, Cowra, 156.
Station, Kiandra, 160.
Constable Pratt, 203.
Travelling allowances, 265.
Resumption of Land for, at Murrumburrah, 265.
Protection, Parramatta, 269.
As Inspectors of Nuisances, 298.
Constable Nies, 317.
Masonic Hall for Court, 317.
Lieutenant Nathan, 146, 150, 162, 321.
Magistrates, Parramatta, Ryde, and Liverpool, 333, 591.
District of Berrima, 346.
Magistrate, Waratah, 347, 359.
Conduct of a Senior-constable, 401.
Canowindra, 518.
New Central Police Court, 522.
Reward and Superannuation Funds, 525.
Protection, Mount Victoria and Hartley Vale, 527.
St. Leonards, 556.
Prospect Waterworks, 561.
Magistrate, Walgett, 565.

Do Queanbeyan, 565.
Hours for opening Courts, 597.
District of Ryde, 608.
Reports on the Licensing Courts, 658.
Cargo, 696.
Magistrate, Bingera, 703.
Badges for Detectives, 703. PRE-LEASES:—Day for, 375.

PRE-LEASES:—Held by James M Laurin, and John Ross, 116.

Number outstanding, 120.

Number of selectors holding, 127.

Number of, 150.

Consolidated, 228 Consolidated, 328.

PRICKLY PEAR:—Bill to provide for destruction of, 30.

PRINCE ALFRED HOSPITAL:—Particulars of, 139, 516. PRISONERS:—
Defended by Crown Prosecutors, 107.
Juvenile, 394, 433.
PRISONS (See "GAOLS.")
PRIZE FIGHT:—Persons present at, 442.
PROCESS:—Service of, on Government Officials, 645.
PROPERTY AND LAND:—
Returns for Financial Debate, 240, 241.
Resumed by the Government, 412.
PROSPECT:—— PROSPECT . Typhoid fever at Waterworks, 318.
Police at Waterworks, 561.
PROTESTANT ORPHAN SCHOOL:—Salary of Miss Morrow, 263. PROTHONOTARY: Alleged irregularities in Department, 96. Of the Supreme Court, 550.

PROVISIONAL SCHOOLS (See "EDUCATION.")

PUBLIC BUILDINGS:— Reports on the Licensing Courts, 698.
Cargo, 696.
Magistrate, Bingera, 703.
Badges for Detectives, 703.
POLLING PLACE:—Sally's Flat, 544.
POMROY, RICHARD:—Conditional Purchase of, 162.
POOLE, Mr. G. F.:—Seat of, on Board of Technical
Education, 107.
PORT HACKING:—Oyster dredging, 397. PUBLIC BUILDINGS:—
Over-crowding of, 57, 291, 505.
Cost of, 209.
PUBLIC EXPENDITURE:—In the Electorates of The
Macleay, and The Macleay and Hastings, 308.
PUBLIC HOLIDAYS:—Proclamation of, 467.
PUBLIC HOUSE:—On a water reserve, 452.
PUBLIC OFFICERS;—Dismissal of, 775.

#### REFERENCES TO THE VOTES AND PROCEEDINGS, VOL. 1—SESSION 1883-4

Q,

QUESTIONS (continued):—
Public Schools (See "Education.")
Public Works:— QUESTIONS (continued) :-IESTIONS (continued):—
Canveyance of corpses, 95.
Girliambone, 98, 146.
Horse-boxes attached to express train to Melbourne, 102.
Particulars of materials, 106.
Pence near Springwood Station, 107.
Station buildings, Springwood, 111.
Milling Company's Siding, Spring Grove, 111.
Cylinders, Waratah, 112.
To Mother-of-Ducks, 117.
Platform accommodation, Rookwood, 119.
Engine-sheds, Wagga Wagga, 123.
Orange Station, 124, 887, 734, 767.
Station-buildings at Spring Grove and Spring Hill, 124, 490, 597, 687, 767.
Land resumed for, near Armidale, 137.
Compressed keys, 137.
Traffic to Nyngan and Nevertire, 140.
Junee to Albury, 141.
Railway Iron Bridges, Commission, 126, 130, 141, 160, 209, 225, 255, 308, 359, 373, 308.
Survey, Richmond to Capertee, 145, 155.
Rylstone, 149, 189, 289, 318, 453, 439, 554.
Rates on wire and galvanized iron, 150.
Ryde to Darling Harbour, 153.
Land at Narrabri Station, 129.
Trucking cattle, 160, 162, 269.
Mail-train, Newcastle to Singleton, 165 (?).
To Nyngan, 166.
To Hay, 166.
Overhead Bridge, Stanmore, 166.
Payment of employés for holidays, 167.
Pay of outward porters, Dubbo, 177.
Land held by Commissioner and Secretary, 183.
Reduction of season-ticket rates, 189.
Free travelling of employés, 190.
Suburban season-ticket rates, 189.
Free travelling of employés, 190.
Suburban season-ticket rates, 189.
Free travelling of employés, 190.
Suburban season-ticket rates, 189.
Proposals for extensions, 207.
To Glen Innes, 210, 362, 467, 550, 634.
Bridge, Parramatta, 213, 498.
Northere: in-Chief and Commissioner, 196, 255, 373.
Bridge and Platform, Harris Park, 199, 318, 669, 783.
Security given by officials, 203.
Mudgee, 204.
Proposals for extensions, 207.
To Glen Innes, 210, 362, 467, 550, 634.
Bridge, Parramatta, 213, 498.
Northere: in-Chief and Commissioner, 196, 255, 373.
Bridge on hay and corn between Quirindi and Maitland, 275.
Timber for, 276, 803.
Merchandies rate sheet, 280.
Charges on hides, leather, and wattle-bark, 275.
Charges on hay and corn between Quirindi and Maitland, 275.
Timber for Public Works:—
Electorate of Mudgee, 29, 112.
Tenders for, 65.
Dubbo, 102.
Contracts for, 107.
North Shore, 134, 190.
In Harbours and Rivers Department, 334.
Pay of Acting Secretary for, 368.
Publicans in Goulburn:—Informations against, 713.
Public Parks Bill:—Trustees for, 693.
Punt:— PYRAMUL:—
Cemetery, 19, 521.
Common, 753.

PYRMONT:—
Bridge, 14, 195, 502, 558, 569.
Post Offices, 88.
Tramway, 168, 329, 470.
QUARANTINE:—
Lappen 115 Leprosy, 115.
Scabby sheep, 303.
Claim of F. Campbell, 401.
QUARTERLY LICENSING MEETING:—Date for holding, 375, QUEANBEYAN :-QUEANBEYAN:—
Police Magistrate, 91, 565.
Clerk of Petty Sessions, 101.
QUEEN'S BIRTHDAY:—As a public holiday, 463.
QUEENSLAND:—Junction of Railways with those of New
South Wales, 641.
QUIPOLLY CREEK:—Public School, 60, 177. QUIPOLLY CREEK:—Fublic School, 60, 177.

QUIRINDI:—

Road to Coonabarabran, 64.

Case of rape at, 477, 510, 522, 545, 550, 562, 569, 686.

RABBITS:—Destruction of, 362, 393, 490.

RACING SWEETS:—Legality of, 46. RACING SWEETS:—Legality of, 46.

RAILWAYS:—

Sheep trucks, 8.

Illawarra, 8, 90, 97, 98, 156, 327, 345, 347, 375, 437.

Yards at Penrith, 8.

North-coast survey, 17, 217, 346, 555, 642, 753.

Second-class carriages for express trains, 17, 127.

Train to Rylstone, 19.

Engine sheds, Wallerawang, 20.

Siding at Sodwalls, 24.

Bridge, Narrandera, 25.

Singleton to Newcastle, 30, 165.

Refreshment Room between Murrurundi and Armidale, 30.

Trial survey, Muswellbrook to Cassilis, 30. Gale, 50.
Trial survey, Muswellbrook to Cassilis, 30.
Rails, 31, 91, 203.
To Inverell, 31, 65.
Carriage on goods between Albury and Wagga Wagga, Trial survey, Grafton to Morpeth, 32, 125, 642, 673. Allandale Platform, 33, 642, 741. Refreshment Rooms at Werris Creek, 33, 161, 391, 687, 733.
Orange to Forbes, 33, 375, 767, 797.
Discharge of Workmen, 39, 58.
New trial surveys, 43.
Stock-road to Mudgee Station, 44. New trial surveys, 43.
Stock-road to Mudgee Station, 44.
To Tarrago, 44.
Uniform for Employés, 45, 101.
To Robertson, 46, 765.
Extra pay of drivers, guards, and porters, 52, 71, 137.
Canvas, 64.
Survey, Rydal to Oberon, 65.
Sleeping cars, 65, 189.
Station-master's residence, Parramatta, 65.
Waiting-room, Hexham, 67, 783.
Bridges, 68.
High-level bridge at Petersham, 72, 290.
Trial Survey from Manildra to Canowindra, 72.
Orange to Molong, 72, 168, 204, 522.
Crossing on Sydney Road, near Parramatta, 72.
Weigh-bridge, Parramatta Station, 73.
Approaches to Parramatta Station, 73.
Trial Surveys, 77, 299, 375.
Trial Survey, Armidale to Trial Bay, 77.
Werris Creek to Gunnedah, 79.
Passes for Tramway Employés, 82.
Wright, Heaton, & Co., 90, 175 (2), 207.
Keeping of Permanent way by Hudson Brothers, 90, Fairfield Station, 95, 311. Crossing at Store-street, Glen Innes, 339,

QUESTIONS (continued):—
RAILWAYS (continued):—
Traffic at Glen Innes and Gyrah Stations, 713, 755.
Special Carriage on Mudgee Line, 713.
Station Buildings at Beardy, 715.
Refreshment-room, Armidale, 733.
Land required between Orange and Molong, 734.
Survey at Oberon, 734.
Removal of Water-tanks from Picton to Redbank, 738.
First and Second Class Passengers, 745.
Trucking-yards, Narrabri, 751.
Traffic at Glen Innes, Inverell, and Uralla, 755, 775.
Bricks used in tunnels, 756.
Cattle sent to Dubbo, 765.
From Narrabri to Walgett, 756.
Goods and revenue at Armidale Station, 755.
Buildings between Orange and Molong, 766.
Wilga Tank, Western Line, 768.
Supply of liquor to navvies on the Homebush-Waratah
Extension, 771.
Quadrupling Lines, 783.
Liberation of guard convicted of assault, 783.
Free Pass to Mr. Darvall, 787.
Resumption of land at North Shore for, 793.
Passenger Traffic, Redfern, 794.
Clothing for Officials, 798.
Holidays to Workmen, 798.
RAIN:—Day for prayer for, 375.
RANDWICK:—
Asylum, 88, 162, 168, 334.
Registrar of Births, &c., 407
Tram waiting-room, 493.
RANKEN AND MORRIS:—Sums paid to, 19.
RAPE:—
Attempted case of, at Orange, 46. QUESTIONS (continued):—
RAILWAYS (continued):—
Proposals for new lines, 347. Proposals for new lines, 347.
Free passes, 351.
Running-shed, Eveleigh, 355.
To Brewarrina, 355.
Trucks, 356.
Trial Survey, Borenoro to Forbes, 360.
Siding at Huntley, 361.
Late arrival of Southern train, 375.
Page 257. Company to Post Leckers, 288. Late arrival of Southern train, 375.
Pearce's Corner to Port Jackson, 388.
Repairs of carriages and trucks, 394.
Collision on 22 March, 397.
Doubling line, Parramatta to Penrith, 401, 550.
Payment of employés on Western Line, 407.
Second platform at West Maitland, 408.
Lighting workshops at Eveleigh, 411.
Passes to officials at Picton, 412.
Subway at Ashfield, 412, 711.
Offices at Petersham, 421.
Sunday Trains to Parramatta, 433.
Narrabri to Walgett, 423.
Special Trains for Members of Live Stock Board, 424.
Ticket offices at Suburban Stations, 424. 424.

Ticket offices at Suburban Stations, 424.
Goods Shed, Orange, 437.
Resumption of Benevolent Asylum Site, 438.
Protection to Drivers and Firemen, 438.
Repairs to Carriages and Trucks, 442.
Number of applicants for employment, 442.
Assistant Station-master, Orange, 442.
Stove for brake vans, 443.
Between Nyngan and Byerock, 452, 593.
Station'at Yanco, 453.
Branch railway, North Shore, 455, 556, 794.
Old Locomotive Engines, 460.
Doubling Line from Penrith to Wallerawang, 463.
Accident at Redfern Station, 464.
Dump Cars, 473, 719.
From Werris Creek to Narrabri, 474.
Turn-table and Engine-shed, Eveleigh, 482.
Platform at Sale Yards, Homebush, 485, 546.
Station at Millthorpe, 490, 597, 687, 767.
Refreshment-rooms between Murrurundi and Glen Innes, 497.
Bridge over Parramatta River, 498.
Homebush Station, 502, 783.
Conveyance of Live Stock, 517.
Insolvency of Draughtsman in Department, 518.
Gundagai to Tumut, 527.
Approaches to terminus, Mudgee and Rylstone, 532.
Jerilderie to Deniliquin, 537, 598.
Paymaster, Newcastle, 544.
Mudgee to Gulgong, 557.
Sidings put in at the instance of private individuals, 566.
Station, Gundagai, 573.
To Coolac, 573. Ticket offices at Suburban Stations, 424. Attempted case of, at Orange, 46.
Case at Quirindi, 477, 510, 522, 545, 550, 562, 569, 686.
RATABLE PROPERTY:—In Sydney and other Municipalities, 241.

RATIONS:—At Gladesville Hospital, 526.

RAYMOND TERRACE:—Encroachment of the Hunter, 497.

READFORD, MR. WILLIAM:—Compensation to, 522.

REAL PROPERTY ACT:—Transactions under, 652, 787.

RECEIPTS FOR SEAMEN'S WAGES:—Stamp duty on, 787. RECLAMATION:—
Land—Homebush Bay, 561. Do. Balmain, 587.
Do. Darling Harbour, 798.
RECREATION GROUNDS. (See "RESERVES.")
REDBANK:—Public School, 25, 532. Recreation reserve, 98.
Railway to Circular Quay, 250.
Accident at Station, 464.
Electoral Rolls, 557. Railway passenger traffic, 794. REFORMATORY:— REFORMATORY:—
For juvenile criminals, 53, 249, 328.
Bankstown, 617.
Bankstown, 617.
KEGISTRAR-GENERAL'S DEPARTMENT:—
Work in, 334, 374, 517.
Mr. Ward, 339.
Land Titles Office, 407, 517, 538, 746.
Assistant Draughtsmen, 448.
Wills in, 634.
Mr. List's Certificate, 673.
Enlargement of, 783. 500. Station, Gundagai, 573. To Coolac, 573. Station-master's residence, &c., Blacktown, 573, 597, 637. To Wilcannia, 574. To Wilcannia, 574.
Crossings, Goulburn, 577.
Penrith to Capertee, 584.
Employés as Crown tenants, 584, 590.
Haulage of coal on Western Line, 584, 591.
Pass to Mr. Richardson, 587.
Survey, Narrabri to Walgett, 589.
Stations and Platforms on Southern Line, 590.
To Rockdale, 591.
Delay in Suburban Trains, 591.
Station, Molong, 591.
Mail Train from Newcastle, 593.
Goods Traffic between Armidale and Glen Innes, 605, 630. Enlargement of, 783.
REGISTRARS OF BIRTHS:—Appointments of, 263, 407. REGULATIONS :-Fire Brigades, 619. Fisheries Act, 787. Fisheries Act, 787.

REPORT:—
On Mines Department, 290.
On Railways for 1883, 638, 776.

RESERVES AND RECREATION GROUNDS:—
Banks's Meadow, 25.
Tinonec, 32.
Whaling road, 59, 77, 134.
Botany, 78.
Resumed by the Government, 78.
Perricoota, 79.
Parish of Heathcote, 90.
Redfern, 98. To Crookwell, 608.

Between Parramatta and Castle Hill, 608.
Approach to Parramatta Goods-shed, 608.
Policy of the Parkes Administration, 616.
Rockley, 622.
American Cars, 629.
Report of Commissioner for 1883, 638, 776.
Junction with Queensland, 641.
Charge for Carriage of Wool, 657.
Road to Railway Platform, Harris Park, 669.
Petersham Station, 670.
Cootamundra to Gundagai, 681.
Plans for Bridges, 681.
Newcastle Mail Train, 699.
Purchase of Railway Iron, 700.
Family of Guard Jones, 703.
Refreshment-room, Mount Victoria, 704.
Station-master's Residence at Trangie, 704.
Accommodation for Second-class Passengers
Western Line, 711. To Crookwell, 608. Parish of Heathcote, 90.
Redfern, 98.
In parish of Armidale, 115.
In county of Ashburnham, 120.
North Shore, 140.
Clarence No. 3 Run, 153.
Manly, 177.
Railway, Narrabri, 195.
Fairlight, Manly, 200, 300.
For Trigonometrical Stations, 265.
Wingham, 284, 460.
County of Urana, 309, 313.
Travelling Stock, 111, 382, 418, 428, 453, 696, 780.

#### REFERENCES TO THE VOTES AND PROCEEDINGS, VOL. I—SESSION 1883-4.

Q

QUESTIONS (continued) :-QUESTIONS (continued) :-ESTIONS (continued):—
ROADS (continued):—
Hill End and Bathurst, 557.
Expenditure of Votes, 561.
Through Hall's Conditional Purchases, 589.
Picton and Burragorang, 598.
Grafton to Armidale, 602.
Contracts, 607.
Rylstone and Cudgegong, 617.
Mining under, 619.
Blacktown, 620.
Bathurst and Rockley, 622.
Camden to the Oaks, 625.
Riverstone Station to Blacktown Road, 638.
Piper's Flat to Mitchell's Creek Silver Mines RESERVES AND RECREATION GROUNDS (continued):—
Public-house on Water Reserve, 452.
For Country Towns, 518.
Windeyer, 536.
Gore's Hill, 557. Gore's Hill, 557.
Timber, 574.
Ulan, 617.
At rear of Victoria Barracks, 460, 776.
RESUMPTION OF LAND:—
For Road purposes, 17, 780.
At Waterloo and Botany, 23.
Paling's property, 126, 129, 150, 241.
REVENUE:— Riverstone Station to Blacktown Road, 638.
Piper's Flat to Mitchell's Creek Silver Mines, 687.
Through Burke's grant, 707.
Through the Vale of Clwydd and Lithgow, 714.
Emmaville to Deepwater, 715.
Vegetable Creek to the Severn River, 715.
Tent Hill to the Tableland, 715.
Grafton and Inverell, 745.
Gyrah to Inverell, 745.
Germanton to Jingellic, 753.
Through Farley, 767.
To Mullion Creek Railway Station, 767.
Payment for Land resumed for, 780.
ROBERTSON:—Railway to, 46, 765.
ROBERTSON, MR. H. O.:—Appointment of, in Lands Department, 89.
ROCKLEY:—
Railway, 622. REVENUE: CEVENUE:—
Of Municipalities, 47, 142, 270.
Of the Colony, 489.
Account, 117, 260, 616, 681.
RICHARDSON, COLONEL:—Command of the Artillery, 177.
RICHARDSON, MR.:—Railway pass to, 587.
RICHMOND:— RICHARDSON, MR.:—Italiway pass 66, 567.

RICHARDSON, MR.:—Italiway pass 66, 567.

RICHARDSON, MR.:—Italiway pass 66, 567.

RICHARDSON, MR.:—Italiway pass 66, 567.

RICHARDSON, MR.:—Italiway pass 66, 567.

RICHARDSON, MR.:—Italiway pass 66, 567.

RICHARDSON, MR.:—Italiway pass 66, 567.

RICHARDSON, MR.:—Italiway pass 66, 567.

RICHARDSON, MR.:—Italiway pass 66, 567.

RICHARDSON, MR.:—Italiway pass 66, 567.

RICHARDSON, MR.:—Italiway pass 66, 567.

RICHARDSON, MR.:—Italiway pass 66, 567.

RICHARDSON, MR.:—Italiway pass 66, 567.

RICHARDSON, MR.:—Italiway pass 66, 567.

RICHARDSON, MR.:—Italiway pass 66, 567.

RICHARDSON, MR.:—Italiway pass 66, 567.

RICHARDSON, MR.:—Italiway pass 66, 567.

RICHARDSON, MR.:—Italiway pass 66, 567.

RICHARDSON, MR.:—Italiway pass 66, 567.

RICHARDSON, MR.:—Italiway pass 66, 567.

RICHARDSON, MR.:—Italiway pass 66, 567.

RICHARDSON, MR.:—Italiway pass 66, 567.

RICHARDSON, MR.:—Italiway pass 66, 567.

RICHARDSON, MR.:—Italiway pass 66, 567.

RICHARDSON, MR.:—Italiway pass 66, 567.

RICHARDSON, MR.:—Italiway pass 66, 567.

RICHARDSON, MR.:—Italiway pass 66, 567.

RICHARDSON, MR.:—Italiway pass 66, 567.

RICHARDSON, MR.:—Italiway pass 66, 567.

RICHARDSON, MR.:—Italiway pass 66, 567.

RICHARDSON, MR.:—Italiway pass 66, 567.

RICHARDSON, MR.:—Italiway pass 66, 567.

RICHARDSON, MR.:—Italiway pass 66, 567.

RICHARDSON, MR.:—Italiway pass 66, 567.

RICHARDSON, MR.:—Italiway pass 66, 567.

RICHARDSON, MR.:—Italiway pass 66, 567.

RICHARDSON, MR.:—Italiway pass 66, 567.

RICHARDSON, MR.:—Italiway pass 66, 567.

RICHARDSON, MR.:—Italiway pass 66, 567.

RICHARDSON, MR.:—Italiway pass 66, 567.

RICHARDSON, MR.:—Italiway pass 66, 567.

RICHARDSON, MR.:—Italiway pass 66, 567.

RICHARDSON, MR.:—Italiway pass 66, 567.

RICHARDSON, MR.:—Italiway pass 66, 567.

RICHARDSON, MR.:—Italiway pass 66, 567.

RICHARDSON, MR.:—Italiway pass 66, 567.

RICHARDSON, MR.:—Italiway pass 66, 567.

RICHARDSON, MR.:—Italiway pass 66, 567.

RICHARDSON, MR.:—Italiway pass 66, 567.

RICHARDSON, MR.:—Italiway pass 66, 56 RINGBARKING:—
On Mundawaddera Run, 360.
On Reserve, County of Urana, 313.
Timber, 443.
RIVERSTONE:—Road to Blacktown Road, 638. ROCKLEY:—
Railway, 622.
Road, 622.
ROCKDALE:—Railway to, 591.
ROGERS, WILLIAM:—Conditional Purchase of, 704.
ROLLAND'S PLAINS:—Public School, 340.
ROMAN CATHOLIC CHURCHES:—Deeds of Grant for, 557. Resumption of land for, 17, 780.
To Walcha, 31.
From Crooked Creek across the Piambong Road, 39.
Between Stroud and Dungog, 40.
Near Curban, 44.
Croyel 44. Cooyal, 44.
Stock, to Mudgee Station, 44, 645.
Whaling, 59, 77, 134, 245, 704.
Between Mudgee and Wollar, 63.
Quirindi to Coonabarabran, 64.
Between Gunnedah and Barraba, 79. ROOKWOOD:—
Platform accommodation at Station, 119.
Quarrying blue metal, 566.
ROSE, MR. SILAS:—Appointment as a Justice of the Peace, 90.
ROSE, JOHN:—Pre-leases held by, 116.
ROSSI, CAPTAIN:—Appointment of, 106, 290.
ROYAL COMMISSION:—
On Conservation of Water, 448, 700.
Dismissal of certain Public Officers, 775.
ROYCE & CO.:—Use of land by, at Clyde, 412.
ROUND SWAMF:—Teacher at Public School, 798.
RUNS:— Rookwood :-Telarah, 101.
Newtown, 102, 375, 474, 577.
To Fairfield Bridge, 107.
Gates on road Molong to Cudal, 111.
In the electorate of the Hunter, 119. In the electorate of the Hunter, 119.
Eight-hour system of labour on, 124.
Springwood, 133:
Jindalee to Cullinga, 141.
Between Cudgegong and Rylstone, 154.
Right of way to Crooked Creek, 189, 375, 536.
Through Pigeon Grove Estate, 190, 459, 590.
Gannon's Forest, 190.
Molong to Boree, 218.
Near Mandurama, 235, 293.
Wee Waa to Goangora, 244.
Alleged obstruction to, by Mr. E. K. Crace, 259.
Between Molong and Parkes, 263, 469.
At Havilah, 297.
Sum on Estimates for, 304.
Abattoir, 307. ROUND SWAMP:—Teacher at Public School, 798, RUNS:—
Carumbie, 24.
In the Albert and Darling Districts, 183.
Rent of, 184.
Selections on Karoola, 432.
Memagong, 574, 633.
Renewed leases of, 642.
Rent of, and depasture of Stock, 695.
RUSSELL, WILLIAM:—Application of, for land, 44.
RUSSELL, MR. JULIA:—Publican's license to, 90.
RUSSELL, MRS. JULIA:—Compensation to, 556.
RYAN:—Conditional Purchase of, 381.
RYAN, DANIEL:—Case of, 293.
RYDAL:—Railway survey to Oberon, 65.
RYDE:— At Havilah, 297.

Sum on Estimates for, 304.

Abattoir, 307.

On the Upper Burra, 312.

From Great Western Road to Perkins's, 334.

In the Wollombi Electorate, 348.

In the Mudgee Electorate, 361, 521, 522.

Old Western, 368.

Pennant Hills, 433.

Mr. John Smith's farm at Stony Creek, 452.

Uarbry Road to Gulgong, 453.

Oswald, Lochinvar, 455.

Traffic between the City and Woolloomooloo, 467.

Near Waterloo Dam, 482.

Tingha, 485.

Kogarah, 490.

Vegetable Creek to Inverell, 498.

Windeyer Bridle Track, 516.

Greta to Cessnock, 517.

Compensation to Mr. William Readford, 522.

Rylstone Bylong, 526.

Bayly to Botobolar, 526.

Through Farms at Wollar and Stony Creek, 526.

Hill End and Turon, 536.

Grant to John Hanber, 536.

Lane Cove, 537.

Tambaroora and Sofala. 549. RYDAL:—Railway survey to Oberon, 65.

RYDE:—
Railway to Darling Harbour, 153.
Police Magistrate, 333, 591.
Police, and Licensing Districts, 608.

RYLSTONE:—
Train to, 19.
Police quarters, 29.
Public School, 32, 185.
Police Magistrate, 39, 557.
Alterations in town, 63.
Railway, 149, 189, 289, 318, 453, 493, 554.
Road to Bylong, 526.
Approaches to Terminus, 532.
Postal communication with Cudgegong, 616.
And Cudgegong Road, 617.

SALARIES OF CIVIL SERVANTS:—Payment of, 73.
SALOMONS, MR.:—Employment of, in Crown Cases, 716.
SALLY'S FLAT:—
Public School, 516, 521. Sally's Flat:—
Public School, 516, 521.
Public School, 516, 521.
Polling-place at, 544, 719.
Samuel, Sir Saul:—Application for land by, 715.
Sanatorium:—Little Bay, 125.
Sandeman, Mr.:—Official Assignee, 184, 467, 517, 545.
Sawyer's Point:—Public School, 40.
Scab:—In Sheep, 303, 682, 703.
Scaffolding:—At General Post Office, 646, 687.
School of Arts:—
Parramatta, 125.
Walgett, 737.
Schools of Art:—Sites for, 538. Grant to John Hanber, 536.
Lane Cove, 537.
Tambaroora and Sofala, 549.
Under Maitland Council, 550.
High street, Penrith, 550.
Eastern Creek to Liverpool Road, 550, 641.
Upper Gilmore, 551.
Adelong and Gundagai, 551.
Through Mr. Green's property near West Maitland, 555.
Dural to Hornsby, 555.

REFERÊNCES TO THE VOTES AND PROCEEDINGS, VOL. I—SESSION 1883-4.

```
Q,
QUESTIONS (continued):—
Schools (See "Education.")
Scripture Lessons (See "Education.")
                                                                                                                                                                                                                                                                                                  QUESTIONS (continued):—
St. Leonards (See "North Shore.")
                                                                                                                                                                                                                                                                                                                  St. Leonards (See "North Shore.")

Stock:

Collection of statistics, 64.
Reserve, Cheeseman's Creek, 111.
Appointment of Inspector, 115.
Mr. R. G. Dulhunty, 116.
Returns, 303, 397.
Travelling Reserve, 111, 382, 418, 428, 453, 696, 780.
Consolidation of Acts, 501.
Road near Mudgee Station, 44, 645.
Depasture of and rent of Runs, 695.
Stock and Brands Branch:—Duties in, 25.
Stocks in Bond:—Mode of computing, 485.
Stocks, Mr., J.P.:—Resignation of, 625, 699.
Stony Creek:—Roads, 526.
Street Watering:—Analysis of Water, 646.
Stdart, Mr.:—Mineral conditional purchases of, 52, 58, 125. 167, 646, 653, 685.
Sugar:—Value of various samples, 245.
Sugar Refinery:—Assessment on, 176.
Summer Hill:—Station-house, &c., 298, 421, 528.
Summonses:—Issue of ca. sa. in Metropolitan Police Court, 266.
Sunnay Leconders — In Theatres &c., 532, 615
                     SEAMEN:
                    Shipping of, at Newcastle, 45.
Stamp duty on receipts for wages to, 787.
SEAMEN ON THE "HIGHMOOR":—Treatment of, 88.
SECRETARY, ACTING, FOR PUBLIC WORKS:—Salary of,
                     SELECTORS:
                    Selectors:—Government assistance to, 376.
Sempill, Mr.:—Estate of, 68, 393.
Service of Process:—On Government Officials, 645.
                     SEWERAGE:
                              EWERAGE:—
Victoria Barracks, 97.
Parramatta, 120, 129, 140, 538, 573, 574.
Drainage of Sydney and Suburbs, 89, 264.
Bondi, 203.
Shea's Creek, 391, 510.
Bourke-street, 398, 470.
Comber-street, Paddington, 713.
Bricks used in building sewers, 756.
Blasting in sewers, 797.
HEEF:—
                     SHEEP:
                   SHEEP:—
Quarantining of, for scab, 303, 682, 703.
Railway Trucks for, 8.
Travelling, 311.
Return under Act, 397.
Contributions under Acts, 408.
SHIPS:—Hours for discharging of, 304.
SHOALHAVEN:—Gunpowder licenses, 622, 645.
SHORTHAND WRITING:—In High Schools, 616.
SHOW GROUND:—Gulgong, 20.
                                                                                                                                                                                                                                                                                                                      SUMMONSES:—Issue of ca. sa. in Metropointan Poince
Court, 266.
SUNDAY LECTURES:—In Theatres, &c., 532, 615.
SUPERANNUATION AND REWARD FUNDS:—Police, 525.
SUPERANNUATION FUND (See "CIVIL SERVICE.")
SUPERINTENDENT OF FIRE BRIGADES:—Appointment of,
                                                                                                                                                                                                                                                                                                                      291.
Supply Bills:—Amount of, 652.
                                                                                                                                                                                                                                                                                                                  291.

Supply Bills:—Amount of, 652.

Supreme Court:—
Number of writs issued, 87.
Accounts, 127.
Prothonotary, 550.
Business of, 619.

Surplus Revenue Account:—
Balance to credit of, 117, 260, 616, 681.

Surveys and Surveyors:—
State of work in the Department, 225.
Private work done by draughtsmen, 265.
Cost of Surveying Land, 154.
Certificate or license to Surveyor-General, 199.
Employment of Surveyor Townsend, 176.
Fees of Licensed Surveyors, 176.
Railway Surveyors, 307.
Survey of Public Parks, 368.
Temporary Draftsmen, 746.
Sutton Forest:—Governor's residence, 45, 557.
Sweeping Allowance:—To teachers, 549.
Sweeps:—Legality of, 46.
Sydney and Suburbs:
Drainage of, 89, 264.
Water Supply, 283, 321, 327, 417, 456.
Sydney Hospital:—Accommodation in, 441, 516.
Tabrabucca:—School, 39, 545.
Tallewang:—Public School, 57.
Tambargogra:—
M'Mahon Shaft, 119.
                     SHOW GROUND:-Gulgong, 20.
                    Defaced coin in circulation, 634.
Coinage of, in Sydney, 737.
Mining at Emmaville, 797, 803.
SILVERTON:—
                   SILVERTON:—
Telegraph to, 633.
Water Supply, 677.
Miners rights, 695.
Mining registrars, 729.
SIMPSON, MR. SURVEYOR:—Report of, on Mrs. Clyne's case, 116.
SINGLETON:—
Religions to Novementa, 20, 167 (2)
                   Railway to Newcastle, 30, 165 (3).
Evening Public School, 120.
Railway Bridge, 165.
SIR JOHN YOUNG CRESCENT:—Drainage of, 707.
SLADEN, MR.:—School Attendance Officer, 46, 107.
SMALL DEBTS COURT:—Greta, 677.
SMALL, WILLIAM LLOYD:—The case of, 780.
SMALL-POX:—
Composition to Man, L. J. B. 11, 579.

SMALL-FOX:—
Compensation to Mrs. Julia Russell, 556.
Alleged case at Forbes, 652.
Suspension of Medical gentleman attending patients at the "Orient" Hotel, 686.
The patient Hammond, 720 (2).
SMITH, THE HON. JOHN:—Case against George Millgate, 347

                                                                                                                                                                                                                                                                                                                      TAMBAROORA:—
M'Mahon Shaft, 119.
                SMITH, THE HON. JOHN:—Case against George Minigaue, 347.

SMITH, Mr. John:—Road through farm of, 452.

SMITHFIELD:—Public School, 303.

SMYRKE, EMMA:—Case of, 673.

SNAKE-BITE:—Remedy for, 393.

SNOWY RIVER:—Bridge, 44.

SODWALLS:—Railway Siding, 24.

SOFALA:—Road, 549.

SOLOMON, PERCY:—The case of, 154.

SOUP KITCHEN:—Assistance to Immigrants, 634.

SOUTH GOULBURN:—Public School, 474.

SPIRITS:—Inspection of, 304.

SPORTSMAN'S CREEK:—Bridge, 140.

SPRING GROVE:—

Milling Company's Siding, 111.

Station Buildings, 124.

SPRING HILL:—Station buildings, 124, 490, 597, 687, 767.

SPRINGWOOD:—
                                                                                                                                                                                                                                                                                                                                 Road, 549.
                                                                                                                                                                                                                                                                                                                       TAMWORTH :-
                                                                                                                                                                                                                                                                                                                                Case of female prisoner in Gaol, 96, 316.
Post and Telegraph Office, 334, 451, 483.
                                                                                                                                                                                                                                                                                                                 Post and Telegraph Office, 334, 451, 483.

Tanks:—

Boggy Creek and Galathera, 71.

Between Gunnedah, Mellaly, and Coonabarabran, 72.

Girilambone, 97, 146, 168.

Murray Hut, 231.

On Olden's conditional purchase, 240.

Public, 428, 633.

On Nyngan and Bye Rock Roads, 566.

Return respecting, 733.

Wilga, 768.

Taralga:—Public School, 691.

Tarefian Way:—Lighting of, 89.

Taraago:—Railway, 44.

Tea:—Duty on, 240.

Teachers (See "Education.")

Technical Education:—Seat of Mr. G. F. Poole on Board of, 107.

Telegraphs:—

Office of Wolley Cudgegong and Uford. 29.
                    SPRING HILL:—Station bu
SPRINGWOOD:—
Fence near Station, 107.
Station buildings, 111.
Road, 133.
                    SQUATTERS:—Government assistance to, 376.
STAMP DUTIES:—On receipts for seamen's wages, 787.
STANDING ORDERS COMMITTEE:—Particulars of meetings,
                                                                                                                                                                                                                                                                                                                    Telarah:—Road, 101.
Telegraphs:—
Offices at Wollar, Cudgegong, and Ilford, 29.
Station, Albury, 47, 550.
Office, Armidale, 59, 253, 254.
Rate to Parramatta, 95.
Operator, Cargo, 111.
Messrs. Miller & Hulme, 171.
Extension of the given telaram mattal.
                  417.

STANMORE: —Railway Bridge, 166.

STEAM ENGINES: —For Fire Brigades, 703.

STENT, Mr.: —Conditional purchase of, 160.

STEPHEN, MESSRS. M. H. & C. B.: —Employment of in Crown cases, 716.

STEWART'S CASE: —Trial of, 359, 382.

STIPEDILARY MAGISTRATES: —Appointment of temporary, 434
                                                                                                                                                                                                                                                                                                                                Extension of the sixpenny telegram system, 184, 235, 394.
                                                                                                                                                                                                                                                                                                                                  394.
Volunteers in Department, 241.
Distance between Orange and Forbes, 255.
Office, Fairfield, 265.
Office, Jindera, 312.
                     Spirling, William:—Compensation to, 510. Sr. James's:—Public School; 696.
```

```
QUESTIONS (continued):—
TREES, PLANTING OF:—
In Municipalities, 47.
In School Grounds, 669.
TRIAL BAY:—Prison, 284.
QUESTIONS (continued) :-
               ESTIONS (continued):—

Telegraphs (continued):—
Line from Mount Hope to Euabalong, 401.
Operator for Lawson, 447.
Cartage of material, 451.
To Narrabri, 474.
Weekly receipts from certain offices, 601, 674.
To Silverton, 633.
Delivery of telegrams in the Suburbs, 677
Temperance Hall:—Newtown, 642.
Temporary Draughtsmen:—Pay of, 746.
Temporary Draughtsmen:—Pay of, 746.
Temporary Stipendiary Magistrates:—Appointment of, 434.
                                                                                                                                                                                                                                                                 TRIGONOMETRICAL STATIONS:—Reserves for, 265.
                                                                                                                                                                                                                                                                  TRUCKING YARDS:
                                                                                                                                                                                                                                                                        Glen Innes, 493.
Narrabri, 751.
                                                                                                                                                                                                                                                                 TRUST FUND ACCOUNTS:—Balance at credit of, 260.
TUESDAYS:—Government Business on, 367.
Tug:—For Bellinger River, 176.
                                                                                                                                                                                                                                                               TUG:—For Bellinger River, 176.

TUGGERAH LAKES:—Opening entrance to, 538.

TUMBERUMBA:—Court-house and Telegraph Office, 236.

TUMUT PLAINS:—School Buildings, 551.

TUNNABUTTA:—Public School, 167, 322, 531.

TUONY, JOHN:—Conditional Purchases of, 376, 686.

TURON:—Road to Hill End, 536.

TWO MILLIONS LOAN:—For Public Works, 502.

TYPHOID FEVER:—

On Railway, Homebush to the Hawkesbury River, 284, 289.

At Prospect Waterworks, 318.

UAABRY:—Road to Gulgong, 453.

ULAN:—Village reserve, 617.

ULITIMO:—Tramway, 168, 329, 470.

UNCLAIMED LETTERS:—Particulars of, 558.

UNDER SECRETARIES:—Communication of, with Members, 681.
                   TENDERS:
                          For Dredges, &c., by the Atlas Engineering Company,
                           For Public Works, 65.
                  Tent Hill:—
Public School, 427.
Road from to the Tableland, 715.
Terrara:—Wharf, 150.
Theatres:—
Opposition of 57, 201, 505
                   Overcrowding of, 57, 291, 505.
Sunday Lectures in, 532, 615.
Thompson, Mr. Lindsay:—Report on Oyster Fisheries,
                    THOMSON-STREET:—Land facing, 303, 451.
                  THOMSON-STREET:—Land facing, 305, 451.

THREE-MILLIONS LOAN:—
Amount expended, 7, 43, 133, 185.

Paragraph respecting, 34.

THREE-MILLION SURPLUS:—State of, 17.

TIFFIN-BORER:—Purchase of, by the Government, 23, 126.
                                                                                                                                                                                                                                                                                  681.
                                                                                                                                                                                                                                                                    Under Secretary:—To Department of Public Instruc-
                                                                                                                                                                                                                                                                    tion, 510.
UNEMPLOYED:—In Sydney and Suburbs, 245, 447, 448,
                 TIMBER:—
For Railway purposes, 276, 803.
Licenses, 460.
Reserves, 574.
                                                                                                                                                                                                                                                                   453, 478.
UNIVERSITY:
                                                                                                                                                                                                                                                                  Evening lectures, 59, 279.
Duties and salaries of Professors, 89.
UPPER BURRA:—Road on, 312.
UPPER MANILLA:—School, 34
UPPER GILMORE:—Road, 551.
                   Tingha:—
Court House, 485, 730.
Road through, 485.
                   TOBACCONISTS:

Licenses to, 452.

Refund of duties to De Beer, Hart, & Co., 477.

Licenses, 460.
                                                                                                                                                                                                                                                                           Public School, 106.
Court-house, 115.
Railway traffic, 755, 775.
                                                                                                                                                                                                                                                                 Railway traffic, 755, 775.

URANA:—
Reserve in County of, 309.
Ringbarking on Reserve, 313.

URIANA:—Post Office, 133.

VALE OF CLWYDD AND LITHGOW:—Road through, 714.

VAUGHN & MAY:—Contract of, 184.

VECETABLE CREEK:—
Mining Reserve, 39, 140, 407, 437.
Mineral leases, 339. 
Road to Inverell, 498.
Road from, to Severn River, 715.

"VERNON":—Alleged ill-treatment of boys on, 608.

VETERINARY:—
Employment of Surgeons by the Government, 388, 501.
School; 505, 521.

VICE-PRESIDENT OF THE EXECUTIVE COUNCIL:—Filling of vacancy, 18.

VICTORIA BARRACKS:—
Sewer, 97.
Recreation ground at rear of, 460, 776.

VOLUNTEERS:—
Formation of Corps, 60.
In Telegraph Depositment, 241.
                 Licenses, 460.

Tolls:—
On Ferries, 68.
Waterloo, 699.
Toggong:—Public School, 417.
Torpedo Boats:—Order for, in England, 7.
Torpedo Corps:—Particulars of, 341, 434.
Townsend, Surveyor:—Employment of, 176.
Townsend Cylinder Machine:—Inspection of, 356.
Trade Marks Act:—Prosecutions under, 235, 307.
Traffic:—Between the City and Woolloomooloo, 467.
Training Schools (See "Education.")
                     Tramways :-
                            RAMWAYS:—
Advertising in cars, 13.
Waverley, 46.
Season Tickets, 68, 470.
Widow of the late Mr. M'Gregor, 77.
Railway passes for employés, 82.
Iron blocks for, 82.
Over-head bridge, Parramatta, 89.
Newtown—Marrickville, 102.
Ultimo and Pyrmont, 168, 329, 470.
Camden, 226.
                                                                                                                                                                                                                                                                           OLUNTEERS:—
Formation of Corps, 60.
In Telegraph Department, 241.
Payment of Members by Captain Byrnes, 299.
Engineer Corps, 340.
Torpedo Corps, 341.
Encampment at Middle Head, 424 (2).
Valises for Force, 424.
Illawarra and Kiama, 442, 555.
                            Ultimo and Pyrmont, 168, 329, 470.
Camden, 226.
North Shore, 226, 376, 388, 794.
Particulars of designs of cars, 241.
Newtown and Glebe, 243.
Free passes to married men of Artillery, 321.
Pay of injured employes, 347, 376.
Castle Hill and Baulkham Hills to Parramatta, 351, 394, 608
                             608.

Management of, 361, 591.

Turn-table for combined motor and car, 437.

Number of applicants for employment, 442.

Arrangements at Redfern Station, 469.

Bondi, 479, 482, 489, 490.

Waiting-room, Randwick, 493.

Dismissal of conductors, 498, 509.

Dismissal of James O'Connell, 509.

Mr. O'Brien, 518.

Carrying Firearms in cars. 551.
                                                                                                                                                                                                                                                                     Illawarra and Kiama, 442, 555.
Lieutenant Owen, 555.
Parade on Queen's Birthday, 608.

Votes and Proceedings of the Legislative

Assembly:—Cost of, 556, 584.

Wagga Wagga:—
Company's bridge, 91.
Engine-sheds, 123.
Water Supply, 501, 502, 590.

Walcha:—Road, 31.

Walgett:—
                     Mr. O'Brien, 518.
Carrying Firearms in cars, 551.
Waterproof clothing, 641.
Workmen employed at repairing shops, 673.
Aprons for cars, 682.
Combined motor and car, 693, 733.
Clothing, 798.
TRANGIE:—Residence for Station-master, 704.
TRAVELLING ALLOWANCES:—
To public officers, 107.
To Police and Warders, 265.
TRAVELLING STOCK:—Reserve. 111, 382, 418.
                                                                                                                                                                                                                                                                      Walgett:—
Local School Board, 120.
                                                                                                                                                                                                                                                                               Mechanics Institute, 125.
                                                                                                                                                                                                                                                                      Mechanics Institute, 125.
Gaol, 356.
Streets, 362, 615.
Water Supply for Public School, 421.
Liquor supplied to aboriginals, 517.
Police Magistrate, 565.
Main street, 615.
Railway, 589, 615.
School of Arts, 737.
WALLAMBA RIVER:—Land business, 498,
                       Travelling Stock:—Reserve, 111, 382, 418, 428, 453; 696, 780.
```

# REFERENCES TO THE VOTES AND PROCEEDINGS, VOL. 1-SESSION 1883-4.

```
QUESTIONS (continued):—
Wallerawang:—
Engine-sheds, 20.
Cemetery, 57.
Walsh:—The case of, 284.
Want, Johnson, & Scarvell:—Papers, 473.
Warath:—Police Magistrate, 347, 359.
Ward, Mr. E. G.:—Registrar-General, 339.
Warders in Gaols:—
Applications for employment as, 427.
Holidays for, 510.
Illness of, 558.
Waren:—Post and Telegraph Office, 397.
Warren, Dr.:—Case of 537.
"Warnick":—Immigrants by, 361.
Water Frontage, Darling Harbour:—Reclamation of, 798.
Water Supply:—
Mudgee, Gulgong, and Hill End, 51, 544.
Nenean 59, 241, 260
                                                                                                                                                                                                                                                                                                                                                                       QUESTIONS (continued) :- WHARFS :-
                                                                                                                                                                                                                                                                                                                                                                                               WHARFS:—
Newcastle, 30.
Circular Quay, 88.
Neutral Bay, 134.
Terrara, 150
Nowra, 362.
Model for Improvement of, 502.
WHARF AND STORE:—Coopernook, 126.
WHARFAGE:—
                                                                                                                                                                                                                                                                                                                                                                                                  WHARFAGE:—
Report on Scheme and City Railway, 298.
                                                                                                                                                                                                                                                                                                                                                                                            Report on Scheme and City Railway, 298.
Rates on wool, 489.
Improvements, 574.
WIDDEN CREEK:—Bridge, 544.
WILDEN CREEK:—Bridge, 51, 544.
WILGA:—Tank, 768.
WILLIAM:—Tank, 768.
WILLIAM HENRY-STREET:—Bridge, 217, 470, 569.
WILLIAMSTOWN:—Public School, 68.
WILLOWS, MR. ANTHONY:—Appointment of, 116.
WILLS:—In Registrar-General's Office, 634.
WILPINJONG:—Public School, 532 (2).
WINDEYER:—
Police Station, 32.
                                      ATER SUPPLY:—
Mudgee, Gulgong, and Hill End, 51, 544.
Nepean, 52, 341, 362.
Mr. Lackey's appointment, 78.
Conservation of water, 93, 124, 448, 700.
                      Mr. Lackey's appointment, 78.
Conservation of water, 93, 124, 448, 700.
Tiffin borer, 126.
For Picton Station, 226.
St Leonards, 279.
Sydney and Suburbs, 283, 321, 327, 417, 456.
Glen Innes and Emmaville, 300.
Granville Public School, 303, 318.
Grenfell and Young, 311.
For Schools in the Gloucester Electorate, 311.
For Country Schools, 389.
Public School, Walgett, 421.
Public-house on reserve, 452.
Albury, 463, 502, 584, 590.
Wagga Wagga, 501, 502; 590.
Goulburn, 502, 590.
Hunter River, 515, 537, 630.
Capertee, 554.
North Shore, 556, 794.
Silverton, 677.
Bathurst, 682.
Lithgow, 734.
Waterloo:—Toll-bar, 699.
Water Tanks:—For Mr. Barbour, 738.
Water used for Street Watering:—Analysis of, 646.
Watkins, Edwin:—Conditional purchase of, 585.
Watman, Mr.:—Claim of, 397.
Waverley Station:—Post Office, 32, 554.
Waverley:—Tram line, 46.
Weaking, Mr.:—Ganger at Eveleigh, 195.
Weaver, Mr. R.:—Cacing Chief Inspector, 116.
Webber v. Traill:—Case of, 617, 699.
Wee Waa:—
Road to Goangora, 244.
Magistrates, 381.
Public School, 574.
Weights and Measures:—Papers in case of Mr. Dent, 221.
Weight:—
Agrees Laghlan River, 26, 201
                                                                                                                                                                                                                                                                                                                                                                                                          Police Station, 32.
Court of Petty Sessions, 39.
Bridle Track, 516.
Reserve, 536.
Court of Petty Sessions, 557.
                                                                                                                                                                                                                                                                                                                                                                                                WINDSOR :-
                                                                                                                                                                                                                                                                                                                                                                                                 Illegal possession of Common, 91, 106.
Railway Station, 289.
WINES:—Inspection of, 304.
                                                                                                                                                                                                                                                                                                                                                                                             WINES:—Inspection of, 304.

WINGHAM:—
Site for Agricultural Ground, 32.
Public School, 209.
Recreation Ground, 284, 460.

WIRE AND GALVANISED IRON:—
Rates on, 150.
Duty on, 185.

WISEMAN'S FERRY:—Punt, 195.

WOID'S LAND:—Resumption of, 437.

WOLLAR:—
                                                                                                                                                                                                                                                                                                                                                                                                WOLLAR:
                                                                                                                                                                                                                                                                                                                                                                                                WOLLAR:—
Telegraph Office, 29.
Police quarters, 43, 616.
Public School, 521, 598.
Roads, 526.
WOLLOMBI:—Roads in Electorate of, 348.
                                                                                                                                                                                                                                                                                                                                                                                             WOLLOMBI:—Roads in Electorate of, 348.
WOLLONGONG:—
Land resumed at, 23.
Road near Dam, 482.
Artillery Corps, 555.
Garden Hill Estate, 562.
Magistrates, 593.
Public School, 742.
WOODEN PAVEMENT:—
Parramatta-street, 141, 297, 442, 637, 669.
Crown-street, 738.
WOOL:—
                                                                                                                                                                                                                                                                                                                                                                                            Crown-street, 738.

Wool:—
Wharfage rates on, 489.
Charge for carriage of, 657.

Woollahra:—Post and Telegraph Office, 270, 319.

Woollomooloo:—Traffic between and the city, 467.

Woore, Mr. J. C.:—Duties of, as Police Magistrate, 91.

Workshops Act:—Introduction of, 682.

Wright, Heaton, & Co.:—
Carting done for the Government by, 58.
Goods sent by Railway, 90.
Security given by, to Government, 175.
Rebate received by, on wool, 175.
Goods shed at Armidale, 207.

Wright's Grant:—North Willoughby, 134.

Writs:—Supreme Court, 87.

Yanco:—Railway Station, 453.

Yanco Creek:—Opening of entrance of, 651.

Young:—Water Supply, 311.

"Zealandia":—Case of Dr. Warren, 537.
                             WEIR:-
                                        Across Lachlan River, 26, 391.
Duck Creek, 590.
                           Wells:—
Ilford, 64.
Murray Hut, 289.
Public, 428, 633.
Baloola and Normiston, 738
                            Baloola and Normiston, 738

Wellington:—
Electoral Roll, 376.
Gaol, 387.

Wentworth Park:—
Flooding of Property at, 527, 720.
Sewerage Works, 561, 608.

Werris Creek:—
                            WERRIS CREEK:—
Railway refreshment rooms, 33, 161, 391, 687, 733.
Railway to Gunnedah, 79.
Railway to Narrabri, 474.
WHALING ROAD:—Reserve fronting, 59, 77, 134, 245, 704.
```

	VOL.	PAGE.
COUNT AND ANGWEDS.		•
ESTIONS AND ANSWERS:— Sessional Order passed, 11.		
INLAN, INSPECTOR (See "FISHERIES.")		
IRINDI RAPE CASE (See "DUNCAN, JESSIE JANE.") ORUM (See "NO QUORUM.")	•	
ORUM BILL (See "LEGISLATIVE ASSEMBLY QUORUM BILL.")		
	,	
<b></b>		
${f R}$		
BBITS:— Proclamation under Act laid on Table, 14	9	269
Correspondence in regard to the introduction of Tuberculosis in, laid on Table, 191	9 4	271
List of persons appointed as Inspectors, laid on Table, 418, 491	. 9	371 275
ILWAYS:—		
RAILWAYS AND TRAMWAYS:—	h 4	1
Report for 1882, laid on Table, 2  Do. for 1883, do 799		205
Mr. John Fowler, C.E.:— Return to Order (Session 1883) laid on Table, 2		743
WRIGHT, HEATON, & CO.:—		, 10
Return showing amount paid to by Government from 1880 to 1883, laid on Table, 2	5	879
MURRUMBURBAH-BLAYNEY LINE:— Return to Order (Session 1883) laid on Table, 2	li ,	1091
Copy of Plan. Section, and book of reference of the second part of, being from Young to Blayney,		
laid on Table (as exhibits), 187; approved of by House, 342; proposed amendment to refer question to Committee, negatived, 342.		·
CULCAIRN TO GERMANTON AND TUMBERUMBA, AND CULCAIRN TO COBOWA:—		
Reports of Surveyors Melrose and Miller, laid on Table, 3	ו	987
CULCAIRN TO GERMANTON:— Motion made (Mr. Lyne) for copies of plans, surveys, &c., in connection with trial survey, 804.		
REPORTS OF RAILWAY TRIAL SURVEYORS:—	,	,
Further Return to Order (Session 1881) laid on Table, and not ordered to be printed, 3.  REFRESHMENT ROOMS:—		
Regulations for Sale of Liquor at, laid on Table, 20	11	279
To Deniliquin:— Petition from Deniliquin in favour of, presented, 26	h	1133
LLLAWARRA:—	[ ]	
Motion made (Mr. McEllone) for copies of correspondence, &c., in reference to the proposed deviation of, and of plans showing names of persons through whose land the proposed		
deviation would run, 26; Return to Order laid on Table, 93		1003
STATIONS AND PLATFORMS:— Motion made (Mr. Gould) for particulars respecting, 35; Return to Order laid on Table, 157		789
GREAT NORTHERN:	11	
Motion made (Mr. Gould) for return showing number of tickets issued on, 36; Return to Order laid on Table, 135		1027
STATIONS SIDINGS AND BRIDGES:—		
Motion made (Mr. Poole) for return showing particulars respecting alterations and additions to &c., 47; Return to Order laid on Table, 474		791
Messrs T. R. Smith & Co.:—		
Motion made ( <i>Mr. Melville</i> ), for return of amounts owing by the firm of, to the Government, for demurrage, 49; Return to Order laid on Table, 270	11	787
Mr. Scott. Locomotive Engineer:—	11	
Report of, on observations in England and America, laid on Table, 53		891
Werris Creek to Gunnedan:— Return to Order (Session, 1881) laid on Table, 79	.	1029
Passes granted to persons other than Immigrants:— Motion made (Mr. Burns) for Return respecting, 80; Return to Order, laid on Table, 103	11	741
HIGH-LEVEL RETORE ACROSS DARLING HARROUR	11 .	(*)
Motion made (Mr. Merriman) for copies of letters, plans, &c., having reference to the erection of 103; Return to Order, laid on Table, 532	$\mid \  \mid \  \mid $ 5	· 989
Wollongong Station:—		
Motion made (Mr. McCourt) for copies of all Papers, &c., respecting site for, 109; Return to Order laid on Table, 196	.	1021
Select Committee for consideration of plans, &c., of proposed—Railway Routes Com-	1	102
MITTEE:-	11 .	
Motion made (Mr. Poole) in favour of appointment of, and ruled out of order, and withdrawn, 109 Motion again made (Mr. Poole), and agreed to, 197; rescinded, on motion of Mr. Pigott, 286.	Ή.	
Narrabri and Boggabri Stations:—		
Motion made (Mr. Dangar) for Return showing particulars of traffic at, 120; Return to Order laid on Table, 210		103
RAILWAY LOAN VOTES:—	11	
Motion made (Mr. Poole) for Return showing particulars as to expenditure of, 132; Return to Order laid on Table, 609	<u>'</u>	95
Do do 696.	{	
CONVEYANCE OF RAILWAY MATERIALS:—  Motion made (Mr. Hutchinson) for Return showing rates charged for, and copies of Correspondence		
in reference to. 132; Return to Order laid on Table, 352		86
TRIALS OF COAL FROM COAL-MINES ON GREAT SOUTHERN RAILWAY:—  Return to Order (Session, 1881) laid on Table, 135	-	81
ELECTRIC LIGHT AT REDFERN STATION:— Return to Order (Session 1883) laid on Table, 135		
Return to Order (Session 1883) laid on Table, 135		739
TRAFFIC DEPARTMENT:— Motion made (Mr. Hugh Taylor) for return showing particulars of working of, 151; Return to	<b> </b>	ľ
O 1 1 1 M I 1 100	.11	88
Order laid on Table, 222	11	Į.

REFERENCES TO THE VOTES AND PROCEEDINGS, VOL. 1—SESSION 1883-4.	:	PAPERS.
	vor.	PAGE.
${f R}$	•	
RAILWAYS (continued):—		
FREE PASSES:— Motion made (Mr. Cameron) for granting of, to Tramway Employes, 178.		
LIVE STOCK TRAFFIC:—  Motion made (Mr. Wilkinson) for appointment of Board to inquire into working of, 179; Report		
laid on Table, 519.	) ፡	939
Copies of minutes and reports respecting complaints as to irregularities and delays in, laid on Table, 196	'	927
RAILWAY TO NYNGAN-AMOS & Co:-		-  -
Motion made (Mr. Combes) for correspondence, &c., respecting the bonus granted to Messrs. Amos & Co., 179.	5	
SOUTH COAST RAILWAY:— Copy of paper, on subject of route, laid on Table, 191		1019
LMPLOYES IN DARLING HARBOUR YARD AND AT LEVELEIGH:—		1010
Motion made (Mr. Abigail) for return showing number of men and wages of men employed at, 196; Return to Order laid on Table, 428	}	857
RESUMPTION OF LAND, IN GEORGE AND PITT STREETS, FOR TRAM OR RAILWAY PURPOSES:— Return to Order (Session 1883) laid on Table, 204	ģ	. 599
FODDER FORWARDED FROM SYDNEY TO NYNGAN AND NEVERTIRE:—  Return showing quantities of, laid on Table, 200	` ,	
To the Fish River Caves:—	}	881
Petition from Oberon in favour of, from Tarana, presented, 200		1127
Motion made (Mr. McElhone) for copies of correspondence &c., in reference to Leasing of to		<b>-</b> ~-
Hudson Brothers, 210; Return to Order laid on Table, 474		. 737
Motion made (Mr. Day) for the abolition of differential rates, and debate adjourned, 211; Order of the Day postponed, 298, 364; debate resumed and motion negatived, 414.		
Mr. Burnett, late Locomotive Engineer :—		
Motion made (Mr. McElhone) for copies of correspondence, &c., between, and Mr. Goodchap, which led to the dismissal of Mr. Burnett, 227; Return to Order laid on Table, 232		745
FREE PASSES TO SCHOOL CHILDREN:— Motion made (Mr. McLaughlin) in favor of, to children who do not attend Public Schools, and		
negatived, 228.	,	,
Tenders for Rolling Stock:— Motion made (Mr. Abigail) for return showing particulars of, 246; Return to Order laid on		
Table, 392.	i l	711
TO INVERELL:— Motion made (Mr. Proctor) for copies of reports, minutes, plans, &c., in reference to, 142; Return		
to Order laid on Table, 196  Line from Glen Innes to Inverell:—		1071
Motion made (Mr. Murray) for copies of letters, reports, &c., relative to the survey of, 271;		1056
Return to Order laid on Table, 453		1077 1087
Do Inverell and district in favour of, presented, 551		1089
Motion made (Mr. Targett) for return of, on parcels and produce, on the three main lines, 271		
Return to Order laid on Table, 363	1 1	877
Petition from Wagga, Hay, and Narrandera, respecting erection of, so as not to impede the navigation of the river, presented and read by Clerk, 285		1131
JOHN ROYPIPGH MILES		1101
Motion made (Mr. A. G. Taylor) for copies of correspondence connected with application of, for employment in department of, 287; Return to Order laid on Table, 342	<b>5</b> 5	785
LINE FROM GUNNEDAH TO NARRABRI, via BOGGABRI:— Statement showing cost of construction of, laid on Table, 291		1033
Southern and South-Western Lines:—	.	1000 .
Petition from Wagga Wagga, asking for a Select Committee to inquire into arrangements for working of, presented, 291.	{	1129
GREAT SOUTHERN LINE:— Copies of reports and minutes by the Commissioner in reply to a letter in the Melbourne Argus,		
signed "Veritas," laid on Table, 300	.	1095
SURVEYORS:—  Return showing names and dates of appointment of, laid on Table, 309		981
TRAFFIC AT URALLA:—  Motion made (Mr. Copeland) for return showing, for 1883, and revenue earned, 309; Return to		
Order laid on Table, 342.		887
MUDGEE:— Motion made (Mr. Day) for copies of minutes having reference to the Vote taken and supple-		
mented for construction of, 314.	.	
Applied for and granted, from 1880 to 1883, laid on Table, 322, 478		983, 985
YARDS AT PENRITH:— Return respecting, laid on Table, 363	•	1099
DUMP CARS:—(See also "Purchase of Rolling Stock").  Motion made (Mr. Sydney Smith) for copies of minutes, &c., having reference to the ordering of,		
from Carson, Woods, & Co., 363; Return to Order laid on Table, 478; referred to Select		c
Committee on "Purchase of Railway Rolling Stock," 670		447
Return showing, laid on Table, 394		965
Motion made (Mr. Combes) for Select Committee to enquire into, and House counted out, 396.		
Motion made (Mr. R. B. Smith) for copies of instructions, reports, &c., relating to, 413; Return		
to Order laid on Table, 643  To Oberon:—		1053
Motion made (Mr. Targett) for resumption of survey of 429.		
FROM ORANGE TO FORBES vid CUDAL:— Petition from Condobolin and district in favour of, presented and read by Clerk, 511		1109
	, <b>,</b>	-

REFERENCES TO THE VOTES AND PROCEEDINGS, VOL. I—SESSION 1883-4.	P	APERS.
	VOL.	PAGE.
R		*
RAILWAYS (continued):— FROM BORENORE vid CUDAL AND EUGOWRA TO FORBES:—		4444
Petition from town and district of Forbes in favour of, presented, 539		1111 1113
From Molong to Manildra:— Petition from Manildra in favour of, presented, 551		1115
Do Parkes do do and read by Clerk, 567		1117
Petition from Garra in favour of, presented, 551 SIDINGS:—		1119
Motion made (Mr. Garrett) for Return showing number of, put in at the instance of private individuals, 579.		
TRAFFIC BETWEEN NEWCASTLE AND SINGLETON:— Motion made (Mr. Gould) for Return showing particulars of, 594; Return to Order laid on		
Table, 781		889
Motion made (Mr. See) for copies of correspondence and reports and list of petitions respecting Trial Surveys for, 599; Return to Order laid on Table, 700		1035
ARMIDATE AND GLEN INNES:— Petition from Armidale respecting the contractor running trains on line before its completion,		1000
présented, 624.		1137
PEARCE'S CORNER TO NORTH SHORE:— Plan, section, and book of reference, laid on Table (as Exhibits), 658; approved, 676.		
PURCHASE OF ROLLING STOCK:—(See also "DUMP CARS"):—  Motion made (Mr. Sydney Smith) for Select Committee to inquire into purchase of, for Railway		
and Tramway Works, 658; Return to Order, "Dump Cars," referred, 670; Return to Order "Railway Springs for Engines and Carriages" (Session, 1879-80), referred, 674; leave given		
to Committee to sit during an adjournment of the House, 788; Report brought up, 800 Minute of the Hon. F. A. Wright laid on Table, 800	.   -	465, 707
Petition from Mr. Carson Woods, praying for leave to be heard by Counsel before Select Committee presented and read by Clerk, 716		709
To WILCANNIA:— Petition from Wilcannia and district in favour of, presented, 662	5	1121
STATIONS AND PLATFORMS ON THE SOUTHERN LINE :— Return respecting, laid on Table, 674		815
RAILWAY ACCOUNTS:—  Minute of Commissioner respecting Mr. Garvan's statement, laid on Table, 674	11	967
FROM NYNGAN TO WILCANNIA via COBAR:— Petition from Cobar and district in favour of, presented and read by Clerk, 678		1123
FROM MUDGEE TO COONAMBLE:— Petition from Coonamble and district in favour of, presented and read by Clerk, 686	11	1107
JERILDERIE TO DENILIQUIN:— Petition from Railway League in favour of, presented, 688	1 1	1135
TIGERTS ISSUED TO SINGLETON:— Motion made (Mr. Gould) for Return showing number of, made on certain days, 693.		
RAILWAY TO SILVERTON:—  Petition from Menindie in favour of, presented, 704	] [	1125
CITY EXTENSION:— Plan showing route of, laid on Table as an exhibit, 730.		1220
FROM ORANGE TO FORBES via MOLONG, AND FROM BORENORE TO FORBES via CUDAL:— Motion made (Dr. Ross) for copies of letters, telegrams, reports, &c., having reference to, 742.		,
EXTENSION TO WALGETT:— Petition from Maitland and Morpeth Districts, presented and read by Clerk, 756		1101
Do Dubbo, Talbragar, Marthaguy, &c., presented and read by Clerk, 768	.	1103 1105
Moss Vale and Bowral Stations:—  'Motion made (Mr. Badgery) for Return showing quantity of goods and stock inwards and outward.		1100
at, since 1st January, 1882, 766; Return to Order laid on Table, 805	.]	1097
CATHERINE BUTTERLY:— Petition from, respecting the death of her son by accident, and praying the House to take her case		1190
into consideration, presented, 747.  EXTENSION FROM TENTERFIELD TO THE QUEENSLAND BORDER:—	11	1139
Plan, section, and book of reference laid on Table (as Exhibits), 794; approved of, 799  LAND TAKEN FOR RAILWAY PURPOSES.—		
Motion made (Mr. Brunker) for Return showing particulars of, since the Return printed of 12 March, 1879, 804.	"	
RAILWAY CARS :— Return respecting, laid on Table, 805.	زإ.	979
RAM AT QUARANTINE STATION, CANTERBURY:—  Motion made (Mr. Coonan) for copies of papers, &c., in connection with claim made by Sir John	[د	
Hay, or his agents, for the killing of, 109; Return to Order laid on Table, 185		٠.
REAL PROPERTY ACT:— Returns under, laid on Table, 2, 662	. 11	<b>857, 859</b>
Motion made (Mr. Murray) respecting Mr. J. G. Edwards's application to bring land under, 428 Return to Order laid on Table, 474	. 11	8 <b>53</b>
Motion made (Mr. A. G. Taylor) for copies of application made by William Lee, to bring land a  Bathurst Plains under, 460; Return to Order laid on Table (not printed), 609.		
RECEIPTS AND EXPENDITURE IN THE WEST OF THE COLONY (See "CROWN LANDS." REFRESHMENT COMMITTEE:—	'	
Sessional Order passed, 12. REGISTERED PAPERS (See "NEWSPAPERS, REGISTERED.") REGISTERED PAPERS (See "NEWSPAPERS, REGISTERED.")		
REGISTRAR-GENERAL'S OFFICE (See "LAND TITLES OFFICE.") REGULATIONS (See also "RULES AND REGULATIONS.")	-	
Laid on Table:— Fisheries Act of 1881 and Fisheries Act Amendment Act 1883, 2, 163, 196, 799	. 11	547, 549, 551, 553
Volunteer Force Regulation Act, 2,730  Matrimonial Causes Act, 3  Public Instruction Act, 9, 422, 653	. 6 . 6	475, 483 1079
Public Instruction Act, 9, 422, 653 Of various Legislative Assemblies, 261	7 2	1023, 1139, 1145
		•

REFERENCES TO THE VOTES AND PROCEEDINGS, VOL. 1—SESSION 1883-4.	<u> </u>	PAPERS.
	VOL.	PAGE.
<b>-</b>		
.EGULATIONS—continued :—		
LAID ON TABLE—continued :—	İ	
National Art Gallery, 9	. 7	1259
Timber, 14 Diseases in Sheep Acts Amendment Act, 14, 503	. 4	963
Sale of Liquors at Railway Refreshment Rooms, 20	. 11	279
Telephone System, 35, 157 Landing Stage, Circular Quay, 80	$\begin{vmatrix} 9 \\ 11 \end{vmatrix}$	651, 68
Immigration, 93	16	93
Volunteer Naval Artillery, 330 Tramways, 363	. 6	473
Tobacco Act, 402	7	1141
Mineral Leases in lieu of Regulation No. 14, 413	. 1 4	565
Customs Regulation Act of 1879, 460, 575  Workmistresses, 468	1 7	549, 58 1139
Emoluments of Public School Teachers, 493	1 7	1141
Fire Frigades Act, 594 Government Savings Bank, 609	. 11	669 1073
Gold-mining Leases, 730	4	563
EID, THE HON. G., H.—PRIVILEGE:—  Motion made (Mr. A. G. Taylor), That it be referred to the Committee of Elections and Qualifi		
cations to inquire and report whether the Honorable George Houston Reid a Member for	-l ·	
East Sydney, was not incapable of being elected or of sitting or voting as a Member of the	٠ ،	
Legislative Assembly, no notice to that effect having been published in the Governmen Gazette on his acceptance of the office of Minister for Public Instruction, 172; Report brough		Ì
up, 200: Ministerial Statement made by Mr. Stnart, 239. Sept declared recent 202	; .	
Mr. Burdekin elected and sworn, 311	2	153
SERVICE.")	1	
ELIGIOUS PÉRSUASIONS OF PUPILS ATTENDING PUBLIC SCHOOLS (See "EDUCATION." EPORTS :—		
Laid on Table:	ĺ	
Immigration for 1882, 2	רו	81
Insane for 1882, 2	ווה	87 515
Do for 1883, 498	11 .	545
Public Charities for 1882, and 1883	ال 8	637, 69
Railways and Tramways for 1882. 2	=	909, 96
Do. for 1883, 799 Prisons for 1882, 3	1 5	205
Do for 1881, 394	l ( R	.867 863
D0 I0r 1883, 700	1.3	873
Public Instruction for 1882, 9 Do for 1883, 394	17	587 763
University for 1882, 9	17 1	1187
Do for 1883, 624 "Vernon," 9  Cognitation Proposition Deposits on the 1999 14	6	1193 747
Occupation Dranch of Mines Department for 1882, 14	1	913
Do do 1883, 413 Mines Department for 1882, 14	4	941
Do for 1883, 511	)	151
Post Office for 1882, 14.  Do for 1883, 474.	a	355
Lands Department for 1882, 20	3	443
Do do 1883, 398	ી ર	53
City of Sydney Improvement Board, 48, 809  Mr. Scott on observations made in England and America on Locomotives, &c., 53	5 5	679, 68 891
Stock and Brands Branch of Mines Department for 1882, 66	1 4.	707
Do do do 1883, 585 Inscribed Stock Act, 80	9. 1	749 1029
Government Asylums for Infirm and Destitute, for 1882, 82		625
Do Do for 1883, 771 Lunacy for 1882, 82		631 509
D0 1885, 674	I <i>I</i> 1	513
Intercolonial Convention, 178 Chinese Camps, 196	al	1
vaccination for 1882, 196	$\begin{vmatrix} 11 \\ 6 \end{vmatrix}$	659 - 803
Census for 1881, 219 Police for 1883, 256	8.	1
Dr. Clark and Dr. Mackellar on Public Schools, 305	6 7	807 1007
Free Public Library, for 1883-4, 341, 368	7	1217, 12
Aborigines, 368 Wellington Gaol, 389	11 6	939 87 <b>7</b>
Sydney Grammar School for 1882, 394	7	1205
Fisheries, to 31st December, 1883, 398	7 11	1211
Forest Branch of Mines Department 428	4	447 8 <b>7</b> 9
Rabbit and Cattle Disease in Tasmania, 448 Museum for 1883, 511	9	275
Live Stock Trainc on the Kailways, 519	7 5	1231 939
State Children Relief Department, 522	6	763
Mining under Roads, 546 Calcutta Exhibition, 1883-4, 575	11	557 619
Road from Riverstone Railway Station to Blacktown Road, 662	9	1065
Canals and Irrigation in India, 674.  National Park, for 1883, 674.	.9 11	331 755
Royal Commission on Quarantine Regulations for Stock and Scab in Sheep, 696	11	799

REFERENCES TO THE VOTES AND PROCEEDINGS, VOL. I—SESSION 1883-4.	, I	APERS.
	VOL.	PAGE.
${f R}$		
EPORTS (continued):—		
Laid on Table (continued):—		200
Public Charities, and Schools of Art, for 1883, 720	6	693 567
Amsterdam International Exhibition, 1833, 751	h - 1	565
Byron Bay, 799		437
FROM SELECT COMMITTEES:— The Governor's Opening Speech, 5.		
Dubbo Gas Company's Incorporation Bill, 60.		53
St. Philip's Parsonage Bill, 80	!	179
Dubbo Cattle Sale-yards Bill, 93  Walgett English Church and Parsonage Land Sale Bill, 93		47 <b>2</b> 35
Hutchinson Estate Bill, 103		97
Saywell's Tramway Bill, 208		151
Mort Bay Improvement Bill, 248 Grafton Lighting Company's Bill, 257		127 79
Windsor Gaslight Company Bill, 267	[ 11	249
Monk-Wearmouth Colliery Railway Bill, 281		115
Forest Lodge near Tarlo Estate Bill, 281		67 89
Great Cobar Copper-mining Company Tramway Bill, 285  Armidale Gas Company's Incorporation Bill, 286	11	1
Singleton Gas Bill, 294	.[ ]	167
Engineering Association Incorporation Bill. 300	.11	59
Boroughs of Randwick and Paddington Bill, 320 Manly Gaslight and Coke Company's Bill, 330		15 105
Cootamundry Roman Catholic Church Land Sale Bill, 377	]	41.
Boorowa Roman Catholic Church Land Sale Bill, 377	را.	9
Address of Condolence with Her Majesty on the death of Prince Leopold, 383.  Appraisements of Town Lots of Temora, 386; adopted, 559	11	897
Ryan's Conditional Purchases at Wagga Wagga, 398	3	401
Tamworth Cattle Sale Yards Bill, 399	. 11	185
The case of Mr. J. H. Handsaker, 408; adopted, 419  Victorian Coal-mining Company's Bill, 425	3 11	175 191
Claim of Charles Stevens, 429	3	733
George Dougherty's Conditional Purchase, 483	. 3	757
Mr. Lamont Young and Party, 494	. 4	493 35
City Bank Act Extension Bill, 506 O'Doud's Estate Leasing Bill, 513	17	145
Victorian Coal-mining Company's Bill (No. 2), 519	.](	199
Stirling's Trusts Bill, 562	.1)	173
Patrick Hannan's Mining Claim at Temora, 578 Claim of Mr. Thomas Horton, 588	11	473 819
Mark Duffy's Conditional Purchase, 623; adopted, 676	. 3	451
Petition of Captain Armstrong, 639	٦. را.	775
Serisier's Estate Bill, 706 Bryen's Estate Leasing Bill, 722	11	.159
Newcastle Streets Bill, 751		139
Goulburn Hospital Site Sale Bill, 756	. زا.	73
Claim of Matthew McIvor to a Tin Mine at Pheasant's Creek, 758	4 11	417 909
Wallsend and Plattsburg Gas Company's Bill, 799	. 11	241
M'Ilveen and Clift's Conditional Purchases (Progress), 799	.  3	513
Purchase of Railway Rolling Stock, 800		465 625
Whaling Road, North Shore, 809		1041
From Elections and Qualifications Committee:—		170
Seats of The Hon. George H. Reid, and Mr. Francis B. Suttor, 200  Seat of Mr. R. M. Vaughn, 226	2	153 169
Seat of The Hon. H. E. Cohen, 304		183
ESERVES:— Timber:—		
Return to Order (Session 1883) laid on Table, 14	. 4	965
Motion made (Mr. Spring) for return of, in the Colony, and all particulars concerning, 197.	1	
Wallendbeen:—	1	
Motion made (Mr. Abigail) for copies of papers, &c., having reference to cancellation of, an Annie E. Smith's selection upon, 26; Return to Order laid on Table (not printed), 191.	4	
Vegetable Creek:—		
Petition from Emmaville respecting Mining Leases on, presented, 434	. 4	979
FROM COMMITTEE OF THE WHOLE:—		
Reported, 15 (2), 37, 41, 61, 74, 193, 201, 202 (2), 214, 353, 377 (2), 449, 457, 592, 620, 643, 647, 676	;,	
689, 694, 697, 749.  Agreed to 15 (2) 27 41 61 74 109 901 909 (2) 914 252 277 (2) 440 457 509 630 642 647 676	.	
Agreed to, 15 (2), 37, 41, 61, 74, 193, 201, 202 (2), 214, 353, 377 (2), 449, 457, 592, 620, 643, 647, 676, 689, 697, 708, 749.	9	
FROM COMMITTEE OF SUPPLY:—		
Reported, 186, 219, 233, 294, 370, 409, 465, 540, 610, 663, 706, 759, 785.		
Agreed to, 186, 219, 233, 294, 370, 409, 465, 540, 610, 664, 706, 764, 788. FROM COMMITTEE OF WAYS AND MEANS:—		
Reported, 186, 233, 277, 294, 320, 344, 370, 409, 465, 540, 610, 664, 706, 764, 789.		
Agreed to, 186, 233, 277, 294, 324, (2) 344, 370, 409, 465, 540, 610, 664, 706, 764, 789.		
ESUMPTION OF LAND FOR PUBLIC PURPOSES (See "LANDS FOR PUBLIC PURPOSE ACQUISITION ACT.")	9	}
ESUMPTION OF LAND BETWEEN GEORGE AND PITT STREETS, NEAR POS	r	ł
OFFICE:—		l.
Motion made (Mr Burns), for copies of letters and plans respecting, 687; Return to Order lai on Table, 720		695
ESUMPTION OF LAND IN GEORGE AND PITT STREETS FOR TRAM OR RAILWAY	ż s	635
PURPOSES:— Return to Order (Session 1883) laid on Table, 204	ł	1
Beturn to Order Osesson 1883) laid on Table 204	. 9	599

REFERENCES TO THE VOTES AND PROCEEDINGS, VOL. I—SESSION 1883-4.	1 1	PAPERS.
	vol.	PAGE.
${f R}$		
ESUMPTION OF LAND BY THE GOVERNMENT:—  Motion made (Mr. Brunker) for Return giving particulars of, since 6th June, 1856, 804.		
RESUMPTION OF LAND IN THE COUNTY OF CUMBERLAND:—  Motion made (Mr. Hutchinson) for Return showing particulars of, 80.		
Do (Mr. Burns) do do 705. RESUMPTION OF MR. O'CONNOR'S PROPERTY, NEAR DOUBLE BAY, FOR A POST		
AND TELEGRAPH OFFICE:— Motion made (Mr. McElhone) for copies of letters, &c., in connection with, 285, 330; Return to		
Orders laid on Table (not printed), 448. RETIRING ALLOWANCES (See "OPINION OF ATTORNEY-GENERAL.")		
REVENUE OF MUNICIPALITIES (See "MUNICIPALITIES.") REVENUE, BECEIPTS, AND EXPENDITURE (See "FINANCE.")		
REVENUE FROM WHARFS AND LICENSES (See "WHARF AND LICENSES.") REVERSIONS LAW AMENDMENT BILL (See "SALES OF REVERSIONS LAW AMEND-		
MENT B1LL.") RIALTO" (See "IMMIGRATION.") RICHMOND AND WINDSOR COMMONS:—		
Motion made (Mr. McElhone) for copies of correspondence, &c., having reference to illegal occupation of, 110; Return to Order laid on Table, 386	4.	967
CICHMOND RIVER:— Petition from residents of, in favour of improving the harbour, presented, 204.	11	445
LINGBARKING ON CROWN LAVOIS :  Return to Order (Session 1883) laid on Table, 14	-	279
RIVERS AND HARBOURS :— Return to Order (Session 1883) laid on Table, 2	i i	421
COADS:— THEOUGH CAPTAIN VINE'S GRANT AT PEJAR:—		
Return to Order (Session 1883) laid on Table, and not ordered to be printed, 14.  Mr. Donnelly, Road Superintendent:—		
Motion made (Mr. Proctor) for copies of complaints against, respecting management of roads the Armidale district, 48; Return to Order laid on Table, 103	h	1023
Whaling, North Shore:— Motion made (Mr. Holtermann) for copies of papers, &c., in connection with the opening, closing,		
or sale of, 60; Return to Order laid on Table, 250; motion made (Mr. Holtermann) to print and negatived, 301.		
Motion made ( <i>Mr. Holtermann</i> ) for Select Committee to inquire into opening of, 444; Report brought up, 809		1041
Copies of plans and correspondence in connection with Mr. E. Lord's application to purchase  Reserve, laid on Table, 246  Restriction from St. Lordynd in formula of consideration and statement of the statement		1031 1061
Petition from St. Leonards in favour of opening of, presented, 511  ROAD FROM GILLESPIE'S LAND TO YASS—QUEANBEYAN ROAD:—  Motion made (Mr. Teece) for copies of correspondence having reference to the surveying of,		1001
division called for, and no tellers for the noes, 247.  Compensation for Land taken for, and Streets:—		
Motion made (Mr. Vaughn) for Address to Governor, for Message for Bill providing for, 178; Order of the Day postponed, 198, 287, 349, 365, 404; discharged, 415.		
Motion made (Mr. Vaughn) for Committee of the Whole for introduction of Bill, 178; Order of the Day postponed, 198, 287, 349, 365, 404; discharged, 415.		
CARCOAR:— Motion made (Mr. Lynch) for Return showing particulars of classification of, and votes for 120	9	
Return to Order laid on Table, 162		1021
Motion made (Mr. Tarrant) for Return showing amount voted for, and expenditure on, 151; Return to Order laid on Table, 196		1015
TRUST ACCOUNTS:—  For half years ended 30th June, and 31st December, 1882, laid on Table, 210		989
Moonbucca, Grogan, and Little Narraburra:— Motion made ( <i>Mr. Poole</i> ) for Return showing particulars of, 192. Port Macquarie and Walcha:—		
Motion made (Mr. Young) for particulars of money spent on, and contracts for, 205; Return to Order laid on Table, 348		1063
Amount omitted for, from Estimates for 1884:— Schedule showing, laid on Table, 313		1013
SUBORDINATE, UNDER DEPARTMENT:— Return showing distribution of Vote for 1884, laid on Table, 356.		995
SUBORDINATE, UNDER TRUSTEES:— Return showing distribution of Vote for 1884, laid on Table, 356		1007
Mining under Roads and Reserves:—  Report of Examiner, laid on Table, 546	4	557
Motion made (Mr. W. J. Fergusson) in favour of publishing in Government Gazette particulars as to, 781.		
THROUGH KERRI, Mr. Polson's ESTATE:— Petition from Hugh Polson, respecting, presented, 490; referred to Select Committee, 603	9.	1067
NEWTOWN: — Motion made (Mr. Gibbs) for copies of correspondence in reference to paving of, with wood, 494		
FROM RIVERSTONE RAILWAY STATION TO BLACKTOWN ROAD:— Report of officer on, laid on Table, 662 POINT PIPER ROAD, PADDINGTON:—	9	1065
Motion made (Mr. Butcher) for Select Committee to inquire into alignments and plans of, 664.  Motion made (Mr. Butcher), for copies of plans, surveys, &c., connected with 720		•
OBERTS, WILLIAM (See "EDWARDS, MR. J. G.")  OBERTSON, MR. H. O.:—		
Papers relative to appointment of, in Department of Lands, laid on Table, 93	3	119
Lays papers in Captain Armstrong's case on Table, 108 COMAN CATHOLIC DENOMINATIONAL SCHOOLS (See "EDUCATION.")	11	767

	DES TO THE VOTES AND PROCEEDINGS, VOL. 1—SESSION 1883-4.		PAPERS.
		VOL.	PAGE.
	R .		
OSSI, CAPTAIN :	Heat Maylon for coming of common dance for relative to his complication for		
employment in	Hugh Taylor) for copies of correspondence, &c., relative to his applications for n the Public Service, 142; Return to Address laid on Table, 309	6	31
	pecting his appointment as Registrar of the District Court, Goulburn, presented lerk, 402	c	}
OWE, MR. F. A. (See	e "WOLVERENE.")	6	77
OYAL COMMISSION Report of, on Qua	: rantine regulations of stock, and scab in sheep at Errowanbang Station, laid on		
Table, 696		9	191
OUND SWAMP (See ULES AND REGULA	ATIONS:—	•	*
. Matrimonial Cause Supreme Court, las	es Act, laid on Table, 3	6 ·	1079 1057-1093
ULES OF PROCEDU	RE (See "STANDING ORDERS.")	U	1007-100.
UNS (See also "CROW	ER (See "SPEAKER.") 'N LANDS''):—		
APPRAISEMENT OF,	IN THE DABLING, ALBERT, AND WARREGO DISTRICTS:—  Quin) for Return showing particulars of, 35; Return to Order laid on Table, 53.	٦	265
		1	
Return showing ar	o Darling Districts:— ea and rent of, laid on Table, 185	} 3 	271
· Motion made (Mr.	. Poole) for particulars of, 192; Return to Order laid on Table, 688	j	275
Motion made (Mr	ICAN'S LICENSE TO:—  **Abigail** for copies of letters, police objections, &c., against application for		1
renewal of, 11	0; Return to Order laid on Table, 250	11	273
YAN, DANIEL:—	to remain (eec enewith mirror.)		
Papers connected v YRIE, MR. ALEXAN	with the case of, laid on Table, 294	6	1123
Leave of absence t	0, 382.		
YRIE, MR. DAVID : Returned as a Mei	mber for Monaro in room of Mr. Robert Lucas Tooth, 621; sworn, 623.		
		•	1
	•		
	S	•	
	<b>.</b>		
	R.N. (See "MEDICAL BILL.")		
	CH (MUDGEE) LEASING BILL:— uncil requesting attendance of Mr. R. H. D. White, as witness before Select		
Manneitten M	04. Massa no fuero Annombly minima lagra 604		
Received from Co	94; Message from Assembly giving leave, 694.		
Received from Co report adopte	nuncil and read 1°, 758; read 2°, committed, reported without amendment, and d, 790; read 3°, and returned to Council, 795; assent reported, 808.		
Received from Co report adopte ALVADOR:—	nuncil and read 1°, 758; read 2°, committed, reported without amendment, and d, 790; read 3°, and returned to Council, 795; assent reported, 808.		673
Received from Co report adopte ALVADOR:— Despatch respectin ALES OF REVERSIO	ouncil and read 1°, 758; read 2°, committed, reported without amendment, and d, 790; read 3°, and returned to Council, 795; assent reported, 808.  In treaty between, and the United Kingdom, laid on Table, 3	11	673
Received from Coreport adopted ALVADOR:— Despatch respecting ALES OF REVERSIOR Received from Coreport adopted	nuncil and read 1°, 758; read 2°, committed, reported without amendment, and d, 790; read 3°, and returned to Council, 795; assent reported, 808.  In the second se	11	673
Received from Coreport adopted ALVADOR:— Despatch respecting ALES OF REVERSIC Received from Coreport adopted SAMUEL PLIMSOLI	nuncil and read 1°, 758; read 2°, committed, reported without amendment, and d, 790; read 3°, and returned to Council, 795; assent reported, 808.  In treaty between, and the United Kingdom, laid on Table, 3	11	673
Received from Coreport adopted ALVADOR:— Despatch respecting ALES OF REVERSION Received from Coreport adopted SAMUEL PLIMSOLIAVINGS BANK, GOVERNMENT OF according to the control of according to the c	nuncil and read 1°, 758; read 2°, committed, reported without amendment, and d, 790; read 3°, and returned to Council, 795; assent reported, 808.  In treaty between, and the United Kingdom, laid on Table, 3	11	1073
Received from Coreport adopted ALVADOR:— Despatch respecting ALES OF REVERSION Received from Coreport adopted SAMUEL PLIMSOLIAVINGS BANK, GONStatement of accordanced Regulation Regulation (1998)	nuncil and read 1°, 758; read 2°, committed, reported without amendment, and d, 790; read 3°, and returned to Council, 795; assent reported, 808.  In treaty between, and the United Kingdom, laid on Table, 3	11	
Received from Coreport adopted ALVADOR:— Despatch respecting ALES OF REVERSIG Received from Coreport adopted SAMUEL PLIMSOLIAVINGS BANK, GOVERNMENT OF ACCORDANCE AVWELL'S TRAMW. Petition presented	nuncil and read 1°, 758; read 2°, committed, reported without amendment, and d, 790; read 3°, and returned to Council, 795; assent reported, 808.  In the second se	11 2 2	1073
Received from Coreport adopted ALVADOR:  Despatch respecting ALES OF REVERSION Received from Coreport adopted SAMUEL PLIMSOLIAVINGS BANK, GOVEN Statement of accordanced Regulation ALVELL'S TRAMW.  Petition presented referred to Semitted, report	runcil and read 1°, 758; read 2°, committed, reported without amendment, and d, 790; read 3°, and returned to Council, 795; assent reported, 808.  In treaty between, and the United Kingdom, laid on Table, 3	11 2 2	1073
Received from Coreport adopted ALVADOR:— Despatch respecting ALES OF REVERSION Received from Coreport adopted SAMUEL PLIMSOLI AVINGS BANK, GOY Statement of accordanced Regulation presented referred to Smitted, report 229: returned	runcil and read 1°, 758; read 2°, committed, reported without amendment, and d, 790; read 3°, and returned to Council, 795; assent reported, 808.  In the second of the United Kingdom, laid on Table, 3	2 2	1073 1075
Received from Coreport adopted ALVADOR:  Despatch respecting Received from Coreport adopted Received from Coreport adopted Received from Coreport Received from Coreport Received from Coreport Received from Coreport Received Frank W. Petition presented referred to Somitted, report 229; returned Received Frank Received Fr	runcil and read 1°, 758; read 2°, committed, reported without amendment, and d, 790; read 3°, and returned to Council, 795; assent reported, 808.  In treaty between, and the United Kingdom, laid on Table, 3	11 2 2 2	1073 1075 151
Received from Coreport adopted ALVADOR:  Despatch respecting ALES OF REVERSION Received from Coreport adopted SAMUEL PLIMSOLIAVINGS BANK, GOVANNELL'S TRAMW.  Petition presented referred to Somitted, report 229; returned agreed to, and CARLINGUELL'S TRAMENTAL STEED.	nuncil and read 1°, 758; read 2°, committed, reported without amendment, and d, 790; read 3°, and returned to Council, 795; assent reported, 808.  Ig treaty between, and the United Kingdom, laid on Table, 3	2 2	1073 1075
Received from Coreport adopted ALVADOR:— Despatch respecting Received from Coreport adopted Received from Coreport adopted SAMUEL PLIMSOLIAVINGS BANK, GONESTATEMENT OF STATEM	nuncil and read 1°, 758; read 2°, committed, reported without amendment, and d, 790; read 3°, and returned to Council, 795; assent reported, 808.  In treaty between, and the United Kingdom, laid on Table, 3	11 2 2 2	1073 1075 151 191
Received from Coreport adopted ALVADOR:— Despatch respecting Received from Coreport adopted Received from Coreport adopted Received from Coreport adopted Received from Coreport adopted Receive	nuncil and read 1°, 758; read 2°, committed, reported without amendment, and d, 790; read 3°, and returned to Council, 795; assent reported, 808.  Ig treaty between, and the United Kingdom, laid on Table, 3	11 2 2 2	1073 1075 151
Received from Coreport adopted ALVADOR:  Despatch respecting Received from Coreport adopted Received from Coreport adopted Received from Coreport adopted Received from Coreport Received from Coreport Regulation Petition presented referred to Somitted, report 229; returned Report of Royal Core Report of Royal Core Report for 1883 COLLINS, THOMAS COTT, DAVID, DEE	runcil and read 1°, 758; read 2°, committed, reported without amendment, and d, 790; read 3°, and returned to Council, 795; assent reported, 808.  In treaty between, and the United Kingdom, laid on Table, 3	11 2 2 2 11 9	1073 1075 151 191 693
Received from Coreport adopted LIVADOR:— Despatch respecting Received from Coreport adopted Received from Coreport adopted Received from Coreport adopted Received from Coreport adopted Received from Coreport AVINGS BANK, GOVAMENTAL STRAMW. Petition presented referred to Smitted, report 229; returned agreed to, and CAB IN SHEEP:— Report of Royal Core Core Report for 1883 is Could Stram Report for 1883 is Could Notion made (Mr. Could Core Report of Royal Could Notion made (Mr. Could Notion made (Mr. Could Notion made (Mr. Could Notion Mr. (See "RA	runcil and read 1°, 758; read 2°, committed, reported without amendment, and d, 790; read 3°, and returned to Council, 795; assent reported, 808.  In treaty between, and the United Kingdom, laid on Table, 3	11 2 2 2 11 9	1073 1075 151 191
Received from Coreport adopted ALVADOR:— Despatch respecting Received from Coreport adopted Received from Coreport adopted Received from Coreport adopted Received from Coreport Report of Regulation presented referred to Sorte Report of Royal Core Report of Royal Core Report of Royal Core Report of Royal Core Report of Royal Core Report for 1883 — Report for 1884 — Repor	nuncil and read 1°, 758; read 2°, committed, reported without amendment, and d, 790; read 3°, and returned to Council, 795; assent reported, 808.  Ig treaty between, and the United Kingdom, laid on Table, 3	11 2 2 2 11 9 6	1073 1075 151 191 693
Received from Coreport adopted ALVADOR:  Despatch respecting Received from Coreport adopted Received from Coreport adopted Received from Coreport adopted Received from Coreport adopted Received from Coreport adopted Received from Coreport AVINGS BANK, GOV Statement of accordanced Regulation AVWELL'S TRAMW Petition presented referred to Smitted, report 229; returned agreed to, and CAB IN SHEEP:  Report of Royal COTHOOLS (See "EDUCHOOLS (See "EDUCHOOLS (See "EDUCHOOLS (See "EDUCHOOLS, THOMAS COLLINS, THOMAS COLLINS, THOMAS COTT, DAVID, DEE Motion made (Motion	runcil and read 1°, 758; read 2°, committed, reported without amendment, and d, 790; read 3°, and returned to Council, 795; assent reported, 808.  In the state of the United Kingdom, laid on Table, 3	11 2 2 2 11 9 6	1073 1075 151 191 693
Received from Coreport adopted ALVADOR:— Despatch respecting Received from Coreport adopted Received from Coreport adopted SAMUEL PLIMSOLIAVINGS BANK, GONStatement of accordanced Regulatives of Received Regulatives of Report of Regulatives agreed to, and CAB IN SHEEP:— Report of Royal COCHOOLS OF ART:— Report for 1883 lacollins, THOMAS COTT, DAVID, DEEL Motion made (	nuncil and read 1°, 758; read 2°, committed, reported without amendment, and d, 790; read 3°, and returned to Council, 795; assent reported, 808.  Ig treaty between, and the United Kingdom, laid on Table, 3	11 2 2 2 11 9 6	1073 1075 151 191 693
Received from Coreport adopted ALVADOR:— Despatch respecting Received from Coreport adopted Received from Coreport adopted Received from Coreport adopted Received from Coreport adopted Received from Coreport adopted Received from Coreport Report of Regulation presented referred to Smitted, report 229; returned agreed to, and CAB IN SHEEP:— Report of Royal COHOOLS (See "EDUCHOOLS OF ART:— Report for 1883—Report for 1884—Report	runcil and read 1°, 758; read 2°, committed, reported without amendment, and d, 790; read 3°, and returned to Council, 795; assent reported, 808.  In the state of the state o	11 2 2 2 11 9 6	1073 1075 151 191 693
Received from Coreport adopted ALVADOR:  Despatch respecting Received from Coreport adopted Received from Coreport adopted Received from Coreport adopted Received from Coreport adopted Received from Coreport adopted Received from Coreport Coreport Regulation Presented Regulation Presented February Report of Royal Coreport See "EDUCHOOLS (See "EDUCH	nuncil and read 1°, 758; read 2°, committed, reported without amendment, and d, 790; read 3°, and returned to Council, 795; assent reported, 808.  In the state of the state o	11 2 2 2 11 9 6	1073 1075 151 191 693
Received from Coreport adopted ALVADOR:— Despatch respecting Received from Coreport adopted Received from Coreport adopted Received from Coreport adopted Received from Coreport adopted Received from Coreport Received from Coreport Regulation Presented Received Received Regulation Presented Received Report of Royal Coreport Report of Royal Coreport Report for 1883—Report for 1883—Report for 1883—Report for 1883—Report for 1883—Report for 1883—Report for 1883—Report for 1883—Report for 1883—Report for 1883—Report for 1883—Report for 1883—Report for 1883—Report for 1883—Report for 1883—Report for 1883—Report for 1883—Report for 1883—Report for 1884—	nuncil and read 1°, 758; read 2°, committed, reported without amendment, and d, 790; read 3°, and returned to Council, 795; assent reported, 808.  In the state of the state o	11 2 2 2 2 3	1073 1075 151 191 693 673
Received from Coreport adopted ALVADOR:— Despatch respecting Received from Coreport adopted Received from Coreport adopted Received from Coreport adopted Received from Coreport adopted Received from Coreport adopted Received from Coreport Report of Regulation presented referred to Smitted, report 229; returned agreed to, and CAB IN SHEEP:— Report of Royal COHOOLS (See "EDUCHOOLS OF ART:— Report for 1883—Report for 1883—Report for 1883—Report for 1883—Report for 1883—Report for 1883—Report for 1883—Report for 1883—Report for 1883—Report for 1883—Report for 1883—Report for 1883—Report for 1883—Report for 1883—Report for 1883—Report for 1883—Report for 1883—Report for 1883—Report for 1884—Report	nuncil and read 1°, 758; read 2°, committed, reported without amendment, and d, 790; read 3°, and returned to Council, 795; assent reported, 808.  If treaty between, and the United Kingdom, laid on Table, 3	11 2 2 2 2 3	1073 1075 151 191 693
Received from Coreport adopted ALVADOR:— Despatch respecting Received from Coreport adopted Received from Coreport adopted Received from Coreport adopted Received from Coreport adopted Received from Coreport adopted Received Regulation France Report of Regulation presented referred to Smitted, report 229; returned Report of Royal Coreport for Report for Report for Report for 1883 lacollins, Thomas Cott, David, Thomas Cott, Mark (See "EDUCHOLS OF ART:—Report for 1883 lacollins, Thomas Cott, Mark (See "RAEAMEN'S LAWS AM Motion made (Mrwithout amen without amen without amen EATS VACATED BY Motion made (Mreduction Received Receiv	nuncil and read 1°, 758; read 2°, committed, reported without amendment, and d, 790; read 3°, and returned to Council, 795; assent reported, 808.  If treaty between, and the United Kingdom, laid on Table, 3	11 2 2 2 11 9 6 3	1073 1075 151 191 693 673
Received from Coreport adopted ALVADOR:— Despatch respecting Received from Coreport adopted Received from Coreport adopted Received from Coreport adopted Received from Coreport adopted Received from Coreport adopted Received from Coreport AVINGS BANK, GOV Statement of accordance Regulation Presented Teferred to Smitted, report 229; returned agreed to, and CAB IN SHEEP:— Report of Royal CCHOOLS (See "EDUCHOOLS (See "EDUCHOOLS OF ART:— Report for 1883 laccollins, THOMAS COTT, DAVID, DEEM Motion made (Mr. Without amen without amen without amen without amen and CATS VACATED BY Motion made (Mr. EDUCTION BILL (SELECT COMMITTER Balloting for, Sess Vote of Chairman Return of	uncil and read 1°, 758; read 2°, committed, reported without amendment, and d, 790; read 3°, and returned to Council, 795; assent reported, 808.  In treaty between, and the United Kingdom, laid on Table, 3	11 2 2 2 2 3	1073 1075 151 191 693 673
Received from Coreport adopted ALVADOR:— Despatch respecting Received from Coreport adopted Received from Coreport adopted Received from Coreport adopted Received from Coreport adopted Received from Coreport adopted Received from Coreport adopted Received from Coreport Report of accordance Report of Report of Royal Coreport of Royal Coreport Report for 1883 Recolling for 1883 Recolling Thomas Cott, Mr. (See "EDUCTION BILL (See Meaner Report for 1883 Recolling for Report for 1883 Recolling for Report for 1883 Recolling for Report for 1883 Recolling for Report for 1883 Recolling for Report for 1883 Recolling for Report for 1883 Recolling for Report for 1883 Recolling for Recolling for Recolling for Reservate of Chairman Return of Reports Brought The Governor's Country Brillip's Parson Dubbo Cast Comp	uncil and read 1°, 758; read 2°, committed, reported without amendment, and d, 790; read 3°, and returned to Council, 795; assent reported, 808.  In treaty between, and the United Kingdom, laid on Table, 3  DNS LAW AMENDMENT BILL:—  Uncil and read 1°, 752; read 2°, committed, reported without amendment, and d, 790; read 3°, and returned to Council, 795; assent reported, 808.  VERNMENT:—  Ints for 1883, laid on Table, 368  In the stephen), for leave to bring in, 102; leave given, 108; read 1°, 109; elect Committee after Ballot, 114; Report brought up, 208; read 2°, commed without amendment, and report adopted, 223; read 3°, and sent to Council, a with amendments, 272; Order of the Day postponed, 287, 298; amendments a message to Council, 301; assent reported, 322.  Commission on, at Errowanbang Station, laid on Table, 696  CATION.")  and on Table, 720  (See "POLICE")  D OF GRANT OF LAND TO:—  Carrett) for copy of, 320; Return to Order laid on Table, 322.  LILWAYS.")  MENDMENT BILL:—  Dibbs) for leave to bring in, 35; read 1°, 36; read 2°, committed, reported diment, and report adopted, 55; read 3°, and sent to Council, 60; returned and report adopted, 55; read 3°, and sent to Council, 60; returned and report adopted, 55; read 3°, and sent to Council, 60; returned and report adopted, 55; read 3°, and sent to Council, 60; returned and report adopted, 55; read 3°, and sent to Council, 60; returned and report adopted, 55; read 3°, and sent to Council, 60; returned and report adopted, 55; read 3°, and sent to Council, 60; returned and report adopted, 55; read 3°, and sent to Council, 60; returned and report adopted, 55; read 3°, and sent to Council, 60; returned and report adopted, 55; read 3°, and sent to Council, 60; returned and report adopted, 55; read 3°, and sent to Council, 60; returned and report adopted, 55; read 3°, and sent to Council, 60; returned and report adopted, 55; read 5°, read 5°, read 5°, read 5°, read 5°, read 5°, read 5°, read 5°, read 5°, read 5°, read 5°, read 5°, read 5°, read 5°, read 5°, r	11 2 2 2 2 3	1073 1075 151 191 693 673 1097
Received from Coreport adopted LIVADOR:— Despatch respecting Received from Coreport adopted Received from Coreport adopted Received from Coreport adopted Received from Coreport adopted Received from Coreport adopted Received from Coreport adopted Received Report of accordance agreed to Smitted, report 229; returned Report of Royal Coreport for 1883 is Colling, Thomas Cott, David, Thomas Cott, David, Thomas Cott, Mar. (See "Education made (More Motion made (More Without amen Without amen Without amen Without amen Return of Coreport for Ses Vote of Chairman Return of Coreport for Ses Vote	uncil and read 1°, 758; read 2°, committed, reported without amendment, and d, 790; read 3°, and returned to Council, 795; assent reported, 808.  In treaty between, and the United Kingdom, laid on Table, 3	11 2 2 2 2 11 9 6 3 1 1 1 1 1 1 1 1 1 1 1 1 1 1 1 1 1 1	1073 1075 151 191 693 673

REFERENCES TO THE VOTES AND PROCEEDINGS, VOL. 1—SESSION 1883-4.	P	PAPERS.
~	VOL.	PAG
S		
ELECT COMMITTEES (continued):—	1.	
REPORTS BROUGHT UP (continued):—  Mort Bay Improvement Bill, 248	h l	12
Grafton Lighting Company's Bill. 257	.11 1	7
Windsor Gas-light Company Bill, 267	.	24
Monk-Wearmouth Colliery Railway Bill, 281	1	11 6
Great Cobar Copper-mining Company Tramway Bill, 285	.11 1	8
Armidale Gas Company's Incorporation Bill, 286	.  }11	
Singleton Gas Bill, 294	$\cdot   \cdot  $	16 5
Boroughs of Randwick and Paddington Bill, 320		1
Manly Gaslight and Coke Company's Bill, 330	.	-10
Cootamundry Roman Catholic Church Land Sale Bill, 377	.!] [	,4
Boorowa Roman Catholic Church Land Sale Bill, 377	1	
Address of Condolence with Her Majesty on the death of Prince Leopold, 383.  Appraisements of Town Lots of Temora, 386; adopted, 559	11	. 89
Ryan's Conditional Purchases at Wagga Wagga, 398.	.  3	40
Tamworth Cattle Sale Yards Bill, 399.	.  11	18
The case of Mr. J. H. Handsaker, 408; adopted, 419 Victorian Coal-mining Company's Bill, 425	$\begin{vmatrix} 3 \\ 11 \end{vmatrix}$	17 19
Claim of Charles Stevens, 429	3	73
George Dougherty's Conditional Purchase, 483.	. 3	75
Mr. Lamont Young and purty, 494.	. 4 .	49
City Bank Act Extension Bill, 506 O'Doud's Estate Leasing Bill, 513	1/ 1	. 14
Victorian Coal Mining Company's Bill (No. 2), 519	.[( ]	19
Stirling's Trusts Bill, 562	.レート	17
Patrick Hannan's Mining Claim at Temora, 578	11	47
Claim of Mr. Thomas Horton, 588	3	45
Petition of Captain Armstrong, 639	. )	. 77
Serisier's Estate Bill, 706	.11	15
Bryen's Estate Leasing Bill, 722 Newcastle Streets Bill, 751	$\cdot \mid  \rangle  ^{11} \mid $	13
Goulburn Hospital Site Sale Bill, 756	]] [	7
Claim of Matthew M'Ivor to a tin mine at Pheasant's Creek, 758	. 4	41
Oddfellows Hall, Elizabeth-street, 758	111	90
Wallsend and Plattsburg Gas Company's Bill, 799 M'Ilveen and Clift's Conditional Purchases (Progress), 799	$\begin{vmatrix} 11 \\ 3 \end{vmatrix}$	· 24
Purchase of Railway Rolling Stock, 800	. 1 5 1	46
Conditional Purchase on Miller's Creek Run, 809	. 3	62
Whaling Road, North Shore, 809	. 9	104
SELKIRKSHIRE" (See "IMMIGRATION.") ENTENCES OF CONVICTED PRISONERS BILL:—		
Motion made (Mr. A. G. Taylor) for leave to bring in, 186.		
ERGEANT-AT-ARMS:—	ĺ	
Removes Mr. A. G. Taylor from the Chamber, 418, 422, 647.  ERISIER'S ESTATE BILL:—		
Petition presented (Mr. Burdekin) for leave to bring in, 691; leave given and read 1°, 693	,	
referred to Select Committee, 696; Report brought up, 706; read 2°, committed, reported		•
with amendments, and report adopted, 735; read 3°, and sent to Council, 738; returned with	1 ,,	- 16
out amendment, 770; assent reported, 780	11	15
Passed, 9, 10, 11 (10), 12 (4), 113, 178, 314, 413, 457, 539, 689.		
EVEN HILLS (See "EDUCATION.")	, !	
EEP ACTS AMENDMENT ACT (See "DISEASES IN SHEEP ACTS AMENDMENT ACT."	ין [	
IEEP DISEASES ACT:—  Return of amounts collected and expended for the past five years, laid on Table, 398	. 9	26
IEEP IN QUARANTINE (See also "RAM AT QUARANTINE STATION, CANTERBURY") :—		
Notice of number of dressings for, laid on Table, 14	. 9	26
IEEP INSPECTORS:— List of persons appointed as, and to other offices, laid on Table, 413	. 4	37
IOALHAVÊN:—	j i	01
Return of Inspectors under Gunpowder Act in District of, laid on Table, 646	. 11	. 74
LVER-BEARING LODES IN THE ALBERT DISTRICT (See "MINERALS AND MINING."	가	
LVERTON (See "RAILWAYS."). NGLETON GAS BILL:		
Petition presented (Mr. Burns) for leave to bring in, 250; leave given and read 1°, 256; referred		
to Select Committee, 261; Report and Evidence on Bill of Session 1881 referred to Committee		
285; Report brought up, 294; Order of the Day postponed, 364; read 2°, committed reported with amendments, and an amended title, and report adopted, 392; read 3° and sen	t	
to Council, 399; returned with amendments, 435; amendments agreed to, and message t	ol l	
Council, 445; assent reported, 471	. 11	. 16
NGLETON (See "RAILWAYS.") IALL, WILLIAM LLOYD:—	1	• •
Motion made (Mr. Abigail) for copies of papers, minutes, and reports, relating to the arrest of, a	t	,
Balranald, as a lunatic, 804.	}	
AITH, MR. ARTHUR BRUCE:— Resignation of, as Member for Gundagai, 393; Mr. James Watson, returned in room of, 423	.]	
kesignation of, as Member for Gundagai, 393; Mr. James watson, returned in room of, 423 sworn, 436.	1	
MITH, MESSRS. T. R. & CO.:—		
Motion made (Mr. Melville) for return of amount owing by the firm of, to the Government fo		
demurrage, 49; Return to Order laid on Table, 270	. 5	78
MITH, THE HON. JOHN, M.L.C. (See "CROWN LANDS.")	1 , 1	
MYRKE, EMMA (See "ADMINISTRATION OF JUSTICE.")	1 1	
NYRKE, EMMA (See "ADMINISTRATION OF JUSTICE.") SMYRNA" (See "IMMIGRATION.") NAKE-BITE :		

REFERENCES TO THE VOTES AND PROCEEDINGS, VOL. I—SESSION 1883-4.	P	APERS.
S	VOL.	PAGE.
OUTH COAST RAILWAY (See "RAILWAYS.")		•
OTITH COAST ROAD (See "ROADS.")		
OUTHERN COAL-MINING COMPANY RAILWAY BILL (See "GREAT SOUTHERN COAL-MINING COMPANY RAILWAY BILL.")		
PEAKER:—		
Reports issue and return of Writs, 1 (2), 269. Reads Governor's Opening Speech, 3.		
Reports answer to Address in Reply, 7.		$\begin{array}{c} 1 \\ 125 \end{array}$
Reports receipt of Deputy Speaker's Commission, 13.  Lays papers on Table, 2, 13, 235, 261, 327, 641, 649, 657	2	761
Lays Warrant of Elections and Qualifications Committee on Table, 25, 405, 402, 607, maturity	~ ]	873
reported by, 54, 421, 474, 627. Calls on business after continuous sitting on Crown Lands Bill, 170, 649.		1065-1071
Appoints first Masting of Elections and Chalifications Committee, 175.		
Invites attention to amendments made by Council in the Constitution Act Amendment Bill, 257. States course ordinarily adopted in Breach of Privilege by Member, 240.		
Directs Cloub to good record in Votes respecting Breach of Privilege by Mr. Wisdom, 240.		
Lays on Table Practice and Regulations of various Assemblies and Report of Select Committee of House of Commons, 261		1
Targ on Table new Rules of Procedure, adopted by the House of Commons, and applicable under	2	125
Standing Order No. 1 to the proceedings of this House, 327  Standing Order No. 1 to the proceedings of this House, 327  Absence of, from House, 339, 459, 473, 477, 481, 485, 573, 577, 583, 587, 589, 593, 597, 601, 650, 729	.]	
Terformed Tours of presentation to Hovernor of Address of Colleges with the majesty on the	1	
death of Prince Leopold, 385. Informs House of receipt of, by the Secretary of State, 515.  Directs Sergeant-at-Arms to remove Mr. A. G. Taylor from the Chamber, 418, 422, 647.  Directs Sergeant-at-Arms to remove Mr. A. G. Taylor from the Chamber, 418, 422, 647.	]	
Mr. Angus Cameron, as Deputy, 339, 459, 473, 477, 481, 485, 575, 577, 565, 567, 565, 557	,	
601, 650, 729.  Acquaints House that the Clerk of the Parliaments had expunged paragraphs 4 and 5 of messag	e	,
from Council respecting the Matrimonial Causes Act, Amendment Dill, 520.		
Acquaints House that he had been served with a Writ by Mr. A. G. Taylor, 531  Acquaints House that Sergeant-at-Arms had to communicate to House that he had been served	1	
with a Writ by Mr. A. G. Taylor, 533.		
Names Mr. A. G. Taylor, 647. Presents Bills to Governor for Royal Assent in Council Chamber, 809.		
RULINGS OF:— Select Committee for consideration of proposed Railway Plans—That resolution was in contraven		
tion of 36th Standing Order, which provides that no Select Committee shall consist of mor	е	,
than ten members, 109.  Butchers Shops (Metropolitan Police District) Sunday Closing Bill—That the Bill was not regularly sunday Closing Bill was not regularly sunday Closing Bill was not regularly sunday Closing Bill was not	,	
larly before the House, as it affected trade, and should have originated in Committee of the	е	
Whole, 180.  Tobacco Bill—That clause providing for the payment of a license fee was not regularly before the		
H-man 996	1	
Customs Duties Bill—That clauses 9 and 10 related to trade, and not being authorized by resolution from any Committee, were not regularly before the House, 343.	a	
Warre and Moone That resolution which affected the appointment of tobacco factories, the	.e	
licensing of the same, and the imposition of fees, was properly before the Committee, 343.  Tobacco Bill (No. 2)—That Bill was properly before the House, although not based upon a resonant control of the same and the imposition of fees, was properly before the House, although not based upon a resonant control of the same and the	[	
lution of the whole House 353		
That it was not in order for a Member to propose a second amendment in a resolution reporter from the Committee of Ways and Means, the House having just negatived an amendment	ıt	
proposed by him 324	1	
As to counsel appearing for Mr. A. G. Taylor in actions brought by him against the Speake and the Sergeant-at-Arms, 536.	1	
Crown Lands Bill—Calls attention to the character of amendments made by the Legislative	e	
Council, 739.  Crown Lands Bill—That an amendment made by the Council was relevant to the clause in which	:h	
it was made, 748. Public Works Loan Bill—As to provisions of Bill being beyond the order of leave, 795.		
EDECTAT ADJOIDENMENT		
75, 83, 192, 395, 439, 631, 662, 686, 691, 788, 801 (until 1.30 p.m.), 805.		,
The transfer of the That changes for refurn showing dijantity ininoried and manufactured, and return	rn 11	265
of convictions under the Licensing Act, 281; Return (in part) to Order laid on Table, 448.  SPORTSMAN'S CREEK (See "BRIDGES.")	" -	, 200
CONTRACTOR AND CIVIL WAVE A COMMINISTER CO.	1,	1097
Return of, 1097STANDING ORDERS:—	-	100,
Sessional order for Committee passed 12.		
Instruction to, to consider and report on new Rules of the House of Commons, 12.  Motion made (Mr. Burns) with respect to motions made for the adjournment of the House, as	bi	
adjournment of Debate, and withdrawn, 211.  Report from Select Committee of House of Commons respecting despatch of public business, and Report from Select Committee of House of Commons respecting despatch of public business.		
a nrécis of the practice and regulations of Colonial and Foreign Assemblies, and on Luc	ire	
by Speaker, 261		1
No. 1) to the proceedings of this House laid on Table by Speaker, 327; contingent motion	וענ	
made (Mr. Combes), on motion being made for the House to go into Committee of Supplier forward of consideration of and debate adjourned, 422	.y.,	125
$\alpha_{\text{comm}} = \alpha_{\text{comm}} = $		
Appointment of Mr. Louis Francis Heydon, and Mr. George Nevine Grintons, as members		1
Committee, 408.  Return respecting meetings of, laid on Table, 418.	2	123
Rescission of Order No. 92 respecting strangers, and adoption of new Sessional Order, 689. "STAR OF INDIA" (See "IMMIGRATION.")	'	
STATE CHILDREN'S RELIEF DEPARTMENT:-	6	Hen
Third Annual Report, laid on Table, 522		763
Parts 1, 2, 3, and 4, laid on Table, 2		175
Do 5 and 6, do , 35		1. [19.
Po 1		

PAPERS.

PAGE.

749 191

	REFERENCES TO T			-,	1003 4.	<del></del>	<del> </del>
			4 .				VOL.
• .			· s		•		
							. •
STATISTICA	AL REGISTER FO	OR 1883:					
Parts 1	1, 2, 3, and 4 laid or 5, 6, and 7 laid on T	Table, 693		••••	· · · · · · · · · · · · · · · · · · ·	·····	} 8.
STATUES, N	MAKBLE:—	•	*				-
Motior R	n made ( <i>Mr. Poole</i> ) eturn to Order, laid	for copies of ag	reements wit	h Giovanni Fo	ntana, for execu	ition of, 444;	i .
STEPHENS	JN, CLAIM OF E	LUGH ESPIE	(See "CRO	WN LANDS."	)	•• ······	11
Motion	CHARLES, CLAIN n made (Mr. Vaug	l OF: ln) for Select (	Committee t	o inquire into.	arising out of	f the action	{
Pe	earson v. Stevens, 70 SHIRE" (See "IM	); Keport broug	ht up. 429		······································		3
STIRLING'S	TRUSTS BILL:-	<u></u>	•	1 2		•	·-
Petitio	n presented (Mr.	Suttor) for leav	e to bring	in, 503; leave	given, 506; r	ead 1°, 507;	
w	ferred to Select Con thout amendment,	and Report ado	pted, 602 : 1	read 3° and ser	ad 2°, committ it to Council, 60	sed, reported 06 : returned	Ì
W)	ithout amendment, 'S PARSONAGE	649; assent repo			· • • • · · · · · · · · · · · · · · · ·		11
Petitio	on presented $(Mr. H)$	utchinson) pravi	ng for leave	to bring in, 2	6 ; leave given,	40; read 1°	
19	, referred to Select 7, read 2°, committed	Committee, 48; ed. reported with	Report brou nout amendn	ight up, 80; O	rder of the Da	y postponed,	
, se	nt to Council, 229;	returned withou	ıt amendmer	rt. 271 : assent	reported, 295	, and	11
STOCK (See	D BLACKMÁN, M also" RAILWAY	S."):—		·			
Report	of Branch of Mine Do do	s Department fo	r 1882, laid	on Table, 66	••••••••		4
Report	of Royal Commissi	on on Quarantir	ie Regulatio	ns for laid on "	Table, 696		4. 9
STOCK ACT STRANGER	AMENDMENT I	BILL (See "IM	PORTED !	STOCK ACT	AMENDMENT	l' BILL.")	"
Contin	gent notice moved b	y Mr. Buchanan	, on proposal	to go into Com	mittee of Suppl	y, respecting	
. 10	resence of, $663$ .  1 made ( $Mr$ . $Melvill$						i
68	55; motion amended	l and passed, 685	<b>5</b> .		• '		١.
· No	n made (Mr. Stuart) o. 92, with the view	of substituting	of the Who	le to consider r al Order, 689	escission of Sta	nding Order	
re	solution agreed to, ( See "ROADS," also	89					
STUART, M	R. ALEXANDER,	AND OTHER	S (See "M.	INERALS AN	D MINING."	)· )	
SUBURBAN Return	LAND :— showing quantity o	f. alienated since	the founds	tion of the Colo	ny laid on Tabl	lo 205 i	
SUGAR INL	OUSTRY :	•				16, 500	3
SUPERANN	n from Clarence Riv UATED PUBLIC	OFFICERS :—	-	•	-		11-
ne	made ( $Mr$ . Slattensions, 683.				-		
SUPERANN	UATION BILLS	See "CIVIL S	ERVICE S	UPERANNUA	TION BILLS.	.'')	
SUPPLEME.	NTARY ESTIMAT	LES (See "EST	'IMATES.")	' .			
Session	al order passed, 11.	,	•		•		
House	resolved itself into ( in Committee, 186,	219, 233, 294, 32	25, 337, 354,	357, 370, 371,	378, 386, 390, 3	99, 404, 408	
42	0, 436, 439, 465, 54 tions reported, 186,	0, 610, 663, 679, 1	706 (²), 716:	722, 758, 774.	777, 782, 785	, , , , , ,	-
Kesolui	tions agreed to, 186,	219, 233, 294, 3	70, 409, 465	, <b>54</b> 0, <b>61</b> 0, <b>664</b> ,	706, 764, 788.		
Contin	G. Taylor named in gent notice moved b	i Committee of, y Mr. Melville (	408. the case of I	Mr. J. H. Hand	saker). 418	•	
	Do do sumed, 436.	Mr. Combes	(Rules of	procedure), an	d debate adjo	urned, 422;	
	Do do	Mr. Buchanan					
	Do do Do do .	do Mr. Fletcher (	(Ad Valore Narrabri W	m duties), 705. algett Railway)	770 773		
Divisions	Do do	Sir Henry Par	kes (Engine	er-in-Chief at B	Bar of House), 7	76.	
	ESTIMATES FOR 1	884 :					
Treasur Miscell	ry, 843. ancous—Advertisinį	for the Public	Santina 843				
Public	Instruction under A	ct 43 Vic. No. 2	3, 851, 852	( <sup>3</sup> ), 853 ( <sup>3</sup> ), 854	(3), 856, 857 (	<sup>3</sup> ), 858 ( <sup>2</sup> ).	
	m, 858 (²). in aid to Public In	stitutions, 859.		à.			,
Petty S Prisons	Bessions, 859 (2), 860	).	•				
· Conditi	ional Land Sales Br	anch, 863, 864 (	<sup>3</sup> ).		:		
Departi	aneous—Secretary f ment of Public Wor	ks. 865.		•			
Colonia	al Architect—Public	Works and Bu	ildings, 865	(2); Vote of M	fr. R. B. Smith	, 866; Point	
Roads-	Order, 866. —Construction and r	naintenance, 869	, 870.	•			
	ffice, 871. tive Assembly, 872.				•		
Public	Parks, 872.	. ng ng marawan er	مد				
Convale Legisla	escent and Fever Ho tive Council, 875.	spital, Little Ba	ıy, 873.				
Immigr	ration, 876 (2). ENTARY ESTIMATES	TOD 1000		37			
Service	s of 1883, 947 (²), 9	$48 \cdot (^2)$ .	PREVIOUS	1 EARS :-			
Addition	NAL ESTIMATES FOR stration of Justice-	R 1884:—	tv. 951	: .			
		Proporting midni	, oor.		• ,	: (	

	<u> </u>	APERS.
	VOL.	PAGE.
g		
PPLY (continued):—	1	
IVISIONS IN (continued):—		
LOAN ESTIMATE FOR 1884:—		,.
Harbour Works, Lake Macquarie, 968. Improvements to entrance to Nambuccra River, 968.	j	
Wood paving, Circular Quay, 969.	•	
Railways—City extension, 971.  Do Mudgee to Walgett via Coonamble, 972 (2).		
Do Mudgee to Walgett via Coonamble, 972 (*). Do Inverell to Glen Innes, 973.		
Do South Grafton to Glen Innes, 973.		
Do Grafton to the Tweed River via Casino, Lismore, and the Brunswick, 974.		•
Do Tarago to Braidwood, 974. Do Bowral to Robertson, 975.		
PREME AND CIRCUIT COURTS —	、 . 1	1055
Return respecting husiness of, laid on Table, 711	)	1000
REME COURT:  Rules laid on Table, 3(2), 191, 204  Rules laid on Table, 3(7), 191, 204  Rules laid on Table, 3(7), 191, 204	6	1057-10
	١٦	
of officers in, upon the same footing as those in England, 649; Return to Address, laid on	j.	1053
Table, 697	ا ر	1000
PREME COURT APPELLATE JURISDICTION BILL:— Motion made (Mr. M'Laughlin) for leave to bring in, 74; read, 1°, 74; Order of the Day post-		
noned, 181, 208, 261, 349, 364, 445, 506, 523; read 2°, committed, and reported with amend-	. ]	
ments 533: report adopted 541: read 3°, and sent to Council, 547; returned with amend-	, ]	
ments, 661; amendments agreed to and message to Council, 670; assent reported, 688.		1
PREME COURT PROCESS FACILITATION BILL:— Motion made (Mr. Levien) for leave to bring in, and read 1°, 386; Order of the Day postponed,		
404, 414, 445, 506, 523, 571, 588, 602, 620, 670, 697.		
DVEV DEDARUMENU'		
Motion made (Mr. R. B. Smith) for copies of Minutes between the Surveyor General and the		
Minister for Lands, as to cause of arrears in, 233. RVEYORS, RAILWAY:—	ا ر	
Return showing names and dates of appointment of, laid on Table, 309	5	981
RVEY OF SYDNEY:—	9	683
Diagram illustrating progress of, laid on Table, 266		1
TTOR MR FRANCIS BATHURST—PRIVILEGE:—		٠.
Motion made (Mr. A. G. Taulor). That it be referred to the Committee of Elections and Quality	i .	
cations to inquire and report whether Mr. Francis Bathurst Suttor, Member for Bathurst, was not incapable of being elected or of sitting or voting as a Member of the Legislative	1	
Assembly, no notice to that effect having been published in the Government Gazette on his		
acceptance of the office of Minister for Public Instruction, 172; Report brought up, 200;	l	
Letter from Mr. Suttor to Speaker, stating his intention to seek re-election, and read by Clerk,	2	158
231; Seat declared vacant, 237; re-elected and sworn, 269		
ONEY CORPORATION :-		1.
Motion made (Mr. 4higgil) for Return showing particulars of streets, paying, gas, and revenue	5	677
derived by, from the City of Sydney, 609; Return to Order laid on Table, 678  DNEY CORPORATION ACT AMENDMENT BILL:		, ,,,
Motion made (Mr. O'Connor) for leave to bring in, 14: read, 1°, 69; Order of the Day postponed,	•	
197, 211, 301, 331; read 2°, committed, reported without amendment, and report adopted.		
364; read 3° and sent to Council, 371.  Petition from Sydney in favour of, presented, 331	i I	68
DNEV CORPORATION ACT AMENDMENT BILL (No. 2.):—	Į į	1
Motion made (Mr. Staget) for leave to bring in and read 1° 479; read 2°, committed, reported		
without amendment, and report adopted, 495; read 3°, and sent to Council, 496; returned	1 .	
with amendments, 563; amendments agreed to, and message to Council, 581; assent reported, 622.		
DNEY HOSPITAL (See "HOSPITALS.")	} 9	
DNEY IMPROVEMENT BOARD:— .	-	67
Fourth Annual Report, laid on Table, 48 Fifth do. do. 809	'	- 68
Fifth do. do. 809	.	
HERALD" AND "ECHO.")	.	'
DNEY STREETS MUNICIPAL LOAN BILL:	[]	
Meli Sirebis Bronicitat boat billing is and 10 486; was 90 committed reported		
Motion made (Mr. Stuart) for leave to bring in, and read 1°, 486; read 2°, committed, reported	11	
Motion made (Mr. Stuart) for leave to bring in, and read 1°, 486; read 2°, committed, reported with amendments, and report adopted, 491; read 3°, and sent to Council, 494; returned with	1. 1	68
Motion made (Mr. Stuart) for leave to bring in, and read 1°, 486; read 2°, committed, reported with amendments, and report adopted, 491; read 3°, and sent to Council, 494; returned with amendments, 512; amendments agreed to, 519; assent reported, 553.  DNEY SURVEY OF —	·	
Motion made (Mr. Stuart) for leave to bring in, and read 1°, 486; read 2°, committed, reported with amendments, and report adopted, 491; read 3°, and sent to Council, 494; returned with amendments, 512; amendments agreed to, 519; assent reported, 553.  DNEY, SURVEY OF:—  Diagram illustrating progress of, laid on Table, 266		
Motion made (Mr. Stuart) for leave to bring in, and read 1°, 486; read 2°, committed, reported with amendments, and report adopted, 491; read 3°, and sent to Council, 494; returned with amendments, 512; amendments agreed to, 519; assent reported, 553.  DNEY, SURVEY OF:— Diagram illustrating progress of, laid on Table, 266  DNEY UNIVERSITY (See "UNIVERSITY.")	)     :	00
Motion made (Mr. Stuart) for leave to bring in, and read 1°, 486; read 2°, committed, reported with amendments, and report adopted, 491; read 3°, and sent to Council, 494; returned with amendments, 512; amendments agreed to, 519; assent reported, 553.  DNEY, SURVEY OF:—  Diagram illustrating progress of, laid on Table, 266	]     :	
Motion made (Mr. Stuart) for leave to bring in, and read 1°, 486; read 2°, committed, reported with amendments, and report adopted, 491; read 3°, and sent to Council, 494; returned with amendments, 512; amendments agreed to, 519; assent reported, 553.  DNEY, SURVEY OF:— Diagram illustrating progress of, laid on Table, 266  DNEY UNIVERSITY (See "UNIVERSITY.")	<u>}</u> :	
Motion made (Mr. Stuart) for leave to bring in, and read 1°, 486; read 2°, committed, reported with amendments, and report adopted, 491; read 3°, and sent to Council, 494; returned with amendments, 512; amendments agreed to, 519; assent reported, 553.  DNEY, SURVEY OF:— Diagram illustrating progress of, laid on Table, 266  DNEY UNIVERSITY (See "UNIVERSITY.")	<u>}</u>	
Motion made (Mr. Stuart) for leave to bring in, and read 1°, 486; read 2°, committed, reported with amendments, and report adopted, 491; read 3°, and sent to Council, 494; returned with amendments, 512; amendments agreed to, 519; assent reported, 553.  DNEY, SURVEY OF:— Diagram illustrating progress of, laid on Table, 266  DNEY UNIVERSITY (See "UNIVERSITY.")	;	
Motion made (Mr. Stuart) for leave to bring in, and read 1°, 486; read 2°, committed, reported with amendments, and report adopted, 491; read 3°, and sent to Council, 494; returned with amendments, 512; amendments agreed to, 519; assent reported, 553.  DNEY, SURVEY OF:— Diagram illustrating progress of, laid on Table, 266  DNEY UNIVERSITY (See "UNIVERSITY.")	:	
Motion made (Mr. Stuart) for leave to bring in, and read 1°, 486; read 2°, committed, reported with amendments, and report adopted, 491; read 3°, and sent to Council, 494; returned with amendments, 512; amendments agreed to, 519; assent reported, 553.  DNEY, SURVEY OF:— Diagram illustrating progress of, laid on Table, 266  DNEY UNIVERSITY (See "UNIVERSITY.")	:	
Motion made (Mr. Stuart) for leave to bring in, and read 1°, 486; read 2°, committed, reported with amendments, and report adopted, 491; read 3°, and sent to Council, 494; returned with amendments, 512; amendments agreed to, 519; assent reported, 553.  DNEY, SURVEY OF:— Diagram illustrating progress of, laid on Table, 266  DNEY UNIVERSITY (See "UNIVERSITY.")	;	
Motion made (Mr. Stuart) for leave to bring in, and read 1°, 486; read 2°, committed, reported with amendments, and report adopted, 491; read 3°, and sent to Council, 494; returned with amendments, 512; amendments agreed to, 519; assent reported, 553.  DNEY, SURVEY OF:— Diagram illustrating progress of, laid on Table, 266  DNEY UNIVERSITY (See "UNIVERSITY.")  DNEY WATER SUPPLY (See "WATER SUPPLY.")	:	
Motion made (Mr. Stuart) for leave to bring in, and read 1°, 486; read 2°, committed, reported with amendments, and report adopted, 491; read 3°, and sent to Council, 494; returned with amendments, 512; amendments agreed to, 519; assent reported, 553.  DNEY, SURVEY OF:—  Diagram illustrating progress of, laid on Table, 266		
Motion made (Mr. Stuart) for leave to bring in, and read 1°, 486; read 2°, committed, reported with amendments, and report adopted, 491; read 3°, and sent to Council, 494; returned with amendments, 512; amendments agreed to, 519; assent reported, 553.  DNEY, SURVEY OF:—  Diagram illustrating progress of, laid on Table, 266  DNEY UNIVERSITY (See "UNIVERSITY.")  DNEY WATER SUPPLY (See "WATER SUPPLY.")  IMWORTH CATTLE SALE-YARDS BILL:—  Petition presented (Mr. Levien) for leave to bring in, 114; leave given and read, 1°, 117; referred to Select Committee, 130. Report brought up, 399; Order of the Day postponed, 445, 506.	.l '	
Motion made (Mr. Stuart) for leave to bring in, and read 1°, 486; read 2°, committed, reported with amendments, and report adopted, 491; read 3°, and sent to Council, 494; returned with amendments, 512; amendments agreed to, 519; assent reported, 553.  DNEY, SURVEY OF:—  Diagram illustrating progress of, laid on Table, 266	t	
Motion made (Mr. Stuart) for leave to bring in, and read 1°, 486; read 2°, committed, reported with amendments, and report adopted, 491; read 3°, and sent to Council, 494; returned with amendments, 512; amendments agreed to, 519; assent reported, 553.  DNEY, SURVEY OF:—  Diagram illustrating progress of, laid on Table, 266  DNEY UNIVERSITY (See "UNIVERSITY.")  DNEY WATER SUPPLY (See "WATER SUPPLY.")  IMWORTH CATTLE SALE-YARDS BILL:—  Petition presented (Mr. Levien) for leave to bring in, 114; leave given and read, 1°, 117; referred to Select Committee, 130. Report brought up, 399; Order of the Day postponed, 445, 506.	t	18

REFERENCES TO THE VOTES AND PROCEEDINGS, VOL. 1—SESSION 1883-4.	, ,	PAPERS.
1	VOL.	PAGE.
		<u> </u>
ηn		
TANKS, WELLS, AND DAMS, PUBLIC:—  Motion made ( <i>Mr. Dangar</i> ) for return showing particulars of construction and managemen of 280.		
TARALGA (See "EDUCATION"). TARIFF, THE (See also "CUSTOMS" also "PROPERTY TAX.")		•
Petition from Balmain respecting, presented, 250!	)	559
Do Paperworks, Liverpool, do (read by Clerk) 256	{ 7	579 575,57 <b>7</b>
Do Smithfield do do 256	) .	561
FAYLOR, MR. A. G.:— Named by Chairman in Committee of Supply for obstructing the business, and suspended from the service of the House, 408; removed from Chamber by the Sergeant-at-Arms, 418, 422, 647. Named by Speaker for disregarding authority of the Chair, and suspended from the service of the	ł ·	
House, 647. TAYLOR v. BARTON (See "PRIVILEGE.")		
FAYLOR v. HARNETT (See "PRIVILEGE.") FAYLOR v. CAMERON (See "PRIVILEGE.") FEA, DUTY ON:		
Petition from Berrima against, and tax on property, presented, 270	7	568
Office, Paterson:— Notification of land resumed for, laid on Table, 3		343
Office, Waverley:— Notification of land resumed for, laid on Table, 3	11 1	343
APPOINTMENTS TO DEPARTMENT:— Return of, laid on Table, 3	4 1 1	
TELEGRAMS TO TASMANIA:—		573
Notification of reduction of charges for, laid on Table, 35	11 1	655
Motion made (Mr. Lyne) for copies of petitions, &c., having reference to erection of, 99; Return to Order laid on Table, 398		001
MULWALA, AND TOCUMWALL TO VICTORIA:—	_	661
Notice respecting reduction of charges for, laid on Table, 157 TELEGRAPH OR TELEPHONE OFFICE AT LARGS:—	li l	657
Motion made (Mr. Wisdom) for copies of correspondence respecting establishment of, 640; Return to Order laid on Table, and not ordered to be printed, 720.  Telegraph and Post Office Department:—		
Motion made (Mr. W. J. Fergusson), for return showing names of officers in, suspended or dis rated, and withdrawn, 445.		
TELEGRAPH MATERIAL:— Return respecting cartage of, laid on Table, 453		,
TELEPHONE SYSTEM:	1	659
Regulations regarding, laid on Table, 35, 157		651, 653
Return to Order laid on Table, and not ordered to be printed, 720.  FELLERS (See "NO TELLERS.")		
TEMORA, APPRAISEMENT OF TOWN LOTS AT:—  Motion made (Mr. Spring) for Select Committee to inquire into, 61; Report brought up, 386 adopted, 559	11	897
TEMPORARY APPOINTMENTS IN THE PUBLIC SERVICE:—  Motion made (Mr. Purves) for return showing particulars of names and occupations of officer.	1	001
holding, 781.	3	• .
PENANTS AND LANDLORD LAW BILL:— Motion made (Mr. Wisdom) for leave to bring in, 663.		
TENTERFIELD (See "RAILWAYS.") 'TEXAN" See "IMMIGRATION.")		•
THE GLEBE (See "ELECTORAL.") THOMPSON, J. J., CONDITIONAL PURCHASE OF (See "CROWN LANDS.")		
THREE MILLION LOAN (See "FINANCE.")		•
TICHBORNE, SIR ROGER (See "CRESWELL, WILLIAM.") TIFFIN-BORER:—	,	
Motion made (Mr. McElhone) for copies of correspondence, &c., having reference to the purchase of, by the Government, 49; Return to Order, laid on Table, 103	4	591
Resignation of, as Member for Northumberland, 447.	}	
TIMBER REGULATIONS — Additional, laid on Table, 14	4	963
FIMBER RESERVES:— Return to Order (Session, 1883) laid on Table, 14	4	965
Motion made (Mr. Spring) for return of, in the Colony, and all particulars concerning, 197.  FITLES, CONFERRING OF, ON COLONISTS:—  Motion made (Mr. Buchanan) for discontinuance of practice of by the Imperial Government, and		
no tellers for the ayes, 429.  FOBACCO BILL:—		
Brought in on resolution of Ways and Means (Mr. Dibbs) and read 1°, 325; read 2°, committed reported with amendments; re-committed, and reported 2° with a further amendment; poin of order, and Speaker ruled that a clause was not irregularly before the House, 336. Order or	;	
the Day discharged, and Bill withdrawn, 343.  FOBACCO BILL (No. 2):—  Brought in on resolution of Ways and Means (Mr. Dibbs) and read 1° 344. Massage No. 28		
352; motion made for 2°, and Point of Order as to Bill being properly before the House; 353 read 2°, committed, and reported without amendment, 353; report adopted, 357; read 3°, and sent to Council, 363; returned without amendment, 389; assent reported, 402		553
bull to Coulcil, 505; regirned without amandment 390, account accounted 409		225.

		APERS.
m	VOL.	PAGE
DBACCO DUTIES:—		
Copy of letter from De Beer Hart and Co. to Colonial Treasurer, respecting refund of, laid on Table, 478	7	55′
OM, MESSRS. (See "GOLD-FIELDS.") ONGA AND GREAT BRITAIN:— Despatch respecting treaty between, laid on Table, 3	11	70:
OOTH, MR. ROBERT LUCAS, :—  Resignation of, as a Member for Monaro, 589.  RADE MARKS AND PATENTS. (See "PATENTS AND TRADE MARKS.")		
ADES HALL:— Motion made (Mr. Copeland) for Committee of the Whole to consider Address, 678; House in Committee, and Resolution agreed to, 697.		
RADES, NOXIOUS (See "NOXIOUS TRADES.") RAMWAYS:—		
Report for 1882, laid on Table, 2		20
Return to Order (Session 1883), laid on Table, 2	<u> </u>	115
Return to Order (Session 1883), "Tramcars," laid on Table, 2	}	115: 116:
Motion made (Mr. Sutherland) for Select Committee to inquire into damage sustained by Society		00
of Oddfellows, Elizabeth-street, by running of motors, 114; Report brought up, 758  Free Passes:—	11	90
Motion made (Mr. Cameron) in favour of granting of, to employes when on holiday, 178.		•
RESUMPTION OF LAND IN GEORGE AND PITT STREETS FOR:—  Return to Order (Session 1883), laid on Table, 204	9	599
RULES AND REGULATIONS :-		
Laid on Table, 363  Campbelltown and Camden:—	1	114
Motion made (Mr. Copeland), for return, showing particulars of working of, 438; Return to		
Order laid on Table, 700  DOWNE'S PATENT COMBINED MOTOR AND CAR:—		114
Motion made (Mr. Poole), for copy of the Baldwin Company's certificate of the performance of,		
under steam, 438; Return to Order laid on Table, 471	1.	115
Petition from, praying for compensation for the death of her husband, presented, 479	5	118
DISMISSAL OF CONDUCTORS:— Motion made (Mr. Cameron) for copies of letters, &c., and reports of Detective O'Brien,	li l	
respecting, 523; Return to Order laid on Table, 609	, }	116
Newcastle to Plattsburg:— Plans, section, and book of reference, laid on Table (as exhibits), 631; approved of, 649.	1	•
COMBINED MOTOR AND CAR:—		
Return respecting laid on Table, 700	-	115
Return of workmen employed at, laid on Table, 674		115
ASSENT TO BILL OF LANGUAGE ASSENT TO BILL OF LANGUAGE ASSENT TO BILL OF LANGUAGE ASSENT ASSENT TO ASSENT ASSENT ASSENT ASSENT ASSENTATION		
RAVELLING ALLOWANCES:—	_	_
Statement of authorized charges for officers, laid on Table, 108	6	23
RIAL BAY (See "RAILWAYS.")		
RIAL SURVEYS (See "RAILWAYS.") RICKETT, THE HONORABLE WILLIAM JOSEPH:—		
Election of, for Paddington, reported, 1; sworn, 1.		
Ministerial statement made by Mr. Stuart on appointment of, as Minister for Public Instruction, 439.		
Motion made (Mr. A. G. Taylor) respecting validity of Seat of, and to refer question to Committee of Elections and Qualifications, 678.		
RUSTEES ACT AMENDMENT BILL:—  Motion made (Mr. W. J. Fergusson) for leave to bring in, and read 1°, 314; read 2° and com-		
mitted, 364; Order of the Day postponed, 392, 416, 446, 523, 533, 571; further considered	, ,	
in Committee, and no report, 620.  UBERCULOSIS:—	:	
Correspondence in regard to introduction of, for the destruction of Rabbits, laid on Table, 191  JESDAY SITTINGS:—	9	27
Precedence of Government business after seven, 113.		
Precedence of Private business on all Tuesdays, 178.  Precedence of Government business, 457.		
JG-BOAT AT CAPE HAWKE:—		
Motion made (Mr. Young) for copies of letters, &c., having reference to the subsidising of the "Marian Mayfield," 117; Return to Order laid on Table, 448	11	44
JMBERUMBA (See "TELEGRAPHS.") JOHY, JOHN, CONDITIONAL PURCHASE OF (See "CROWN LANDS.")		
YPHOID FEVER:—		•
Motion made (Dr. Ross) for particulars of cases treated, and deaths from, 630.		
₩▼		
$oldsymbol{U}$		
NEMPLOYED, THE:	11	63
Petition from public meeting Sydney from, presented, and read by Clerk, 425		63 118
Do do do do 591 NIVERSITY :—	' } 1	
Do do do do 591		119
Do         do         do         591           NIVERSITY:—         Report for 1882, laid on Table, 9		1199 120
Do         do         do         591           NIVERSITY :         Report for 1882, laid on Table, 9	7	

	VOL.	PAGE.
U		
MOTION MILL:— Motion made (Mr. Reid) for leave to bring in, 35; read 1°, 36; Order of the Day postponed, 61, 74, 99, 114, 117, 131, 135; read 2°, committed, reported without amendment, and report adopted, 399; read 3°, and sent to Council, 402; returned without amendment, 439; assent reported, 471.		
RALLA (See "RAILWAYS.") SHER OF THE BLACK ROD:— Delivers Message from Governor, 2, 809.		
v		
ACANT SEATS (See "ELECTORAL") ACCINATION:—	_	
Report for 1882, laid on Table, 196	.6	803
Motion made (Mr. McCulloch) that it be referred to the Committee of Elections and Qualifications to inquire and report whether Mr. Robert Matteson Vaughn, the Honorable Member for Grenfell, has not since the date of his election, in conjunction with another person, undertaken a contract for or on account of the Public Service, and whether he has not thereby become incapable of sitting as such Member, and whether the said Robert Matteson Vaughn did not, since the date of his election, in conjunction with another person, enter into		•
such a contract, and whether his Seat as such Member has not thereby become void, 185; Report brought up, 226; Motion made (Mr. McCulloch) to declare Mr. Vaughn's seat void, and debate adjourned, 237; debate resumed and motion negatived, 246	2	169
EHICLES, LICENSED (See "PASSENGERS PROTECTION BILL.") VERNON": Annual Report laid on Table, 9	6	<i>17.47</i> 7
ICE-ADMIRALTY COURTS:—  Despatch establishing New Rules touching practice of, laid on Table, 444	11	747 703
ICKERÝ, MR. EBENEZER (See "VICTORIAN COAL-MINING COMPANY'S BILL.") ICTORIAN COAL-MINING COMPANY'S BILL:— Petition presented (Mr. Fletcher) for leave to bring in, 276; leave given, 281; read 1°, 298; referred to Select Committee, 300; Report brought up, read by Clerk, and Bill withdrawn,		•
Petition from Francis O'Donnell against, presented, and referred to Committee, 305		191 221
Petition from Ebenezer Vickery, praying for leave to appear by Counsel or Attorney before the Select Committee, presented, leave given, and read by Clerk, 319		'223
House or Select Committee, presented, and leave given, 330  Petition from E. D. Nicolle against, presented, 357  ICTORIAN COAL-MINING COMPANY'S BILL (No. 2.):—		225 227
Detition maganted (Mr. Eletates) for lower to being in 495, lower since and and 10 400	11	
amendments agreed to, and Message to Council, 665; assent reported, 688		199
Solicitor before the House or Select Committee, presented, and leave given, 443		229
Solicitor before the House or Select Committee, presented, and leave given, 448		231 233
Twenty-seventh Annual Report, laid on Table, 2	8 8	909 969
Regulations laid on Table, 2, 730	6	475, 4
Return to Order (Session 1883) laid on Table, 2  CORPS IN COUNTRY TOWNS:—  Return respecting, laid on Table, 135  Motion made (Mr. Stokes) in favour of acceptance of applications from, for formation of, and		459 471
withdrawn, 429.  NAVAL ARTILLERY:—  Regulations, laid on Table, 330	6	473
REPORT AND RETURN OF:— Laid on Table, 506  PERMANENT AND VOLUNTEER FORCES:— Matter and W. States of A. and R. and		455
Motion made (Mr. Slattery) for copies of Annual Reports and returns not already printed, 588;  Return to Address, laid on Table, 662	j	421 765
Motion made (Mr. Garrett) for return showing particulars of, 546.  OTE OF CREDIT (See "MESSAGES.")		
$\mathbf{W}$		
VAGGA WAGGA (See "EDUCATION"; also "WATER SUPPLY.") VALCHA AND PORT MACQUARIE ROADS (See "ROADS.") VALGETT (See "RAILWAYS.") VALGETT ENGLISH CHURCH AND PARSONAGE LAND SALE BILL:—		
Petition presented (Mr. Dangar) for leave to bring in, 35; leave given and read 1°, 48; referred to Select Committee, 69; Report brought up, 93; Order of the Day postponed, 197; read 2°,		

REFERENCES TO THE VOTES AND PROCEEDINGS, VOL. 1—SESSION 1883-4.	TOT	BACE
	VOL.	PAGE.
$\mathbf{w}$		
ATT OF TOTAL TO BE A COST TOTAL TO THE		
ALLACE, JOHN, J.P. (See "GOLD FIELDS.") ALLALONG (See "EDUCATION.")	}	
ALLENDBEEN RESERVE:—  Motion made (Mr. Abigail) for copies of papers, &c., having reference to the cancellation of,		
and to Annie E. Smith's selection upon, 26; Return to Order, laid on Table (not printed), 191.		
ALLSEND AND PLATISBURG GAS COMPANY'S BILL:— Petition presented (Mr. Fletcher) for leave to bring in, 771; leave given and read 1°, 776; referred		
to Select Committee, 784; Report brought up, 799	11	241
Motion made (Mr. Abbatt) for leave to bring in and read 1°, 377; read 2°, committed, reported		
without amendment, and report adopted, 389; read 3°, and sent to Council, 391; returned without amendment, 439; assent reported, 471.		
ARRANE RUN (See "CROWN LANDS.") ARREN, DR. (See "ZEALANDIA.")		
WARWICK" (See "IMMIGRATION.")		
ATER-AUGER (See "TIFFIN-BORER.") ATER FRONTAGE AT MANLY :		
Motion made (Mr. Lyne) for copies of applications, &c., in connection with, opposite Mr. Woods's property at Fairlight, 370; Return to Order laid on Table (not printed), 498.	Í	
ATERING PLACES BILL (See "PUBLIC WATERING PLACES BILL.")		
ATER AND SEWERAGE ACT (See "FORBES.") ATER SUPPLY:—	,	
SYDNEY AND SUBURDS:— Notifications of land resumed for, laid on Table, 3, 9, 146, 528, 634, 805	L'	991 900
Return (in part) to Order (Session 1882), laid on Table, 9		281, 299-
Wagga Wagga:— Notification of resumption, land resumed for, laid on Table, 3		343
GOULBURN:— Notification of resumption, land resumed for, laid on Table, 3		1 .
Parkes:—	11.	343
Motion made (Mr. Stokes) for copies of correspondence, &c., having reference to, 69.  COOTAMUNDBA:—	$  $ $ $	
Notification of land resumed for, laid on Table, 227	-{	341
Conservation of Water:— Motion made (Mr. Lyne) for Royal Commission to inquire into and report upon, and withdrawn	,	
247. HUNTER RIVER DISTRICT:—		
Notification of resumption of land for, laid on Table, 389	ا.	349
ATSON, MR. JAMES:— Returned as Member for Gundagai, in room of Mr. Arthur Bruce Smith, 423; sworn, 436.	Ì	
AVERLEY POST OFFICE (See "POSTAL.")  AYS AND MEANS:—		}
Sessional Order passed, 11.		
House resolved itself into Committee, 186. House in Committee, 186, 219, 233, 251, 257, 272, 277, 291, 294, 320, 343, 370, 409, 465, 540, 610	), .	
664, 706, 764, 789. Resolutions reported, 186, 233, 277, 294, 320, 344, 370, 409, 465, 540, 610, 664, 706, 764, 789.		
Resolutions agreed to, 186, 233, 277, 294, 324 (2), 344, 370, 409, 465, 540, 610, 664, 706, 764, 789.  For 1884 ( <i>Mr. Dibbs</i> ), laid on Table, 221, 292	. 2	569, 66
Financial Statement made by Mr. Dibbs, 219.	~	303, 0
Do do do 292.  Contingent Notice moved by Sir John Robertson (Financial policy of the Government), 272.		
Do do Mr. Copeland (ad Valorem duties), 295, 306, 310, 320.  Motion made (Mr. Dibbs) that Mr. Speaker do now leave the Chair, 295; contingent amendmen	4	
moved by Mr. Copeland, and debate adjourned, 295; resumed and adjourned, 306, 310		
resumed, and Speaker left the Chair, 320. Chairman reports Point of Order from Committee, 343.		
Point of Order as to resolution on Tobacco Bill being properly before the Committee, and rulin of Mr. Speaker, 343.	g	
VEBBER V. TRAÎLL :—		
Motion made (Mr. Abigail) for copies of depositions, &c., in case of, cruelty to animals, 471  Return to Address laid on Table, 700	. 6	1111
VEIGHTS AND MEASURES (See "DENT, MR., INSPECTOR OF WEIGHTS AND MEASURES.")		
VELLINGTON GAOL:—  Report on Management of, laid on Table, 389		075
ZELLS, ARTESIAN:		877
Notes on drilling and boring as practised in the United States, laid on Table, 768VELLS, TANKS, AND DAMS (See "TANKS, WELLS, AND DAMS.")	9	315
VELLS AND TANKS:—  Return showing cost of, laid on Table, 330	. 9	919
VENTWORTH, MR. (See "VICTORIAN COAL-MINING COMPANY'S BILL.")	1	313
YEST KEMPSEY (See "MAGISTRATES, WEST KEMPSEY AND GLADSTONE"; als "PUBLICANS LICENSES.")	0	
VEST MACQUARIE (See "ELECTORAL.")		
VHALING ROAD (See "ROADS.") VHARFS AND LICENSES:—		
Motion made (Mr. Abigail) for return showing Revenue from, in the City of Sydney, 606. VHITE, MR. R. H. D:—		1
Message from Council requesting attendance of, as witness, before Select Committee on Sair John's Church (Mudgee) Leasing Bill, 694; Message from Assembly giving leave, 694.	nt	
WILCANNIA (See "RAILWAYS.")		
VILLOUGHBY AND GORDON (See "CROWN LANDS.")		
VILSON, MIN. P. A. A. (See Chown Dands.)		1
VILSON, M.B. F. A. A. (See "CROWN LANDS.") VINDSOR AND RICHMOND COMMONS:—  Motion made (Mr. M'Elhone) for copies of correspondence, &c., having reference to illege	<u>. 1</u>	

VINDSOR GAS-LIGHT COMPANY BILL.— Petition presented (Mr. Riestery) for bears to bring in, 47, leave given and read 1°, 55; referred Petition presented (Mr. Riestery) for bears to bring in, 47, leave given and read 1°, 55; referred Sassa, 365, 465, 461, 464, 487; read 2°, committed, reported with an anneadment, and report adopted, 487; read 3° and seet to Council, 491; returned with an anneadment, 512; amendment agreed to, and message to Council, 284; a sent reported, 553.  INE, BEER, AND SPIRITS (See "SPIRITS, WINE, AND BEER.")  INES, COLONIAL (See "COLONIAL WINES.")  INGHAM:—  Motion made (Mr. Towng) for copies of petitions, &c., having reference to removal of, to Taren.  26; Return to Order, sied on Table, 241  SPIRIC SECONO:—  Return respecting class-room, isid on Table, 241  SPIRIC SECONO:—  Brack of Privilege by, brought under notice by Mr. Abbott, 240, 246.  THERDAWAL AND PORTEN REMERT OF BUSINESS:—  Brack of Privilege by, brought under notice by Mr. Abbott, 240, 246.  THERMAN ALL AND PORTEN REMERT OF BUSINESS:—  Brack of Privilege by, brought under notice by Mr. Abbott, 240, 246.  THERMAN ALL AND PORTEN REMERT OF BUSINESS:—  Brack of Privilege by, brought under notice by Mr. Abbott, 240, 246.  THERMAN ALL AND PORTEN REMERT OF BUSINESS:—  Brack of Privilege by, brought under notice by Mr. Abbott, 240, 246.  THERMAN ALL AND PORTEN REMERT OF BUSINESS:—  Brack of Privilege by, brought under notice by Mr. Abbott, 240, 246.  THERMAN ALL AND PORTEN REMERT OF BUSINESS:—  Motion made (Mr. Turn) for copies of letters, &c., respecting proposal to amend schedule of allowance to, 357; Return to Order laid on Table, 392  Turns Return to Order laid on Table, 398  Return to Order laid on Table, 196  Selection for Order laid on Table, 408  Turns Return to Order laid on Table, 408  ARBILE";—  Motion made (Mr. Arg. Gr. Tuylor) for copies of letters, &c., respecting charges unde against of the Mr. Arg. Return to Order laid on Table, 20:  Motion made (Mr. Turn)  Motion made (Mr. Turn)  Motion made (Mr. Turn)  Motion made (Mr	REFERENCES TO THE VOTES AND PROCEEDINGS, VOL. 1—SESSION 1883-4.	i,, '	PAPERS.
INDSOR GAS-LIGHT COMPANY BILL:  Petition presented (Mr. Stattery) for leave to bring in, 47; leave given and read 17, 55; referred to Solect Committee, 60; Report brought up, 267; Order of the Day postponed, 287, 316, 349, 365, 405, 416, 446, 487; read 2°, committed, reported with an amendment, and report adopted, 637; read 3° and sent to Council, 401; returned with an amendment, and report adopted, 637; read 3° and sent to Council, 401; returned with an amendment, 512; mend.  INE, BERR, AND SPIRITS (See "SPIRITS, WINE, AND BERR.")  INGHAM:—  LAND OFFICE:—  Motion made (Mr. Young) for copies of petitions, &c., having reference to remoral of, to Tarce, 25; Return to Order, laid on Table, 241  THIBRAWAL AND POSITOPICMENT OF BUSINESS.—  Sessional Order passed, 539.  ITHIBRAWAL AND POSITOPICMENT OF BUSINESS.—  Sessional Order passed, 539.  ITHIBRAWAL AND POSITOPICMENT OF BUSINESS.—  Sessional Order passed, 539.  ITHIBRAWAL AND POSITOPICMENT OF BUSINESS.—  Motion made (Mr. Turvan) for copies of correspondence, &c., respecting proposal to amend amount collected for barbour and wherf dues, 49; Return to Order laid on Table, 319; Further Return laid on Table, 398  RAILWAY SPATION:—  Motion made (Mr. A. Court) for copies of letters, &c., having reference to proposed site for, 109; Return to Order laid on Table, 398  RAILWAY SPATION:—  Motion made (Mr. A. Court) for copies of letters, &c., having reference to proposed site for, 109; Return to Order laid on Table, 399.  RAILWAY SPATION:—  Motion made (Mr. A. Court) for copies of letters, &c., having reference to proposed site for, 109; Return to Order laid on Table, 399.  RAILWAY SPATION:—  Motion made (Mr. A. Court) for copies of letters, &c., having reference to proposed site for, 109; Return to Order laid on Table, 499.  Motion made (Mr. A. Court) for copies of letters, &c., respecting charges made against only the specific proposed site for, 109; Return to Order laid on Table, 499.  MOLIAR SPATION:—  Motion made (Mr. A. Court) for copies of letters, &c., respecting th		VOL.	PAGE
Petition presented (Mr. Stattery) for leave to bring in, 47; leave given and read 17, 55; referred to to Select Committee, 60; Report brought up, 267; order of the Day postpooned, 287, 316, 349, 365, 405, 416, 446, 487; read 27, committed, reported with an amendment, and report adopted, 487; read 37 and sent to Council, 421; returned with an amendment, 512; mended ment agreed to, and message to Council, 524; assent reported, 553	$oldsymbol{W}$		
to Select Committee, 60; Keport brought up, 287; Order of the Day postponed, 287, 316, 348, 365, 405, 416, 448, 487; read 2° committed, reported with an amendment, and report adopted, 487; read 3° and sect to Council, 491; returned with an amendment, 512; mened and pited, 487; read 3° and sect to Council, 491; returned with an amendment, 512; mened ments agreed to, and message to Council, 524; assent reported, 553.  INDEST. OLIONIAL (See "OLIONIAL WINES.")  INDEST. OLIONIAL (See "OLIONIAL WINES.")  INDEST. OLIONIAL (See "OLIONIAL WINES.")  INDEST. OLIONIAL (See "OLIONIAL WINES.")  ROBINIAL OFFICE:  Return to Order, laid on Table, 241  TORIONIAL AND POSTFONEMENT OF BUSINESS:  Sessional Order passed, 503.  MINIAL TRIALS:  Sessional Order passed, 503.  MINIAL TRIALS:  Sessional Order passed, 503.  MINIAL TRIALS:  Sessional Order passed, 503.  MINIAL TRIALS:  Motion made (Mr. Tr. E. Smith) for return showing amount expended in constructing, &c., and amount collected for harbour and wharf dues, 49; Return to Order laid on Table, 319; Further Return laid on Table, 398  MALEY (See "RATION:  Motion made (Mr. A. C. Taylor) for copies of letters, &c., having reference to proposed site for, 109; WOLVERENE "—  Motion made (Mr. A. C. Taylor) for copies of letters, &c., respecting charges made against officers of, by Mr. F. H. Rowe, 676; Return to Order laid on Table, 518; 1021  MOLIVERENE "—  Return to Order (See "POSTAL")  OOLS, ME. AGRON (See "RAHUMAYS—URCHASE OF RAILWAY ROLLING STOCK.")  OOLS, ME. AGRON (See "RAHUMAYS—URCHASE OF RAILWAY ROLLING STOCK.")  OOLS, ME. AGRON (See "RAHUMAYS—URCHASE OF RAILWAY ROLLING STOCK.")  OOLS, ME. AGRON (See "RAHUMAYS—URCHASE OF RAILWAY ROLLING STOCK.")  OOLS, ME. AGRON (See "RAHUMAYS—URCHASE OF RAILWAY ROLLING STOCK.")  OOLS, ME. AGRON (See "RAHUMAYS—URCHASE OF RAILWAY ROLLING STOCK.")  OOLS, ME. AGRON (See "RAHUMAYS—URCHASE OF RAILWAY ROLLING STOCK.")  OOLS, ME. AGRON (See "RAHUMAYS—URCHASE OF RAILWAYS—URCHASE OF RAILWAYS—URCHASE OF RAILWAYS—URCHASE OF RAILWAYS—URCHASE OF RAILWAYS—URCH			
adopted, 487; read 3° and sent to Council, 491; returned with an amendment, 512; amendment ment agreed to, and message to Council, 524; assent; feet reported, 553.  INE, BEER, AND SPIRITS (See "SPIRITS, WINE, AND BEER.")  INES, COLONIAL (See "COLONIAL WINES.")  INGHAM:—  Mctors made (Mr. Yossag) for copies of petitions, &c., having reference to removal of, to Tarce.  26; Return to Order, laid on Table, 241  TURIO SCHOOL:—  Return respecting class-room, laid on Table, 241  ISDOM, MR. ROBERT:—  Breach of Privilege by, brought under notice by Mr. Abbott, 240, 246.  ITHDRAWAL AND POSITOREMENT OF BUSINESS:—  Sessional Order passed, 539  INTEREDING CRIMINAL TRIALS:—  Mostor made (Mr. T. Smith) for return showing amount expended in constructing, &c., and amount collected for harbour and wharf dues, 49; Return to Order laid on Table, 319:  Further Return laid on Table, 198  MOLVERENE".—  Motion made (Mr. M. Court) for copies of letters, &c., having reference to proposed site for, 109; WOLVERENE".  MOTOR BLOCKS (See "RARMANTAL")  OODEN BLOCKS (See "RARMANTAL")  OOLS, MR. GARON (See "RARMANTAL")  OOLS, MR. GARON (See "RARMANTAL")  OOLS, MR. GARON (See "RARMANTAL")  OODS, MR. AGRON (See "RARMANTAL")  REQUIRENESS:—  RETURN OF ARRIVAN SEPARAMANTAL")  OOLS, MR. GARON (See "RARMANTAL")  OOLS, MR. GARON (See "RARMANTAL")  OOLS, MR. GARON (See "RARMANTAL")  OOLS, MR. GARON (See "RARMANTAL")  REQUIRENESS:—  RETURN OF ARRIVAN SEPARAMANTAL "  RETURN OF ARRIVAN SEPARAMANTAL")  OOLS, MR. GARON (See "RARMANTAL")  OOLS, MR. GARON (See "RARMANTAL")  OOLS, MR. GARON (See "RARMANTAL")  OOLS, MR. GARON (See "RARMANTAL")  OOLS, MR. GARON (See "RARMANTAL")  OOLS, MR. GARON (See "RARMANTAL")  OOLS, MR. GARON (See "RARMANTAL")  OOLS, MR. GARON (See "RARMANTAL")  OOLS, MR. GARON (See "RARMANTAL")  OOLS, MR. GARON (See "RARMANTAL")  OOLS, MR. GARON (See "RARMANTAL")  OOLS, MR. GARON (See "RARMANTAL")  OOLS, MR. GARON (See "RARMANTAL")  OOLS, MR. GARON (See "RARMANTAL")  OOLS, MR. GARON (See "RARMANTAL")  OOLS, MR. GARON (See "RARMANTAL")  OOLS,	to Select Committee, 60; Report brought up, 267; Order of the Day postponed, 287, 316,		
INES, COLONIAL (See "COLONIAL WINES.")  INGHAM:—  LAND OFFICE:—  Motion made (Mr. Young) for copies of petitions, &c., having reference to remoral of, to Taree,  26; Return to Order, laid on Table, 73; ordered to be printed, 108	adopted, 487; read 3° and sent to Council, 491; returned with an amendment, 512; amendment agreed to, and message to Council, 524; assent reported, 553		249
LIND OFFICE :— Motion made (Mr. Toung) for copies of petitions, &c., having reference to removal of, to Taree.  26; Return to Order, laid on Table, 73; ordered to be printed, 108	INES, COLONIAL (See "COLONIAL WINES.")		
Motion made (Mr. Young) for copies of petitions, &c., haring reference to remoral of, to Tare.  26; Return to Order, laid on Table, 241  PUBLIC SCHOOL:— Return respecting class-room, laid on Table, 241  Breach of Privilege by, brought under notice by Mr. Abbott, 240, 246.  ISDOM, MR. ROBERT:— Breach of Privilege by, brought under notice by Mr. Abbott, 240, 246.  ITHDRAWAL AND POSTPONEMENT OF BUSINESS:— Sessional Order passed, San.  Sessional Order passed, San.  Motion made (Mr. Tarent) for copies of correspondence, &c., respecting proposal to amend schedule of allowance to, 557; Return to Order laid on Table, 392  INNESSES ATTENDING CRIMINAL TRILAS:—  HANDOR WORKS.—  Motion made (Mr. T. R. Smith) for return showing amount expended in constructing, &c., and Motion made (Mr. Mr. Court) for copies of letters, &c., having reference to proposed site for, 109; Return to Order laid on Table, 198  Return to Order laid on Table, 198  WOLVEREND.**:—  Motion made (Mr. A. G. Taylor) for copies of letters, &c., having reference to proposed site for, 109; Return to Order laid on Table, 198  WOLVEREND.**:—  Motion made (Mr. A. G. Taylor) for copies of letters, &c., respecting charges made against officers of, by Mr. F. H. Rowe, 676; Return to Order laid on Table, 730			
Return respecting class-room, laid on Table, 241.  BIODM, MR, ROBERT:  Breach of Privilege by, brought under notice by Mr. Abbott, 240, 246.  THDRAWAL AND POSTPONEMENT OF BUSINESS:  Sessional Order passed, 539.  MINISSESS ATTEMDING CRIMINAL TRIALS:  Motion made (Mr. Terrant) for copies of correspondence, &c., respecting proposal to amend schedule of allowance to, 357; Return to Order laid on Table, 392.  MINISTERS ATTENDING CRIMINAL TRIALS:  Motion made (Mr. T. R. Smith) for return showing amount expended in constructing, &c., and amount collected for harbour and wharf dues, 49; Return to Order laid on Table, 319; Further Return laid on Table, 398.  BAILWAY STATIOS:  Motion made (Mr. A. G. Taylor) for copies of letters, &c., having reference to proposed site for, 109; Motion made (Mr. A. G. Taylor) for copies of letters, &c., respecting charges made against OOLLAHRA POST-OFFICE (See "PORTAL")  GODEN BLOCKS (See "FARRAMATYA.")  GODEN BLOCKS (See "FARRAMATYA.")  GODEN BLOCKS (See "FARRAMATYA.")  GODEN BLOCKS (See "FARRAMATYA.")  GODEN BLOCKS (See "FARRAMATYA.")  GODEN BLOCKS (See "FARRAMATYA.")  GODEN BLOCKS (See "FARRAMATYA.")  GODEN BLOCKS (See "FARRAMATYA.")  GODEN BLOCKS (See "FARRAMATYA.")  GODEN BLOCKS (See "FARRAMATYA.")  GODEN BLOCKS (See "FARRAMATYA.")  GODEN BLOCKS (See "FARRAMATYA.")  GODEN BLOCKS (See "FARRAMATYA.")  GODEN BLOCKS (See "FARRAMATYA.")  GODEN BLOCKS (See "FARRAMATYA.")  GORES OF ART PURCHASED BY THE PARKES GOVERNMENT (See also "STATUES, MARBLE."):  Regulations for employment of, laid on Table, 488  MARBLE."):  REQUIRED FOR THE PARKES GOVERNMENT (See also "STATUES, MARBLE."):  REQUIRED FOR THE PARKES GOVERNMENT (See also "STATUES, MARBLE."):  RETURN (See "FAHY v. WRIGHT.")  THE PARKES GOVERNMENT (See also "STATUES, MARBLE."):  Motion made (Mr. Day) for Select Committee to inquire into, and report upon the mysterious disappearance of, 21; Minutes of proceedings and evidence of former Committee laid on Table by Clerk, and reference to Committee, 21; Report brought via order to demand the pr	Motion made (Mr. Young) for copies of petitions, &c., having reference to removal of, to Taree,  26; Return to Order, laid on Table, 73; ordered to be printed, 108		121
Breach of Privilege by, brought under notice by Mr. Abbott, 240, 246. THDRAWAL AND POSTPONEMENT OF BUSINESS:— Sessional Order passed, 539. TINTESSES ATTENDING CRIMINAL TRIALS:— Motion made (Mr. Tarant) for copies of correspondence, &c., respecting proposal to amend schedule of allowance to, 357; Return to Order laid on Table, 392.  (Alborion made (Mr. T. R. Smith) for return showing amount expended in constructing, &c., and amount collected for harbour and wharf dues, 49; Return to Order laid on Table, 319; Further Return laid on Table, 398.  RAILWAY STATION:— Motion made (Mr. Mr. Court) for copies of letters, &c., having reference to proposed site for, 109; Return to Order laid on Table, 196  WOLVERENE":— Motion made (Mr. A. G. Taylor) for copies of letters, &c., respecting charges made against officers of, by Mr. F. H. Rowe, 676; Return to Order laid on Table, 730	Return respecting class-room, laid on Table, 241	7	1115
MOtion made (Mr. T. R. Smith) for return showing amount expended in constructing, &c., and amount collected for harbour and what dues, 49; Return to Order laid on Table, 392  HARBOUR WORKS:—  Motion made (Mr. T. R. Smith) for return showing amount expended in constructing, &c., and amount collected for harbour and wharf dues, 49; Return to Order laid on Table, 319; Further Return laid on Table, 398  RAILWAY STATION:—  Motion made (Mr. M. Court) for copies of letters, &c., having reference to proposed site for, 109; Return to Order laid on Table, 196  MOLVERENE ".—  MOTION made (Mr. A. G. Taylor) for copies of letters, &c., respecting charges made against officers of, by Mr. F. H. Rowe, 676; Return to Order laid on Table, 730  OODLAHRA POST-OFFICE (See "PARRAMATTA.")  OODS, MR. JOHN (See "WATER FRONTAGE AT MANLY.")  OODS, MR. JOHN (See "WATER FRONTAGE AT MANLY.")  OODS, MR. JOHN (See "WATER FRONTAGE AT MANLY.")  ORKS OF ART PURCHASED BY THE PARKES GOVERNMENT (See alse "STATUES, MARBLE")—  Regulations for employment of, laid on Table, 488  MORAS OF ART PURCHASED BY THE PARKES GOVERNMENT (See alse "STATUES, MARBLE")—  Return of amount paid to, by the Government from 1880 to 1883, on account of the Railway Department, sind on Yable, 28.  RIGHT, HEATON, &co. —  Motion made (Mr. Day) for Select Committee to inquire into, and report upon the mysterious disappearance of, 21 Minutes of proceedings and evidence of former Committee laid on Table, 493  POUNG, MR., LAMONT, AND PARTY :—  Motion made (Mr. Day) for Select Committee to inquire into, and report upon the mysterious disappearance of, 21 Minutes of proceedings and evidence of former Committee laid on Table, 493  POUNG, MR., LAMONT, AND PARTY :—  Motion made (Mr. Day) for Select Committee to inquire into, and report upon the mysterious disappearance of, 21 Minutes of proceedings and evidence of former Committee laid on Table, 493  POUNG, MR., LAMONT, AND PARTY :—  Motion made (Mr. Day) for Select Committee to inquire into, and report upon the mysterious disappearanc	Breach of Privilege by, brought under notice by Mr. Abbott, 240, 246. ITHDRAWAL AND POSTPONEMENT OF BUSINESS:—		
schedule of allowance to, 357; Return to Order laid on Table, 392 6 1143  ILLONGONG:— HARBOUR WORKS:— Motion made (Mr. T. R. Smith) for return showing amount expended in constructing, &c., and amount collected for harbour and wharf dues, 49; Return to Order laid on Table, 319; Further Return laid on Table, 398  RAILWAY STATION:— Motion made (Mr. M Court) for copies of letters, &c., having reference to proposed site for, 109; Return to Order laid on Table, 196  Motion made (Mr. A. G. Taylor) for copies of letters, &c., respecting charges made against officers of, by Mr. F. H. Kowe, 676; Return to Order laid on Table, 730 6 6 6 6 6 6 7 MARTHATA.")  OOLS, MR. CARSON (See "PARRAMATTA.")  OOLS, MR. CARSON (See "RAILWAYS—PURCHASE OF RAILWAY ROLLING STOCK.")  OOLS, MR. JOHN (See "RAILWAYS—PURCHASE OF RAILWAY ROLLING STOCK.")  OOLS, MR. ACRSON (See "RAILWAYS—PURCHASE OF RAILWAY ROLLING STOCK.")  OOLS, MR. ACRSON (See "RAILWAYS—PURCHASE GOVERNMENT (See also "STATUES, MARBLE")—  Return to Order (Session 1883) laid on Table, 468  ORKS OF ART PURCHASED BY THE PARKES GOVERNMENT (See also "STATUES, MARBLE")—  Return to Order (Session 1883) laid on Table, 2  RIGHT, MR. (See "RAILY v. WRIGHT.")  Y  OUNG, ME., LAMONT, AND PARTY—  Motion made (Mr. Day) for Select Committee to inquire into, and report upon the mysterious disappearance of, 21; Minutes of proceedings and evidence of former Committee laid on Table by Clerk, and referred to Committee, 21; Report brought up, 494; ordered to be printend, 562  PUCH, CAPTAIN (See "POLICE.")  Z  PUCH, CAPTAIN (See "POLICE.")	ITNESSES ATTENDING CRIMINAL TRIALS:—		
MAtion made (Mr. T. R. Smith) for return showing amount expended in constructing, &c., and amount collected for harbour and wharf dues, 49; Return to Order laid on Table, 319; Further Return laid on Table, 398  RAILWAY STATION.—  Motion made (Mr. M. Court) for copies of letters, &c., having reference to proposed site for, 109; Motion made (Mr. A. G. Taylor) for copies of letters, &c., respecting charges made against officers of, by Mr. F. H. Rowe, 676; Return to Order laid on Table, 730	schedule of allowance to, 357; Return to Order laid on Table, 392		1143
amount collected for harbour and wharf dues, 49; Return to Order laid on Table, 319; Further Return laid on Table, 398  RAILWAY STATION:—  Motion made (M. M'Court) for copies of letters, &c., having reference to proposed site for, 109; Return to Order laid on Table, 196  Motion made (Mr. A. G. Taylar) for copies of letters, &c., respecting charges made against officers of, by Mr. F. H. Rowe, 676; Return to Order laid on Table, 730	HARBOUR WORKS:—		
Motion made (Mr. M. Court) for copies of letters, &c., having reference to proposed site for, 109; Return to Order laid on Table, 196.  **MOLVERENE":—  **Motion made (Mr. A. G. Taylor) for copies of letters, &c., respecting charges made against officers of, by Mr. F. H. Rowe, 676; Return to Order laid on Table, 730	amount collected for harbour and wharf dues, 49; Return to Order laid on Table, 319; Further Return laid on Table, 398	11	425, 42
Motion made (Mr. A. G. Taylor) for copies of letters, &c., respecting charges made against officers of, by Mr. F. H. Rowe, 676; Return to Order laid on Table, 730	Motion made (Mr. M'Court) for copies of letters, &c., having reference to proposed site for, 109;	5	1021
OODEN BLOCKS (See "PARRAMATTA.") OODS, MR. GARSON (See "RAILWAYS—PURCHASE OF RAILWAY ROLLING STOCK.") OODS, MR. JOHN (See "WATER FRONTAGE AT MANLY.") ORK. MISTRESSES:  Regulations for employment of, laid on Table, 468 ORKS OF ART PURCHASED BY THE PARKES GOVERNMENT (See also "STATUES, MARBLE."):  Return to Order (Session 1883) laid on Table, 2  RIGHT, HEATON, & CO.:  Return of amount paid to, by the Government from 1880 to 1883, on account of the Railway Department, laid on Table, 2  RIGHT, MR. (See "FAHY v. WRIGHT.")  Y  OUNG, MR., LAMONT, AND PARTY:  Motion made (Mr. Day) for Select Committee to inquire into, and report upon the mysterious disappearance of, 21; Minutes of proceedings and evidence of former Committee laid on Table by Clerk, and referred to Committee, 21; Report brought up, 494; ordered to be printed, 562. Petition from Alexander Gray, respecting his services in connection with the search for, presented, 624	Motion made (Mr. A. G. Taylur) for copies of letters, &c., respecting charges made against	6	485
ODDS, MR. JOHN (See "WATER FRONTAGE AT MANLY.")  ORK. MISTRESSES:—  Regulations for employment of, laid on Table, 468	DODEN BLOCKS (See "PARRAMATTA.") DOLLAHRA POST-OFFICE (See "POSTAL.")		
ORKS OF ART PURCHASED BY THE PARKES GOVERNMENT (See also "STATUES, MARBLE."):— Return to Order (Session 1883) laid on Table, 2  REGHT, HEATON, & CO.:— Return of amount paid to, by the Government from 1880 to 1883, on account of the Railway Department, laid on Table, 2	OODS, MR. JOHN (See "WATER FRONTAGE AT MANLY.") ORK-MISTRESSES:—	·	
Return to Order (Session 1883) laid on Table, 2 RIGHT, HEATON, & CO. :—  Return of amount paid to, by the Government from 1880 to 1883, on account of the Railway Department, laid on Table, 2	ORKS OF ART PURCHASED BY THE PARKES GOVERNMENT (See also "STATUES,	7	1139
Department, laid on Table, 2	Return to Order (Session 1883) laid on Table, 2		
V  OUNG, MR., LAMONT, AND PARTY:  Motion made (Mr. Day) for Select Committee to inquire into, and report upon the mysterious disappearance of, 21; Minutes of proceedings and evidence of former Committee laid on Table by Clerk, and referred to Committee, 21; Report brought up, 494; ordered to be printed, 562.  Petition from Alexander Gray, respecting his services in connection with the search for, presented, 624	Department, laid on Table, 2		879
Motion made (Mr. Day) for Select Committee to inquire into, and report upon the mysterious disappearance of, 21; Minutes of proceedings and evidence of former Committee laid on Table by Clerk, and referred to Committee, 21; Report brought up, 494; ordered to be printed, 562.  Petition from Alexander Gray, respecting his services in connection with the search for, presented, 624			
Motion made (Mr. Day) for Select Committee to inquire into, and report upon the mysterious disappearance of, 21; Minutes of proceedings and evidence of former Committee laid on Table by Clerk, and referred to Committee, 21; Report brought up, 494; ordered to be printed, 562.  Petition from Alexander Gray, respecting his services in connection with the search for, presented, 624			
Motion made (Mr. Day) for Select Committee to inquire into, and report upon the mysterious disappearance of, 21; Minutes of proceedings and evidence of former Committee laid on Table by Clerk, and referred to Committee, 21; Report brought up, 494; ordered to be printed, 562.  Petition from Alexander Gray, respecting his services in connection with the search for, presented, 624		!	
Motion made (Mr. Day) for Select Committee to inquire into, and report upon the mysterious disappearance of, 21; Minutes of proceedings and evidence of former Committee laid on Table by Clerk, and referred to Committee, 21; Report brought up, 494; ordered to be printed, 562.  Petition from Alexander Gray, respecting his services in connection with the search for, presented, 624	₹		
Motion made (Mr. Day) for Select Committee to inquire into, and report upon the mysterious disappearance of, 21; Minutes of proceedings and evidence of former Committee laid on Table by Clerk, and referred to Committee, 21; Report brought up, 494; ordered to be printed, 562.  Petition from Alexander Gray, respecting his services in connection with the search for, presented, 624	<b>I</b>	'	
disappearance of, 21; Minutes of proceedings and evidence of former Committee laid on Table by Clerk, and referred to Committee, 21; Report brought up, 494; ordered to be printed, 562.  Petition from Alexander Gray, respecting his services in connection with the search for, presented, 624	UNG, MR., LAMONT, AND PARTY:—		
Petition from Alexander Gray, respecting his services in connection with the search for, presented, 624	disappearance of, 21; Minutes of proceedings and evidence of former Committee laid on Table	4	493
OUCH, CAPTAIN (See "POLICE.") (EALANDIA":—	Petition from Alexander Gray, respecting his services in connection with the search for, presented,	· .	
EALANDIA":-			
EALANDIA":-		.	
EALANDIA":-		j	
EALANDIA":-	7	,	
EALANDIA":-	4		
		.	-

1883-4

NEW SOUTH WALES.

# CENSUS OF 1881,

COMPILED BY

# JOHN BYRON;

CONSISTING OF

# REPORT, SUMMARY TABLES, APPENDICES,

AND

# CONSPECTUS TABLES.

Presented to Parliament, pursuant to Act 44 Dic. Ao. 2, sec. 11.

SYDNEY: THOMAS RICHARDS, GOVERNMENT PRINTER.

1884.

# INDEX TO REPORT.

				•			•						•	PAGE
Fire at the Garden Pal	ace	•••			•••	•••		•••	•••	•••	`	·	•••	I
Certain returns preserve	ed	•••	•••	•••	•••	• • •	•••	•••	•••	•••	•••	•••	•••	"
Reproduction of work		•••		•••	•••	•••		•••		•••	•••	•••	***	,,
Fullness and accuracy of	of results	•••	•••	•••	•••	•••	•••		•••	•••	•••	•••	•••	<b>&gt;&gt;</b> -
Preliminary remarks		•••		•••	• • •	•••	•••	•••	•••	•••	•••	•••	•••	";
Pastoral and agriculture	al returns	1	•••	•••		•••		•••		٠		•••	•••	II
Date of taking the Cen	sus	• • • •	•••		•••	•••		•••	•••		•••	•••	•••	35
Division into districts		•••	•••	•••	****	•••	•••	•••		•••	•••	•••	•••	
Preparatory work	•••		•••	•••	•••		•		•••	•••	•••	•••	•••	,,
Appointment of enumer	rators and pr	elimina	ry wo	rk			•••	•••		•••	•••	•••	•••	,,
Appointment of collect	ors	•••	•••	•••		•••	•••	•••		•••	•••	•••		"
Additional instructions	to enumerat	ors			•••		•••	•••	•••	•••	•••	•••	•••	,,
Remuneration to enum	erators and c	ollector	8	•••	•••	•••	•••	•••	•••	• • •		•••	•••	III .
Responsibility of enum	erators	•••	• • • •	•••	•••			•••	•••		•••	•••	•••	"
Assistance to enumerate	ors and colle	ctors	•••		•••	•••	•••	•••	•••	•••	•••	•••		**
Excessive claims for du	ties perform	ed	•••	•••	• • •		•••	•••	•••	•••	·	•••	•••	"
Forms for distribution		•••		•••	•••			•••	•••	•••		•••	•••	,,
Numbers of schedules	ased		•••		•••	•••	***	•••	•••		•••	·	•••	,, .
Information required					• • • •		•••	•••	•••	` <b></b>	• • •		:	,,
Schedules returned to C	ompiler							•••	•••	•••	•••	•••		ıv
Steps taken to ensure a	ccuracy				•••						•••		•••	,,
Correctness of returns		٠٠.		• •••	•••	•••				•••	• • •	•••		,,
Tabulation	· · · · · · · · · · · · · · · · · · ·	•••									•••	*** .	***	"
Compilation			•••			•••			•••	•••			***	,, .
Division of Colony		:					•••					•••		,,
Towns and villages				•••		•••		•••					•••	,,
Division of the compile		•••			• • • •	•••	•••		•••					v
Centesimal and proport				••••		•••	•••	•••	•••			•••	•••	,,
Periods 1861 and 1871,		d 1881					•••					• • •	•••	,,
Total cost of Census		•••			•••	•••	•••		•••				•••	2)
•													,	
				PO	PUL	ATI(	NC							
Progress of Colony												•••		, vi
Power of population				:		•••							•••	,,
Progress of population		1 and 1			•••									,,
Numbers and distributi					•••									,,
Population of New Sou							1.1					٠	•••	,,
Increase as compared w		Census	· · · ·								· •••		•••	,,`.
Inequality of sexes							•••	<b>'</b>			•••			,, `
Density of population		•••												,,
Area of the Colony		,										•••		vii
Urban and rural popul	ation				•••				•••	·	·			,,
New townships							•••	•••			···		•••	,,
Metropolitan, suburban	population					·			. •••		•••		•••	,,
Increase in the urban p		•••	•••	• • • •		•••		•••						vIII
Disproportion of sexes			•••			•••	•••				•••			**
Table comparing 1861,		881				•••		•••						"
Sydney and suburbs			•••			•••	•••	•••			•••	• • • •		,,
Rapid growth of the u	rban populat	ion	•••		•••	•••	•••	•••	•••		. •••		•••	,,
Proportion of sexes		•••		•••	····				•••	•••	·		•••	IX.
Table showing progress	towards equ	alizatio	n of s	sexes in	1861, 1	1871, ai	nd 1881	l	•••			•••		,,
Principal towns				•			•••		•••				•••	**
Sydney	,			•••								····		<b>x</b> ,
Table showing the prog	•	ney sind	e year	1828	•••	•••				• •••		•••	•••	,,
Suburbs			•••			•••							•••	XI.
Town of Sydney and s	uburbs	•••					•••		•••		•••			"
Municipalities		***			• •••		•••	• • •	***		•••		.:.	23
42—	- <b>b</b>										•			•

		′		*						_				PAGE
Return showing the population	of t	he thre	e Elec	torates	s within	the M	unicipal	ity of	Sydne	, at th	e Cens	uses of	1871	
and 1881, and the increase	e in tl	he deca	de	•••		•••	•••		•••		• • • • •			xı
Counties and pastoral districts	• • •	•••	•••		•::	•••	•••					•••	•••	,,
Domiciliation	•••	•••	•••		•••	•••	•••	• • •	•••		•••		• • • •	XII
_ =		•••	•••	•••	•••	•••	•••		•••	•••		•••	, ···	"
Density of habitation	•••						•••		•••	• • •	•••		•••	"
Return showing density of half	oitatio	on in Sy	ydney a	and Su	iburbs i	n 1871	and 188	31, and	d the pr	ogress	in the	decade	•••	"
					. ~									
					$\mathbf{AG}$	ES.								
Mode of grouping the ages of				• • •				•••			•••			· XI
Effective and non-effective por	tions (	of the	people		•••	•	•••		•••					,,
Sexes	•••	•••		•••	•••		•••		•••					,,
Proportion of sexes	•••	•••			<b></b>				•	•••				,,
Persons over 65 years of age	•••	•••	•••	•••	•••	•••	•••	•••	•••	•••	•••	•••		ΧV
Centenarians	•••	111	•••	•••	•••	•••	• • •	•••	•••	•••	•••	•••	•••	,,
Inequality of sexes at different						•••	•••	•••	•••		٠	•••		,,,
Return illustrating inequality of	of sex	es at d	ifferent	perio	ds of ag	ge, in 1	.861, 187	71, and	d 1881 :	espect	ively	•••		,,
Improvement in the way of gr				ion	•••	•••	•••	•••		•••	• •••	•••		٠,,,
Ages in the urban and rural pa				•••		•••	•••	•••	- •••	•••	•••	•••	•••	,,
Electorates : Males of 21 year	rs of	age an	a over	•••	•••	•••	•••		•••	•••	•••	•••	•••	χ̈ν
AT A MT ( AT	.a = =	ravs <i>r</i>	O.TD	TOT	ו) ואידד	T) T 4	<b>AT</b> 2~		m	n	-		•	
NATION.	AL	LTY	OR	BI	KTH	PLA	CES	OF	TH.	E P.	EOP.	LE.		
Conspectus tables									•••		•••			xv
British and foreign subjects	•••	•••					•••		•••			•••	•••	"
Proportion of sexes	•••			•••	•••			•••	•••					XVI
Birthplaces of the people	•••		•••	•••	•••	•••	•••	• • •		•••		·	•••	,,
Table showing the percentages	of B1	ritish a	nd fore	ign su	bjects, i	in 1861	., 1871,	and 18	381 resp	ectivel	y		•••	,,
Increase in the Australian-born		•••	•••	•••	•••			•••	• • •			•••		,,
Great Britain and British depe				•••	•••		• • • •	•••	***		•••	***		XVII
Proportion of the British to the	ie tota	al popu	lation	•••	•,••	***		•••	•••	•••	•••	•••		,,
Foreign countries	•••		•••	• • •	`	•••	•••	•••		•••	•••	•••	•••	,,
•	•••	• • •	•••	•••	• • •		***.	•••	•••		•••	•••	•••	,,
Proportion of sexes		•••	•••	•••		***		•••	•••		• • • •	``		,,,
Urban and rural parts of the ( Proportion of native-born			•••	•••		•••	•••	•••	•••	•••	•••	•••	•••	XIX
		 Duitaia	 	 1			•••	• • •	•••	•••	• • • •	•••	•••	. ,,
Proportion of persons born in						, ····	• • •	•••	•••	•••	•••	•••	•••	"
Proportion of persons born in : Great increase in the number o							•••	•••	•••	•••	•••	**:	• • •	,,
	1,10	0011000	111 110	·			•••	•••	•••	,	•••		•••	,,
•		• •		· R.	ELIC	ŽŤOI	V							
A			٠			J T O I								
Answers to the questions as to Protestants and Catholics	rengio 	ous bei	ier not	comp		•••	•••	•••		•••	•••	•••	•••	XIX
Division of the population—co			 !ኬ 1871	 i		•••	•••	•••	•••	•••	•••	•••	` • • •	. XX
Increase in the decennial period					•••	•••	• \$ •	•••		•••	•••		•••	"
Protestants—comparison with					•••	•••	• • • • • • • • • • • • • • • • • • • •	,	•••	•••	•••	•••	•••	,,
Progress in the decennial perio				•••	•••		*** *				•••		• • • • • • • • • • • • • • • • • • • •	,,
Catholics—comparison with 18				•••					,,,			•••		"
Table showing the distribution			ulation				1881, a	nd th	e increa		lecreas	$e$ in $th\epsilon$	two	"
decennial periods 1861-71					٠				•••	•••				XX
-	•••													,,
Urban and rural parts of the C	Colony	<i></i>	,	•••			•••		•••	•••			•••	,,
							•							
			•	$\mathbf{EI}$	OUCA	ATIC	N.							*
Importance of the subject of e	ednoet eouthe	tion									•			
All children under 5 years of a			 monach	 the		 	•••	•••	•••	•••	•••	•••	•••	XXI
a					neuuca.			• • • •	•••	•••	•••	•••	. •••	**
Numbers in 1881 who could re						 Were in	 nahla ta	 heer	•••	•••	•••	•••		"
Chinese and settled Aborigines			, reau	ошу, с	л wдо ч	wore m	TWDIE IO	read	•••	•••	•••	, , , ,	·	,,
		···				•••	•••			•••		· •••	•••	XXII
Proportion of children at the e													•••	"
Children under 5 years of age									~~ ~~		* ***		•••	
Adults, 15 years and upwards					•••									,,
Table showing the proportion					educate	d and	uneduca	ted c	hildren	bear to	o each	other at		,,
periods of age, enumerate													• • •	

## INDEX.

•												PAGE.	
Chinese and settled Aborigines		•••		•••	•••	·		•••	•••	•••		xxv	
Further comparisons	•••	•••	•••	• • •	·	•••	•••		^	•••	•••	,,	
All specified ages, 5 years and upwards	• •••	•••	•••	•••		• • •	•••	•••	•••	٠	•••	,,	
Table showing the proportion between th				read ar	d write	, read	only, o	r who	could 1	neither	read		
nor write, in 1861, 1871, and 1881	•••	•••	•••	•••	•••	• • •	•••	•••			***	**	
Educable ages, 5 to 10 and 10 to 15 years Table showing the proportion at 5 and und	 on 10 r					 a'		 : 10				**	
Table showing the proportion at 10 and un	er 10 y der 15	vears of	or some	novio	u reau	and wi	rite, &c.	, m 18	61, 187	ı, and		XXVI	
Table showing the proportion at 5 to 15 ye				, perio					•••		•••	"	
15 years and upwards		•••		: • •						•••	•••	» XXVII	
15 to 20	•••					•••		•••	•••		•••	,,	
20 ,, 21	•••		•••		• • • •		·			•••	***	- , ,,	
21 ,, 25			•••		•••		•••			•••	•••		
25 ,, 30	•••	•••	•••	***	•••	•••		•••	•••			"	
30 ,, 40	•••	•••	•••		•••	•••	•••	•••	•••	•••	•••	"	
40 ,, 50 50 and upwards	•••	•••	••• .	•••	•••	•••	•••	•••	•••		•••	"	
Table comparing the proportions of the edu	 hotod			 Alin 10		,,, 71 am d	11001	•••	•••	•••	•••	"	
Education in the urban and rural parts of					ют, то	ı, and	1 1001	•••	•••	. •••	•••	"	
Table showing improvement in the rural parts					 1871 ar	 d 1881	 1		•••	•••	•••	», XXVIII	
Sydney and suburbs		,		***			• •••		•••	•••		XXIX	
Table showing the proportion of educated								371 and				"	ĺ
					•								
EDUCATION OF CH	ILDR	EN OF	VARI	RUOIS	RELIG	HOUS	DEN	OMIN.	ATION	rs.			
Children of 15 years of age included		•••						• • • •				••	
Boys				•••		•••						. "	
Girls	•••									•••			
Denominations	•••	•••	***	•••				•••		•••	•••	xxx	
Hebrews and Unitarians	•••	•••.	•••	•••	•••	•••	•••	•••		•••	•••	"	
Other denominations	 a		 6	···				••• .	•••	•••	•••	"	
Table showing educational status of the bo Proportion of sexes	ys and	giris o	r each o	lenom:	nation	separai	tely	•••	•••	•••	•••	"	
Table showing the proportion that the num	bers o	f the e	ducated	and 11	 nedničat	of he	either s	ov hoo	 " to on	oh otho	•••	. "	
0 1 1					iio a a o a o	JOU OI	CIUICI	or non	1 00 020	CIT OFFICE	r	"	
												,	
SOCIA	ĹΟ	R C	ONJ	UG <i>A</i>	LL C	ON]	DITI	ON.					
			ONJ	UG∄ 	 VL C	ON]	DITI 	ON.				XXXI	
Difficulty of comparing the two periods 180 Difficulty removed in respect to 1871 and 1	61 and		ONJ 	UG# 	 	ON]	DITI 	ON. 				XXXI	
Difficulty of comparing the two periods 180 Difficulty removed in respect to 1871 and 1 Chinese included in the returns	61 and 881 		•••			ON]	DITI  	ON.  			· · · · · · · · · · · · · · · · · · ·	XXXI "	
Difficulty of comparing the two periods 180 Difficulty removed in respect to 1871 and 1 Chinese included in the returns General results of the Census of 1881 comp	61 and 881  pared '	. 1871   with th	  ose of 1	  .871 ar	   d 1861		DITI   	ON.  				. ,,	
Difficulty of comparing the two periods 18th Difficulty removed in respect to 1871 and 1 Chinese included in the returns General results of the Census of 1881 compares in the proportion of the unmarries.	61 and 881  pared '	. 1871   with th	  ose of 1	  .871 ar	   d 1861		····	ON.  				"	
Difficulty of comparing the two periods 180 Difficulty removed in respect to 1871 and 1 Chinese included in the returns General results of the Census of 1881 compares in the proportion of the unmarrie Married—proportion of sexes	61 and 881  pared v d, taki	1871 with th ng the	ose of 1 adult po	  .871 ar opulati 	   d 1861		····					"	
Difficulty of comparing the two periods 180 Difficulty removed in respect to 1871 and 1 Chinese included in the returns General results of the Census of 1881 computers in the proportion of the unmarried Married—proportion of sexes Increase of the married population	61 and 881  pared v d, taki 	with th ng the	 ose of 1 adult po 	 .871 ar opulati 	  d 1861 on only 				•••	•••	•••	)) )) )) )) )) )) )) )) )) )) )) )) ))	
Difficulty of comparing the two periods 180 Difficulty removed in respect to 1871 and 1 Chinese included in the returns General results of the Census of 1881 computers in the proportion of the unmarried Married—proportion of sexes Increase of the married population Widowed—proportion of sexes	61 and 881  pared d, taki 	1871 with th ng the :	ose of 1 adult po	 .871 ar opulati 	  d 1861 on only  		····			•••		" " " " " " " " " " " XXXII	-
Difficulty of comparing the two periods 18th Difficulty removed in respect to 1871 and 1 Chinese included in the returns General results of the Census of 1881 comparine in the proportion of the unmarried Married—proportion of sexes Increase of the married population Widowed—proportion of sexes Proportion of the married to the widowed	61 and 881  pared v d, taki	1871 with th ng the :	  ose of 1 adult po  	 .871 ar opulati 	 d 1861 on only  					•••		" " " XXXII	
Difficulty of comparing the two periods 18th Difficulty removed in respect to 1871 and 1 Chinese included in the returns	61 and 881  pared v d, taki 	with th ng the :	ose of 1 adult po	  .871 ar opulati 	 d 1861 on only  					•••		" " " " " " " " " " " XXXII	
Difficulty of comparing the two periods 180 Difficulty removed in respect to 1871 and 1 Chinese included in the returns  General results of the Census of 1881 computers in the proportion of the unmarried Married—proportion of sexes  Increase of the married population  Widowed—proportion of sexes  Proportion of the married to the widowed Married population at different ages  Summary of the proportion of sexes of the Preponderance of widows over widowers	61 and 881  pared v d, taki 	with th ng the :	ose of 1 adult po	  .871 ar opulati 	 d 1861 on only  							. ,, ,, ,, ,, ,, ,, ,, ,, ,, ,, ,, ,, ,,	
Difficulty of comparing the two periods 180 Difficulty removed in respect to 1871 and 1 Chinese included in the returns General results of the Census of 1881 comparing the proportion of the unmarried Married—proportion of sexes Increase of the married population Widowed—proportion of sexes Proportion of the married to the widowed Married population at different ages Summary of the proportion of sexes of the Preponderance of widows over widowers Returns for 1881—unmarried	61 and 881  pared v d, taki 	with th ng the	ose of 1 adult po	  .871 ar opulati   	 d 1861 on only   			      				, , , , , , , , , , , , , , , , , , ,	-
Difficulty of comparing the two periods 180 Difficulty removed in respect to 1871 and 1 Chinese included in the returns General results of the Census of 1881 compliances in the proportion of the unmarried Married—proportion of sexes Increase of the married population Widowed—proportion of sexes Proportion of the married to the widowed Married population at different ages Summary of the proportion of sexes of the Preponderance of widows over widowers Returns for 1881—unmarried Proportion of sexes	61 and 881  pared v d, taki 	1871 with th ng the :	ose of 1 adult po		 d 1861 on only   	      		      1, and				, , , , , , , , , , , , , , , , , , ,	
Difficulty of comparing the two periods 180 Difficulty removed in respect to 1871 and 1 Chinese included in the returns General results of the Census of 1881 comp Increase in the proportion of the unmarrie Married—proportion of sexes Increase of the married population Widowed—proportion of sexes Proportion of the married to the widowed Married population at different ages Summary of the proportion of sexes of the Preponderance of widows over widowers Returns for 1881—unmarried Proportion of sexes Bachelors and spinsters	61 and 881  pared v d, taki   	with th ng the :	ose of 1 adult po married,	 .871 ar opulati     , and w	 dd 1861 on only     idowed	      		      1, and				,,,,,,,,,,,,,,,,,,,,,,,,,,,,,,,,,,,,,,	
Difficulty of comparing the two periods 180 Difficulty removed in respect to 1871 and 1 Chinese included in the returns General results of the Census of 1881 comp Increase in the proportion of the unmarrie Married—proportion of sexes Increase of the married population Widowed—proportion of sexes Proportion of the married to the widowed Married population at different ages Summary of the proportion of sexes of the Preponderance of widows over widowers Returns for 1881—unmarried Proportion of sexes Bachelors and spinsters Proportion of females to males decreases w	61 and 881  pared v d, taki     e unma 	with th ng the :	ose of 1 adult po married,	      , and v	 d 1861 on only    idowed 	       		      1, and	   1881 			" " " " " " " " " " " " " " " " " " "	
Difficulty of comparing the two periods 180 Difficulty removed in respect to 1871 and 1 Chinese included in the returns General results of the Census of 1881 comp Increase in the proportion of the unmarrie Married—proportion of sexes Increase of the married population Widowed—proportion of sexes Proportion of the married to the widowed Married population at different ages Summary of the proportion of sexes of the Preponderance of widows over widowers Returns for 1881—unmarried Proportion of sexes Bachelors and spinsters Proportion of females to males decreases w Husbands and wives	61 and 881  pared v d, taki     e unma  	with th ng the :	ose of 1 adult po married,		 d 1861 on only    idowed  			      1, and  	1881 			" " " " " " " " " " " " " " " " " " "	
Difficulty of comparing the two periods 180 Difficulty removed in respect to 1871 and 1 Chinese included in the returns General results of the Census of 1881 comp Increase in the proportion of the unmarrie Married—proportion of sexes Increase of the married population Widowed—proportion of sexes Proportion of the married to the widowed Married population at different ages Summary of the proportion of sexes of the Preponderance of widows over widowers Returns for 1881—unmarried Proportion of sexes Bachelors and spinsters Proportion of females to males decreases w Husbands and wives Widows and widowers	61 and 881 pared v d, taki	with th ng the :	ose of 1 adult po married,		d 1861 on only idowed			      1, and  	1881  			,,,,,,,,,,,,,,,,,,,,,,,,,,,,,,,,,,,,,,	
Difficulty of comparing the two periods 180 Difficulty removed in respect to 1871 and 1 Chinese included in the returns General results of the Census of 1881 comp Increase in the proportion of the unmarrie Married—proportion of sexes Increase of the married population Widowed—proportion of sexes Proportion of the married to the widowed Married population at different ages Summary of the proportion of sexes of the Preponderance of widows over widowers Returns for 1881—unmarried Proportion of sexes Bachelors and spinsters Proportion of females to males decreases w Husbands and wives	61 and 881 pared v d, taki	with th ng the :	ose of 1 adult po married,		 d 1861 on only    idowed  			      1, and  	1881 			" " " " " " " " " " " " " " " " " " "	
Difficulty of comparing the two periods 180 Difficulty removed in respect to 1871 and 1 Chinese included in the returns General results of the Census of 1881 comp Increase in the proportion of the unmarrie Married—proportion of sexes Increase of the married population Widowed—proportion of sexes Proportion of the married to the widowed Married population at different ages Summary of the proportion of sexes of the Preponderance of widows over widowers Returns for 1881—unmarried Proportion of sexes Bachelors and spinsters Proportion of females to males decreases w Husbands and wives Widows and widowers Proportion of widows to widowers at various Social distribution of the population in 188 Return showing the proportional number	61 and 881 pared v d, taki	with th ng the	ose of 1  adult po married,		d 1861 on only idowed			     1, and  	1881  			,,,,,,,,,,,,,,,,,,,,,,,,,,,,,,,,,,,,,,	
Difficulty of comparing the two periods 180 Difficulty removed in respect to 1871 and 1 Chinese included in the returns General results of the Census of 1881 comp Increase in the proportion of the unmarrie Married—proportion of sexes Increase of the married population Widowed—proportion of sexes Proportion of the married to the widowed Married population at different ages Summary of the proportion of sexes of the Preponderance of widows over widowers Returns for 1881—unmarried Proportion of sexes Proportion of females to males decreases w Husbands and wives Widows and widowers Proportion of widows to widowers at various Social distribution of the population in 188 Return showing the proportional number periods of age	61 and 881 pared v d, taki	with th ng the	ose of 1  adult po married, 81 and 1		d 1861 on only			     1, and  	1881  			,,,,,,,,,,,,,,,,,,,,,,,,,,,,,,,,,,,,,,	•
Difficulty of comparing the two periods 180 Difficulty removed in respect to 1871 and 1 Chinese included in the returns General results of the Census of 1881 comp Increase in the proportion of the unmarrie Married—proportion of sexes Increase of the married population Widowed—proportion of sexes Proportion of the married to the widowed Married population at different ages Summary of the proportion of sexes of the Preponderance of widows over widowers Returns for 1881—unmarried Proportion of sexes Bachelors and spinsters Proportion of females to males decreases w Husbands and wives Widows and widowers Proportion of widows to widowers at various Social distribution of the population in 188 Return showing the proportional number	61 and 881 pared v d, taki	with th ng the	ose of 1  adult po married, 81 and 1		d 1861 on only			    1, and  	         		     	,,,,,,,,,,,,,,,,,,,,,,,,,,,,,,,,,,,,,,	
Difficulty of comparing the two periods 180 Difficulty removed in respect to 1871 and 1 Chinese included in the returns General results of the Census of 1881 comp Increase in the proportion of the unmarrie Married—proportion of sexes Increase of the married population Widowed—proportion of sexes Proportion of the married to the widowed Married population at different ages Summary of the proportion of sexes of the Preponderance of widows over widowers Returns for 1881—unmarried Proportion of sexes Proportion of females to males decreases w Husbands and wives Widows and widowers Proportion of widows to widowers at various Social distribution of the population in 188 Return showing the proportional number periods of age	61 and 881 pared v d, taki	with th ng the	ose of 1  adult po married, 81 and 1		d 1861 on only			    1, and  	         			,,,,,,,,,,,,,,,,,,,,,,,,,,,,,,,,,,,,,,	•
Difficulty of comparing the two periods 180 Difficulty removed in respect to 1871 and 1 Chinese included in the returns General results of the Census of 1881 comp Increase in the proportion of the unmarrie Married—proportion of sexes Increase of the married population Widowed—proportion of sexes Proportion of the married to the widowed Married population at different ages Summary of the proportion of sexes of the Preponderance of widows over widowers Returns for 1881—unmarried Proportion of sexes Proportion of females to males decreases w Husbands and wives Widows and widowers Proportion of widows to widowers at various Social distribution of the population in 188 Return showing the proportional number periods of age	61 and 881 pared v d, taki	with the ng the serviced,	ose of 1  adult po married, 81 and 1		d 1861 on only ridowed			    1, and  	         			,,,,,,,,,,,,,,,,,,,,,,,,,,,,,,,,,,,,,,	
Difficulty of comparing the two periods 180 Difficulty removed in respect to 1871 and 1 Chinese included in the returns General results of the Census of 1881 comp Increase in the proportion of the unmarrie Married—proportion of sexes Increase of the married population Widowed—proportion of sexes Proportion of the married to the widowed Married population at different ages Summary of the proportion of sexes of the Preponderance of widows over widowers Returns for 1881—unmarried Proportion of sexes Bachelors and spinsters Proportion of females to males decreases w Husbands and wives Widows and widowers Proportion of widows to widowers at various Social distribution of the population in 188 Return showing the proportional number periods of age Unmarried, married, and widowed, in the united the second s	61 and 881 pared v d, taki	with the ng the serve of the se	ose of 1 adult po married, 81 and 1		d 1861 on only ridowed			    1, and  	         			" " " " " " " " " " " " " " " " " " "	
Difficulty of comparing the two periods 180 Difficulty removed in respect to 1871 and 1 Chinese included in the returns  General results of the Census of 1881 components of the unmarried married—proportion of sexes  Increase of the married population  Widowed—proportion of sexes  Proportion of the married to the widowed Married population at different ages  Summary of the proportion of sexes of the Preponderance of widows over widowers Returns for 1881—unmarried  Proportion of sexes  Proportion of sexes  Proportion of females to males decreases we Husbands and wives  Widows and widowers  Proportion of widows to widowers at various Social distribution of the population in 188 Return showing the proportional number periods of age  Unmarried, married, and widowed, in the unitarical married, and widowed, in the unitarical structures to enumerators	61 and 881 pared v d, taki	with the ng the serve of the se	ose of 1 adult po married, 81 and 1		d 1861 on only ridowed			    1, and  	1881			" " " " " " " " " " " " " " " " " " "	
Difficulty of comparing the two periods 180 Difficulty removed in respect to 1871 and 1 Chinese included in the returns General results of the Census of 1881 comp Increase in the proportion of the unmarrie Married—proportion of sexes Increase of the married population Widowed—proportion of sexes Proportion of the married to the widowed Married population at different ages Summary of the proportion of sexes of the Preponderance of widows over widowers Returns for 1881—unmarried Proportion of sexes Proportion of females to males decreases w Husbands and wives Widows and widowers Proportion of widows to widowers at variot Social distribution of the population in 188 Return showing the proportional number periods of age Unmarried, married, and widowed, in the u Instructions to enumerators Persons following two or more occupations Difficulties in the subdivision of labour	61 and 881 pared v d, taki	with the ng the served, served	ose of 1 adult po married, 81 and 1 ooo of al parts		d 1861 on only ridowed			1, and	         			" " " " " " " " " " " " " " " " " " "	•
Difficulty of comparing the two periods 180 Difficulty removed in respect to 1871 and 1 Chinese included in the returns General results of the Census of 1881 comp Increase in the proportion of the unmarrie Married—proportion of sexes Increase of the married population Widowed—proportion of sexes Proportion of the married to the widowed Married population at different ages Summary of the proportion of sexes of the Preponderance of widows over widowers Returns for 1881—unmarried Proportion of sexes Bachelors and spinsters Proportion of females to males decreases w Husbands and wives Widows and widowers Proportion of widows to widowers at various Social distribution of the population in 188 Return showing the proportional number periods of age Unmarried, married, and widowed, in the u Instructions to enumerators Persons following two or more occupations Difficulties in the subdivision of labour Alteration in certain classifications	61 and 881 pared v d, taki	with the ng the served, served	ose of 1 adult po married, 81 and 1 ooo of al parts		d 1861 on only didowed idowed				         			" " " " " " " " " " " " " " " " " " "	
Difficulty of comparing the two periods 180 Difficulty removed in respect to 1871 and 1 Chinese included in the returns General results of the Census of 1881 comp Increase in the proportion of the unmarrie Married—proportion of sexes Increase of the married population Widowed—proportion of sexes Proportion of the married to the widowed Married population at different ages Summary of the proportion of sexes of the Preponderance of widows over widowers Returns for 1881—unmarried Proportion of sexes Proportion of females to males decreases w Husbands and wives Widows and widowers Proportion of widows to widowers at variot Social distribution of the population in 188 Return showing the proportional number periods of age Unmarried, married, and widowed, in the u Instructions to enumerators Persons following two or more occupations Difficulties in the subdivision of labour	61 and 881 pared v d, taki	with the ng the served, served	ose of 1 adult po married, 81 and 1 000 of al parts		d 1861 on only didowed idowed				         			" " " " " " " " " " " " " " " " " " "	

	•			•					•				•			PAGE
Classification of			•••	•••	•••	***			•••		·	•••			•••	XXXVII
Learned and edu	cated p	profess	ions			•••	• • •			•••	• • • •	•••		•••	•••	,,
Government Ser	vice	•••	`	•••	•••	•••				•••	• • • •	•••	•••	•••	•••	"
Commercial		•••	··· ·	•••		·		***			•••		•••	•••		. ,,
Personal offices			•••			•••			•••				•••			xxxviii
Domestic		•••		•••	•••	•••			•••	•••		•••			•••	"
Land	•••				•••		•••			•••	•••		•••	•••		"
Mining	•••	•••		•••		•••	•••					•••	•••			XXXIX
Skilled workers				•••				***			•••		•••	•••		,,
Unskilled labour			•••			•••	•••	•••				11.1		***		"
Seafaring		•••			•••	•••	•••	•••		•••				•••		,,
Persons receiving	public	c supp	ort gra	tuitous	ly	•••	•••	•••	• • • •	•••	•••	•••				$\mathbf{XL}$
Miscellaneous oc	cupatio	ns	•••		•••		•••	•••	• • •	***	•••			•••		**
Occupations not	stated		• • •	•••	•••		•••			,	•••					33
Unemployed				•••				•••				•			•••	,,
Proportion that	each cl	ass bea	rs to t	he tota	l popu	lation, 1	nales s	nd fem	ales ser	paratel	y`	•••				,,
Comparison with									•••	٠		•••			• • • •	XLI
Progress of varie	ous occ	upation	ns													,,
Clergy-Legal-	Medica	ıl—Lit	eratur	e, Scier	ice, and	l Art—	Gover	nment	Service				•••		•••	,,
Trade and comm	erce	•••					,									- "
Production and	listribu	ition o	f food	and dr	ink, &c		•••								•	"
Land		•		•••	•••		•	***					•			,,
Pastoral		•••						111							•••	XLII
Horticultural		- <b></b>						•••	•••		•••	•••			•••	1)
Wine-growing							•••		•••		•••					,,
Sugar-growing						•••										,;
Mining							•••				•••		•••		•••	XLIII
Skilled workers				•			•••		•••		•••	•••		•••	•••	",
Workers in meta	ls					•••						•••				"
,, wood		•••		•••				•••		•••				***	•••	
	er and			•••	•••	,	•••		•••						•••	"
Unskilled labour		•••	•••						•••	•••				;		
Seafaring			•••	•••	•••	•••			•••						•••	"
Decrease in the	nercent:		-	ns receiv	ing na	blic sm	nnort	oratuite					• •••	•••	•••	"

# INDEX TO SUMMARY TABLES AND APPENDICES.

POPULATION.	D. 65
No. 1. Return showing the population of New South Wales, and its increase or decrease, at different periods between	PAGE.
the years 1821 and 1881	I
No. 2. Return showing the density of the population in the several Electoral, Census, or Registry Districts, from the	11
areas furnished by the Surveyor-General, as calculated with the polar planimeter	īv
spectively, and the increase of the same in the decennial period 1871-1881	V
1861, 1871, and 1881 respectively, and the increase of the same in the decennial periods 1861-71 and 1871-81  No. 5. Return showing the increase of population of Towns and Villages in the decennial period 1871-1881	vi
No. 6. Return of Towns and Villages, the populations of which have decreased during the decennial period 1871-1881	VIII
No. 7. Return of Towns, Villages, &c., which either did not exist when the Census was taken in 1871, or whose	***
No. 8. Return of Municipalities, showing the population of the incorporated parts of the Colony, and the increase	ΙX
during the decennial period 1871-1881	xı
No. 9. Return showing the proportion of sexes in the Census, Electoral, or Registry Districts, at the Censuses of	
1861, 1871, and 1881 respectively	XIII.
No. 10. Return showing the numbers and proportion of sexes in each of the Electoral, Registry, or Census Districts,	ΧIΫ
at the Census of 1881	
tively, and the increase of the same in the two decennial periods 1861-71 and 1871-81	xvi
No. 12. Return showing the percentage of population in the urban and rural parts of the Colony, at the Censuses	
of 1861, 1871, and 1881 respectively, and the percentage of the total increase in the two decennial periods	
No. 13. Return showing the proportion of sexes in the urban and rural parts of the Colony, at the Censuses of 1861,	XVI
1871, and 1881 respectively	XVIII
No. 14. Return showing the population of the Towns numbering over 1,000 persons, at the Censuses of 1861, 1871,	
and 1881 respectively, and the increase or decrease of the same in the two decennial periods 1861-71 and	
1871-81	XIX
No. 15. Return showing the number of Municipalities, their population, and the population of the parts of the Colony which were not incorporated, at the Censuses of 1861, 1871, and 1881 respectively, and the increase or decrease of the same in the two decreases 1861-71 and 1871-81	XXI
or decrease of the same in the two decennial periods 1861-71 and 1871-81	22.22.4
Colony, at the Censuses of 1861, 1871, and 1881 respectively, and the increase or decrease of the same in	
the two decennial periods 1861-71 and 1871-81	xxii
RESIDENCES.	
No. 17. Return showing the number and classification of dwellings throughout the Colony, at the Censuses of 1861,	
1871, and 1881 respectively, and the increase of the same in the two decennial periods 1861-71 and 1871-81	XXIII
No. 18. Return showing for Sydney and Suburbs, and for the principal Towns and centres of population throughout	
the Colony, the number and classification of dwellings at the Censuses of 1881	XXIV
A CITED	
AGES.	r
No. 19. Return showing the numbers of the people of different ages at the Censuses of 1861, 1871, and 1881 respec-	! XXVI
tively, and the increase or decrease of the same in the two decennial periods 1861-71 and 1871-81 No. 20. Return showing the percentage of population at different ages, at the Censuses of 1861, 1871, and 1881 re-	
spectively, and the percentage of increase of the same, as compared with the total increase of population in	
the two decennial periods 1861-71 and 1871-81	XXVII
No. 21. Return showing the proportion of sexes at different ages, at the Censuses of 1861, 1871, and 1881	<b></b>
respectively	XXVIII
of 1881	XXIX
No. 23. Return showing, at different periods of age, the proportion of sexes and the percentage of population in the	
urban and rural parts of the Colony at the Census of 1881	XXX
No. 24. Return showing the number of males of the age of 21 years and upwards, and the estimated number of	XXX
electors in each electorate	*****

	BIRTHPLACES OF THE PEOPLE.	
No. 25	Summary return of the hirthplaces of the people of the Consus of 1991	PAG
	. Summary return of the birthplaces of the people, at the Census of 1881	XXXII
	respectively, and the increase or decrease of the same in the two decennial periods 1861-71 and 1871-81	<b>7777</b>
No. 27	Return showing the percentages of population of different birthplaces, at the Censuses of 1861, 1871, and 1881	XXXI
	respectively, and the percentage of increase of the same as compared with the total increase of population	
	in the two decennial periods 1861-71 and 1871-81	XXX
No. 28	. Return showing the proportion of sexes of persons of different birthplaces, at the Censuses of 1861, 1871,	
	and 1881 respectively	XXXVI
No. 29	Return showing the number of persons of different birthplaces in the urban and rural parts of the Colony, at the Census of 1881	********
No. 30	. Return showing, for the urban and rural parts of the Colony, the percentage of persons of different birth-	XXXVII
No 91	places, at the Census of 1881	XXXI
740.97	Return showing, for the urban and rural parts of the Colony, the proportion of sexes of persons of different birthplaces, at the Census of 1881	-
	on unpraces, as one Census of 1601	. X
	RELIGION.	
M_ 20	Debugg design the could be a local section of the could be a l	
NO. 32	Return showing the numbers of the people of different religious persuasions, at the Censuses of 1861, 1871,	•
	and 1881 respectively, and the increase and decrease of the same in the two decennial periods 1861-71 and 1871-81	
No. 33	Return showing the percentage of population of different religious persuasions, at the Censuses of 1861,	XLI
210.00	1871, and 1881 respectively, and the percentage of increase of the same as compared with the total increase	
•	of nonulation in the two decenniel periods 1961 1961 and 1961 1991	
No. 34.	Return showing, for the different religious persuasions, the proportion of sexes at the Censuses of 1861, 1871,	XLII
	and 1881 respectively	
No. 35.	Return showing the number of persons of different religious persuasions in the urban and rural parts of the	XLIT
	Colony, at the Census of 1881	XLV
No. 36.	Return showing, in the urban and rural parts of the Colony, the percentage of population of different religious	2.11
	persuasions, at the Census of 1881	XLV
No. 37.	Return showing, for the different religious persuasions, the proportion of sexes in the urban and rural parts	
	of the Colony, at the Census of 1881	XLVI
	EDUCATION.	
No 28	Return charging at different ages the small of	
110. 00.	Return showing, at different ages, the number of persons who could read and write, read only, or were unable	
	to read or write, at the Censuses of 1861, 1871, and 1881 respectively, and the increase or decrease of the same in the two decennial periods 1861-1871 and 1871-1881	
No. 39.	Return showing, at different ages, the percentage of persons who could read and write, read only, or were	XLVIII
	unable to read on write at the Consumer of 1961 1971 3 1991	
No. 40.	Return showing the proportion of sexes of persons of different ages who could read and write, read only, or	LI
	were unable to read or write, at the Censuses of 1861, 1871, and 1881 respectively	*
No. 41.	Return showing the number of persons, children and adults, in the urban and rural parts of the Colony, who	ГП
	could read and write, read only, or were unable to read or write, at the Census of 1881	$_{ m LII}^{ m I}$
No. 42.	Return showing, for the urban and rural parts of the Colony, the percentage of persons, children and adults	TIT_
	who could read and write, read only, or were unable to read or write, at the Census of 1881	LIII
No. 43.	Return showing, inclusively and exclusively of Chinese and Aborigines, the number of persons who could	
	read and write, read only, or were unable to read or write, at the Census of 1881	LIV
No. 44.	Return showing, inclusively and exclusively of Chinese and Aborigines, the percentage of population who	
	could read and write, read only, or were unable to read or write, at the Census of 1881	ΓΙΔ
No. 40.	Return showing, inclusively and exclusively of Chinese and Aborigines, the proportion of sexes of persons,	
•	children and adults, who could read and write, read only, or were unable to read or write, at the Census of	•
	1881	ΤΔ
	EDUCATION OF CHILDREN.	
No. 46	·	
£01	Return showing the number of children of 15 years of age and under, of the various religious denominations, in Sydney and Suburbs and in the country districts, who could need and write and a letter of the country districts.	•
	in Sydney and Suburbs and in the country districts, who could read and write, read only, or were unable to read or write, at the Census of 1881	
No. 47.	Return showing the percentage of children of 5 to 15 years of age, of the various religious denominations,	TA1
	in Sydney and Suburbs and in the country districts, who could read and write, read only, or were unable to	
	read or write, at the Census of 1881	****
No. 48.	Return showing the proportion of sexes of children of 5 to 15 years of age, of the various religious	TAII
	denominations, in Sydney and Suburbs and in the country districts, who could read and write read only or	
	were unable to read or write, at the Census of 1881	LVIII

# SOCIAL OR CONJUGAL CONDITION.

No 40 Potum al	owing the numbers of t	boimonne od				1 1 -	4. 41.	. a	·c	1001 1	051	PAGE.
	respectively, and the											
and 187.		••• , •••	• • •	• • •	•••		•••	***			•••	LIX
	owing the percentage of pectively, and the perc											-
	of population in the two											LX
No. 51. Return sh	owing the proportion of	f sexes of the	unmarr	ied, ma	rried, a			at the	Census	es of 1		
	i 1881 respectively		:•• 4h a mana						. 0 47	•••		LXI
	owing, at different ages and widowed, at the Ce					e propo	ormon c	oi sexes	or the	unmar	riea,	
=	•				 	 مائسسلا	 	···			47	LXII
	owing the number of that the Census of 1881						ie urp	an and	rurai p	erts or	tne	
	nowing, for the urban ar	 ad tha munal na	 mulation	 the m				 ! 41				LXIV
			phusmon	, the p	горогы	on per	cent. o	t the ur	ımarrıe	a, mar	riea,	
and wide	wed, at the Census of 1	1881	•••	•••	•••	•••	•••	•••	•••	•••	•••	LXIV.
		OCC	CUPA	OIT	NS.						`	
No. 55. Return sh	owing, under the princi	pal classification	ons, the o	occupat	ions of	the pe	ople at	the Cer	isuses (	of 1871	and	
1881 res	pectively, and the incre	ease or decrea	ise of the	e numb	ers un	der eac	h class	ification	, in th	e decer	nial <sup>.</sup>	
	871–1881						•••	•••				LXVI
	owing the proportion po											-
	of 1871 and 1881 respe			_			ccrease	of the	same, a	s comp	åred	
	total increase of popula							•••	•••		•••	TXAII
	owing, for the male pop							occupat	ion, ar	id the	pro-	-
	per cent. of the same to										•••	TXAIII
	lowing, for the female p	opulation, the	number	rs, und	ler the	variou	ıs head	s of oc	cupatio	on, and	the	
			-	1				00#				
proporue	on per cent. of the same	to the total fo	emale po	pulatio				881	•••	•••		LXXI
ргорогыс	on per cent. of the same				n, at th			881		•••	•••	TXXI
			emale po $PEN$		n, at th			881		•••	•••	-
A. Census Act of	1881	<b>AP</b> 	PEN]		n, at th ES. 				 			TXXIII
A. Census Act of B. Householder's	1881 Schedule, General Instr	<b>AP</b> 	PEN]		n, at th							TXXII TXXIII
A. Census Act of B. Householder's C. Ship Return	1881 Schedule, General Instr	AP	PEN]  nple, &c.	DICI  	es. ES. 	 	 		 	  		TXXIII
A. Census Act of B. Householder's C. Ship Return D. (Circular No. 1	1881 Schedule, General Instr	AP ructions, Exam	PEN] nple, &c rtain per	DICI sons in	ES every	  Elector	us of I	   gistry, (			trict,	TXXAIII TXXA TXXIII
A. Census Act of B. Householder's C. Ship Return D. (Circular No. 1 to ascert	1881 Schedule, General Instr) Form of Circular fo ain their willingness and	AP ructions, Exam orwarded to cer d ability to un	PEN] nple, &c rtain per	DICI sons in	ES every	Elector	ral, Re	  gistry, o	ensus (	of 1881	trict,	TXXII TXXIII
A. Census Act of B. Householder's C. Ship Return D. (Circular No. 1 to ascert E. (Circular No.	1881 Schedule, General Instr) Form of Circular for their willingness and circular for	AP ructions, Exam rwarded to cen d ability to un warded to Ber	PEN  nple, &c rtain per dertake t	DICI sons in the dut	ES every ies of tes at t	Elector Enume	ral, Recrator a	  gistry, ( t the C	ensus (	of 1881	trict,	LXXX LXXVIII LXXIII
A. Census Act of B. Householder's C. Ship Return D. (Circular No. to ascert E. (Circular No. Registry	1881 Schedule, General Instr	AP ructions, Exam rwarded to cer d ability to un warded to Ber here no satisface	PENI nple, &c rtain per dertake t nch of M ctory rep	DICI sons in the duti	ES every ies of tes at t	Elector Enume the printed to Ci	us of I ral, Re erator a cipal T	 gistry, ( t the C 'owns in No. 1	ensus ( certai	of 1881 n Elect 	trict,  oral,	TXXAIII TXXA TXXIII
A. Census Act of B. Householder's C. Ship Return D. (Circular No. 1 to ascert E. (Circular No. Registry F. (Circular No. 3	1881 Schedule, General Instruction	AP ructions, Exam rwarded to cer d ability to un warded to Ber here no satisfac orwarded to th	PENI   nple, &c.   rtain per dertake t nch of M ctory rep e Enum	DICI sons in the duttagistrately was erators	every ies of the of the	Elector Enume the prin ed to Ci e severa	us of I ral, Re rator a cipal T rcular ll Elect	 gistry, o t the C Yowns in No. 1	ensus ( certai	of 1881 n Elect 	trict,  oral,	LXXX LXXVIII LXXIII
A. Census Act of B. Householder's C. Ship Return D. (Circular No. to ascert E. (Circular No. Registry F. (Circular No. 2) Districts	1881 Schedule, General Instr	AP ructions, Exam rwarded to cer d ability to un warded to Ber here no satisface brwarded to the cir appointmen	PENI nple, &c rtain per dertake t nch of M ctory rep te Enum tt, and gi	DICI sons in the duting agistrate ly was erators ving pr	every ies of the relimination	Elector Enume the prin ed to Ci e severa	us of I ral, Re rator a cipal T rcular ll Elect	 gistry, o t the C Yowns in No. 1	ensus ( certai	of 1881 n Elect 	trict,  oral,  ensus	TXXX TXXX TXXX TXXXIII
A. Census Act of B. Householder's C. Ship Return D. (Circular No. to ascert E. (Circular No. Registry F. (Circular No. Districts G. (Circular No.	1881 Schedule, General Instruction	AP  ructions, Exam  rwarded to cer d ability to un  rwarded to Ber here no satisfac orwarded to th eir appointmen ns issued to Er	PEN    rtain per dertake t  nch of M ctory rep ee Enum tt, and gi	DICI sons in the duttagistrately was erators ving profess	ES every ies of tes at t receive of the relimins	Elector Enume the prin ed to Ci e severa ary inst	ral, Recipal Troular	gistry, of the Cowns in No. 1 coral, R	ensus ( certai egistry	of 1881 in Elect  , or Ce 	trict, coral, 	LXXX LXXXIII LXXX
A. Census Act of B. Householder's C. Ship Return D. (Circular No. to ascert E. (Circular No. Registry F. (Circular No. Districts G. (Circular No.	1881 Schedule, General Instruction	AP  ructions, Exam  rwarded to cer d ability to un  rwarded to Ber here no satisfac orwarded to th eir appointmen ns issued to Er	PEN    rtain per dertake t  nch of M ctory rep ee Enum tt, and gi	DICI sons in the duttagistrately was erators ving profess	ES every ies of tes at t receive of the relimins	Elector Enume the prin ed to Ci e severa ary inst	ral, Recipal Troular	gistry, of the Cowns in No. 1 coral, R	ensus ( certai egistry	of 1881 in Elect  , or Ce 	trict, coral, 	TXXX TXXX TXXX TXXXIII
A. Census Act of B. Householder's C. Ship Return D. (Circular No. 1 to ascert E. (Circular No. Registry F. (Circular No. 3 Districts G. (Circular No. 4 H. (Circular No. 1 thereto	1881 Schedule, General Instruction	ructions, Exame ructions, Exame rwarded to certain the contract of the contrac	PEN    rtain per dertake t  ch of M  ctory rep ee Enum tt, and gi numerato eclaration	DICI sons in the duttagistrately was erators ving prors n Forn	ES every ies of tes at t receive of the relimina	Elector Enume the printed to Ci e severa ary inst	ral, Recrator a cipal Treular relation cruction	gistry, of the Cowns in No. 1 oral, R as with ins	ensus ( egistry tructio	of 1881 n Elect , or Ce ons rela	trict, coral, corsus consus consus consus	TXXXI TXXX TXXX TXXXIII TXXX
A. Census Act of B. Householder's C. Ship Return D. (Circular No. 1 to ascert E. (Circular No. 3 Districts G. (Circular No. 4 (Circular No. 4 (Circular No. 5 L. (Circular No. 6 L. (Circular No. 6	1881 Schedule, General Institution) Form of Circular for in their willingness and continuous cont	ructions, Exam  ructions, Exam  rwarded to cer d ability to un- rwarded to Ber here no satisfactorwarded to the sir appointmen ns issued to Er rransmitting De	PENI  pple, &c  rtain per dertake t nch of M ctory rep te Enum t, and gi numerato celaratio  Magistra	DICI sons in the duttagistrately was erators ving prors n Forn tes and	every ies of the celiminator E	Elector Enume the printed to Cite severa ary inst	aral, Recrator a cipal Trcular di Electruction ators, v cers in	gistry, of the Cowns in No. 1 coral, R coral, R coral, the Cowns in the Go	ensus ( certai egistry tructio vernme	of 1881 n Elect , or Ce ons reli ent Ser	crict, coral, corsus consus consus consus consus consus consus consus consus	TXXXI TXXX TXXX TXXXIII TXXX
A. Census Act of B. Householder's C. Ship Return D. (Circular No. 1 to ascert E. (Circular No. Registry F. (Circular No. 1 Districts G. (Circular No. 1 H. (Circular No. 1 in the se	1881 Schedule, General Instruction	AP   ructions, Exam   rwarded to cer d ability to un- warded to Ber here no satisface brwarded to the pir appointmen ns issued to Er rransmitting De  to Benches of c, or Census Dis	PENI  pple, &c  rtain per dertake t ach of M ctory rep te Enum tt, and gi numerato ceclaratio  Magistra ttricts, so	DICI sons in the duttagistrately was erators ving prors n Forn tes and	ES every ies of the sat t receive of the relimina	Elector Enume the printed to Cite severa ary inst	aral, Recrator a cipal Trcular di Electruction ators, v cers in	gistry, of the Cowns in No. 1 coral, R coral, R coral, the Cowns in the Go	ensus ( certai egistry tructio vernme	of 1881 n Elect , or Ce ons reli ent Ser	crict, coral, corsus consus consus consus consus consus consus consus consus	TXXXI TXXX TXXX TXXXIII TXXX
A. Census Act of B. Householder's C. Ship Return D. (Circular No. 1 to ascert E. (Circular No. Registry F. (Circular No. 1 Districts G. (Circular No. 1 H. (Circular No. 1 in the seand Coll	1881 Schedule, General Instruction	aructions, Exame ructions, Exame ructions, Exame ructions, Exame ructions, Exame ructions, Exame ructions and the street of the street ructions is sued to Exame ructions are ructions of the street ructions and the street ructions are ructions of the street ructions are ructions.	PENI pple, &c rtain per dertake t nch of M ctory rep te Enum tt, and gi numerato ceclaratio Magistra stricts, so 1	DICI sons in the duttagistrately was erators ving prors n Forn ttes and liciting	every ies of the relimination.	Elector Enume the prin the severa	ral, Recrator a cipal Troular di Electruction cers in se and :	gistry, of the Cowns in No. 1 for al, R is with ins the Go advice t	ensus ( certai egistry tructic vernme o the E	of 1881 n Elect , or Ce cons rela ent Ser	ensus ating vice,	TXXXI  TXXX  TXXXI  TXXXI  TXXXI  TXXXI  TXXIII
A. Census Act of B. Householder's C. Ship Return D. (Circular No. 1 to ascert E. (Circular No. Registry F. (Circular No. 1 Districts G. (Circular No. 1 H. (Circular No. 1 in the se and Coll J. Instructions is	Schedule, General Instruction  Schedule, General Instruction  Torm of Circular for their willingness and their will will will will will will will wi	AP   ructions, Exam  rwarded to cer d ability to un- warded to Ber here no satisface orwarded to the eir appointmen ns issued to Er ransmitting De to Benches of , or Census Dis Census of 188: eneral, as Enu	PENI  pple, &c  rtain per dertake t nch of M ctory rep te Enum tt, and gi numerato eclaratio  Magistra stricts, so 1 umerator	DICI sons in the duttagistrately was erators ving prors n Forn ttes and liciting	every ies of the relimination.	Elector Enume the prin the prin the severa	ral, Recrator a cipal Troular di Electruction cers in se and :	gistry, of the Cowns in No. 1 for al, R is with ins the Go advice t	ensus ( certai egistry tructic vernme o the E	of 1881 n Elect , or Ce cons rela ent Ser	ensus ating vice,	TXXXI  TXXX  TXXXI  TXXXI  TXXXI  TXXXI  TXXIII
A. Census Act of B. Householder's C. Ship Return D. (Circular No. 1	1881 Schedule, General Instruction  1 Form of Circular for their willingness and concentration or Census Districts, where the concentration of Circular for the concentration of Circular to the concentration of Circular to the concentration of Circular forwarded to concentrati	AP   ructions, Exam  rwarded to cer d ability to un  rwarded to Ber here no satisface brwarded to the sir appointmen ns issued to Er  ransmitting De  to Benches of c, or Census Dis Census of 188: eneral, as Enu  the said Distr	PENI  pple, &c  rtain per dertake t nch of M ctory rep e Enum t, and gi numerato eclaratio  Magistra ttricts, so 1 umerator ict	DICI sons in the dutagistrately was erators ving properties n Forn tes and liciting for the	every ies of the reliming as to H to cer their a ne Syd	Elector Enume he prin ed to Ci e severa ary inst tain offi ssistanc ney Re	ral, Reprator a cipal Troular deferrection ators, vaccers in the and a cipal Trouction ators, vaccers in the and a cipal Trouction ators, vaccers in the and a cipal Trouction ators, vaccers in the and a cipal Trouction ators, vaccers in the and a cipal Trouction ators, vaccers in the and a cipal Trouction ators, vaccers in the and a cipal Trouction ators, vaccers in the analysis at the analysis	gistry, of the Cowns in No. 1 with ins the Go advice t Districts	ensus of certain certa	of 1881 n Elect , or Ce ons rela ent Ser chumer e Colle	ensus ating vice, ators ctors	LXXXII  LXXX  LXXXI  LXXXI  LXXXII  LXXXII
A. Census Act of B. Householder's C. Ship Return D. (Circular No. 10 to ascert E. (Circular No. 10 Districts G. (Circular No. 11 (Circular No. 12 thereto I. (Circular No. 13 thereto I. (Circular No. 14 thereto I. (Circular No. 15 thereto I. (Circular No. 16 thereto) I. (Circular No. 16 thereto) I. (Circular No. 16 thereto) I. (Circular No. 16 thereto) I. (Circular No. 16 thereto) I. (Circula	1881 Schedule, General Instruction  1 Form of Circular for their willingness and concentrations or Census Districts, where the concentration of Circular for the concentration of Circular for the concentration of Circular for the concentration of Circular forwarded to the concentration of Circular forwarded to take the Census of the boundaries of the very addresses	AP  Tructions, Exam  Tructions, Exam  Tructions, Exam  Tructions, Exam  Tructions, Exam  Tructions, Exam  Tructions and Example of the Exampl	PENI  pple, &c  rtain per dertake t nch of M ctory rep ee Enum tt, and gi numerato eclaratio  Magistra ttricts, so 1 umerator cict Districts	DICI sons in the dutagistrately was erators ving prors n Forn tes and liciting for the and Su	every ies of the relimination of the relimination of their a control of the syd	Elector Enume the prin the prin the prin the severa ary inst Enumera tain offi ney Re	ral, Reprator a cipal Troular deferrection ators, vaccers in the and a cipal Trouction ators, vaccers in the and a cipal Trouction ators, vaccers in the and a cipal Trouction ators, vaccers in the and a cipal Trouction ators, vaccers in the and a cipal Trouction ators, vaccers in the and a cipal Trouction ators, vaccers in the and a cipal Trouction ators, vaccers in the analysis at the analysis	gistry, of the Cowns in No. 1 with ins the Go advice t Districts	ensus of certain certa	of 1881 n Elect , or Ce ons rela ent Ser chumer e Colle	ensus ating vice, ators ctors	TXXXII  TXXXII  TXXXIII  TXXXIII  TXXXIII  TXXXIIII  TXXXIIIII  TXXXIIIII  TXXXIIII  TXXXIIII  TXXXIIII  TXXXIIII  TXXXIIII  TXXXIIII  TXXXIIII  TXXXIIII  TXXXIIII  TXXXIIII  TXXXIIII  TXXXIIII  TXXXIIII  TXXXIIII  TXXXIIII  TXXXIIII  TXXXIIII  TXXXIIII  TXXXIIIIII  TXXXIIII  TXXXIIII  TXXXIIII  TXXXIIII  TXXXIIII  TXXXIIII  TXXXIIII  TXXXIIII  TXXXIIII  TXXXIIII  TXXXIIII  TXXXIIII  TXXXIIII  TXXXIIII  TXXXIIII  TXXXIIII  TXXXIIII  TXXXIIII  TXXXIIIII  TXXXIIIII  TXXXIIIII  TXXXIIII  TXXXIIII  TXXXIIII  TXXXIIII  TXXXIIII  TXXXIIII  TXXXIIII  TXXXIIII  TXXXIIII  TXXXIIII  TXXXIIII  TXXXIIII  TXXXIIII  TXXXIIII  TXXXIIII  TXXXIIII  TXXXIIII  TXXXIIII  TXXXIIIII  TXXXIIII  TXXXIIII  TXXXIIII  TXXXIIIII  TXXXIIII  TXXXIIII  TXXXIIII  TXXXIIII  TXXXIIII  TXXXIIII  TXXXIIII  TXXXIIII  TXXXIIII  TXXXIIII  TXXXIIII  TXXXIIII  TXXXIIII  TXXXIIII  TXXXIIIII  TXXXIIII  TXXXIIII  TXXXIIII  TXXXIIII  TXXXIIII  TXXXIIII  TXXXIIII  TXXXIIII  TXXXIIII  TXXXIIII  TXXXIIII  TXXXIIII  TXXXIIII  TXXXIIII  TXXXIIII  TXXXIIII  TXXXIIII  TXXXIIII  TXXXIIIIII  TXXXIIII  TXXXIIII  TXXXIIII  TXXXIIII  TXXXIIII  TXXXIIII  T
A. Census Act of B. Householder's C. Ship Return D. (Circular No. 1	1881 Schedule, General Instruction) Form of Circular for their willingness and concentration of Circular for the concentration of Circular for the concentration of Circular for the concentration of Circular for the concentration of Circular for the concentration of Circular forwarded to concentration of Circular forwarded to the Circular forwarded to the Circular forwarded to take the Census of the boundaries of the veral Electrons of the concentration of the boundaries of the concentration of the boundaries of the bou	AP   ructions, Exam  rwarded to cer d ability to un  warded to Ber here no satisface orwarded to the cir appointmen ns issued to Er  ransmitting De   to Benches of c, or Census Dis Census of 1883 eneral, as Enu the said Distr arious Census  laries of Census	PENI  pple, &c  rtain per dertake t nch of M ctory rep ee Enum tt, and gi numerato  Magistra ttricts, so 1 umerator cict  Districts  as Districts	DICI sons in the dutagistrately was erators ving prors n Forn tes and liciting for the and Su	every ies of the relimination of the relimination of their a control of the syd	Elector Enume the prin the pri	ral, Reprator a cipal Troular deferrection ators, vaccers in the and a cipal Trouction ators, vaccers in the and a cipal Trouction ators, vaccers in the and a cipal Trouction ators, vaccers in the and a cipal Trouction ators, vaccers in the and a cipal Trouction ators, vaccers in the and a cipal Trouction ators, vaccers in the and a cipal Trouction ators, vaccers in the analysis at the analysis	gistry, of the Cowns in No. 1 with ins the Go advice t Districts	ensus of certain certa	of 1881 n Elect , or Ce ons rela ent Ser chumer e Colle	trict, coral, ensus ating etce, ators ators	TXXXII  TXXXII  TXXXII  TXXXIII  TXXXIII  TXXXIII  TXXXIIII  TXXXIIII  TXXXIIII  TXXXIIII  TXXXIIII  TXXXIIII  TXXXIIII  TXXXIIII  TXXXIIII  TXXXIIII  TXXXIIII  TXXXIIII  TXXXIIII  TXXXIIIIII  TXXXIIII  TXXXIIII  TXXXIIII  TXXXIIII  TXXXIIII  TXXXIIII  TXXXIIII  TXXXIIII  TXXXIIII  TXXXIIII  TXXXIIII  TXXXIIII  TXXXIIII  TXXXIIII  TXXXIIII  TXXXIIII  TXXXIIII  TXXXIIII  TXXXIIIIII  TXXXIIII  TXXXIIII  TXXXIIII  TXXXIIII  TXXXIIII  TXXXIIII  TXXXIIII  TXXXIIII  TXXXIIII  TXXXIIII  TXXXIIII  TXXXIIII  TXXXIIII  TXXXIIII  TXXXIIII  TXXXIIII  TXXXIIII  TXXXIIII  TXXXIIIIII  TXXXIIII  TXXXIIII  TXXXIIII  TXXXIIII  TXXXIIII  TXXXIIII  TXXXIIII  TXXXIIII  TXXXIIII  TXXXIIII  TXXXIIII  TXXXIIII  TXXXIIII  TXXXIIII  TXXXIIII  TXXXIIII  TXXXIIII  TXXXIIII  TXXXIIIII  TXXXIIIII  TXXXIIIII  TXXXIIII  TXXXIIII  TXXXIIII  TXXXIIII  TXXXIIII  TXXXIIII  TXXXIIII  TXXXIIII  TXXXIIII  TXXXIIII  TXXXIIII  TXXXIIII  TXXXIIII  TXXXIIII  TXXXIIII  TXXXIIII  TXXXIIII  TXXXIIII  TXXXIIIII  TXXXIIII  TXXXIIII  TXXXIIII  TXXXIIII  TXXXIIII  TXXXIIII  TXXXIIII  TXXXIIII  TXXXIIII  TXXXIIII  TXXXIIII  TXXXIIII  TXXXIIII  TXXXIIII  TXXXIIII  TXXXIIII  TXXXIIII  TXXXIIII  TXXXIIIIII  TXXXIIII  TXXXIIII  TXXXIIII  TXXXIIII  TXXXIIII  TXXXIIII  TXXXIIII  TXXXIIII  TXXXIIII  TXXXIIII  TXXXIIII  TXXXIIII  TXXXIIII  TXXXIIII  TXXXIIII  TXXXIIII  TXXXIIII  TXXXIIII  TXXXIIIIII  TXXXIIII  TXXXIIII  TXXXIIII  TXXXIIII  TXXXIIII  TXXXIIII  T
A. Census Act of B. Householder's C. Ship Return D. (Circular No. to ascert E. (Circular No. Registry F. (Circular No. Cir	1881 Schedule, General Instruction  1 Form of Circular for their willingness and concentrations or Census Districts, where the concentration of Circular for the concentration of Circular for the concentration of Circular for the concentration of Circular forwarded to the concentration of Circular forwarded to take the Census of the boundaries of the very addresses	AP   ructions, Exam  rwarded to cer d ability to un  warded to Ber here no satisface orwarded to the cir appointmen ns issued to En  ransmitting D   to Benches of c, or Census Dis Census of 1883 eneral, as Enu the said Distr arious Census laries of Census daries of Census tricts or Sub-census descriptions	PENI   aple, &c.   rtain per dertake t ach of M ctory rep to Enum tt, and gi numerato celaratio  Magistra ttricts, so 1 umerator cict Districts  as Districts districts	sons in the duta agistrately was erators ving prossured from the control of the c	every ies of the relimination of the reliminat	Elector Enume the prin the prin the prin the severa ary inst tain offi ssistanc testin o	ral, Reprator a cipal Treular de Electruction	gistry, of the Cowns in No. 1 for al, R is the Go advice t District mames o	ensus of certain egistry struction vernmon the E , to the E f the E	of 1881 n Elect , or Ce ons rela ent Ser chumer e Colle	ctors	LXXIII LXXX LXXX LXXX LXXXI LXXXII LXXXII LXXXII LXXXII LXXXV et seq.

### REPORT

The Registrar-General to the Honorable The Colonial Secretary, transmitting Returns and Conspectus Tables relating to the Census of 1881, and reporting upon the results obtained therefrom.

> Registrar-General's Office, Sydney, 1 August, 1883.

In presenting my Report upon the statistical results obtained from the Fire at the Census of 1881, it is with extreme regret that I have to state that the efforts of the Garden Compiler have been disastrously impeded by the calamitous fire which occurred at the Garden Palace, on the morning of Friday, the 22nd of September, 1882.

By that fire the arduous work of many months was irretrievably lost to the Government and to the public.

Fortunately, certain returns had been given into the hands of the Government Certain Printer, by which the principal results of the Census were preserved; but the offices returns preserved. of the Compiler and his staff being located in the basement of the Garden Palace, the whole of the details, which would have been of the most interesting character, were consumed, and there are no means by which they could be reproduced short of taking a new Census.

Since the calamity referred to, the Compiler, under almost overwhelming dis-Reproduction advantages, has been employed in the reproduction of some of the work which was of work. destroyed. The only materials for such reproduction, at his command, were the returns which had been presented to Parliament, and a few fragmentary papers in When the fire took place, a large number of conspectus tables were ready for the lithographer, and it was in the reproduction of these tables that the Compiler experienced the greatest amount of difficulty. They were of a novel character, and were intended to show in a diagramatic form the results obtained by Fortunately most of them have been successfully reproduced; they show at a glance that which could otherwise only be obtained by the study of a vast amount of figures, and I confidently submit them to the Government as a valuable addition to the otherwise meagre results—meagre by reason of the destruction of the labours of thirty persons who had been employed on the tabulation of the Census papers.

Although so much valuable work was destroyed, by which all the detailed Fullness and information is lost to the public, it is with no small feeling of satisfaction that I am accuracy of results. able to state that the main results are more fully given for the Census of 1881 than were given for any previous Census, and that these results are very accurate.

The Census of New South Wales was taken under powers given by Act of Preliminary Parliament, 44 Victoria, No. 2 (Appendix A), which provided for the obtaining of remarks. the necessary information referring to the population of the Colony, and also certain Agricultural and Pastoral Statistics; to these two latter subjects, however, no reference will be made in this Report, as they have been already dealt with separately in the Statistical Register for the year 1881. 42—A

Pastoral and agricultural returns.

II

I would here respectfully suggest that, as the information relative to the agricultural and pastoral statistics is collected every year by the police, it would be judicious on future occasions to omit from any Census Act all matters not purely connected with the population of the country, inasmuch as it takes the work out of the hands of those persons most accustomed to the duty, while it tends most seriously to embarrass the Census collectors in the proper performance of the very important work for which they are appointed.

Date of taking the Census.

The day named by the Imperial Government for taking the Census was the 3rd April, 1881, and that date was adopted throughout nearly the whole of the British Empire. The 3rd of April was Sunday, and it was that night—between Sunday and Monday—that was fixed as being the most likely time to find the people at home.

The scattered nature of the population, and the very large extent of territory, rendered it impracticable to follow the example of England in distributing and collecting the schedules in one day. The Colony was therefore divided into the most convenient districts to enable the work to be performed in the shortest possible time, having due regard to completeness and accuracy, in accordance with the 6th clause of the Act, which provides that the schedules should be delivered at every dwelling throughout the Colony in the course of the week ending on Saturday the 2nd of April, and collected on the following Monday, or as shortly thereafter as possible.

Division into Districts.

The Colony was divided for Census purposes into seventy-two Census Districts, corresponding with the Electoral Districts, the boundaries of which were fixed in accordance with the Electoral Act, 44 Victoria No. 13. Some of these districts, however, were considered too large for the supervision of one enumerator, and they were again subdivided, making altogether ninety-six districts and sub-districts (Appendix K).

Preparatory work.

A circular, No. 1 (Appendix D) was forwarded to certain persons, principally Police Magistrates, Clerks of Petty Sessions, and District Registrars, in every district and sub-district, to ascertain their willingness and ability to undertake the duties of enumerator; and in the event of non-acceptance by any of them, a second circular, No. 2 (Appendix E) was forwarded to the Bench of Magistrates at such places, requesting that they would furnish the names of eligible persons willing and competent to perform such duties. The enumerators when finally appointed comprised Police Magistrates, Clerks of Petty Sessions, District Registrars, and in some cases gentlemen unconnected with Government Service, recommended by the local Bench of Magistrates.

Appointment of enumerators and preliminary instructions. When the appointment of the enumerators had been confirmed by the Government, a circular of preliminary instructions, No. 3 (Appendix F) was forwarded to each of them, with maps in duplicate of their various districts. These maps were prepared entirely by the Compiler, from the descriptive boundaries furnished by the Surveyor-General. They showed as clearly as possible the natural boundaries of each district, and the divisions that were required. The enumerators were also furnished with a form divided into columns, which they were requested to fill up and return to the Compiler with the necessary information as to the number of collectors they would require, the amount of days it was estimated they would be employed, and whether they would be employed on foot or on horseback, the estimated number of dwellings in each district or sub-district, the number of schedules that each collector would require, and specifying what portion of the district they proposed to allot to each collector.

Appointment of collectors.

The result of these returns was that 810 collectors were appointed for the whole Colony, including sixty for Sydney. Of this number, 609 were employed on horseback, 147 on foot, forty-five partly on horseback and partly on foot, and nine in boats, for the collection of the information relating to persons who on the night of the 3rd of April were located on board ships, in boats, barges, &c., in any of the ports, harbours, &c., of the Colony.

Additional instructions to enumerators.

After the appointment of the collectors had been confirmed by the Government, a further circular of detailed instructions, No. 4 (Appendix G) was forwarded to each enumerator, in which the greatest care was taken to ensure accuracy, by minutely setting forth what steps should be adopted towards that end. Particular attention was directed to the collection of the Census of the Chinese population, by authorizing the appointment of Chinese interpreters; and in order that there should

be

be no omissions, the enumerators were directed to call the attention of their collectors to the absolute necessity of vigilance in finding out the travellers in their respective districts, by visiting the various camping grounds and roads on the night of Sunday and early on the morning of Monday the 3rd and 4th of April. I have every reason to believe that this duty was faithfully performed, and that very few (if any) persons who were houseless, homeless, or travelling, were omitted from the Roving Aborigines were not included under the denomination of houseless persons or travellers, but a separate account was taken of these individuals, and an approximate estimate of the numbers and sexes of the wild tribes was directed to be given in each district.

The remuneration to be paid to enumerators was fixed at from £15 to £25 Remuneration for each district or sub-district; but, considering the amount of work they had to and collectors. perform, only four of them received the minimum amount, the others receiving £20 or £25 according to the size and importance of the district and its population.

The collectors' pay was fixed at the rate of 10 shillings per diem on foot and 20 shillings per diem on horseback or in boats; but in some few instances in the interior, where the drought had been very severe and protracted, the pay on horseback was increased to 25 shillings per diem, to meet the additional cost of horse-feed. In some cases where Government officials were employed as collectors Chinese interpreters were paid at the same rate as colthe rates were reduced. lectors.

The enumerators were held responsible for the proper performance of the Responsibility duties of the collectors under their orders, and all instructions to the collectors were ofenumerators issued by the enumerators, who also supplied them with a tracing and written description of the district through which each of them had to travel.

In order that the enumerators should be assisted in the very important work Assistance to which they had undertaken, a circular, No. 6 (Appendix I) was forwarded to all the enumerators and collectors. Benches of Magistrates and all the prominent Members of the Government Service throughout the Colony, asking their assistance and advice to the enumerators and collectors employed on the Census, and the Inspector-General of Police also instructed the officers of his department to afford every assistance in their power. Thus, in the collection of the Census, a general interest in the success of the undertaking was awakened in all parts of the Colony, and with a few exceptions the greatest anxiety was evinced by the persons employed to make the work as perfect as possible.

There were however some exceptions to the rule, in which certain individuals Excessive seemed to look upon the taking of the Census as a good opportunity for fleecing the claims for duties Government and the country in the most shameless manner. The most exorbitant performed. claims were sent in for the work performed, and it was only by the determined stand taken by the Compiler in the examination of such claims that the country was protected from considerable extortion. The settlement of these claims was a source of considerable worry and anxiety to both the Compiler and myself.

There were two forms used for the purpose of obtaining the necessary infor-Forms for mation—the "Household Schedule" (Appendix B) and the "Ship return" (Appendistribution. dix C); the latter only differing but slightly from the former, and intended for the occupiers of ships, steamers, barges, &c.

About 250,000 of these schedules and forms were sent out to the enumerators, Number of in accordance with their estimate of the number required, out of which over 160,000 schedules used. were filled up and returned to the Compiler.

The information sought to be obtained from every head of a family consisted Information of the name and surname of every member of his or her household, their relation to required. him or her, whether married, unmarried, or widowed, their sex, age, rank, profession or occupation, nationality, the religion they followed, their degree of education, and also a description of the dwelling in which they resided.

The word "household" or "dwelling" was taken to include all buildings, tenements, tents, or other erections of which the whole or any part was used for the purpose of habitation; each of these, without reference to the number of inmates, being returned as one household; and the term "householder" was taken to mean the head of the family, or if absent, his locum tenens, wife, son, &c. In the case of pastoral or other large establishments the occupier, whether proprietor, lessee, or superintendent,

superintendent, was considered as the householder, and required to fill in the schedule Each schedule, however, did not necessarily represent a separate household, inasmuch as there were a great many separate returns for miners, &c., who were the sole occupants of tents or huts, whose families residing in other parts of the Colony were also separately returned.

Schedules returned to the Compiler.

After the schedules had been collected by those who were appointed for that purpose, they were delivered to the enumerators, whose duty it was to examine them, and to supply any omissions which they might detect, and after verification to return them to the Compiler at this office, accompanied by a summary of the population of the district, according to a form provided for that purpose. On the whole this duty was satisfactorily performed by the majority of the enumerators; but there were some few of them who altogether ignored the instructions they had received, and sent in the schedules without any attempt at arrangement, and in the most embarrassing confusion. This fact, added to the delay in some districts in the collection of the schedules, in consequence of a protracted drought, materially delayed the preparation of the return which was submitted to Parliament. It was not until the beginning of August that the last of the schedules were returned to this

Steps taken to accuracy.

In order that the Census should be as accurate as possible, advertisements were inserted several times in all the principal newspapers of the Colony, requesting that those persons who might have been passed over by the collectors would advise the Compiler of the fact, that the omissions might be rectified. Another advertisement was inserted requesting that any schedules which had been delivered but not collected might be forwarded to this office. A few additional returns were received in consequence of these advertisements, but on the whole there were very few instances of omission or neglect on the part of the collectors. It was found however that the collection of the agricultural and pastoral returns was a source of considerable embarrassment to the collectors of the Census, and wherever an error had crept in it was found to be attributable to the amalgamation of the two duties.

Correctness of

The careful manner in which the duties of tabulation was performed, from which the tables now presented were compiled, justifies me in testifying to their general accuracy. The numbers of the people, making allowance for a few travellers or bushmen who may have escaped notice, form a correct return of the population on the 3rd of April, 1881. Unfortunately the details, which would have formed a most interesting part of the volume, are absent, which is a source of the sincerest regret to myself as well as the Compiler, who had bestowed upon them much arduous thought and labour.

Tabulation.

Certain forms were prepared for the tabulators, for the purpose of condensing the information contained in the schedules. This work was commenced in June, and completed on the 25th of October, 1881. The remuneration paid to the tabulators was at the rate of six shillings per hundred of the population for tabulation, and four shillings per hundred for revision. Every schedule was gone over twice; first by the tabulators and then by the revisers, so that the greatest accuracy was ensured before the work of compilation was commenced.

Compilation.

Compilation was commenced immediately after the tabulators had completed their labours.

Divisions of the Colony.

The divisions of the Colony under which the information was grouped were as follows:

1st—The Electoral Districts.
2nd—The Registration Districts and Sub-districts.

3rd—The Towns and Villages.

4th—The Municipalities.

Of these, the Electoral Districts and the Registration Districts and Sub-districts were the principal, and as, for Census purposes, the Registration Districts had been made to coincide with the Electoral Districts, some repetition was necessary; but in order to render the work as perfect as possible, the most minute details were given, which, but for the fire, would have made the present the most complete and comprehensive Census that has been taken in New South Wales.

Towns and villages.

The towns and villages are contained in three lists of townships, containing a population of 100 persons or over (Returns 5, 6, and 7), whether their boundaries had been officially declared or not. The first return, No. 5, comprises those towns

and villages whose populations had increased during the previous decennial period; the second comprises those towns and villages whose populations had decreased; and the third shows the populations of 122 new towns and villages which had sprung into existence since the Census of 1871.

The information extracted by the tabulators from the schedules was divided Division of the into seven parts, namely:—

1. Ages.

2. Birthplaces of the people.

3. Religion.

- 4. Education.
- 5. Education of children of the various religious denominations.

6. Social and conjugal condition.

7. Occupations.

Each division of the Colony formed a separate series for every one of the above parts, and the information contained in each was of the most complete and exhaustive character.

The tables which follow this Report form an interesting and complete epitome centesimal of the results obtained from the labours of the tabulators. Comparisons have been and propor carried back as far as 1861 in most of the tables, and in one of them to the year 1821, when the first Census was taken in the Colony. Great difficulties were experienced in making these comparisons, in consequence of the alterations in the boundaries of the different divisions of the Colony. For the future these difficulties will not be likely to present themselves, as the boundaries of the Registry Census and Electoral Districts are now coincident and are not likely to be changed for many years to come.

The Census of 1861 was taken on the 7th of April, that of 1871 on the 2nd Periods 1861-of April, and that of 1881 on the 3rd of April. A few days were wanted in the first 71 and 1871-decade to complete the ten years; but the difference was so unimportant that it was considered unnecessary to increase the difficulties of the work by taking the broken period into account when the Census was taken in 1871. The second decade exceeds the ten years by one day, and for the same reason the extra day was not taken into account. The computations therefore for both decades have been made on the basis of two full decennial periods.

The total cost of the Census of 1881 was—

				•		£	s.	d.
910 collectors and	interp	eters			]	11,518	13	0
96 enumerators		•••	•••		•••	1,981	10	0
30 tabulators		•••			• • •	3,763	12	8
Clerical staff, office	e-keepe	er, and i	messen	$\operatorname{ger}$	• • •	3,322	4	9
Office furniture				•••		59	18	10
$\mathbf{Type}  \dots \qquad \dots$	• • •	•••			•••	168	12	9
Stationery		•••		•••		47	<b>2</b>	0
Advertising		•••		•••	•••	65	7	8
Freight and carria	ge			•••		50	14	0
Rent	• •,•	• • •	• • •	•••		25	0	0
Petty cash	•••	•••	•••	•••	•	45	0	0
Contingencies	•••	•••	•••		. •••	270	<b>2</b>	10 .

£21,317 18 6

representing an expenditure of about  $6\frac{3}{4}$ d. per head of population, or  $1\frac{1}{2}$ d. per head less than in 1871. The actual cost of collection was £13,500 3s. or a trifle over  $4\frac{1}{4}$ d. per head. In 1861 it was nearly 7d. per head, and in 1871 a trifle over 5d. per head

#### POPULATION.

### PROGRESS OF THE COLONY.

Power of population.

As has been frequently pointed out on previous occasions, foremost among the elements of national and social wealth of a civilized country stands the power of This fact was specially dwelt upon in my Report on the population in its progress. Census Returns of 1871, in which I endeavoured to show that the natural increase of the population, namely, the excess of births over deaths, was influenced to a very great extent by the increase or decrease in immigration and emigration; but from the character of the statistics at our command, it would be a matter of great difficulty if not absolutely impossible—to arrive at the exact proportion which each cause contributed towards the general increase or decrease of the population. state of things still exists, although in a lesser degree, and as the Colony becomes more settled with a fixed population the difficulties of estimating the influence of the migratory movement upon the natural increase will gradually disappear.

Progress of population between 1871 and 1881.

The total increase of the population of New South Wales on the 3rd of April, 1881, for the previous ten years, was 247,487 persons, being 49.10 per cent. on the population of 1871, giving an annual rate of increase of 4.91 per cent. The addition to the population during the decennial period 1861-71 was 43.64 per cent., or at the yearly rate of 4.36 per cent., so that during the decade ending 1881 the increase was 5.36 per cent. greater than in the previous period. This is a very satisfactory result, seeing that the rate of increase during the period 1861-71 had fallen off considerably from the rate attained during the previous five years, namely, between 1856 and 1861.

The falling off here alluded to was caused principally by an exodus over the borders of the adjoining Colonies—of which no record could be kept—in consequence of the important mineral discoveries which had been made in Victoria and The cessation, also, of assisted immigration contributed materially to the falling off in the rate of increase of population.

#### NUMBERS AND DISTRIBUTION.

Population of New South Wales.

The population, exclusive of wandering aborigines, was, on 3rd April, 1881, 751,468, consisting of 411,149 males and 340,319 females. The numbers on the 2nd April, 1871, were 503,981 persons, consisting of 275,551 males and 228,430 females.

Increase as

The addition, therefore, as stated above, since the Census of 1871, was 247,487 compared with previous persons, or 49 10 per cent.; the males having increased by 135,598, or 49 20 per The increase during the precent., and the females by 111,889, or 48.98 per cent. vious decade was 38.82 per cent. for the males, and 49.91 per cent. for the females, by which it will be seen that while the males exceeded the increase of the decennial period 1861-71 by 10·38 per cent., the females decreased by 0·93 per cent. careful study of these figures will show that the rate of increase in the male and female population during the last decade was very nearly equal, while in the previous ten years the females increased 11.09 per cent. more than the males.

Inequality of sexes.

The inequality of the sexes was very apparent in every Census that was taken up to 1861; but, as was pointed out in my Report on the Census Returns of 1871, such inequality was fast disappearing; for while in 1861 there were for every 10,000 persons 5,657 males and 4,343 females, or a proportion of only 7,676 females to every 10,000 males, in 1871 the discrepancy had materially decreased, as there were 5,467 males and 4,533 females in every 10,000 persons, or a proportion of 8,289 females to every 10,000 males. In 1881 the proportion remained very much the same, there being 5,471 males and 4,529 females to every 10,000 persons, or 8,277 females to every 10,000 males.

Density of population.

The density of the population in 1871 was given in counties and pastoral districts; but it was thought advisable when the Census was last taken to give the density of the various Census and Registration Districts, which had been assimilated to and made coincident with the Electoral Districts. This step was taken in order that comparison might be more accurately arrived at in future years.

This branch of the results of the Census is a question of great interest, and, considering the extent of the territory of the Colony, exemplifies the capabilities of the country to support an immense population.

The

The total area of the 72 Electoral Districts (which embrace the whole Colony) Area of the as furnished by the Surveyor-General, and as calculated with the Polar Planimeter, Colony. is 316,320.24 square miles, or about 202,500,000 acres.

The centesimal proportion of the population to the area of the Colony in 1881 was 2·36, as against 0·91 in 1856, 1·28 in 1861, and 1·64 in 1871.

Some idea of the extent of territory as compared with the population may be gathered from what I said in my Report on the Census of 1871, and it will not be out of place again to give a few figures bearing upon this subject.

Giving a square yard as standing-room to one individual, 4,800 persons would only occupy an acre of land, so that the whole population of the Colony could be placed on a little over 156 acres, or less than quarter of a square mile, and the area of the Colony is 316,320 square miles in extent.

The density of the population of England is nearly 400 to the square mile, giving only about an acre and a-half to each individual; while there are nearly 270 acres to every man, woman, and child in this Colony.

Supposing the Colony of New South Wales to be as densely populated as England, our population would reach about 135 millions!

Table No. 2 shows how unequally the population of the Colony is distributed.

Leaving out the metropolitan and suburban districts as well as the principal towns, it will be seen that the density of the population varies in the several Electorates from 71.94 to 0.10 to the square mile.

Again, leaving out the metropolitan and suburban Electorates, the most populous Electorate is Parramatta, with 3,243.08 persons to a square mile. Maitland comes next, with 2,690.09; then follow Bathurst, with 1,805.25; Goulburn, with 526 08; and Newcastle, with 499 87 persons to the square mile.

In ascertaining the population of the towns and villages of the Colony very Urban and great difficulty was experienced, inasmuch as the official boundaries of a large rural popunumber of these townships were not known, and in other cases, although there was no proclaimed township, the number of persons congregated in one spot rendered it essential that they should be considered as part of the urban population of the Colony. The fluctuations of population in various localities were very remarkable during the last decennial period, and it is more than probable that such fluctuations will continue at intervals for many years to come, especially in the mining districts, for wherever and whenever a new gold-field is discovered it is the signal for the aban-Townships which a short time before had been doning of one locality for another. thronged with a busy population suddenly became almost deserted. The mining population—especially in the metals—is essentially migratory, and this fact will always account for the fluctuations of population which take place in the townships of the mining districts.

A glance at tables Nos. 6 and 7 will show that during the period between New town-1871 and 1881, 37 townships decreased in population, while during the same time ships. no fewer than 122 new towns and villages sprang into existence. Many of these places have not been declared towns and have no official recognition; but the populations being in every case more than 100, and in some instances between 2,000 and 3,000, they necessarily belong to the urban population of the Colony.

In classifying the towns and villages, the Government boundaries were taken into consideration in all cases in which the enumerators possessed the necessary information, giving the urban and sub-urban population separately; but as there were towns and villages without officially declared boundaries, the population within their approximate limits was carefully ascertained, and these places were included within the urban parts of the Colony in every case where the numbers reached 100 persons. In determining the urban and rural populations the same rule was adopted in 1881 as was followed in 1871.

When the Census was taken in 1861 a great part of the suburban districts Metropolitan within the area of the metropolitan police district was included in the rural populasuburban population; but in 1871 and 1881 the whole of the suburbs of Sydney were included in the urban population. Fresh computations for 1861, on the basis adopted in 1871 and 1881, have been made, so that comparisons may be arrived at between the two decennial periods.

VIII

Increase in the urban population. In 1881 the urban population was 433,391, and the rural population was 314,850. There were also located in ships, boats, &c., 3,227. Thus, out of every 10,000 of the population, 5,766 resided in towns and villages and 4,192 in the rural parts of the Colony. In 1871 the numbers out of every 10,000 were 4,646 in the towns and 5,306 in the country. In 1861 the numbers were 4,549 in the towns and 5,396 in the rural parts of the Colony. The above figures show what rapid strides have been made in towns and villages during the decennial period 1871-81, while during the previous ten years the proportions of the urban and rural populations were but little changed. From 1861 to 1871 there was only an increase of 97 persons in every 10,000 of the urban population, while in the succeeding period the increase in the towns reached 1,120 persons in every 10,000 of the urban population.

Disproportion of sexes.

On referring to the tables showing the proportion of sexes, it will be found that the greatest difference exists naturally in the rural districts; but this disproportion is gradually decreasing as the Colony increases in population, for although the towns have increased at a much greater rate than the country, yet the disproportion of sexes has decreased. In 1861, of the urban population the males numbered 80,449, or 40.53 per cent., and of the rural population in the same year the males numbered 116,197, or 58.54 per cent. The females of the urban population were 79,181, or 51.96 per cent., and of the rural population they numbered 73,123, or 47.99 per cent. In 1871 the numbers for the males were—urban, 117,513, or 42.64 per cent.; rural, 155,680, or 56.50 per cent. For the females, urban, 116,649, or 51.06 per cent; rural, 111,737, or 48.92 per cent. In 1881 there were 225,803 males, or 54.88 per cent. in the towns, and 182,187, or 44.35 per cent. in the rural districts. Of the female population there were 207,588, or 60.99 per cent. in the towns, and 132,663, or 38.99 per cent. in the country.

The following table will enable the reader to compare more readily the numbers of the three periods:—

		1861.			1871.			1881.		Inc	crease in ial period	the 1 1861-71.	Increase in the decennial period 1871-81.		
•	For every 10,000 persons.	For every ro, ooo males.	For every 10,000 females.	For every 10,000 persons.	For every 10,000 males.	For every 10,000 females.	For every 10,000 persons.	For every 10,000 males,	For every 10,000 females.	For every 10,000 persons.	For every 10,000 males.	For every 10,000 females	For every 10,000 persons.	For every 10,000 males.	For every 10,000 females.
Urban	4,549	4,053	5,196	4,646	4,264	5,106	5,766	5,488	6,099	4,868	4,809	4,926	8,054	7,985	8,127
Rural	5,396	5,854	4,799	5.306	5,650	4,892	4,192	4,435	3,899	5,100	5,124	5,077	1,913	1,956	1,871
Shipping	55	93	5	.48	86	2	42	77	2	32	67	3 decrease.	<b>3</b> 3	59	2

Sydney and suburbs.

In 1871, of the 234,162 persons composing the urban population, there were 134,736 in the city of Sydney and suburbs, being 26.73 per cent. of the total population of the Colony; the remainder, 99,426, or 19.73 per cent. of the population, resided in the towns and villages. In 1881, of the 433,391 persons composing the urban population, 220,984 resided in Sydney and suburbs, being 29.40 per cent. of the total population, and 212,407 or 28.26 per cent., in the country towns and villages. The rural population for the years 1871 and 1881 were respectively 267,417 or 53.06 per cent. and 314,850 or 41.92 per cent. of the total population.

Rapid growth of the urban population.

In 1871 there were 166 towns and villages of 100 inhabitants and over, with an aggregate population of 99,426 persons. Of this number of towns there were 13 whose populations in 1881 had decreased to below 100, and they were accordingly struck out of the urban population and numbered with the rural; but while these few towns had disappeared and some others had decreased, the remainder had increased in population very materially, as will be seen by reference to table No. 5. As has already been stated, no less a number than 122 new townships or centres of population had started into existence between the years 1871 and 1881, making an aggregate population, as before stated, of 212,407 persons. Thus, while in 1871, for every 10,000 of the population, there were 1,973 persons in the country towns and villages, in 1881 there were 2,826. So that while in 1871 the towns and villages contributed 2,187 persons in every 10,000 of the total increase, in 1881 they contributed not fewer than 4,565 in every 10,000 of the total increase during the last decennial period. A glance at conspectus table No. 3 will show what rapid strides the urban population has made.

With reference to the proportion of sexes in the country towns and villages, Proportion of we had, in 1861, 2,029 for every 10,000 of the female population and 1,764 for sexes. every 10,000 of the male population. In 1871 the numbers were for every 10,000 females 2,066 in the towns and villages, and for every 10,000 males 1,895. for every 10,000 of the female population there were 2,861 in the towns and villages, and for every 10,000 males there were 2,797. The contribution towards the total increase of the population in the decennial period 1861–71 was 2,140 in every 10,000 females and 2,232 in every 10,000 males by the country towns and villages. In the period 1871–1881 the contribution of the towns and villages towards the total increase of the population was no less than 4,484 in every 10,000 females and 4,631 in every 10,000 males of such increase.

The following table will show what progress has been made towards the

equalization of the sexes during the last twenty years :-

•		18	6 <b>1</b>			18	71.		1881.				
	Sydney and Suburbs.	Towns, Villages, &c., of 1∞ in- habitants and over.	Total Urban.	Total Rural.	Suburbs.	Towns, Villages, &c., of 100 in- habitants and over.	Total Urban.	Total Rural.	Sydney and Suburbs.	Towns, Villages, &c., of ioo in- habitants and over.	Total Urban.	Total Rural.	
Persons	10,000	10,000	10,000	10,000	10,000	10,000	10,000	10,000	10,000	10,000	10,000	10,000	
Males	4,849 5,151	5,311 4,689	5,040 4,960	6,138 3,862	4,845 5,155	5,253 4,747	5,018 4,982	5,821	5,012	5,4 <sup>1</sup> 5 4,5 <sup>8</sup> 5	5,210	5,786	

In the urban parts of the Colony, in 1861, there were 9,842 females for every 10,000 males, and in the rural parts there were 6,293 for every 10,000 males. 1871 the numbers were 9,926 urban and 7,176 rural for every 10,000 males. 1881 the females had decreased to 9,193 for every 10,000 males in the urban parts, but had increased to 7,281 for every 10,000 males in the rural districts. greater disproportion of the sexes in the country towns in 1881 is accounted for by the fact that there had been a great influx of males during the latter part of the last decade to the mining localities, which are included amongst the country towns and villages.

There has been a very large increase in the number of towns containing a Principal tion of even 1,000 persons, since 1971. population of over 1,000 persons, since 1871. At that time there were only 26, but by reference to return No. 14, it will be seen that when the Census was taken in 1881, there were 59 towns whose populations had reached 1,000 and over, and of these 16 had no existence in 1871, but had become established townships through the influx of the mining population. It is quite probable, however, that some of these last may, during the next decade, cease to be numbered amongst what are considered as "principal towns," as their existence of course depends upon the permanency of the gold-fields which have attracted the population. The rest, however, including Lithgow, Wallerawang, Bulli, Hamilton, Wickham, Lambton, Minmi, and Wallsend, may be fairly considered as permanently numbered amongst the principal towns of the Colony, as their populations are not dependent upon the uncertain and fluctuating character of gold-mining, but belong mainly to the more permanent industry of coal-mining.

Of the old established towns, Newcastle, Parramatta, Bathurst, Goulburn, West Maitland, Albury, Grafton, Wagga Wagga, and Tamworth, come first in importance, their populations numbering respectively, 8,986, 8,432, 7,221, 5,881, 5,300, 4,040, 3,891, 3,975, and 3,612. Of these Tamworth has made the most rapid progress, her increase being at the rate of 13.90 per cent. annually. Wagga Wagga comes next, with an increase of 11·39 per cent. annually. Then follow Albury, with an annual increase of 11·20 per cent.; Grafton, 7·29 per cent.; Bathurst, 4·36 per cent.; Parramatta, 3.82 per cent.; Goulburn, 3.21 per cent.; Newcastle, 1.85 per cent.; and West Maitland, with 0.43 per cent. Up to the time of the Census of 1871, Newcastle had made the greatest progress in the increase of her population, and Parramatta the smallest; but during the last decennial period Parramatta has recovered her rate of increase so considerably that she has outstripped Newcastle by 2 per cent. annually. The largest increase however of urban population will be found to have taken place

in Narrandera and Wilcannia, the former having increased at the rate of 70·42 per cent., and the latter 43·94 per cent. annually. Next in order come Moama, with 38·85 per cent.; Glen Innes, 28·69 per cent.; Dubbo, 28·26 per cent.; Bourke, 25·79 per cent.; Bega, 21·66 per cent.; Hay, 21·22 per cent.; Forbes, 20·86 per cent.; and Gunnedah, with 19·00 per cent. annually; the remaining towns varying from 0·43 to 13·81 per cent. annually.

Only three which are numbered amongst the principal towns of the Colony have decreased in population during the last decade, namely, Braidwood, Grenfell, and Muswellbrook: Braidwood from 1,197 to 1,066, Grenfell from 1,657 to 1,575, and Muswellbrook from 1,445 to 1,074. Those towns which showed a decrease in population between 1861 and 1871 more than recovered themselves in the next decennial period, with one exception, that exception being West Maitland, whose population in 1861-71 and 81 was respectively 5,694, 5,079, and 5,300.

The population of Sydney proper, on the 3rd April, 1881, exclusive of shipping, was 100,152 persons, consisting of 51,242 males and 48,910 females. In 1871 the total population was 74,423 persons, 36,149 males and 38,274 females, the numerical increase being 15,093 males and 10,636 females, or 25,729 persons. The rate of increase was 4·15 per cent. annually for the males, and 2·78 per cent. annually for the females, or an average of 3·46 per cent. for the total population of the town. In comparing these figures with those of the decennial period 1861-71, it will be seen that there is a very material difference in the rates; for in 1871 the increase was at the rate of 3·25 per cent. annually for the males and 3·15 per cent. for the females, so that for the males there was a difference at the rate of 0·90 per cent. in favour of 1881, while for the females the difference was 0·37 per cent. in favour of 1871.

The improvement in the rate of increase of the total population of the town has continued since 1861; for while it was only at the rate of 1.2 per cent. annually for the preceding quinquennial period, it was at the rate of 3.20 per cent. for the following decennial period, and 3.46 per cent. for the decade ending 1881.

During the last decennial period there has been a very marked difference in the proportion of sexes in the city of Sydney as compared with the previous ten years. From 1861 to 1871 the proportion was very evenly maintained from year to year. In 1861 there were 4,866 males and 5,134 females for every 10,000 persons, or a proportion of 10,551 females to every 10,000 males; in 1871 there were 4,961 males and 5,039 females for every 10,000 persons, or a proportion of 10,156 females to every 10,000 males; but for the last decennial period the numbers are 5,116 males and 4,884 females for every 10,000 persons, or a proportion of 9,546 females to every 10,000 males.

The following table shows the progress of Sydney within its corporate boundaries since the year 1828:—

Return showing the population of the town of Sydney at each Census taken since the year 1828, and the increase of the same in the intervening periods.

							Increa	se.				
Years.		Population.	·		C	entesima	al.		Centesimal Annual Average.			
	Persons.	Males.	Females.	Persons.	Males.	Females.	Persons.	Males.	Females	Persons.	Males.	Female
828 833	10,815 16,232	7,408 9,813	3,407 6,419	 5,4 <sup>1</sup> 7	2,405	3,012	20.1	 32.5	88.4	10,0	6.2	17.7
345 341 346	19,729 29,973 38,358	12,111 17,169 20,810	7,618 12,804 17,548	3,497 10,244 8,385	2,298 5,058 3,641	1,199 5,186 4,744	21.2 51.9 27.9	23.4 41.8 21.2	37°1 68°1 37°1	7°2 10°4 5°6	7.8 8.4 4.2	6.2 13.6 7.4
851 856 861	44,240 53,35 <sup>8</sup> 56,394	22,296 26,396 27,285	21,944 27,032 29,109	5,882 9,118 3,036	1,486 4,030 959	4,396 5,088 2,077	20.6 5.4	3.6 18.0	25.0	3.1 4.1 1.5	3.6 0.4	1.2 4.6
871 881	74,423	36,149 51,242	38,274 48,910	18,029 25,729	8,864 15,093	9,165 10,636	34.6 35.0	32.2 41.2	31.2	3.2 3.2	3 3 4 2	3.1

It will be seen by the above that from 1828 to 1861 all the intervening periods with one exception are quinquennial, and that the last two, namely 1861–71 and 1871–81, are decennial. The exception named above was between the years 1833 and 1836, when the alteration was made in order that the New South Wales Census years should coincide with those of the United Kingdom.

Sydney.

As was pointed out in my Report for 1871, the Metropolitan population does Suburbs. not merely consist of those living in the town of Sydney proper, but includes those residing in the suburbs. These suburbs with the city compose the Metropolitan The aggregate population of the suburbs in 1881 was 120,832 Police District. persons, consisting of 59,527 males and 61,305 females. They are divided into seven Electoral or Registry Districts as follows:—

			Persons.	Males.	Females.
Balmain			16,929	8,506	8,423
The Glebe		•••	10,856	5,192	5,664
Newtown			15,745	7,713	8,032
$Redfern \dots$	•••	•••	23,638	12,068	$11,\!570$
Paddington		•••	20,220	9,684	10,536
Canterbury		•••	<b>22,434</b>	10,865	11,569
St. Leonards	•••	•••	11,010	5,499	5,511
			$120,\!832$	$59,\!527$	61,305
				·	· <u>·</u>

Although the population of the Suburbs of Sydney had increased during the decennial period ending in 1871 at the rate of 6.37 per cent. annually, the increase during the last decade far outstripped that of the preceding ten years, the population having more than doubled. In 1871 the population was 60,324, consisting of 29,148 males and 31,176 females, so that the numerical increase is 60,508 persons, consisting of 30,379 males and 30,129 females, being an addition to the suburban population of 100.30 per cent., or 104.22 per cent. to the males and 96.64 to the females. The annual rate of increase, 10.03 per cent., is more than two and a half times greater than that of the town, and as time advances the Suburbs must of necessity extend and the population proportionately increase, while the City will be unable to afford further accommodation for her residents. The limits of the City have long been too circumscribed to give house-room for more than one half of those who get their livelihood within her boundaries.

The Suburb of Balmain has gained the highest rate of increase during the last decennial period, namely, 145.84 per cent.; Newtown comes next, with 138.52 per cent., and St. Leonards with 114.78 per cent. The lowest rate of increase is in Paddington, being 77:19 per cent.

The population of the town and suburbs within the boundaries of the Town of Metropolitan Police District in 1881 was 220,985, consisting of 110,770 males and Sydney and 110,215 females. In 1871 the numbers were 134,736 persons, consisting of 65,286 suburbs. males and 69,450 females. The numerical increase during the ten years was, for the males, 45,484, and for the females 40,765, or 86,249 for both sexes, being an addition of no less than 69.66 per cent. for the males and 58.67 per cent. for the females, or 64.01 per cent. together.

In 1871, out of a suburban population of 60,324, there were nineteen muni-Municipalities cipalities, containing together 49,962 persons. Since that time eight new municipalities have been incorporated; and in 1881, out of a population of 120,832, no less a number than 106,374 persons lived within the limits of the various municipalities, so that but a very insignificant portion of the Metropolitan Police District remains unincorporated.

The Colony generally has availed itself largely of the benefits of the Municipalities Act during the last decade. In 1861 there were only twenty-four Municipalities, with an aggregate population of 102,476; in 1871 there were forty-nine, with a population of 192,181, being an increase on the decennial period 1861–71 of twenty-five Municipalities and 89,705 persons. In 1881 there were ninety Municipalities, embracing a population of 355,199 persons, giving an increase in the decade of forty-one Municipalities and 163,018 persons, by which it will be seen that nearly one-half of the total population of the Colony is incorporated.

For every 10,000 of the population in 1871 there were 3,813 persons living within the Municipalities, against 6,187 unincorporated; in 1881 the incorporated portions of the Colony contained 4,726 persons in every 10,000, against 5,274 in those parts which were not incorporated.

Taking

Taking the total increase of the population of the Colony during the last decennial period, we find that for every 10,000 of such increase, 6,587 were contributed by the Municipalities, and 3,413 by the other parts of the Colony.

RETURN showing the Population of the three Electorates contained within the Municipal City of Sydney, at the Censuses of 1871 and 1881 respectively, and the increase of the same in the decennial period 1871-81.

	Po	pulation, 18	371.	Po	pulation, 18	381.	Increase.			
	Persons.	Males.	Females.	Persons.	Males.	Females.	Numerical	Centesimal	Centesimal Annual Average.	
CITY OF SYDNEY	74,423	36,149	38,274	100,152	51,242	48,910	25,729	34.22	3'46	
EAST SYDNEY— Bourke Ward	25,203	11,873	13,330	29,263	14,458	14,805	4,060	16.11	1.91	
SOUTH SYDNEY—  Cook Ward	22,848	10,908	11,940	36,612	18,212	18,400	13,764	60.54	6.05	
WEST SYDNEY— Gipps Ward	26,372	13,368	13,004	34,277	18,572	15,705	7,905	29'97	3.00	

The above return shows the uneven growth of the population in the three Electorates of the City of Sydney. It was pointed out, in my Report of the Census of 1871, how the tendency of the city was to spread out towards the east, and the Census of 1881 shows the same to a greater extent. Unfortunately the fire at the Garden Palace destroyed the details of the population of each Ward, but the preserved returns show the rapid strides of South Sydney, comprising Cook and Phillip Wards, as compared with the other portions of the town. The increase during the decade in South Sydney was 60·24 per cent., West Sydney, 29·97 per cent., and East Sydney, 16·11 per cent. The latter comprising the older and more thickly populated parts of the City must necessarily show a much smaller increase, inasmuch as there is but little space that is not already built upon and occupied.

The rearrangement of the boundaries of the Census Districts to make them

Counties and Pastoral Districts.

coincident with those of the Electoral Districts prevents an exact comparison being made between what were formerly known as the Settled Counties and the Pastoral Districts; but the distribution of the people in the Colony will be shown by a comparison between those electorates which are situated in what were previously known as the Settled Counties and the remaining electorates situated in the Pastoral Dis-There are forty-six electorates in the Settled Counties, having an area of 60,557.95 square miles and a population of 528,327 persons. The electorates in the Pastoral Districts are twenty-six in number, with an area of 255,762 29 square miles and a population of 219,914 persons. So that the electorates within the boundaries of what were formerly termed the Settled Counties contain 70.61 per cent. of the total population, and the Pastoral Electorates 29.39 per cent. In 1871 the percentage was 74 72 and 25.28 respectively for the Settled Counties and Pastoral Districts, and the difference may be accounted for by the very large increase of the urban population in many of the electorates within the Pastoral Districts. addition to the population in the electorates within the Settled Counties between 1871 and 1881 was 40.29 per cent., or at the rate of 4.03 per cent. annually. increase in the pastoral parts of the Colony in the same period was 72.62 per cent., or at the rate of 7.26 per cent. annually.

Taking the sexes separately in these two divisions of the Colony, we find that in 1871 there were 198,814 or 72·15 per cent. of the male population in the Counties, and 76,737 or 27·85 per cent. in the Pastoral Districts. In 1881 there were 269,348, or 66·02 per cent. of the male population, in the electorates within those counties, and 138,642, or 33·98 per cent., in the electorates within the Pastoral Districts. Of the total female population in 1871, 177,769, or 77·82 per cent., were located in the Settled Counties, and 50,661, or 22·18 per cent., in the Pastoral Districts. In 1881 there were 258,979, or 76·11 per cent., in the County Electorates, and 81,272, or 23·89 per cent., in the Pastoral Electorates. It will be seen therefore that, during the last decade, the proportions in the County Electorates and Pastoral Electorates had been very evenly maintained.

The rate of increase for both sexes in these two divisions of the Colony during the last decennial period shows a vastly different result from what was exhibited in the period 1861–71. In that decade, in the counties the increase was 31·15 per cent. for the males and 36·88 per cent. for the females, but in the pastoral districts the rate for the males was 70·33 per cent., while for the females it exceeded 125·82 per cent. The great excess in the increase of the female population bore out the theory that there was a steady progress in the equalization of the sexes. During the decennial period 1871–81 the increase in the county electorates was 35·48 per cent. for the males and 45·68 per cent. for the females, being over 10 per cent. in favour of the female population; but in the pastoral electorates the increase was 81·06 per cent. for the males and only 60·42 per cent. for the females, being over 20 per cent. in favour of the male population.

In 1871 there were in the counties 5,279 males and 4,721 females for every 10,000 persons, or 8,941 females to every 10,000 males. In the pastoral districts the numbers were 6,023 males and 3,977 females in every 10,000 persons, or 6,602 females for every 10,000 males. In 1881, in every 10,000 persons in the county electorates there were 5,098 males and 4,902 females, or 9,615 females to every 10,000 males. In the pastoral electorates, in every 10,000 persons there were 6,304 males and 3,696 females, or 5,862 females to every 10,000 males, so that it will be seen that during the last decade the proportion of the female population to that of the male population increased in the county electorates and decreased in the pastoral parts of

the Colony.

#### DOMICILIATION.

The next part of my Report refers to the domiciliation of the people; and, by Lodgment of reference to table No. 17 it will be seen that in 1881, 748,241 persons, forming the the people. population of the Colony exclusive of shipping, inhabited 135,326 dwellings of all descriptions, 44,417 of which were built of brick or stone, 70,423 of weatherboard, 964 of metal, 12,070 of inferior material, including slab, bark, &c., and 7,452 of which were tents, drays, &c. In addition to these there were 6,016 empty stores, uninhabited houses or buildings, churches, chapels, &c., and 2,398 buildings in progress of construction. In 1871 the total number of inhabited dwellings was 93,690, of which 28,497 were of brick or stone, 50,800 weatherboard, 11,973 inferior, and 2,420 tents, drays, &c. Of uninhabited buildings and buildings in course of construction—which were not separately distinguished—there were 4,917. The large increase in the number of tents, drays, &c., may be accounted for by the impetus given to railway construction in various parts of the Colony.

In 1871 there were 196 dwellings to every 1,000 inhabitants, or a proportion pensity of of 5.11 persons to each dwelling. In 1881 there were 192 dwellings to every 1,000 habitation. persons, or a proportion of 5.20 persons to each dwelling. During the decennial period there appears therefore to have been a decrease of four dwellings to every 1,000 of the population, and a corresponding increase in the density of habitation of 0.09 persons to each dwelling; showing that the population had increased with greater

rapidity than the construction of dwellings for their accommodation.

The density of habitation of the principal towns in 1881 varied considerably, namely, from an average of 3.08 to 6.89 persons to each dwelling; the former being the average at Balranald, and the latter at Wagga Wagga. The towns of Liverpool and Parramatta show a higher average, but as that is caused by the gaols and other institutions, they have not been included in this comparison.

Return showing the density of habitation in Sydney and Suburbs in 1871 and 1881 respectively, and the progress in the decennial period 1871-81.

				1871.						1881.				Perio	d 1871–1881.
, ,	Residences. Der							R	esiden	ces.			Density.		per-
	Brick or Stone.	Weather- board.	Inferior.	Not inhabi- ted, or in course of	Total.	Number of persons to each dwelling.	Brick or Stone.	Weather- board.	Metal, in- ferior, &c.	Not inhabited.	In course of con- struction.	Total.	Number of persons to each dwelling.	Residences- Increase.	Increase or decrease of number of pe sons to each dwelling.
Sydney Balmain The Glebe Newtown Paddington Redfern St. Leonards * Concord * St. George	12,180 581 812 898 1,291 1,282 386 277 889	1,511 688 236 346 534 1,204 512 318 663	92 . 7 6 11 11 25 48 9	1,464 115 102 117 179 131 34 44	15,247 1,391 1,156 1,372 2,015 2,642 980 648 1,695	4.88 4.94 4.95 4.81 5.66 4.77 5.23 5.43 4.98	15,321 1,298 1,743 2,215 2,647 2,768 893 2,108 165	1,309 1,843 310 816 806 1,467 1,048 1,155 364	96 96 33 26 12 76 82 20	657 140 117 141 216 212 100 185 36	693 140 - 55 81 143 73 67 173 11	18,076 3,430 2,231 3,286 3,838 4,532 2,184 3,703 596	5 54 4 93 4 86 4 79 5 27 5 21 5 04 5 27 4 88	2,829 2,039 1,075 1,914 1,823 1,890 1,204 1,956	o 66 increase. o 10 decrease. o 10 decrease. o 10 0

\* The apparent discrepancy in the figures of Concord and St. George between 1871 and 1881 is caused by the alteration of the boundaries, the area of Concord having been very largely increased, and St. George correspondingly decreased.

The

XIY

The foregoing table shows that the accommodation for the inhabitants of the city has not increased in proportion with the increase of population during the decade, there being an increase of 0.66 persons to each dwelling. Of the suburbs Redfern only comes under the same category as Sydney, there being an increase of 0.44 persons to each dwelling; the remainder of the suburbs have more than kept pace with the increase of population, the density having decreased in every case but that of Redfern.

### AGES.

Mode of grouping.

In the tables of the ages the population has been tabulated in quinquennial periods up to the age of 20 years, the next period is 20 to 21 years, the next 21 to 25, and again in quinquennial periods up to 80. The last three columns are devoted to persons between the ages of 80 and 100 years, to those of 100 years and upwards, and to those whose ages were unspecified. In the detailed tables which were destroyed in the fire the numbers of persons were shown at each year of age up to 21 years.

Effective and non-effective

Adopting the plan of 1861 and 1871, it will be necessary to divide the populaportions of the tion into three groups, classing as children all under 15 years of age, as adults representing the effective strength of the community those between 15 and 65 years of age, and as non-effective adults all persons over 65 years of age.

> Of the 751,468 individuals forming the population of 1881, 298,620 or 39.74 per cent. were children under 15 years of age, 434,497 (including the unspecified ages) or 57.82 per cent. were adults between 15 and 65, and 18,351 or 2.44 per cent. were over 65 years of age.

> In 1871, 210,183 or 41.71 per cent. of the population were under 15 years, 283,087 or 56:17 per cent. were adults between 15 and 65 years of age, and 10,711 or 2.12 per cent. were over 65.

> The increase in the decade was therefore 88,437 or 42.08 per cent. for children under 15 years of age, 151,410 or 53:48 per cent. for adults between 15 and 65, and 7,640 or 71.33 per cent. for persons over 65 years.

> Taking the population under 15 years, and over 65 years of age as non-effective and dependent upon those between those ages for support, we have in 1881 for every 10,000 of the population 5,782 effective and 4,218 non-effective persons, against 5,620 effective and 4,380 non-effective in 1871, showing an improvement in the effective portion of the population of 162 in every 10,000 persons.

> In 1871 as compared with 1861 there was a falling off of 450 effectives in every 10,000 persons; and it is gratifying to know that the effective portion of the community has so much improved during the decade, considering that in the previous decennial period there had been such a serious decrease.

> The self-supporting classes in England are taken to be between 20 and 60 years of age, and the proportion of those belonging to the non-effective class remain pretty constant, not varying more than ten persons in every 10,000 of the population in a decade, the numbers being 5,230 and 5,240 respectively in the years 1871 and 1881.

Sexes.

Taking the sexes separately, in 1881 we have, out of a total male population of 411,149, 151,117 or 36.75 per cent. of the whole number under 15 years of age; 248,515 or 60.45 per cent. between the ages of 15 and 65, and 11,517 or 2.80 per cent. over 65 years of age. In 1871 the percentage of the male population was for children under 15, 38.69 per cent., for those between the ages of 15 and 65, 58.67 per cent., and for those over 65 years of age 2.62 per cent.

Of the female population numbering 340,319 in 1881, 147,503 or 43:34 per cent. were under 15, 185,982 or 54.65 per cent. were between the ages of 15 and 65, and 6,834 or 2.01 per cent. were over 65 years of age. In 1871 the percentage was 45.34 per cent. for children under 15, 53.16 per cent. for adults between 15 and 65, and 1.50 per cent. for those over 65 years of age.

Proportion of

In examining the proportion of one sex to the other, it will be found that in 1881, for every 10,000 persons of the effective population 5,720 were males and 4,280 females, and for every 10,000 of the remainder or non-effective class 5,131 were males and 4,869 females. In 1871, for every 10,000 of the active class,

there were 5,710 males and 4,290 females, and for every 10,000 of the remainder there were 5,156 males and 4,944 females. Thus it will be seen that the proportion of sexes has remained substantially the same during the last decade, whilst in 1861 there were nearly twice the number of males compared with the number of females belonging to the self-supporting or effective population. The above figures show very clearly that the disproportion of sexes which was so apparent in former Censuses is fast disappearing.

Between the years 1861 and 1871 there was a very noticeable increase in the Persons over number of persons over 65 years of age, varying at different ages from 146·18 per <sup>65 y</sup> cent. to 85·39 per cent., and during the last decennial period the same extraordinary rate of increase has nearly been maintained; for instance, in 1881 there were 8,282 persons between the ages of 65 and 70, against 4,850 in 1871, an addition of 3,432 or Between the ages of 70 and 75 there were 5,518 persons 70.76 per cent. in the decade. in 1881 against 3,609 in 1871, giving a numerical increase of 1,909 or 52.89 per cent. Between 75 and 80 there were 2,637 persons in 1881 against 1,275 in 1871, giving an increase of 1,362 persons or 106 82 per cent. Over 80 years of age there were in 1881 1,914 persons against 977 in 1871, showing an increase of 937 persons or 95 90

I pointed out in my Report on the Census of 1871 that, with reference to Centenarians. persons of a reputed age of 100 years and upwards, we had but little documentary evidence of the truth of the statements made by supposed centenarians, whose loss of memory often led them to exaggerate their age; I could therefore only give the numbers as extracted from the schedules, without expressing any opinion as to the correctness of the returns in this respect. Eighteen persons were put down as centenarians in 1871, and the number returned in 1881 was twenty-six. periods the proportion was about  $3\frac{1}{2}$  reputed centenarians to every 100,000 of the population, so that it may be assumed that the numbers were tolerably correct, both in 1871 and 1881, seeing that the same proportion was maintained during the decade. In England there is only one centenarian to every 100,000 persons.

The annexed table will show at different ages the inequality of the sexes, Inequality of and at the same time will indicate at what ages the disappearance of this inequality sexes at different periods of is most observable.

RETURN showing at different periods of age the proportion of females to every 10,000 males, in the years 1861, 1871, and 1881 respectively.

Year.	All specified ages.	Under 5 years.	5 and under 10	10 and under 15	15 and under 20	20 and under 25				40 and under 45						70 and under 75		
1861	7,922	9,859	9,984	9,753	10,459	8,376	6,956	5,957	6,461	6,225	5,379	4,877	4,818	3,868	4,574	4,274	5,235	3,513
1871	8,303	9,684	9,681	9,798	10,224	9,883	8,235	6,690	6,412	5,783	6,365	<b>6,2</b> 20	5,706	5,360	4,900	4,465	<b>4,2</b> 94	5,266
1881	8,374	9,783	9,852	9,631	9,842	8,608	7,272	7,247	6,954	6,308	6,124	5,646	6,519	6,620	6,132	5,943	6,030	4,988

By the above return it will be seen that for 1881 the sexes were pretty equally divided up to the age of 20 years; above that age the preponderance of the male population goes on increasing; but in 1871 and 1881 there is a marked improvement over 1861, and this improvement seems to increase every year. In 1861 and 1871 the female population between the ages of 15 and 20 was greater than the male population by 459 in 10,000 in 1861, and by 224 in every 10,000 in 1871. singular preponderance disappears in 1881.

The grouping of the population into three periods of age, namely, under 15 Improvement years of age, 15 and under 65, and 65 and over, was adopted in order that the in the way of results of the Census of 1881 might be compared with the previous Census years; but population. in 1871 I also grouped the population into four series of age, namely—infants under 5, children between 5 and 15, adults between 15 and 60, and adults aged 60 and In 1881 I have grouped them as under: infants under 5, children between 5 and 15, adults between 15 and 21, between 21 and 50, between 50 and 70, and 70 and upwards.

Under the latter mode of grouping, tables 22 and 23 will give a comparison Ages in the between the urban and rural parts of the Colony in 1881, as regards numbers, per-ural parts of centage of population, and the proportion of sexes at each of the six periods of age. the Colony. These tables will serve as a basis for future comparison.

26

Taking the urban population first. For infants under 5 years of age there were in 1881 4,974 males and 5,026 females in every 10,000 persons; children between 5 and 15, there were 4,902 males and 5,098 females in every 10,000; between 15 and 21, 4,790 males and 5,210 females; between 21 and 50, 5,475 males and 4,525 females; between 50 and 70, 5,805 males and 4,195 females; and 70 and upwards, the numbers were 5,804 males and 4,196 females in every 10,000 persons.

The rural population shows that for every 10,000 infants under 5 years there were 5,165 males and 4,835 females; for children between 5 and 15 years there were 5,264 males and 4,736 females; between the ages of 15 and 21, 5,350 males and 4,650 females; between 21 and 50, 6,271 males and 3,729 females; between 50 and 70, 6,713 males and 3,287 females, and at 70 and upwards there were 6,976 males and 3,024 females in every 10,000 persons.

By the foregoing it will be seen that in the urban parts of the Colony up to 21 years of age the female population preponderated, but beyond that age the male population was the greatest.

In the rural parts of the Colony the male population is the most numerous at all ages.

Electorates — Males of 21 years of age and over. Table No. 24 is the last bearing on the ages of the people. This table gives for each electorate the number of adult males of the age of 21 years and upwards; and (deducting from these the police, soldiers, Chinese, aborigines, foreigners who had not been naturalized, and also prisoners in gaols, and inmates of asylums), the estimated number of electors. It will be seen that in 1881 there were in the 72 electorates 211,813 adult males of 21 years and over, giving after the foregoing deductions, 195,869 as the estimated number of electors, or a proportion of 2,606 electors in every 10,000 persons. The total number of Members of the Legislative Assembly being 108, the average is 1,814 electors to a Member. The exact number of males in the Colony of 21 years and over, including the shipping, was 214,296, representing 28.52 per cent. of the population.

In 1871 there were only 57 electorates, giving 2,610 electors in every 10,000 persons. There were then 69 Members of the Assembly, and an average of 1,897 electors to a Member. The total number of adult males of 21 years of age and over was 143,730, representing 28.52 per cent. of the population—exactly the same as in 1881.

### NATIONALITY OR BIRTH-PLACES OF THE PEOPLE.

It has already been pointed out that foremost among the elements of national wealth and prosperity stands the power of population; and as the progress of the Colony of New South Wales has hitherto depended to a large extent upon immigration from other countries, it is of great importance to trace the growth of the various nationalities within the Colony, and to determine the importance of the native-born population as compared with those who were born in other countries.

The inquiry into the subject of the birth-places of the people will be divided into two parts. First, the division of the people into British and Foreign subjects, and second a distinction of the countries in which they were born.

Conspectus tables. A careful examination of the conspectus tables bearing upon this subject will be interesting, as they immediately convey to the mind the magnitude of the various populations, and are a great assistance to the reader in enabling him to compare one nationality with another.

British and Foreign subjects. Of the 751,468 persons according to the Census of 1881, there were 720,422 British subjects, 28,519 Foreign subjects, 836 persons whose nationality was not stated, and 1,691 born at sea. Of the British subjects, 384,901 were males and 335,521 were females; of the Foreign subjects, 24,698 were males and 3,821 were females; of the unspecified and those born at sea, 1,550 were males and 977 were females.

Counted amongst the British subjects there were 1,643 aborigines who formed a part of the settled population of the Colony, of whom 938 were males and 705 females.

Taking only the population whose nationality is stated, we find that 96·19 per cent. are British, and 3·81 per cent. Foreign subjects. Of the males, 93·97 per cent. were British, and 6·03 per cent. Foreign. Of the females, 98·87 per cent. were British and 1·13 per cent. Foreign subjects.

The proportion of the sexes of the British subjects are yearly becoming more Proportion of There were in 1881 5,342 males and 4,658 females in every 10,000 British sexes. subjects, or a proportion of 8,717 females to every 10,000 males; but the disparity of numbers in the sexes of foreign subjects is very great, there being 8,661 males and only 1,339 females to every 10,000 persons, or a proportion of 1,545 females to every 10,000 males.

Compared with the preceding Census, the proportion of sexes of the British subjects has improved slightly, the numbers being in 1871, 5,353 males and 4,647 females in every 10,000 persons, or a proportion of 8,682 females to every 10,000 males. In the foreign element, however, the disparity is even greater than it was in 1871, there being at that time 8,455 males and 1,545 females in every 10,000 persons, or a proportion of 1,827 females to every 10,000 males.

The population of the Colony may be classed under three principal heads: - Birth-places the Australian-born, the natives of Great Britain and other parts of the British of the people. dominions, and those born in foreign countries.

In 1881 there were 511,910 persons who were born in the Australian Colonies, of whom 467,202 were natives of New South Wales, including 1,643 aborigines, 208,512 persons born in Great Britain and other British possessions, and 28,519 born in foreign countries, forming with 2,527 born at sea, and of unspecified nationality, the total population.

Thus, of the total population, 68·12 per cent. were Australian-born, 27·74 per cent. were born in Great Britain and British dependencies, and 4:14 per cent. in foreign countries, at sea, and unspecified birth-places.

In 1871 61 30 per cent. were Australian-born, 34 59 per cent. were born in Great Britain and other British dependencies, and 4.11 per cent. in foreign countries, at sea, and unspecified birth-places.

In 1861 the percentage of Australian-born was 47.14 per cent. of persons born in Great Britain, and other British dependencies 46.30 per cent., and of persons born in foreign countries and at sea 6.56 per cent.

The following table shows the percentages at the Censuses of 1861, 1871, and 1881 respectively:

Year.	Percentage of Australian-born subjects.	Percentage of persons born in Great Britain and other British dependencies.	Percentage of Foreign-born subjects, persons born at Sea, and at unspecified birth-places.
1861	47'14	46.30	6.26
1871	61.30	34.59	4.11
1881	68.13	27.74	4.14

It will be seen by the above, that while the percentages of the Australian-born Increase of the percentages of the percentages. and of other British subjects were nearly equal in 1861, the increase of the percentage of persons born in the Australian Colonies was very marked in 1871, which was partly accounted for by the comparative cessation of immigration during the decade. The natural increase of the native-born must of necessity augment year by year, although the proportion during the last decade does not show so great a difference as was observable in the previous decennial period, and this of course is attributable to the larger amount of immigration between 1871 and 1881 than in the previous ten years.

Of the total increase of the population in the last decennial period we find that to every 10,000 of such increase the Australian-born contributed 8,212, others of British nationality 1,387, and foreign-born 401; while in the previous decade, in every 10,000 of the increase, 9,382 were Australian-born, only 792 other British subjects, and the foreign element showed a decrease of 174.

Of the 511,910 Australian-born subjects, 465,559 or 61.96 per cent. of the population were natives of New South Wales, and 46,351 or 6:16 per cent. were born in the other Australian Colonies. In 1871 the numbers were 294,244 or 58 38 per cent. of the population for New South Wales, and 14,429 or 2.86 per cent. for the other Australian Colonies.

The increase in the decennial period was therefore 171,315 or 58:22 per cent. for New South Wales, and 31,922 or 221.24 per cent. of their number for the other Colonies.

XVIII

Great Britain and British dependencies. Of the 208,512 persons in 1881 who were born in Great Britain and other British possessions, 107,574 or 14:31 per cent. of the total population were born in England, 3,100 or 0:41 per cent. in Wales, 25,079 or 3:34 per cent. in Scotland, 69,192 or 9:21 per cent. in Ireland, and 3,567 or 0:47 per cent. in other British possessions.

In 1871 the numbers were 87,334 or 17.33 per cent. of the population born in England, 1,870 or 0.37 per cent. in Wales, 20,041 or 3.98 per cent. in Scotland, 62,943 or 12.49 per cent. in Ireland, and 1,979 or 0.39 per cent. in other British possessions.

The increase to the number of the English-born in the decade was 20,242, or 23·16 per cent.; to the Welsh, 1,230, or 65·77 per cent.; to the Scotch, 5,038, or 25·13 per cent.; to the Irish, 6,249, or 9·92 per cent; and to those born in other British possessions, 1,588, or 80·24 per cent. of their numbers.

In the previous decennial period ending 1871 the addition to the numbers of the English-born was very small, being only 3,182, or 3.78 per cent.; to the Welsh, 492 persons, or 35.70 per cent.; to the Scotch, 1,819, or 9.98 per cent.; and to the Irish, 8,114, or 14.79 per cent. of their numbers.

The resumption of immigration after the year 1871 will account for the large increase in the percentage additions to the persons born in Great Britain, during the last decade, as compared with the previous decennial period.

Proportion of the British to the total population.

The proportion in which the British-born stood to the total population increased between the years 1871 and 1881 by 19·38 per cent. for England, 30·07 per cent. for Wales, 15·15 per cent. for Scotland, while for Ireland there was a decrease of 4·87 per cent.

This is a vast improvement on the previous decennial period, when the proportion in which the British-born stood to the total population had decreased by 6·39 per cent. for England, 0·02 per cent. for Wales, 1·23 per cent. for Scotland, and 3·17 per cent. for Ireland.

Foreign Countries. Of the 28,519 persons born in Foreign Countries, 2,518 or 0.34 per cent. of the population were from the United States, 1,497 or 0.20 per cent. from France, 7,521 or 1.00 per cent. from Germany, 1,069 or 0.14 per cent. from Denmark, 1,755 or 0.23 per cent. from Sweden and Norway. Reference to table 26 will also show the numbers contributed by other Foreign Countries, the particulars of which have been given for 1881, but which were omitted in previous Census years.

In 1871 the numbers were 1,340 or 0.27 per cent. from the United States, 891 or 0.18 per cent. from France, and 6,623 or 1.32 per cent. from Germany.

The addition to their numbers in the decade was therefore 1,178 or 87.91 per cent. for the United States; 606 or 68.01 per cent. for France, and 898 or 13.56 per cent. for Germany; and the proportion in which the United States and France stood to our population increased in the same period by 0.07 and 0.02 per cent. respectively, while Germany decreased by 0.32 per cent.

Chinese.

The numbers of Chinese, which in 1871 were 7,220 or 1.43 per cent. of the population, had increased in 1881 to 10,205 or 1.36 per cent. of the population. They had therefore increased numerically by 2,985, but had decreased proportionately by 0.07 per cent. of the total population, the increase on their numbers being 41.34 per cent.

Proportion of sexes.

Taking the males and females separately, we find that during the decade the proportion of sexes of all British-born has been wonderfully steady. Thus, for every 10,000 persons born in the British Empire there were 5,342 males and 4,658 females in 1881, against 5,345 males and 4,655 females in 1871, being a difference only of three persons in 10,000 in favour of the females. In 1881 there were 8,717 females to every 10,000 males British-born, against 8,708 females in 1871.

The Australian-born show a great equality of sexes for the last twenty years, the natives of this Colony numbering 80,106 males and 80,192 females in 1861, 147,877 males and 146,367 females in 1871, and 235,515 and 232,044 females in 1881. For the whole of the Australian Colonies there were 82,548 males and 82,444 females in 1861, 155,734 males and 152,939 females in 1871, and 259,233 males and 252,677 females in 1881.

The proportion of sexes for the Australian-born population was therefore, in 1861, 5,003 males and 4,997 females in every 10,000 persons, or a proportion of 9,987 females to every 10,000 males; in 1871, 5,045 males and 4,955 females in

every

every 10,000 persons, or a proportion of 9,820 females to every 10,000 males; and in 1881, 5,064 males and 4,936 females in every 10,000 persons, or a proportion of 9,747 females to every 10,000 males. And for the natives of New South Wales, in 1861, there were 4,997 males and 5,003 females in every 10,000 persons, or a proportion of 10,011 females to every 10,000 males; in 1871 the numbers were 5,026 males and 4,974 females in every 10,000 persons, or a proportion of 9,898 females to every 10,000 males. In 1881 there were 5,016 males and 4,984 females in every 10,000 persons, or a proportion of 9,937 females to every 10,000 males. By the above figures it will be seen that during the decade 1861-71 the proportion of females had decreased by 113 in every 10,000, and in the following decade the proportion had improved by 39 in every 10,000.

The English-born have shown a decrease in the proportion of females from 5,829 to every 10,000 males in 1861, to 5,689 in 1871, and 5,643 in 1881; the Scotch, from 6,556 in 1861 to 6,509 in 1871, and 5,844 in 1881; the Irish, from 9,858 in 1861 to 9,716 in 1871, and 8,960 in 1881. The Welsh, however, have increased from a proportion of 5,109 females to every 10,000 males in 1861, to 5,141 in 1871, and  $5.\overline{3}62$  in 1881.

The number of females arriving from foreign countries is, in proportion to the males, very small, although there has been a slight increase in the case of the United States and France during the last decennial period. From Germany the proportion has decreased. In 1881 there were from America a proportion at the rate of 2,932 females to every 10,000 males, against 2,407 in 1871; from France, 2,423 females to every 10,000 males, against 2,306 in 1871; and from Germany the proportion was 4,013 females to every 10,000 males, as against 4,473 in 1871.

Tables 29, 30, and 31 give for the year 1881 the numbers, percentage of the Urban and total population, and the proportion of sexes of persons of the various nationalities the Colony. in the urban and rural parts of New South Wales.

The proportion of the native-born is larger in the country than in the Proportion of Thus, 60.72 per cent. of the urban population and 64.21 per cent. of the born. rural were natives of the Colony. The proportion of the native-born has increased both in the urban and rural parts since 1871, namely by 3.96 per cent. in the towns and by 3.85 per cent. in the country.

In 1881, 15:33 per cent. of the urban and 12:63 per cent. of the rural popula-Proportion of tion were English-born, against 19:42 per cent. and 15:30 per cent. respectively in in Great 1871; 0:38 per cent. of the urban and 0:45 per cent. of the rural population were Britain and Welsh against 0:30 per cent. and 0:43 per cent. respectively in 1871; 2:25 per cent. Welsh, against 0.30 per cent. and 0.43 per cent. respectively in 1871; 3.35 per cent. of the urban and 3.28 per cent. of the rural population were Scotch, against 3.76 per cent. and 4.09 per cent. respectively in 1871; and 9.71 per cent. of the urban and 8.56 per cent. of the rural population were Irish, against 13.27 per cent. and 11.87 per cent. respectively in 1871.

The foreign-born, those born at sea, and the unspecified formed 3.83 per cent. Proportion of the total urban population, and 4:25 per cent. of the rural population, of which born in the Chinese contributed 1.09 per cent. in the towns and 1.72 per cent. in the country. foreign countries and atsea.

While on the subject of the birth-places of the people, I shall bring this part Great increase of my Report to a close by referring to the large increase in the number of persons in the number born in the Colony of Victoria during the decade. In 1871 the total number of in New South Victorians in this Colony was 6,397, and in 1881 they had increased to 25,006, or Wales. 290.90 per cent. on their number. I find by the Victorian Census returns that the number of persons in that Colony born in New South Wales was 9,826 in 1881, showing that this Colony has been far more attractive to Victorians during the last decade than Victoria has been to the natives of New South Wales.

#### RELIGION.

It was a question before the Census was taken in 1881 whether the subject of Answers to Religion should be considered or not, as it was understood that in England a deter-the question as to religious mination had been arrived at to leave out the questions to be put to the inhabitants belief not as to their religious belief, on the ground that it was inquisitorial to demand of compulsory. any person a declaration on this subject. It was, however, after mature deliberation,

determined

XX

determined that the column devoted to religious persuasion should still be left in the schedules, but that it should be entirely optional on the part of the subject to answer the question or not, the collectors being particularly instructed not to press it.

The result of this determination was that 13,697, or 1.82 per cent. of the total population, either objected or neglected to give the information required to make this portion of the returns complete.

Under the circumstances I have not classified the different returns, such as social condition or the education of the people, in connection with the various religious denominations; but, as considerable interest had been manifested as to the education of children, I have caused to be compiled returns showing the number and proportion of children from 5 to 15 years of age of the various religious denominations who could read and write, read only, or who were unable to read or write. This part of the subject however will be treated of under the head of "Education."

Protestants and Catholics. An attempt was made when the Census was taken to induce those people who were not averse to stating their religious persuasions to refrain from merely saying they were "Protestants" or "Catholics," but to state to what particular sect they belonged; but notwithstanding that particular pains were taken by the majority of the collectors to obtain correct information on this subject, there were still 9,957 of the population who would merely describe themselves as "Protestants," and there were also 586 "Catholics" not otherwise described.

Division of the population. Comparison with 1871.

Of the 751,468 persons returned in 1881, 516,512 or 68.73 per cent. of the population belonged to the avrious Protestant Churches, 207,606 or 27.63 per cent. were returned as Catholics, 3,266 or 0.44 per cent. as Hebrews, 1,042 or 0.14 per cent. as belonging to "other persuasions," and 9,345 or 1.24 per cent. as Pagans. In addition to these numbers, 13,697 persons or 1.82 per cent. of the population omitted or refused to supply the information.

In 1871 the Protestants numbered 339,392, or 67.34 per cent. of the population; the Catholics, 147,627, or 29.29 per cent.; the Hebrews, 2,395 or 0.48 per cent.; Pagans, 7,455, or 1.48 per cent.; and those who omitted or refused to supply the information, 5,946, or 1.18 per cent. of the population.

Increase in the decennial period. The addition to the numbers in the decade was 177,120, or 52·18 per cent., for the Protestants; 59,979, or 40·62 per cent., for the Catholics; 871, or 36·36 per cent., for the Hebrews; and 1,890, or 25·35 per cent., for the Pagans, who were mostly Chinese.

"Protestants."
Comparison with 1871.

In 1881, of those embodied under the head of *Protestants*, 342,359, or 45 50 per cent. of the population belonged to the Church of England; 4,836, or 0.65 per cent., were Lutherans; 72,545, or 9.66 per cent., were Presbyterians; 57,049, or 7.60 per cent., were Wesleyans; 7,303, or 0.98 per cent., were described as other Methodists; 14,328, or 1.91 per cent., were Congregationalists; 7,307, or 0.98 per cent., were Baptists; 828, or 0.12 per cent., were Unitarians; and 9,957, or 1.33 per cent., were described as other Protestants.

In 1871, 229,243 persons, or 45:49 per cent. of the population, belonged to the Church of England; 49,122, or 9:75 per cent., were returned as Presbyterians; 36,275, or 7:20 per cent., as Wesleyan Methodists; 3,291, or 0:65 per cent., as other Methodists; 9,253, or 1:83 per cent., as Congregationalists; 4,151, or 0:82 per cent., as Baptists; 849, or 0:17 per cent., as Unitarians; and 7,208, or 1:43 per cent., were returned under the general head of other Protestants and Protestants undescribed. Amongst those simply described as other Protestants were the Lutherans, who were not enumerated separately in 1871.

Progress in the decennial period. The greatest increase in the decade is shown under the head of those described as other Methodists, whose numbers increased by 4,012, or 121.90 per cent. After them come the Baptists, with a numerical increase of 3,156, or 76.03 per cent.; then the Wesleyans, with 20,774, or 57.26 per cent.; the Congregationalists, with 5,075, or 54.84 per cent.; the Church of England, with 113,116, or 49.34 per cent.; and the Presbyterians, with 23,423, or 47.68 per cent.

The Unitarians show a numerical decrease during the decennial period of 21, or 2.47 per cent. of their number.

"Catholics." Comparison with 1871. Of the 207,606 persons in 1881 returned as Catholics, 207,020, or 27:55 per cent. of the population, were Roman Catholics; only 586, or 0:08 per cent., gave themselves as Catholics without further explanation.

In

In 1871, 145,932, or 28.95 per cent. of the population, were Roman Catholics; and 1,695, or 0.34 per cent., were returned as "Catholics undescribed."

We have therefore in the decade an increase of the number of Roman Catholics of 61,088, or 41.86 per cent. of their number, and a decrease in the number of Catholics undescribed of 1,109, or 65.42 per cent.

Taking the principal religious classifications only, the following table will Distribution show the distribution of the population in 1861, 1871, and 1881 respectively, and tion in 1861, the increase or decrease in the two decennial periods 1861-71 and 1871-81. the increase or decrease in the two decennial periods 1861-71 and 1871-81.

Denomination.	1861.	1871.	1881.	Increase or decrease in the decennial period 1861-71.	Increase or decrease on the decennial period 1871-81.
Denomination	In every 10,000 persons.	In every 10,000 persons.	In every 10,000 persons.	In every 10,000 persons.	In every 10,000 persons.
Church of England Lutherans Presbyterians. Wesleyan Methodists Other Methodists Congregationalists. Baptists Unitarians Other Protestants Roman Catholics Cotholics undescribed Hebrews Other persuasions Unspecified persuasions Pagans	989  675  154  281  2,827  50  97	975 720 65 183 82 17 143 2,895 34 48 23 118	4,550 65 966 760 98 191 98 123 2,755 8 44 14 182 124	10 decrease	y decrease 40 increase 33 increase 8 increase 16 increase 16 decrease 140 decrease 140 decrease 26 decrease 4 decrease 9 decrease 64 increase 24 decrease

With reference to the proportion of sexes, all the denominations enumerated Proportion of show a preponderance of males over females, with the single exception of Con-sexes. gregationalists.

For the Protestants there is an increase in the proportion of females during the period 1871-1881 from 8,241 females to every 10,000 males in 1871, to 8,373 females to every 10,000 males in 1881.

The Catholics, on the contrary, show a decrease in the proportion of females from 9,359 to every 10,000 males in 1871 to 9,128 in 1881.

\*The Hebrews show an increase from 7,481 females to every 10,000 males in 1871 to 7,578 in 1881.

The proportion of sexes of the different religious sects enumerated in 1881 was as follows:-

Church of England	8,302	females to	every 10,000 males.
Lutherans	3,535	do	do
Presbyterans	8,063	do	do
Wesleyan Methodists	$9,\!567$	do	do
Other Methodists	9,168	do	do
Congregationalists	10,106	do	do
Baptists	9,063	do	do ·
Unitarians	4,130	do	do
Other Protestants	7,093	do	do
Roman Catholics	$9,\!132$	do	do
Catholics undescribed	7,757	$\mathbf{do}$	${ m do}$
Hebrews	7,578	do	do
Other persuasions	5,740	do	· do
Unspecified persuasions	4,141	do	do
Pagans	64	do	do

Tables 35, 36, and 37 relate to the numbers, percentage, and proportion of Urban and sexes in the urban and rural parts of the Colony, as regards the different religious rural parts of the Colony. denominations, at the Censuses of 1871 and 1881.

In 1871 there was no table prepared of the numbers of persons of the various religious persuasions for the urban and rural parts of the Colony, so that there was no check upon the tables relating to the percentage and proportion of sexes in the towns and in the country. In 1881, however, a table showing the numbers in these divisions of the Colony is given, to facilitate the work of proving the accuracy of the other tables, if it be thought necessary to check the calculations.

<sup>\*</sup>In this and numerous other cases in the calculations made in this Report, the figures used are in excess of the actual numbers of persons in the Colony; but the proportion in every 10,000 persons is given, because it has been generally adopted.

XXII

1

These tables show that in 1881, for every 10,000 of the urban population 6,913 were classed under the head of "Protestants," 2,710 under the head of "Catholics," sixty-five were "Hebrews," and ninety-seven were "Pagans," leaving a balance of 215 belonging to other persuasions and to persuasions unspecified. 1871, of every 10,000 of the urban population, 6,923 were classed as "Protestants," 2,794 were "Catholics," ninety-one were "Hebrews," and forty-eight were "Pagans," leaving 144 belonging to unspecified persuasions.

Of every 10,000 of the rural population it will be seen that, in 1881, 6,821 were Protestants, 2,846 Catholics, fifteen Hebrews, and 162 were Pagans, leaving 156 In 1871 the numbers were, for every 10,000 of the rural population, 6,558 Protestants, 3,062 Catholics, ten Hebrews, 235 Pagans, and 135 unspecified.

The percentage of the Protestant population is nearly equal in town and country, the difference being slightly in favour of the towns. The Catholics, on the other hand, show a preponderance in the country parts. The Hebrews have a larger percentage in urban than in the rural districts, while the Pagans—principally Chinese—show a much larger percentage in the rural parts than in the towns, being mostly located on the gold-fields.

It will be seen that during the decade, in the urban parts of the Colony, the Protestant population has decreased by ten in every 10,000 persons, and the Catholics have decreased by eighty-four in every 10,000 of their number. In the rural districts, during the same period, the Protestants have increased by 263 in every 10,000, while the Catholics have decreased by 216 in every 10,000 of their number.

#### EDUCATION.

Importance of

The next part of my Report will refer to the important subject of Education, the subject of and the results obtained from the facts gathered at the last Census will be found to be of a most interesting character.

All children under five years of age classed amongst the uneducated.

The very greatest care was taken with this branch of the information gathered by the Census collectors; and, in order that the educational status of the people should not be made to appear to be too far advanced in the aggregate, it was determined after serious consideration that all children under five years of age should be put down as being unable to read or write. This course was adopted in order that we may be sure the standard of education is even higher than the figures show it to be.

These returns of course only apply to the degree of primary education of the people, and will be found valuable as supplementing the statistics issued by the Minister of Public Instruction.

Up to 30 years of age the items are tabulated in quinquennial periods; from 30 to 50 in decennial periods, and all persons of 50 years of age and upwards are grouped together.

The year 20-21 is given separately, in order that the distinction might be made between those who were under and over the legal age of majority.

Of the total population in 1881, there were 507,067 persons who could read and write, 49,372 who could read only, and 195,029 who were unable to read or write.

Deducting the children under 5 years of age, we have a total of 640,345 This will enable us to arrive at a proper estimate of our standard of education, and shows that 79:39 per cent. of that number could read and write, 7:73 per cent. could read only, and 12 88 per cent. could neither read nor write.

This shows a great improvement since 1871, the percentage of those of 5 years and upwards who could read and write being 70.33 per cent.; 12.94 per cent. could read only, and 16.73 per cent. were unable to read or write.

Of the male population of 5 years of age and upwards, 280,344, or 79:38 per cent., could read and write; 24,145, or 6.84 per cent., could read only; and 48,703, or 13.78 per cent., could neither read nor write.

In 1871, 70.77 per cent. of the male population of 5 years of age and over could read and write, 11:33 per cent. could read only, and 17:90 per cent. were unable to read or write.

Of the female population of 5 years of age and over in 1881, 226,236, or 79.41 per cent., could read and write; 25,149, or 8.84 per cent., could only read; and 33,472, or 11.75 per cent., could not read or write.

Grouping of ages.

Numbers in 1881 who could read and write, read only, or could neither read nor write.

In 1871, 69.78 per cent. of the female population of the same age could read and write, 14.94 per cent. could only read, and 15.28 per cent. could neither read nor write.

It will be seen by the above figures that the educational status of the male and female population is nearly equal, there being a difference of 0.03 per cent. of those who could read and write in favour of the females. Of those who could read only there were 2.00 per cent. more females than males, while of those who could neither read nor write there were 2.03 per cent. more males than females; but it must be borne in mind that amongst the totally uneducated the Chinese population is included in the calculations for the males, whereby the proportion of the illiterate is considerably augmented.

Tables 43, 44, and 45 have been prepared to show the distribution of the Chinese and population as regards education, inclusively and exclusively of the Chinese and aborigines aborigines, who are counted amongst the settled population.

Discarding the Chinese and aboriginal element, we have a total population of all specified ages over 5 years of 620,107 persons, of whom 506,365, or 80.75 per cent., could read and write in 1881; 49,266, or 7.85 per cent., who could read only; and 71,476, or 11.40 per cent., who could neither read nor write.

This shows a very great improvement on the year 1871, when the percentage of those who could read and write was 71.64, of those who could read only 13.17 per cent., and of those who were unable to read or write 15:19 per cent.

Taking the proportion of sexes, we have for the males 280,251, or 81.74 per cent., who could read and write; 24,119, or 7.03 per cent. who could read only; and 38,498, or 11.23 per cent., who could neither read nor write. For the females we have 226,114, or 79.55 per cent., who could read and write; 25,147, or 8.85 per cent., who could read only; and 32,978, or 11.60 per cent., who could neither read

In 1871, of the males there were 73:13 per cent. who could read and write, 11.68 per cent. who could read only, and 15.19 per cent. who were unable to read or write. Of the females there were 69.85 per cent. who could read and write, 14.96 per cent. who could read only, and 15.19 per cent. who could neither read nor write.

The educational status of the people is therefore largely improved in 1881, there being 8.61 per cent. more males and 9.70 more females who could read and write than in 1871. Of those who could read only there were 4.65 per cent. more males and 6.11 per cent. more females in 1871 than in 1881, while of those who could neither read nor write there were 3.86 per cent. more males and 3.59 more females in 1871 than in 1881.

At the educable age—that is, between 5 and 15 years—the population Educable age, numbers 187,230, of whom 121,596, or 64.94 per cent., could read and write; 25,049, or 13.38 per cent., could read only; and 40,585, or 21.68 per cent., could neither read nor write.

In 1871 at those ages 53.60 per cent. could read and write, 20.96 could read only, and 25.44 per cent. could do neither.

Of the males at these ages in 1881, 60,845, or 64 18 per cent. could read and write, 12,928, or 13.64 per cent., could read, and 21,028, or 22.18 per cent., were unable to read or write. Of the females, 60,751, or 65.73 per cent., could read and write, 12,121, or 13.11 per cent., could read only, and 19,557, or 21.16 per cent., could neither read nor write.

By these figures it will be seen that the percentage of children of the educable age who could read and write was 1.55 per cent. in favour of the

In 1871, of the males of these ages, 52:39 per cent. could read and write, 21.42 per cent. could read only, and 26.19 per cent. were unable to read or write. Of the females at the same period, 54.84 per cent. could read and write, 20.49 per cent. could read only, and 24 67 could neither read nor write.

This shows an improvement during the decade in the educational status of children of the educable age, of 11:79 per cent. males, and 10:89 per cent. females who could read and write. Referring

XXIV

Proportion of either at home or at school.

Referring to the tables which deal with the occupations of the people, it will children at the educable ages be seen that there were 154,885 persons returned as scholars under tuition either at home or at school, and it may be presumed that the majority of them were able to read and write. Of these, 77.821 are males and 77.064 females.

> This leaves us with a balance of population, between 5 and 15 years of age, of 32,612, namely, 17,127 males and 15,485 females, who were not receiving any education. Many of these are employed in assisting in agricultural pursuits, &c., some as apprentices to trades, and the remainder are at home unemployed. The numbers cannot be given, as the occupations were not classed according to ages; but it is gratifying to know that the number of children between five and fifteen years of age who are not being educated is less by 4,816 than in 1871, notwithstanding that the population during the decade had increased by nearly 50 per cent. It is also very satisfactory to show that 82.61 per cent. of the children at the educable ages are receiving instruction either at school or at home. In 1871, 70.79 per cent. at those ages were receiving tuition, which was at that time considered a very favourable state of things; but the large increase in the percentage during the decade has raised the Colony in this respect to a position which will compare favourably with that of any other portion of the British dominions.

Children under five vears.

In many instances children of a very tender age up to five years were put down as being able to read and write; but in order that the returns should not be questioned as to their accuracy, it was deemed advisable to return all children under five years of age as being unable to read or write. It is therefore certain that the educational status of the Colony has been set down at something below its actual state of efficiency.

Adults fifteer years and upwards.

The population of the age of fifteen years and upwards (still excluding Chinese and settled aborigines) numbered, in 1881, 439,877 persons, of whom 384,769 or 87.47 per cent. could read and write, 24,217 or 5.51 per cent. could read only, and 30,891 or 7.02 per cent. could neither read nor write; and taking the sexes separately, we have for the males 219,406 or 88.45 per cent. who could read and write; 11,191 or 4.51 per cent. who could read only; and 17,470, or 7.04 per cent. who were unable to read; and for the females, 165,363 or 86.21 per cent. who could read and write, 13,026 or 6.79 per cent. who could read only, and 13.421 or 7.00 per cent. who could not read.

In 1871, of the population of fifteen years of age and upwards (exclusive of Chinese and aborigines) 79.76 per cent. could read and write. This shows an improvement for 1881 of 7.71 per cent. Of the males in 1871, 81.52 per cent. could read and write, showing an improvement for 1881 of 6.93 per cent.; and of the females in 1871, 77:49 per cent. could read and write, showing an improvement for 1881 of 8.72 per cent.

By the above figures it will be seen that in 1881 the percentage of those of fifteen years of age and upwards who could read and write was 2.24 per cent. in favour of the males. Up to the age of fifteen years the females are in advance of the males in point of education, but over that age the males have the advantage. This may be accounted for by the fact that as a rule the male population continue their studies after the school age to a much greater extent than the females.

The following table will show the proportion that the numbers of the educated and uneducated of either sex bear to one another at the two periods of age enumerated at the Censuses of 1871 and 1881 respectively.

			I	871:					18	881.					
	Includ	ling Chine	se and ines.		ve of Chine d Aborigin		Includ settl	ling Chines ed Aborigi	e and nes.	Exclusive of Chinese and settled Aborigines.					
	Female	s to every males.	10,000	Female	s to every males.	10,000	Female	es to every males.	10,000	Female	es to every males.	10,000			
	Read and write.	Read only.	Cannot read.	Read and write.	Read only.	Cannot read.	Read and write.	Read only.	Cannot read.	Read and write.	Read only.	Cannot read.			
All ages	7,934	10,607	8,235	7,936	10,643	9,046	8,056	10,408	8,377	8,059	10,423	9,256			
5 years & under 15	10,195	9,319	9,149	10,195	9,321	9,178	9,984	9,368	9,293	9,984	9,376	9,300			
15,, and upwards	7,357	12,074	5,304	7,358	12,141	7,474	7,532	11,626	5,009	7,537	11,639	7,682			

Taking

Taking the Chinese and settled Aborigines together, there were in 1881, 107 Chinese and or 0.90 per cent. who could read and write, 33 or 0.28 per cent. who could read only, Aborigines. and 11,708 or 98.82 per cent., who could neither read nor write.

In order more fully to illustrate the progress that has been made in education Further during the decade, it will be necessary to make further comparisons between the comparisons results of the two periods 1871 and 1881.

Leaving out all children under 5 years of age, we find that the number of All specified those who could read and write increased in the decennial period by 71.09 per cent. ages, 5 years and For the males the increase was 69.92 per cent., and for the females 72.56 per cent.; upwards. the numbers of those who could read only decreased by 9.51 per cent., or 8.59 per cent. for the males and 10.38 per cent for the females; and of those who could neither read nor write the increase was 16.69 per cent., namely, 16.71 per cent for the males, and 16.65 per cent. for the females.

For the previous decade, namely, between 1861 and 1871, the increase of the numbers of those who could read and write was 57.25 per cent., or 49.51 per cent. for the males and 68.22 per cent. for the females; of the numbers of those who could read only the increase was 18.49 per cent., or 21.23 per cent. for the males and 16.03 per cent. for the females; and of those who were unable to read the increase was 30.02 per cent., or 31.16 per cent. for the males and 28.38 per cent. for the females.

The proportion between these ages at the three periods was in every 10,000:—

		1861.			1871.	1871.			. 1881.		
	· Persons.	Males.	Females.	Persons.	Males.	Females.	Persons.	Males.	Females.		
Read and write	6,527	6,731	6,260	7,033	7,077	6,978	7,939	7,938	7,941		
Read only	1,595	1,329	1,994	1,294	1,133	1,494	773	684	884		
, Cannot read	1,878	1,940	1,746	1,673	1,790	1,528	1,288	1,378	1,175		

The difference in 1881 is, therefore, an addition to every 10,000 persons of 906 to the numbers who could read and write, namely, 861 for the males and 963 for the females, and a reduction of 521 in every 10,000 persons from the numbers of those who could read only; that is 449 for the males and 610 for the females, while the numbers of those who were unable to read are reduced by 385 in every 10,000 persons, or 412 for the males and 353 for the females.

At the educable ages the improvement in the education of children is highly Educable ages satisfactory. Between the ages of 5 and 10 years there was an addition during the 5 to 10 and 10 decade to the number of those who could read and write of 44·13 per cent., or 43·53 per cent. for the males and 44·75 per cent. for the females. Between the ages of 10 and 15 years the progress was exceedingly marked, inasmuch as the increase to the numbers of those who could read and write between those ages was 88·04 per cent., or 86·82 per cent. for the males and 89·29 per cent. for the females. Of the numbers of those between 5 and 10 years of age who could read only the increase was 19·82 per cent., or 20·02 per cent. for the males and 19·61 per cent. for the females. Of the numbers between 10 and 15 who could read only the increase was only 6·14 per cent., or 6·55 per cent. for the males and 5·73 per cent. for the females. Of those who were unable to read or write between the ages of 5 and 10 years the increase was 36·05 per cent., or 36·45 per cent. for the males and 35·64 per cent. for the females. Between the ages of 10 and 15 years the increase in the numbers of those who could not read was exceedingly small, being only 5·82 per cent., or 6·63 per.cent. for the males and 4·98 per cent. for the females.

42-D

XXVI

5 and under 10 years.

Between the ages of 5 and 10 years the proportion at the three periods was in every 10,000:—

	1861.			•	1871.	: .	1881.			
	Persons.	Males.	Females.	Persons.	Males.	Females	Persons.	Males.	Females.	
Read and write	2,355 3,289	2,378 3,203	2,33 <sup>1</sup> 3,375	3,470 2,752	3,414 2,787	3,527 2,717	4,4 <sup>1</sup> 3	4,353	4,475 1,961	
Cannot read	4,356	4,419	4,294	3,778	3,799	3,756	3,605	3,645	3,564	

The progress in 1881 at the above ages is shown by an addition of 943 in every 10,000 in the number of those who could read and write, namely, 939 for the males and 948 for the females, while for those who could read only there is a reduction of 770 in every 10,000, or 785 for the males and 756 for the females. For those who could neither read nor write there is also a reduction of 173 in every 10,000, or 154 for the males and 192 for the females.

10 and under 15 years. Between the ages of 10 and 15 years the proportion at the three periods was in every 10,000:—

		1861.	•		1871.		1881.				
	Persons.	Males.	Females.	Persons.	Males.	Females.	Persons.	Males.	Females.		
Read and write	6,769	6,579	6,964	7,666	7,475	7,861	8,804	8,682	8,929		
Read only	1,854	1,829	1,879	1,292	1,346	1,238	614	655	573		
Cannot read	1,377	1,592	1,157	1,042	1,179	901	582	663	498		

The difference in 1881 at these ages is an addition to the numbers of those who could read and write of 1,138 in every 10,000, or 1,207 for the males and 1,068 for the females; a reduction of 678 in every 10,000 from the numbers of those who could read only, namely, 691 for the males and 665 for the females, and a reduction of 460 in every 10,000 of those who could neither read nor write, or 516 for the males and 403 for the females.

5 and under 15 years. Uniting the two periods, we have between the ages of 5 and 15 the following proportion of the three classes in every 10,000 persons:—

		1861.			1871.		1881.			
	Persons.	Males.	Females.	Persons.	Males.	Females.	Persons.	Males.	Females.	
Read and write	4,393	4,329	4,456	5,35,8	5,235	5,483	6,485	6,408	6,564	
Read only	2,626	2,565	2,689	2,095	2,140	2,050	1,337	1,363	1,310.	
Cannot read	2,981	3,106	2,855	2,547	2,625	2,467	2,178	2,229	2,126	

which gives an addition of 1,127 in every 10,000 persons at those ages who could read and write—that is, 1,173 for the males and 1,081 for the females. For those who could read only there was a reduction of 758 in every 10,000, or 777 for the males and 740 for the females; and for those who could neither read nor write a reduction in every 10,000 persons of 369, or 396 for the males and 341 for the females.

15 and upwards. We find at the age of 15 years and upwards that the numbers of those who could read and write increased steadily during the whole of the decennial period, while those who could read only, and those who were unable to read, as steadily decreased in proportion at most of the periods of age under which they are grouped.

For instance, at the period of age 15-20 there was an *increase* of no less than 15-20. 93.24 per cent. during the decade to the numbers of those who could read and write, while the numbers of those who could read only decreased by 26.14 per cent., and the numbers of those who could not read were increased by only 8 10 per cent.

At the period of age 20-21 there was an increase of 95.20 per cent. to the 20-21. numbers of those who could read and write, a decrease of 28.70 per cent. of those who could read only, and an increase of 4.31 per cent. on the numbers of those who could neither read nor write.

At the period of age 21-25 the increase of those who could read and write 21-25. was 91.45 per cent., and there was a decrease of 31.63 per cent. of those who could read only, and of 0.36 per cent. of those who were unable to read or write.

Between 25 and 30 there was an increase of 50·13 per cent. on the numbers 25-30. of those who could read and write, a decrease of 38.48 per cent. on the numbers of those who could read only, and an increase of 4.69 per cent. on the numbers of those who could not read or write.

Between 30 and 40 the increase was 52.58 per cent. of those who could read 30-40. and write, while there was a decrease of 25.55 per cent. on the numbers of those who could read only, and of 7.93 per cent. on the number of those who were unable to read or write.

At the period of age 40-50 there was an increase of those who could read 40-50. and write of 73.58 per cent., on those who could read only of 11.52 per cent., and on the number of those who were unable to read of 34.34 per cent.

At the age of 50 and upwards the increase of those who could read and write 50 & upwards was 62.23 per cent., of those who could read only 10.43 per cent., and of those who could neither read nor write 15.84 per cent. on their numbers.

A reference to Tables 38, 39, and 40 will enable the reader to more fully comprehend the comparisons between the numbers of the two Census years.

We have thus for all persons of 15 years of age and upwards, including the  $^{\rm All\ ages-15}$  unspecified, an addition to the numbers of those who could read and write of  $69\cdot24$  upwards. per cent., while those who could read only have decreased by 12:11 per cent. Those who could neither read nor write have increased 12.23 per cent. on their numbers.

This gives a proportion in every 10,000 persons in 1861, 1871, and 1881 of—

		1861.			1871.		1881.			
` -	Persons.	Males.	Females.	Persons.	Males.	Females.	Persons.	Males.	Females.	
Read and write	7,101	7,129	7,058	7,754	7,772	7,726	8,512	8,459	8,583	
Read only	1,181	, 900.	1,610	941	742	1,211	537	433	677	
Cannot read	1,718	1,971	1,332	1,305	1,486	1,063	951	1,108	740	

So that taking all the ages 15 years and upwards, the improvement in 1881 is shown by an addition of 758 in every 10,000 who could read and write, that is 687 for the males and 857 for the females; by a reduction of 404 in every 10,000 who could read only, namely, 309 for the males and 534 for the females, and by a reduction of 354 in every 10,000 who could neither read nor write, or 378 for the males and 323 for the females.

To complete the investigation of the educational status of the people, it will Education in be necessary to compare the standard in the urban and rural parts of the Colony, the urban and and the improvement that he talked her talked in the urban and rural parts of the Colony, rural parts of and the improvement that has taken place in the latter during the decade.

It was pointed out in my Report of the Census of 1871 that before the passing of the "Public Schools Act" the rural districts were exceedingly deficient in point of education, but that since that Act was passed the standard in the country districts had improved at a remarkable rate. That improvement has steadily continued, as a comparison of the two periods will show by the following table:

CENSUS OF I	
MEN	
SOUTH WALES,	
1881.—REPORT.	

	· · · · · ·					<del></del>				•							-	<del></del>
					1871.		,							1881.				
•		Urban.			Rural.		Differ	ence in the T	owns.		Urban.			Rural.		Differe	nce in the	Towns.
	Persons.	Males.	Females.	Persons.	Males.	Females.	Persons.	Males.	Females.	Persons.	Males.	Females.	Persons.	Males.	Females.	Pern s.	Males.	Females.
•	In every 10,000,	In every 10,000.	In every	In every 10,000.	In every 10,000.	In every 10,000.	In every 10,000.	In every 10,000.	In every 10,000.	In every 10,000.	In every 10,000.	In every	In every	In every 10,000.	In every 10,000.	In every	In every 10,000.	In every 10,000.
5 years and under 15—							,	,									-	
Read and write	6,561	6,495	6,624	4,331	4,213	4,458	2,230	2,282	2,166	6,705	6,635	6,772	6,195	6,128	6,269	510	507	503
Read only	1,801 .	1,840	1,763	2,347	2,383	2,307	{ 546 less	543 less	544 less	} 1,247	1,263	1,233	1,457	1,492	1,419	{ 210 less	229 less	186 less
Cannot read	1,638	1,665	1,613	3,322	3,404	3,255	{ 1,684 less	1,739 less	1,622 less	}, 2,048	2,102	1,995	2,348	2,380	2,312	{ 300 less	278 less	317 less
15 years*and upwards—									٠.			-	•					
Read and write	8,442	8,649	8,231 , :	7,145	7,149	7,140	1,297	1,500	1,091	8,691	8,681	8,702	8,329	8,262	8,436	362	419	266
Read only	744	500	993	1,129	926	1,477	385 less	426 less	484 less	} 498	389	625	601	497	769	{ loss	108 less	144 less
Cannot read	814	851	776	1,726	1,925	1,333	912 less	1,074 less	607 less	} · 811	930	673	1,070	1,241	795	259 less	311 less	less

It will be seen by the above that at the educable age—between 5 and 15 years—the proportion of those who could read and write in 1871 in the urban, as compared with the rural parts of the Colony, was an excess of 2,230 in every 10,000 of the former over the latter, and at the age of 15 and upwards the excess was 1,297 in every 10,000 persons.

In 1881 the excess of those who could read and write in the urban over the rural parts was only 510 in every 10,000 persons at the ages 5 to 15 years, and only 362 in every 10,000 at the age of 15 and upwards.

Thus it will be seen that there has been an improvement in the educational status of the rural parts of the Colony during the decade of 1,720 persons (in every 10,000) who could read and write between the ages of 5 and 15 years, and of 905 in every 10,000 of 15 years of age and upwards.

In Sydney and suburbs the standard of primary education is, on account of Sydney and the greater facilities afforded to children, naturally higher than in other parts of the colony, although the difference is decreasing every year as facilities are multiplied in the country districts.

The following table will show the proportion of the three classes in the metropolitan district in the years 1871 and 1881:—

•			18'	71.		· .	1881:							
	5 and	under 15	years.	15	and upwai	ds.	5 and	under 15	years.	, 15 and upwards.				
	Persons.	Males.	Females.	Persons.	Males.	Females.	Persons.	Males.	Females.	Persons.	Males.	Females		
· · · · · · · · · · · · · · · · · · ·	In every	In every 10,000.	In every	In every 10,000.	In every	In every 10,000.	In every 10,000.	In every 10,000.	In every	In every 10,000.	In every	In every 10,000.		
Read and write	6,699	6,625	6.773	8,662	9,006	8,351	7,331	7,155	7,307	9,008	9,111	8,903		
Read only	1,755	1,793	1,718	712	452	948	1,031	1,028	1,034	396	278	516		
Cannot read	1,546	1,582	1,509	626	542	701	1,738	1,817	1,659	596	611	581		

The above shows the steady improvement which has been maintained during the decade at every age, and it is not any presumption to reiterate that Primary Education in New South Wales will compare favourably with that of most parts of the British Dominions.

## EDUCATION OF CHILDREN OF VARIOUS RELIGIOUS DENOMINATIONS.

As an addition to the general subject of Education, the Compiler has prepared Children of 15 returns showing the numbers and percentage of children belonging to the various years of age religious denominations who could read and write, read only, or who were unable to read or write. In these returns children of 15 years of age have been *included*, while on all previous returns the line was drawn at children *under* 15 years.

The total number of children up to 15 years of age inclusive was 310,455; of Children 5 to this number, 111,123 were under 5 years of age, who it was assumed could neither the clusive. read nor write. We have, therefore, 199,332 children of the various religious denominations of 5 to 15 years of age inclusive. Of this number, 100,983 were males, and 99,349 females.

Of the total number of children at the above ages, 132,680 or 66.58 per cent. could read and write, 26,996 or 13.54 per cent. could read only, and 39,656 or 19.88 per cent. could neither read nor write.

Of the boys, 66,039 or 65.40 per cent. could read and write, 13,985 or 13.85 Boys. per cent. could read only; and 20,956 or 20.75 per cent. were unable to read or write.

Or the girls, 66,641 or 67.76 per cent. could read and write, 13,011 or 13.23 Girls. per cent. could read only; and 18,697 or 19.01 per cent. were unable to read.

It will be seen, therefore, that of the total number of children between the ages of 5 and 15 years inclusive, that the girls stood higher than the boys by 2.36 per cent. of those who could read and write.

XXX

Denomina-

Of the total number of children of the above ages, 91,872 or 46.09 per cent. belonged to the Church of England; 19,501 or 9.78 per cent. were Presbyterians; 17,635 or 8.84 per cent. Wesleyans; 2,368 or 1.19 per cent. other Methodists; 4,257 or 2.13 per cent. Congregationalists; 2,073 or 1.04 per cent. Baptists; 135 or 0.07 per cent. Unitarians; 2,634 or 1.34 per cent. other Protestants; 55,546 or 27.86 per cent. Roman Catholics; 857 or 0.43 per cent. Hebrews; and 2,454 or 1.23 per cent. belonged to other and unspecified persuasions.

Hebrews and Unitarians. Reference to tables 46 and 47 will show that the children belonging to the Unitarian and Hebrew bodies rank highest in the scale of primary education. Of the Unitarians, 79·26 per cent. of their number could read and write, 5·18 per cent. could read only, and 15·56 per cent. could neither read nor write. Of the Hebrews, 77·01 per cent. of their number could read and write, 6:89 per cent. could read only, and 16·10 per cent. were unable to read or write. It would, however, be misleading to place too much stress upon the apparent high standard of the children of these two denominations, inasmuch as the numbers of Hebrew and Unitarian denominations are so small that the addition of two or three children very largely alters the percentages.

Other denominations.

Of the more prominent recognized religious bodies the children of the Congregationalists stand the highest; the others come in the following order:—Baptists, Wesleyan Methodists, other Methodists, Presbyterians, Church of England, other Protestants, and Roman Catholics.

In every thousand children of the various religious denominations, the numbers of those who could read and write, read only, or who were unable to read and write were as follows, respectively:—Congregationalists, 743, 92, 165; Baptists, 712, 123, 165; Wesleyan Methodists, 708, 113, 179; other Methodists, 684, 135, 181; Presbyterians, 682, 139, 179; Church of England, 658, 135, 207; Roman Catholics, 652, 148, and 200.

The following table shows the Educational Status of the boys and girls of each denomination separately:—

2	In	every 1,000 k	ooys.	In every 1,000 girls.				
Denominations.	Read and write.	Read only.	Cannot read.	Read and write.	Read only.	Cannot read		
Congregationalists Baptists Wesleyan Methodists Other Methodists Presbyterians Church of England Other Protestants Roman Catholics.	737 709 700 679 670 658 646 639	89 133 113 135 142 135 129 152	174 158 187 186 188 207 225 209	748 714 715 689 694 670 665 665	95 113 114 136 135 132 121	157 173 171 175 171 198 214		

By the above figures it will be seen that in all instances the percentage of the children who could read and write was in favour of the girls.

Proportion of sexes.

The following table shows the proportion that the numbers of the educated and uneducated of either sex bear to one another:—

	Read and write.	Read only.	Cannot read.
Denominations.	Females to every 1,000 males.	Females to every 1,000 males.	Females to every 1,000 males.
All Denominations	1,036	956	916
Church of England		975	956
Présbyterians	1,036	949	908
Other Methodists		1,004	915
Congregationalists	1,015	1,003	915
Baptists	1,014	1,067 845	904 1,094 -
Other Protestants	1,030	937	950
Roman Catholics	1,040	950	915

### SOCIAL OR CONJUGAL CONDITION.

The next subject to be dealt with in the Report is the social or conjugal condition of the people.

I mentioned in my Report on the Census of 1871 that, in my analysis of Difficulty of the statistical information under this head, I was unable, through an oversight in comparing the two periods the compilation of the returns for 1861, to compare the two periods as far as the 1861 and 1871. classification by ages was concerned, and that general results could only be given.

I am, however, in a position to compare 1871 with 1881 in all their details, Difficulty and will proceed to do so.

As in 1871, the Chinese element is included in all the computations 1871 and 1881. referring to the conjugal condition of the people, by which the percentage of cluded in the the married is weakened; but as there is a considerable settled population of returns. Chinese in different parts of the Colony engaged in various pursuits, commercial, mechanical, and agricultural, and as numbers of marriages have taken place and are continually occurring between them and European women, it is absolutely necessary that they should be considered as a part of our settled population, and be included in the conjugal computations.

We will now proceed to compare the general results of the Census of 1881 with those of the two preceding ones.

The figures given relate to the whole specified population.

In 1881, of the total population of 751,468 there were\* 507,415 or 67.52 General reper cent. unmarried, 218,051 or 29.02 per cent. married, and 26,002 or 3.46 per cent. Census of 1881

In 1871 there were 336,770 persons or 66.82 per cent. of the population 1871 and 1861. unmarried, 150,692 or 29.90 per cent. married, and 16,519 or 3.28 per cent. widowed.

In 1861 there were 231,152 persons or 65.88 per cent. unmarried, 109,188 or 31·12 per cent. married, and 10,520 or 3·00 per cent. widowed.

The unmarried therefore increased in the last decade by 170,645 per cent., or 50.67 per cent. of their numbers, the married by 67,359, or 44.70 per cent., and the widows by 9,483, or 57.40 per cent.

In the previous decade the unmarried had increased by 45.69 per cent. of their numbers, the married by 38.01 per cent., and the widowed by 57.02 per cent.

So that it will be seen the proportionate increase of the unmarried was 4.98 per cent. greater in the last decennial period than in the previous decade. proportionate increase of the married was, however, 6.69 per cent. greater than in the previous ten years, while for the widowed there was only a difference of 0.38 per cent.

Leaving out for the males all under 20 years of age, and for the females all Increase in under 15 years, and dealing with the adult population only, we are left with a total the proportion of the unmarunmarried population numbering 104,486 in 1871, and 168,029 in 1881, and with a ried, taking percentage of the total population 20.73 in 1871, and 22.36 per cent. in 1881, or an the adult population increase of 1.63 per cent. in the decade.

Of the 218,052 persons returned as married in 1881, 110,218 were males and Married-107,834 were females, so that there were 2,384 husbands whose wives did not reside proportion of sexes. in the Colony when the Census was taken.

In 1871 there were 75,810 husbands and 74,882 wives, the excess of husbands being 928 only. The additional excess in 1881 may be accounted for by the attraction of the Colony, in the latter part of the decade, to persons interested in mining pursuits. No doubt most of the husbands would be joined by their wives and families as soon as homes had been provided for them.

In England, on the contrary, the number of wives always predominates, there being generally about 2 per cent. of the total number of husbands absent, most of whom are seamen.

In the period of 1871-1881 there was an addition to our married population Increase of of 34,408, or 45.39 per cent. to the males, and 32,951, or 44.00 per cent. to the population. females.

<sup>\*</sup> Including unspecified, who were chiefly Chinese, and who may therefore be reasonably included amongst the unmarried.

XXXII

The increase in the period 1861-71 was only 34.36 per cent. to the males, and 39.94 per cent. to the females.

Here it will be seen that the increase to our married population in the last decennial period exceeded that of the previous decade by no less than 11.03 per cent. for the males, and 4.06 per cent. for the females.

Widowedsexes.

The widowed persons in 1881 were 9,938 males and 16,064 females. In proportion of 1871 there were 6,730 widowers and 9,789 widows; so that of the widowed population the females exceeded the males in 1871 by 3,059, and in 1881 by 6,126.

> The increase in the decennial period was 3,208, or 47.67 per cent. to the number of widowers, and 6,275, or 64·10 per cent to the number of widows.

Proportion of

The proportion of the married to the widowed was, in 1871, 1,126 husbands the married to 100 widowers, and 765 wives to 100 widows, and in 1881, 1,109 husbands to 100 widowers, and 671 wives to 100 widows. In England the proportion is about 500 wives to 100 widows. It will be seen that our proportion is gradually approaching that of England, as the Colony becomes more settled.

Married population at different ages. 15-20 years.

Taking the people at different ages, we have the following results for the

married portion of the population.

Between 15 and 20 years there were in 1881 2,257 persons, namely, 127 males and 2,130 females married, as against 71 males and 1,479 females in 1871. increase of the married at these ages was therefore 707, or 45.61 per cent., being 56, or 78.87 per cent. for the males, and 651, or 44.02 per cent. for the females.

20-21 years.

Between 20 and 21 in 1881, there were 2,183 persons—281 males and 1,902 females married, as against 1,434 persons—145 males and 1,289 females in 1871, the increase being 749 persons, or 52.23 per cent., namely, 136 males, or 93.79 per cent., and 613 females, or 47.66 per cent.

21-25 years. .

Between 21 and 25 years the numbers were in 1881 18,388 persons—5,323 males and 13,065 females, as against 11,508 persons—3,148 males and 8,360 females in 1871, showing an increase in the decade of 6,880 persons, or 59.78 per cent., being 2,175 or 69:09 per cent. males and 4,705 or 56:28 per cent. females.

25-30 years.

Between 25 and 30 in 1881 there were 33,083 married persons—14,445 males and 18,638 females, as against 24,590 persons—10,066 males and 14,524 females, The increase in the decennial period was therefore 8,493 persons, or 34.54 per cent., namely, 4,379 or 43.50 per cent. males and 4,114 or 28.33 per cent. females.

30-35 years.

Between 30 and 35 the numbers in 1881 were 34,391 persons—16,828 males and 17,563 females. In 1871 there were 25,424 persons—12,533 males and 12,891 females, showing an increase of 8,967 persons, or 35.27 per cent., being 4,295 or 34.27 per cent. to the males and 4,672 or 36.24 per cent. to the females.

35–40 years.

Between the ages of 35 and 40 there were 33,915 persons—17,798 males and 16,117 females in 1881, as against 23,876 persons in 1871, namely, 12,711 males and 11,165 females, the increase being 10,039 or 42.05 per cent.—5,087, or 40.02 per cent. males, and 4,952 or 44.35 per cent. females.

40-50 years.

Between 40 and 50 there were in 1881 50,515 persons married—28,414 males and 22,101 females. In 1871 there were 31,637 persons—17,938 males and 13,699 females. The increase was therefore 18,878 or 59 67 per cent., being 10,476 or 58.40 per cent. males and 8,402 or 61.33 per cent. females.

50-60 years.

Between the ages of 50 and 60 at the last Census the number of married persons was 26,091, namely, 15,752 males and 10,339 females, as against 19,822 persons in 1871-11,855 males and 7,967 females. The increase therefore was 6,269 or 31.63 per cent. persons, consisting of 3,897 or 32.87 per cent. males and 2,372 or 29.77 per cent. females.

60-70 years.

Between 60 and 70 years there were in 1881 12,608 married persons—8,037 males and 4,571 females, as against 8,216 persons—5,425 males and 2,791 females in 1871, showing an increase of 4,392 or 53.46 per cent. persons, comprising 2,612 or 48.15 per cent. males and 1,780 or 63.77 per cent. females.

70-80 years.

Between 70 and 80 in 1881 the numbers were 3,689 married persons—2,578 males and 1,111 females, as against 2,151 persons in 1871—1,603 males and 548 The increase in the decade was therefore 1,538 or 71.50 per cent. persons— 975 or 60.70 per cent. males and 563 or 102.74 per cent. females.

Αt

At the age of 80 years and upwards the number of married persons in 1881 80 years and was 576—namely, 456 males and 120 females. In 1871 there were 282 persons upwards. married, consisting of 207 males and 75 females. The increase in the decennial period was therefore 294 or 104.25 per cent.—namely, 249 or 120.28 per cent. males and 45 or 60.00 per cent. females.

A careful study of the above figures will be very interesting; they show that up to the age of 25 years the increase on the percentage of married persons is very large; that between the ages of 25 and 40 the increase falls off; and again, from 40 upwards (excepting between 50 and 60) the increase in the percentage rises again in an extraordinary manner.

The following is a summary of the proportion of sexes of the three social summary of classes in the years 1861, 1871, and 1881:-

the proportion of sexes of the unmarried. married, and widowed, in 1861, 1871, and 1881.

		1861.			1871.			1881.	
	Unmarried.	Married.	Widowed.	Unmarried.	Married.	Widowed.	Unmarried.	Married.	Widowed.
Persons	10,000	10,000	10,000	10,000	10,000	10,000	10,000	10,000	10,000
Males	5,844	5,099	4,545	5,725	5,031	4,074	5,727	5,054	3,822
Females	4,156	4,901	5.455	4,275	4,969	5,926	4,273	4,946	6,178

So that there were, in 1861, 7,112 unmarried females to every 10,000 unmarried Of the married, there were 9,611 females to every 10,000 males; and of the widowed there were 12,002 females to every 10,000 males. the unmarried were in the proportion of 7,467 females to every 10,000 males; the married, 9,879 females to every 10,000 males; and the widowed, 14,545 females to every 10,000 males. In 1881, of the unmarried there were 7,461 females to every 10,000 males; of the married, there were 9,786 females to every 10,000 males, and of the widowed, there were 16,164 females to every 10,000 males.

The very large preponderance of widows over widowers is to a great extent Preponderance of accounted for by the fact that a large proportion of marriages are contracted between widows over men well advanced in years and comparatively young women, and in the course of widowers. nature the husbands in such cases are necessarily the first to pass away and leave their widows behind.

Referring to the returns for 1881, we find that of the unmarried, numbering Returns for parsons 208 612 were under the are of 15 more and 1906 100 more 15 more and 1881— 540,810 persons, 298,612 were under the age of 15 years, and 206,198 were 15 years unmarried. and upwards.

Of the 298,612 persons under 15 years of age, 151,117 or 50 63 per cent. were Proportion of males, and 147,495 or 49.37 per cent. females. Of the 206,198 persons aged 15 years sexes. and upwards, 137,992 or 66 92 per cent. were males, and 68,206 or 33 08 per cent. were females. Under the age of 15 years there were 9,760 unmarried females to every 10,000 unmarried males; above that age, there were only 4,943 unmarried females to every 10,000 unmarried males.

In 1871 there were 9,714 unmarried females to every 10,000 unmarried males under 15 years of age, and above that age 4,690 unmarried females to every 10,000 unmarried males, by which it will be seen that there has been some slight improvement during the decade towards the equalization of the sexes, namely, by  $46 \text{ in } \bar{10,000}$ under the age of 15, and by 253 in 10,000 above that age.

Deducting the males under 20 years of age and the females under 15, we have Backelors and in New South Wales 100,005 bachelors and 68,206 spinsters, or a proportion of 6,820 spinsters. spinsters to every 10,000 bachelors.

In 1871 the numbers of bachelors and spinsters of the above ages were respectively 64,620 and 39,955, or a proportion of 6,183 spinsters to every 10,000 During the decennial period the improvement towards the equalization of sexes was 637 spinsters in every 10,000.

42-E

XXXIV

Taking the unmarried, we find that the proportion of females to males decreases with age, as will be seen by the following:—

```
15 years there are 976 spinsters to every 1,000 bachelors.
  \mathbf{U}\mathbf{n}\mathbf{d}\mathbf{e}\mathbf{r}
Between
             15 and 20
                                          931
                                          752
             21
                                          561
                   ,,
                       30
              25
                                          313
                   "
     "
             30
                       35
                                          231
                   ,,
              35
                                          201
                       40
     25
                   ,,
              40
                       50
                                          116
                   ,,
     ,,
              50
                       60
                                           91
                   زر
     ,,
             60
                                          106
                   ,,
              70
                       80
                                          102
        70 ,, 80 ,,
At 80 and upwards,,
                                                     ,,
                                           95
```

Husbands and

Of the married, there were in 1881 218,044 persons aged 15 years and upwards, and 8 only under 15 years of age. Of the former number, 110,218 were males and 107,834 were females. Between 15 and 20 years there were 127 married males and 2,130 married females. At the age 20-21 there were 281 married males and 19,902 married females. Above that age the proportion of married females to married males goes on decreasing, as is shown by the following:—

```
20 and
                21 years of age there are 6,769
                                                      wives to every 1,000 husbands.
      21
                                              2,454
      25
                30
                                              1.290
            ,,
      30
                35
                                              1.044
            ,,
                                                905
      35
                40
;,
            ,,
                               ,,
                                                           ,,,
      40
                                                778
                50
,,
            ,,
      50
                                                650
                60
زز
            ,;
                               55
                                                           35
      60
                70
                                                569
                                                           "
                 80
                                                431
  At 80 years and upwards
                                                263
```

Widowers and widows.

Of the widowed there are 18 females returned between the ages of 15 and 20 years.

The following shows the proportion of widows to widowers from 20 years upwards, by which it will be seen that such proportion decreases with age.

```
Thus, between 20 and 21 the proportion is 7,667 widows to 1,000 widowers.
                        25
                                                2,300
               25
                        30
                                                1,960
               30
                        35
                                                1.995
               35
                        40
                    ,,
                        50
                                                1,787
               40
               50
                        60
                                                 1.658
                    ;;
                        70
                                                1.614
               60
               70
                        80
                                                1.263
              80 years and upwards
                                                  953
```

Taking the two decennial periods 1861-71 and 1871-81, the comparative differences of the unmarried and married at various ages are not of sufficient significance to call for special comment; but of the widowed the proportions in the two periods vary so greatly that it will be interesting to compare the figures for 1871 given below with those for 1881.

In 1871 the proportion of widows and widowers

```
between 20 and 21 years
                                  7,000 widows to 1,000 widowers
                            was
                  25
                                  5,217
         21
         25
                  30
                                  3,399
              ,,
                              ,,
                                              53
         30
                                  2,214
                  35
                              ,,
                                              "
         35
                                  1,950
                  40
                                              "
                              ,,
                                  1.696
         40
                  50
              "
                              "
         50
                  60
                                  1.494
                                              ;;
  55
                        ,,
                              ,,
         60
                  70
                                  1,145
                        ;;
                                             ,,
                              'n
                                                         ;,
                                    928
         70
                  80
                                              ؤؤ
                              ,,
80 years and upwards
                                    903
```

By which it will be seen that between the ages of 20 and 21 there were 667 less widows to every 1,000 widowers in 1871 than in 1881.

Between 21 and 25 there were 2,917 more widows to every 1,000 widowers in 1871 than in 1881.

Between

Between 25 and 30 there were 1,439 more widows to every 1,000 widowers in 1871 than in 1881.

Between 30 and 35 there were 216 more 141 50 91 less " 50 60 164 " 60 70 469 70 80 335 and at 80 and upwards

widows to every 1,000 widowers in 1871 than in 1881.

Thus it will be seen that the proportion of widows to widowers up to the age of 40 years was much greater in 1871 than in 1881, and that above that age the proportion was less.

These figures prove, as preceding ones have done, that females as a rule marry at a much younger age than males, and become widowed much earlier in life.

Having analyzed and compared the social and conjugal condition of the social distripeople in the two decennial periods 1861-71 and 1871-81, we find that the whole bution of the nonulation in population of the Colony in 1881 was therefore distributed as follows:-

	Persons.	Males.	Females.
Total population	751,468	411,149	340,319
Unmarried Under 15	298,612 37,9 <sup>8</sup> 7	151,117	147,495
Married Widowed Unspecified	218,052	100,005 110,218 9,938 1,884	68,206 107,834 16,064

The annexed table shows in every 10,000 the proportional number of unmarried, married, and widowed of each sex at different periods of age.

Return showing in every 10,000 the proportional number of the unmarried, married, and widowed, at different periods of age, at the Census of 1881:

		Persons.			Males.		Females.				
	Unmarried.	Married.	Widowed.	Unmarried.	Married.	Widowed.	Unmarried.	Married.	Widowed.		
Under 15 15 to 20 20 to 21 21 to 25 30 to 35 35 to 40 40 to 50 50 to 60 60 to 70 70 to 80 80 and upwards	10,000 9,699 8,521 6,863 4,400 2,931 2,282 2,069 1,824 1,530 1,430	298 1,461 3,002 5,475 6,813 7,328 7,156 6,643 5,725 4,568	3 18 45 125 256 390 775 1,533 2,745 4,002	10,000 9,966 9,624 8,333 5,794 4,105 3,228 3,010 2,671 2,275 2,073	34 372 1,642 4,133 5,748 6,536 6,538 6,408 6,000 5,101	4 25 73 147 236 452 921 1,725 2,826	10,000 9,427 7,394 5,102 2,486 1,311 928 562 409 373 354	568 2,575 4,830 7,318 8,283 8,462 8,145 7,036 5,366 3,678	5 31 68 196 406 610 1,293 2,555 4,327 5,968		

Tables numbers 53 and 54 give at three periods of age the number and per-Unmarried, centage of the unmarried, married, and widowed, in Sydney and suburbs, in towns married, and widowed, in and villages, and in the rural parts of the Colony. In Sydney and suburbs there the urban and were, in 1881, 142,499 persons of all ages or 63.56 per cent. unmarried, 70,917 or the Colony. 31.63 per cent. married, and 10,140 or 4.52 per cent. widowed. In the towns and villages there were 145,620 or 68:56 per cent. unmarried, 59,558 or 28.04 per cent. married, and 6,454 or 3.04 per cent. widowed, making a total of the urban population of 288,119 persons or 66.06 per cent. unmarried, 130,475 or 29.84 per cent. married, and 16,594 or 3.78 per cent. widowed. In the rural parts of the Colony there were 216,691 or 68.83 per cent. unmarried, 87,577 or 27.81 per cent. married, and 9,408 or 2.99 per cent. widowed.

In 1871, of the urban population 64.15 per cent. were unmarried, 31.60 per cent. married, and 4.09 per cent. widowed. Of the rural population, 68.74 per cent. were unmarried, 28:48 per cent. married, and 2:57 per cent. widowed.

XXXVI

By the foregoing figures it is shown that during the decennial period the unmarried had increased in the urban parts of the Colony by 1.91 per cent., while the married had decreased by 1.76 per cent., and the widowed by 0.31 per cent. The percentages in the rural parts remained very steady, the only difference being an increase of 0.09 per cent. in the unmarried, a decrease of 0.67 per cent. in the married, and an increase of 0.42 per cent. in the widowed portion of the population.

Of the male population in the urban parts of the Colony, in 1881, 158,205 or 69.08 per cent. were unmarried, 64,191 or 28.05 per cent. were married, and 5,526 or 2.41 per cent. were widowers. In the country parts, 130,904 or 71.85 per cent. were unmarried, 46,027 or 25.26 per cent. were married, and 4,412 or 2.42 per cent. were widowers. In 1871 the percentages in the urban parts were 66.35 per cent. unmarried, 30.78 per cent. married, and 2.61 per cent. widowed. In the rural parts, 72.29 per cent. were unmarried, 25.13 per cent. married, and 2.33 per cent. widowed; so that in the towns the unmarried increased by 2.63 per cent., while the married decreased by 2.73 per cent., and the widowed by 0.20 per cent. -In the country, the unmarried had decreased by 0.44 per cent., the married had increased by 0.13 per cent., and the widowed by 0.09 per cent.

Of the female population, in 1881, in the towns, &c., 129,914 or 62.66 per cent. were unmarried, 66,284 or 31.92 per cent. married, and 11,068 or 5.23 per cent. widows. In the country, 85,787 or 64.67 per cent. were unmarried, 41,550 or 31.32 per cent. married, and 4,996 or 3.76 per cent. widows. In 1871, in the urban parts, 61.92 per cent. were unmarried, 32.42 per cent. married, and 5.60 per cent. widows. In the country, 63.78 per cent. were unmarried, 33.15 per cent. married, and 2.91 per cent. widows; by which it will be seen that in the urban parts of the Colony the percentage of the female population had increased by 0.74 per cent. in the unmarried, and decreased by 0.50 per cent. in the married, and 0.37 in the widows. In the country, the unmarried had increased by 0.89 per cent., the married decreased by 1.83 per cent., and the widows were increased by 0.85 per cent.

#### OCCUPATIONS.

In the compilation of that portion of the returns which has reference to the occupations of the people considerable difficulty was encountered.

Instructions to enumérators.

The greatest care was taken that the instructions issued to the enumerators should be most clear and explicit (see Appendices F and G), and the explanations printed on the Householders' Schedules were so plain that it was hoped the returns would be as nearly perfect as possible. Notwithstanding these facts, it was found on tabulating the "Occupation Forms" that the instructions issued to the enumerators had in some cases been utterly ignored, and it was with the greatest difficulty that the Schedules were reduced to anything like order. I am happy to state, however, that the majority of the enumerators were most painstaking in their work, and reduced the labour of tabulating—so far as their returns were concerned—to a minimum.

Persons following two or more occupations.

As pointed out in my Report on the Census returns of 1871, it was only possible to indicate one occupation to each individual, although some persons followed two and sometimes several occupations. For instance, a merchant might at the same time be a grazier and a land proprietor; an innkeeper might also be a storekeeper and a farmer—in fact, numerous individuals follow more than one occupation at different times of the year; and it was therefore determined to overcome the difficulty by enumerating only the principal occupation of each person followed on the day upon which the Census was taken, namely, on the 3rd April, 1881. This plan will at least sufficiently illustrate the various pursuits of the people, and enable us to compare the results with those of the previous Census taken in 1871.

Difficulties in the subdivision of labour. Considerable difficulty was experienced by the tabulators in determining from the schedules whether a person was a master or a servant, in the absence of the necessary information being given, and they had in many instances to be guided in their opinion by the surrounding circumstances; but I have every reason to believe that the tabulation was more than ordinarily accurate, considering the arduous task it was to subdivide the labour. These remarks apply more particularly to the trading and agricultural classes.

• Again,

Again, in the cases of publicans, innkeepers, and the keepers of houses of entertainment, it was often found difficult to determine who was the employer and who the employed; it was therefore necessary to class them all under the head of "Employed in the production and distribution of food, drink, &c.'

In 1871, the classification of labour amongst females was somewhat different Alteration in to that which was adopted at the last Census. In the former period, all females who certain classifications. were not clearly stated to be in any of the trades or other occupations, and whether employed in house-work or not, were classed under one head of "Domestic Duties"; while hired domestic servants were classed under the head of "Unskilled Labour." In the present returns, in Class V, "Domestic," there are, as in 1871, three sub-classes, but in sub-class 1 there are four sections. No. 1 includes all persons engaged in "Domestic Duties"; No. 2, "Hired Domestic Servants"; No. 3, "Infants and Children not attending School"; and No. 4, "Midwives, Nurses," &c.

It was intended to have extended the information respecting the occupations occupation at of the people by giving the number of persons of each sex in every occupation at different periods of age; but the calamitous fire at the Garden Palace rendered it impossible to carry this project into effect, as the whole of the papers bearing upon this subject—with the exception of those which were already in the hands of the Government Printer, were destroyed. But considering the means at the disposal of the Compiler, and the pains that have been taken to make the returns as perfect as possible, I feel certain, notwithstanding the loss alluded to, that the results show a very marked improvement upon former returns on the same subject.

The population has been divided into fourteen classes—one more than in 1871, Classification the addition being the number of persons out of employment. In previous Census of population. years the number of the unemployed was not given, so that it would appear according to the returns that every individual of the community was engaged in some occupation or other. Of course this could not be correct, and it was therefore considered imperative at the last Census to show how many persons there were who were not earning a livelihood by legitimate means.

Each class is distinguished by the character of its occupations, and is further divided into sub-classes, and the sub-classes again into sections, embracing the most important branches coming under each class.

The following is a brief summary of the results obtained in each of the principal classes:-

Class I, "Learned and Educated Professions," includes sub-class 1, "The Learned and Clergy," sub-class 2, "The Law," sub-class 3, "The Medical Profession," and sub-class 4, "Other Educated Professions." The whole class numbers 10,184 persons, 6,571 males and 3,613 females, and comprises 1.36 per cent. of the total population.

Sub-class 1, "Clergy," numbered 725 males; sub-class 2, "The Law," numbered 920 males; sub-class 3, "Medical," numbered 1,049 males; and sub-class 4, including literature, fine arts, sciences, &c., numbered 3,877 males and 3,613 females.

Class II, "Government Service," has three sub-classes. Sub-class 1, "Civil Government Officers and Subordinates"; sub-class 2, "Police"; and sub-class 3, "Permanent Service. Military Force." In the first sub-class there are 3,962 males and 266 females; in the second, 1,258 males; and in the third, 301 males, making a total of 5,787 persons, 5,521 males and 266 females, or about 0.77 per cent. of the population.

As in 1871, by including in this class all persons employed by the Government, whether lawyers, surveyors, engineers, or skilled workers, the numbers of the corresponding classes in which they would otherwise have been classified are correspondingly weakened; but this classification has the advantage of showing the strength of the whole Public Service.

Class III, "Commercial," embraces the whole of that part of the population Commercial engaged in commercial and trading pursuits. Sub-class 1 comprises bankers and merchants, and persons engaged in the higher branches of commerce. Sub-class 2 includes general dealers, shop- and store-keepers; and sub-class 3 embraces all hired Of the first sub-class there are 4,391 assistants, clerks, shopmen, shopwomen, &c. males, of the second there are 6,508 males and 2,267 females, and of the third sub-class there are 8,722 males and 1,013 females, making a total of 22,901 persons—19,621 males and 3,280 females, or 3.05 per cent. of the total population.

XXXVIII

Personal offices.

Class IV, "Personal Offices." Under this head are included all persons engaged in producing and distributing refreshment in the shape of food, drink, and accommodation. The numbers are 12,882 males and 1,638 females; in all 14,520 persons, or about 1.93 per cent. of the total population.

Domestic.

Land.

Class V "Domestic." This class is by far the largest of the series, and includes all persons engaged in household duties, infants and children not attending school and not otherwise employed, domestic servants, as well as persons of inde-It also includes children under tuition, whether at school or at pendent means. their own homes. There are three sub-classes, the first of which is divided into four sections: No. 1, persons engaged in domestic duties; No. 2, hired domestic servants; No. 3, infants and children not attending school; and No. 4, nurses, midwives, &c. 1871 hired domestic servants were not included in this class, but were placed amongst the unskilled labour class. Sub-class 2 is comprised of persons of independent means, and sub-class 3 embraces children under tuition at home or at school. Taking sub-class 1, section 1, we have 1,316 males and 149,265 females engaged in domestic duties, making a total of 150,581 persons, or 20.03 per cent. of the total population; of section 2, hired domestic servants, there were 33,238 persons, 9,476 males and 23,762 females, or about 4.42 per cent. of the population; of section 3, infants and children not attending school, there were 62,237 males and 61,291 females, numbering 123,528 persons, or 16.43 per cent. of the population; section 4, "Nurses, &c.," numbers 675 females, or about 0.09 per cent. Sub-class 1 therefore, represents an aggregate of 308,022 persons, 73,029 males and 234,993 females, or 40.97 per cent. of the total population. In sub-class 2, "Persons of Independent Means," there were 3,044 males and 2,250 females, making 5,294 persons, or about 0.70 per cent. of the population. Of sub-class 3, "Children under Tuition," there were of section 1, scholars at home 19,792 persons, 8,910 males and 10,882 females, Of section 2, "Children at School," there were 135,093, 68,911 or 2.63 per cent. males and 66,182 females, or 17.98 per cent. of the population. The total number of persons in this class was therefore 468,201, namely, 153,894 males and 314,307 females, comprising 62.30 per cent. of the total population.

Class VI, "Land," includes all persons engaged in pastoral, agricultural, or horticultural pursuits.

In this class there are five sub-classes, and each sub-class is divided into three or more sections.

The first sub-class, "Agricultural," includes all persons engaged in farming pursuits, namely, section 1, freehold proprietors; section 2, leasehold proprietors and tenant farmers; section 3, persons assisting, not being hired servants; and section 4, hired farm servants. The return shows of section 1, 5,795 persons, 5,549 males and 246 females, or 0.77 per cent. of the population; of section 2, 21,893 persons, 21,312 males and 581 females, or 2.91 per cent.; of section 3, 17,330 persons, 16,746 males and 584 females, or 2.31 per cent.; and of section 4, 9,468 persons, 9,394 males and 74 females, or 1.26 per cent. of the population. The first sub-class, "Agriculture," therefore, numbers 54,486 persons, namely, 53,001 males and 1,485 females, and represents 7.25 per cent. of the total population.

The second sub-class, "Pastoral," is divided into two parts, namely, "Sheep" and "Cattle and Horses," and each part is subdivided into four sections. "Sheep," section 1 includes freeholders; section 2, leaseholders; section 3, persons assisting, not being hired servants; and section 4, boundary-riders, shepherds, hutkeepers, &c. Of the first section there were 581 persons, 553 males and 28 females, or 0.08 per cent.; of section 2, 2,598 persons, 2,494 males and 104 females, or 0.35 per cent.; of section 3, 2,596 persons, 2,572 males and 24 females, or 0.35 per cent.; and of section 4, 8,781 persons, 8,623 males and 158 females, or 1.17 per cent. The total number of persons therefore engaged in sheep-farming was 14,556, comprising 14,242 males and 314 females, or 1.94 per cent. of the total population. and horses" there were ninety-five persons freeholders, eighty-nine males and six females; of leaseholders there were 313 persons, 304 males and nine females; of persons not being hired servants there were 264 persons, 261 males and three females; of stockmen, hired servants, &c., there were 1,882 persons, 1,829 males and fifty-three females, making a total of this division of pastoral occupations of 2,554 persons, 2,483 males and seventy-one females, or 0.34 per cent. of the population. The total number of persons therefore engaged in pastoral pursuits was 17,110, namely, 16,725 males and 385 females, or 2.28 per cent. of the total population.

The third sub-class, "Horticultural," includes gardeners, florists, nurserymen, &c., and is divided into three sections, namely, 1, freeholders; 2, leaseholders and tenants; and 3, hired labourers, gardeners, &c. Of section 1, there were 165 persons, 162 males and three females; of section 2, there were 1,780 persons, 1,764 males and sixteen females; and of section three, there were 2,875 persons, 2,872 males and three females, making a total in this sub-class of 4,820 persons, 4,798 males and twenty-two females, or 0.68 per cent. of the total population.

The fourth sub-class, "Wine-growing," includes eleven freeholders, nine males and 2 females; 111 leaseholders and tenants, 108 males and three females, and 134 vine-dressers, &c., 130 males and four females, making a total in this sub-class of 256 persons, 247 males and nine females, or 0.03 per cent. of the total population.

The fifth and last sub-class includes all persons engaged in sugar-growing. There were thirteen freeholders, males, forty leaseholders, also males, and sixty-seven persons engaged as hired labourers, &c. on the sugar plantations, namely, sixty-three males and four females, making a total in this sub-class of 120 persons, 116 males

and four females, or about 0.02 per cent. of the population.

The total number of persons therefore in this class "Land" was 76,792, namely, 74,887 males and 1,905 females, and comprises 10.22 per cent. of the total popula-

Class VII, "Mining." Of this class 10,723 males, or 143 per cent. of the Mining. population, were engaged in gold-mining; 3,463, or 0.46 per cent., were mining for copper, tin, and the inferior metals; and 3,523, or 0.47 per cent., were coal-miners. The total number, therefore, engaged in mining pursuits was 17,709 persons, all males, or 2.36 per cent. of the population.

Class VIII, "Skilled Workers and Artificers." This class is divided into Skilled six sub-classes, and each sub-class into two sections, "Masters" and "Workmen and Apprentices." Sub-class 1 includes all persons engaged in the superior arts, watchmakers, jewellers, opticians, musical instrument makers, lithographers, photographers, printers, &c.; sub-class 2, workers in metals, blacksmiths, whitesmiths, &c.; sub-class 3, workers in wood, boat-builders, cabinet-makers, carpenters, joiners, shipwrights, wheelwrights, &c.; sub-class 4, "Workers in Stone and Earth": builders, bricklayers, brickmakers, masons, plasterers, potters, &c.; sub-class 5, "Workers in Leather and Skins": bootmakers, curriers, saddle and harness makers, tanners, &c., and sub-class 6—bookbinders, shirtmakers, tailors, hairdressers, dressmakers, milliners, needlewomen, upholsterers, &c.

Of the first sub-class all are males, and comprise 400 masters and 2,187 hired workmen and apprentices. Total, 2,587, or 0.34 per cent. of the population.

Of the second sub-class, also, all are males; 1,284 masters, and 8,054 hired Total, 9,338, or 1.24 per cent. of the population.

Of the third sub-class there are 1,260 masters, and 9,496 hired workmen and Total, 10,755, or 1.43 per cent. of the population.

Of the fourth sub-class there are 1,500 masters or employers, and 6,275 hired workmen, &c. Total, 7,775, or 1.04 per cent. of the population.

Of the fifth sub-class there are 1,112 masters, and 4,983 hired workmen, &c. Total, 6,095, or 0.81 per cent. of the population.

Of the sixth sub-class there are 1,267 male employers and 12,763 persons, 5,133 males and 7,630 females, hired workmen and workwomen, making a total of 14,030 persons, or 1.86 per cent. of the total population.

The number of persons therefore belonging to the skilled workers and artificers class is 50,580, namely, 42,950 males and 7,630 females, or 6.73 per cent. of the total population.

Class IX, "Unskilled labour," all males, comprises well-sinkers, labourers, Unskilled stone-breakers, scavengers, &c., and numbers 38,994 persons, or about 5.19 per cent. of the total population.

Class X, "Seafaring," all males, is divided into four sub-classes :-1. Masters, Seafaring. officers, pilots, &c.; 2. Seamen of H.M. Navy; 3. Seamen, &c., mercantile marine; and 4, ballastmen, divers, lightermen, &c. Of the first there are 837; second, 1,009; third, 3,441; and fourth, 214; making a total of 5,501, or 0.73 per cent. of the total population.

that each class

bears to the. total popula-tion, males

and females,

separately.

Class XI, "Persons in Asylums, Gaols, &c.," includes all persons receiving public support gratuitously. Of this class there are 4,926 persons, namely, 4,036 males and 890 females, or 0.65 per cent. of the whole population.

Class XII, "Miscellaneous Occupations," take in persons engaged in such avocations as do not properly belong to any other class, such as cabmen, carmen, draymen, &c. (not being hired servants), actors, street musicians, &c. There are in this class 17,610 males and 2,170 females, making 19,780 persons, or 2.63 per cent. of the total population.

Class XIII, "Occupations not stated," includes that part of the population whose occupations were omitted to be stated in the householders' schedules, and numbers 2,934 males and 2,846 females—5,780 persons, or 0.76 per cent. of the

population.

Class XIV, "Unemployed," is made up of those who were absolutely out of employment when the Census was taken. Of these there were 340 domestic servants (25 males and 315 females), or 0.05 per cent. of the population, and 9,473 artisans, miners, seamen, labourers, needlewomen, vagrants, &c., namely, 8,014 males and 1,774 females, or 1.25 per cent.; making a total of this class of 9,813 persons, or 1.30 per cent. of the population.

Taking the sexes separately, the proportion in which each class stands to the

population is, for the males :-

In every 10,000 males. Learned and educated professions Government Service ... ... 134 Commercial ... 477 . . . ... ... Personal offices 313 ... Domestic 3,743 (Agricultural ... 1,289 Land ...... | Pastoral ... | Horticultural 406 117 Wine-growing ... Sugar-growing 3 1,821 (In gold ... In other metals 261 ... Mining ..... ... In coal 86 431 Skilled workers and artificers 1.045 Unskilled labour ... ... 949 ... ... Seafaring 134 Persons in Asylums and Gaols, &c. 98 ... Miscellaneous occupations ... ... 428 . . . . Occupations not stated ... 71 . ... Unemployed And for the females:-In every 10,000 females. Learned and educated professions
Government Service ... ... ••• Commercial ... 96 Personal offices 48 ...

Domestic ... .... 9,236 ... ... 224 Skilled workwomen, needlewomen, &c. ... Persons in Asylums and Gaols, &c. ...

Miscellaneous occupations ... ... Miscellaneous occupations ... ... 64 Occupations not stated 84 Unemployed ... 52

And the relative proportion that the numbers of each sex bear to one another im each of the fourteen classes is as follows:—

To every 10,000 males

						TO 6	very 10	,,,,,,,,,,,,,,,,,,,,,,,,,,,,,,,,,,,,,,,	maies.	*
Learned and edu	cated	profess	ions						5,498	females.
Government Ser	vice	• • • •		•••			•••		<b>482</b>	<b>&gt;)</b>
Commercial	,					•••			1,672	٠ ,,
Personal offices				••••	,				1,271	,,
Domestic								• • • • •	20,424	"
${f Land} \qquad \dots$								•••	254	,,
Skilled workers (	(needle	women	, &c.)				•••		1,776	,,
Persons in Asylu	ims an	d Gaol	s, &c.	•••					2,205	
Miscellaneous oc	cupati	ons'	•••				•••		1,232	. 11
*Occupations no	t state	d	•••					•••	9,700	,,
Unemployed		•••		. • • •		•••		•••	2,207	"

<sup>\*</sup> In 1871 the number of females to every 10,000 males whose occupations were not stated was put down as 53. The vast difference is accounted for by the fact that in most instances the females whose occupations were not specified were classed as performing "domestic duties" in 1871. This course was not followed at the last Census.

The classification adopted in 1881 is substantially the same as that of 1871, Comparison but the arrangement of the details would have been of a much more comprehensive with Census of character had not the fire at the Garden Palace destroyed the result of the Compiler's labours in this direction. A very fair comparison of the two periods however is made, which was not possible in 1871 in consequence of the alteration in the mode of classification from that adopted in 1861.

Table 55 shows the progress of the various occupations during the last

decennial period.

The clergy increased by 220 persons or 43.56 per cent. of their number. In 1871 they had increased by 54.43 per cent. during the previous ten years, so that the rate of increase in the last decade has been 10.87 per cent. less than in the former decennial period.

The legal and judicial body increased by 331 persons, or 56.03 per cent. of their number; the increase in 1871 was 36.34 per cent., so that the number of persons engaged in "the law" had increased at the rate of 19.69 per cent. more than

in the previous decade.

The medical profession showed a very large advance on the previous decade, the addition being 405, or 62.88 per cent. of their number, as against 21.60 per cent. in 1871, making a difference in favour of the last decennial period of no less than 41.28 per cent.

In literature, science, and arts, the progress has been very marked, the addition being 3,367 persons, or 81.64 per cent.; namely, 1,664 males, or 75.42 per cent., and 1,703 females, or 89.16 per cent. of their numbers. The increase in the decade ending 1871 was large, being 59.56 per cent., but the rate in the last decennial period was greater than the former by no less than 22.08 per cent.

To the Government Service there is an addition of 2,014 persons, or 58.00 per cent. of their number, namely, 1,913 males, or 57.79 per cent., and 101 females, or 61.21 per cent. In 1871 the increase was 52.01 per cent., so that the Government Service was augmented at the rate of 5.99 per cent. greater than during the previous decade.

In addition to the above, there are 301 males belonging to the Permanent Military Force, which did not exist in 1871.

Trade and Commerce have made rapid strides during the period 1871-81, the addition being 11,363 persons, or 98.48 per cent. of their number. The males had increased by 9,343, or 90.89 per cent., and the females by 2,020, or 160.32 per cent. The increase during the previous decennial period was comparatively small, being only 36.38 per cent., so that the rate of increase was 62.10 per cent. greater in the last decade than in the former.

Production and distribution of food and drink, &c.—The increase of persons engaged in this class was 6,040, or 71:23 per cent. of their number, namely, 5,355 males, or 71:13 per cent., and 685 females, or 71:88 per cent. In 1871 the increase was only 15:34 per cent., so that the rate at which this class of persons had increased was 55:89 per cent. greater in 1881 than in 1871.

Land.—In collecting the Census amongst the agriculturists an attempt was made to distinguish between absolute freeholders of the land they tilled and tenant farmers; but the result was by no means satisfactory, inasmuch as there appeared to be a general disinclination on the part of conditional purchasers to state whether the balance of their purchase money had been paid or not. In all instances in which it was ascertained that such was the case they were included amongst "freeholders"; but in all other cases they were classed amongst "tenant farmers." This classification, therefore, was in some respects a failure, as conditional purchasers have generally been considered as freeholders, whether the balance of their purchase money had been paid or not. In comparing the results of the Census of 1881 with those of the previous Census, the total number of farmers can consequently only be dealt with. The increase of farm proprietors and tenants during the decade was 6,498 males, or 31.91 per cent. of their number, and 196 females, or 31.06 per cent., making a total increase of 6,694 persons, or 32.56 per cent. of their numbers. Of persons employed on farms, not being hired servants, there was an increase of 3,269 males, or 24.25 per cent., and 96 females, or 19.67 per cent., total, 3,365 persons, or 24.10 per cent. of their number. Of hired farm servants

the increase was 765 males, or 8.86 per cent.; but there was a decrease of 143 in the females, which made a total increase of 622 persons, or 7.03 per cent. of their number. In carefully considering the above figures, we are brought to the conclusion that the addition to the farming class is principally amongst those of small holdings, and that the tillage of the land is mainly carried on by the owner himself and the members of his family, as the increase of the labouring class of farming men is in no way commensurate with the increase of proprietors. The total increase of persons of all classes—employers and employed—engaged in agricultural pursuits in the decade was 10,681, or 24.38 per cent. of their number, as against an increase in the previous decennial period of 6,437 persons, or 17.23 per cent., thus showing an addition in favour of the last decade of 7.15 per cent. as compared with the previous one.

Pastoral.—The increase in the number of sheep-farmers has been very large, and may in a great measure be accounted for by the fact that many conditional purchasers have turned their attention to sheep-farming in preference to agriculture. The increase is 1,805 males, or 145·33 per cent., and 71 females, or 116·39 per cent., making a total of 1,876 persons, or 143·97 per cent. of their number. Of persons engaged in this pursuit, not being hired servants, there is an increase of 1,121 males, or 77·25 per cent., and 4 females, or 20·00 per cent., making a total of 1,125 persons, or 76·48 per cent. of their number. Of boundary riders, shepherds, hut-keepers, &c., the numbers have considerably fallen off, there being an actual decrease of 1,582 males, or 15·50 per cent., and of 365 females, or 69·60 per cent., making a total decrease of 1,947 persons, or 18·15 per cent. of their number. This falling off is accounted for by the fact that considerable improvements have been made in pastoral properties in the shape of fencing, &c., which has rendered the employment of shepherds unnecessary to a very large extent as compared with former years, and this fencing has been erected principally on freehold properties, which have accumulated largely during the last decade. It is attributable also to the fact that in the case of small holders the duties of the shepherds, &c., are performed by members of the family.

Of stockholders in horses and cattle the number has diminished by 234 persons, or 36.45 per cent. of their number, namely, males by 195, or 33.16 per cent., and females by 39, or 72.22 per cent. This falling off, however, is more apparent than real, inasmuch as many of those who in 1871 were principally engaged in the breeding of cattle and horses have, during the decade, turned their attention to sheep-farming, which has become the more important occupation of the two, and they have been returned among the "sheep-farmers" without having relinquished their interest in raising cattle. The result, however, points to the fact that wool-growing is more profitable than cattle-breeding. Of persons engaged with stockholders, not being hired servants there is also a proportionate decrease of 115 males and 4 females; 119 persons, or 31.07 per cent. of their number. Hired stockmen and servants have also fallen off by 1,426 persons, or 43.11 per cent. of their number.

There was therefore a falling off in the number of persons engaged in grazing—masters and servants—of 725, or 4.06 per cent., as against an increase in the previous decennial period of 3,328 persons, or 22.94 per cent.

Horticultural.—The increase to the number of gardeners, nurserymen, florists, and persons engaged in horticulture, has been very great during the decade, the addition to the number of persons so engaged in 1871 being 1,062, or no less than 120:56 per cent. Of males the increase was 1,056, or 121:38 per cent., and of females 6, or 46:15 per cent. of their numbers. Of persons hired as assistants in this industry there was an increase of 774, or 36:84 per cent. of their number.

In wine-growing, also, the progress has been marked, the number of persons owning vineyards having increased by 48 or 64 86 per cent.

In sugar-growing the increase has been by 23 owners of sugar plantations, or 76.66 per cent. of their number, while of hired persons engaged in the cultivation of the cane there was an increase of 38 persons, or 131.03 per cent.

The total increase, therefore, of persons employed in the various industries connected with the land is 11,863, or 18.28 per cent. of their number; the males increased by 11,985, or 19.05 per cent., and the females decreased by 122, or 6.40 per cent.

Mining.—

Mining.—There has been a great falling off in the number of gold-miners during the decade, the decrease being 5,538, or about 34.06 per cent. of their number.

Miners in the inferior metals, copper, tin, &c., have, however, largely increased, the addition being 3,345 persons, or no less than 2,834.75 per cent. of their number. Coal-mining has also progressed in a marked manner, the increase in the number of miners being 1,373, or 63.86 per cent.

There is, therefore, a decrease in the total number of miners of all kinds of 820, or 4.63 per cent. of their number, while the decrease in the previous decade was by 2,853 persons, or 13.34 per cent. of their number.

Skilled Workers.—The increase in the number of skilled workers in the various branches has been very marked during the decade. This fact is a striking proof of the progress of manufacture under the free-trade policy of the Colony.

In the superior arts, including watchmakers, jewellers, lithographers, opticians, photographers, printers, &c., the increase has been 94 employers, or 30.72 per cent., and 1,274 hired workmen and apprentices, or 139.54 per cent. of their number.

Workers in Metals.—Blacksmiths, coppersmiths, cutlers, farriers, locksmiths, shipsmiths, &c., have increased by 465 employers, or 56.77 per cent., and by 4,529 hired workmen and apprentices, or 132.23 per cent. of their number.

Workers in Wood, including boatbuilders, cabinetmakers, carpenters, coopers, joiners, wheelwrights, &c., have increased by 243 employers, or 23.89 per cent., and 4,245 hired workmen and apprentices, or 80.87 per cent. of their number.

Workers in Leather and Skins, including bootmakers, curriers, harness-makers, saddlers, tanners, &c., have only increased by 30 employers, or 2.77 per cent., and by 877 hired workmen and apprentices, or 21.36 per cent. of their number.

Miscellaneous, which includes both males and females, and consists of barbers, hairdressers, shirtmakers, tailors, upholsterers, bookbinders, dressmakers, milliners, &c., have increased by 588 employers, or 86.60 per cent. of their number, and by 2,320 hired workmen and apprentices, or 82.47 per cent. The females had increased by 2,395, or 56.55 per cent. of their number.

Thus it will be seen that the total increase of skilled workers of all classes was, during the decade, 18,939 persons, or 78.88 per cent. of their number, being nearly 30.00 per cent. greater than the rate of increase of the total population.

Unskilled Labour.—Under this head in 1871 hired domestic servants were included, but in the present classification, as has already been pointed out, domestic servants have been classed under the head "domestic." The remainder consists of well-sinkers, labourers, stone-breakers, scavengers, &c., and they have increased by 19,964 persons, or 104.91 per cent. of their number.

Seafaring.—Sub-class 1, including masters, officers, pilots, &c., increased by 149 or 21.66 per cent. Sub-classes 2 and 3, which includes seamen of H.M. Navy and the Mercantile Marine, but which were not separately distinguished in 1871, increased by 860 or 23.96 per cent. of their number, while sub-class 4, ballastmen, lightermen, lumpers, stevedores, &c., decreased by 28 or 13.08 per cent. This apparent falling off may be accounted for by the fact that mere labourers engaged in loading and unloading ships were included amongst the seafaring in 1871, but who are classed amongst the "unskilled" in the present returns. The same reason accounts for the very large increase in unskilled labour as compared with 1871.

The number of persons receiving public support gratuitously, including paupers, lunatics, convicted prisoners, persons awaiting trial, and individuals living in Benevolent Asylums, have increased in the males by 838 or 26·20 per cent., but have decreased in the females by 185 or 17·21 per cent. The general increase, including both sexes, is only 653 or 15·28 per cent. of their number. This is a most satisfactory state of things, and speaks highly for the general prosperity of the Colony, the rate of increase of this class being 33·72 per cent. less than that of the total population of the Colony.

Of persons engaged in miscellaneous occupations not otherwise classified there is an increase of 8,505 or 75.43 per cent. The males *increased* by 8,972 or 102.71 per cent., and the females *decreased* by 467 or 17.71 per cent. of their number. By table No. 55 it would appear that the general increase in this class of persons was

only 27.53 per cent.; but according to a note attached to Table No. 46 in the Census returns of 1871, milliners, dressmakers, &c., were included amongst "Miscellaneous Occupations not otherwise classified," for the sake of comparison with the previous Census of 1861, when all needlewomen were so classed. Such classification was obviously wrong, and therefore needlewomen, dressmakers, milliners, &c., are now returned as "skilled workers," and the calculations in this Report are based upon the corrected figures.

Of persons whose occupations were not given in the householders' schedules there is a very small increase over the like omissions in 1871, namely, 166 or about 2.96 per cent. There was a large decrease in the number of males in this category, but a larger increase in the number of females whose occupations were not stated. The decrease in the former amounted to 1,477 or 50.34 per cent., and the increase in the females to 1,643 or 136.57 per cent. This increase is accounted for by the fact that in 1871, in nearly all cases of females whose occupations were not stated, they were classified as being engaged in "domestic duties"; but at the last Census this plan was not adopted unless there was sufficient evidence in the schedule to justify the assumption that such was their avocation.

In 1871 there was no return of the unemployed, so that no comparison can be made between the two periods in this respect.

As a conclusion to this Report, I have to thank Mr. F. C. Logan and the other portion of the staff employed in tabulating the returns of this Census—which were all unfortunately destroyed in the fire at the Garden Palace—for the efficient manner in which they performed that portion of the work. In Mr. John Byron, the Compiler, I have found a gentleman in every way qualified for the duty entrusted to him. A perusal of this Report, which is entirely his production, will, I feel sure, satisfy the Government that he possesses ability of no mean order in dealing with statistical returns.

I have the honor to be, Sir, Your obedient servant,

EDWARD GRANT WARD.

# SUMMARY TABLES.

No. 1.

Population.—Return showing the Population of New South Wales, and its Increase or Decrease, at different periods between the years 1821 and 1881.

.42							Population.	•				* In	crease or Decr	ease.			-
A		Y	ears.							Numerical.			Centesimal.		Centes	mal Annual A	verage.
						Persons.	Males.	Females.	Persons.	Males.	Females.	Persons.	Males.	Females.	Persons.	Males.	Females.
	1821	•••				29,783	21,693	8,090	•••••			·····				· •••••••	
	1828	•••		•••		36,598	27,611	8,987	6,815	5,918	897	22.88	27.28	11.09	3.26	3.88	1.58
	1833	·				60,861	44,688	16,173	24,263	17,077	7,186	66.29	61.85	79.96	13.26	12:36	15.99
	1836	•••		•••		77,096	55,539	21,557	16,235	10,851	5,384	26 67	24.29	33.29	8.89	8.09	11.09
	1841			••• .,		130,856	87,298	43,558	53,760	31,759	22,001	69.73	57.18	102.06	13.95	11.43	20.41
	1846		•••			189,609	114,769	74,840	58,753	27,471	31,282	44 89	31.47	71.82	8.97	6.29	14.36
	† 1851		•••	•••	•••	187,243	106,229	81,014	2,366 decrease	8,540 decrease	6,174	1·25 decrease	7·44 decrease	8.25	0·25 decrease	1·48 decrease	1.65
	185 <b>6</b>					266,189	147,091	119,098	78,946	40,862	38,084	42·16	38.47	47.01	8.43	7.69	9.40
	‡ 1861			•••		350,860	198,488	152,372	84,671	51,397	33,274	31 81	34.94	27.93	6.36	<b>6</b> ·95	5.58
	1871		•••	•:••		503 <u>,</u> 981	275,551	228,430	153,121	77,063	76,058	43.64	38.82	49.91	4.36	3⋅88	4.99
	1881	•••	•••	•••		751,468	411,149	340,319	247,487	135,598	111,889	49·10	49.20	48 98	4.91	4.92	4.90
							İ	I	j	I		l '	1	1 .	l	l	<u> </u>

<sup>\*</sup> In the columns headed "Increase or Decrease," throughout these tables, the figures should be taken to represent an increase, unless otherwise specified.

† Separation of Port Phillip in 1851.

‡ Separation of Queensland in 1859.

No. 2.

POPULATION.—Return showing the Density of the Population in the several Electoral, Census, or Registry Districts, from the areas furnished by the Surveyor-General, as calculated with the Polar Planimeter.

No.	District.	,	Area in Square Miles.	Population, exclusive of Shipping.	Number of Persons to One Square Mile.
:	Grand Total of the 72	2 Districts	316,320.24	748,241	2.36
1	Albury		238.08	5,715	24.00
2	Argyle		2,570.04	10,365	4.03
3	Balmain		3.22	16,929	5,257.45
4	Balranald	•••	28,577.28	8,135	0.28
5	Bathurst		4.00	7,221	1,805.25
6	Bogan		15,133·18	13,044	0:86
7	Boorowa	:	1,550·08	4,306	2.78
8	Bourke		47,618.30	8,125	0.17
9	Braidwood	·	1,413.12	6,948	4.91
10	Camden		2,273.28	15,723	6.92
11	Canterbury		58.70.	22,434	382·13
12	Carcoar		2,556.16	10,482	4.10
13	The Clarence	•••	839.68	6,752	8.04
14	Central Cumberland		531.90	15,256	28.68
15	Durham		910.24	5,945	6.53
16	Eden :		3,573.76	11,484	3.21
17	Forbes		10,113.28	7,759	0.77
18	The Glebe	·	1.18	10,856	9,200.00
19	Glen Innes		3,801.60	6,900	1.82
20	Gloucester		2,099 52	5,643	2.69
21	Goulburn		13.00	6,839	526.08
22	Grafton		2,165.76	7,744	3.58
23	Grenfell		5,651.20	5,546	0.98
24	Gundagai	••••	1,566.92	6,531	4.17
25	Gunnedah	•••	4,103.68	7,488	1.82
26 `	The Gwydir		11,333·12	5,490	0.48
27	Hartley	•••	2,004.48	8,673	4.33
28	The Hastings and Ma	nning	2,903.04	9,309	3.21
29	The Hawkesbury		1,408 00	8,699	6.18
30	The Hume		4,904.96	9,281	1.89
31	The Hunter	•••	317.92	5,530	17:39
32	The Upper Hunter		4,897.28	11,321	2.31
33	Illawarra		279.04	7,209	25.84
34	Inverell		$2,977 \cdot 28$	7,186	2.41
35	Kiama		209.88	5,735	27:33
36	The Macleay		2,662.40	7,123	2.68
37	East Macquarie		1,227.44	8,187	6.67
38	West Macquarie		448.00	4,641	10.36
39	East Maitland	•••	97.20	4,103	42.21
40	West Maitland	••• •••	2.12	5,703	2,690.09

No. 2—continued.

			210. 2	conveniuea.		
No.	District.	7		Area in Square Miles.	Population, exclusive of Shipping.	No. of Persons to One Square Mile.
41	Molong ·			1,779·20	6,877	3.87
42	Monaro			5,191.18	10,751	2.07
43	Morpeth			84.00	4,944	58.86
44	Mudgee			3,554.56	17,977	5.06
45	The Murray		]	7,428 28	8,908	1.20
46	The Murrumbidgee		]	16,856 30	18,347	1.09
47	The Namoi			11,400.64	5,609	0.49
48	The Nepean			512.00	6,031	11.78
49	Newcastle			31.20	15,596	499.87
50	New England			7,132·16	15,222	2.13
51	Newtown			1.69	15,745	9,316.57
52	Northumberland		,	205.36	14,773	71.94
53	Orange	•••		816.64	9,472	11.60
54	Paddington	•••		12.14	20,220	1,665.57
55	Parramatta	• • •		2.60	8,432	3,243.08
56	Patrick's Plains	• • •		1,175.04	7,021	5.97
57	Queanbeyan	•••		2,263.04	5,459	2.41
58	Redfern			19·18	23,638	1,232.43
59	The Richmond		•••	4,480.00	9,266	2.07
60	Shoalhaven			1,597·44	8,393	5.25
61	St. Leonards	•••		156:34	11,010	70.42
62	East Sydney			1.43	29,263	20,463.63
63	South Sydney	• • •	• • •	1.64	36,612	22,324.39
64	West Sydney			1.19	34,277	28,804.20
65	Tamworth	•••		3,840.00	13,238	3.45
66	Tenterfield			$3,082 \cdot 24$	4,855	1.57
67	Tumut	•••		2,283.53	6,685	2.93
68	Wellington			1,249.28	6,034	4.83
69	Wentworth			$61,927 \cdot 42$	6,149	• 0.10
70	Wollombi			1,966.08	5,334	2.71
71	Yass Plains			2,199 04	7,893	3.59
72	Young	• • • •		2,030.08	11,850	5.84
			,			

No. 3.

Population.—Return showing the Population of the Colony of New South Wales at the Censuses of 1871 and 1881 respectively, and the Increase of the same in the decennial period 1871–1881.

				-		Population.							·	Increase.						
				•			1871.			1881.			Numerical.			Centesimal		Ar	nual Avera	ge.
						Persons.	Males.	Females.	Persons.	Males.	Females.	Persons.	Males.	Females.	Persons.	Males.	Females.	Persons.	Males.	Females.
							,								,					
Sydn	ey		•••	•••	·	*74,423	36,149	38,274	103,379	54,401	48,978	28,956	18,252	10,704	38.90	50.49	27.96	3.89	. 5.05	2.79
Subu	rbs <sup>.</sup>	•••	•••	••• .	•••	60,324	29,148	31,176	120,832	59,527	61,305	60,508	30,379	30,129	100:30	104.22	96.64	10.03	10.42	9.66
Coun	try I	District	s and	Shipping	ġ	369,234	210,254	158,980	527,257	297,221	230,036	158,023	86,967	71,056	42.79	41.36	44.69	4.28	4.13	4-46
,		Totals	ı		•••	503,981	275,551	228,430	751,468	411,149	340,319	247,487	135,598	111,889	49·10	49 20	48.98	4.91	4.92	4.89

<sup>\*</sup> The Shipping, not being included in these numbers for 1871, makes the increase for 1881 appear slightly greater than in the succeeding Table.

No. 4.

POPULATION.—Return showing the Population of the Colony—Sydney, Suburbs, and Country Districts—at the Censuses of 1861, 1871, and 1881 respectively, and the Increase of the same in the two decennial periods 1861–1871 and 1871–1881.

	Population.							_						Increase.													
			•	P	opulation	1.				,		Decenni	al Perio	od 1861	-1871.				l		Decen	nial Per	iod 1871-	-1881.			,
Electorate or Registry District.		1861.	]	•	1871.	1		1881.	   	N	umerical.		Ce	ntesim	al.	Cer Annu	ntesim:	al age.	N	umerical	•	Ce	entesima	1.		ntesim	
,	Persons.	Males.	Females.	Persons.	Males.	Females.	Persons.	Males.	Females.	Persons.	Males.	Females.	Persons.	Males.	Females.	Persons.	Males.	Females.	Persons.	Males.	Females	Persons.	Males.	Females.	Persons.	Mules.	Females.
Total of the Electorates or Registry Districts.	350,860	- 198,488	152,372	503,981	275,551	228,430	751,468	411,149	340,319	153,121	77,063	76,058	43.64	, 38·82	49.91	4.36	3.88	4 <b>°</b> 99	1	1		49.10	49*20	48 <sup>.</sup> 98	4.01	4'92	4·89
or respectively	1					ping—		1		i i									includir	_ 1	ping—						
	1,910	1,842	68 	2,402	2,358	44	3,227	3,159	68	492	516	24 decrease.							825	801							
Sydney	56,840	27,657	29,183	76,159 includin	37,785 g Shipp	38,374 ing and	103,379 Islands	54,401 of Port	48,978 Jackson.	19,319	10,128	9,191	31.10	30.02	31.38	3.15	3.10	3.14	27,220	16,616	10,604	35'74	43 97	27.63	3*57	4.40	2.76
Balmain	3,947	1,868	2,079	6,886	3,191	3,695	16,929	8,506	8,423	2,939	1,323	1,616	74.46	70.82	77'73	7.45	7.08	7.77	10,043	5,315	4,728	145.84	166·56	127.95	14.28	16.65	12.80
Glebe	3,712	1,748	1,964	5,721	2,751	2,970	10,856	5,192 •	5,664	2,009	1,003	1,006	54.12	57:38	21.55	5.41	5'74	5.13	5,135	2,441	2,694	89.75	88.73	90'70	8.97	8.87	9.07
Newtown	4,236	2,004	2,232	6,601	3,144	3,457	15,745	7,713	8,032	2,365 ·	1,140	1,225	55 <sup>.8</sup> 3	56.88	54.88	5.28	5.69	5*49	9,144	4,569	4.575	138.52	145.2	132°34	13.82	14.23	13.53
Redfern	6,701	3,277	3,424	12,621	6,297	6,324	23,637	12,068	11,570	5,920	3,020	2,900	88 <sup>.</sup> 34	92,16	84.69	8.83	9.22	8.47	11,017	5,771	5,246	87.29	91.64	82.95	8.73	9.16	8∙30
Paddington	6,794	3,160	3,634	11,411	5,317	6,094	20,220	9,684	10,536	4,617	2,157	2,460	67.96	68•26	67.69	6.80	6.83	6.77	8,809	4,367	4,442	77'19	82.13	72.89	7.72	8.51	7.29
*Canterbury	8,003	4,025	3,978	11,958	5,899	6,059	22,434	10,865	11,569	3,955	1,874	2,081	49.41	44'14	54 97	4'94	4.41	5.20	10,476	4,966	5,510	87.60	84.18	90.93	8.76	8.42	9.09
St. Leonards	3,453	1,686	1,767	5,126	2,549	2,577	11,010	5,499	5,511	1,673	863	810	48.45	51.18	45.84	4.85	5.15	4.28	5,884	2,950	2,934	114.48	115.43	113.85	11.48	11.22	11.38
†Country Districts	255,264	151,221	104,043	367,498	208,618	158,880	527,257	297,22,1	230,036	112,234	57,397	54,837	43 <sup>.</sup> 65	37.43	52.69	4.36	3'74	5'27	15 <sub>,</sub> 9,759	88,603	71,156	. 43'47	42.47	44.78	4.35	4.5	4.48

<sup>\*</sup> Including Concord and St. George.

<sup>†</sup> The alterations in the boundaries of the Electoral or Registry Districts since 1861 prevent a comparison being drawn for each district separately.

No. 5.

POPULATION.—Return showing the increase of Population of Towns and Villages during the decennial period 1871–1881.

					. I	Population	•		,	
` Electorate or Registry District.	Town or Village.	Се	nsus of 18	71.	Ce	nsus of 18	81.		Increase.	
		Persons.	Males.	Females.	Persons.	Males.	Females.	Persons.	Males.	Females.
Albury	Albury	1,906	996	910	4,040	2,157	1,883	2,134	1,161	973
Argyle	Marulan Teralga	112	54	58	172	97	75	60	43 95	17 66
Balranald	Teraiga Balranald	$\begin{array}{c} 165 \\ 233 \end{array}$	$\begin{array}{c} 84 \\ 137 \end{array}$	81 96	$\frac{326}{646}$	179 359	$\begin{array}{c} 147 \\ 287 \end{array}$	161 413	222	191
	Booligal	120	82	38	145	89	56	25	7	18
D-414	Hay		388	276	2,073	1,218	855	1,409	830	579
Bathurst Bogan	Bathurst	5,030 129	2,611 $84$	2,419 45	$7,221 \\ 472$	*3,657 344	$3,564 \\ 128$	$2,191 \\ 343$	$1,046 \\ 260$	1,145
D08#II	Coonamble	209	115	94	800	461	339	591	346	245
	<u>D</u> ubbo	836	458	378	3,199	1,817	1,382	2,363	1,359	1,004
Burrowa	Warren Burrowa	159	93	66	429	227	202 307	$\begin{array}{c} 270 \\ 207 \end{array}$	134 91	136 116
Burrowa Bourke	Burrowa Bourke	446 318	$\frac{255}{204}$	191 114	653 1,138	346 718	420	820	514	306
Camden	Campbelltown	592	283	309	688	356	332	96	73	23
	Appin	179	87	92	255	130	125	76	43	33
	Moss Vale	$\begin{array}{c c} 134 \\ 291 \end{array}$	71 131	63 160	570 499	$\begin{array}{c} 318 \\ 252 \end{array}$	$\begin{array}{c c} 252 \\ 247 \end{array}$	$\frac{436}{208}$	$\begin{array}{c} 247 \\ 121 \end{array}$	189 87
	Mittagong or Nattai Picton	$\begin{array}{c c} 291 \\ 452 \end{array}$	218	234	499 667	335	332	$\frac{208}{215}$	117	98
	Wilton	121	68	53	275	147	128	154	79	75
	Bowral	133	60-	73	363	161	202	230	101	129
Carcoar	Carcoar	395	202	193	540	251	289	145 598	49 316	96 282
	Blayney Cowra	$\begin{array}{c c} 122 \\ 265 \end{array}$	65 150	57 115	$720 \\ 628$	$\frac{381}{312}$	339 316	363	162	201
	Tuena	131	86	45	213	123	90	82	37	45
The Clarence	Lawrence	137	70	67	232	128	104	95	58	37
Central Cumberland	Maclean	139	74	65	498	266	232	359	192	167
Central Cumberland	Liverpool Smithfield	$1,338 \\ 264$	957 151	381 113	$1,768 \\ 288$	$^{\dagger 1,265}_{158}$	503 130	$\begin{array}{c} 430 \\ 24 \end{array}$	308 7	122
Durham	Clarence Town	350	172	17.8	370	184	186	20	12	8
	Dungog	396	204	192	436	225	211	40	21	19
17.1	Paterson	288	140	148	293	141	152	5 1 110	600	500
$\mathbf{E}$ den	Bega Candelo	516 118	258 65	258 53	$\begin{array}{c} 1,634 \\ 146 \end{array}$	867 79	767 67	1,118 28	$609 \\ 14$	509
, .	Eden	214	101	113	231	110	121	17	9	8
,	Merimbula	115	63	52	125	72	53	10	9	1
	Moruya	547	270	277	829	408	421	$\begin{array}{c} 282 \\ 286 \end{array}$	$138 \\ 171$	144 115
Forbes	$egin{array}{lll} \mathbf{Nelligen} & \dots & \dots \\ \mathbf{Forbes} & \dots & \dots \end{array}$	$\begin{array}{c c} 127 \\ 710 \end{array}$	68 376	59 334	413 2,191	$\frac{239}{1,168}$	$\begin{array}{c c} 174 \\ 1,023 \end{array}$	1,481	792	689
Glen Innes	Glen Innes	343	204	139	1,327	761	566	984	557	427
Gloucester	Raymond Terrace	535	258	277	694	344	350	159 -	86	73
Coulbum	Stroud	289	144	145	344	176	168	55	32	23
Goulburn Grafton	Goulburn Grafton	4,453 - 2,250	2,247 $1,135$	2,206 1,115	5,881 3,891	1,985	2,810 1,906	1,428 1,641	824 850	604 791
Gundagai	Cootamundra	237	140	97	938	511	427	701	371	330
	Gundagai South	223	114	109	233	111	122		decrease3	13
Gunnedah	Gunnedah Wallabadah	$\begin{array}{c} 459 \\ 144 \end{array}$	$\frac{240}{81}$	219 63	$\begin{array}{c} 1,331 \\ 172 \end{array}$	705 80	$\begin{array}{c} 626 \\ 92 \end{array}$	872 28	465	407 29
The Gwydir	Warialda	131	74	57	$\begin{array}{c} 172 \\ 268 \end{array}$	143	$\begin{array}{c} 92 \\ 125 \end{array}$	137	decrease l 69	68
The Hastings and	Cundletown	121	63	58	217	111	106	96 i	48	48
Manning.	Port Macquarie	691	379	312	773	391	382	82	$\frac{12}{12}$	70
,	$egin{array}{lll} { m Taree} & \dots & \dots \\ { m Tinonee} & \dots & \dots \end{array}$	339 148	$\begin{array}{c} 164 \\ 82 \end{array}$	175 66	$\begin{array}{c} 488 \\ 266 \end{array}$	$\begin{array}{c} 238 \\ 143 \end{array}$	$\begin{array}{c} 250 \\ 123 \end{array}$	149 118 '	74 61	75 57
	Wingham	146	54	48	$\begin{array}{c} 200 \\ 223 \end{array}$	$143 \\ 104$	119	121	50	71
The Hawkesbury	Pitt Town	241	121	120	351	180	171	110	59	51
-	Richmond	1,065	508	557	1,239	<b>5</b> 93	646	174	85	89
The Hume	Windsor Corowa	$\begin{array}{c c} 1,732 \\ \hline 189 \end{array}$	837 108	89 <b>5</b> 81	1,990 495	$\begin{array}{c} 956 \\ 242 \end{array}$	$\begin{array}{c} 1,034 \\ 253 \end{array}$	$\frac{258}{306}$	$\begin{array}{c} 119 \\ 134 \end{array}$	139 172
-iio iiuiiio	Corowa Howlong	107	100	51	$\begin{array}{c} 495 \\ 422 \end{array}$	$\begin{array}{c} 242 \\ 237 \end{array}$	185	315	181	134
	Tumberumba	138	71	67	690	. 393	297	552	322	230
The Hunter	Bishop's Bridge	116	62	54	144	79	65	28	17	11
The Upper Hunter	747	257	120	137	308	155	153	51 55	$\begin{array}{c} 35 \\ 14 \end{array}$	16 41
	Merriwa	287	150	137	342	164	178	เ	14	
	Murrurundi	311	168	143	344	165	179	33	decrease3	36

<sup>\*</sup> Including 130 males, 23 females (total, 153) in the Gaol

<sup>†</sup> Including 724 males in the Asylun

<sup>‡</sup> Including 121 males, 12 females (total, 133) in the Gaol

No. 5—continued.

					. ]	Population	ı <b>.</b>			
Electorate or Registry District.	Town or Village.	Ce	nsus of 18	71.	Ce	nsus of 18	81.		Increase.	
		Persons.	Males.	Females.	Persons.	Males.	Females.	Persons.	Males.	Females
The Upper Hunter	Scone	574	300	274	600	300	300	26		26
Illawarra	Wollongong	1,297	641	656	1,635	782	853	338	141	197
Inverell	Inverell	509	269	240	1,212	629	583	703	360	343
Kiama	Kiama	783	384	399	1,161	605	556	378	221	157
	Shellharbour	134	61	73	166	81	85	32	20	12
The Macleay	Frederickton	188	104	- 84	221	111	110	33	7	26
	Kempsey West	625	297	328	615	284	331	()		500
	" East …	240	122	118	296	141	155	<b>  \} 456</b>	224	232
East Macquarie	" Central… Kelso	485	275	210	410 546	$\frac{218}{284}$	$\begin{array}{c} 192 \\ 262 \end{array}$	61	· 9	. 50
West Macquarie	Rockley	135	65	70	180	91	89	$\begin{array}{c} 61 \\ 45 \end{array}$	26	52 19
East Maitland	East Maitland	1,675	856	819	2,004	*1,008	996	329	152	177
West Maitland	West Maitland	5,079	2,417	2,662	5,300	2,609	2,691	221	$\overline{192}$	29
Molong	Molong	360	185	175	755	405	350	395	220	175
Monaro	Bombala	565	301	264	1,000	510	490	435	209	226
	Cooma	492	287	205	1,042	571	471	550	284	266
7.45	Kiandra	102	69	33	. 271	195	76	169	126	43
Morpeth	Hinton	349	179	170	475	241	234	126	62	64
Mudgee	Morpeth Mudgee	$1,236 \\ 1,786$	591 930	645 856	$\begin{array}{c} 1,372 \\ 2,492 \end{array}$	$\begin{array}{c} 676 \\ 1,222 \end{array}$	$696 \\ 1,270$	136 706	$\begin{array}{c} 85 \\ 292 \end{array}$	5
mudgee	Hill End	716	448	268	1,223	587	636	507	139	414 368
	Rylstone	239	124	115	333	160	173	94	36	58
The Murray	Deniliquin	1,118	665	453	2,506	1,341	1,165	1,388	676	71
	Jerilderie	170	105	65	353	203	150	183	98	8
	Moama	281	130	151	1,204	634	570	923	504	41
The Murrumbidgee	Narrandera	142	.82	60	1,142	740	402	1,000	658	345
	Urana	113	69	44	398	220	178	285	151	134
The Namoi	Wagga Wagga Coonabarabran	1,858	1,026	832	3,975	2,157	1,818	2,117	1,131	986
The Namoi	Manuahui	$\begin{array}{c c} 163 \\ 313 \end{array}$	$\begin{array}{c} 94 \\ 178 \end{array}$	$\begin{array}{c c} 69 \\ 135 \end{array}$	$\begin{array}{c} 405 \\ 832 \end{array}$	$\begin{array}{c} 222 \\ 451 \end{array}$	183 381	$\frac{242}{519}$	$\begin{array}{c} 128 \\ 273 \end{array}$	$\begin{array}{c c} 114 \\ 246 \end{array}$
The Nepean	Emu	136	59	$\begin{vmatrix} 135 \\ 77 \end{vmatrix}$	530	$\frac{431}{272}$	258	394	$\begin{array}{c} 273 \\ 213 \end{array}$	181
THO Exoposition 1111	Penrith	836	415	421	1,467	771	696	631	$\frac{210}{356}$	278
	St. Mary's	422	225	197	608	326	282	186	101	8
Newcastle	Newcastle	7,581	3,715	3,866	8,986	4,497	4,489	1,405	782	623
,	Stockton	341	. 174	167	666	336	330	325	162	163
New England	Armidale	1,369	720	649	2,187	1,190	997	818	470	348
	Bendemeer Bundarra	110	58	52	226	128	98	116	70	40
	TT 11	$\begin{array}{c} 184 \\ 254 \end{array}$	$\begin{array}{c} 96 \\ 128 \end{array}$	$\begin{array}{c c} 88 \\ 126 \end{array}$	301 380	$\begin{array}{c} 166 \\ 209 \end{array}$	135 171	$\begin{array}{c c} 117 \\ 126 \end{array}$	70 81	47 45
	Walcha	$\frac{234}{246}$	$125 \\ 125$	121	309	$\begin{array}{c} 203 \\ 152 \end{array}$	157	63	$\frac{31}{27}$	36
Orange	Orange	1,456	755	701	2,701	1,369	1,332	1,245	614	63]
Parramatta	Parramatta	†6,103	3,434	2,669	†8,432	4,856	3,576	†2,329	1,422	907
	In Gaol & Asylums	1,727	1,292	435	2,017	1,664	353	290		
Patrick's Plains	Broke	117	60	57	167	77	90	50	17	33
	Jerry's Plains	159	84	75	295	150	145	136	66	7(
Queanbeyan	Singleton Bungendore	1,187 197	$\frac{567}{109}$	620 88	$\begin{array}{c c} 1,951 \\ 270 \end{array}$	$\frac{956}{148}$	$\frac{995}{122}$	764 73	$\frac{389}{39}$	· 378
Queambeyan	Queanbeyan	682	344	338	939	475	464	257	131	126
The Richmond	Casino	284	145	139	590	, 313	277	306	168	138
Shoalhaven	Nowra	243	123	120	886	468	418	643	345	298
,	Shoalhaven and )	646	332	314	578	303	275	} 571	310	26]
	Numba }				639	339	300	)		
Tamworth	Nundle	132	71	61	170	88	82	38	17	2]
Tenterfield	Tamworth Tenterfield	1,511	806	705	3,612	1,824	1,788	2,101	1,018	1,083
T1	T	911 555	$\frac{476}{300}$	$\frac{435}{255}$	948 787	494 407	$\begin{array}{c} 454 \\ 380 \end{array}$	$\begin{array}{c} 37 \\ 232 \end{array}$	18 107	$\begin{array}{c} 19 \\ 125 \end{array}$
Wellington	Wellington	549	$\frac{300}{292}$	$\begin{array}{c} 255 \\ 257 \end{array}$	1,340	725	615	791	433	358
Wentworth	Euston	100	56	44	117	70	47	17	14	300
	Wentworth	445	231	214	689	367	322	244	136	108
	Wilcannia	264	176	88	1,424	976	448	1,160	800	360
Wollombi	Gosford	168	96	72	239	125	114	71	29	42
Yass Plains	Gunning	272	135	137	409	217	192	137	82	55
Young	$\mathbf{Y}$ ass $\mathbf{W}$ ombat	1,167 $235$	$   \begin{array}{c}     581 \\     129   \end{array} $	586 106	1,804 319	$\frac{905}{192}$	$\frac{899}{127}$	$\begin{array}{c c} 637 \\ 84 \end{array}$	$\begin{array}{c} 324 \\ 63 \end{array}$	$\frac{313}{21}$
1 JUHE	wombat									
	Young	792	468	324	1,517	782	735	725	314	411

<sup>\*</sup> Including 147 males, 7 females (total, 154), in the Gaol.

<sup>†</sup> Including Gaol and Asylums.

No. 6.

Population.—Return of Towns and Villages the Populations of which have decreased during the decennial period 1871-1881.

					į	Population	•				
Electorate or Registry District.	Town or Village.	Cen	nsus of 18	71.	Ce	nsus of 18	81.	Decrease.			
	,	Persons.	Males.	Females.	Persons.	Males.	Females.	Persons.	Males.	Females.	
					., .						
Argyle	Collector	169	85	84	97	47	50	72	38	34	
Braidwood	Braidwood	1,197	622	575	1,066	491	575	131	131		
Burrowa	Binalong	189	100	89	179	91	88	10	9	1	
Camden	Berrima	475	266	209	444	*261	183	31	5	26	
	Camden	604	294	310	505	250	255	, 99	44	55	
Carcoar	Trunkey	681	430	251	500	254	246	181	176	5	
Eden	Panbula	293	136	157	128	. 66	62	165	70	95,	
Grenfell	Grenfell	1,657	920	737	1,575	824	751	82	96	$14^{\frac{1}{2}}$	
Gundagai	Gundagai North	785	433	352	554	272	282	231	161	Increase 70	
	Jugiong	247	150	97	119	58	61	128	92	36	
Hartley	Rydal	310	186	124	162,	95.	67	148	91	57	
The Hawkesbury	Wilberforce	375	185	190	356	181	175	19	4	15	
The Hunter	Branxton	254	131	123	87	43	44	167	88	79	
	Lochinvar	320	148	172	85	41	44	235	107	128	
The Upper Hunter	Aberdeen	185	86	99	125	63	62	60	23	37	
	Cassilis	141	- 78	63	99	52	47	42	26	16	
	Muswellbrook	1,445	761	684	1,074	555	519	371	206	165	
	St. Aubin	118	54	64				118	54	64	
	Wingen	128	67	61	103	51	52	25	16	9	
East Macquarie	Meadow Flat	160	91	69	29	15	14	131	76	55	
•	Peel	155	84	71	114	51	63	41	33	8	
	Sofala	644	370	274	622	405	217	22	351	57	
West Macquarie	Apsley	165	87	78	124	67	57	41	Increase.	21	
East Maitland	Mulbring	100	62	60	88	40	48	34	22	12	
Monaro	Nimmitabel	122	61	61	91	50	41	31	11	20	
Morpeth	Hexham	140	82	61	76	35	41	67	47	20	
-	Largs	172	83	89	161	80	81	11	3	8	
Mudgee	Hargraves	001	149	82	221	129	92	10	20	101	
	Tambaroora	460	253	156	337	189	148	72	64	Increase.	
Orange	~	0.00	137	125	24	111	13	238	126	112	
Patrick's Plains	Guyong Darlington	3.50	70	83	105	53	52	48	. 17	31	
Queanbeyan	Gundaroo	100	58	50	90	46	1	18	12	6	
Shoalhaven	1	,	119	99				218	119	99	
	Ulladulla	100	71	58	124	64	1	5.	7	2)	
Tumut	Adelong	ļ	496	368	753	389	364	111	107	Increase.	
Wollombi '	Wollombi		101	121	211	108	103	111	7)	18	
Yass Plains		}	59	58	ł	. 100		117	Increase.	58	
	,	•••							03	56	
,								1			
	<u> </u>	<u> </u>		1	<u>l</u>	1	l	I .			

\* Including 113 males in Gaol.

No. 7.

POPULATION.—Return of Towns, Villages, &c., which either did not exist when the Census was taken in 1871, or whose Population did not number 100 persons.

Electorate or Registry District.					Town, Village,		Population.				
									Persons.	Males.	Female
1	Argyle				Crookwell				0.60	105	7.7
7	Bogan		•••	•••	Bulgandramine	•••,	• • •		$\begin{bmatrix} 240 \\ 442 \end{bmatrix}$	$\frac{127}{336}$	· 11 10
•		•••	٠	•••	Cobborah		• • • •		113	56	5
					Coolah		• • • •		165	86	7
					Marthaguy		···		460	. 275	18
					Merri Merri				162	123	3
					Talbragar		• • •		263	152	. 11
,	TD 1				Willie Coper	• • •	•••	• • • •	393	268	12
4	Bourke	• • •	•••	•••	Barringun	•••	• • •	• • •	113	. 78	3
				•	Brewarrina Cobar	•••	• • •	• • • •	344	210	13
					α ι	•••	,	•••	1,859 105	1,301 $56$	55
3	Braidwood				Araluen		•••	•••	609	323	$\frac{4}{28}$
•	2202011000	•••	•••	•••	Do. West		•••	• • • •	270	148	12
			•		Elrington				175	89	8
$^2$	Carcoar		•••		Mandurama				123	69	5
_					Milburn Creek		••••		302	226	7
$^2$	The Clarence	• • •	•••	• • • •	Brushgrove	• • •	• • •			68	4
n	0. 1. 1.0. 1.			ĺ	Iluka	• • •	•••		190	115	7
ð	Central Cumber	land	• • •	• • • •	Granville	•••	• • •		372	176	19
					Guildford Rookwood	•••	•••	• • • •	126	73	5
2.	Durham				0 0 1	•••	• • •	• • • •	$\begin{array}{c} 247 \\ 346 \end{array}$	138	10
_	Durnam	•••	•••	• • • •	Grestord Lostock	•••	•••	• • • •	. 160	$\begin{array}{c} 178 \\ 89 \end{array}$	$\frac{16}{7}$
7	Eden				Bateman's Bay			•••	266	147	11
					Bodalla				375	$\frac{110}{229}$	14
					Brogo		•••		203	114	8
	•				Eurobodalla				137	85	. 5
					$\mathbf{M}$ ullenderee	• • •			.167	95	7
					Wolumla	•••	•,• •		352	185	16
ດ	Forbes				Wyndham Condobolin	• • •	•••	• • •	140	. 64	. 7
4	rorbes	•••	•••		Condobolin Parkes	• • •	•••	•••	$\begin{array}{c} 467 \\ 1,961 \end{array}$	$\frac{285}{1,098}$	18: 86:
3	Glen Innes				Dundee		•••	•••	374	275	9
		•••	•••	. "	Vegetable Creek		•••		2,670	2,011	65
			•		Wellingrove			.:.	547	317	23
2	Gloucester	• • •	• . •		A. A. Co.'s Estate	•••			987	542	44
	~ 4:	•			Copeland	• • •	•••.		472	268	20
	Grafton	•••	• • •	•••	Copmanhurst	•••	• • •		206	111	9
	Grenfell Gundagai		•••	•••	Goolagong	•••	• • •	• • • •	104	57	4
	Gunnedah	•••	•••	••••	Bethungra Boggabri	•••	•••		104 453	$\begin{array}{c} 61 \\ 291 \end{array}$	$\cdot$ - $\frac{4}{16}$
	o annouan	•••	•••	•••	Breeza	•••	. •••		130	$\begin{bmatrix} 231 \\ 73 \end{bmatrix}$	5
			•	Ì	Carroll	•••	•••		231	123	10
					Doughboy Hollow		• • • •		140	74	6
				-	Quirindi	•••	• • •		278	156	12
,	The Gwydir	•••	• • •	•••	Bingera	•••	•••		414	215	19
,	TTtl				Moree	•••	•••		295	174	12
i	Hartley	•••	•••	•••	Lithgow Wallerawang	•••	•••	•••	2,112	1,172	94
	The Hastings an	d Mar	ning		Forster	•••	•••		$2,307 \mid 183 \mid$	$\begin{array}{c} 1,490 \\ 105 \end{array}$	81 7
	The Hume				Germanton		•••		462	- 282	18
		, . <b>.</b>	• • •		Gerogery	•••	•••		227	135	9
	The Hunter	•••	•••		Cessnock	•••	•••		130	69	6
	•				Gosforth	•••			111	56	5
	•				Greta	•••	• • •		570	279	29
,	ην <sub>ο</sub> ττ ττ.	4.0			Rothbury	···	•••	• • • • •	186	8.8	9:
•	The Upper Hun	ver	•••	•••	Denman Town Moonanbrook	•••	•••		557 154	$\begin{bmatrix} 284 \\ 79 \end{bmatrix}$	27
	•	• .			Murrulla	•••	•••	• • • •	107	59	4
;	Illawarra		•••		Bulli	•••	•••		1,187	645	54:
					Clifton				385	236	149
					Woonoona	•••	•••		441	217	224
										1	

No. 7—continued.

	Electorate or Reg	istrv	District.		Town, Village,	or Loc		Population.				
									Persons.	Males.	Females.	
5	Inverell				Auburn Vale				997	567	430	
•		• • • • • • • • • • • • • • • • • • • •	••••	•••	Byron		•••	]	669	393	276	
	•				Newstead	•••	•••		493	293	200	
					Tingha	•••			2,424	1,757	667	
_	***		•		Wellangra	• • •	•••	• • •	337	206-	131	
.2	Kiama	• • •	•••	•••	Gerringong Jamberoo	•••	• • •	• • •	131	$\begin{array}{c} 62 \\ 72 \end{array}$	69	
2	The Macleay		-		Jamberoo Bellinger River	•••	••••		131 583	325	59 258	
J	The macreay	•••	•••	•••	Gladstone		•••		121	64	57	
					Nambucca				662	379	283	
3	East Macquarie		•••		Oberon		• • •		102	59	43	
	-				O'Connell	•••	•••		100	60	40	
_	~~~ . ~		•		White Rock	•••	•••	•••	125	69	56	
	West Macquarie	•••	•••	•••	Perth	•••	•••	• • •	231	113	118	
	East Maitland	•••	•••	•••	*Minmi	•••	•••	• • •	776	418	358	
Z	Molong	•••	•••	•••	Cargo Cudal	•••	•••	•••	$\begin{array}{c} 286 \\ 235 \end{array}$	$\begin{array}{c} 150 \\ \cdot \ 132 \end{array}$	136 103	
2	Monaro				Delegate		•••	• • •	$\begin{array}{c} 233 \\ 144 \end{array}$	81	63	
_	Monaro	•••	•••	•••	Seymour		•••		$\frac{111}{428}$	$23\overline{7}$	191	
1	Morpeth				Butterwick		•••		623	318	305	
	Mudgee		• • •		Gulgong				1,212	624	588	
					Home Rule		• • •		408	201	207	
_					Ilford	• • •	•••		162	91	71	
2	The Murray	• • •	•••	•••	Mathoura	• • •	•••	• • •	143	79	64	
4	The Memmahide	•••			Moulamein	•••	•••		$\begin{array}{c} 120 \\ 166 \end{array}$	56	64	
<b>.</b>	The Murrumbidg	ee	•••	•••	$egin{array}{cccc} { m Cargelligo} & \dots & \ { m Hillston} & \dots & \end{array}$	•••	•••		337	$\begin{array}{c} 110 \\ 206 \end{array}$	56 131	
					Junee	•••			538	$\begin{array}{c} 200 \\ 323 \end{array}$	$\begin{array}{c} 131 \\ 215 \end{array}$	
					Wallacetown	• • • •			203	109	94	
1	The Namoi		.,		Wallgett				375	226	149	
1	The Nepean	•••	•••		Luddenham			…	159	83	76	
3	Newcastle	• • •	•••	• • •	Hamilton	•••	•••		1,911	1,013	898	
		•			Onebygamba	• • •	•••	• • •	805	408	397	
4	NT (1 1 1 3				Wickham	•••		•••	1,635	853	782	
4	Northumberland	•••	• • • •	•••	Adamstown Charleston	•••			$\begin{array}{c c} 561 \\ 268 \end{array}$	$\frac{290}{142}$	$\begin{array}{c c} \cdot & 271 \\ & 126 \end{array}$	
					Lambton	•••			2,512	1,289	1,223	
					†Minmi		•••		1,160	631	529	
					Wallsend	•••	•••		1,059	513	546	
<b>2</b>	Patrick's Plains	• • •	·	• • •	Belford	•••	•••		221	99	122	
_					Goorangoola	•••	•••	•••	107	60	47	
5	The Richmond	•••	•••	•••	Ballina	•••	•••	•••	359	197	162	
					Gundarumba Lismore	•••	•••	•••	143	82	61	
	•				337 1 11	•••		• • •	473 173	$\frac{249}{101}$	$\begin{array}{c} 224 \\ 72 \end{array}$	
					Wardell Woodburn	•••	•••		109	73	36	
4	Tamworth	٠			Barraba				229	138	91	
_			• • • •	• • •	Bowling Alley Poi			]	179	92	- 87	
					Goonoo Goonoo		•••		528	275	253	
	_				Swamp Oak Creek	···	•••	•••	246	151	95	
	Tumut	•••	•••	•••	Wandalgo	•••	•••	•••	113	66	47	
	Wentworth Yass	•••	•••	•••	Menindie Bowning	•••	•••	•••	$\begin{array}{c} 261 \\ 183 \end{array}$	. 156 96	105 87	
*	Yass	•••	•••	•••	Dalton	••••	•••		$\begin{array}{c} 163 \\ 112 \end{array}$	61	51	
					Grabben Gullen	• • • •	•••		176	100	76	
			-		Wheeo		•••		188	103	85	
4	Young		•••	•••	Burrangong		•••		297	175	122	
	<del>-</del> .				Marengo	•••	•••	•••	1,003	557	446	
					Murrumburrah	•••	• • •	•••	1,620	880	740	
12					Temora	•••	•••	• • •	3,254	$2,\!264$	990	
12	44											
											ı	

\* See also "Minmi," Northumberland. † See also "Minmi," East Maitland.

Minmi (East Maitland) and Minmi (Northumberland) are one township, although in two Electoral Districts, the total population being 1,049 males, \$87[[emales—1,936 persons.]]

No. 8.

Population.—Return of Municipalities, showing the Population of the incorporated parts of the Colony, and the Increase during the decennial period, 1871–1881.

Electorate or ·	Municipality.	Populat	ion at the of 1871.	Census	Populat	ion at the of 1881.	Census		Increase.	
Registry District.	Municipality.	Persons.	Males.	Females.	Persons.	Males.	Females.	Persons.	Males.	Females.
Вово	UGHS.							•		
Sydney	Sydney	74,423	36,149	38,274	100,152	51,242	48,910	25,729	15,093	10,636
Albury Redfern New England Canterbury Balmain Bathurst Canterbury Newtown Illawarra Mudgee Newtown The Glebe Goulburn Grafton Mudgee Central Cumberland. Kiama Canterbury East Maitland West Maitland West Maitland Mudgee Newcastle Newcastle Newtown St. Leonards Orange Paddington Paddington Paddington Redfern	Kiama  Marrickville East Maitland West Maitland Morpeth Mudgee Newcastle Newtown North Willoughby Orange Paddington Parramatta Petersham Plattsburg Randwick Redfern	1,456 4,250 6,103  1,789	1,406 . 1,077 720 2,872 2,611 967 1,224 1,315 667 2,751 2,247 1,135 713 2,163 713 1,157 2,574 591 930 3,715 2,040 295 755 1,999 3,434 941 3,238	1,186 1,046 649 3,400 2,419 983 1,168 1,027 731 2,970 2,206 1,115 712 2,090 751 1,125 2,809 645 3,866 2,288 258 701 2,251 2,669 848 3,378	5,715 3,449 2,187 4,087 15,063 7,221 2,472 3,522 2,553 2,026 10,500 6,839 3,891 1,223 2,282 2,700 3,501 2,302 5,703 1,372 2,492 8,986 8,327 1,411 2,701 9,608 8,432 3,413 1,898 2,079 10,868	3,118 1,838 1,190 1,888 7,474 3,657 1,098 1,748 1,311 1,384 992 5,005 3,578 1,985 587 1,140 1,375 1,719 1,162 2,800 676 1,222 4,497 4,035 804 1,369 4,695 4,856 1,573 978 1,034 5,390	2,597 1,611 997 2,199 7,589 3,564 1,374 1,149 1,149 1,149 1,142 1,325 1,782 1,140 2,903 696 1,270 4,489 4,292 607 1,332 4,913 3,576 1,840 920 1,045 5,478	3,123 1,326 818 4,087 8,791 2,191 2,472 1,572 158 191 628 4,779 2,386 1,641 1,223 857 2,037 20 320 136 706 1,405 3,999 858 1,245 5,358 2,329 3,413 1,898 290 4,252	1,712 761 470 1,888 4,602 1,046 1,098 781 87 69 325 2,254 1,331 850 587 427 788 decrease 1,006 55 226 85 292 782 1,995 604 2,696 1,422 1,573 978 93 2,152	1,411 565 348 2,199 4,189 1,145 1,374 791 71 122 303 2,525 1,055 791 636 430 765 decrease 1,031 15 94 51 414 623 2,004 349 631 2,662 907 1,840 920 197 2,100
The Hawkesbury Kiama Patrick's Plains St. Leonards St. Leonards Tamworth St. Leonards The Murrumbid	Richmond Shellharbour Singleton East St. Leonards St. Leonards Tamworth Victoria Wagga Wagga	1,732 1,187 941 997  1,128	909 567 424 489  532 1,026	823 620 517 508  596 832	1,239 1,400 1,951 2,320 2,647 4,096 2,182 3,975	593 714 956 1,077 1,303 2,086 1,045 2,157	646 686 995 1,243 1,344 2,010 1,137 1,818	1,239 { 332 4 decrease 764 1,379 1,650 4,096 1,054 2,117	593 195 decrease 389 653 814 2,086 513 1,131	646 137 decrease 375 726 836 2,010 541 986
gee. Northumberland Redfern Paddington The Hawkesbury Illawarra Paddington	Wallsend Waterloo Waverley Windsor Wollongong	2,988 1,377  1,297 4,061	1,504 659  641- 1,758	1,484 718  656 2,303	2,156 5,762 2,365 1,990 1,635 6,168	1,110 2,898 1,132 956 782 2,823	1,046 2,864 1,233 1,034 853 3,345	2,156 2,774 988 1,990 338 2,107	1,110 1,394 473 956 141 1,065	1,046 1,380 515 1,034 197 1,042
Dist Canterbury	RICTS.  West Botany	764	415	349	858	466	392	94	51	43
Bourke Shoalhaven	Bourke Broughton Creek & Bomaderry.		576	578	1,378 1,288	864 634	514 654	1,378 134	864 58	514 76
Kiama Canterbury Carcoar The Richmond	Broughton Vale			1	457 1,175 540 718	255 639 251 386	202 536 289 332	457 1,175 540 718	255 639 251 386	202 536 289 332

No. 8—continued.

_ Electorate or	Municipality.	Populat	tion at the	Census	Populat	tion at the of 1881.	Census	Increase.			
Registry District.	Humerparroy.	Persons.	Males.	Females.	Persons.	Males.	Females.	Persons.	Males.	Females.	
Monaro	Cooma				1,042	571	471	1,042	571	471	
The Bogan	Coonamble	1.110		450	1,226	706	520	1,226	706	520	
The Murray	Deniliquin	1,118	665	453	$2,506 \\ 578$	1,341	1,165	1,388	676	$\begin{array}{c} 712 \\ 275 \end{array}$	
Shoalhaven The Bogan	Central Shoalhaven Dubbo				3,334	303 1,889	275	$578 \\ -3,334$	303 1,889	1,445	
Canterbury	Dubbo Five Dock				888	465	$\begin{array}{c c} 1,445 \\ 423 \end{array}$	888	465	423	
Forbes	Forbes	1,276	693	583	2,191	1,168	1,023	915	475	440	
Kiama	Gerringong	1	••••		1,047	559	488	1,047	559	488	
Glen Innes	Glen Innes	••••			1,327	761	566	1,327	761	566	
Mudgee	Gulgong	•••••	•••••		1,642	866	776	1,642	866	776	
Newcastle	Hamilton		•••••		2,215	1,168	1,047	2,215	1,168	1,047	
Balranald Inveréll	Hay		•••••		2,073	1,218	855	2,073	1,218	855	
Northumberland.	Inverell Lambton				1,965 $2,903$	1,014 1,490	951	1,965 2,903	1,014 1,490	951 1,413	
Balmain	Lambton Leichhardt			•••••	1,866	1,490	1,413 834	1,866	1,032	834	
The Richmond	Lismore				992	532	460	992	532	460	
Central Cumber-	Liverpool				1,768	1,265	503	1,768	1,265	503	
land.	•			1	,						
St. Leonards	Manly		•••••	•••••	1,327	620	707	1,327	620	707	
Molong	Molong	1 445	761	604	874	476	398	874	476	398	
The Upper Hunter	Muswellbrook	1,445	761	684	1,074	555	519	{ 371	206	165	
Newtown	MacDonald Town				1,870	939	931	1,870	939	931	
Illawarra	North Illawarra	763	399	364	1,011	535	476	248	136	112	
Shoalhaven	Nowra				886	468	418	886	468	418	
Shoalhaven	Numba	646	332	314	639	339	300	decrease	7	14 decrease	
The Nepean	Penrith				2,310	1,192	1,118	2,310	1,192	1,118	
Central Cumber-	±				672	345	327	672	345	327	
land.	wood.	7 407	749	710	1 0770	. 054		010		101	
Central Cumber- land.	Ryde	1,461	743	718	1,673	854	819	212	111	101	
Canterbury	St. Peter's	1,242	607	635	2,272	1,074	1,198	1,030	467	563	
Tenterfield	Tenterfield				1,816	964	852	1,816	964	852	
Shoalhayen	Ulladulla				1,615	842	. 773	1,615	842	773	
The Clarence	Ulmarra				1,560	826	734	1,560	826	734	
Northumberland	Waratah	1,530	797	733	1,714	880	834	184	83	101	
Wellington	Wellington	•••••	•••••		1,563	852	711	1,563	852	711	
Wentworth Newcastle	Wentworth Wickham	398	225	173	$752 \\ 2,399$	398 1,258	354	752	398 1,033	354 968	
Yass Plains	Yass	390		173	1,804	905	1,141 899	2,001 1,804	905	899	
,,,,,								1,001			
•		192,183	95,121	97,062	355,199	181,217	173,982	165,279	87,278	78,001	
				<del> </del>			<del></del>	ľ			
	•								-		
DEDUCT I	Decrease.			1			{				
Municipality of T	•	7 550	700								
Municipality of Ki	allhamhann	1,553	788 - 195	765 137							
TAT.	navrollhuo al-	$\frac{332}{371}$	206	165							
	ımba	7	1 7								
,,		•	increase	14				2,263	1,182	1,081	
	•							100 010		<b>74</b> 000	
1	•					l .		163,016	86,096	76,920	

No. 9.

Population.—Return showing the Proportion of sexes in the Census, Electoral, or Registry Districts, at the Censuses of 1861, 1871, and 1881 respectively.

		1861.			1871.		ı	1881.	
Electoral or Registry Districts.	Proportion of Males in 100 Persons.	Proportion of Females in 100 Persons.	Proportion of Females to 100 Males.	Proportion of Males in 100 Persons.	Proportion of Females in 100 Persons.	Proportion of ` Females to 100 Males.	Proportion of Males in 100 Persons.	Proportion of Females in 100 Persons.	Proportion of Females to 100 Males.
Total of the Registry Districts	56.57	43.43	76:76	54.67	45.33	82.89	54·71	45.29	82:77
Sydney	48 66	51.34	105.51	49.61	50.39	101.56	52.62	47.38	90.03
Balmain	47.33	52.67	` 111·29	46:34	53.66	115.79	50.24	49.76	90.02
Glebe	47.09	52.91	112:36	48.09	51.91	107·96	47.82	52.18	109.09
Newtown	47;31	52.69	111:37	47 63	52:37	109.95	48.98	51 02	104.13
Redfern and Botany	48.90	51·10	104.48	49.89	50·11	100.43	51 05	48.95	95-87
Paddington	46.51	53.49	115.00	46.59	53.41	114.61	47.89	52:11	108.80
Concord	51.23	48.77	95·19	47.36	52.61	111·15	40.49	21.27	106.48
Canterbury St. George	49.90	50·10	100.39	50.15	49.85	99.38	48.43	51.57	. 100.40
St. Leonards	48.83	51.17	104.80	49.73	50.27	101-10	49.94	50.06	100.22
Country Registry Districts	59·24	40.76	68.80	56 76	43.24	76:15	56.37	43.63	77:39

<sup>\*</sup>The alterations in the boundaries of the Registry Districts since 1861 prevent any comparison being drawn for each of the Country Districts separately.

Χiv

No. 10.

POPULATION.—Return showing the Numbers and the Proportion of Sexes in each of the Electoral, Registry, or Census Districts, at the Census of 1881.

1		1	isuricus, au	the Census of	1 1001.			
				Population.		Pr	oportion of Sex	es.
	Registry, Electoral, or Censu	s Districts.	Persons.	Males.	Females.	Proportion of Males in 100 Persons.	Proportion of Females in 100 Persons.	Proportion of Females to 100 Males.
,	Total of the 72 Districts		751,468	411,149	340,319	54·71	45.29	82.77
							-	
62	East Sydney		29,263	14,458	14,805	49.40	50.60	102-40
63	South Sydney		36,612	18,212	18,400	49.72	50.28	101.03
64.	West Sydney		33,982	18,459	15,523	54.32	45.68	84.09
	Islands of Port Jackson		295	113	182	38.30	61.70	161.06
	Shipping		3,227	3,159	68.	97:89	2.11	2.15
	,		103,379	54,401	48,978	52.62	47:38	90.03
3	Balmain		16,929	8,506	8,423	50·24	49.76	99.02
11-	Canterbury		22,434	10,865	11,569	48.43	51.57	106.48
18	The Glebe		10,856	5,192	5,664	47.82	52.18	109.09
51	Newtown		15,745	7,713	8,032	48.98	51.02	104.13
54	Paddington		20,220	9,684	10,536	47.89	52.11	108.80
58	Redfern		23,638	12,068	11,570	51.05	48.95	95.87
61	St. Leonards		11,010	5,499	5,511	49.94	50.06	100.21
		-	100 000	1	21.005			
			120,832	59,527	61,305	49.26	50.74	102.99
ı	Albury		5,715	3,118	2,597	54.55	45.45	83.29
2	Argyle		10,365	5,568	4,797	53.71	46.29	86.15
4	Balranald		8,135	5,511	2,624	67.75	$32 \cdot 25$	47.61
- 5	Bathurst		7,221	3,657	3,564	50.64	49.36	97.45
6	The Bogan		13,044	7,895	5,149	60.52	39.48	$65 \!\cdot\! 22$
7	Boorowa		4,306	2,433	1,873	56.50	43.50	76.98
8	Bourke		8,125	5,743	2,382	70.68	29.32	41.47
9	Braidwood		6,948	3,701	3,247	53.26	46.74	87.73
10	Camden		,15,723	8,417	7,306	53.53	46.47	86.80
12	Carcoar		10,482	5,848	4,634	55.79	44.21	$79 \cdot 24$
13	The Clarence		6,752	3,674	3,078	54.41	45.59	83.77
14	Central Cumberland		15,256	8,363	6,893	54:81	45.19	$82 \cdot 42$
15	Durham		5,945	3,206	2,739	53.92	46.08	85.43
16	Eden		11,484	6,398	5,086	55.71	44.29	79.49
17	Forbes		7,759	4,582	3,177	59.05	40.95	69.33
19	Glen Innes		6,900	4,637	2,263	67.20	32.80	48.80
20	Gloucester	····	5,643	3,105	2,538	55.02	44.98	81.73
21	Goulburn		6,839	3,578	3,261	52.32	47.68	91.14
22	Grafton		7,744	4,140	3,604	53.46	46.54	87.05
23	Grenfell		5,546	3,331	2,215	60.06	39.94	66.49
24	Gundagai		6,531	3,599	2,932	55·10	44.90	81.46
<u> </u>							ĺ	

No. 10-continued.

					Population.		110	portion of Sex	es.
	Registry, Electoral, or	Census Dis	tricts.	Persons.	Males.	Females.	Proportion of Males in 100 Persons.	Proportion of Females in 100 Persons.	Proportion of Females to 100 Males.
0.5	C			7.400	4.400	0.000	60.08	39.92	66.43
25	Gunnedah	•••		7,488 5,490	4,499	2,989	62.18	37.82	60.80
$egin{array}{c c} 26 \ \hline 27 \end{array}$	The Gwydir Hartley				3,414 5,077	2,076 $3,596$	58:53	41.47	70.82
28	, and the second	 Famulaa	1	8,673 9,309	5,044	$\frac{5,590}{4,265}$	54·18	45.82	ĺ
$\frac{26}{29}$	The Hastings and M	_	Į.				51.37	48.63	, 84·55 94·65
	The Hawkesbury	•••	• • • • • • • • • • • • • • • • • • • •	8,699	4,469	4,230	58.94	41.06	69·63
30	The Hume			9,281	5,471	3,810			
31	The Hunter	•••		5,530	2,850	2,680	51·53 53·46	48·47 46·54	94.03
32	1 **	•••		11,321	6,053	5,268	· .		87.03
33	Illawarra		• • • •	7,209	3,726	3,483	51.68	48.32	93.74
34	Inverell	•••	ĺ	7,186	4,413	2,773	61.41	38.59	62.83
35	Kiama			5,735	2,975	2,760	51.87	48.13	92·77 85·35
36	The Macleay	•••	• • • •	7,123	3,843	3,280	53.95	46.05	
37	East Macquarie	•••	• •••	8,187	4,676	3,511	57·11 53·00	42.89	75.08
38	West Macquarie	•••	. ,	4,641	2,460	2,181	1	47.00	88.65
39	East Maitland	•••	• •••	4,103	2,128	1,975	51.86	48.14	92.81
40	West Maitland	•••		5,703	2,800	2,903	49.09	50.91	103.67
41	Molong	•••	i	6,877	3,880	2,997	56.42	43.58	77.24
42	Monaro		• •••	10,751	5,941	4,810	55.26	44.74	80.96
43	Morpeth	•••	• •••	4,944	2,512	2,432	50.81	49.19	96 81
44	Mudgee			17,977	9,924	8,053	55.20	44.80	81.14
45	The Murray	•••	• •••	8,908	5,242	3,666	58.84	41.16	69.93
46	The Murrumbidgee			18,347	11,536	6,811	62.87	37.13	59.04
47	The Namoi			5,609	3,393	2,216	60.49	39.51	65.31
48	The Nepean	•••		6,031	3,213	2,818	53.27	46.73	87.70
49	Newcastle	•••	• •••	15,596	8,155	7,441	52.28	47.72	91.24
50	New England			15,222	8,935	6,287	. 58.69	41.31	70.36
52	Northumberland	•••		14,773	7,769	7,004	52.58	47.42	90.15
53	Orange		• •••	9,472	4,991	4,481	52.69	47.31	89.80
55	Parramatta	•••		8,432	4,856	3,576	57.59	42.41	73.64
56 57	Patrick's Plains			7,021	3,577	3,444	50.94	49.06	96.28
57	Queanbeyan		• •••	5,459	2,974	2,485	54.47	45.53	83.55
59	The Richmond	•••		9,266	5,290	3,976	57.09	42.91	75.16
60	Shoalhaven	•••	• •••	8,393	4,478	3,915	53.35	46.65	87.42
65	Tamworth	•••		13,238	7,535	5,703	56.91	43.09	75.81
66	Tenterfield	•••		4,855	2,857	1,998	58.84	41.16	69.93
67	Tumut			6,685	3,761	2,924	56·26	43.74	77.74
68	Wellington	•••	• • • • • • • • • • • • • • • • • • • •	6,034	3,423	2,611	56.73	43.27	76·27 38·33
69	Wentworth	•••		6,149	4,445	1,704	72.28	27.72	87·48
70	Wollombi			5,334	2,845	2,489	53.33	i	85.76
$\begin{array}{ c c }\hline 71\\ 72\\ \end{array}$	Yass Plains	••• ••	• •••	7,893	4,249	3,644	53.83	46.17	68.43
12	Young		• •••	11,850	7,038	4,812	59.34	40.66	0.0.43
				527,257	297,221	230,036	56.37	43.63	77:39
	<u> </u>								

No. 11.

POPULATION.—Return showing the Urban and Rural Population of the Colony, at the Censuses of 1861, 1871, and 1881 respectively, and the Increase of the same in the two decennial periods 1861–1871 and 1871–1881.

	,			1	Population	ı.					Incre	se in the	Decen	nial Per	riod 186	1–1871.				Incr	ease in th	ne Decen	nial Per	iod 1871	-1881.		
		1861.			1871.			1881.		1	Numerica	l.	C	entesim	nal.	. Ce Annu	ntesim ıal Ave	al rage.	1	Numerical	1.	C	entesim:	al.	Ann	entesin ual Ave	nal erage.
	Persons.	Males.	Females.	Persons.	Males.	Females.	Persons.	Males.	Females.	Persons.	Males.	Females.	Persons.	Males.	Females.	Persons.	Males.	Females.	Persons.	Males.	Females.	Persons.	Males.	Females.	Persons.	Males.	Females.
Total of the Colony	350,860	198,488	152,372	503,981	275,551	228,430	751,468	411,149	340,319	153,121	77,063	76,058	43 <sup>.</sup> 64	38.82	49'91	4.36	3.88	4.99	247,487	135,598	111,889	49.10	49*20	48.98	4.01	4.92	4.9c
Sydney and Suburbs	93,686	45,425	48,261	134,736	65,286	69,450	220,984	110,769	110,215	41,050	19,861	21,189	43.82	43.72	4.39	4.38	4.37	4'39	86,248	45,483	40,765	64.01	69.66	58.69	6.40	6.96	5.87
Towns, Villages, &c., of 100 inhabitants and over.	65,944	35,024	30,920	99,426	52,227	47,199	212,407	115,034	97,373	33,482	17,203	16,279	50.77	49*12	52.65	5.08	4.91	5.26	112,981	62,807	50,174	113.63	120.52	106.30	11.36	12,05	10.63
Total, Urban	159,630 ———	80,449	79,181	234,162	117,513 	116,649	433,391	225,803	207,588	74,532	37,064	37,468	46.69	46.07	47'32	4.67	4.61	4.73	199,229	108,290	90,939	85.51	92.12	77'95	8.52	0.51	7.80
Total, Rural	189,320	116,197	73,123	267,417	155,680	111,737	314,850	182,187	132,663	78,097	39,483	38,614	41.52	33.98	52.81	4.13	3.40	5.58	47,433	26,507	20,926	17.73	17.02	18.72	1.77	1.40	1.87
Add the Shipping	1,910	1,842	68	2,402	2,358	44	3,227	3,159	68	492	-	24 decrease.	25'76	28.61	35 <sup>-29</sup> decr.	2.27		3°53 decr.	825	801	24	34'34	33.96	54*54	3'43	3.39	5'45

Note. -In the Census Returns of 1861 the Suburbs of Sydney were included partly amongst Towns and Villages, and partly amongst the Rural Population. In the above Return the figures have been corrected.

No. 12.

Population.—Return showing the Percentage of Population in the Urban and Rural parts of the Colony, at the Censuses of 1861, 1871, and 1881 respectively, and the Percentage of the total Increase in the two decennial periods 1861–1871 and 1871–1881.

		·			Percent	age of Popu	ılation.					Percentage	of the total	increase in	the periods.	
42-			1861.		١	1871.			1881.			1861–1871.			1871–1881.	
Ç		Persons.	Males.	Females.	Persons.	Males.	Females.	Persons.	Males.	Females.	Persons.	Males.	Females.	Persons.	Males.	Females.
	Total of the Colony	100.00	100.00	100.00	100.00	100.00	100.00	100.00	100.00	100 00	100.00	100 00	100.00	100.00	100.00	100.00
	Sydney and Suburbs	26.70	22.89	31.67	26.73	23.69	30.40	29.40	26.91	32.38	26.81	25.77	27.86,	34.89	33.54	36:43
	Towns and Villages of 100 Inhabitants and over.	18.79	17:64	20.29	19.73	18.95	20.66	28.26	27.97	28.61	21.87	22:32	21.40	45.65	46:31	44.84
	Total Urban	45.49	40 53	51.96	46.46	42.64	51.06	57·66	<b>54·</b> 88	60.99	48.68	48.09	49.26	80.54	79.85	81.27
	Total Rural	53.96	58.54	47.99	53.06	56.50	48.92	41.92	44.35	38.99	51·00 ´	51-24	50.77	19·13	19 56	18.71
	Add the Shipping	0.55	0.93	0.05	0.48	0.86	0.02	0.42	0.77	0.02	0.32	0.67	0.03 decrease.	0.33	0.59	0.02

No. 13.

POPULATION.—Return showing the Proportion of Sexes in the Urban and Rural parts of the Colony, at the Censuses of 1861, 1871, and 1881 respectively.

		1861.			1871.			1881.	
	Proportion of Males in 100 Persons.	Proportion of Females in 100 Persons.	Proportion of Females to 100 Males.	Proportion of Males in 100 Persons,	Proportion of Females in 100 Persons.	Proportion of Females to 100 Males.	Proportion of Males in 100 Persons.	Proportion of Females in 100 Persons.	Proportion of Females to 100 Males.
Total of the Colony	56 57	43.43	76 76	54.67	45.33	82.89	54·71	45.29	82:77
Sydney and Suburbs	48 49	51:51	106·24	48.45	51.55	106:38	50·12	49.88	99-50
Towns and Villages of 100 Inhabitants and over.	53·11	46.89	88.28	52.53	47.47	90·37	54·15	45.85	84.64
Total Urban	50.40	49.60	98.42	<b>50</b> ·18	49.82	99·26	52·10 <sub>:</sub> · _	47:90	91 93
Total Rural	6 <u>1</u> ·38	38.62	62.93	58·21	41:79	<sup>'</sup> 71·76	57.86	42·14	72.81

POPULATION.—Return showing the Population of the Towns numbering over 1,000 Persons, at the Censuses of 1861, 1871, and 1881 respectively, and the Increase or Decrease of the same in the two decennial periods 1861–1871 and 1871–1881.

ŧ					. F	opulatio	n,	,				Incre	ase or De	ecrease ir	the dec	ennial pe	riod 1861	-1971.			Increas	se or Dec	rease in	the dece	ennial pe	riod 1871	1-1881.	
Į	Towns.		1861.			1871.			1881.		N	Jumerical		C	entesime	al.		esimal Ai Average		Nu	merical.		· c	entesima	al.		esimal Ai Average.	
	·	Persons.	Males.	Females.	Persons.	Males.	Females.	Persons.	Males.	Females.	Persons.	Males.	Females.	Persons.	Males.	Femalés.	Persons.	Males.	Females.	Persons.	Males.	Females.	Persons.	Males.	Females.	Persons.	Males.	Females.
	Sydney (town proper) Albury Hay Bathurst Dubbo Bourke Liverpool Bega Forbes Glen Innes Goulburn Grafton Gunnedah Richmond Windsor Wollongong Inverell Kiama East Maitland West Maitland Bombala Cooma Morpeth Mudgee Hill End Deniliquin Moama Narrandera	981  4,042  1,053	1,531 2,127 699 1,686 746 461 908 706 950 2,841 588 793	45° 1,915 354 1,555 695 482 992 691	74,423 1,906 664 5,030 836 318 1,338 1,453 2,250 1,065 1,732 1,297 509 783 1,675 5,079 1,236 1,236 1,236 1,236 1,236 1,118 281 1,42	996 361 458 204 957 204 2,247 1,135 240 508 837 641 269 384 2,117 591 930 448	910 276 2,419 3714 381 258 334 2,206 1,115 219 557 895	4,040 2,073 7,221 3,199 1,138 1,766 1,634 2,191 1,327 5,881 3,891 1,331 1,239	2,157 1,218 3,657 1,817 718 1,265 867 1,161 3,071 1,985 705 593 956 629 605 1,008	1,883 855 3,564 1,382 420 501 7023 566 2,810 1,906 646 1,034 1,034 853 556 2,691 491 696 1,270 536 1,165 570	18,029 925 988 285 1,212 809 100 decrease 159 decrease 615 decrease 61 279 486	465 484 258 561 389 47 71 decrease 65 decrease 3 137	9,165 460 504 27 651 420 75 decrease 65 decrease 58 142 230	24'44 27'06 37'39 56'14 12'94 8'84 decrease 7'16 decrease 10'80 decrease 5'19 18'51	87:57 22'75 36'90 33'27 52'14 10'19 7'81 decrease 9'20 decrease 9'89 decrease 14'92 decrease 0'51 17'26	102'22 26'32 7'62 41'86 66'43 15'56 9'78 decrease 5'06 decrease 6'69 decrease	9'43 2'44 2'70 3'74 5'61 1'29 0'88 decrease 0'72 decrease 1'08 decrease 0'52 1'185	3333 5'21 1'02 0'78 decrease 0'92 decrease  0'99 decrease 	3°15' 10°22' 2°63' 0°76' 1°56' 6°51' decrease 0°67' decrease 0°99' 1°99' 1°31'	25,434 2,134 1,409 2,191 2,363 820 428 1,188 1,481 984 1,641 872 174 258 338 703 378 329 221 435 550 136 706 707 1,388 923 1,000	1,161 830 1,046 1,359 514 308 609 792 557 821 850 465 119 221 152 209 284 85 292 139 676 504	579 1,145 1,004 306 124 509 689 407 791 407 89 139 197 343 157 177 29 2266 51 414 368 712 419	111.96 212.19 43.55 282.65 257.86 31.98 216.65 286.88 32.06 72.93 16.34 14.89 26.06 138.11 48.27 19.64 4.35 76.98 111.00 39.53 70.81 11.41 124.15 328.45 328.45	106·56 213·91 40·06 296·72 251·96 32·18 236·04 210·63 273·03 74·89 193·75 16·73 14·22 21·99 132·82 57·55 17·75 7·94 69·43 98·95 14·38 31·39	106 92 209 78 47 33 265 60 268 42 32 54 197 28 307 20 27 37 70 94 18 5 84 15 53 30 03 142 91 39 34 21 60 10 8 85 60 129 75 48 36 137 31 127 74	4.36 28.26 25.79 3.20 21.66 20.86 28.69 3.21 7.29 19.00 1.63 1.49 2.60 13.81 4.83 1.96 1.118 7.70 11.18 1.70 11.18 1.70 11.18 1.70 11.18 1.70 11.18 1.70 11.18 1.70 11.18 1.70 11.18 1.70 11.18 1.70 11.18 1.70 1.70 1.70 1.70 1.70 1.70 1.70 1.70	11.66 21.39 4.00 29.67 25.20 3.22 23.60 21.06 27.30 3.65 7.49 19.37 1.67 1.42 2.20 13.28 5.75 1.78 0.79 6.94 9.90 1.44 3.14 3.16 10.16 38.77	26.56 26.84 3.25 19.73 20.63 30.72 2.74 7.09 18.58 1.60 1.55 3.00 14.29 3.93 2.16 0.11 8.56 12.97 0.79 4.84 13.73 15.71 27.75

No. 14—continued.

,			•	P	opulation	•					Increase	e or Decr	rease in t	he dece	nnial per	iod 1861	- <b>1</b> 871.			Increa	se or De	crease in	the dece	nnial per	i <b>od 1</b> 871-	-1881.	
Towns.		1861.			1871.			1881.		N	lumerical		Ce	entesima	1.		simal An Average.	ınual	N	umerical		C	Centesima	1.		simal A Average	
	Persons.	Males.	Females.	Persons.	Males.	Females.	Persons.	Males.	Females.	Persons.	Males.	Females.	Persons.	Males.	Females.	Persons.	Males.	Females.	Persons.	Males.	Females.	Persons.	Males.	Females.	Persons.	Males.	Females.
Wagga Wagga Penrith Newcastle Armidale Orange Parramatta Singleton Tamworth Wellington Wilcannia Yass	627.  3,722 910 581 5,577 1,000 654 	482 299 2,770 482	253  1,789 428 282 2,807 518 307  519	1,369 1,456 6,103 1,187 1,511 549 264	1,026 415 3,715 720 755 3,434 567 806 292 176 581	832 421 3,866 649 701 2,669 620 705 257 88 586	3,975 1,467 8,986 2,187 2,701 8,432 1,951 3,612 1,340 1,424 1,804	2,157 771 4,497 1,190 1,367 4,856 956 1,824 725 976 905	1,818 696 4,489 997 1,332 3,576 995 1,788 615 448 899	1,231  3,859 459 875 526 187 857 	652  1,782 238 456 664 85 459 	 2,077 221 419 138 decrease	 103.68 50.44 150.60 9.43 18.70 131.04 	 92°19 49°37 152°51 23°97 17°63	51.63 148.58 4.92 decrease 19.69 129.64	19.63  10.37 5.04 15.06 0.94 1.87 13.10	 9'22 4'94 15'25 2'40 1'76 13'23 	5.16 14.86 0.49 decrease 1.97 12.96	631 1,405 818 1,245 2,329 764 2,101 791 1,160	1,131 356 782 470 614 1,422 389 1,018 433 800 324	4348 631 907 375 1,083	75'47 18'53 59'75 85'50 38'16 64'36 139'04 144'08 439'39	85.78 21.04 65.27 81.32 41.40 68.60 126.30 148.28 454.54	16.11 53.62 90.01 33.98 60.48 153.61 139.30 409.09	7.55 1.85 5.97 8.55 3.82 6.44 13.90 14.41 43.94	8.58 2.10 6.53 8.13 4.14 6.86 12.63 14.83 45.45	6.53 1.61 5.36 9.00 3.40 6.05 15.36 13.93 40.90
Young Braidwood Grenfell	959 	 546 	 413 	792 1,197 1,657	468 622 920	324 575 737	1,517 1,066 1,575	782 491 824	735 575 75 <sup>1</sup>	 238 	 76 	 162 	 24 <sup>.</sup> 82 	 13.01	 39*22 	 2·48 	1,39		decrease 82 decrease	314 131 decrease 14	411  96	91.54 10.94 deerease 7.02 decrease	21.06	`	9°15 1°09 decrense 0°70 decrease	6.71 2.11 decrease 0.15	
Muswellbrook  Cobar Parkes Vegetable Creek Lithgow Wallerawang Bulli Tingha Gulgong Hamilton Wickham Lambton Minmi Wallsend Marengo Murrumburrah Temora		333	292'	1,445	761	684	1,074 1,859 1,961 2,670 2,112 2,307 1,187 2,424 1,212 1,911 1,635 .2,512 1,936 1,059 1,003 1,620 3,254	555 1,301 1,098 2,011 1,172 1,490 645 1,757 624 1,013 853 1,289 1,049 513 557 880 2,264	519 558 863 659 940 817 542 667 588 898 782 1,223 887 546 446 740 990	820	428     	392	131 20		134*25				371 decrease	206 decrease	165 decrease	25.67 decrease	27'07 decrease	24'12 decrease	2 '57' decrease	2'70 decrease	

No. 15.

Population.—Return showing the Number of Municipalities, their Population, and the Population of the parts of the Colony which were not incorporated, at the Censuses of 1861, 1871, and 1881 respectively, and the Increase or Decrease of the same in the two decennial periods 1861–1871 and 1871–1881.

		1861.			1871.			1881.			Increase	or Decrease	in the Dec	ennial perio	d 1861–18	71.	,	Increase	or Decrease	in the Dec	ennial perio	d 1871-188	81.
		Popul	ation.		Popu	lation.		Popu	lation.				Popula	tion.						Popula	tion.		
Electoral Registry or Census Districts.	of ties.			of ties.			of ties.			of ties.	Num	erical.	Cente	esimal.	Cente annual	esimal average.	of ities.	Num	erical.	Cente	simal.		esimal average.
	Number of Municipalities.	In the Municipali- ties.	Not Incorporated.	Number Municipali	In the Municipalities.	Not Incorporated.	Number of Municipalities.	In the Municipali- ties.	Not Incorporated.	Number of Municipalities.	In the Munici- palities.	Not Incorporated.	In the Munici- palities.	Not Incorporated.	In the Munici- palities.	Not Incor- porated.	Number of Municipalities.	In the Munici- palities.	Not Incorporated.	In the Munici- palities.	Not Incorporated.	In the Munici- palities.	Not Incor- porated.
,						,										Ì		•					
Total of the Colony	24	102,476	248,384	49	192,181	311,800	90	355,199	396,269	25	89,705	63,416	87:54	25.53	8.75	2.55	41	163,018	84,469	84.82	27.05	8.48	2.70
Sydney	1	56,394	446	1	74,423	143	1	100,152	295		18,029	303 decrease	31.97	67:93 decrease	3.20	6.79		25,729	152	34.57	106.29	3.46	10.63
Suburban	10	20,735	16,111	19	49,962	10,362	26	106,374	14,458	9	29,227	5,749 decrease	140.95	35.68 decrease	14.09	3.57 decrease	7	56,412	4,096	112.90	39.52	11.29	3.95
Country	13	25,347	229,917	29	67,796	298,893	63	148,673	378,289	16	42,449	68,976	167·47	30.00	16.75	3.00	34	80,877	79,396	119-29	26.56	. 11.93	2.66
Add the Shipping			1,910			2,402			3,227			492		25:76		2.58			825	• • • • • • • • • • • • • • • • • • • •	34.34		3.43

No. 16.

Population.—Return showing the Percentage of Population in the Municipalities, and in the unincorporated parts of the Colony, at the Censuses of 1861, 1871, and 1881 respectively, and the Increase or Decrease of the same in the two decennial periods 1861–1871 and 1871–1881.

$\int$					Percentage of T	otal Population.			Percentage of t	otal Increase on	Percentage of t	otal Increase on
	Districts.	•	18	61.	18	71.	18	81.	the period	1861–1871.	the period	otal Increase on 1871–1881.
,		•	In the Municipalities.	Not Incorporated.	In the Municipalities.	Not Incorporated.	In the Municipalities.	Not Incorporated.	In the Municipalities.	Not Incorporated.	In the Municipalities.	Not Incorporated.
	Total of the Colony		29.21	70.79	38.13	61.87	<b>4</b> 7·33	52.67	58-58	41.42	66 01	33.99
	Sydney		16.07	0.13	14.77	0.03 ·	.13:33	. 0.03	11.78	0·19 decrease	10:39	0.05
	Suburbs		5.91	4.59	9.91	2.05	14·15	1.93	19.08	3·75 decrease	22:78	1.65
	Country	•••	7.23	65.53	13.45	59.31	19:85	50.28	27.72	45 04	32.84	31.96
	Add Shipping		ters enemer	0.54 ∶		0.48		0.43		0:32	· ······	0.33
				,						·		•

No. 17.

Residences.—Return showing the number and classification of Dwellings throughout the Colony, at the Censuses of 1861, 1871, and 1881 respectively, and the Increase of the same in the two decennial periods 1861–1871 and 1871–1881.

					Dwellings.			•			Number of persons to	Proportion of
	Brick or Stone.	Weather- board.	Metal.	Slab or inferior.	Tents, Drays, &c.	Total inhabited.	Not inhabited.	In course of construction.	Grand Total.	Population.	each dwelling.	dwelling to a person.
1861	18,639	,	38,773		7,159	64 571	Not enu	imerated.	64,571	350,860	5.43	0.184
	28,497	50,800		11,973	2,420	93,690	4,	917	98,607	503,981	5.11	0.196
Increase in the period 1861-1871	9,858		24,000		4,739 Decrease.	29,119			34,036	15 <b>3,</b> 121	0·32} Decrease.}	0.012
1881	44,417	70,423	964	12,070	7,452	135,326	6,016	2,398	143,740	*748,241	5.20	0·192
Increase in the period 1871–1881	15,920	19,623	964	97	5,032	41,636	3,4	197	45,133	†247,487	0.09	0.004

<sup>\*</sup> Exclusive of shipping.

<sup>†</sup> Including shipping.

No. 18.

Residences.—Return showing, for Sydney and Suburbs, and for the principal Towns and centres of population throughout the Colony, the number and classification of Dwellings at the Census of 1881.

· ·	·					Dwellings.	•		•		,	Average number of
Electorate or Census District.	Name of Towns, &c.	Brick or Stone.	Weather- board.	Metal.	Slab or inferior.	Tents, Drays, &c.	Total inhabited.	Not inhabited.	In course of construction.	Grand Total.	Population, exclusive of Shipping.	Persons to each inhabited Dwelling.
Sydney—East, South, and West	Sydney	15,321	1,309	91	4	. 1	16,726	657	693	18,076	100,152	5.98
Glebe Newtown Paddington Redfern St. Leonards Canterbury	Balmain Glebe Newtown Paddington Redfern St. Leonards Concord St. George	1,298 1,743 2,215 2,647 2,768 893 2,108 165	1,843 310 816 806 1,467 1,048 1,155 364	7 5 5 9 6 9 3 3	2 1 28  3 39 75 10	 17 3 28 4 7	3,150 2,059 3,064 3,479 4,247 2,017 3,345 549	140 117 141 216 212 100 185 36	140 55 81 143 73 67 173	3,430 2,231 3,286 3,838 4,532 2,184 3,703 596	16,929 10,856 15,745 20,220 23,638 11,010 19,522 2,912	5·37 5·27 5·14 5·81 5·56 5·46 5·84 5·30
	Total of Suburbs	13,837	7,809	47	158	59	21,910	1,147	743	23,800	120,832	5 51
'	Sydney and Suburbs	29,158	9,118	138	162	60	38,636	1,804	1,436	41,876	220,984	5.72
Balranald Bathurst Braidwood Bogan Bourke  ,, Central Cumberland Eden Forbes  Glen Innes  Goulburn Grafton Grenfell Gunnedah	Albury  Hay  Bathurst  Braidwood  Dubbo  Bourke  Cobar  Liverpool  Bega  Forbes  Parkes  Glen Innes  Vegetable Creek  Goulburn  Grafton  Grafton  Grenfell  Gunnedah  Lithgow  Wallerawang	$\begin{array}{c} 457 \\ 193 \\ 1,050 \\ 123 \\ 163 \\ 30 \\ 20 \\ 119 \\ 29 \\ 55 \\ 4 \\ 71 \\ 5 \\ 902 \\ 203 \\ 6 \\ 20 \\ 76 \\ 29 \\ \end{array}$	323 358 147 118 461 128 201 92 187 320 318 160 120 180 456 264 209 206 165	9 8  13 12  10  4  1 10 7	96 74 53 2 20 16 37  43 20 73 25 71 33 14 170 4 41 145	138 39 3  58 27 157  9 1 1  351  2 145 478	1,014 673 1,261 243 702 214 427 211 268 396 406 256 551 1,115 673 440 236 478 824	14 9 64 17 3  2 15  15 20 5 151 27 4 1	23 16 22 1 14 5 12 21 13  8 4  21 1 5 5 7	1,051 698 1,347 261 719 219 439 233 283 411 414 275 571 1,141 825 472 245 494 831	4,040 2,073 7,221 1,066 3,199 1,138 1,859 1,766 1,634 2,191 1,961 1,327 2,670 5,881 3,891 1,575 1,331 2,112 2,307	3.98 3.08 5.73 4.39 4.56 5.32 4.35 6.10 5.53 4.83 5.18 4.5.78 3.564 4.42 2.79

									Dwellings.						Average number of
	Electorate or Census	District.	Names of Towns, &c.		Brick or Stone.	Weather- board.	Metal.	Slab or inferior.	Tents, Drays, &c.	Total inhabited.	Not inhabited.	In course of construction.	Grand Total.	Population, exclusive of Shipping.	Persons to each inhabited Dwelling.
42	The Hawkesbury				295 ′	48		7		350	2	14	366	1,990	5.69
۲Ì	The Upper Hunter				60	158		20	7	245	41	2	288	1,074	4.38
₽	Illawarra	• • • •	0 U		109	170		10		289	39		328	1,635	5.66
ł		· · · ·			42	201	•••••	58		301	9		310	1,187	3.94
-	Inverell				60	124	•••••	. 10	5	199		8	207	1,212	6.09
- 1	<sup>1</sup> , ··· ···				14	186		38	368	606		28	634	2,424	4 00
- 1	Kiama	• • •			103	140		12		255	20	12	297	1,161	4.55
- [	East Maitland				253	142				395	15	6	416	2,004	5.07
-1	West Maitland	• • •	West Maitland	•••	482	590		18		1,090	57	5	1,152	5,300	4.86
	Monaro	• • • •	•		68	108		32	8	216	2	5	223	1,000	4 63
- [	""	• • • •			99	112		! 18	6	235	8	3	246	1,042	4.43
	Morpeth			• • •	101	157		1		259	4	2	265	1,372	5.30
1	Mudgee	• • •			245	155		24		424	41	7	472	2,492	5.88
- 1	,,			• • •	48	180		22	18	268	52	2 1	322	1,212	4.52
-	,,				90	218		39	18	375	91		466	1,223	3.26
-1	The Murray	• • • •			322	136		48	7	513	33		546	2,506	4.88
	,,,				68	217	• • • • • •	30		315	41		356	1,204	3.82
- [	The Murrumbidgee			• • • •	48	138		30	14	230	9	9	248	1,142	4.96
١	,,	•••			317	240		20		577	10	. 7	594	3,975	6.89
	The Nepean	•••		• • •	180	101	:	22		303	2		305	1,467	4.84
	Newcastle	•••			843	710		20	:	1,573	135	· 19	1,727	8,986	5.71
	,,	• • • •		• • • •	186	170		14		370	20	1	391	1,911	5.16
	"	•••		• • • •	150	146		14		310	23	2	335	1,635	5.27
1	New England	•••			120	195		4		319	1	3	323	2,187	6.85
1	Northumberland	• • • • • • • • • • • • • • • • • • • •			195	. 295		10		500	27		527	2,512	5.02
1	,,	•••			191	188		6		385	7		392	1,936	5.03
1	_ ,,	•••			45	161		8		214	55		269	1,059	4.95
	Orange			• • •	291	125		28		444	42	10	496	2,701	6.08
	Parramatta				803	351		15		1,169	69	49	1,287	8,432	$7.\overline{21}$
	Patrick's Plains				189	160				349	14	9	372	1,951	5.60
1	Tamworth				162	418		30		610	10	8	628	3,612	5.92
	Wellington				108	141		5		254 •	32		286	1,340	5.27
	Wentworth				50	180		15	8	$\overline{253}$			253	1,424	5.63
	Yass Plains				148	134		10		292	22	4	318	1,804	6.17
	Young				28	. 199		14	11	252	8	$\hat{6}$	266	1,517	6.02
	,,		1		34	230		20	15	299	12	2	313	1,620	5.42
-	,,	• • • • • • • • • • • • • • • • • • • •	. Temora		8	280		130	781	1,199		35	1,234	3,254	2.71

<sup>\*</sup> Part of the township of Minmi is in the Electoral District of East Maitland.

No. 19.

Ages.—Return showing the Numbers of the People of different Ages, at the Censuses of 1861, 1871, and 1881 respectively, and the Increase or Decrease of the same, in the two decennial periods 1861–1871 and 1871–1881.

				]	Population	1.		•			Increase o	r Decreas	e in the	decenni	al period	1861-1	.871.			Increase o	or Decreas	e in the	decenni	al period	1871-	1881.	
Ages.		1861.			1871.			1881.		ì	Numerical		С	entesime	ıl.	Ce Ann	ntesim ual ave	al. rage.	Ŋ	Tumerical		C	entesima	il.		ntesim ual ave	
	Persons.	Males.	Females.	Persons.	Males.	Females.	Persons.	Males.	Females.	Persons.	Males.	Females.	Persons	Males.	Females.	P.	F.	M.	Persons.	Males.	Females.	Persons	Males.	Females.	P.	M.	F.
All ages	350,860	198,488	152,372	503,981	275,551	228,430	751,468 	411,149	340,319 	153,121	77,063	76,058	43.64	38.82	49:91	4:36	3.88	4.99	247,487	135 <u>,</u> 598	111,889	49·10	49.20	48 98	<b>4</b> ·91	4.92	4.90
Under 5 years	55,840	28,118	$\begin{vmatrix} 27,722 \end{vmatrix}$	81,984	41,650	40,334	111,123	56,169	54,954	26,144	13,532	12,612	46.82	<b>4</b> 8·13	45.49	4.68	4.81	4.55	29,139	14,519	14,620	35.54	34.86	36.25	3.55	3.49	   3·62
5 years and under 10	41,664	20,849	20,815	70,527	35,835	34,692	99,018	49,877	49,141	28,863	14,986	13,877	69.27	70.19	66.67	6.93	7.02	6.67	28,491	′ 14,042	14,449	40·40	39·18	41.65	4.04	3.92	4.1€
10 ,, ',, 15	35,717	18,082	17,635	57,672	29,130	28,542	88,479	45,071	43,408	21,955	11,048	10,907	61.46	61.09	61.85	6.15	6.11	6.18	30,807	15,941	14,866	53.42	54·72	52.08	5.34	5 47	5.21
15 ,, ,, 20	33,640	16,445	17,201	42,636	21,082	21,544	75,734	38,169	37,565	8,990	4,637	4,353	26.72	28.19	25:31	2.67	2.82	2.53	33,098	17,087	16,011	77 63	81.05	74.28	7.76	8.10	7.48
20 ,, ,, 21				8,414	4,124	4,290	14,966	7,567	7,399										6,552	3,443	3,109	77.87	83.48	72.42	7.79	8.35	7.24
21 ,, ,, 25	33,368	18,158	15,210	33,860	17,137	16,723	59,571	32,489	27,082	8,906	3,103	5,803	26.69	17.09	38.15	2.67	1.71	3.81	25,711	15,352	10,359	75·95	89.58	61.94	7.59	8.96	6.18
25 ,, ,, 30	34,432	20,307	14,125	43,617	23,919	19,698	60,538	35,050	25,488	9,185	3,612	5,573	26.68	17.78	39.45	2.67	1.78	3.94	16,921	11,131	5,790	38.79	46.53	29.39	3.88	4.65	2.94
30 ,, ,, 35	26,845	16,823	10,022	37,989	22,761	15,228	50,639	29,361	21,278	11,144	5,938	5,206	41.51	35.29	51.94	4.15	3.23	5.19	12,650	6,600	6,050	33.30	29.00	39.73	3.33	2.90	3.97
35 ,. ,, 40	20,027	12,166	7,861	32,967	20,086	12,881	46,405	27,338	19,067	12,940	7,920	5,020	64.61	65.10	63:86	6.46	6.51	6.39	13,438	7,252	6,186	40·76	36.10	48.02	<b>4</b> ·08	3.61	4.80
40 ,, ,, 45	19,740	12,166	7,574	25,899	16,409	9,490	39,535	24,242	15,293	6,159	4,243	1,916	31 20	34.87	25:29	3.12	3.49	2.53	13,636	7,833	5,803	52·65	47.73	61.15	5.26	4.77	6.11
45 ,, ,, 50	14,354	9,333	5,021	18,162	11,098	7,064	31,322	19,426	11,896	3,808	1,765	2,043	26.53	18.91	40.69	2.65	1.89	4.07	13,160	,		72.46	75.04	68.40	7.25	7.50	6.84
50 ,, ,, 55	11,668	7,843	3,825	17,817	<b>1</b>	<i>'</i>	24,484	15,649	8,835	6,149	3,141	<i>'</i>		40.05					<b>'</b>	<b>'</b>	2,002	. 37 42	42.47	1			
55 ,, ,, 60	6,234		2,027			4,124	15,009	9,086	5,923	5,117	3,020			71.78	ĺ						, ,		25.72				
60 ,, ,, 65	5,898		1	<b>1</b> ′	-,	<b>'</b>		,	5,528		1,803	, i		42.39						,			37.88		l	ļ	
65 ,, ,, 70	2,189	'		4;850		1,595	'		'	2,661	1,753			116.71					'	,			57.72		1	1	ļ
70 ,, ,, 75		'		<u> </u>	1	· ·		-	2,057	2,143	, i			142.94	1							!	38.72		1	1	
75 ,, ,, 80		403	211	1,275	1			1,645			489	172	107 ·65	121.34	81.21	10.76	12.13	8.15	ĺ		ļ	1 ·	84.42	İ	1	Į	
80 ,, ,, 100				959	627		· ′	1,260											929	633	296		100.95		•	ŀ	
100 and upwards	*527			İ		, i	26	17		†450		200		64.10		ł		'	8	4	4	1	30.77		1		
Unspecified	6,631	6,416	215	1,073	771	302	2,416	1,788	628	5,558 decrease	5,645	87	83.82 decrease	87.98 decrease	40.46	8:38	8.80	4.05	1,343	1,017	326	1126.09	132.16	107.95	112.61	13.22	10.48

<sup>\*</sup>In 1861 the ages between 80 and 100 were not distinguished. These figures show the number of persons of 80 years of age and upwards.

<sup>†</sup> These figures show the increase of persons of 80 years of age and upwards.

No. 20.

Ages.—Return showing the Percentage of Population, at different Ages, at the Censuses of 1861, 1871, and 1881 respectively, and the Percentage of Increase of the same, as compared with the Total Increase of Population in the two decennial periods 1861–1871 and 1871–1881.

Under 5 years 10  5 years and under 10 1  10 , , , 15 1  10 , , , 20	Persons. Ma  100 00 100  16 22 14 12 10 10	Females.  100 100 00  14 18 22 13 68	Persons.  100.00  16.30 14.02	1871.    Males.   100.00	Females.	Persons.  100.00	1881.  Males.	Females.	Persons.	Males.	Females.	Persons.	Males.	Females.
Under 5 years 10  5 years and under 10 1  10 , , , 15 1  10 , , , 20	100·00 100  16·22 14 12·10 10	00 100 00 34 18 22 36 13 68	100.00	15.16	100.00	100.00	100.00							
Under 5 years 1 5 years and under 10 1 0 , , , 15 1 5 , , , , 20	16·22 14 12·10 10	34 18·22 36 13·68	16:30	15:16				100.00	100.00	100.00	100.00	100.00	100.00	100.00
$egin{array}{cccccccccccccccccccccccccccccccccccc$		- 1		1 12.05	15.21	13.22	$13.72 \\ 12.19$	16.18	16·47 18·19	16·36 18·12	16.60	11·84 11·58	10.79	13:10
1       "       25         5       "       30       1         5       "       35         6       "       40         6       "       50         6       "       55         6       "       60         6       "       70         6       "       75         6       "       80	9·78     8        9·70       10·00     10       7·80     8       5·82     6       5·73     6       4·17     4       3·39     4       1·81     2       1·71     2       0·64     0	9 99 9 28 9 59 3 9 59 3 5 17 3 4 98 3 30 9 2 51 1 33 1 08 2 0 45 6 0 29 2 1 0 14	11·47 8·48 1·67 6·73 8·67 7·56 6·56 5·15 3·61 3·54 2·26 1·85 0·97 0·72 0·25	$\begin{array}{c} 13.05 \\ 10.60 \\ 7.67 \\ 1.50 \\ 6.24 \\ 8.70 \\ 8.28 \\ 7.31 \\ 5.97 \\ 4.04 \\ 3.99 \\ 2.63 \\ 2.21 \\ 1.18 \\ 0.91 \\ 0.33 \\ 0.23 \\ \end{array}$	13·21 12·51 9·45 1·88 7·33 8·64 6·68 5·65 4·16 3·09 2·99 1·81 1·42 0·69 0·49 0·17	13.22 11.81 10.11 2.00 7.95 8.08 6.76 6.19 5.28 4.18 3.27 2.00 1.85 1.11 0.74 0.35 0.26	12.19 11.01 9.32 1.85 7.94 8.56 7.17 6.68 5.92 4.75 3.82 2.22 2.04 1.25 0.85 0.40	14 46 12 78 11 06 2 18 7 97 7 50 6 26 5 61 4 50 2 60 1 75 1 63 0 93 0 60 0 30	10 19 13 ·84 5 ·66  5 ·61 5 ·79 7 ·02 8 ·16 3 ·88 2 ·39 3 ·88 3 ·22 2 ·15 1 ·68 1 ·35 0 ·42 0 ·29	10·12 13·36 5·61  3·75 4·37 7·18 9·58 5·13 2·13 3·79 3·65 2·18 2·12 1·78 0·59	$ \begin{array}{c} 18.27 \\ 14.36 \\ 5.73 \\ \hline \\ \\ 7.64 \\ 7.34 \\ 6.85 \\ 6.61 \\ 2.52 \\ 2.69 \\ 3.96 \\ 2.76 \\ 2.11 \\ 1.19 \\ 0.89 \\ 0.22 \\ 0.26 \\ \end{array} $	11 30 12 51 13 44 2 66 10 45 6 87 5 14 5 46 5 54 5 54 5 35 2 71 1 49 1 86 1 40 0 77 0 55 0 38	10·43 11·84 12·70 2·56 11·40 8·27 4·90 5·39 5·82 6·19 3·47 1·39 1·70 1·40 0·72 0·56 0·47	$\begin{array}{c} 12.95 \\ 13.32 \\ 14.35 \\ 2.79 \\ 9.29 \\ 5.19 \\ 5.42 \\ 5.55 \\ 5.20 \\ 4.33 \\ 1.79 \\ 1.61 \\ 2.05 \\ 1.39 \\ 0.85 \\ 0.55 \\ 0.27 \\ \end{array}$

No. 21.

AGES.—Return showing the proportion of Sexes at different Ages, at the Censuses of 1861, 1871, and 1881 respectively.

	•	1861.			1871.	, ·		1881.	
Ages.	Proportion of Males in 100 persons. •	Proportion of Females in 100 persons.	Proportion of Females to 100 Males.	Proportion of Males in 100 persons.	Proportion of Females in 100 persons.	Proportion of Females to 100 Males.	Proportion of Males in .100 persons.	Proportion of Females in 100 persons.	Proportion of Females to 100 Males.
All specified ages	55.80	44.20	79.22	54.64	45.36	83.03	54.65	45·35	82.98
All ages	56.57	43.43	76.76	54.67	45.33	82.89	5 <b>4</b> ·71	45.29	82.77
Under 5 years	50.35	49.65	98.59	50.80	49.20	96.84	50.55	49.45	97.84
5 years and under 10	50.04	49-96	99.84	50.81	49.19	96 81	50.37	49.63	98.54
10 . ,, 15	50.62	49.38	97.53	50∙51	. 49.49	97.98	50.94	49.06	96.31 '
15 ,, ,, 20	48 88	51.12	104.59	49.46	50.54	102.24	50.40	49.60	98.42
20 ,, ,, 21			00 #4	70.00 (49·01	(50.99	(104.02	. 50.56	49.44	97.81
21 ,, 25	54.41	45.59	83.76	$50.29 \begin{cases} 50.61 \end{cases}$	$\begin{array}{c} 49.71 \\ 49.39 \end{array}$	98.83 \ 95.58	54.54	45.46	83.36
25 ,, 30	58.98	41.02	, 69·56	54.84	45.16	82.35	57·89	42.11	72.73
30 ,, 35	62.67	37.33	59.57	59.91	40.09	66.90	57·98	42.02	72.47
35 ,, 40	60.75	39.25	64.61	60.92	39 08	64.12	58.91	41 09	69.76
40 ,, 45	61.63	38.37	62.25	63.36	36.64	57.83	61.32	38.68	63.08
45 ,, ,, 50	65.02	34.98	53.79	61·11	38.89	63.65	$62 \cdot 27$	37.73	60.59
50 ,, 55	67.22	32.78	48.77	61.65	38.35	62.20	63.91	36∙09	56.46
55 ,, 60	67:49	32.51	48.18	63.67	36.33	57.06	60.54	39.46	65.19
60 ,, ,, 65	72.11	27.89	38.68	65.10	34.90	53.60	60·17	39.83	66.20
65 ,, 70	68.62	31.38	45.74	67·11	32.89	49.00	61.99	38.01	61.32
70 , , , , , , ,	70.06	29.94	42.74	69·13	30.87	. 44.65	62.72	37.28	59.43
75 ,, 80	65.64	34.36	52.35	69.96	30.04	42.94	62:38	37.62	60:30
80 ,, 100			,	65.38	34.62	52.95	66.74	33.26	49.84
100 years and upwards	74.00	26 00	35.13	$65.50 \left\{ \begin{matrix} 3 \\ 72.22 \end{matrix} \right\}$	$34.50 \begin{cases} 37.78 \\ 27.78 \end{cases}$	$52.66 \   \left\{ \begin{array}{l} 38.46 \end{array} \right.$	65.38	34.62	52.95
Unspecified	96.75	3.25	3.35	71.85	28.15	39.17	7 <b>4</b> ·00	26.00	35.12

No. 22.

Ages. — Return showing, at different periods of Age, the Population in the Urban and Rural parts of the Colony, at the Census of 1881.

Sydney & Sub	urbs, exclusive	of Shipping.	Towns & Villag	ges of 100 inhal	oitants & over.		Total Urban.			Total Rural.	·
Persons.	Males.	Females.	Persons.	Males.	Females.	Persons.	Males.	Females.	Persons.	Males.	Females.
220,984	110,769	110,215	212,407	115,034	97,373	433,391	225,803	207,588	314,850	182,187	132,663
297	167	. 130	719	486	233	1,016	653	363	940	699	241
220,687	110,602	110,085	211,688	114,548	97,140	432,375	225,150	207,225	313,910	181,488	132,422
29,333	14,692	14,641	34,891	17,252	17,639	64,224	31,944	32,280	46,899	24,225	22,674
52,335	26,009	26,326	53,017	25,635	27,382	105,352	51,644	53,708	82,010	43,172	38,838
27,588	12,658	14,930	25,494	12,754	12,740	53,082	25,412	27,670	37,193	19,900	17,293
91,469	46,951	44,518	77,670	45,645	32,025	169,139	92,596	76,543	116,723	73,202	43,521
17,537	9,135	8,402	17,572	11,245	6,327	35,109	20,380	14,729	26,485	17,780	8,705
2,425	1,157	1,268	3,044	2,017	1,027	5,469	3,174	2,295	4,600	3,209	1,391
	Persons.  220,984  297  220,687  29,333  52,335  27,588  91,469  17,537	Persons.         Males.           220,984         110,769           297         167           220,687         110,602           29,333         14,692           52,335         26,009           27,588         12,658           91,469         46,951           17,537         9,135	Persons.         Males.         Females.           220,984         110,769         110,215           297         167         130           220,687         110,602         110,085           29,333         14,692         14,641           52,335         26,009         26,326           27,588         12,658         14,930           91,469         46,951         44,518           17,537         9,135         8,402	Persons.         Males.         Females.         Persons.           220,984         110,769         110,215         212,407           297         167         130         719           220,687         110,602         110,085         211,688           29,333         14,692         14,641         34,891           52,335         26,009         26,326         53,017           27,588         12,658         14,930         25,494           91,469         46,951         44,518         77,670           17,537         9,135         8,402         17,572	Persons.         Males.         Females.         Persons.         Males.           220,984         110,769         110,215         212,407         115,034           297         167         130         719         486           220,687         110,602         110,085         211,688         114,548           29,333         14,692         14,641         34,891         17,252           52,335         26,009         26,326         53,017         25,635           27,588         12,658         14,930         25,494         12,754           91,469         46,951         44,518         77,670         45,645           17,537         9,135         8,402         17,572         11,245	Persons.         Males.         Females.         Persons.         Males.         Females.           220,984         110,769         110,215         212,407         115,034         97,373           297         167         130         719         486         233           220,687         110,602         110,085         211,688         114,548         97,140           29,333         14,692         14,641         34,891         17,252         17,639           52,335         26,009         26,326         53,017         25,635         27,382           27,588         12,658         14,930         25,494         12,754         12,740           91,469         46,951         44,518         77,670         45,645         32,025           17,537         9,135         8,402         17,572         11,245         6,327	Persons.         Males.         Females.         Persons.         Males.         Females.         Persons.           220,984         110,769         110,215         212,407         115,034         97,373         433,391           297         167         130         719         486         233         1,016           220,687         110,602         110,085         211,688         114,548         97,140         432,375           29,333         14,692         14,641         34,891         17,252         17,639         64,224           52,335         26,009         26,326         53,017         25,635         27,382         105,352           27,588         12,658         14,930         25,494         12,754         12,740         53,082           91,469         46,951         44,518         77,670         45,645         32,025         169,139           17,537         9,135         8,402         17,572         11,245         6,327         135,109	Persons.         Males.         Females.         Persons.         Males.         Females.         Persons.         Males.           220,984         110,769         110,215         212,407         115,034         97,373         433,391         225,803           297         167         130         719         486         233         1,016         653           220,687         110,602         110,085         211,688         114,548         97,140         432,375         225,150           29,333         14,692         14,641         34,891         17,252         17,639         64,224         31,944           52,335         26,009         26,326         53,017         25,635         27,382         105,352         51,644           27,588         12,658         14,930         25,494         12,754         12,740         53,082         25,412           91,469         46,951         44,518         77,670         45,645         32,025         169,139         92,596           17,537         9,135         8,402         17,572         11,245         6,327         !35,109         20,380	Persons.         Males.         Females.         Persons.         Males.         Females.         Persons.         Males.         Females.         Persons.         Males.         Females.           220,984         110,769         110,215         212,407         115,034         97,373         433,391         225,803         207,588           297         167         130         719         486         233         1,016         653         363           220,687         110,602         110,085         211,688         114,548         97,140         432,375         225,150         207,225           29,333         14,692         14,641         34,891         17,252         17,639         64,224         31,944         32,280           52,335         26,009         26,326         53,017         25,635         27,382         105,352         51,644         53,708           27,588         12,658         14,930         25,494         12,754         12,740         53,082         25,412         27,670           91,469         46,951         44,518         77,670         45,645         32,025         169,139         92,596         76,543           17,537         9,135         8,402	Persons.         Males.         Females.         Persons.         Males.         Females.         Persons.         Males.         Females.         Persons.         Males.         Females.         Persons.         Males.         Females.         Persons.           220,984         110,769         110,215         212,407         115,034         97,373         433,391         225,803         207,588         314,850           297         167         130         719         486         233         1,016         653         363         940           220,687         110,602         110,085         211,688         114,548         97,140         432,375         225,150         207,225         313,910           29,333         14,692         14,641         34,891         17,252         17,639         64,224         31,944         32,280         46,899           52,335         26,009         26,326         53,017         25,635         27,382         105,352         51,644         53,708         82,010           27,588         12,658         14,930         25,494         12,754         12,740         53,082         25,412         27,670         37,193           91,469         46,951         44,51	Persons.         Males.         Females.         Persons.         Males.         Females.         Persons.         Males.         Females.         Persons.         Males.         Females.         Persons.         Males.         Females.         Persons.         Males.         Females.         Persons.         Males.         Persons.         Persons.         Males.         Persons.         Persons.         Persons.         Persons.

No. 23.

Ages.—Return showing, at different periods of age, the proportion of Sexes and the percentage of Population in the Urban and Rural parts of the Colony, at the Census of 1881.

Proportion of Sexes.

	Sy	dney and Subu	rbs.	Towns and	Villages of 100 and over.	Inhabitants		Total Urban.			Total Rural.	
Ages.	Proportion of Males in . 100 persons.	Proportion of Females in 100 persons.	Proportion of Females to 100 Males.	Proportion of Males in 100 persons.	Proportion of Females in 100 persons.	Proportion of Females to 100 Males.	Proportion of Males in 100 persons.	Proportion of Females in 100 persons.	Proportion of Females to 100 Males.	Proportion of Males in 100 persons.	Proportion of Females in 100 persons.	Proportion of Females to 100 Males.
All ages All specified ages	 50 01 50 12	49·99 49·88	99:50 99:52	54·16 54·11	45·84 45·89	84·65 84·81	52·10 52·07	47·90 47·93	91·93 92·05	57·85 57·94	42·15 42·06	72·82 72·59
Under 5 years 5 years and under 15 15 ,, 21 21 ,, 50 50 ,, 70 70 ,, upwards	 50·09 49·79 45·88 51·33 52·09 47·71	49.91 50.21 54.12 48.67 47.91 52.29	99·65 101·22 117·96 94·82 91·97 109·60	49 44 48 34 50 03 58 77 63 99 66 23	50·56 51·66 49·97 41·23 36·01 33·77	102·24 106·82 99·88 70·15 56·27 50·99	49·74 49·02 47·90 54·75 58·05 58·04	50·26 50·98 52·10 45·25 41·95 41·96	100 ·84 104 ·00 108 ·77 83 ·38 72 ·26 72 ·29	51.65 52.64 53.50 62.71 67.13 69.76	48·35 47·36 46·50 37·29 32·87 30·24	93 62 89 96 86 89 59 45 48 96 43 35

## PERCENTAGE OF POPULATION.

	Persons.	Males.	Females.	Persons.	Males.	Females.	Persons.	Males.	Females.	Persons.	Males.	Females.
All specified ages	100.00	100.00	100.00	100.00	100.00	100.00	100.00	100 00	100.00	100.00	100.00	100.00
Under 5 years 5 years and under 15 15 ,, 21 21 21 ,, 50 50 ,, 70 ,, upwards	13·29 23·71 12·50 41·45 7·95. 1·10	13 28 23 52 11 45 42 45 8 26 1 04	13·30 23·92 · 13·56 • 40·43 7·63 1·16	16·48 25·05 12·04 36·69 8·30 1·44	14.97 22.47 11.13 39.85 9.82 1.76	18·16 28·19 13·12 32·96 6·51 1·06	14·85 24·37 12·28 39·12 8·12 1·26	14·19 22·94 11·29 41·12 9·05 1·41	15 58 25 92 - 13 35 36 94 7 10 1 11	14·94 26·12 11·85 37·18 8·44 1·47	13·35 23·79 10·96 40·33 9·80	17·12 29·33 13·06 32·86 6·58 1·05

No. 24.

Ages.—Return showing the number of Males of the age of 21 years and upwards, and the estimated number of \*Electors in each Electorate.

Electorate.	Number of Members.	Population.	Males 21 years and over.	Estimated number of Electors.	Estimated proportion of Electors in every 100 persons.	Estimated number of Electors to a Member.
Total of 72 Electorates	108	751,468	211,813	195,869	26.06	1,814
1. Albury	1	5,715	1,657	1,494	26.14	1,494.
2. Argyle	2	10,365	2,564	2,518	24.29	1,259
3. Balmain	1	16,929	4,051	3,904	23.06	3,904
4. Balranald	2	8,135	3,831	3,446	42.36	1,723
5. Bathurst	. 1	7,221	1,835	1,514	20.97	1,514
6. The Bogan	. 2	13,044	4,714	4,368	33.48	2,184
7. Boorowa	. 1	4,306	1,170	1,134	26.33	1,134
8. Bourke	. 1	8,125	4,161	3,780	46.52	3,780
9. Braidwood	. 1	6,948	. 1,689	1,417	20.39	1,417
10. Camden	. 2	15,723	3,965	3,791	24.11	1,895
11. Canterbury	. 2	22,434	5,158	5,076	22.62	2,538
12. Carcoar	. 2	10,482	2,818	2,643	25.21	1,321
13. The Clarence	. 1	6,752	1,749	1,685	24.95	1,685
14. Central Cumberland	. 2	15,256	4,554	3,762	24.66	1,881
15. Durham	. 1	5,945	1,392	1,383	23.26	1,383
16. Eden	. 2	11,484	3,059	2,843	24.75	1,421
17. Forbes	. 2	7,759	2,598	2,483	30.71	1,241
18. The Glebe	. 1	10,856	2,451	2,443	22.50	2,443
19. Glen Innes	. 1	6,900	3,060	1,766	25.59	1,766
20. Gloucester	. 1	5,643	1,514	1,492	26.44	1,492
21. Goulburn	. 1	6,839	1,758	1,541	22.53	1,541
22. Grafton	. 1	7,744	1,976	1,892	24.43	1,892
23. Grenfell	. 1	5,546°	1,804	1,724	31.08	1,724
24. Gundagai	. 1	6,531	1,801	1,751	26.81	1,751
25. Gunnedah		7,488	2,496	2,377	31.74	2,377
26. The Gwydir		5,490	2,054	1,899	34.60	1,899
27. Hartley	. 1	. 8,673	2,770	- 2,709	31.23	2,709
28. The Hastings and Manning.	}	9,309	2,268	2,241	24.07	1,120
29. The Hawkesbury	1	8,699	2,004	1,945	22.36	1,945
30. The Hume	_	9,281	2,919	2,709	29.19	1,354
31. The Hunter	1	5,530	1,197	1,181	21.35	1,181
32. The Upper Hunter	1 .	11,321	2,730	2,602	22.98	1,301
33. Illawarra	_	7,209	1,676	1,638	22.72	1,638
34. Inverell	1 ,	7,186	2,494	1,709	23.78	1,709
35. Kiama	i	5,735	1,264	1,253	21.85	1,253
36. The Macleay	$\frac{1}{2}$	7,123	1,658	1,644	23.08	1,644 994
37. East Macquarie	ŀ	8,187 4,641	2,450	1,988	24.28	
38. West Macquarie	$\begin{bmatrix} 1 \\ 1 \end{bmatrix}$		1,165	1,111	23·94 20·59	1,111 845
39. East Maitland	1	4,103 5,703	1,027 1,315	1,257	20.59	1,257
41 Malana	1	6,877	1,840	1,783	25.92	1,783
41. Molong		0,011	1,040	1,103	. 20 92	1,100

<sup>\*</sup> Males 21 years and over, exclusive of police, soldiers, Chinese and aborigines, and of prisoners in Gaols and inmates of Asylums.

XXXII

No. 24.—continued.

1		•	Number of Members.	Population.	Males 21 years and over.	Estimated number of Electors.	Estimated proportion of Electors in every 100 persons.	Estimated number of Electors to a Member.
	Monaro		2	10,751	2,830	2,515	23.39	1,257
1	Morpeth		1	4,944	1,101	1,091	22.07	1,091
	Mudgee	•••	3	17,977	5,010	4,248	23.63	1,416
1 :	The Murray		2	8,908	2,983	2,662	29.88	1,331
	The Murrumbidgee		2	18,347	7,196	6,414	34.96	3,207
	The Namoi		. 1	5,609	2,018	1,859	33.14	1,859
	The Nepean		1	6,031	1,509	1,492	24.74	1,492
	Newcastle		2	15,596	3,993	3,764	24.13	1,882
	New England		2	15,222	4,870	4,666	30.65	2,333
l '	Newtown		2	15,745	3,586	3,564	22.63	1,782
ı		•••	2	14,773	3,235	3,146	21.29	1,573
1	•		2	9,472	2,361	2,231	23.55	1,115
	Paddington	··· ·	2	20,220	4,546	4,283	21.18	2,141
		•••	. 1	8,432	2,942	1,988	23.57	1,988
'		,	. 1	7,021	1,503	1,459	20.78	1,459
i .	7		. 1	5,459	1,430	1,387	25.41	1,387
			. 2	23,638	5,775	$5,\!493$	23.24	$2,7\dot{4}6$
			. 1	9,266	2,672	2,624	28.32	2,624
	Shoalhaven	··· ·	. 1	8,393	2,005	1,966	23.42	1,966
61.	St. Leonards	, .	. 1	11,010	2,728	2,588	23.50	2,588
			. 4	29,263	8,660	7,814	26.70	1,953
	• •		. 4	36,612	9,615	9,243	25.25	2,311
			. 4	37,504	10,913	10,348	27.59	2,587
١.	Tamworth		. 2	13,238	3,974	3,847	29.06	1,923
			. 1	4,855	1,631	1,261	25.97	1,261
	Tumut		. 1	6,685	1,786	1,555	23.26	1,555
	-	•••	. 1	6,034	1,767	1,555	25.77	1,555
	•		. 1	6,149	3,315	3,081	50.10	3,081
	Wollombi	,	. 1	5,334	1,165	1,153	21.61	1,153
	Yass Plains		. 1	7,893	1,940	1,843	23.35	1,843
72.	Young	•••	$\cdot \mid  2 \mid$	11,850	4,098	3,788	31.96	1,894

No. 25.

Birthplaces.—Summary Return of the Birthplaces of the People at the Census of 1881.

	,		Population.		Perc	centage of Popula	tion.	Р	roportion of Sexe	s.
42-	Birthplaces.	Persons.	Males.	Females.	Persons.	Males.	Females.	Proportion of Males in 100 Persons.	Proportion of Females in 100 Persons.	Proportion of Females to 100 Males.
H	All Nationalities	751,4 <b>6</b> 8	411,149	340,319	100 00	100.00	100.00	54·71	45.29	82.77
	New South Wales	465,559	233,515	232,044	61.96	56.79	68:18	50·15	49.95	99.37
	Other Australian Colonies	44,708	24,780	19,928	5.94	6.03	5 87	55.42	44.58	80.46
	Aborigines ,	1,643	938	705	0.22	0.23	0.20	57.09	42.91	75.16
	Great Britain, Ireland, and other British possessions	208,512	125,668	82,844	27.74	30.56	24.34	60·26	39.74	65.92
	Total, British Subjects	720,422	384,901	335,521	95.86	93.61	98:59	53.42	<b>46</b> ·58	87 17
	Foreign Countries	28,516	24,698	3,818	3.80	6.01	1.12	86.61	13.74	15.45
	Unspecified and born at Sea	2,530	1,550	980	0.34	0.38	0.29	61.26	39·13	$63 \cdot 22$

No. 26.

BIRTHPLACES.—Return showing the Number of Persons of different Birthplaces, at the Censuses of 1861, 1871, and 1881 respectively, and the Increase or Decrease of the same in the two decennial periods 1861–71 and 1871–81.

·		•		P	opulation	1.					Incre	ease or D	ecrease in	the De	cennial P	eriod 186	1-71.			Increase	e or Decr	ease in t	he Dece	nnial Pe	eriod 187	1-81.	
Gtrica arbana barra		1861.			1871.	İ		1881.		1	Numerica	1.	С	entesima	al.		esimal An Average.		1	vumerica	l.	Ce	entesima	.i.		imal Ai	
Countries where born.	Persons.	Males.	Females.	Persons.	Males.	Females.	Persons.	Males.	Females.	Persons.	Males	Females.	Persons.	Males.	Females.	Persons.	Males.	Females.	Persons.	Males.	Females.	Persons.	Males.	Females.	Persons.	Males.	Females.
All Countries	350,860	198,488	152,372	503,981	275,551	228,430	751,468	411,149	340,319	153,121	77,063	76,058	43.64	38.82	49.91	4.36	3.88	4.99	247,487	135,598	111,889	49.10	49:20	48.95	4.91	4.92	4.90
New South Wales Victoria Queensland South Australia Western Australia Tasmania New Zealand Fiji Australia Undefined Aborigines	160,298 1,802 325 497 36 1,363 671	80,106 912 173 261 23 708 365	80,192 890 152 236 13 655 306	294,244 6,397 2,118 1,637 145 2,092 1,057 	147,877 3,399 1,088 885 74 1,156 546	146,367 2,998 1,030 752 71 936 511  274	465,559 25,006 5,493 3,260 278 4,054 2,913 194 3,510 1,643	233,515 14,328 2,781 1,824 155 2,223 1,535 115 1,819 938	282,044 10,678 2,712 1,436 123 1,831 1,378 79 1,691 705	133,946 4,595 1,793 1,140 729 386  983	67,771 2,487 915 624 51 448 181	66,175 2,108 878 516 58 281 205	\$3.56 254.99 53.48 229.37 302.77 551.69 57.53	\$4.60 272.69 68.27 239.08 221.74 528.90 49.59	82:52 236:85 42:90 218:64 446:15 577:63 66:99	S:36 25:50 5:35 22:94 30:28 55:17 5:75	8·46 27·27 6·33 23·91 22·17 52·89 4·96	8·25 23·68 4·29 21·86 44·61 57·76 . 6·70	171,315 18,609 3,375 1,623 133 1,962 1,856 194 3,510 660	85,638 10,929 4,693 939 81 1,067 989 115 1,819 229	85,677 7,680 1,682 684 52 895 867 79 1,691 431	159·34 99·14 91·72 93·78 175·59	57.91 321.24 155.60 104.97 109.46 92.30 181.13	58·53 256·17 163·30 90·95 73·24 95·61 169·66	5·82 29·09 15·93 9·91 9·17 9·38 17·56	5·79 32·12 15·56 10·50 10·95 9·23 18·11  3·23	5.85 25.62 16.33 9.09 7.32 9.56 16.97
Total, Australasia	164,992	82,548	82,444	308,673	155,734	152,939	511,910	259,233	252,677	143,681	73,196	70,495	87.08	S8·66	85.21	8.71	8:87	8 55	203,237	103,499	99,738	65.84	66.45	65.21	6.59	6.64	6.52
England	84,152 1,378 18,222 54,829 3,469	53,163 912 11,006 27;611 2,258	30,989 466 7,216 27,218 1,211	87,334 1,870 20,041 62,943 1,979	55,664 1,235 12,139 31,925 1,404	31,670 635 7,902 31,018 575	107,574 3,100 25,079 69,192 3,567	68,769 2,018 15,828 36,494 2,559	38,805 1,082 9,251 32,698 1,008	3,182 492 1,819 8,114 1,490 decrease	2,501 323 1,133 4,314 854 decrease	681 169 686 3,800 636 decrease	3.78 35.70 9.98 14.79 42.95 decrease	4:70 35:41 10:29 15:62 37:82 decrease	2·20 36·26 9·51 13·96 47·48 decrease	0:38 3:57 1:00 1:48 4:29 decrease	0.47 3.54 1.03 1.56 3.78 decrease	0.22 3.63 0.95 1.40 4.75 decrease	20,240 1,230 5,038 6,249 1,588	13,105 783 3,689 4,569 1,155	7,135 447 1,349 1,680 433	23·16 65·77 25·13 9·92 80·24	23.54 63.48 30.38 14.31 82.26	22·52 70·39 17·07 5·41 75·30	2·32 6·58 2·51 0·99 8·02	2·35 6·35 3·04 1·43 8·23	2·25 7·04 1·71 0·54 7·53
Total, British Subjects	327,042	177,498	149,544	482,840	258,101	224,739	720,422	384,901	335,521	155,798	80,603	75,195	47.64	45.97	50.28	4.76	4.60	5.03	237,582	126,800	110,782	49.20	49.12	49.29	4.92	4.91	4.93
United States France	1,067 690	906 517	161 173	1,340 891	1,080 724	260 167	2,518 1,497	1,947 1,205	571 292	273 201	174 207	99 6 decrease	25·58 29·13	19·20 40·04	61.49 3.46 decrease	2·56 2·91	1 92 4 00	6·15 0·35 decrease	1,178 606	867 481	311 125	87:91 68:01	.80·27 66·43	119·61 74·85	8·79 6·80	8*03 6*64	11·96 7·48
Belgium	12,988 2,742	3,590    12,986 2,465	1,877	6,623    7,220	4,576  7,208 2,775	2,047	97 279 7,521 1,069 1,755 322 327 482 521 120 165 10,205	78 247 5,367 934 1,668 282 297 431 469 83 149 10,141 1,400	19 32 2,154 135 87 40 30 51 52 37 16 64 241	1,156  5,768 decrease 435	5,778 dccrease 310	170	21·14  44·41 decrease 15·86	27 46	9·05  500·00	2-11	2.75 4.45 decrease 1.26	0·91  50·00 5·06	97 279 398 1,069 1,755 322 327 482 521 120 165 2,985 1,536 decrease	78 247 991 934 1,668 282 297 431 469 83 149 2,933	19 32 107 135 87 40 30 51 52 37 16 52 161 decrease					1.73 4.07 4.95 decrease	
tries. Born at Sea		526	338	1,424 466	759 328	665 138	1,691 836	. 947 603	744 233	1,424 398 decrease	759 198 decrease	665 200 decrease	46.07 decrease	37.64 decrease	59·17 decrease	4.61 decrease	3.76 decrease	5.92 decrease	267 370	188 275	79 95	18·75 79·40	24·76 83·84	11·88 68·84	1·87 7·94	2·48 8·38	1·19 6·88

No. 27.

Birthplaces.—Return showing the Percentage of Population of different Birthplaces, at the Censuses of 1861, 1871, and 1881 respectively, and the Percentage of Increase of the same, as compared with the total Increase of Population in the two decennial periods 1861–1871 and 1871–1881.

,			·		Percent	age of Pop	ulation.					Per	rcentage of	Total Increa	ise.	
Countries where born.		:	1861.			1871.			1881.		Decenni	al period 18	861–1871.	Decennia	al period 18	71–1881.
	Per	rsons.	Males.	Females.	Persons.	Males.	Females.	Persons.	Males.	Females.	Persons.	Males.	Females.	Persons.	Males.	Females.
All Countries	10	00.00 1	100.00	100.00	100.00	100:00	100:00	100.00	100.00	100.00	100.00	100.00	100.00	100.00	100.00	100.00
Victoria  Queensland  South Australia  Western Australia  Tasmania  New Zealand  Fiji  Australia undefined		0·52 0·09 0·14 0·01 0·39 0·19	40·36 0·46 0·09 0·13 0·01 0·36 0·18	52·62 0·59 0·10 0·15 0·01 0·43 0·20	58·38 1·27 0·42 0·32 0·03 0·42 0·21 	53·65 1·23 0·39 0·32 0·03 0·42 0·20 	64·08 1·31 0·45 0·33 0·03 0·41 0·22 	61·96 3·33 0·73 0·43 0·03 0·54 0·40 0·02 0·46 0·22	56·79 3·48 0·69 0·44 0·04 0·54 0·38 0·02 0·44 0·23	68·18 3·13 0·79 0·42 0·03 0·56 0·40 0·02 0·52 0·20	87·47 3·00 1·17 0·74 0·07 0·48 0·25 	87·94 3·22 1·19 0·81 0·07 0·58 0·23 	87·00 2·77 1·15 0·67 0·08 0·37 0·27 	$69.22 \\ 7.52 \\ 1.36 \\ 0.66 \\ 0.05 \\ 0.79 \\ 0.75 \\ 0.08 \\ 1.42 \\ 0.27$	63·16 8·06 1·25 0·69 0·06 0·79 0·72 0·08 1·34 0·17	76.58 6.86 1.50 0.61 0.05 0.80 0.77 0.07 1.51 0.39
Total, $f A$ ustralasia	4	7.02	41.59	54.10	61.24	56.50	66·95	68.12	63.05	74.25	93.82	94.96	92.67	82.12	76.32	89·14
Wales Scotland	1	0·39 5·20	26·78 0·47 5·54 13·91 1·14	20·33 0·31 4·75 17·86 0·79	17:33 0:37 3:98 12:49 0:39	20·21 0·45 4·41 11·58 0·51	$13.87 \\ 0.28 \\ 3.46 \\ 13.58 \\ 0.25$	14·31 0·41 3·34 9·21 0·47	16.72 $0.49$ $3.85$ $8.88$ $0.62$	$   \begin{array}{c}     11.40 \\     0.32 \\     2.72 \\     9.60 \\     0.30   \end{array} $	2·08 0·32 1·19 5·30 0·97 decrease	3·24 0·42 1·47 5·59 1·11 decrease	0.89 0.22 0.90 4.99 0.83 decrease	8·18 0·49 2·03 2·53 0·64	9·67 0·58 2·72 3·37 0·85	6·38 0·40 1·20 1·50 0·39
Total, British Subjects	9	3.20	89.43	98·14	95.80	93.66	98:39	95.86	93.61	98·59	102.71	105· <b>6</b> 8	99.67	- 95-99	93.51	99.01

		٠.					Percen	tage of Pop	ulation.	•		**************************************		P	ercentage of	Total Incre	ase.	
Countries v	where bo	rn.			1861.			1871.	_		1881.		Decenni	al period 18	361-1871.	Decenni	al period 18	371-1881.
				Persons.	Males.	Females.	Persons.	Males.	Females.	Persons.	Males.	Females.	Persons.	Males.	Females.	Persons.	Males.	Females.
				1												Ī		1
Foreign—		-																
United States				0.31	0.46	0.11	0.27	0.39	0.11	0.34	0.48	0.17	0.18	0.23	0.13	0.48	0.64	0.28
France	•••	•••	•••	0.20	0.26	0.11	0.18	0.26	0.07	0.20	0.29	0.09	0.13	0.27	0.01	0.25	0.35	0.11
Belgium								•••••	•••••	0.01	0.01	0.00	.,		decrease.	0.04	0.05	0.02
$\mathbf{Holland}$	•••							•••••		0.03	0.06	0.01				0.11	0.18	0.03
Germany				1.56	1.80	1.24	1.32	1.66	0.90	1.00	1.30	0.63	0.75	1.27	. 0.24	0.36	0.59	0.09
Denmark	• • •				٠	:				0.14	0.23	0.04				0.43	0.69	0.12
Sweden and No	orway	•••								0.23	0.45	0.02				0.71	1.23	0.08
Russia		• • •					*****			0.04	0.07	0.01				0.13	0.21	00.3
Austria	•••				•••••	•••••				0.04	0.07	0.01				Ö·13	0.22	0.03
Switzerland	• • •	•								0.06	0.10	0.02				0.20	0.32	0.05
Italy					•••••					0.07	- 0.11	0.02				0.21	0.35	0.05
Spain										0.01	0.02	0.01				0.05	0.06	.0.03
Portugal		• • • •								0.02	0.03	0.00				0.07	0.11	0.01
China		•••		3.71	6.54		1.43	2.62	0.01	1.36	2.46	0.02	3.75	7.48	0.01	. 1.20	0.16	0.05
Islands of the		and o	other		•								decrease.	decrease.				
Foreign Cour	ntries	•••	• • • •	0.78	1.25	0.18	0.63	1.01	0.17	0.522	0.34	0.07	0.28	0.40	0.17	0.62 decrease	1·01 decrease.	0.14
Born at sea		•••.			•••••	• • • • • • •	0.28	0.28	0.29	.0.22	0.23	0.22	0.92	0.98	0.87	decrease.	decrease.	decrease.
Unspecified	•••	•••		0.24	0.26	0.22	0.09	0.12	0.06	0.11	0.14	0.07	0·25 decrease.	0·24 decrease.	0.25 decrease.	0.15	0.20	0.08
									`	men or							1	

No. 28.

BIRTHPLACES.—Return showing the proportion of Sexes of persons of different Birthplaces, at the Censuses of 1861, 1871, and 1881 respectively.

		1861.			1871.			1881.	·
Birthplaces.	Proportion of Males in 100 Persons.	Proportion of Females in 100 Persons.	Proportion of Females to 100 Males.	Proportion of Males in 100 Persons.	Proportion of Females in 100 Persons.	Proportion of Females to 100 Males.	Proportion of Males in 100 Persons.	Proportion of Females in 100 Persons.	Proportion of Females to 100 Males.
					•				
All Countries	56.57	43.43	76.76	54.67	45.33	82.89	54.71	45.29	82.77
British.				•					
New South Wales Victoria Queensland South Australia Western Australia Tasmania New Zealand Fiji Australia unspecified Aborigines	54·40 	50·03 49·39 46·77 47·19 36·11 48·06 45·60	100·11 97·58 87·86 90·42 56·52 92·51 83·83 	50·26 53·13 51·37 54·06 51·03 55·26 51·66  72·12	49·74 46·87 48·63 45·94 48·97 44·74 48·34  27·88	98·98 88·20 94·66 84·97 95·94 80·96 93·59  38·64	50·16 57·30 50·63 55·95 55·75 54·83 52·69 59·28 51·82 57·09	49·84 42·70 49·37 44·05 44·25 45·17 47·31 40·72 48·18 42·91	99·37 74·52 97·52 78·72 79·35 82·36 89·77 68·69 92·96 75·16
Total, Australasia	50.03	49.97	99.87	50.45	49.55	98:20	50.64	49:36	97:47
England Scotland Ireland Other British Possessions	63·17 66·18 60·40 50·36 65·09	36·83 33·82 39·60 49·64 34·91	58·29 51·09 65·56 98·58 53·63	63·74 66·05 60·57 50·72 70·95	36·26 33·95 39·43 49·28 29·05	56·89 51·41 65·09 97·16 40·95	$\begin{array}{c} 63.92 \\ 65.09 \\ 63.11 \\ 52.74 \\ 71.74 \end{array}$	36·08 34·91 36·89 47·26 28·26	56·43 53·62 58·44 89·60 39·39
Total, British Subjects	54.27	45.73	84.25	53.45	46.55	87.08	53.42	46.58	87.17
Foreign, &c.									
United States France Belgium Holland Germany Denmark Sweden and Norway Russia Austria Switzerland Italy Spain Portugal China Islands of the Pacific and other Foreign Countries Born at Sea Unspecified	84·91 74·92  65·67  99·98 89·90  60·88	15·09 25·08  34·33  0·02 10·10  39·12	17·77 33·46  52·28  0·02 11·24  64·25	80·60 81·26  69·09  99·84 87·34 53·30 70·39	19·40 18·74  30·91       	24·07 23·06  44·73  0·17 14·48 87·61 42·07	77 32 80 50 80 41 88 53 71 36 87 37 95 04 87 57 90 82 90 02 69 16 89 76 99 37 85 31 56 00 71 77	22·68 19·50 19·59 11·47 28·64 12·63 4·96 12·43 9·18 10·58 9·98 30·84 10·24 0·63 14·69 44·00 28·23	29·32 24·23 24·36 12·95 40·13 14·45 5·21 14·18 10·10 11·83 11·08 44·58 10·74 0·63 17·21 78·56 38·64

No. 29.

Birthflaces.—Return showing the number of Persons of different Birthflaces in the Urban and Rural parts of the Colony, at the Census of 1881.

				-		•	Sydi	ney and Subr	ırbs.		Villages, &c. abitants and			Total Urban.	,		Total Rural.	
					•		Persons.	Males.	Females.	Persons.	Males.	Females.	Persons.	Males.	Females.	Persons.	Males.	Females.
All Countrie	es			•••		•••	220,984	110,769	110,215	212,407	115,034	97,373	433,391	225,803	207,588	314,850	182,187	132,663
New South	Wales						125,665	59,551	66,114	137,501	67,270	70,231	263,166	126,821	136,345	202,177	106,492	95,685
Victoria	• • •	• • •	•••	•••	•••		5,743	2,897	2,846	7,729	4,414	3,315	13,472	7,311	6,161	11,510	6,993	4,517
Queensland		•••	• • •	•••	•••	• • • •	2,477	1,194	1,283	1,214	613	601	3,691	1,807	1,884	1,791	963	828
South Austr		• • • •	• • •	•••	• • •	• • • •	630	310	320	1,057	585	. 472	1,687	895	792	1,571	927	644
Western Au	istralia	• • • •	• • •	•••	• • •	•••	118	58	60	62	36	26	180	94	86	94	58	36
Tasmania	,	• • •	• • •	• • •	• • •	•••	1,822	831	991	882	527	355	2,704	1,358	1,346	1,330	845	485
New Zealan	d	• • •	• • •	• • •	• • •	• • • •	1,675	825	850	492	269	223	2,167	1,094	1,073	738	433	305
Fiji		,	•••	• • • •	• • •	•••	97	53	44	39	24	15	136	77	59	58	38	20
Australia U	ndefine	ed	•••	•••	• • • •	• • • •	1,087	498	589	972	506	466	2,059	1,004	1,055	1,451	815	636
Aborigines	• • •	• • •	•••	•••	• • •	•••	3	2	1	657	359	298	660	361	299	983	577	406
	Total	, Austra	lasian	•••			139,317	66,219	73,098	150,605	74,603	76,002	289,922	140,822	149,100	221,703	118,141	103,562
England		•••		•••			40,029	22,478	17,551	26,384	17,378	9,006	66,413	39,856	26,557	39,787	27,547	12,240
Wales			<i>:</i>				734	451	283	932	594	338	1,666	1.045	621	1,401	940	461
Scotland					···		7,608	4,436	$3,\!172$	6,888	4,315	2,573	14,496	8,751	5,745	10,332	6,833	3,499
Ireland							23,944	10,216	13,728	18,150	10,115	8,035	42,094	20,331	21,763	26,950	16,022	10,928
Other Britis	h Poss	essions					1,408	894	514	792	590	202	2,200	1,484	716	1,227	935	292
	Total	, British	Subjec	cts			213,040	104,694	108,346	203,751	107,595	96,156	416,791	212,289	204,502	301,400	170,418	130,982
United Stat	es			•••			1,053	692	361	531	443	88	1,584	1,135	449	823	702	121
France				•••	• • •		564	410	154	316	258	58	880	668	$2\overline{12}$	489	409	80
Belgium		• • •					49	33 1	16	18	17	1	67	50	17	30	28	2
Holland							99	. 82	17	68	62	6	167	.144	23	106	97	9
Germany			• • •				1,910	1,384	526	2,220	1,530	690	4,130	2,914	1,216	3,360	2,423	937
Denmark		• • •					381	306	75	254	229	25	635	535	100	397	362	35
Sweden and	Norwa	ay					566	501	65	402	394	8	968	895	73	637	623	14
Russia		•					134	105	29	72	68	4	206	173	33	115	108	. 7
$\mathbf{A}$ ustria			• • •				144	123	21	68 (	65	3	212	188	24	107	101	6
Switzerland	•••	•••					120	, 97	23	143	131	12	263	228	35	218	202	16
Italy .:.							211	177	34	115	109	6	326	286	40	184	172	12
Spain			•••				51	31	20	25	20	5	76	51	$\overline{25}$	43	31	12
Portugal	<b>.</b>			•••			69	58	11	37	35	2	106	. 93	13	56	53	3
Chinese							1,321	1,280	41	3,428	3,420	8	4,749	4,700	49	5,430	5,415	15
Islands of th	ie Paci	ific and o	other F	oreign (	Countri	es	546	419	127	279	233	46	825	652	173	433	370	63
Born at Sea		•••	•••				582	287	295	445	255	190	1,027	542	485	664	405	259
Unspecified			•••	•••	•••		144	90	54	235	170	65	379	260	119	358	268	90
. *														,				

No. 30.

Birthplaces.—Return showing, for the Urban and Rural parts of the Colony, the Percentage of persons of different Birthplaces, at the Census of 1881.

Birthplaces.	Sydr	ney and Subur	bs.		s and Villages nhabitants an			Total Urban.			Total Rural.	
211111111111111111111111111111111111111	Persons.	Males.	Females.	Persons.	Males.	Females.	Persons.	Males.	Females.	Persons.	Males.	Females.
All Countries	100.00	100.00	100.00	100.00	100.00	100.00	100.00	100.00	100.00	100.00	100.00	100.00
New South Wales	56.87	53.76	60.00	64.73	58.48	$72\cdot12$	60.72	56.16	65.68	64.21	58.45	72.13
Victoria	2.60	2.61	2.57	3 64	3.84	3.40	3⋅10	$3 \cdot 24$	2.97	3.66	3.84	3.40
Queensland	1.12	1.08	1.17	0.57	0.53	0.62	0.86	0.80	0.91	0.57	0.53	0.62
South Australia	0.28	0.28	0.29	0.50	0.51	0.49	0.39	0.40	0.38	0.49	0.51	0.49
Western Australia	0.05	0.05	0.05	0.03	0.03	0.03	0.04	0.04	0.04	, 0.03	<b>√</b> 0.03	0.03
Tasmania	0.82	0.75	0.90	0.41	0.46	0.37	0.63	0.60	0.65	0.42	0.46	0.36
New Zealand	0.75	0.75	0.77	0.23	0.23	0.23	0.50	0.49	0.52	0.23	0.24	0.23
Fiji	0.04	0.05	0.04	0.02	0.02	0.01	0.03	0.03	0.03	0.02	0.02	0.02
Australia Undefined	0.49	0.45	0.53	0.46	0.44	0.48	0.47	0.44	0.50	0.46	0.45	0.48
Aborigines	0.00	0.00	0.00	0.31	0.31	0.30	0.15	0.16	· 0·14	0.35	0.31	0.38
Total, Australasian	63.04	59.78	66.32	70.90	64.85	78.05	66.89	62:36	71.82	70.44	64.84	78.13
England	18:11	20.29	15.92	12.43	15.12	9.25	15.33	17.66	12.80	12.63	15:11	9.23
Wales	0.33	0.40	0.26	0.44	0.52	0.34	0.38	0.46	0.30	0.45	0.52	0.35
Scotland	3.44	4.01	2.87	3.24	3.75	2.66	3.35	3.88	2.76	3.28	3.75	2.64
Ireland	10.84	$9.\overline{22}$	12.46	8.55	8.80	8.25	9.71	9.00	10.48	8.56	8.79	8.23
Other British Possessions	0.64	0.81	0.47	0.37	0.50	0.20	0.51	0.66	0.35	0.39	0.52	0.22
Total, British Subjects	$\frac{0.01}{96.40}$	$\frac{34\cdot51}{94\cdot51}$	98.30	95.93	93.54	98.75	96.17	94.02	98.51	95.75	93.53	98.80
United States	0.48	0.62	0.33	0.25	0.38	0.09	0.37	0.50		0.26	0.38	0.09
Trong on	0.26	0.37	0.14	0.15	0.22	0.06	0.20	0.30	0.10	0.15	0.22	0.06
Dolorium	0.02	0.03	0.01	0.00	0.01	0.00	0.01	0.02	0.01	0.01	0.01	0.00
Talland	0.02	0.03	0.01	0.03	0.05	0.01	0.04	0.06	0.01	0.03	0.05	0.00
Common	0.87	1.25	0.48	1.04	1.33	0.71	0.95	$1.\overline{29}$	0.59	1.07	1.33	0.70
70 1	0.17	0.28	0.07	0.12	0.19	0.03	0.14	$0.\overline{23}$	0.05	0.12	0.19	0.02
Swaden and Masses	0.26	0.45	0.06	0.12	0.34	0.01	0.22	0.39	0.04	0.20	0.34	0.01
Durania	0.06	0.09	0.03	0.03	0.05	0.00	0.05	0.07	0.02	. 0.03	0.06	0.00
Anatria	0.06	0.09	0.03	0.03	0.05	0.00	0.05	0.08	0.01	0.03	0.06	0.00
Conitrouland	0.05	0.10	0.02	0.03	0.11	0.02	0.06	0.10	0.02	0.07	0.11	0.01
	1	0.16	0.02	0.07	0.09	0.01	0.07	0.13	0.02	0.06	0.09	0.00
Italy	0.09	0.03	0.03	0.03	0.09	0.00	0.02	0.02	0.01	0.01	0.01	0.00
Spain		0.03		0.01	$0.02 \\ 0.03$	0.00	0.02	0.04	0.00	0.01	$0.01 \\ 0.03$	0.00
Portugal	0.03		0.01		2.97	0.00	1.09	2.08	$0.00 \\ 0.02$	1.72	2.97	0.01
China	0.60	1.16	0.04	0.61	2.97	0.01	1.09	4.00	0.02	1.12		
Islands of the Pacific and other	0.05	0.00		0.10	0.00	0.05	0.19	0.90	0.08	0.13	0.20	0.04
Foreign Countries	0.25	0.38	0.11	0.13	0.20 '	0·05		0.29	0.08 0.23	$0.13 \\ 0.21$	$0.20 \\ 0.22$	0.19
Born at Sea	0.26	0.26	0.27	0.21	0.22	0.17	0.24	0.24			0.22	0.19
Unspecified	0.07	0.08	0.05	0.14	0.20	0.07	0.10	0.14	0.06	0.14	0.50	0.07

No. 31.

Birthplaces.—Return showing, for the Urban and Rural parts of the Colony, the proportion of Sexes of persons of different Birthplaces, at the Census of 1881.

·	Syd	lney and Subu	rbs.	of 100	wns and Villa Inhabitants ar	ges id over.		Total Urban.			Total Rural.	,
Birthplaces.	Proportion of Males in 100 Persons.	Proportion of Females in 100 Persons.	Proportion of Females to 100 Males.	Proportion of Males in 100 Persons.	Proportion of Females in 100 Persons.	Proportion of Females to 100 Males.	Proportion of Males in 100 Persons.	Proportion of Females in 100 Persons.	Proportion of Females to 100 Males.	Proportion of Males in 100 Persons.	Proportion of Females in 100 Persons.	Proportion of Females to 100 Males.
All Countries	´50·01	49.99	99·50	54·16	45.84	84.65	52·10	47.90	91.93	57.85	42.15	72.82
British— New South Wales	47:38	52.62	111.02	48·92	51.08	104:40	48·19	51.81	107.51	52.67	47.33	89.85
Victoria	50.44	49.56	98.24	57.11	42.89	75.10	$54 \cdot 27$	45.73	84.27	60.75	39.25	64.59
Queensland	48.20	51.80	107.46	50.49	49.51	98.04	48.93	51.07	104.26	53.76	46.24	85.98
South Australia	49.20	50.80	103-22	55.34	44.66	80.68	53.05	46.95	88.49	59∙01	40.99	69.69
Western Australia	49.15	50.85	103.45	58.06	41.94	$72 \cdot 22$	$52 \cdot 22$	47·78	91.49	61.70	38.30	62.07
Tasmania	45.61	44.39	119.25	59.75	40.25	67:36	50.22	49.78	99.12	63.53	36.47	57.39
New Zealand	49.25	50.75	103.03	54.67	45.33	82.90	50.48	49.52	98.08	58.67	41.33	70.44
Fiji	54.64	45.36	83.02	61.54	38.46	62.50	56.62	43.38	, 76·62	65.52	34.48	52.63
Australia undefined	45.81	54.19	118.27	52.06	47.94	92.09	48.76	51.24	105.08	56.17	43.83	78.04
Aborigines	66.66	33.33	50.00	54.64	45.36	83.01	54.77	45.23	82.55	53.28	46.72	87.69
Total, Australasia	47.53	52.47	110.23	· 49·54	50.46	101.87	48.57	51.43	105.87	53.26	46.74	87.74
England	56.15.	43.85	78.08	65.88	34.12	51.77	60.02	39.98	66.60		30.78	44.46
Wales	61.44	38.56	62.75	63.73	36.27	56.90	62;72	37.28	59.42	67.09	32.91	49.04
Scotland	58.31	41.69	71.50	62.64	37.36	59.63	60.36	39.64	65.65	66.13	33.87	51.21
Ireland	42.66	57.34	134.37	55.73	44.27	79.43	48.29	51.71	107.04	59.45	40.55	68.20
Other British Possessions	63.49	36.51	57.60	73.84	26.16	35.42	67.24	32.76	48.72	76.64	23.36	30.48
Total, British Subjects	49.14	50.86	103:48	52.80	47.20	89.36	50.93	49.07	96.33	56.52	43:48	76.92

Ī		. Sydney and	Suburbs.	of 100	owns and Villa Inhabitants ar	ges id over.	1	Total Urban.			Total Rural.	
	Birthplaces.	Proportion of Of Males in 100 Persons.	es in Females to	Proportion of Males in 100 Persons.	Proportion of Females in 100 Persons.	Proportion of Females to 100 Males.	Proportion of Males in 100 Persons.	Proportion of Females in 100 Persons.	Proportion of Females to 100 Males,	Proportion of Males in 100 Persons.	Proportion of Females in 100 Persons.	Proportion of Females to 100 Males.
42	Foreign—							,				
中	United States	65.71 34	29 52.17	83.43	16.57	19.86	71.65	28.35	39.56	85·30	14.70	17.23
	France	$72.69 \qquad 27$	37.56	81.64	19:36	22.48	75.91	24.09	. 31.73	83.64	16.36	19:56
	Belgium	67.35 32	·65 48·48	94.44	5.56	5.88	74.63	25.37	34.00	93.33	6.67	·7·14
	Holland	82.82	18 20.73	91.17	8.83	9.67	86.23	13.77	15.97	91.51	8.49	9.27
l	Germany	72.45 27	55 38.00	68.92	31.08	45.10	70.56	29.44	41.73	72.11	27.89	38.67
	Denmark	80:31 19	·69 24·51	90.15	9.85	10.91	84.25	15.75	18.69	91·18	8.82	9.67
	Sweden and Norway	88 51 11	·49 12·97	98.01	1.99	2.03	92.46	7.54	8.15	97.80	2.20	2.24
	Russia	78.36 21	·64 27·62	94.44	5.56	5.88	83.98	16.02	19.07	93.91	6.09	6.52
	Austria	85.41 14	59 17.07	95.59	4.41	4.61	88.68	11.32	12.76	94.38	5.62	5.94
ı	Switzerland	80.83	23.71	91:61	8.39	9.16	86.69	13:31	15.35	92.66	7.34	7.92
	Įtaly	83.88	19.21	94.78	5.22	5.50	87.73	12.27	13.98	93.48	6.52	6.97
	Spain	58.82 41	·18 64·51	80.00	20.00	25.00	67·10	32.90	49.02	72.09	27.91	38.71
	Portugal	84.06 15	·94 18·96	94.59	5.41	5.71	87.73	12.27	13.98	94.64	5.36	5.66
	China	96.89	11 3.20	99.77	0.23	0.23	98.96	1.04	1.04	99.72	0.28	0.28
	Islands of the Pacific and other Foreign Countries	76.74 23	26 30.31	83.51	16:49	19.74	79·03	20.97	26.53	85·45	14.55	17.03
	Born at sea	49:31 50	69 102.79	57.30	42.70	74.51	52.77	47.23	89.48	60.99	39.01	63.95
`	Unspecified	62.50 37	50 60.00	72.34	27.66	38.23	68 60	31.40	45.77	74.86	25.14	33.58

Religion.—Return showing the Numbers of the People of different Religious Persuasions, at the Censuses of 1861, 1871, and 1881 respectively, and the Increase or Decrease of the same in the two decennial periods 1861–1871 and 1871–1881.

No. 32.

		••••••		P	opulatio	n.	13		.,,,.		Incre	ase or D	ecrease in	the Dec	ennial Pe	riod 1861	.–1871.			Increase	or Decre	ease in t	he Dece	nnial Pe	riod 18	1-1881.	
Persuasions.		1861.			1871.			1881.		1	Numerica	l.		Centesime	ıl.		Centesima nual Aver		]	Numerica	1.	С	entesim	al.		entesim ual Ave	
,	Persons.	Males.	Females.	Persons.	Males.	Females.	Persons.	Males.	Females.	Persons.	Males.	Females.	Persons.	Males.	Females.	Persons.	Males.	Females.	Persons.	Males.	Females.	Persons.	Males.	Females.	Persons.	Males.	Females.
All Persuasions	350,860	198,488	152,372	503,981	275,551	228,430	751,468	411,149	340,319	153,121	77,063	76,058	43.64	38.82	49.91	4.36	3.88	4.99	247,487	135,598	111,889	49·10	49.20	48.98	4.91	4.92	4.89
PROTESTANTS. Church of England	159,958	91,212	68,746	229,243	126,827	102,416	342,359	187,055	155,304	69,285	35,615	32,670	43.31	39.05	48.98	4.33	3.90	4.90	113,116	60,228	52,888	49:34	47:49	51.64	4.93	4.75	5.16
Lutherans Presbyterians		19,187	15,505	49,122	26,941	22,181	4,836 72,545	3,573 •40,162	1,263 32,383	 14,430	7,754	6,676	41.59	40.41	43·06	 4·16	4.04	4·31	4,836 23,423	3,573 13,221	1,263 10,202	47 68	49.07	45.99	 4·77	 4·91	4.60
Wesleyan Methodists } Other Methodists }	23,682	11,962	11,720	36,275 3,291	18,419 1,742	17,856 1,549	57,049 7,303	29,155 3,810	27,894 3,493	} 15,884	8,199	7,685	67.07	68.54	65.57	6.70	6.85	6.26	20,774 4,012	10,736 2,068	10,038 1,944	57·26 121·90	58·29 118·71	56·21 126·15	5 <sup>.</sup> 73 12·19	5·83	5·62 12·62
Congregationalists	5,411	2,814	2,597	9,253 4,151	4,620 2,171	4,633 1,980	14,328 7,307	7,126 3,833	7,202 3,474	3,842	1,806	2,036	71.00	64.18	78:39	7·10	6.42	7:84	5,075 3,156	2,506 1,662	2,569 1,494	54·84 76·03	54·24 76·55	55·45 75·45	5·48 7·60	5·42 7·66	5·55 7·55
Unitarians	9,863	5,947	3,916	849 7,208	569 4,767	280 2,441	828 9,957	586 5,825	- 242 4,132	ll 1	1,560	785	23.78	26.23	20:05	2:38	2.62	2.01	21 decrease 2,749	1,058	38 decrease 1,691	2·47 decrease 38·13	2·98 22·19	13·57 decrease 69·27	0.25 decrease 3.81	0.30	1·36 decrease 6·93
Total Protestants	233,606	131,122	102,484	339,392	186,056	153,336	516,512	281,125	235,387	105,786	54,934	50,852	45.28	41.89	49 62	4.53	4·19	4.96	177,120	95,069	82,051	52·18	51.09	53.51	5.22	5.11	5:35
Catholics. Roman Catholics	99,193	51,095	48,098	145,932	75,347	70,585	207,020	108,203	98,817	46,739	24,252	22,487	47.12	47.46	46.75	4·71	4.75	4 68	61,088	32,856	28,232	41.86	43.60	39.99	4.19	4.36	4.00
Catholics undescribed		••••		1,695	912	783	586	330	256	1,695	912	783			••••			••••	1,109 decrease	582 decrease	527 decrease	65.42 decrease	63.81 decrease	67:30 decrease	6.54 decrease	6.38 decrease	6.73 decrease
Total Catholics	99,193	51,095	48,098 	147,627	76,259	71,368	207,606	108,533	99,073	48,434	25,164	23,270	48 83	49.25	48:38	4.88	4.92	4.84	59,979	32,274	27,705	40.62	42.32	38:34	4.06	4.23	3.83
Hebrews	1,759	1,072	687	2,395	1,370	1,025	3,266	1,858	1,408	. 638	298	338	36.15	27:80	49-10	3.61	2.78	4.92	871	488	383	36.36	35.62	37·36	3.64	3.56	3.74
Other Persuasions	3,393	2,418	975 {	1,166 5,946	685 3,895	481 2,051	1,042 13,697	662 9,686	380 4,011	3,719	2,162	1,557	109:61	89.41	159-69	10.96	8 94	15.97	124 decrease 7,751	23 decrease 5,791	101 decrease 1,960	10.63 decrease 130.35	3.36 decrease 148.67	21.00 decrease 95.56	1.06 decrease 13.04	0:34 decrease 14:87	2·10 decrease 9·56
Pagans	12,909	12,781	128	7,455	7,286	169	9,345	9,285	60	5,454 decrease	5,495 decrease	41	42.25 decrease	42.99 decrease	32.03	4·23 decrease	4.30 decrease	3.20	1,890	1,999	109 decrease	25.35	27:43	64·49 decreuse	2.54	2.47	6.45 decrease

No. 33.

Religion.—Return showing the Percentage of Population of different Religious Persuasions, at the Censuses of 1861, 1871, and 1881 respectively, and the Percentage of Increase of the same, as compared with the Total Increase of Population in the two decennial periods 1861–1871 and 1871–1881.

·				Perce	ntage of Popul	ation.				Tota	Percentage of l Increase i	p the	Tota	Percentage o	ı the
Persuasions.		1861.			1871.			1881.		D <sub>6</sub>	ecennial per 1861–1871.	iod	De	ecennial per 1871–1881.	iod
	Persons.	Males.	Females.	Persons.	Males.	Females.	Persons.	Males.	Females.	Persons.	Males.	Females.	Persons.	Malés.	Females.
All Persuasions	100 00	100.00	100 00	100.00	100.00	100.00	100.00	100.00	100.00	100.00	100.00	100.00	100.00	100.00	100.00
Protestants—															
Church of England	45.59	45.95	45.12	45.49	46.03	44.83	<b>4</b> 5·50	45.50	45.64	45.25	46.22	44.27	45.71	44.42	47.27
Lutherans					·		0.65	0.87	0.37				1.96	2.63	1.13
Presbyterians	9.89	9.67	10.18	9.75	9.77	9.71	9.66	9.77	9.52	9.42	10.06	8.78	9.46	9.75 .	9.12
Wesleyan Methodists	} 6.75	6.03	7.69	$_{7\cdot85}^{\left[ 7\cdot20\right] }$	$_{7\cdot31}^{\{6\cdot68\}}$	$8.49^{7.81}$	7.60	7.09	8.19	} 10:37	10.64	10.10	§ 8·39	7.92	8.97
Other Methodists	675	0.03	7.09	0.65	0.63	0.68	0.98	0.93	1.03	J 1031	10 04	1010	1.62	1.52	1.73
Congregationalists	1.54	1.42	1.70	1.83	1.68	2.03	1.91	1.73	2.12	2.51	2.34	2.68	2.05	1.85	2.30
Baptists	)			[0:82]	[0.79]	{0.87	0.98	0.93	1.02	)			( 1·28	1.23	1.33
Unitarians	· 2·81	2.99	2.57	$2.42\{0.17\}$	2.73 0.21	2.06 0.13	0.12	0.14	0.07	> 1·53	2.02	1.03	0.01	0.01	0.03
Other Protestants	)			[1.43]	$\lfloor 1.73 \rfloor$	1.06	1.33	1.41	1.21	)			1·11	0.78	decrease. 1.51
Total Protestants	66.58	66.06	·67·26	67:34	67.52	67.12	68.73	68.37	69.17	69.08	71.28	66.86	71.57.	70.11	73:33
Catholics—					<u></u>										
Roman Catholics	28.27	25.74	31.57	28.95	27.34	30.90	27.55	26.32	29.04	30.52	31.47	29.57	<b>24·6</b> 8	24.23	25.23
Catholics undescribed				0.34	0.34	0.34	0.08	0.08	0.07	•••••	•••••		0.44 decrease.	0.43 decrease.	0·47 decrease.
Total Catholics	28.27	25.74	31.57	29.29	27.68	31.24	27.63	26.40	29.11	31.63	32.65	30.60	24.24	23.80	24.76
													,		
Hebrews	0.50	0.54	0.45	0.48	0.49	0.45	0.44	0.45	0.41	0.42	0.39	0.44	0.35	0.36	0.34
Other Persuasions	0.97	1.22	0.64	$1.41$ $\left\{ egin{array}{c} 0.23 \\ \end{array}  ight\}$	$1.66^{\left\{0.25\right\}}$	$_{1\cdot 11}^{\{0\cdot 21\}}$	0.14	0.16	0.11	$\left. ight\} = 2 \cdot 43$	2.81	2.05	0.05	0.02 decrease.	0.09 decrease.
Unspecified Persuasions	)	·		[1.18]	[1.41]	[0.90	1.82	2.36	1.18	)			( 3.13	4.27	1.75
Pagans	3.68	6.44	0.08	1.48	2.65	0.08	1.24	2.26	0.02	3.56 decrease.	· 7·13	0.05	0.76	1.48	0.09 decrease.
	ŀ			, ,			1					[			

No. 34.

Religion.—Return showing, for the different Religious Persuasions, the Proportion of Sexes, at the Censuses of 1861, 1871, and 1881 respectively.

,	1861.			1871.			1881.	
Persuasions.	Proportion of Proportion of Males in 100 Persons.  Proportion of Females in 100 Persons.	Proportion of Females to 100 Males.	Proportion of Males in 100 Persons.	Proportion of Females in 100 Persons.	Proportion of Females to 100 Males.	Proportion of Males in 100 Persons.	Proportion of Females in 100 Persons.	Proportion of Females to 100 Males.
All Persuasions	56.57 43.43	76.76	54.67	45:33	82.89	54.71	45.29	82.77
Protestants—								
Church of England Lutherans Presbyterians Wesleyan Methodists Other Methodists Congregationalists Baptists Unitarians Other Protestants Total Protestants	52·01 47·99 60·30 39·70	$ \begin{array}{cccc}     75.37 \\     \\     80.81 \\     97.97 \\     92.29 \\     65.85 \\     \hline     78.16 \end{array} $	55·33 	44.67 	80·75 	54·64 73·88 55·36 51·10 52·17 49·73 52·46 70·77 58·50 54·43	45·36 26·12 44·64 48·90 47·83 50·27 47·54 29·23 41·50 45·57	83·02 35·35 80·63 95·67 91·68 101·06 90·63 41·30 70·93
Catholics—								
Roman Catholics Catholics undescribed	51.51 48.49	94·13	51·63 53·81	48·37 46·19	93·68 85·85	52.22 $56.31$	47·78 43·69	91·32 77·57
Total Catholics	51.51 48.49	94.13	51.66	48.34	93.59	$52 \cdot 28$	47.72	91.28
Hebrews	$ \begin{cases} 60.94 & 39.06 \\ 71.26 & 28.74 \\ 99.01 & 0.99 \end{cases} $	64·09 40·32 1·00	57·20 58·75 65·51 97·73	42·80 41·25 34·49 2·27	74·81 70·22 52·66 2·32	56·89 63·53 70·72 99·36	43·11 36·47 29·28 00·64	75·78 57·40 41·41 00·64

No. 35.

Religion.—Return showing the Number of Persons of different Religious Persuasions in the Urban and Rural Parts of the Colony, at the Census of 1881.

		Syd	ney and Subu	rbs.	Towns Inh	and Villages abitants and o	of 100 ver.		Total Urban.			Total Rural.	
Persuasions.		Persons.	Males.	Females.	Persons.	Males.	Females.	Persons.	Males.	Females.	Persons.	Males.	Females.
All Religious Persuasions .		220,984	110,769	110,215	212,407	115,034	97,373	433,391	225,803	207,588	314,850	182,187	132,663
Lutherans Presbyterians Wesleyan Methodists Congregationalists Baptists Unitarians Other Protestants	,	1,101 17,432 14,548 1,740 9,276 2,876 503	51,907 830 9,016 6,994 903 4,446 1,404 328 1,961	51,522 271 8,416 7,554 837 4,830 1,472 175 1,728 76,805	95,560 1,432 22,104 17,158 2,314 2,037 1,783 126 2,489	51,646 1,015 11,959 8,548 1,190 1,033 935 98 1,473	43,914 417 10,145 8,610 1,124 1,004 848 28 1,016	198,989 2,533 39,536 31,706 4,054 11,313 4,659 629 6,178	103,553 1,845 20,975 15,542 2,093 5,479 2,339 426 3,434 155,686	95,436 688 18,561 16,164 1,961 5,834 2,320 203 2,744 143,911	141,784 2,183 32,762 25,269 3,234 3,005 2,625 195 3,721	81,943 1,608 18,943 13,541 1,702 1,637 1,471 156 2,334	59,841 575 13,819 11,728 1,532 1,368 1,154 39 1,387
Catholics undescribed		208	26,560 130 26,690	29,967 168 30,135	60,548 107 60,655	31,404 70 31,474	29,144 37 29,181	117,075 405 117,480	57,964 200 58,164	59,111 205 59,316	89,444 164 89,608	49,743 113 49,856	39,701 51 39,752
Other Persuasions Unspecified Persuasions		584 5,481	1,343 331 3,628 988	1,137 253 1,853 32	314 143 3,089 3,203	199 91 2,182 3,191	115 52 907 12	2,794 727 8,570 4,223	1,542 422 5,810 4,179	1,252 305 2,760 44	471 213 4,683 5,097	315 143 3,457 5,081	156 70 1,226 16

No. 36.

Religion.—Return showing, in the Urban and Rural parts of the Colony, the Percentage of Population of different Religious Persuasions, at the Census of 1881.

Persuasions.			:S <b>y</b> d	ney and Subu	rbs.	of 100	owns and Villa Inhabitants an	ges nd over.		Total Urban.	·, .		Total Rural.	
			Persons.	Males.	Females	Persons.	Males.	Females.	Persons.	Males.	Females.	Persons.	Males.	Females.
All Religious Persuasions	•••.		100.00	100.00	100.00	100.00	100 00	100.00	100:00	100.00	100.00	100.00	100.00	100.00
Protestants—			ĺ										ľ	
Church of England Lutherans Presbyterians Wesleyan Methodists Other Methodists Congregationalists Baptists Unitarians Other Protestants			46·80 0·50 7·89 6·58 0·79 4·19 1·30 0·23 1·67	46·86 0·75 8·14 6·31 0·81 4·02 1·27 0·30 1·77	46·72 0·25 7·64 6·86 0·76 4·38 1·34 0·16 1·57	44·99 0·67 10·41 8·08 1·09 0·96 0·84 0·06 1·17	44·90 0·88 10·39 7·43 1·04 0·89 0·82 0·09 1·28	45·10 10·43 10·42 8·84 1·16 1·03 0·87 0·03 1·04	45.91 0.58 9.12 7.32 0.94 2.61 1.08 0.14 1.43	45.86 $0.82$ $9.29$ $6.88$ $0.93$ $2.43$ $1.03$ $0.19$ $1.52$	45.97 0.33 8.94 7.79 0.94 2.81 1.12 0.10 1.32	45·03 0·70 10·40· 8·03 1·03 0·95 0·83 0·06 1·18	44.98 0.88 10.40 7.43 0.93 0.90 0.81 0.08 . 1.28	45·11 0·43 10·42 8·84 1·16 1·03 0·87 0·03 1·04
Total Protestants			69.95	70.23	69.68	68.27	67.72	68.92	69.13	68.95	69.32	68.21	67.69	68.93
Catholics—	•													
Roman Catholics Catholics undescribed			25·58 0·13	23·98 0·12	$27.19 \\ 0.15$	28·50 0·06	27·30 0·06	29·93 0:04	27·01 0·09	25·67 0·09	28·48 0·10	$28.41 \\ 0.05$	27·30 0·6	$29.93 \\ 0.03$
Total Catholics		[	25.71	24.10	27.34	28.56	27:36	29.97	27:10	25.76	28.58	28.46	27:36	29.96
Hebrews Other Persuasions Unspecified Persuasions Pagans			1·13 0·27 2·48 0·46	1·21 0·30 3·27 0·89	1·03 0·23 1·69 0·03	0·15 0·07 1·45 1·50	0·17 0·08 1·90 2·77	0·12 0·05 0·93 0·01	0.65 0.17 1.98 0.97	0.68 0.19 2.57 1.85	0.60 0.15 1.33 0.02	0·15 0·07 1·49 1·62	0·18 0·08 1·90 2·79	0·12 0·05 0·93 0·01

No. 37.

Religion.—Return showing, for the different Religious Persuasions, the proportion of Sexes in the Urban and Rural parts of the Colony, at the Census of 1881.

	Sy	dney and Subu	·bs.	Towns and	Villages of 100 and over.	Inhabitants		Total Urban.			Total Rural.	
Persuasions.	Proportion of Males in 100 Persons.	Proportion of Females in 100 Persons.	Proportion of Females to 100 Males.	Proportion of Males in 100 Persons.	Proportion of Females in 100 Persons.	Proportion of Females to 100 Males.	Proportion of Males in 100 Persons.	Proportion of Females in 100 Persons.	Proportion of Females to 100 Males.	Proportion of Males in 100 Persons.	Proportion of Females in 100 Persons.	Proportion of Females to 100 Males.
All persuasions	50.01	49.99	99.50	54·16	45.84	84.65	52·10	. 47:90	91.93	57.85	42:15	72.82
Protestants— Church of England Lutherans Presbyterians Wesleyan Methodists Other Methodists Congregationalists Baptists Unitarians Other Protestants Total Protestants	50·18 75·38 51·72 48·07 51·90 47·93 48·82 65·21 53·16	49·92 24·62 48·28 51·93 48·10 52·07 51·18 34·79 46·84	99·26 32·65 93·34 108·01 92·69 108·64 104·84 53·35 88·12	54·04 70·88 54·10 49·82 51·42 41·20 52·44 77·78 59·18	45.96 29.12 45.90 50.18 48.58 58.80 47.56 22.22 40.82	85·03 41·08 84·83 100·72 94·45 97·19 90·69 28·57 68·98	52·04 72·84 53·05 49·02 51·63 48·43 50·20 67·73 55·58	47.96 27.16 46.95 50.98 48.37 51.57 49.80 32.27 44.42	92·16 37·29 88·54 104·00 93·69 106·48 99·19 47·65 79·91	57·79 73·66 57·82 53·58 52·63 54·12 56·04 80·00 62·72	42·21 26·34 42·18 46·42 47·37 45·88 43·96 20·00 37·28	73·03 35·76 72·95 86·61 90·01 83·57 78·45 25·00 59·42
Catholics— Roman Catholics Catholics undescribed Total Catholics	46·98 43·62 46·97	53·02 56·38 	112·82 129·23 112·91	51·86 65·42 · 51·89	48·14 34·58 48·11	92·80 54·28 92·71	49·51 49·38 49·51	50·49 50·62 50·49	101·98 102·50	55·73 68·90 55·64	44·27 31·10 44·36	79·80 45·13 79·73
Hebrews Other Persuasions Unspecified Persuasions Pagans	54·15 56·81 66·19 96·86	45·85 43·19 33·81 3·14	84.66 76.45 51.07 3.24	63·37 63·63 70·64 99·62	36·63 36·37 29·36 00·38	57·79 57·14 41·57 0·37	55·19 58·04 65·50 98·96	44·81 41·96 34·50 1·04	81·19 72·27 47·51 1·38	66.88 67.13 72.54 99.68	33·12 32·87 27·46 0·32	49·52 48·95 35·46 0·31

No. 38.

EDUCATION.—Return showing, at different Ages, the number of Persons who could read and write, read only, or were unable to read or write, at the Censuses of 1861, 1871, and 1881 respectively, and the Increase or Decrease of the same in the two decennial periods 1861–1871 and 1871–1881.

	1861.								1871.								1831.											
	Persons.				Males.			Females.			Persons.			Males.			Females.			Persons.			Males.			Females.		
	Read and write.	Read only.	Cannot read.	Read and write.	Read only.	Cannot read.	Read and write.	Read only.	Cannot read.	Read and write.	Read only.	Cannot read.	Read and write.	Read only.	Cannot read.	Read and write.	Read only.	Cannot read.	Read and write.	Read only.	Cannot read.	Read and write.	Read only.	Cannot read.	Read and write.	Read only.	Cannot read.	
All ages	188,543	46,024	116,293	110,563	21,814	66,111	77,980	24,210	50,182	296,741	56,391	150,849	165,459	27,365	82,727	131,282	29,026	68,122	507,067	49,372	195,029	280,831	24,190	106,128	226,236	25,182	88,901	
All ages, exclusive of children under 5 years and unspeci- fied	188,250	45,974	54,165	110,351	21,788	31,815	77,899	24,186	22,350	296,024	54,477	70,423	`164,986	26,414	41,730	131,038	28,063	28,693	506,460	49,294	82,175	280,344	24,145	48,703	226,116	25,149	33,472	
Under 5 years			55,840			28,118			27,722	295	1,866	79,823	154	919	40,577	141	947	39,246			111,123			56,169			54,954	
5 and under 10	9,811	13,702	18,151	4,958	6,677	9,214	4,853	7,025	8,937	24,471	19,409	26,647	12,234	9,985	13,616	12,237	9,424	13,031	43,702	19,623	35,693	21,712	9,987	18,178	21,990	9,636	17,515	
10 5, 15	24,178	6,621	4,918	11,896	3,308	2,878	12,282	3,313	2,040	44,212	7,453	6,007	21,775	3,919	3,436	22,437	3,534	2,571	77,894	5,437	5,148	39,133	2,952	2,986	38,761	2,485	2,162	
15 ,, 20	26,421	3,635	3,590	12,473	1,789	2,183	13,948	1,846	1,407	36,074	3,118	3,444	17,136	1,759	2,187	18,938	1,359	1,257	69,708	2,303	3,723	34,242	1,434	2,493	35,466	869	1,230	
20 ,, 21	25,489	3,450	4,429	13,776	1,460	2,922	11,713	1,990	1,507	7,008 28,897	547 2,235	859 2,728	3,311 14,375	276 1,087	537 1,675	3,697 14,522	271 1,148	322 1,053		390 1,528	896 2,718	6,708 29,996		· I	6,972 25,329	171 691		
25 ,, 30	25,872	3,967	4,593	15,934	1,602	2,771	9,938	2,365	1,822	35,895	3,326	4,396	19,649	1,443	2,827	16,246	1,883	1,569	53,890	2,046	4,602	30,710	1,077	3,263	23,180	969	1,339	
30 ,, 40	34,942	5,589	6,341	22,700	2,317	3,972	12,242	3,272	2,369	54,344	6,650	9,962	33,390	2,658	6,799	20,954	3,992	3,163	82,921	4,951	9,172	48,064	2,254	6,381	34,857	2,697	2,791	
40 , 50	23,523	4,852	5,719	15,769	2,219	3,511	7,754	2,633	2,208	32,519	4,799	6,743	21,109	1,956	4,442	11,410	2,843	2,301	56,446	5,352	9,059	35,390	2,157	6,121	21,056	3,195	2,938	
50 and upwards	18,014	4,158	6,424	12,845	2,416	4,364	5,169	1,742	2,060	32,604	6,940	9,637	22,007	3,331	6,211	10,597	3,609	3,426	52,894	7,664	11,164	34,389	3,228	6,985	18,505	4,436	4,179	
Unspecified	293	50	6,288	212	26	6,178	81	24	110	<b>4</b> 22	48	603	319	32	420	108	16	183	607	78	1,731	487	45	1,256	120	33	475	

No. 38—continued.

												Increas	e or Dec	REASE IN	THE DE	CENNIAL ]	Period 1	861–1871.	···									
					1	Numerica	ıl.							(	 Centesimo	J.						(	Centesima	al Annua	l Average	·		
		-	Persons.			Males.	`		Females.			Persons.			Males.			Females			Persons.			Males.			Females.	
42G		Read and write.	Read only.	Cannot read.	Read and write.	Read only.	Cannot read.	Read and write.	Read only.	Cannot read.	Read and write.	Read only.	Cannot read.	Read and write.	Read only.	Cannot read.	Read and write.	Read only.	Cannot read.	Read and write.	Read only.	Cannot read.	Read and write.	Read only.	Cannot read.	Read and write.	Read only.	Cannot read.
~~	All ages	108,198	10,367	34,556	54,896	5,551	16,616	53,302	4,816	17,490	57:39	22.53	29.71	49·65	25.45	25.13	68:35	19.89	35.75	5.74	2.25	2.97	4.96	2-54	2.51	6.83	1.99	3.57
Or many and a second	All ages, exclusive of children under 5 years and unspeci- fied		8,503	16,258	54,635	4,626	9,915	53,139	3,877	6,343	57·25	18:49	30.02	49.51	21.23	31.16	68-22	16:03	28:38	5.72	1.85	3.00	4.95	2:12	3:12	6:82	1:60	2'84
	Under 5 years	295	1,866	23,983	154	919	12,459	141	947	11,524			42.95			44.31			41 57		••••	4-29			4.43			4.16
į	5 and under 10	14,660	5,707	8,496	7,276	3,308	4,402	7,384	2,399	4,094	149-42	41.65	46.81	146 75	49.54	57.78	152:15	34.15	45:81	14.94	4 16	4.68	14.67	4.95	5.78	15.21	3.41	4.58
	10 ,, 15	20,034	832	1,080	9,879	611	558	10,155	221	531	82.86	12.57	22.14	83.05	18.47	19.39	82.68	6.67	26.03	8.29	1.26	<b>2</b> ·21	8.30	1.85	1.94	8.27	0.67	2.60
	15 ,, 20	9,653	517 decrease	146 decrease	4,663	30 decrease	4	4,990	487 decrease	150 decrease	36·53 -	14·22 decrease	4·07 decrease	37.39	1.68 decrease	0.18	35.77	26·38 decrease	10.66 decrease	3.65	1.42 decrease	0·41 decrease	3.74	0·17 decrease	0.02	3.58	2·64 decrease	1·07 decrease
]	20 ,, 21 21 ,, 25	10,416	668 decrease	842 decrease	3,910	97 decrease	710 decrease	6,506	571 decrease	132 decrease	40.87	19:36 decrease	19 <sup>.</sup> 01 decrease	23:38	6.64 decrease	24·29 decrease	55.55		8·75 decrease	4 09	1.94 decrease	1·90 decrease	2.84	0.66 decrease	2·43 decrease	5.55	2·87 decrease	0·87 decrease
İ	25 ,, 30	10,023	641 decrease	197 decrease	3,715	159 decrease	56	6,308	482 decrease	253 decrease	38.74		4·29 decrease	23:32	9·93 decrease	2.02	63.47	20·39 decrease	13·88 decrease	3.87	1.62 decrease	0·43 decrease	2:33	0.99 decrease	0.50	6.35	2·04 decrease	1·39 decrease
	30 ,, 40	19,402	1,061	3,621	10,690	341	2,827	8,712	720	794	55.53	18.98	57·10	47.09	14.72	71.17	71 16	22.00	33.50	5.55	1.90	5.71	4.71	1.47	7.12	7.12	2-20	3.35
1	40 ,, 50	8,996	53 decrease	1,024	5,340	263 decrease	931	3,656	210	93	38-20	1.09 decrease	17:91	33-86	11·85 decrease	26.52	47.15	7.92	4·21	3.82	0·11 decrease	1.79	3.39	1·18 decrease	2.65	4.71	0.80	0.42
	50 and upwards	14,590	2,782	3,213	9,162	915	1,847	5,428	1,867	1,366	80.99	66 91	50.01	71.33	37.87	42:32	105.01	107·18	66.31	8.10	6.69	5.00	7.13	3.79	4.23	10.50	10-72	6.63
	Unspecified	129	2 decrease	5,685 decrease	107	6	5,758 decrease	22	8 decrease	73	44.03	4:00 decrease	90·41 decrease	50.47	23.06	93·20 decrease	27·16	33·33 decrease	66-36	4.40	0·40 decrease	9·04 decrease	5 05	2:31	9·32 decrease	2.72	3·33 decrease	6.64

No. 38—continued.

										Increasi	e of Dec	REASE IN	THE DEC	ENNIAL I	Period 1	871-1881.											
					Numerica	1.							C	entesima	l.		`				Ce	entesima	l Annual	Average.			
		Persons.			Males.			Females.		- · · <del> · · · · · · · · · · · · · · ·</del>	Persons.			Males.			Females.			Persons.			Males.			Females.	
·	Read and write.	Read only.	Cannot read.	Read and write.	Read only.	Cannot read.	Read and write.	Read only.	Cannot read.	Read and write.	Read only.	Cannot read.	Read and write.	Read only.	Cannot read.	Read and write.	Řead only.	Cannot read.	Read and write.	Read only.	Cannot read.	Read and write.	Read only.	Cannot read.	Read and write	Read only.	Cannot read.
All ages	210,326	7,019 decrease	44,180	115,372	3,175 decrease	23,401	94,954	3,844 decrease	20,779	77.88	12·44 decrease	13.77	69.73	11·60 decrease	28.23	72:33	13·24 decrease	30.50	7.79	1·24 decrease	1:38	6:97	1·16 decrease	2.83	7-23	1:32 decrease	3.05
All ages, exclusive of children under 5 years and unspeci- fied	210,436	5,183 decrease	11,752	115,358	2,269 decrease	6,973	95,078	2,914 decrease	4,779	71:09	9.51 decrease	16:69	69.92	8·59 decrease	16·71	72·5 <u>6</u>	10·38 decrease	16:65	7·11	0.95 decrease	1.67	6.99	0.86 decrease	1.67	7.22	1·04 decrease	1 66
Under 5 years	••••		31,300			15,592		•…	15,708			39-21			38·42			40.02			3.92			3.84			4.00
5 and under 10	19,231	214	9,046	9,478	2	4,562	9,753	212	4,484	78-59	1.10	33-94	77.47	0.02	33·50	79.70	2.25	34.31	7:86	0.11	8.39	7.75	0.00	3.35	7.97	0.22	<b>3</b> ∙43
10 ,, 15	33,682	2,016 decrease	859 decrease	17,358	967 decrease	450 decrease	16,324	1,049 decrease	409 decrease	76.18	27·05 decrease	14·30 decrease	79.71	24·67 decrease	13·09 decrease	72.75	29.68 decrease	15.91 decrease	7.62	2·70 decrease	1·43 decrease	7.97	2·47 decrease	1 <sup>.</sup> 31 decrease	7.27	2·97 decrease	1·59 decrease
15 ,, 20	33,634	815 decrease	279	17,106	325 decrease	306	16,528	490	27 decrease	93.24	26·14 decrease	8·10	99 82	18·47 decrease	13.99	87.27	36.05	2·15 decrease	9.32	2·61 decrease	0.81	9.98	1.85 decrease	1.40	8.73	3.60	0·21 decrease
20 , 21	6,672	157	37	4,397	57 decrease	103	3,275	100 decrease	66 decrease	95-20	28.70 decrease	4.31	132.80	20.65 decrease	19·18	88.58	36-90 decrease	20·50 decrease	9.52	2·87 decrease	0.43	13.28	2·06 decrease	1.92	8 86	3.69 decrease	2·05 decrease
21 ,, 25	26,428	707 decrease	10 decrease	15,621	250 decrease	19 decrease	10,807	457 decrease	. 9	91.45	31.63 decrease	0.36 decrease	108.67	23.00 decresse	11·34 decrease	74 42	39·80 decrease	0.85	9.14	3·16 decrease	0.04	10.87	2:30 decrease	1·13 decrease	7.44	3.98 decrease	0.08
25 ,, 30	17,995	1,280 decrease	206	11,061	366 decrease	· <b>4</b> 36	6,934	914 decrease	230 decrease	50.13	38.48 decrease	4.69	56.59	25.36 decrease	15.42	42:68	48·54 decrease	14.66 decrease	5∙01	3·85 decrease	0.47	5·63	2·54 decrease	1.54	4.27	4·85 decrease	1·46 decrease
30 ,, 40	28,577	1,699	790	14,674	404 decrease	418 decrease	13,903	1,295 decrease	372 decrease	52 58	25.55 decrease	7·93 decrease	43.94	15·16 decrease	6·15 decrease	61.58	32·44 decrease	11·76 decrease	5.26	2.55 decrease	0.79 decrease	4.39	1.52 decrease	0.61 decrease	6.16	3·24 decrease	1·18 decrease
40 ,, 50	23,927	553	2,316	14,281	201	1,679	9,646	352	637	73.58	11.52	34.34	67:65	10·27 decrease	37.80	84·54	12.38	27.68	7:36	1.15	3.43	6.76	1.03 decrease	3.78	8.45	1.24	2.77
50 and upwards	20,290	724	1,527	12,382	103 decrease	774	7,908	827	753	62-23	10.43	15 84	56.26	3·09 decrease	12.46	74.62	22-91	21.98	6.22	1.04	1.58	5.63	0.31 decrease	1.25	7:46	2-29	2·20
Unspecified	185	30	1,128	168	13	836	. 17	17	292	43.84	62.50	18.70	52.66	40.62	199.04	16.50	106.25	159.56	4.38	6.25	1.87	-5-27	4.08	19.90	1.65	10.62	15.96

No. 39.

Education.—Return showing, at different Ages, the Percentage of Persons who could read and write, read only, or were unable to read or write, at the Censuses of 1861, 1871, and 1881 respectively.

	}				1861.									1871.									1881				
1		Persons			Males.	,		Female	3.	,	Persons.			Males.			Females.			Person	ıs.		Males		] :	Female	ıs.
	Read and write.	Read only.	Canno	Read and write.	Read only.	Cannot	Read and write.	Read only.	Cannot read.	Read and write.	Read only.	Cannot read.	Read and write.	Read only.	Cannot read.	Read and write.	Read only.	Cannot read.	Read and write.	Read only.	Cannot read.	Read and write.	Read only.	Cannot read.	Read and write.	read	Cannot read.
All ages	53.74	13·12	33·14	55.70	10.99	33.31	51·18	15·89	32.93	58.88	11.19	29.93	60.05	9.93	30.02	57:47	12.71	29.82	67· <b>4</b> 8	6.56	25·96	68·30	5.89	25·81	<b>66 4</b> 8	7.40	26.12
All ages, exclusive) of children under 5 years & unspecified)	65.27	15.95	18.78	67:31	13.29	19:40	62·60	19.44	17:96	70:33	12:94	16:73	70.77	11:33	17:90	69.78	14.94	15.28	79:39	7.73	12.88	79:38	6.84	13.78	79.41	8:84	11.75
Under 5 years	1			1	l i		l				2.28	97:36	0.37	2.21	97 ·42	• 0.35	2:35								1		100.00
5 years and under 10	i	1		1 1			1		42·94	34·70 76·66	27·52 12·92			27·87 13·46	37·99 11·79		27·17 12·38			19·82 6·14		43·53 86·82		•	44·75 89·29		35·64 4·98
" "	'					13.27	1				7:31	8.08	Ī	8:34	10.38					3.04		89.71			94.44		
20 ,, ,, 21)					,				-	/ 00.00		නු ( 10·21	ලු ( 80·29	≖ (6·69	ලු ( 13·02	ද ( 86·18		ය (7·51	91.41	2.60	<b>5</b> ·99	88.65	2.89	8.46	94.23	2.31	3.46
21 ,, ,, 25	- 76:38	10.34	13.28	75.87	8.04	16:09	77.01	13.08	9.91	\$ (85.34	ii i	∞ { 8·06	i•∴ ≺				1			2.57		92.33	2.57	5·10	93.53	2.55	3.92
25 ,, ,, 30	75.14	11.52	13.34	78.46	7.89	13.65	70.36	16.74	12.90	82.30	7.62	10.08	82 15	6.03	11.82	82.48	9.56	7.96	89.02	3.38	7.60	87.62	3.07	9.31	90.95	3.80	5.25
30 ,, ,, 40	0 74.55	11.92	13.53	78:31	7.99	13.70	68.46	18.29	13.25	76.59	9.37	14.04	77.93	6.20	15.87	74.55	14.20	11.25	85.45	5.10	9.45	84.77	3.98	11.25	86.40	6.68	6.92
40 ,, ,, 50	0 68-99	14.23	16.78	73.35	10.32	16:33	61.56	20.91	17.53	73:81	10:89	15.30	76.74	7.11	ļ6·15	68:92	17.18	13.90	79:66	7.55	.12.79	81.05	4.94	14.01	77.44	11.71	10.85
50 and upwards	. 63.00	14.54	22.46	65 45	12:31	22.24	57.62	19.42	22.96	66.29	14.11	19.60	69.75	10.56	16.69	60.10	20.47	19.43	73.75	10.68	. 15·57	77:10	7.24	15.66	68.23	16.36	15.41
Unspecified	4.42	0.76	94.82	3 30	0.41	96.29	37.68	11.16	51.16	39.33	4.47	56.20	41.38	4.15	54.47	34·10	5.30	60.60	25·15	3.23	71 62	27 · 24	2.51	70:25	19·11	5.19	75.70

No. 40.

EDUCATION.—Return showing the Proportion of Sexes of Persons of different Ages who could read and write, read only, or were unable to read or write, at the Censuses of 1861, 1871, and 1881 respectively.

					1861.									1871.	····	<del>- ,</del>			Ī				1881.				1
	Read	d and w	vrite.	1	Read on	ıly.	Car	nnot re	ad.	R	ead and wr	ite.		Read only		- (	Cannot read		Rea	d and v	vrite.	1	Read on	ly.	Car	nnot read	d.
	Proportion of Males in 100 persons.	Proportion of Females in 100 persons	Proportion of Females to 100 Males.	Proportion of Males in 100 persons.	Proportion of Females in 100 persons.	Proportion of Females to 100 Males.	Proportion of Males in 100 persons.	Proportion of Females in 100 persons.	Proportion of Females to 100 Males.	Proportion of Males in 100 persons.	Proportion of Femalcs in 100 persons.	Proportion of Females to 100 Males.	Proportion of Males in 100 persons.	Proportion of Females in 100 persons.	Proportion of Females to 100 Males.	Proportion of Males in 100 persons.	Proportion of Females in 100 persons.	Proportion of Females to 100 Males.	Proportion of Males in 100 persons.	Proportion of Females in 100 persons.	Proportion of Females to 100 Males.	Proportion of Males in 100 persons.	Proportion of Females in 100 persons.	Proportion of Females to 100 Males.	Proportion of Males in 100 persons.	Proportion of Females in 100 persons. Proportion of	Females to 100 Males.
All ages	58.64	41 36	70.53	47· <b>4</b> 0	52.60	110.98	56·85	43.15	75·91	55·76	44.24	79:34	48.53	51.47	106.07	54.84	45 16	82:35	55:38	44.62	80.58	49.00	51.00	104·10	54.42	45·58 85	3·76
All ages, exclusive of children under 5 years & unspecified	58.62	41.38	70.59	47 · 39	52.61	111.01	58·74	41.26	70·25	55·73	44.27	79.42	48:49	51.51	106.24	59.26	40.74	68.76	55.33	44:67	80.73	48·98	51.02	104·16	59·27	40.73 68	3.73
Under 5 years							50:35	49.65	98.59	52.20	47.80	91.56	49.25	50.75	103.05	50.83	49.17	96.72							50.54	49 46 97	7:84
5 years and under 10	50.54	49.46	97.88	48.73	51.27	105.21	50.76	49.24	96.99	49.99	50.01	100.03	51·44	48.56	94.38	51.10	48.90	95.70	49.68	50.32	101 •48	50.89	49.11	96.49	50.93	49.07 96	3.35
10 ,, ,, 15	49.20	50.80	103.25	49.96	50.04	100.15	58.52	41.48	70.88	49.25	50.75	103.04	52.58	47.42	90.17	57:20	42.80	74.81	50.24	49.76	99:04	54.29	45.71	84.18	58.00	42.00 72	2.41
15 ,, ,, 20	47·21	52.79	111.83	49.21	50.79	103·19	60.81	39.19	64.45	47.50	52.50	110.52	56.41	43 59	77:26	63.51	36.49	57.47	49.12	50.88	103.58	62.27	37.73	60.60	66.96	33.04 49	<b>3·34</b>
20 ,, ,, $21$ $21$ ,, ,, $25$	54.05	45.95	85.03	42.32	57· <b>6</b> 8	136.30	65·97	<b>34</b> ·03	51.57	$^{97}_{67}$ $^{47\cdot 25}_{49\cdot 75}$	$\frac{7}{50.25}$	$\left\{\begin{array}{l} 0.00000000000000000000000000000000000$	$\frac{48.64}{50.46}$	$\left\{ {{{{0 \atop {1 \atop {51 \cdot 36}}}}} \right\}$	$\begin{array}{c} 1.46 \\ 1.02.61 \\ 1.02.61 \end{array}$	$^{62.51}_{61.40}$	$\overset{\circ}{s}_{8}^{37.49}$	$\frac{9}{5} \left\{ {59.96 \atop 62.87} \right\}$	49·03 54·22	50·97 45·78	103·93 84·51	56;15 54:77	43·85 45·23	78·08 82·56		28·57 40 39·07 64	
25 ,, ,, 30	61 .59	38:41	62:37	40.38	59.62	147 63	60.33	39.67	65.75	54.74	45.26	82.68	43.39	56.61	130.49	64·31	35∙69	55.50	56·99	43.01	75.48	52·64	47·36	89 97	70 .90	29.10 41	1.03
30 ,, ,, 40	64.96	35 04	53.93	41· <b>4</b> 6	58.54	141 21	62.64	37:36	59.64	61.44	38.56	62.76	39.97	60.03	150·19	68:25	31.75	46.52	57.96	42.04	72.52	45·53	54.47	119:65	69.57	30.43 43	3.89
40 . ,, , ,, 50	67:04	32.96	49.17	45.73	54.27	118.66	61 ·39	38.61	62.88	64.91	35.09	54.05	40.76	· 59·24	145.35	65.88	34·12	51.80	62·70	37.30	59.50	40.30	59.70	148·12	67 · 57	32.43	3.00
50 and upwards	71 31	28.69	40.24	58·10	41.90	72·10	67.93	32.07	<b>4</b> 7·20	67.50	32.50	48.15	48.00	52.00	108:35	64.45	35·55	55·16	65·01	34.99	53.81	42.12	57.88	137.42	62·57	37.43 59	9∙83
Unspecified	72.35	27.65	38.21	52.00	48.00	92:31	98.25	1.75	1.78	75.59	24.41	32·29	66.67	33:33	50.00	69:65	30.35	43.57	80.23	19.77	24.64	57.70	42·30	73:33	72.56	29 44 37	7.82

	ន	ydney	and Su	burbs,	exclu	sive c	f Ship	ping.		נ	Cowns	and Vil	llages o	f 100 I	nhabit	ants an	d over					То	tal Urb	an.					-		То	tal Rui	al.			
	F	Persons		1	Males.		F	emale	9.	P	ersons			Males.		F	'emales		I	Persons	.		Males.		F	emales		I	Persons			Males.		I	emale	s.
	Read and write. Read only. Cannot read. Read and write. Cannot read. Cannot read. Read and write. Read and write.								Cannot read.	Read and write	Read only.	Cannot read.	Read and write.	Read only.	Cannot read.	Read and write.	Read - only.	Cannot read.	Read and write.	Read only.	Canniot read.	Read and write.	Read only.	Cannot read.	Read and write.	Read only.	Cannot read.	Read and write.	Read only.	Cannot read.	Read and write.	Read only.	Cannot read.	Read and write.	Read only.	Cannot read.
All ages	163239	10938	46807	82387	4635	23747	80852	6303	23060	137342	15545	59520	75829	7554	31651	61513	7991	27869	300581	26483	106327	158216	12189	55398	142365	14294	50929	203903	22849	88098	120096	11963	50128	83807	10886	37970
Under 5 years			29333			14692		·	14641			32949		:	16053			16896			62282			30745			31537			48841			25424			23417
5 years and under 15	37846	5396	9093	18609	2673	4727	19237	2723	4366	33890	7951	12820	16318	3973	6339	17572	3978	6481	71736	13347	21913	34927	6646	11066	36809	6701	10847	49784	11713	18869	25844	6293	10040	23940	5420	8829
15 and upwards	125226	5511	8282	63689	1945	4267	61537	3566	4015	103334	7573	13062	59401	3569	8921	43933	4004	4141	228560	13084	21344	123090	5514	13188	105470	7570	8156	153934	11110	19770	94078	5654	14129	59856	5456	5641
Unspecified	167 31 99 89 17 61 78 14							14	38	118	21	689	110	12	338	8	9	351	285	52	788	199	29	399	86	23	389	185	26	618	174	16	535	11	10	83

No. 42.

EDUCATION.—Return showing, for the Urban and Rural parts of the Colony, the percentage of Persons, Children, and Adults who could read and write, read only, or were unable to read or write, at the Census of 1881.

		Sydney and Suburbs, exclusive of Shipping								,	Towns	and Vi	llages o	of 100	Inhabi	ants ar	ad over					Tot	tal Urb	an.							To	tal Ru	ral.			
		Person	s.	Ī	Males		I	- Female	s.	F	ersons	.		Males.			Female	s. ,	]	Persons	3.	1	Males.		I	emale	s.	]	Persons	з.		Males.		1	Female	8.
	Read and write.	Read only.	Cannot read.	Read and write.	Read only.	Cannot read.	Read and write.	Read only.	Cannot read.	Read and write.	Read only.	Cannot read.	Read and write.	Read only.	Cannot read.	Read and write.	Read only.	Cannot read.	Read and write.	Read only.	Cannot read.	Read and write.	Read only.	Cannot read.	Read and write.	Read only.	Cannot read.	"Read and write.	Read only.	Cannot read.	Read and write.	Read only.	Cannot read.	Read and write.	Read only.	Cannot read.
All ages	73.87	4.95	21 18	74:38	4.18	2:44	73:36	5.72	20 92	64-63	7:32	28.02	65 92	6.57	27.51	63·17	8.21	28.62	69 36	6.11	24.53	70.07	5.40	24.53	68 58	6.89	24.53	64.76	7.26	27 98	65.92	6.57	27.46	63 · 17	8:21	28.62
Under 5 years			100.00			100.00		•,	100.00		,	100.00			100-00			100.00			100-00			100.00			100 00			100-00		·	100.00			100 00
5 years and under 15	73.31	10.31	17:38	71.55	10.28	18·17	73.07	10.34	16.59	62.00	14.55	23.45	61.28	14.92	23.80	62.69	14.19	23.12	67:05	12.47	20-48	66.35	12.63	21.02	67.72	12:33	19.95	61.95	14.57	23.48	61.28	14.92	23:80	62-69	14.19	23.12
15 years and upwards	90.08	3.96	5.96	91·11	2.78	6.11	89.03	5.16	5.81	83.35	6.11	10.54	82.63	4.96	12.41	84 36	7.69	7.95	86.91	4.98	8.11	86.81	3.89	9.30	87.02	6.25	6.73	83-29	6.01	10.70	82.62	4.97	12.41	84.36	7.69	7.95
Unspecified	56.23	10.44	33.33	53·29 、	10 18	36.53	60.00	10·77	29.23	14.25	2.54	83.21	23 91	2.61	73.48	2.17	2.44	95.39	25.33	4.62	70.05	31.74	4.63	63.63	17 27	4.62	78·11	22.32	3.13	74.55	24.00	2.21	73-79	10.58	9.61	79:81

No. 43.

Education.—Return showing, inclusively and exclusively of Chinese and Aborigines, the number of persons who could read and write, read only, or were unable to read or write, at the Census of 1881.

		То	tal Populati	on.		ive of Chine Aborigines.	ese and	Chinese	and Abo	rigines.
	•	Persons.	Males.	Females.	Persons.	Males.	Females.	Persons.	Males.	Females.
										-
All ages.	$\begin{cases} \text{Read and write} \\ \text{Read only} & \dots \\ \text{Cannot read} & \dots \end{cases}$	10.000	280,831 24,190 106,128	226,236 25,182 88,901	506,960 49,339 183,321	280,726 24,159 95,185	226,234 25,180 88,136	107 33 11,708	105 31 10,943	2 2 765
	- '		<del></del>	 						
Under 5 years.	Read and write Read only Cannot read	 111,123	56,169	 54,954	 111,015	56,114	54,901	 108	 55	 53
5 and under 15.	Read and write Read only Cannot read	25,060	60,845 12,939 21,164	60,751 12,121 19,677	$121,596 \\ 25,049 \\ 40,585$	60,845 12,928 21,028	60,751 12,121 19,557	11 256	11 136	120
15 and upwards.	Read and write Read only	24,234	219,499 11,206 27,539	165,365 13,028 13,795	384,769 24,217 30,891	219,406 11,191 17,470	165,363 13,026 13,421	95 17 10,443	93 15 10,069	2 2 374
Unspecified.	$\left\{ \begin{array}{l} \text{Read and write} \\ \text{Read only} & \dots \\ \text{Cannot read} & \dots \end{array} \right.$		487 45 1,256	120 33 475	595 73 830	475 40 573	120 33 257	- 12 5 901 <sub>.</sub>	12 5 683	218

No. 44.

Education.—Return showing, inclusively and exclusively of Chinese and Aborigines, the Percentage of Population who could read and write, read only, or were unable to read or write, at the Census of 1881.

		Tot	tal Populati	on.		ive of Chine Aborigines.	ese and	Chines	and Abor	rigines.
		Persons.	Males.	Females.	Persons.	Males.	Females.	Persons.	Maleș.	Females.
All ages.	Read and write Read only Cannot read	67·48 6·56 25·96	68·30 5·89 25·81	66·48 7·40 26·12	68·54 6·67 <sup>)</sup> 24·79	70.18 $6.03$ $23.79$	66·63 7·41 25·96	0.90 0.28 98.82	0·95 0·28 98·77	0·26 0·26 99·48
Under 5 years.	Read and write Read only Cannot read	0·00 0·00 100·00	0·00 0·00 100·00	0.00 0.00 100.00	0.00 0.00 100.00	0.00 0.00 100.00	`0.00 0.00 100.00	0·00 0·00 100·00	0.00 0.00 100.00	0.00 0.00 100.00
5 and under 15.	Read and write Read only Cannot read	64·85 13·35 21·80	64·08 13·63 22·29	65·63 13·11 21·26	64.95 $13.37$ $21.68$	64·19 - 13·63 22·18	65·73 13·11 21·16	4·12 95·58	7·49 92·51	100.00
15 and upwards.	Read and write Read only Cannot read	85·44 5·38 9·18	85 00 4 · 34 10 · 66	86·04 6·78 7·18	87 47 5 51 7 02	88·45 4·51 7·04	86·21 6·79 7·00	$0.90 \\ 0.16 \\ 98.94$	0.92 0.14 98.94	0.66 0.66 98.68
Unspecified.	Read and write Read only Cannot read	25.15 $3.23$ $71.62$	$\begin{array}{c c} 27.24 \\ 2.52 \\ 70.24 \end{array}$	19·11 5·25 75·64	39·72 4·87 55·41	43.66 3.68 52.66	29·27 8·05 62·68	1·31 0·54 98·15	1·71 0·71 97·58	100.00

No. 45.

Education.—Return showing, inclusively and exclusively of Chinese and Aborigines, the proportion of Sexes of Persons, Children and Adults, who could read and write, read only, or were unable to read or write, at the Census of 1881.

,	Total Population.											Exclu	sive of C	hinese a	nd Abori	gines.	•					Chinese	and Abo	rigines.			
	Read	d and wr	ite.	В	ead only	·.	Ca	nnot rea	d.	Rea	d and w	rite.	I	Read only	7.	Ca	annot rea	d.	Rea	d and wi	rite.	R	ead only	•	Ca	nnot rea	d.
	Proportion of Males in 100 persons.	Proportion of Females in 100 persons.	Proportion of Females to 100 Males.	Proportion of Males in 100 persons.	Proportion of Females in 100 persons.	Proportion of Females to 100 Males.	Proportion of Males in 100 persons.	Proportion of Females in 100 persons.	Proportion of Females to 100 Majes.	Proportion of Males in 100 persons.	Proportion of Females in 100 persons.	Proportion of Females to 100 Males.	Proportion of Males in 100 persons.	Proportion of Females in 100 persons.	Proportion of Females to 100 Males.	Proportion of Males in 100 persons.	Proportion of Females in 100 persons.	Proportion of Females to 100 Males.	Proportion of Males in 100 persons.	Proportion of Females in 100 persons.	Proportion of Females to 100 Males.	Proportion of Males in 100 persons.	Proportion of Females in 100 persons.	Proportion of Females to 100 Males.	Proportion of Males in 100 persons.	Proportion of Females in 100 persons.	Proportion of Females to 100 Males.
All ages	55.38	44.62	80.56	49.00	51.00	104:08	54·42	45.58	83:77	55 37	44.63	80.59	48·97	51.03	104·23	51·92	48.08	92:56	98·13	1.87	1.90	93.94	6.06	6:45	93:47	6.53	7:00
Under 5 years,		•••	•••		•••		50.55	49.45	97.84							50.55	49.45	97.84					•••		50.93	49.07	96:36
5 and under 15	50.04	49.96	99.84	51.63	48:37	93.68	51.82	48·18	92.93	50.04	49.96	99.84	51.61	48:39	93.76	51.81	48.19	93.00			··-	100.00	0.00	0.00	53·12	46.88	88.23
15 and upwards	57.03	42.97	75:32	46.24	53.76	116.26	66.62	33.38	50.09	57.02	42.98	75:37	46.21	53.79	116.39	56·55	43.45	76.82	97:89	2·11	2.15	88.24	11.76	13.33	96.42	3.58	3·71 
Unspecified	80.23	23   19·77   24·64   57·69   42·31   73·33   72·56   27·44   37·8							37.82	79:83	20:17	25:26	54.79	45.21	82.50	69·04	30.96	44.85	100·00	0.00	0.00	100.00	0.00	0.00	75 80	24.20	31.92

No. 46.

Education of Children.—Return showing the number of Children of 15 years of age and under, of the various Religious Denominations in Sydney and Suburbs and in the Country Districts, who could read and write, read only, or were unable to read at the Census of 1881.

				Sydne	y and S	uburbs.	····	-					Coun	try Dist	ricts.				1		То	tal Child	lren of t	he Colon	ıy.		
		Persons			Males.		, ;	Females	š		Person	s		Males.			Females			Persons	3.		Males.			Females	i.
Religious Denominations.	Read and write.	Read only.	Cannot read.	Read and write.	Read only.	Cannot read.	Read and write.	Read only.	Cannot read.	Read and write.	Read only.	Cannot read.	Read and write.	Read only.	Cannot read.	Read and write.	Read only.	Cannot read.	Read and write.	Read only.	: Cannot read.	Read and write.	Read only.	Cannot read.	Read and write.	Read only.	Cannot read.
All Denominations—  15 years and under	40,217	5,913	39,798	19,875	2,909	20,176	20, 342	3,004	19,622	92,463	21,083	110,981	46,164	11,076	56,952	46,299	10,007	54,029	132,680	26,996	150,779	66,039	13,985	77,128	66,641	13,011	73,651
Under 5 years			29,333			14,692			14,641			81,790			41,477			40,313		,	111,123		·	56,169			54,954
5 to 15 years	40,217	5,913	10,465	19,875	2,909	5,484	20,342	3,004	4,981	92,463	21,083	29,191	46, 164	11,376	15,475	46,299	10,007	13,716	132,680	26,996	39,656	66,039	13,985	20,959	66,641	13,011	18,697
Church of England	19,042	2,687	5,177	9,411	1,319	2,720	9,631	1,368	2,457	41,412	9,736	13,818	20,650	5,131	7,316	20,762	4,605	6,502	60,454	12,423	18,995	30,061	6,450	10,036	30,393	5,973	8,959
Presbyterian	3,252	436	744	1,625	219	402	1,627	217	342	10,042	2,272	2,755	5,052	1,202	1,473	<b>4</b> ,990	1,070	1,282	13,294	2,708	3,499	6,677	1,421	1,875	6,617	1,287	1,624
Wesleyan Methodists	3,050	351	708	1,483	159	355	1,567	192	353	9,429	1,651	2,446	4,734	847	1,303	4,695	- 804	1,143	12,479	2,002	3,154	6,217	1,006	1,658	6,262	996	1,496
Other Methodists	360	64	93	171	28	47	189	36	46	1,259	257	335	. 621	130	170	638	127	165	1,619	321	428	792	158	217	827	163	211
Congregationalists	2,045	230	455	996	116	239	1,049	114	216	1,116	163	248	564	73	128	552	90	120	3,161	393	703	1,560	189	367	1,601	204	336
Baptists	567	61	116	303	29	55	264	32	61	908	194	227	468	116	117	440	78	110	1,475	255	343	771	145	172	704	110	171
Unitarians	73	6	14	42	5	10	31	1	4	34	1	7	23	•••	4	11	1	3	107	7	21	65	5	14	42	2	7
Other Protestants	694		- 1	336	60	98	358	52	94	1,032	218	386	522	112	201	510	106	185	1,726	330	578	858	172	299	868	158	279
	9,785	- 1	1			1,336	4,927	895	1,212	26,426	6,434	8,577	13,107	3,381	4,545	13,319	3,053	4,032	36,211	8,210	11,125	17,965	4,262	5,881	18,246	3,948	5,244
Hebrews	505	50	110	245	31	57	260	19	53	155	9	28	72	4	15	83	5	13	660	59	. 138	317	35	72	343	24	66
Other Persuasions, &c	844	140	308	405	62	165	439	78	143	650	148	364	351	80	203	299	68	161	1,494	288	672	756	142	368	738	146	304

EDUCATION OF CHILDREN.—Return showing the Percentage of Children of Five to Fifteen Years of Age of the various Religious Denominations, in Sydney and Suburbs and in the Country Districts, who could read and write, read only, or were unable to read or write, at the Census of 1881.

					Sydne	y and Su	burbs.	•			ł			Cour	try Dis	tricts.						. 1	otal Chil	dren of	the Color	ny.		
42	<b>`</b> .		Persons.			Males.			Females			Persons			Males.			Females	•		Persons		1	Males.			Females	
Ħ	Religious Denominations.	Read and write.	Read only.	Cannot read.	Read and write.	Read only.	Cannot read.	Read and write.	Read only.	Cannot read.	Read and write.	Read only.	Cannot read.	Read and write.	, Read only,	Cannot read.	Read and write.	Read only.	Cannot read.	Read and write.	Read only.	Cannot read.	Read and write.	Read only.	Cannot read.	Read and write.	Read only.	Cannot read.
ļ	All Persuasions	71·06	10.45	18.49	70:31	10.29	19:40	71·81	10.60	17:59	64·78	14.77	20.45	63· <b>4</b> 9	15.23	21.28	66.07	14.31	19.62	66.58	13.54	19.88	65.40	13.85	20.75	67.76	13.23	19.01
	Church of England	70.78	9.98	19.24	69·97	9.81	20.22	72.09	9.51	18.40	63.74	14.99	21.27	62:39	15.50	22.11	65.09	14.48	20.43	65.82	13.52	20.66	65.80	13.52	20.68	67.05	13.18	19.77
	Presbyterians	73:37	9.84	16.79	72.35	9.75	17:90	74:39	9.93	15.68	66.64	15 08	18.28	65:38	15.56	19.06	67:90	14.60	17.50	68·17	13.89	17.94	66.95	14 25	18.80	69.39	13.53	17.08
	Wesleyan Methodists	74.23	8.54	17 23	74.26	7.96	17.78	74.20			i	i					1	i		l			l			71.54	1	
	Other Methodists	69.63	12.38	17.99	69·51	11.38	19.11	69.75	1	l		1				1			1			ŀ		ļ		68.87		l .
	Congregationalists	74.91	8.42	16.67	73.72		17.69				ļ	ļ					1	11.82				1	l .			74 79		15.68
	Baptists	76.21	8.20	15.59	78.29	7.50	14.21	74.13	8.90	16.97	68:32	14.60	17:08`	66.76	16.55	16.69	69.88	12.65	17:47	71.15	12.30	16.55	70.86	13.33	15.81	71.44	11.27	17.29
	Unitarians	78.50	6.45	15.05	78.50	6.45	15.05	78.50			80.95			85·19		1		6.66		1		Ì	ı			81.14		14.45
1	Other Protestants	69.54	11.22	19:24	68.02	12·14	19.84	71.06	10.30	18.64	63.08	13.32	23.60	62.52											22.50	66.50	12·12	21.38
	Roman Catholics				) -1						:					: 1												1 ' '
	Hebrews					J-7	17:12				80.73			79.12			82:34	1	12.68				74.76			79.26		15.22
	Other Persuasions, &c.	65:33	10.83	23.84	64.08	9.81	26.11	66.58	11.85	21.57	55·94	12.74	31.32	55.36	12.62	32.02	56.52	12.86	30.62	60.88	11.74	27:38	59.71					25.69
Ī									, ,														. ,					

No. 48.

EDUCATION OF CHILDREN.—Return showing the Proportion of Sexes of Children of five to fifteen years of age of the various Religious Denominations, in Sydney and Suburbs and in the Country Districts, who could read and write, read only, or were unable to read or write, at the Census of 1881.

					Sydney	and Su	burbs.		÷				,	Cour	try Dist	ricts.						T	otal Chil	dren of t	he Colon	у.		-
		Rea	d and wr	ite.	R	ead only		Ca	nnot rea	d.	Rea	d and w	ite.	F	tead only	7.	Ca	annot rea	d.	Rea	d and w	rite.	F	Read only	·.	Ca	nnot res	ıd.
	Religious Denominations.	Proportion of Males in 100 persons.	Proportion of Females in 100 persons.	Proportion of Females to 100 Males.	Proportion of Males in 100 persons.	Proportion of Females in 100 persons.	Proportion of Females to 100 Males.	Proportion of Males in 100 persons.	Proportion of Females in 100 persons.	Proportion of Females to 100 Males.	Proportion of Males in 100 persons.	Proportion of Females in 100 persons.	Proportion of Females to 100 Males.	Proportion of Males in 100 persons.	Proportion of Females in 100 persons.	Proportion of Females to 100 Males.	Proportion of Males in 100 persons.	Proportion of Females in 100 persons.	Proportion of Females to 100 Males.	Proportion of Males in 100 persons.	Proportion of Females in 100 persons.	Proportion of Females to 100 Males.	Proportion of Males in 100 persons.	Proportion of Females in 100 persons.	Proportion of Females to 100 Males.	Proportion of Males in 100 persons.	Proportion of Females in 100 persons.	Proportion of Females to 100 Males.
	All Persuasions	49.42	50.58	102.35	49.20	50.80	103·26	52· <b>4</b> 0	47·60	90.83	49.93	50.07	100.29	52·54	47.46	90.35	53.01	46.99	88.63	<b>4</b> 9·77	50.23	100.91	51·81	48·19	93.04	52·85	47.15	89.21
	Church of England	49.42	50· <b>5</b> 8	102:34	49.09	50·91	103.71	52.54	47:46	90.33	49.86	50.14	100.54	52.70	47:30	89.75	52.94	47.06	88 87	49.73	50.27	101 · 10	51.92	48.08	92.60	52.83	47 ·17	89.27
	Presbyterians	49.97	50:03	100.12	50.23	49.77	99.09	54.03	45.97	85 07	50.31	49.69	98.77	52·90	47·10	89.02	53.47	46.53	87.03	50.23	49.77	99·10	52.47	47·53	90.57	53.59	46.41	86.61
	Wesleyan Methodists	48.62	51.38	105.66	45.30	<b>54</b> .70	120.75	50.14	49.86	99.44	50.21	49.79	99.18	51.30	48.70	94 92	53.27	46.73	87.72	49.82	50.18	100.72	50.25	49.75	99.01	52.57	47.43	90.23
	Other Methodists	47.50	52.50	110.53	43.75	56.25	128:57	50.53	49.47	97.87	49.32	50.68	102.74	50.58	49.42	97.69	50.75	49.25	97:06	48.92	51.08	104.42	49.22	50.78	103.16	50.70	49:30	97.23
	Congregationalists	48.70	51.30	105.32	50.43	49.57	98.27	52.53	47.47	90.33	50.54	49.46	97.87	44.78	55.22	123 · 29	51.61	48:39	93.75	49.35	50.65	102.63	48.09	51.91	107.99	52.20	47.80	91:55
	Baptists	53.44	<b>46</b> ·56	87 13	47.54	52.46	110.34	47.41	52.59	110.91	51.54	48.46	94.02	59.79	40.21	67.24	51.55	48.45	94.02	52.27	47.73	91.31	56.86	43.14	75.86	50.15	49 85	99.42
	Unitarians	57.53	42.47	73.81	83.33	16.67	20.00	71.43	28.57	40.00	67.65	32.35	47 83		100.00		57:14	42.86	75.00	60.75	39 25	64.62	71.43	28.57	40.00	66.67	33.33	50.00
:	Other Protestants	48.42	51·58	106.55	53.57	46.43	86.66	51·04	48.96	95.92	50.58	49.42	97.70	51.38	48.62	94.64	52:07	47.93	92.04	49.71	50.29	101.17	52.12	47.88	91.86	51.73	48.27	93.31
	Roman Catholics	49.65	50.35	101 42	49.61	50∙39	101 59	52.43	47.57	90.72	49.60	50.40	101 62	52.55	47:45	90.29	52.99	47.01	88.71	49.61	50.39	101.56	51·91	48.09	92.63	52.86	47·14	89.17
	Hebrews	48.51	51 ·49	106.12	62 00	38.00	61.29	51.82	48.18	92.98	46.45	53·55	115.27	44 · 44	55·56	125.00	53.57	46.43	86.66	48.03	51.97	108.20	59.32	40.68	68.57	52.17	47.83	91.66
	Other Persuasions, &c	47.99	52.01	108:39	44.28	55.72	125.81	53.71	46.29	86.66	54.00	46.00	85.15	54.05	45.95	85.00	55.77	44.23	79·31	50.60	49.40	97.62	49.31	50.69	102.82	54.78	45.22	82.61

				F	opulation					I	ncrease or	Decrease	in the	Decen	nial Perio	d 1861–	1871.			Increase	e or Decre	ase in the	Decennia	l Period 1	.871-18	81.	
Social Condition.		1861.			1871.			1881.	:	1	Vumerical	•	c	lentesin	nal.	Ce Anni	entesim nal Ave	al rage.	. 1	Numerical		C	entesimal		Ce Annı	entesin 1al Ave	ial erage.
	Persons.	Males.	Females.	Persons.	Males.	Females.	Persons.	Males.	Females.	Persons.	Males.	Females.	Persons.	Males.	Females.	Persons	Males.	Females.	Persons.	Males.	Females.	Persons.	Males	Females.	Persons.	Males.	Females.
Total	350,860	198,488	152,372	503,981	275,551	228,430	751,468	411,149	340,319	153,121	77,063	76,058	43.64	38.82	49:91	4.36	3.88	<b>4</b> ·99	247,487	135,598	111,889	49·11	49.21	48.98	4.91	4.92	4.90
Unmarried	223,S02	130,795	93,007	335,751	192,229	143,522	504,810	289,109	215,701	111,949	61,434	50,515	50 02	46.97	54.31	5.00	4.70	5· <b>4</b> 3	169 <b>,0</b> 59	96,880	72,179	50.49	50:39	50.29	5.05	5.04	5.03
Married	109,188	55,679	53,509	150,692	75,810	74,882	218,051	110,218	107,833	41,504	20,131	21,373	38.01	34.36	39·94	3.80	3.44	3.99	67,359	34,408	32,951	44.70	45 37	44.00	4.47	4.54	4.40
Widowed	10,520	4,781	5,739	16,519	6,730	9,789	26,002	9,938	16,064	5,999	1,949	4,050	57·02	40.93	70.57	5.70	4.09	7 06	9,483	3,208	6,275	57· <b>4</b> 0	47.66	64·10	5:74	4.77	6.41
Unspecified	7,350	*7,231	117	1,019	782	237	2,605	1,884		6,331 decrease	· · ·	120	86·14 dec.		102:57	8.61	8.92	10·26	1,586	1,102	484	155.64	140.92	204 ·22	15.56	14·09	20·42

<sup>\*</sup> Unspecified males in 1861 were chiefly Chinese.

No. 50.

Social Condition.—Return showing the Percentage of the Unmarried, Married, and Widowed, at the Censuses of 1861, 1871, and 1881, respectively, and the percentage of Increase or Decrease of the same, as compared with the Total Increase of Population in the two decennial periods 1861–1871 and 1871–1881.

		1861.			1871.	•		1881.	ļ		Pe	rcentage of	Total Increa	ise.	•
Social Condition.						· · · · · · · · · · · · · · · · · · ·		1001.		Decennia	al period, 18	861–1871.	Decennia	l period, 18	371–1881.
	Persons.	Males.	Females.	Persons.	Males.	Females.	Persons.	Males.	Females.	Persons.	Males.	Females.	Persons.	Males.	Females.
				·						-			,		
Total	100.00	100.00	100.00	100.00	100.00	100.00	100.00	100.00	100.00	100.00	100.00	100.00	100.00	100.00	100.00
									,						
Unmarried	63.79	65.90	61.04	66.62	69.76	62.83	67.17	70.32	63:38	73.11	79.72	66.42	68.31	71:37	64.51
Married	31.12	28.05	35.12	29·90	27.51	32.78	29.02	26.81	31.69	27·11	26.12	28·10	27.22	25.38	29.45
Widowed	3.00	2.41	3.77	3.28	2.44	4.29	3.46	2.41	4.72	3.92	2.53	5.32	3.83	2.37	5.61
Unspecified	2.09	3.64	0.07	0.20	0.29	0.10	0.35	0.46	0.21	4.14	8.37	0.16	0.64	0.88	0.43
		·					-			decrease	decrease				

No. 51.

Social Condition.—Return showing the Proportion of Sexes of the Unmarried, Married, and Widowed, at the Censuses of 1861, 1871, and 1881 respectively.

		,					1861.	•	.,	1871.		ъ.	1881.	
	\$	Social Con	idition.			Proportion of Males in 100 Persons.	Proportion of Females in 100 Persons.	Proportion of Females to . 100 Males.	Proportion of Males in 100 Persons.	Proportion of Females in 100 Persons.	Proportion of Females to 100 Males.	Proportion of Males in 100 Persons.	Proportion of Females in 100 Persons.	Proportion of Females to 100 Males.
		Total		•••	 •••	56·57 ·	43·43	76:76	54-67	45·33	82.89	54.71	45·29	82:77
Unmarried			•••		 	58·44	41.56	71·11	57.25	42.75	74.66	57·27	42.73	74:61
Married					 	50.99	49.01	96·10	50·31	49.69	98.78	50.54	49.46	97.83
Widowed	•••	•••	•••		 •••	45·45	54.55	120.04	40 74	59·26	145·45	38·22	61.78	161.58
Unspecified	•••		•••		 •••	98.41	1.59	1.62	76:74	23.26	30:31	72:32	27:68	38.27
					1	:							,	

No. 52.

Social Condition.—Return showing, at different Ages, the Numbers, the Percentage, and the Proportion of Sexes of the Unmarried, Married, and Widowed, at the Census of 1881.

					Nun	nbers.				_		•		Prop	ortion 1	per cent	. (excl	usive of	unspec	ified.)		<u> </u>	-		Pı	oportio	of Sexe	s.		
		Person	ns.			Males.				Fema	les.		F	ersons.			Males.		F	'emales		U	nmarri	ed.		Marrie	ď.	T -	Widowe	;d.
Ages.					,																	Males in	Females rsons.	Females ales:	Males in ons.	Females sons.	of Females Males.	on of Males in Persons.	Females sons.	of Females Males.
	Unmarried.	Married.	Widowed.	Unspecified.	Unmarried.	Married.	Widowed.	Unspecified.	Unmarried.	Married.	Widowed.	Unspecified.	Unmarried.	Married.	Widowed.	Unmarried.	Married.	Widowed.	Unmarried.	Married.	Widowed.	Proportion of Males 100 Persons.	Proportion of Females in 100 Persons.	Proportion of Females to 100 Males:	Proportion of Males in 100 Persons.	Proportion of Females in 100 Persons.	Proportion of to 100 Ms	Proportion of 100 Pers	Proportion of Females in 100 Persons.	Proportion of to 100 Ms
All Ages	504,810	218,052	26,002	2,604	289,109	110,218	9,938	1,884	215,701	107,834	16,064	720	67.41	29.12	3.47	70.64	26.93	2.43	63.21	31.76	4.73	57-27	42.73	74.40	50.55	49.45	97:84	38-22	61.78	161.64
15 and upwards	206,198	218,044	26,002	2,604	137,992	110,218	9,938	1,884	68,206	107,834	16,064	720	45.80	48.43	5.77	53.45	42.70	3 85	35.21	56.13	8.36	66.92	33.08	49.43	50.55	49.45	97 -84	38.22	61.78	161.64
Under 15	298,612	8			151,117				147,495	8			100.00		,	100.00			100.00			50.63	49.37	97.60		100.00				
15 and under 20	73,357	2,257	18	102	37,987	127		55	35,370	2,130	18	47	96.99	2.98	0.03	99·66	0.34	0.00	94.27	5.68	0.05	51.78	48.22	93.11	5.63	94.37	1,677.16	,	100.00	
20 ,, 21	12,726	2,183	26	31	7,265	281	3	18	5,461	1,902	23	13	85.21	14.61	0.18	96.24	3.72	0.04	73.94	25.75	0.31	57.09	42·91	75.17	12-87	87.13	676:87	11 <sup>.</sup> 54	88.46	766-66
21 ,, 25	40,818	18,388	264	101	27,020	5,323	80	66	13,798	13,065	184	35	68.63	30-92	0.45	83.33	16.42	0.25	51.02	48:30	0.68	66.20	33.80	51.06	28.94	71.06	245.44	30.30	69.70	230.00
25 ,, 30	26,587	33,083	752	116	20,256	14,445	254	95	6,331	18,638	498	21	44.00	54.75	1.25	57.94	41.33	0.73	24.86	73.18	1.96	76-19	23.81	31.25	43.66	56 34	128.96	33.78	66.22	196.06
30 ,, 35	14,798	34,391	1,292	158	12,019	16,828	431	83	2,779	17,563	861	75	29:31	68.13	2.56	41.05	57:48	1.47	13·11	82.83	4.06	81.22	18.78	23.12	48.93	51·07	104.36	33.36	66.64	199.77
35 ,, 40	10,558	33,915	1,806	126	8,791	17,798	643	106	1,767	16,117	1,163	20	22.82	73-28	3.90	32.28	65.36	2.36	9.28	84.62	6·10	83.26	16.74	20.10	52.47	47:53	90.55	35.60	64.40	180.92
40 ,, 50	14,606	50,515	5,473	263	13,080	28,414	1,964	210	1,526	22,101	3,509	53	20.69	71.56	7.75	30.10	65.38	4.52	5.62	81.45	12.93	89.55	10.45	11.66	56.25	48.75	77.78	35.88	64.12	178.66
50 ,, 60	7,166	26,091	6,020	216	6,566	15,752	2,265	152	600	10,339	3,755	64	18:24	66.43	15.33	26.71	64.08	9.21	4.09	70.36	25.55	91.63	8.37	9.14	60.37	39.63	65.00	37.62	62 38	165.78
60 ,, 70	3,369	12,608	6,043	140	3,047	8,037	2,312	88	322	4,571	3,731	52	15:30	57.25	27.45	22.75	60.00	17.25	3.73	53.00	43.27	90.47	9.53	10.56	63 .74	36.26	56.87	38-26	61.74	161 37
70 ,, 80	1,155	3,689	3,231	80	1,048	. 2,578	1,428	52	- 107	1,111	1,803	28	14.30	45.68	40.02	20.73	51.01	28.26	3.54	36.78	59-68	90.74	9.26	10.21	69.88	30.12	43.09	44.20	55.80	126.26
80 and upwards	324	576	996	18	296	456	510	15	28	120	486	3	17:09	30.38	52.53	23.46	36.13	40.41	4.42	18.93	76-65	91.36	8.64	9.46	79.17	20.83	26:31	51.20	48.80	95:30
Unspecified	734	348	81	1,253	617	179	48	944	117	169	33	309	63·11	29.92	6.97	73·10	21.21	5.69	36-67	52.98	10:35	84.06	15.94	19:02	51.43	48.57	94.41	59.26	40.74	68.75



T.YTV

No. Social Condition.—Return showing the number of the Unmarried, Married,

-			•	-	Sydn	ey and	Suburb	s.	-				•	•	Town	s and	l Village	s of 100	Inhab	itant	s and ov	er.	<u> </u>	—
Amon		Perso	ons.			Male	es.			Femal	es.	_		Person	ns.			Male	8.			Femal	les.	
Ages.	Unmarried.	Married.	Widowed.	Unspecified.	Unmarried.	Married.	Widowed.	Unspecified.	Unmarried.	Married.	Widowed.	Unspecified.	Unmarried.	Married.	Widowed.	Unspecified.	Unmarried.	Married.	Widowed.	Unspecified.	Unmarried.	Married.	Widowed.	Unspecified.
All ages	1 <b>42,49</b> 9	70,917	10,140	655	75,551	35,129	2,740	508	66,948	35,788	7,400	147	145,620	59,558	6,454	775	82,654	29,062	2,786	532	62,966	30,496	3,668	243
Under 15 years	81,968	7			40,949				41,019	7			87,713	1		••	42,591	••••			45,122	1		
15 and under 21	26,310	1,423	18	25	12,693	170		13	13,617	1,253	18	12	24,273	1,260	12	39	12,689	95	3	20	11,584	1,165	9	19
21 and upwards	34,071	69,390	10,098	189	21,796	34,912	2,728	85	12,275	34,478	7,370	104	33,586	58,224	6,423	444	27,358	28,925	2,771	328	6,228	29,299	3,652	116
Unspecified	150	97	24	441	113	47	12	410	37	50	12	31	<b>48</b>	73	19	292	16	42	12	184	32	31	7	108

No.

Social Condition.—Return showing, for the Urban and Rural Population, the

						Sydı	ney and	Subur	bs.						To	owns a	nd Vills	iges of 10	00 Inha	bitants	and ov	er.	
			Pers	ons.			Mal				Femi	ales.			Perso	ns.			Male	8.			Fe
	Ages.	Unmarried.	Married.	Widowed.	Unspecified.	Unmarried!	Married.	Widewed.	Unspecified.	Unmarried.	Married.	Widowed.	Unspecified.	Unmarried.	Married.	Widowed.	Unspecified.	Unmarried.	Married.	Widowed.	Unspecified.	Unmarried.	Married.
All'age	- es	63·56	31 ·63	4·52	0.29	66:31	30•84	2·40	0.45	60:64	32 52	6.70	0.14	<b>6</b> 8:56	28:04	3.04	0.36	71.85	25·26	2.42	0.47	64.67	31 32
Under	15 years	99 <b>·99</b>	0.00	•••		100.00				99.99	0.01	•••	•••	100 00	00.00		•••	100.00			.,,	100.00	00.00
15 and	under 21	94 · 72	5·12	0.07	0.09	98.58	1.32	••	0.10	91·39	8.41	0.12	0.08	<b>94</b> ·88	4.92	0.05	0.15	99.08	0.74	0.02	0.16	90.66	9·13
21 and	upwards	 29:95 	61.00	8-88	0.17	36.62	58.66	4.58	0.14	22.62	63·58	13.60	0.20	34.04	59.00	6.21	0.45	46.07	48·71	4.67	0.55	15.85	<b>74</b> ·56
Unspec	cified	22.25	8:76	3.56	65 <b>·4</b> 3	19.42	8.07	2:06	<b>70·4</b> 5	40.22	13:04	1 <b>3</b> ·04	33:70	11:11	16.90	4·40	6 <b>7</b> ·59	6.30	16.53	4.73	72· <del>44</del>	17:99	17.41

53.

and Widowed, in the Urban and Rural Parts of the Colony, at the Census of 1881.

				1	otal Ur	ban.										7	otal Ru	ral.	•				, j
	Perso	ns.			Male	es.	Females.					Perso	ns.			Males	3.			Fema	les.		
Unmarried.	Married.	Widowed.	Unspecified.	Unmarried.	Married.	Widowed.	Unspecified.	Unmarried.	Married.	Widowed.	Unspecified.	Unmarried.	Married.	Widowed.	Unspecified.	Unmarried.	Married.	Widowed.	Unspecified.	Unmarried.	Married.	Widowed.	·Unspecified.
288,119	130,475	16,594	1,430	158,205	64,191	5,526	_1,040	129,914	66,284	11,068	390	216,691	87,577	9,408	1,174	130,904	46,027	4,412	844	85,787	41,550	4,996	330
169,681 50,583	2,683			83,540 25,382	265			86,141 25,201	8 2,418	27	31	128,931 35,500	1,757			67,5 <b>7</b> 7			40	61,354 15,630	1,614		29
67,657	127,614		633	49,154	63,837		413	18,503	63,777	11,022	220	51,724	85,642	9,356	585	42,969	45,794	4,388	454	8,755	39,848	4,968	131
<b>19</b> 8	170	43	733	129	89	24	594	69	81	19	139	53 <b>6</b>	178	38	520	488	90	24	350	48	88	14	170

54.

proportion per cent. of the Unmarried, Married, and Widowed, at the Census of 1881.

				7	otal U	rban.											Total F	tural.					•
	Perso	ns.			Male	·s.			Fema	les.			Perso	ms.			Male	es.			Fema	les.	
Unmarried.	Married.	Widowed.	Unspecified.	Unmarried:	Married.	Widowed.	Unspecified.	Unmarried.	Married.	Widowed.	Unspecified.	Unmarried.	Married.	Widowed.	Unspecified.	Unmarried.	Married.	Widowed.	Unspecified.	Unmarried.	Married.	Widowed.	Unspecified.
66∙06	29.84	3.78	0.32	69.08	28 05	2:41	0.46	62·66	31 ·92	5.23	0·19	68·83	27:81	2.99	0:37	71 85	25 ·26	2.42	0.47	64·67	31 32	1	0.2
100.00	00.00			100.00				99-99	0.01			100.00				100.00			•••	100.00			•••
94.80	5.02	0.06	0.12	98.83	1.03	0.01	0.13	91 02	8.77	<b>0</b> ·10	0·11	95.08	4.70	0.04	0.18	99.09	0.71	<b></b>	0.20	90.41	9:34	0.08	0.
	66 06 100 00 94 80 32 00	100.00 00.00 94.80 5.02 94.80 5.02	100·00 00·00 94·80 5·02 0·06 32·00 60·00 7·69	100·00 00·00 94·80 5·02 0·06 0·12 32·00 60·00 7·69 0·31	Persons.    Persons.	Persons. Malco	100 00 00 00 00 00 00 00 00 00 00 00 00	Persons.    Date	Persons.    Malcs.	Persons.  Malcs.  Fema    Persons   Malcs   Fema   Persons   Perso	Persons.    Malcs.   Females.	Persons.  Males.  Females.    Pemales.   Pem	Persons.  Malcs.  Females.    Discription   Persons   Pemales   Pe	Persons.  Malcs.  Females.  Persons.  Malcs.  Females.  Persons.  Persons.  Nalcs.  Females.  Persons.  Pe	Persons.    Persons   Persons   Persons   Persons   Persons	Persons.    Persons.	Persons.  Malcs.  Females.  Persons.    Persons.   Pers	Persons.   Malcs.   Females.   Persons.   Malcs.   Persons.   Malcs.   Persons.   Malcs.   Persons.   Persons.   Malcs.   Persons.   Malcs.   Persons.   Malcs.   Persons.   Malcs.   Persons.   Persons.   Malcs.   Persons.   Malcs.   Persons.   Malcs.   Persons.   Persons.   Malcs.   Persons.   Malcs.   Persons.   Persons.   Malcs.   Persons.   Persons.   Malcs.   Persons.   Persons.   Persons.   Malcs.   Persons.	Persons.   Males.   Persons.   Persons.   Males.   Persons.	Persons.  Malcs.  Females.  Persons.  Malcs.  Malcs.  Females.  Persons.  Malcs.  Malcs.  Persons.  Malcs.  Malcs.  Persons.  Native Malcs.  Persons.  Native Malcs.  Persons.  Native Malcs.  Persons.  Native Malcs.  Persons.  Native Malcs.  Persons.  Native Malcs.  Persons.  Native Malcs.  Persons.  Native Malcs.  Persons.  Native Malcs.  Persons.  Native Malcs.  Persons.  Native Malcs.  Persons.  Native Malcs.  Persons.  Native Malcs.  Persons.  Native Malcs.  Persons.  Native Malcs.  Persons.  Native Malcs.  Persons.  Native Malcs.  Persons.  Native Malcs.  Persons.  Persons.  Native Malcs.  Persons.  Persons.  Native Malcs.  Persons.  Native Malcs.  Persons.  Native Malcs.  Persons.  Native Malcs.  Persons.  Native Malcs.  Persons.  Native Malcs.  Persons.  Native Malcs.  Person.  Native Malcs.  Person.  Native Malcs.  Person	Persons.  Malcs.  Females.  Persons.  Malcs.  Person.  Person.  Person.  Person.  Person.  Per	Persons. Males. Females. Persons. Males. Females. Persons. Males. Females. Persons. Males. Females. Persons. Males. Females. Persons. Males. Females. Persons. Males. Females. Persons. Males. Females. Persons. Males. Females. Persons. Males. Females. Persons. Males. Females. Persons. Males. Females. Persons. Males. Females. Persons. Males. Females. Persons. Males. Females. Persons. Males. Pemales. Persons. Males. Pemales. Persons. Males. Pemales. Persons. Males. Pemales. Persons. Males. Pemales. Persons. Males. Pemales. Persons. Males. Pemales. Persons. Males. Pemales. Persons. Males. Pemales. Persons. Males. Pemales. Pemales. Persons. Males. Pemales. Pemales. Persons. Males. Pem	Persons. Malcs. Females. Persons. Malcs. Females. Persons. Malcs. Females. Persons. Malcs. Females. Persons. Malcs. Females. Persons. Malcs. Females. Persons. Malcs. Females. Persons. Malcs. Females. Persons. Malcs. Females. Persons. Malcs. Females. Persons. Malcs. Females. Persons. Malcs. Females. Persons. Malcs. Females. Persons. Malcs. Females. Persons. Malcs. Females. Persons. Malcs. Females. Persons. Malcs. Persons. Pe

No. 55.

Occupations.—Return showing, under the Principal Classifications, the Occupations of the People at the Censuses of 1871 and 1881 respectively, and the Increase or Decrease of the Numbers under each Classification in the decennial period 1871–81.

		1871.	,		1881.		•		Increase o	r Decrease.		,	Centesin	nal Annual	Average
Classification of Principal Occupations.								Numerical			Centesimal		002000		zi vorugo.
	Persons.	Males.	Females.	Persons.	Males.	Females,	Persons.	Males.	Females.	Persons.	Males.	Females.	Persons.	Males.	Females.
	503,981	275,551	228,430	751,468	411,149	340,319	247,487	135,598	111,889	49·10	49.20	48.98	4.91	4.92	4.90
Religion	505	505		725	725	••••	220	220		43.56	43.56		4.36	4.36	
Law	589	589		920	920		331	331		56.03	56.03		5.60	5.60	
	644	644		1,049	1,049	9.619	405	405		167.70	167.70		16.77	16.77	
Literature, Arts, and Sciences Government Service	4,123	$2,213 \\ 3,307$	1,910 165	7,490	3,877 $5,220$	$3,613 \\ 266$	$3,367 \\ 2,014$	1,664	1,703 101	81·64 58·00	75·42 57·79	89.16	8.16	7.54	8.92
M:l:to	3,472			5,486 301	301		301	1,913 301		infinite	infinite	61.21	5∙80	5.78	6.12
Trade and Commones	11,538	10,278	1,260	22,901	19,621	3,280	11,363	9,343	2,020	98.48	90.89	160.32	9.85	9.09	16.03
Production & Distribution of Food, &c.	8,480	7,527	953	14,520	12,882	1,638	6,040	5,355	685	71.23	71.14	71.88	7.12	7.11	7.19
Agriculture	43,805	42,469	1,336	54,486	53,001	1,485	10,681	10,532	149	24.38	24.80	11.15	2.44	2.48	1.12
Grazing	17,835	17,169	666	17,110	16,725	385	725	444	281	4.06	2.59	42.19	0.41	0.26	$4.\overline{22}$
	,	,		,	,		decrease	decrease	decrease	decrease	decrease	decrease	decrease	decrease	decrease
Horticulture	2,984	2,962	22	4,820	4,798	22	1,836	1,836		61.53	61.98		6.15	6.20	
Wine-growing	246	244	2	256	247	9	10	3	7	4.06	1.23	350.00	0.41	0.12	35.00
Sugar ,,	59	58	1 1	120	116	4	61	58	3	103.39	100.00	300.00	10.34	10.00	30.00
Mining in Gold	16,261	16,261		10,723	10,723		5,538	5,538		34.06	34.06		3.41	3.41	
			!				decrease	decrease		decrease	decrease		decrease	decrease	ļ
" other Metals	118	118		3,463	3,463		3,345	3,345		2834.74	2834.74		$283 \cdot 47$	283.47	
Coal	2,150	2,150		3,523	3,523		1,373	1,373		63.86	63.86		6.39	6.39	
Skilled Workers	24,011	24,011		42,950	42,950		18,939	18,939		78.88	78.88		7.89	7.89	
Unskilled	19,030	19,030		38,994	38,994		19,964	19,964		104.91	104.91		10.49	10.49	
Domestic Servants Seafaring	22,732	6,711.	16,021	33,238	9,476	23,762	10,506	2,765	7,741	46.22	41.20	48.32	4.62	4.12	4.83
Persons engaged in house-work	4,520	4,520		5,501	5,501 $1,316$	140.005	981	981	•••••	21.70	21.70	,	2.17	2.17	
Young Children not attending school	199,523	49,453	150,070	$150,581 \\ 123,528$	62,237	$149,265 \\ 61,291 $	74,586	14,100	60,486	37.38	28.51	40.30	3.74	2.85	4.03
Needlewomen and Sempstresses				7,630		7,630			7,630			infinite			infinite
Midwives, Nurses, &c		•••••	••••	675	•••••	675	675		675	infinite		infinite	infinite		infinite
Persons of independent means	3,081	1,916	1,165	5,294	3,044	2,250	2,213	1,128	1,085	71.83	58.87	93.13	7.18	5.89	9.31
Occupations not stated '	5,614	4,411	1,203	5,780	2,934	2,846	166	1,477	1,643	2.96	33.48	136.58	0.30	3.35	13.66
Calaba a de la companya de la compan	•			105 000	40.011	22 7 22 1		decrease			decrease			decrease	
Scholars under tuition at School	92,878	47,169	45,709	135,093	68,911	66,182)	62,007	30,652	31,355	66.76	64.98	68.60	6.68	6.50	6.86
,, ,, Home Miscellaneous Occupations	· 1		· (	19,792	8,910	10,882)	•								
miscenaneous Occupations	15,510	8,638	6,872	19,780	17,610	2,170	4,270	8,972	4,702	27.53	103.87	68.42	2.75	10.39	6.84
In Asylums, Gaols, &c	4,273	3,198	1,075	4,926	4,036	890	653	838	decrease 185	15.28	26.20	decrease 17·21	1.53	2.62	decrease $1.72$
	-,	-,	_,	,	-, •				decrease			decrease		- 02	decrease
Unemployed		•••••		9,813	8,039	1,774	9,813	8,039	1,774	•••••	•,•••	•••••	•••••	••••	

Occupations.—Return showing the Proportion per cent. of Persons under the principal Classifications of Occupations at the Censuses of 1871 and 1881 respectively, and the Percentage of Increase or Decrease of the same, as compared with the total Increase of Population in the decennial period 1871–1881.

Occupations.		1871.	,		1881.		Percentage of decen	Total Increase or mial period 1871-	Decrease in the -1881.
,	Persons.	Males.	Females.	Persons.	Males.	Females.	Persons.	Males.	Females.
Total	100.00	100.00	100.00	100·00 ·	100.00	100.00	100.00	100 00	100.00
Religion Law Medical Literature, Arts, and Sciences Government Service Military Trade and Commerce Production and Distribution of Food, &c. Agriculture Grazing Horticulture Wine-growing	0·10 0·12 0·13 0·82 0·69 	0 18 0 21 0 23 0 80 1 20 3 73 2 73 15 41 6 23 1 07 0 09	0.84 0.07 0.55 0.42 0.59 0.29 0.01	0·09 0·12 0·13 1·12 0·73 0·04 3·04 1·93 7·25 2·29 0·64 0·03	0·18 0·22 0·25 0·94 1·27 0·07 4·77 3·13 12·89 4·07 1·17	1.06 0.08 	0·09 0·13 0·16 1·36 0·81 0·12 4·60 2·44 4·32 0·29 decrease 0·74 0·00	0·16 0·24 0·30 1·23 1·41 0·22 6·89 3·95 7·77 0·33 decrease 1·35 0·00	1.52 0.09 1.81 0.61 0.13 0.25 decrease
Sugar-growing	$\begin{array}{c} 0.01 \\ 3.23 \\ 0.02 \\ 0.43 \\ 4.76 \\ 3.78 \\ 4.51 \\ 0.89 \end{array}$	0·02 5·90 0·04 0·78 8·72 6·91 2·44 1·64	7.01	0.01 $1.42$ $0.46$ $0.46$ $5.71$ $5.18$ $4.42$ $0.73$	0·03 2·61 0·84 0·86 10·45 9·48 2·30 1·34	6.98	0·02 2·24 decrease 1·35 0·55 7·65 8·07 4·25 0·40	0·04 4·08 decrease 2·47 1·01 13·97 14·72 · 2·04 0·72	6.92
Young children not attending School Needlewomen and Sempstresses Midwives, Nurses, &c. Persons of independent means Occupations not stated	39·59  0·61 1·11	17·95  0·70 1·60	65·70  0·51 0·52	$ \begin{cases} 20.03 \\ 16.43 \\ 1.01 \\ 0.09 \\ 0.70 \\ 0.76 \end{cases} $	$\begin{array}{c} 0.32 \\ 15.14 \\ \dots \\ 0.74 \\ 0.71 \\ \end{array}$	43·86 18·01 2·24 0·20 0·66 0·84	30·14 3·08 0·28 0·89 0·07	0.83 1.09	54·06 6·82 0·60 0·97 1·47
Scholars under tuition at School	18.43	17·12 3·14	20·01 3·01	$\left\{egin{array}{c} 17.97 \ 2.63 \ 2.63 \end{array} ight.$	$16.76 \ 2.17 \ 4.29$	19·45 3·20 0·64	25·06 1·73	decrease 22.61 6.62	$28.02 \\ 4.20$
In Asylums, Gaols, &c	0.85	1.16	0.47	0·65 1·30	0·98 1·96	0·26 0·52	0·26 3·96:	0·62 5·93	decrease 0.17 decrease 1.59

LXVIII

Occupations.—Return showing, for the Male Population, [the Numbers under the various Heads of Occupation, and the proportion per cent. of the same to the Total Male Population, at the Census of 1881.

•						Sub-C	lasses.	Cla	sses.
	Occupation					Numbers.	Proportion per cent. of the Male Population.	Numbers.	Proportion per cent. of the Male Population.
	Total Males .		•••	•••		411,149	100.00	411,149	100,00
Class I	Learned and Ed	ucated P	rofessi	ons.					
SUB-CLASS I.—R	ELIGION—Clergy .		•••	•••		725	0.176		į
	UDICIAL AND LEGAL								
	arristers, Attorneys, Clerks, Students, &c.		•••	•••	•••	460 460	$0.112 \\ 0.112$		
						920	0.224		
	Medical and Surg , Surgeons, and Apo					484	0.118		
2. Dispensing	Chemists, Dentists,					470	0.114		
3. Assistants	, Students, &c		•••	•••	•••	95	0.023		
Stip Ct age TV	Literature, Fine A	PTG SCT	ences h	ď		1,049	0.255		
1. Authors,	Artists, Architects, (	Civil Eng			s, &c.	1,598	0.388		
2. Professors 3. Students,	, Schoolmasters, &c &c			•••	• • •	$2,038 \\ 241$	0·496 0·059		
		•				3,877	0.943		
	Total Learned and	Educated	Professi	ions				6,571	1.60
· .	lass II.—Governr							0,512	
	ivil Officers and S					3,962	0.963		
SUB-CLASS II]	Police			•••		1,258	0.306		
SUB-CLASS 111.—	-Permanent Milita	RY	•••	•••	•••	301	0.073		
	Total Government	Service	•••	***	•…			5,521	1.34
•	Class III.—Con		•						
	ANKERS, MERCHANTS GENERAL DEALERS	•		•••	•…	4,391 6,508	1·068 1·583		
	-Mercantile Clerk			•••	•••	8,722	2.121		
	Total Commercial			•••		,,,,,,,,		19,621	4.77
~ <b>~</b>	Class IV.—Perso	nal Offic	ces.						
	ngaged in the Pr Engaged in the Dis					3,647	0.887		
	Engaged in the Dis Engaged in Provi					6,047	1.471		
- ACCOMMODAT	ION	··· ···	•••	•••	•…	3,188	0.775		
	Total Personal Offi	ces		•••	•••	· · · · · · · · · · · · · · · · · · ·		12,882	3.13
	Class V.—Do		-		;	•			
	Oomestic Duties; &c.		• • •			1,316	0.320		
2. Hired Do	mestic Servants		•••	•••		9,476	2.305		
o, infants an	d Children not atter	iding Scho	001	•••	•••	62,237	15.138		
						73,029	17.763		
	Persons of Indepen -Scholars under T		ANS	•••		3,044	0.740		
1. At Home 2. At School				•••		8,910 68,911	2·168 16·759		
						77,821	18.927		
	Total Domestics						<u>'</u>	153,894	37.43

No. 57—continued.

Class VI.—Land.   Proportion per cent. of the Male Population.	Numbers.	Proportion per cent. of the Male Population.
Sub-Class I.—Agricultural—    1. Freehold Proprietors		
1. Freehold Proprietors       5,549       1.350         2. Leasehold Proprietors and Tenant Farmers       21,312       5.184         3. Persons assisting (not Hired Servants)       16,746       4.073         4. Hired Farm Servants       9,394       2.284         SUB-CLASS II.—PASTORAL—         Sheep—       553       0.134         2. Leasehold Proprietors, Sheep Farms       2,494       0.607         3. Persons assisting (not Hired Servants)       2,572       0.626         4. Boundary-riders, Shepherds, Hutkeepers, &c.       8,623       2.097		
SUB-CLASS II.—PASTORAL—         Sheep—         1. Freehold Proprietors, Sheep Farms       553       0·134         2. Leasehold Proprietors, Sheep Farms       2,494       0·607         3. Persons assisting (not Hired Servants)       2,572       0·626         4. Boundary-riders, Shepherds, Hutkeepers, &c       8,623       2·097		
Sheep—       1. Freehold Proprietors, Sheep Farms            553       0·134         2. Leasehold Proprietors, Sheep Farms        2,494       0·607         3. Persons assisting (not Hired Servants)        2,572       0·626         4. Boundary-riders, Shepherds, Hutkeepers, &c        8,623       2·097		
14 242 3 464		{ I
	İ	
Cattle and Horses—       89       0 022         1: Freehold Proprietors, Stockholders       304       0 074         2: Leasehold Proprietors, Stockholders       261       0 063         3. Persons assisting (not Hired Servants)       261       0 063         4. Hired Stockmen, &c.       1,829       0 445		
2,483 0.604		
Sub-Class III.—Horticultural—       1. Freehold Gardeners, Nurserymen, &c.       162       0.039         2. Leasehold Gardeners, Nurserymen, &c.       1,764       0.429         3. Labouring Gardeners, &c.       2,872       0.699		
4,798 1,167		
Sub-Class IV.—Wine-growing—       9       0.002         1. Freehold Proprietors of Vineyards       9       0.002         2. Leasehold Proprietors of Vineyards       108       0.026         3. Vinedressers, &c.       130       0.032		Replacement of the control of the co
247 0.060		
Sub-Class V.—Sugar-Growing—       1. Freehold Proprietors of Sugar Plantations       13       0.003         2. Leasehold Proprietors of Sugar Plantations       40       0.010         3. Hired Labourers on Sugar Plantations       63       0.015		
116 0.028		
Total, Land	74,887	18.21
Class VII.—Mining.		
Sub-Class I.—Miners in Gold         10,723       2.608         Sub-Class II.—Miners in the Inferior Metals        3,463       0.842         Sub-Class III.—Miners in Coal         3,523       0.857		
Total, Mining	17,709	4.31
Class VIII.—Skilled Workers and Artificers.		•
SUB-CLASS I.—IN THE SUPERIOR ARTS—  1. Watchmakers, Jewellers, Opticians, Musical Instrument  Makers, Lithographers, Photographers, Printers 400 0.097  2. Hired Workmen and Apprentices 2,187 0.532		, ,
2,587 0.629		

No. 57—continued.

^ ·	Sub-C	lasses.	Cla	886S.
Occupations.	Numbers.	Proportion per cent. of the Male Population.	Numbers.	Proportion per cent. of the Male Population.
Class VIII.—Skilled Workers and Artificers—continued.				
SUB-CLASS II.—IN THE METALS—  1. Blacksmiths, Coppersmiths, Cutlers, Farriers, Locksmiths, Shipsmiths, Whitesmiths, &c	1,284 - 8,054	0·312 1·959		
SUB-CLASS III.—IN WOOD—	9,338	2.271		
1. Boatbuilders, Cabinet-makers, Carpenters, Joiners, Shipbuilders, Wheelwrights, &c	1,260 9,495	0·307 2·309		
	10,755	2.616		:
Sub-Class IV.—In Stone and Earth—  1. Builders, Bricklayers, Brickmakers, Masons, Potters, &c  2. Hired Workmen and Apprentices	1,500 6,275	0·365 1·526		
	7,775	1.891		i 
Sub-Class V.—In Leather and Skins—  1. Bootmakers, Curriers, Saddlers, Tanners, &c  2. Hired Workmen and Apprentices	1·112· 4,983	0·270 1·212		
·	6,095	1.482		
Sub-Class VI.—Miscellaneous—  1. Barbers, Bookbinders, Shirtmakers, Tailors, Upholsterers,	1.00	,	,	
Hairdressers, &c 2. Hired Workmen and Apprentices	$1,267 \\ 5,133$	$0.308 \\ 1.249$	•	
• •	6,400	1.557		
Total, Skilled Workers and Artificers	••••	*******	42,950	10:45
. Class IX.—Unskilled Labour.		-		
Unskilled Workmen, Wellsinkers, Labourers, Stonebreakers, Scavengers, &c	38,994	9·484		
Class X.—Seafaring.	•		38,994	9.49
SUB-CLASS I.—MASTERS, OEFICERS, PILOTS, &C SUB-CLASS II.—SEAMEN, &C., H.M. NAVY SUB-CLASS III.—SEAMEN, &C., MERCANTILE MARINE SUB-CLASS IV.—BALLASTMEN, DIVERS, LIGHTERMEN, &C	837 1,009 3,441 214	0·204 0·245 0·837 0·052		
Total, Seafaring	•••••		5,501	1.34
Class XI.—Persons in Asylums, Gaols, &c	4,036	0.982	4,036	<b>0</b> ·98
Class XII.—Miscellaneous Occupations	17,610	4.283	17,610	4.28
Class XIII.—Occupations not stated	2,934	0.714	2,934	0.71
Class XIV.—Unemployed.				
Sub-Class I.—Domestic Servants Sub-Class II.—Artisans, Miners, Seamen, Labourers, Va-	25	0.006		
Sub-Class II.—Artisans, Miners, Seamen, Labourers, Va- grants, &c	8,014	1.949		
Total, Unemployed		•	8,039	1.96

No. 58.

Occupations.—Return showing, for the Female Population, the numbers under the various Heads of Occupation, and the proportion per cent. of the same to the Total Female Population, at the Census of 1881.

	Sub-C	Classes.	Cla	sses.
Occupations.	Numbers.	Proportion per cent. of Female Population.	Numbers.	Proportion per cent. of Female Population.
Total Females	340,319	100.00	340,319	100.00
Class I.—Learned and Educated Professions.			,	
Sub-Class IV.—Literature, Fine Arts, Sciences, &c.—  1. Authors, Artists, &c  2. Teachers, &c	166 3,447	0.049	,	
Total Learned and Educated Professions			3,613	1.06
Class II.—Government Service.				
Sub-Class I.— Superintendents, Subordinates, Postmistresses, &c	266	0.078	266	0.08
Class III.—Commercial.				
SUB-CLASS II.—Shop and Storekeepers, &c	2,267	0.666	•	
Sub-Class III.—Assistants, Saleswomen, &c	1,013	0.298		
Total Commercial			3.280	0.96
Class IV.—Personal Offices.			-	.*
SUB-CLASS I.—Engaged in the Production of Food and Drink	277	0.081		
SUB-CLASS 11.—Engaged in the Distribution of Food and Drink	438	0.129		
SUB-CLASS III.—ENGAGED PROVIDING FOOD AND DRINK WITH ACCOMMODATION	923	0.271		-
Total Personal Offices	•••••		1,638	0.48
Class V.—Domestic.				
SUB-CLASS I.—Domestic Duties, &c.—  1. Persons engaged in Domestic Duties  2. Hired Domestic Servants, &c  3. Infants and Children not attending School  4. Midwives, Nurses, &c	149,265 23,762 61,291 675 234,993	43·860 6·982 18·010 0·198 69·050		-
Sub-Class II.—Persons of Independent Means	2,250	0.661		
Sub-Class III.—Scholars under Tuition—         1. At Home             2. At School	10,882 66,182	3·198 19·447		
Total Domestic	77,064	22.645	314,307	92:36

No. 58—continued.

		,			Sub-C	lasses.	Clas	ses.
Occupations.					Numbers.	Proportion per cent. of Female Population.	Numbers.	Proportion per cent. of Female Population.
Class VI.—Land.		,	,					
Sub-Class I.—Agricultural—								
<ol> <li>Freehold Proprietors</li> <li>Tenant Farmers and Leaseholders</li> </ol>		•••	•••	• • • •	$\begin{array}{c} 246 \\ 581 \end{array}$	$0.072 \\ 0.170$		
3. Persons assisting (not hired Servants		•••	•••		584	0.172		
4. Hired Farm Servants	•••	•••	•••	• • •	74	0.022		
					1,485	0.436		
SUB-CLASS II.—PASTORAL—								
Sheep— 1. Freehold Proprietors—Sheep Farmer	rs				28	0.008		
2. Leasehold Proprietors—Sheep Farme	ers	•••	•••	•	104	0.031		
3. Persons assisting (not hired Servants 4. Hired Servants, Shepherds, Hutkeep	s) pers, &c	 3	•••		$\begin{array}{c} 24 \\ 158 \end{array}$	0·007 0·046		•
	,				314	0.092		
Cattle and Horses—					······································			
1. Freehold Proprietors—Stockholders			•••		6	0.002	l I	
2. Leasehold Proprietors—Stockholders		•••	•••	•••	· 9	0·003 0·001		
3. Persons assisting (not hired Servants 4. Hired Servants, &c	s) 	•••	•••		53	0.015		
· .					71	0.021		
.Sub-Class III.—Horticultural—							·	
<ol> <li>Freehold Gardeners, Florists, &amp;c.</li> </ol>		•••		.•••	3	0.001		
<ol> <li>Leasehold Gardeners, Florists, &amp;c.</li> <li>Hired Servants for Garden Work</li> </ol>	•••	•••	•••		16	0·005 0·001		
or amount solvains for surdon work	•••	•••				0.007		
		•				1	}	
Sub-Class IV.—Wine-growing— 1. Freehold Proprietors of Vineyard					, 2	0.001		
2. Leasehold Proprietors of Vineyard				•••	3	0.001	i e	,
3. Employed in Vineyard	•••	****	•••	•••	4	0.001		
					9	0.003		
Sub-Class V.—Sugar-Growing— 1. Employed on Sugar Plantation		•••	•••	•••	4	0.001		
Total Land		•••	•••	•••			1,905	0.56
	•			, - •			•	
Class VIII.—Skilled Workers	and A	rtifice	rs.					
Sub-Class VI.—Miscellaneous—								
1. Needlewomen, Dressmakers, Milline	-		•••	• • •	7,630	2.242	7,630	2.24
Class XI.—Persons in Asylums			•••	. ***	890	0.261	890	0.26
Class XII.—Miscellaneous Occu		ns	•••	•••	2,170	0.637	2,170	0.64
Class XIII.—Occupations not s	tated	•••	•••	• • •	2,846	0.836	2,846	0.84
Class XIV.—Unempl	oyed.							
Sub-Class I.—Domestic Servants	•••				315	0.092		
Sub-Class II.—Miscellaneous	•••	•••			1,459	0.429		
Total Unemploye	ed	•••					1,774	0.52
							<u> </u>	

# APPENDICES.

# CENSUS ACT OF 1881.

An Act to make provision for taking the Census and for obtaining certain Agricultural and Pastoral Statistics in the year 1881. [25 June, 1880.]

44 VICTORIA, No. 2.

Whereas it is expedient that an account of the Population be taken in the year one thousand eight hundred and eighty-preamble, one and to obtain certain returns of the Live Stock and Agricultural Produce of New South Wales. Be it therefore enacted by the Queen's Most Excellent Majesty by and with the advice and consent of the Legislative Council and Legislative Assembly of New South Wales in Parliament assembled and by the authority of the same as follows:

1. In the construction of this Act the word "dwelling" shall include all buildings and tenements or other erections Interpretation, whether permanent or temporary of which the whole or any part shall be used for the purpose of human habitation Provided that in the case of pastoral establishments the employers or superintendents shall be deemed "occupiers" for the purpose of filling up the Schedules herein mentioned for their whole respective establishments and for all other purposes and subject to all other provisions of this Act Provided also that each such pastoral establishment shall in the construction of this Act be deemed one "dwelling" And the word "Census" shall mean an account of the population of New South Wales.

Walcs.

2. A Census shall be taken in manner hereinafter directed of all persons in the Colony on the night of Sunday the Census to be third day of April in the year one thousand eight hundred and eighty-one.

3. For the taking of such Census and for obtaining information as to the live stock and agricultural produce the Covernor with the advice of the Executive Council shall appoint enumerators and define the districts for which they shall be appointed. respectively act and determine the number of collectors to be appointed and employed by such enumerators respectively and such appointments and particulars shall be notified in the Gazette.

4. The enumerators shall subject to approval by the Governor with the like advice appoint in like manner the collectors to be employed by them respectively and assign sub-districts to such collectors.

5. The Colonial Secretary shall have the care of superintending the taking of such Census and the collection of Forms and returns of such live stock and agricultural produce and shall cause to be prepared and printed for the use of the persons in the Colonial Secretary issue all such forms and instructions to the persons for whose use they shall under the directions of the Colonial Secretary issue all such forms and instructions to the persons for whose use they shall be intended.

returns of such live stock and agricultural produce and shall cause to be prepared and printed for the use of the persons instructions to be employed in taking the same such forms and instructions as the shall deem necessary. And the Registrar-General shall under the directions of the Colonial Secretary shall cause to be prepared such Schedules forms declarations and circulture and the prepared and produces are considered to the constant of the persons of the persons for whose use they can be considered to be constant of the person and the persons and persons the persons were at the said occupier of each and the persons and persons travelling or on shipboard And the Colonial Secretary shall also cause to be prepared such Schedules Forms and Declarations as may be necessary for obtaining full and true particulars of the live stock and agricultural produces of New Schut Wales at the aforesaid of the And the digity-one leave or cause to be left at every distinguished the particular produces of New Schut Wales at the aforesaid of the And the eighty-one leave or cause to be left at every distinguished the plant of the plant

#### LXXIV.

# CENSUS OF NEW SOUTH WALES, 1881-APPENDICES.

to be made and if false how punished:

Penalty for fail-ing to act after accepting office.

Recovery of penalties.

Short title

Penalty for wifted default of wilful default of Collector.

How declaration to be made and if false how if false how a command it false how a command and it false how a command and it false how a command fa

of the Supreme Court for taking Affidavits And any person wilfully making and subscribing a false declaration shall forfeit a sum not exceeding five pounds.

16. Any person accepting the office of enumerator or collector under this Act and afterwards refusing or neglecting to do anything lawfully required of him in virtue of such office unless prevented by sickness or other unavoidable cause (in which case the Governor with the advice aforesaid may forthwith appoint another enumerator or the enumerator may appoint another collector approved as aforesaid) shall be liable to a penalty not exceeding twenty pounds.

17. All penalties under this Act may be recovered summarily before any two Justices of the Peace sitting at any Petty Sessions within the district wherein the default or offence arose or was committed. And if the amount of any such penalty together with the costs (if any) ordered to be paid upon any conviction under this Act be not paid within the time mentioned in the order or adjudication the same may be enforced by distress and sale of the offenders goods and chattels and in default of sufficient distress he shall be liable to imprisonment for any term not exceeding one calendar month unless such penalty and costs be sooner paid.

18. This Act shall be styled and may be cited as the "Census Act for 1881."

#### SCHEDULES.

#### SCHEDULE A.

I a collector appointed under the "Census Act for I881" do solemnly declare that the Schedules numbered from to inclusive contained in the sealed packet to which this declaration is attached are all the schedules under the said Act which have been completed and received by me within the sub-district to which I was appointed and that the whole contents of all the said schedules are true to the best of my knowledge information and belief. [Signature.]

Made and subscribed before me at

day of

188 . } Justice of the Peace

or Commissioner of Supreme Court for taking Affidavits.

#### SCHEDULE B.

an enumerator appointed for the district of under the "Census Act for 1881" do solemnly declare that the sealed packet addressed to the Registrar-General to which this declaration is attached contains all the schedules and declarations transmitted to me by [state here the number of collectors for his district] collectors appointed by me and also one collective return made out by me from the said schedules and that the said collective return contains the full true and correct results of all the particulars contained in the said schedules to the best of my knowledge and belief.

Made and subscribed before me at this day of

Justice of the Peace

188 .

or Commissioner of the Supreme Court for taking Affidavits.

### INSTRUCTIONS FOR FILLING UP THE COLUMN HEADED "RANK, PROFESSION, OR OCCUPATION."

Officers in the Army and Navy to add, after their rank, whether in actual service, or half-pay, or retired; and in the latter case, if engaged in any occupation, to be particular in stating it.

Persons in the Civil Service to state, after their title or rank, the Department to which they are attached, and also whether they are engaged in any other and what besides their official occupation.

Clergymen to state the Denomination of which they are ministers, and the place of worship in which they officiate. They are requested not to employ the indefinite term "Clerk." Local or occasional preachers to return their ordinary occupations.

Members of the legal profession to state whether or not in actual practice; and if holding any office, to give its title. Lawyers admitted elsewhere, but not on the rolls here, to state the grade and country. Persons employed by barristers or in solicitors' offices, to distinguish whether they are articled or other clerks.

Members of the Medical Profession to state whether they are physicians, surgeons, or general practitioners, and to return themselves as practising or not practising; and if otherwise employed, to state

Teachers, authors, public writers, and artists to state the particular branch of science. literature. or art which they cultivate. Engineers to state whether civil engineer, mechanical engineer, mining engineer, &c. Surveyors to state whether land, mining, or marine surveyors.

Persons engaged in trade or commerce, as merchants, manufacturers, storekeepers, retailers, brokers, agents, auctioneers, clerks, &c., to state the particular business in which they are engaged, or the staple in which they deal. The ordinary and most commonly understood terms should be employed. Commercial travellers should not omit the word "commercial."

The terms farmer and gardener to be applied to all persons actually in occupation of land and tilling, whether proprietors or tenants. The number of hands employed should be returned thus-"Farmer or gardener employing — men." The word!landowner is too vague. Proprietorship may be expressed by inserting ("prop.") after "farmer." Sons and daughters, brothers, or other relatives helping on farms or stations, may be returned as "son assisting," "daughter assisting," as the case may be.

Gold-miners to specify whether engaged in puddling, sluicing, quartz-mining, crushing, &c., or alluvial mining. When a gold-miner employs others to assist him, he should return himself "gold-miner, employing

men." A gold-miner working for another should return himself as "gold-miner," not as a labourer.

Artizans and mechanics should always mention whether they are masters or journeymen, whether they keep a shop, store, &c., and the number of persons in their employment. The materials on which mechanics work, and the particular branch of their trade, are always to be distinctly expressed; thus-"ship carpenter," "house carpenter," "shingler," "coachsmith," "locksmith," "horse-shoer."

A person engaged in more than one pursuit should state his occupations in the order of their

importance to himself.

Carters, carriers, labourers, servants, &c., to describe themselves by the name of their usual employment: "drayman on wharf," "carter to the diggings," "labourer, making roads," "omnibus-

driver," "cabman," "porter," "messenger," &c.

Persons not following any profession, trade, or calling, and not holding any public office, but possessed of independent means, may designate themselves "proprietor of land," "proprietor of houses," "annuitant," as the case may be. The word "householder" should not be used in place of "proprietor of houses," nor the word "gentleman" or "lady" in place of "no occupation." Persons who have ceased to follow one pursuit and have not commenced another, should enter "no occupation at present." Persons out of work should enter "unemployed" after their ordinary calling.

Women.-The occupation of women not coming under the foregoing instructions, and who are employed in any but domestic duties, should be distinctly recorded. But they should not be entered as engaged in the occupations of their husbands or fathers, &c., unless they regularly assist them. When only in the capacity of wife, mother, daughter, sister, &c., write "domestic duties."

CHILDREN.—If children are regularly pursuing or assisting in any occupation it should be stated. If daily attending a Public or Private School, or receiving tuition under a master or governess at home, it should be specified by writing against the names "attending Public School," "attending Private School,"

should be specified by writing against the names "attending Fublic School, attending Fublic School, write" infant."

"scholar at home," as the case may be. When too young to attend school, write "infant."

Persons in Hospitals, Asylums, Gaols, &c.—Care should be taken to describe their position as inmates, thus:—"prisoner," "patient," "gaoler," "nurse." Previous occupation of prisoners, patients, &c., should be inserted, as well as their present occupation in the hospitals, asylums, gaols, &c.

The occupation which each person is following and deriving income from at the time of the Census should in all cases be stated.

Every answer should be written in full. The use of dots (,, ) or ditto (do.) leads to numerous mistakes, and cannot be admitted by the Collectors.

#### Example of the mode of filling up the Return.

	Name and Surname.	Relation to Head of Family.	Condition.	Sex.	Age last Birth- day.	Rank, Profession, or Occupation.	Health, &c.	Where born.	Religion.	Education.	Description of Dwelling.
1 2 3 4 5 6	James Robinson Maria Robinson John Robinson Henry Robinson Françoise Laval Thomas Wood Sydney Green	Wife Son Nephew Lodger Servant	Married Unmarried. Unmarried. Widow Unmarried.	M. F. M.	57 53 30 13 34 21 24	Farmer, employing six men Domestic duties Son, assisting on farm Attending Private School Domestic servant Farm servant Farm labourer (unemployed)	Deaf & dumb	Scotland United States, British subject by parentage Victoria	Wesleyan Methodist	Read and write Read and write Read and write Read only Cannot read Read and write Cannot read	Wooden Cottage, four rooms.
·1 2 3 4 5 6	John Charles Hadley Jane Emma Hadley Mary Butler Wilhelm Herman Anne Campbell Edward O'Neil Lewis Joseph	Daughter In my employment Servant Servant Lodger	Unmarried. Unmarried. Unmarried. Widow Married.	F. F. M. F. M.	40 8 25 23 31 23 37	Hotelkeeper Scholar, at Home Governess Barman Cook and laundress Labourer (unemployed) Gold-miner, quartz-crushing, employing ten men		Victoria Wales Germany, British subject by naturalization	Congregationalist Roman Catholic Lutheran Presbyterian Church of England	Read and write Read and write Read and write Read and write Cannot read Read only Read and write	Stone House, six rooms.

#### CENSUS OF NEW SOUTH WALES, 1881.—HOUSEHOLDER'S SCHEDULE.

CAUTION.—Any person who shall refuse or wilfully neglect to fill up, to the best of his or her knowledge, information, or belief, this form, or to sign and deliver the same, or shall refuse or wilfully neglect to answer, or shall untruly answer, any inquiry made by a Collector, or wilfully make, sign, or deliver, or cause to be made, signed, or delivered, any false return or statement of any particular in this form, is liable to a penalty not exceeding twenty pounds.

Officers, Enumerators, and Collectors, are strictly forbidden to divulge any of the contents of this form, except as required by the Census Act.

List of the Members of the Household or Family, Visitors, Servants, and others, who slept or abode in this Dwelling on the night of Sunday, the 3rd day of April, 1881.

Name and Surname.	Relation to Head of Family.	Condition.	Sex.	Age last Birthday.	Rank, Profession, or Occupation.	Health.	Where Born.	Religion.	Education.	Description	of Dwelling.
Write after the names of the Head of the Family the names	State whether Wife, Son, Daughter, or other relative. Visitor, Lodger, or Servant.	" Widow," or "Unmarried," against the	Write " M" against Males, and "F" against Females.	The ages of infants under one Year to be stated in Months.	quested to read the instructions on the other side.]	or "Accident," or if afflicted by	or Parish; if born in Foreign Parts, or at Sea, add whether a British Subject by Parentage or Naturalization; if in Australia state which Colony.  ["C" for Chinese. "Ab." for Aboriginal, to be inserted after the words "China," or "New South Wales," if the person referred to is a member of either	gious Body, as "Protestant" or "Catholic." If of no denomination, or if the Religion cannot be ascertained from the occupier or person in charge, state so. Write against the names of Children, bowever young the Religion.	write" unitess they can	State whether built of Stone, Brick, Wood, Linen, &c.	Number of Rooms.
						, .					
									·	-	
		,	r ·								-
	· ·		,								
				,		,	-			,	

The foregoing is a true Return concerning all Persons in this Dwelling. Witness my hand

Signature of Occupier or Person in Charge or of the Collector.

N.B.—In the case of Pastoral Establishments the Employer or Superintendent must fill in the Returns for his entire Establishment, which, under the Act, is deemed one dwelling; but the number and description of out-stations or huts in which shepherds, stockmen, or other distinct family or person may reside, must be specified in the last column, in addition to the number of buildings occupied on the head station; and if any out-station is in a separate Collector's District from that of the home station the required information will be obtained by the Collector of that District.

#### CENSUS OF THE POPULATION OF NEW SOUTH WALES.—1881.

No.

Registry or Electoral District.	
Police District.	
Parish or Collector's Sub-District.	
Municipality, Town, Village, or Locality.	
Ward.	
Street or Road.	
Name or Number of Dwelling.	

To the Occupant or Person in Charge.

You are requested to insert the particulars specified in the form of return respecting all the persons who slept or abode in your dwelling on the night of Sunday, the 3rd April, 1881.

This paper will be called for on Monday, the 4th day of April (or as soon after as practicable) by the Collector; and it will save trouble if, as the Act requires, you have the answers written in the proper columns by that day. It is the Collector's duty to verify the facts and (if you have omitted to comply with the above instructions) to record them at your residence.

This return is required to show the actual number of the population; their distribution over the country in electoral, police, registry, districts, municipalities, villages, towns, parishes, gold-fields, &c.; their ages, state of health, birth-places, civil condition, education, religions, occupations, &c.

\* \* The Collectors are strictly ordered not to divulge any information given in this paper.

No.

LIST of the Crew, Passengers, and others on Board of the\*.

of the Port of

on the night of Sunday, the 3rd April, 1881.

Name and Surname.	Rank or Qua	ality.	Condition.	Sex.	Age (last Birthday).	Rank, Profession, or Occupation.	Where Born.	Religion.	Education.	Health ´
Write after the name of t Master the names of t Officers, Seamen, Apprentic and Boys, and then t names of Passengers a others on board.	Master's or is Mate's Certi- Significate, if any, Mate's Certi- Creation Mate's Certi- Creation Master's or is Master's Certi- Creation Master's Certi- Greation Master's Certi- Greation Master's Certi- Greation Master's Certi- Greation Master's Certi- Greation Master's Certi- Master's Certification Ma	C; if a n cassenger or t disitor, write F	Vrite "Married." "Widower." "Widow, or "Un- married" against the names of all! Persons, except young Children.	Males, and	unoci one	State here the Rank of the Officers, and the rating of the Men and Boys of the Crew.  The Rank, Profession, and Occupation of the Passengers should be stated as fully and clearly as possible.	or at Sea, add whether a	State the Name of the Religion or Sect.  Do not use general terms which represent more than one Religious Body, as "Protestant" or "Catholic, &c."  If of no Denomination, or if the Religion cannot be ascertained from the occupier or person in charge, state so.  Write against the names of Children, however young, the religion in which it is intended they are to be brought up.	Insert degree of Education, that is "Cannot read," "Read and," or "Read and write," as the case may be; and state if a Member or Graduate of any	or Accident, writ
					, , .					
		·					<u>-</u>			· ·

The Number of the Crew on the night of Sunday, the 3rd April, 1881, absent from the Vessel on Shore, and therefore not included in the above Return, was

The foregoing is a true Return concerning all Persons on this Vessel-Witness my hand

Signature of Master or Officer in Charge, or of a Collector.

<sup>\*</sup> Here insert name, and state whether Steamer, Ship, Barque, &c., &c.

# CENSUS OF THE POPULATION OF NEW SOUTH WALES.—1881.

No.

Surface of the state of the surface	Registry or Electoral District.	1
	Police District.	
	Collector's Sub-District.	
	Town or Locality.	
	Name of Vessel.	

To the Master or Officer in Charge.

You are requested to insert the particulars specified in the form of Return respecting all the persons who slept on board your vessel on the night of Sunday, the 3rd April, 1881.

This paper will be called for on Monday, the 4th day of April (or as soon after as practicable), by the Collector; and it will save trouble if, as the Act requires, you have the answers written in the proper columns by that date. It is the Collector's duty to verify the facts, and (if you have omitted to comply with the above instructions) to record them on board the vessel on that day.

This Return is required to show the actual number of the population; their distribution over the country; their ages, state of health, birth-places, civil condition, education, religions, occupations, &c.

\*\*\* The Collectors are strictly ordered not to dividge any information given in this paper.

Form of Circular forwarded to certain persons in every Electoral Registry or Census District to ascertain their willingness and ability to undertake the duties of Enumerator at the Census of 1881.

(Circular No. 1.)

Registrar-General's Department, Census Office, Sydney, 12 August, 1880.

Sir,

As the time has arrived when preparations for taking the Census of 1881, and for obtaining information as to the live stock and agricultural produce, must be entered upon, I should be glad to be informed whether you are willing and able to undertake the duties of enumerator for the district of

2. The duties of the enumerator will be to superintend the collection of the Census in his district; also of the live stock and agricultural returns required.

3. The amount of remuneration will vary from £10 to £25, according to the extent and population of the district.

4. The enumerator, when appointed, will propose for consideration the names of persons competent and willing to undertake the collection of the Census; also, of the live stock and agricultural returns—he himself undertaking that the duties are faithfully and duly carried out.

5. The Census will be taken by "Registry" Districts, distinguishing separately each portion of a "Police" or "Electoral" District, as well as of such minor subdivisions as may hereafter be indicated. The returns will therefore, require to be so arranged as to enable the compiler to distinguish the amount of population in each "Registry District" separately, in each "Police District" separately, and in each "Electoral District" separately.

6. A memorandum of the limits of each district, and of the requisite subdivisions, will be furnished in due course, together with a map of the district, accompanied by further instructions.

together with a map of the district, accompanied by further instructions.
7. Your reply, at earliest convenience, is requested, addressed to "The Registrar-General," Census 1881, Sydney.

I have the honor to be,

Sir, Your most obedient Servant, E. G. WARD,

Registrar-General.

Form of Circular forwarded to the Bench of Magistrates at the principal towns in certain Electoral, Registry, or Census Districts, where no satisfactory reply was received to Circular No. 1.

(Circular No. 2.)

Registrar-General's Department, Census 1881, Sydney, 28 August, 1881.

I have the honor to request you will be good enough to furnish me with the names of two or more persons for the approval of the Honorable the Colonial Secretary, who may be willing and competent to perform the duties of the office of enumerator of the Census of 1881.

The particular duties of such office will be to superintend the collection of the Census in your district, also of the

2. The particular duties of such office will be to superintend the confection of the Census in your district, also of the live stock and agricultural returns required.

3. The amount of remuneration will vary from £10 to £25, according to the extent and population of the district.

4. The enumerator, when appointed, will propose for consideration the names of persons competent and willing to undertake the collection of the Census; also, of live stock and agricultural returns—he himself being responsible that the duties of the collector are faithfully and duly carried out.

5. The returns furnished by the enumerator will be prepared in such a manner that the compiler may be enabled to distinguish the amount of population in each separate subdivision of the district.

6. Proper forms, with a map of the district, and instructions in detail, will be furnished to the enumerator when

appointed.
7. The enumerator should be a man of sobriety and intelligence; he should be above twenty-one years of age, and under sixty years, and especially it is required that he should conduct himself with strict propriety and courtesy in the discharge of his duty; it is also essential that he should be well acquainted with the district.

8. As arrangements for taking the Census must shortly be determined, a reply, at your earliest convenience, will much oblige, addressed to "The Registrar-General," Census, 1881, Sydney.

I have, &c.,

R. G. WARD.

I have, &c., E. G. WARD, Registrar-General.

### F.

Form of Circular forwarded to the Enumerators of the several Electoral, Registry, or Census Districts, informing them of their appointment, and giving preliminary instructions.

(Circular No. 3.)

Census Office, Sydney, 15 January, 1881.

With reference to my former Circular, under date of

I have now the honor to inform you that you have been appointed enumerator of the Census to be taken on the 3rd April, 1881, for

the district of

2. A circular will be prepared, minutely defining your duties, and laying down such special instructions as may be deemed necessary to guide you and the collectors in carrying out the provisions of the Act.

3. In the meantime I enclose revised description of the boundaries of your district, as proclaimed in the Government Gazette of

They have been so altered as to agree with the boundaries of the Electoral Districts, so that in no case do they now overlap one another. You will see that the subdivisions occasioned by the intersection and non-coincidence of Police and Electoral Districts, of Towns and Villages throughout the Colony, of Parishes in Cumberland, and of Wards in Municipalities, are carefully regarded.

4. I also enclose tracings of your district, with a list of the subdivisions absolutely necessary. The duplicate tracing you will please return, with Schedule C, after having marked on it any further subdivisions that you may think convenient for collection.

5. You will be good enough to fill in the information required in the convenient in the convenient in the information required in the convenient in the convenient in the information required in the convenient in the

for collection.

5. You will be good enough to fill in the information required in the accompanying Schedule C, showing the number of collectors it will be necessary for you to employ, whether on foot or on horseback, and the number of days they are likely to be employed. You will also give the computed number of habitations in each sub-district, the computed extent of each sub-district, and the estimated number of householders' Schedules each collector will require. The duty of the collectors should be performed within the shortest possible period, and, except in extreme cases—the circumstances connected with which must be specially reported—within the week preceding and that succeeding the 3rd of April.

6. The rates at which collectors are to be paid have been fixed at ten shillings per diem for persons employed on foot, and at not more than twenty shillings per diem for those on horseback. No higher rates will be allowed, except under very special circumstances, to be reported to the Registrar-General for his decision. The collectors will, of course, be paid only for the days during which they are actually employed.

7. Your special attention is drawn to the following copy of clause 16 of the Census Act for 1881:—"Any person 44 Vic., No. accepting the office of enumerator or collector under this Act and afterwards refusing or neglecting to do anything lawfully required of him in virtue of such office unless prevented by sickness or other unavoidable cause (in which case the Governor with the advice aforesaid may forthwith appoint another enumerator or the enumerator may appoint another collector approved as aforesaid) shall be liable to a penalty not exceeding twenty pounds."

8. Enclosed you will find, for your guidance, the form of householder's schedule to be used, and also the form of acceptance of office, which every collector will have to sign.

9. I shall be glad to hear from you as early as possible.

I have, &c.,

Registrar-General

G.

Further Instructions issued to Enumerators.

(Circular No. 4.)

Census Office, Sydney, 24 February, 1881.

Sir,

With reference to Circular No. 3, accompanying maps and descriptions of your district, I will endeavour to point out as clearly as possible what will be your duties and those of the collectors under you. If, however, any of these instructions should not be quite understood, you will not hesitate to communicate with me, when I shall be happy to give you any further explanation that you may require.

2. I have to draw your attention to the "Census Act for 1881," 44 Victoria No. 2—copy of which is sent herewith. Clause 16, which has already been pointed out to you, will be strictly adhered to. The names of the collectors appointed agreeably to the 4th section will be submitted for approval of the Governor as early as possible. Should you be deprived of the services of either one of the collectors after acceptance of office within too short a time before the taking of the Census to enable you to engage a fit person in his place, you will either act yourself, or devolve the duty on one or more of the other Collectors; and you will report the circumstances of the case to me, for the information of the Government.

3. It is not deemed advisable to issue from this office separate instructions for the use of the collectors, but it is expected that you will extract from this Circular such instructions as may be necessary for their information, supplementing

pected that you will extract from this Circular such instructions as may be necessary for their information, supplementing them as you may think fit, and giving them at the same time a copy of those clauses in the Census Act which have more direct reference to them.

4. If you see any chance of a misunderstanding between any of your collectors and those of the surrounding districts, you should communicate with the enumerator of such district, in order to avoid confusion.

5. Presuming that you have now so divided your district that the number of collectors selected will be able to perform the work as nearly as possible within the prescribed time, it will be necessary for them to commence the distribution of the Schedules on or before the 28th March, taking the remote and rural parts first, so that if it should be necessary for you to apply to me for a further supply of Schedules these may be used for the villages or more densely peopled places where the least time is required for distributing them.

6. It is provided that in remote districts the heads of establishments shall include in their returns the names of all persons employed on or about their respective establishments; but in all such cases and also in towns great vigilance must

6. It is provided that in remote districts the heads of establishments shall include in their returns the names of all persons employed on or about their respective establishments; but in all such cases, and also in towns, great vigilance must be exercised by the collectors, otherwise the heads of such establishments may from misapprehension include the names of persons employed by them during the day, who will again be returned in respect of the premises where they will sleep or reside on the night of Sunday, the 3rd April. The proper course to follow in every case is to return those persons only who slept or abode on the premises during the night between the 3rd and 4th April.

7. With regard to large pastoral establishments, you will give particular instructions to your collectors to obtain a correct return of the number and description of occupied huts or other dwellings. It should be pointed out to employers or superintendents in charge, that not only should the dwellings on the head station be given, but also all occupied residences on the establishment, wherever situated, and the inmates of each should be distinctly given. For all such one return will be sufficient. If, however, any out station belonging to an establishment with your district is situated in the district of another enumerator, or in another subdivision of your own district, such return will of course be given only by the collector of that district.

district of another enumerator, or in another subdivision of your own district, such return will of course be given only by the collector of that district.

8. When the collector calls for the returns he should carefully peruse and examine each paper in order that he may be enabled to see that all the information required by the Act has been inserted by the householder, or, if not, that he may sak any necessary question or supply any deficiency before leaving the house or establishment. The collector should be provided with spare Schedules and supplemental sheets, to substitute for any that may be injured or lost.

9. In the case of persons who cannot write the Schedule may be filled up by any competent person, but it must be signed by the householder by mark, to be witnessed by the collector, who should in such case read aloud to the householder the contents of the Schedule.

the contents of the Schedule.

10. The attention of the collector must be particularly directed to the endorsement of the householder's schedules, which must be very carefully filled up.

11. To avoid any difficulty in taking the Census of the Chinese population, should there be any in your district, Chinese Interpreters may be engaged if necessary, to accompany the collectors to the camps or settlements of the Chinese, and to assist them in filling up the Schedules. These interpreters will be paid at the same rate as collectors; but before they are appointed the enumerator should communicate with me, giving all particulars as to their names, the time they are likely to be employed, &c.

12. If the locality in which the Census is taken is a gold-field it should be stated in the endorsement of the

12. If the locality in which the Census is taken is a gold-field it should be stated in the endorsement of the

13. For large institutions, such as hospitals, asylums, gaols, &c., the householder's schedule and supplemental Sheets are to be used, leaving blank such columns as the managers may be unable to fill up. For the heads of these establishments, however, as well as for any officers or assistants sleeping on the premises the usual information must be

establishments, however, as well as for any officers or assistants sleeping on the premises the usual information must be supplied.

14. By the 7th section of the Act an account is required of houseless persons and travellers. The collectors should be directed to give their attention in the first place early on the morning of the 3rd April to those places to which travellers and others camping out usually resort, so that an accurate account of them may be obtained before they begin to move. In some districts it may be desirable to employ a special collector for this object. The aborigines, who lead a roving life, are not included under the denomination of houseless persons and travellers; but you will endeavour to obtain, if not accurate information (which may be impossible), an approximate estimate of the numbers and sexes of the wild tribes in your district. Any civilized blacks employed in a house or establishment will be inserted in the ordinary manner in the householder's schedule. No special schedule has been printed for houseless persons; the householder's schedule must be used for them, leaving blank those columns having no reference to them.

15. The Schedules, when duly filled up, must be numbered and delivered to you by each collector on or before the 16th April; the collector will then be required to make before a Magistrate a solemn declaration of their accuracy, in the form annexed to the Act. The Schedules must then be arranged by you in regular series for each parish, municipality, town, &c., having regard to all the necessary subdivisions. As soon as conveniently may be, after the receipt of the returns from the collectors, you will appoint a day for their examination, requiring at the same time the attendance of the collectors, to afford any information touching the accuracy of the returns; it will then rest with you to supply or correct, as far as possible, any defect or inaccuracy which your local knowledge may enable you to discover.

16. Your duty, after you have examined these returns, an

TXXXII .

17. With reference to the last column in the householder's schedule, it will be necessary that the collectors should take down the number and description (as far as possible) of all houses untenanted or in course of erection in his sub-district

18. It is suggested that, for that purpose, as well as for collecting such information regarding Aborigines, &c., as cannot be included in the householder's schedule, the collectors should provide themselves with memorandum books; the information contained therein to be carefully collated by yourself and forwarded to this office, together with all other papers. They should also have waterproof bags to carry the Schedules in.

19. Collectors will be paid for such Sundays on which they may be actually on the road, and a certificate to this

19. Collectors will be paid for such Sundays on which they may be actually on the road, and a certificate to this effect should be given by you.

20. You will see by section 12 of the Act that all public persons are required to give their co-operation and advice in this national work. A circular has been addressed to the several Benches of Magistrates, Municipal Councils, Gold Commissioners, &c., asking their assistance and advice in any case in which you may have to apply to them.

21. Copies of a public notice which has reference to the Census will be forwarded to you under separate cover, and I have to request that you will, on or before the 15th March, cause the same to be affixed to the several Court-houses, Post Offices, Telegraph Offices, and such other conspicuous places as you may think proper throughout your district.

22. I forward under separate cover

forms of declaration of acceptance of office, to be signed by each collector, after you have inserted, in the space left for that purpose, a full description of that portion of your district allotted to him. These forms are to be returned to me as soon as completed.

23. Forms of vouchers for payment of the sums due for collection and for any necessary disbursements, by way of postages or otherwise, as well as the householders' schedules and other papers will be forwarded to you shortly.

24. It is of course well understood that the collection of the agricultural and live stock returns is to be made simultaneously with that of the Census, and that no additional emolument is attached thereto.

I am, Sir,

I am, Sir,

Your obedient Servant,

#### H.

Form of Circular transmitting Declaration forms to Enumerators, with instruction's relating thereto. (Circular No. 5.)

Census Office, Sydney, 2nd April, 1881.

Sir,

I have the honor to transmit herewith blank forms of Declaration, Schedule A, one of which must be delivered

to each of your collectors.

When the work of collection has been completed, the collectors will make the necessary declaration, and must deliver the same to you with the householders' schedules and other documents, in accordance with the provisions of the Census Act of 1881, section 9.

I have the honor to be, Sir Your obedient Servant,
JOHN BYRON, COMPILER,
For Registrar-General

Circular forwarded to Benches of Magistrates and to certain Officers in the Government Service, in the several Electoral, Registry, or Census Districts, soliciting their assistance and advice to the Enumerators and Collectors employed at the Census of 1881.

#### CENSUS OF NEW SOUTH WALES.

(Circular No. 6.)

Census Office, Sydney, 10th March, 1881.

With reference to the Census of the Colony, to be taken on the 3rd April next, I do myself the honour to draw your attention to the subjoined section of the Act 44 Victoria No. 2, section 12, and to solicit on behalf of the enumerators and collectors appointed, such advice and assistance as, in the execution of the important districts devolving upon them, they may require at your hands, and you may be able to afford.

I have the honor to be. Your obedient Servant.

To

#### 44 VICTORIA, No. 2.

Authorities to aid in carrying Act into effect. 12. The Inspector-General of Police, all Municipal Councils, Justices of the Peace, Clerks of Petty Sessions, Wardens of Mining Districts and Mining Registrars, District Registrars of Births, Marriages, and Deaths, and Inspectors of Sheep within the Colony shall on every request in writing from the Registrar-General supply him, for the use of the Colonial Secretary, with all information in their power respecting fit persons to be appointed enumerators or collectors as aforesaid, together with such advice and assistance upon any and every other point tending to the effectual carrying out of the provisions of this Act as may be in their

#### J.

Instructions issued by the Registrar-General as Enumerator for the Sydney Registry District, to the Collectors appointed to take the Census of the said District.

> Census Office; Sydney, 23rd March, 1881.

Instructions issued to the Collectors appointed to take the Census of the District of Sydney.

THE Census of the City of Sydney will be taken by wards, each ward having been divided into a certain number of parts

2. Each collector will receive a description of the sub-district allotted to him, but as some of the lanes or alleys may

have been left out, it will be the duty of the collector to visit every dwelling in his division.

3. The collectors will carry with them these instructions, as well as the notification of their appointment, which they will exhibit in case their right to act as collectors should be questioned

4. The object being to take a Census of all persons in the Colony on the night of Sunday, the 3rd day of April, 1881, no other names are to be inserted in the schedule but those of the members of the household or family, visitors, servants, and others, either sleeping or abiding in the dwelling on that night.

5. The word dwelling is intended by the Act to include all buildings and tenements, or other erections, whether permanent or temporary, of which the whole or any part shall be used as a habitation; therefore outhouses, porters' lodges, &c., are not to be returned as separate dwellings, but as part of the household they respectively belong to.

6. A household, however, is not intended in every case to include all persons in the same house. Whenever two or more families are living separately, although under the same roof, each family should be taken as a separate household, and receive a separate schedule to fill up. This does not apply to lodgers or visitors, who are looked upon as members of the household. The collector will therefore be very careful when leaving the schedules to ascertain how many families are residing in the house, so that he may leave a separate schedule for each family, if possible, with the head of such family.

7. He will also inquire whether the liousehold is composed of more than fifteen persons, when one or more supplemental sheets should be left.

8. When distributing the schedules' the collector should give notice that he will call for them on Monday, the 4th

are residing in the house, so that he may leave a separate schedule for each family, if possible, with the head of such family.

He will also inquire whether the household is composed of more than fifteen persons, when one or more supplemental sheets should be left.

8. When distributing the schedules' the collector should give notice that he will call for them on Monday, the 4th of April, or a soon after as practicable, as shown on the endorsement.

9. The duties of the collector will commence in the course of the last week but one in March, and all the schedules must be delivered before the evening of Saturday, the 2nd of April.

10. Early on the morning of Monday, the 4th of April, the collection of the schedules will commence; and in taking them from the hands of the householder, occupier, or person in charge, the greatest care should be exercised by the collector, who will satisfy himself that all the columns have been filled up in accordance with the headings, and any errors are to be there and then corrected, or any omissions supplied under his direction. He will also see, by referring to his memorandum-book, that he receives all the schedules left by him in each house.

11. In the case of persons who cannot write, the schedule may be filled up by any competent person, or in the absence of any such by the collector himself, but it must be signed by the householder or occupier by mark, to be witnessed by the collector, who will read aloud the contents of the schedule, so as to make sure that the person signing is aware of them. He will also and in all cases sign his name at the foot of every schedule when completed.

12. The greatest courtesy should be shown by the collector in the execution of his duties, and all explanations required of him should be given with the utmost willingness. If, however, it happens that any householder or occupier of a dwelling should deliberately refuse or willfully neglect to fill up, to the heet of his knowledge, any one of the columns of the schedule, the collector will po

E. G. WARD, Enumerator.

### CENSUS ACT OF 1881.

#### 44 Victoria No. 2.

#### CLAUSES REFERRED TO IN FOREGOING INSTRUCTIONS.

#### Collectors to be employed.

4. The enumerators shall subject to approval by the Governor with the like advice appoint in like manner the collectors to be employed by them respectively and assign sub-districts to such collectors.

#### Forms and Instructions to be issued.

5. The Colonial Secretary shall have the care of superintending the taking of such Census and the collection of returns of such live stock and agricultural produce and shall cause to be prepared and printed for the use of the persons to be employed in taking the same forms and such instructions as he shall deem necessary. And the Registrar-General shall under the directions of such Colonial Secretary issue all such forms and instructions to the persons for whose use they shall

#### Schedules to be prepared and left at dwellings and filled up by Occupiers.

6. The Colonial Secretary shall cause to be prepared such schedules forms declarations and circulars as may be necessary for obtaining information as to the name and surname relation to head of family condition sex age rank profession or occupation birth-place religion and education of every person living in New South Wales on the night of the third day of April one thousand eight hundred and eighty-one and also whether any such persons were at the said date blind or deaf and dumb and of all houseless persons travelling or on shipboard. And the said Colonial Secretary shall also cause to be prepared such schedules forms and declarations as may be necessary for obtaining full and true particulars of the agricultural produce and live stock of New South Wales at the aforesaid date. And the enumerators shall in the course of the week ending on Saturday the second day of April one thousand eight hundred and eighty-one leave or cause to be left at every dwelling within their respective districts one or more of such schedules for the occupier or occupiers thereof or of any part thereof and upon every such schedule shall be plainly expressed that it is to be filled up by the occupier of such dwelling (or where such dwelling is let in different stories or apartments and occupied distinctly by different persons or families then by the occupier of each such distinct story or apartment) and that the enumerator or collector will collect all such schedules on the Monday then next following. And every occupier of any dwelling or of any distinct story or apartment in any dwelling with or for whom any such schedule shall have been left as aforesaid shall fill up the said schedule to the best of his or her knowledge and belief so far as relates to all persons abiding in the dwelling story or apartment occupied by him or her and where required shall furnish full and true particulars of all agricultural produce and live stock according to the form contained in the produce and live stock schedule left at such occupier's dwelling an collector when required so to do.

### CENSUS OF NEW SOUTH WALES, 1881-APPENDICES.

# $Account\ of\ houseless\ poor\ and\ of\ travellers.$

7. The Colonial Secretary shall obtain by such ways and means as shall appear to him best adapted for the purpose returns of the particulars required by this Act with respect to all houseless persons and all persons who during the said night of Sunday the third day of April one thousand eight hundred and eighty-one were travelling or on shipboard or for any other reason were not abiding in any dwelling of which account is to be taken by the enumerators and such returns shall be included in the abstracts to be made as hereinafter enacted.

#### Collectors personally to receive the Schedules and see to their correctness.

8. Every collector shall on Monday the fourth day of April one thousand eight hundred and eighty-one or as soon thereafter as practicable demand and receive the said schedules at all dwellings within his sub-district and shall satisfy himself by inspection of the same that such schedules are correctly filled up or if not so in any particular shall himself by information derived from the occupier make the same complete and correct and in either such case shall then and there countersign the said schedules with his own name.

#### Collectors to deliver all Schedules to Enumerator.

9. Every collector shall within seven days after all the schedules within his sub-district shall have been completed and received by him deliver them to his enumerator together with a declaration made and subscribed by himself in the form of the schedule hereto marked A And any enumerator may in the case of any defect or deficiency in any schedule so delivered require the collector delivering the same to make further inquiries and to correct such defect or supply such deficiency at his own cost.

#### Authorities to aid in carrying Act into effect.

12. The Inspector-General of Police—all Municipal Councils—Justices of the Peace—Clerks of Petty Sessions—Gold Commissioners—District Registrars of Births Marriages and Deaths—and Inspectors of Sheep within the Colony—shall on every request in writing from the Registrar-General supply him for the use of the Colonial Secretary with all information in their power respecting fit persons to be appointed enumerators or collectors as aforesaid together with such advice and assistance upon any and every other point tending to the effectual carrying out of the provisions of this Act as may be in their power.

#### Penalty for non-compliance with Act.

13. Any occupier or person in charge of any dwelling or distinct part of a dwelling who shall refuse or wilfully neglect to fill up to the best of his knowledge or information and belief the schedule so left as aforesaid or to sign and deliver the same or shall refuse or wilfully neglect to answer or untruly answer any necessary inquiry made by a collector or wilfully make sign or deliver or cause to be made signed or delivered any false return or statement of any particular in such schedule or shall obstruct any person in the performance of any duty under this Act shall be liable to a penalty not exceeding twenty pounds. exceeding twenty pounds.

#### Penalty for wilful default of Collector.

14. Any collector who shall fail to return to his enumerator all the schedules which shall have been received by him or shall wilfully sign or deliver any untrue schedule or alter any schedule except as aforesaid or shall otherwise wilfully violate any provision of this Act shall for every such offence be liable to a penalty not exceeding twenty pounds.

## How declaration to be made and if false how punished.

15. Every declaration under this Act may be made and subscribed before any Justice of the Peace or Commissioner of the Supreme Court for taking affidavits And any person wilfully making and subscribing a false declaration shall forfeit a sum not exceeding five pounds.

#### SCHEDULE A.

I a collector appointed under the "Census Act for 1881" do solemnly declare that the schedules numbered from to inclusive contained in the sealed packet to which this declaration is attached are all the schedules under the said Act which have been completed and received by me within the sub-district to which I was appointed and that the whole contents of all the said schedules are true to the best of my knowledge information and belief.

Made and subscribed before me at

this day of 1881.

Justice of the Peace

or Commissioner of Supreme Court for taking Affidavits.

[Signature.]

K.

DESCRIPTION of the Boundaries of the various Census Districts and Sub-districts, with the Names of the Enumerators and their Addresses.

No.	Name of Census District or Sub-district,	Boundaries of Districts or Sub-districts.	Name of Enumerator.	Enumerator's Address.
1	Albury	Embracing the town of Albury and a south-western portion of the county of Goulburn Murrumbidgee Pastoral District Commencing on the Murray River at a point where the eastern boundary of the parish of Bowna meets it being the southern extremity of the east boundary of portion 110 of that parish John Hore's 320 acres bounded thence by eastern and northern boundaries of that parish northerly and westerly to Bowna Creek thence by that creek upwards to its junction with Four-mile Creek and by Four-mile Creek upwards to a point due south of the south east corner of portion 205 parish of Jindera Ellen Sweeney's 29 acres thence by a line and the east boundary of that portion bearing north to its north-east corner thence by the north boundary of that portion and the general cemetery at Jindera west to the road leading to Howlong thence by that road westerly to the west boundary of the county of Goulburn by that boundary northerly to a point where it meets the north boundary of the parish of Moorwatha county of Hume near the Huon trigonometrical station thence by the northern boundary of the parish of Morebringer thence by that boundary the north-east and east boundaries of the parish of Howlong southerly to the Murray River and by that river upwards to the point of commencement.	(District Registrar.)	Albury.
2	Argyle	Embracing the county of Argyle the southern portions of the counties of Georgiana and Westmoreland and a northern portion of the county of King and bounded on the north from the confluence of Murruin or Settler's Creek with the Wollondilly River by that creek to its head at Mount Murruin by the range thence to the main head of the Abercrombie River east of Mount Werong and by the Abercrombie River downwards to the confluence of the Bolong River thence on the west by the range forming the western watershed of the Bolong River and dividing its waters from those of Cook's Vale Creek and the range dividing the waters of the Abercrombie and Crookwell Rivers to a source of Kangaloola Creek at the village reserve and by that creek to its confluence with the Crookwell River thence by the Crookwell River upwards to, the road from Binda to Boorowa thence by that road south-westerly to the southerry watershed of the Crookwell River thence by that watershed easterly and southerly to the south boundary of the parish of Crookwell thence by that boundary easterly to the range dividing the eastern and western waters and the Cullarin Range to Lake George on the south by Lake George to the village reserve at Kenny's thence by small gully descending to the lake to the Alianoyonyiga Mountain and by the ridge thence extending south-easterly to Mount Wollo wolar and thence by Boro Creek to the Shoalhaven River on the east by the Shoalhaven River downwards to the confluence o Barber's Creek thence by Barber's Creek to its source and by a line bearing north-easterly to Uringalla Creek and by that creek Paddy's River and the Wollondilly River downwards to the confluence of Murruin or Settler's Creek aforesaid But excluding therefrom the Electoral District of Goulburn.		Goulburn.
3	Balmain	. County of Cumberland parish of Petersham Bounded on the south from White's Creek by the centre of the Parramatta Road westerly to Long Cove Creek on the west by that creek northerly to Long Cove and on all other sides by the waters of Port Jackson north easterly south-easterly and south-westerly to White's Creek and by that creek upwards to the Parramatta Road aforesaid at the poin of commencement.	/  Registrar.)	Balmain.
4	Balranald	Commencing on the Lachlan River at the north-western corner of the Electoral District of Murrumbidgee being the western corner of portion 1 parish of Weepool county of Nicholson thence by the Lachlan River upwards to the confluence of the Kalingalingagu Creek thence by the boundary dividing the pastoral districts of Wellington and Lachlan being the western boundaries of the counties of Cunningham Flinders and part of Canbelego north westerly to the north-eastern corner of the pastoral district of Lachlan thence on the north-west by the north-western boundary of that pastoral district being the south-eastern boundaries of the counties of Robinson Booroondarra and Woore south-westerly to it north-western corner thence by part of the northern boundary of the pastoral district of Darling being a south-western boundary of the county of Woore north-westerly about 20 miles to the eastern boundary of Manara Run thence by parts of the eastern and southern boundaries of that run southerly and westerly to the boundary dividing Arlington Plains Block A and B Runs thence by that boundary and the boundary dividing Kilfera Blocks K L M and North Clare Block B from those of Kilfera J H F D and A Run southerly to the south-western corner of North Clare Run Block aforesaid at the south-eastern corner of Kilfera Block A Run them again on the north by the south boundaries of Kilfera Blocks aforesaid B and C westerly and by a line in continuation westerly to the east boundary of North Panban Run and thence by the east and north boundaries of that run northerly and westerly to the outh-western corner of that run northerly and westerly to the outh-western corner of that run northerly and westerly to the outh-overtern corner of that run northerly and westerly to the outh-overtern corner of that run northerly and westerly to the outh-overtern corner of that run northerly and westerly to the outh-overtern corner of that run northerly and westerly to the outh-overtern corner of that run northerly and westerly to the outh-overtern corner	f (resigned.) succeeded by y J. C. Bowden. f e e f f f g e A y stelle e e e e A	Balranald. Balranald.

# CENSUS OF NEW SOUTH WALES, 1881—APPENDICES.

### $\mathbf{K--} continued.$

No.	Name of Census District or Sub-district.	Boundaries of Districts or Sub-districts.	Name of Enumerator.	Enumerator Address.
4.	Balranald—contd.	Turlee North Turlee Block A and Outer Back Turlee Block C Runs from West Panban Blocks B and A Last Tarcoola East Tarcoola Block A Outer Back Bullanmong Arumpo Buraguy and Marma Runs southerly westerly and again southerly to the south-western corner of Outer Back Turlee Block C aforesaid thence by the south boundary of the latter run easterly to the north-western corner of Outer Back Turlee Block B thence the western boundaries of that run and Back Boomiaricool Run southerly and the eastern boundary of Gulthul Run southerly westerly and again southerly to the north		
		boundary of Caringy Run thence by the north and west boundaries of that run westerly and southerly to its south-western corner and	_	
, .		thence by a line bearing southerly to the confluence of Taila Creek with the Murray River thence by that river upwards to the confluence of the Murrumbidgee River and by the Murrumbidgee River upwards to the confluence of the Lachlan River and by the Lachlan River upwards to the point of commencement.		
<b>4</b> a	Balranald	Bounded on the south from the confluence of the Edward and Wakool Rivers by the boundary dividing Burrawang formerly part of Salisbury Plains (Moolpa) Run from Teararie northerly and the northern boundary of Burrawang and Salisbury Plains (Moolpa) Runs and the northern boundary of Burrawang and Salisbury Plains (Moolpa) Run and the northern boundaries of all the runs fronting to the Edward River below the confluence of Billabong Creek and the runs on that creat water the second se	L. W. A. Macarthur, C.P.S.	Нау.
		on that creek easterly to a point exactly south of the boundary dividing Macleay's Mulberrygong and Clarke's Burrabogie Runs on the east by a line north to that boundary and by that boundary to the Murrumbidgee River by that river to the boundary between Rae's Uardry and Oakes's Beabula Runs thence by a line north to the Lachlan River at the north-western corner of the electoral district of Murrumbidgee being the western corner of portion 1 parish of Weepool county of Nicholson thence by the Lachlan River downwards to its confluence with the Murrumbidgee River and by the Murrumbidgee River downwards to the Murray River and by that river upwards to its confluence with the Wakool River and by the Wakool River upwards to the point of commencement.		
5	Bathurst	bounded on the south from the Macquarie River by the north boundary of James Vincent's grant of sixty-two acres to the Vale Creek by that creek upwards to the north boundary of Sir John Jamison's one hundred acres and by the north boundary of Sir John Jamison's one hundred acres forming the south side of Busby-street westerly to Havannah-street by the extension of Havannah-street south-westerly forming the north-west boundaries of Austin's Crilly's Thompson's and Mutton's purchases by the north boundary.	Jas. Benzeville, District Registrar.	Bathurst.
		perches and David Gordon's eighteen acres and eleven perches and by the westerly extension of that line to the east boundary of Colonel Stewart's grant on the west by that boundary northerly to the south-west corner of T. J. Hawkins' three hundred and twenty.	•	
		acres on part of the north by the south boundaries of that land and of James Blackett's three hundred and twenty acres and James Walker's three hundred and twenty acres easterly to the south-east corner of Walker's three hundred and twenty acres again on the west by the east boundary of that land bearing north to the northwest corner of section 53 thence by the north boundary of that section being a south boundary of James Walker's land aforesaid		·
•		east by the Macquarie River again on the north and on the		
6	The Bogan	Embracing part of the pastoral districts of Bligh and Wellington Commencing at the point where the road from Mundooran to Tal- bragar crosses the western boundary of the county of Bligh thence	R. G. Dulhunty	Dubbo.
		by that boundary north-easterly to the southern boundary of the Gunnedah Electorate thence by that boundary being the south-western boundary of the county of Pottinger north-westerly to the southern watershed of the Ulimambra Creek thence by that watershed and a line westerly crossing the Upper Castlereagh at its		
	,	Creek westerly and its western watershed northerly to its source		
-		near Mount Boreable thence by the range via Currianawa Gap to Square Top Mountain thence by a line west to Calga and by Coonamble Creek westerly to the eastern boundary of the population reserve of Coonamble as per Census of one thousand eight hundred and seventy-one thence by that boundary northerly and the north boundary of that reserve westerly to the Castlereagh River thence by that river downwards to Moulna Creek thence by Moulma Creek upwards to the north-western boundary of Carrier and the coordinate of Carrier and the castle of Carrier and the castle of Carrier and the castle of Carrier and		
		of Gungalma and East Gungalma Runs south-western boundaries ing the Mebqua Creek at Gungalma Waterhole to the western corner of East Gungalma Run thence by a line westerly to the confluence of the Martaguy and Merri Merri Creeks thence by the northern boundary of the Quilbone Run westerly to the orthern boundary of the purpose of the		· ·
		fronting to the western side of Martaguy Creek southerly to a point east from the northern boundary of Willie Run thence by a line west to the Macquarie River and crossing that river to the northeast corner of Willie Run thence by the north boundaries of that run and Coper Run westerly to Mara Creek thence by that creek		

No.	Name of Census District or Sub-district.	Boundaries of Districts or Sub-districts.	Name of Enumerator.	Enumerator' Address.
6	The Bogan—contd.	upwards to Crooked Creek and thence by the boundary dividing the pastoral districts of Warrego and Wellington being the south boundary of the county of Cowper westerly to the Bogan River on the south-west by the Bogan River and Ten-mile Creek upwards to Gingham Gap and thence by part of the western boundary of the county of Gordon southerly to Bray's Mountain thence by a line to the source of the Wandawondong or Cookamobil Creek thence by that creek downwards to the Little River and by that river downwards to its junction with the Macquarie River thence by the Macquarie River upwards to the boundary of the settled districts which is a curved line westward of the town of Wellington including all lands within ten miles from any point of the outward limits of that town thence by that boundary to the western boundary of the county of Bligh and by that boundary northerly to the point of commencement.	· .	
7	Boorowa	Embracing a north-western portion of the county of King and part of the pastoral district of Lachlan and bounded on the north and on the east by the Lachlan River upwards from the confluence of Boorowa River to the confluence of Old Man Creek at Walla Walla thence by that creek to its head in the range dividing the waters of the Boorowa River and Lachlan River by that range southerly the southern watershed of Pudman Creek and the range dividing the waters of Kiangaroo and Laing's Creeks westerly and the north boundary of J. Ryan jun.'s two hundred acres to the Boorowa River at a point on the Boorowa River one		Boorowa.
		mile below the north-west corner of N. R. Besnard's three hundred and twenty-six acres thence by the Boorowa River upwards to the confluence of Hassall's Creek thence up Hassall's Creek to its source in the range dividing the waters of the Yass River and Jugiong Creek thence by that creek to its confluence with Jugiong Creek thence by that creek to its confluence with Jugiong Creek thence by that creek downwards to its confluence with Bogalong Creek and by a spur range and the western watershed of Bogalong Creek Barber's Creek and Oak Creek to a point due north of the confluence of Oak Creek with the Murrumbidgee thence by a line due south to that confluence thence on the south by the Murrumbidgee River downwards to the confluence of Jugiong Creek thence on the west by the spur range and the range dividing		
,		the waters of Jugiong Creek from those of Kitticarrara and Mutta Muttama Creeks to where the road from Muttama via Beggan Beggan to Murrimboola crosses it thence by that road northerly crossing Cunningham's Creek to the south boundary of the reserve on account of the population of the town of Murrimboola which boundary is distant two miles from the south boundary of that town thence by that boundary aforesaid of that reserve easterly and the eastern boundary of that reserve northerly to a point due west from the south-west corner of S. K. Salting's portion one hundred and twenty-eight parish of Murrimboola thence by the south boundaries of that portion S. K. Salting's portion one hundred and thirty and one hundred and thirty-one J. D. Macnish's portion one hundred and thirty-six one hundred and thirty-seven and one hundred and thirty-eight each in the parish of Cunningar easterly three miles to		
		the south-east corner of portion one hundred and thirty-eight aforesaid thence on the west by a line forming the east boundaries of that portion S. K. Salting's portion one hundred and nineteen R. Whiskin's portion one hundred and eighteen and S. K. Salting's portion one hundred and seventeen portion one hundred and thirteen and S. K. Salting's portion one hundred and twelve parish of Cunningar and the northerly continuation of that line bearing north in all five miles thence on the north by a line bearing east to the south-west corner of J. C. Welman's three hundred and twenty acres on Barwang Creek and the southern boundary of that three hundred and twenty acres and its continuation bearing east in all about two and three-quarter miles to the spur range forming the eastern watershed of Barwang Creek thence by that spur range and the western watershed of Douglass Creek northerly to the range dividing the waters falling to the Murrumbidgee River from those falling to the Lachlan River thence by that range and the range forming the western watershed of the Boorowa River northerly to the confluence of the Boorowa and Lachlan Rivers aforesaid.		
8	Bourke	Bounded on the north by part of the boundary-line dividing the Colonies of New South Wales and Queensland from the Culgoa River westerly to a point 5 miles west from the Paroo River thence on the west by the western or back boundaries of all the runs fronting to the western side of the Paroo River southerly to the northern boundary of Mullawoolka West Run by that boundary westerly and by the east north and west boundaries of Tungo Run northerly westerly and southerly to Tungo Creek thence by the west boundary of Tunga South Run to its south-west corner thence by the western boundary of Yentabangee Run southerly to the north-western corner of East Peri Run thence by the western boundary of East Peri Run southerly to its south-west corner thence by 3 miles of the southern boundary of that run easterly to its intersection with the south-western boundary of Mount Jack North Run thence by that boundary south-easterly and the south-western boundaries of Mount Macpherson Block 1 Mount Macpherson Rlock A Mount Macpherson Run Walker's	C.P.S. (resigned), succeeded by T. Ilbery	Bourke

## K - continued.

		-		· · · · · · · · · · · · · · · · · · ·
No.	Name of Census District or Sub-district.	Boundaries of Districts or Sub-districts.	Name of Enumerator.	Enumerator's Address.
8	Bourke-contd.	22-camp Back Run and Walker's 22-camp Run south-easterly to		
-		the Darling River thence by that river downwards to the upper		
		boundary of the Merry Run thence by that boundary and the north- eastern boundary of Outer Merry Run south-easterly to the eastern		
•	,	corner of the latter run thence by the south-eastern boundary of		
, .		Outer Merry and Onander Runs south-westerly to the north-eastern boundary of Wongalaroo Run, and by that boundary south-easterly		
		to the eastern corner of that run thence by the south-eastern		
		boundary of that run south-westerly to its southern corner thence	· ·	
		by a line bearing about south 7 degrees east by compass to the dividing boundary as marked by Mr. Licensed-Surveyor M'Cormack		
	,	in 1865 for the pastoral districts of Darling and Albert at the		
	•	eastern boundary of the Manara Run at a point 20 miles north- westerly from the marked north-eastern corner-post for the Darling		
		pastoral district thence by that boundary forming a south-west	•	
٠,		boundary of the county of Woore south-easterly to the north-east corner of the Darling pastoral district aforesaid thence by the		
		boundary dividing the pastoral district of Lachlan from those of		
	 	Albert and Warrego being the south-eastern boundaries of the	,	
,		counties of Woore Booroondarra and Robinson north-easterly to the north-east corner of the pastoral district of Lachlan on the western		
		boundary of the county of Canbelego thence by the boundary dividing		
		the Warrego and Wellington pastoral districts being the north-west boundaries of Hermitage Plains Block M Run Hermitage Plains		
		Block I Run and Glenariff Block C Run north-easterly to the south		
		boundary of the county of Cowper thence by that boundary to the		
		Bogan River by the Bogan River downwards to its confluence with the Darling River thence by the Darling River downwards to its		
		confluence with the Culgoa River and by the Culgoa River upwards		
8a	Bourke	to the point of commencement. Bounded on the north by part of the boundary-line dividing the	J S Miller	Walgett.
ou	(Brewarina)	Colonies of New South Wales and Queensland from the Barwon or	(Acting District	
٠,		Macintyre River westerly to the Culgoa River by the Culgoa River	Registrar.)	
~	·	downwards to its confluence with the Darling River thence by the Darling River upwards to the confluence of the Bogan River by the		
		Bogan River upwards till it meets the south boundary of the county	*	
		of Clyde thence by part of that boundary north-easterly to Mara Creek thence by Mara Creek downwards to the north boundary of		
		Coper Run thence by the northern boundaries of Coper Run and	•	•
		Willie Run to the Macquarie River and thence by a line east to		•
		the western or back boundaries of the runs fronting the western side of Martaguy Creek thence by the back boundaries of those runs to		
	,	the north-western corner of Quilbone Run by the northern boundary		
		of that run to Martaguy Creek by a line easterly to the western corner of East Gungalma Run thence by the north-western	,	-
		boundaries of that run and Gungalma Run crossing Nedgery Creek		
_		at the Gungalma waterhole north-easterly to Moulma Creek thence	18	
		by Moulma Creek to the Castlereagh River thence by that river downwards to the Wansuri ana branch and by that ana branch north-		
		easterly to the Barwon River and by that river upwards to the		
		Macintyre River thence by the Macintyre River upwards to the point of commencement.		
9	Braidwood	Embracing the south-western portion of the county of St. Vincent and	W. F. Robertson	Braidwood
		the eastern portion of the county of Murray and bounded on the	C.P.S.	•
		north by the range forming the northern watershed of the Endrick River to its confluence with the Shoalhaven River by that river up-		
		wards to the confluence of Boro Creek and by that creek to its		
		source at Mount Wollowolar on the west including Long Swamp by the Gourock Range to Mount Tumanwong thence by the range to	ii	
		Big Badja Hill thence by the range at the source of the Shoalhaven		
٠,		River and by the eastern watershed of that river to the spur range forming the southern watershed of Moodong Creek thence by that		
	<b>!</b> }	spur range to the confluence of Moodong Creek with the Deua		
		River and by the Deua River to the confluence of Araluen Creek		
		and on the east by a line bearing north-easterly to the south-west corner of portion twenty-six parish of Milo county of St. Vincent	·	
-		thence by that boundary and a line east to the eastern watershed of	·	
		the Araluen Creek and thence by the eastern watersheds of that creek and the Mongarlowe River and the Budawang Range thence		
		by that range to the range forming the northern watershed of the	j	
10	Comdon	Endrick River aforesaid.  Commencing at the junction of the Bringelly Creek with the Nepean	J. B. Martin, C.P.S	Camden,
10	Camden (Camden)	River bounded thence by the Nepean River upwards to the Mount	0. D. Martin, 0.1.5	Civilia Cili,
		Hunter Rivulet thence by that rivulet upwards to a west boundary	•	
		of the parish of Camden county of Camden as shown on the maps in the Surveyor-General's office thence by that boundary and a south	·	
		boundary of the same parish and again by the remaining portion of		
_		the west boundary of that parish in all southerly easterly and again southerly to the Nepean River thence by the Nepean River down-		
	,	wards to the crossing-place at the north-west corner of R. Chapman's		
		40 acres in the parish of Narellan county of Cumberland thence		
,		from that crossing place by a line northerly to the stone-quarry on W. Howe's Glenlee Estate and by a range of hills to Badgelly Hill		
		thence by the range dividing the Nepean and George's Rivers to	<b></b> ,	
. 1		the cross road leading to the Cowpasture Road thence by that cross road to the old Cowpasture Road at the south-west corner of the		
٠. ا		parish of Minto and by that road north-easterly to the Bringelly		
		Road at Carne's Hill thence by the Bringelly Road and the south boundary of the parish of Bringelly westerly to Bringelly Creek		
j		and by that creek downwards to the point of commencement.		
, "	'		•	

### 

No.	Name of Census District or Sub-district:	Boun laries of Districts or Sub-districts.	Name of Enumerator.	Enumerator's Address,
10a	Camden(Campbelltown.)	Commencing on the Nepean River at the crossing-place at the north-west corner of R. Chapman's 40 acres parish of Narellan county of Cumberland bounded thence by the Nepean River upwards to the junction with the Cataract River thence by that river upwards to the Cataract Creek thence by that creek upwards till it meets the	Hubert Dillon, C. P.S.	Campbelltown.
		boundary dividing the parishes of Southend and Wedderburn thence by that boundary northerly to the south-west corner of the parish of Heathcote thence by the south boundaries of that parish and the parish of Bulgo easterly to the sea and on the east by the sea northerly to where the south boundary of the parish of Wattamolla meets it thence by that south boundary westerly to Port Hacking		
		Creek and by that creek downwards to where the south-west boundary of the parish of Southerland meets it thence by that boundary north-westerly to Woronora Creek thence by the south boundary of the parish of Holsworthy bearing west to George's River and by that river upwards to where the south boundary of the parish of Minto meets it thence by the south boundary of that		
		parish westerly to the Campbelltown Cross Road and by that road to the range of hills the waters of the Nepean and George's Rivers thence by that range to the Badgelly Hill and by a range of hills thence to the stone-quarry on W. Howe's Glenlee Estate thence by a line southerly to the north-west corner of R. Chapman's 40 acres at the point of commencement.		
10b	Camden (Berrima).	Commencing at the junction of Murruin or Settler's Creek with the Wollondilly River; and bounded thence by that river upwards to Paddy's River thence by that river upwards to the confluence of Uringalla Creek by that creek upwards and by a line bearing thence	F. R. Wilshire (District Registrar.)	Berrima.
	<b>.</b>	south-westerly to the source of Barber's Creek and by that creek to its confluence with the Shoalhaven River thence by that river downwards to the confluence of the Kangaroo River and by that river to its middle source in the Illawarra Range thence by that range northerly to Mount Murray and by a line thence to the confluence of Cordeaux Creek with the Cordeaux River thence by the Cordeaux River downwards to the east boundary of the parish of		
		Bargo thence by that boundary the south boundaries of that parish and the parish of Cumbertine the west boundary of Cumbertine and the south boundary of the parish of Cumbertine southerly and westerly to Burke's Creek thence by Burke's Creek downwards to the Wollondilly River and by that river upwards to Murruin Creek at the point of commencement.		
10c	Camden(Picton).	Bounded on the north from the confluence of the Nepean and Warra- gamba Rivers by the range forming the northern watershed of the Warragamba and Cox's Rivers and a line bearing east to Jamison's Valley Creek at a point 4 miles above its confluence with Cox's River by Jamison's Valley Creek to Cox's River and by the Cox's	W. R. Antill (District Registrar.)	Picton.
	,	River upwards to the confluence of Kowmung River on the west by Kowmung River upwards to the nearest source to Mount Collong by a line to that mountain by the range thence to Mount Murruin and by the Murruin or Settler's Creek to the Wollondilly River thence by that river downwards to its junction with Burke's Creek thence by the west and south boundaries of the parish of Wanganderry county of Camden part of the west and south boundaries of		
		the parish of Cumbertine the south and east boundaries of the parish of Bargo easterly and northerly to the Cordeaux River thence by that river upwards to the junction of Cordeaux Creek thence by a line north to Wallandoola Creek thence by Wallandoola Creek downwards to the Cataract River thence by that river downwards to the Nepean River thence by that river upwards to where the		
		western boundary of the parish of Camden county of Camden meets it thence by that boundary a southern boundary of that parish and the remaining western boundary of that parish northerly westerly and north to the Mount Hunter Rivulet thence by that rivulet downwards to the Nepean River and by that river downwards to the Warragamba River at the point of commencement.		
11	Canterbury (Concord).	Bounded on the east from the centre of the Parramatta Road at the bridge over Johnson's Creek by that creek upwards to the railway line by Liberty-street Kingston to Stanmore Road by the Stanmore Road to the Enmore Road by the Enmore Road southerly to Juliet-street and by Juliet-street Harrow Road and the Edgeware Road to May-street thence by May-street to the Newtown Road and by that	M. B. Young (District Registrar.)	Concord.
	·	road and the western boundary of the Borough of Alexandria southerly and the southern boundary of that Borough easterly to Shea's Creek thence by Shea's Creek to Cook's River and by Cook's River upwards to the west boundary of the parish of Concord thence by the west boundary of the parish of Concord to the Parramatta River and by that river and the waters of Port Jackson and Long Cove and Long Cove Creek to the Parramatta Road thence by the centre of that road easterly to Johnson's Creek at the point of com-		
11a	Cauterbury (St. George).	mencement.  Bounded on the east by Botany Bay from Cook's River southerly to George's River by George's River upwards to Salt-pan Creek on the west by the west boundary of the parish of St. George northerly to Cook's River and by Cook's River downwards to the point of com-	Geo. Matthews	Newtown R
(		mencement, [42]	1	

No.	Name of Census District or Sub-district.	Boundaries of Districts or Sub-districts.	Name of Enumerator.	Enumerator's Address.
12	Carcoar(Carcoar).	Bounded on the north from the head of the Isabella River by the range dividing the waters of the Abercrombie and Campbell's Rivers and the range dividing the waters of the Macquarie and Belubula Rivers to the section line dividing Simmons' and Smith's land from a village reserve and Orr's 1,192 acres thence by that section line westerly forming the northern boundary of the Church and School Estate in the county of Bathurst on the Belubula River to the Pannara Rivulet on the west by that rivulet to the confluence with the Belubula River thence by that river upwards to the confluence of Limestone Creek thence by that creek upwards to its source thence by the road from Cowra to Rockley south-easterly about 1½ mile to the range dividing the waters of Milburn Creek from Limestone and Grubbenbun Creeks thence by the source of Milburn Creek and by that creek to its confluence with the Lachlan River thence by the Lachlan River to the confluence of Kangaloolah Creek thence by that creek to its head by the range dividing the waters of the Crookwell River to the confluence of Kangaloolah Creek thence by that creek to its head by the range dividing the waters of the Crookwell and Abercrombie Rivers and the range forming the western watershed of the Bolong River and dividing the waters of the Bolong and Abercrombie Rivers thence by a line northerly to the Isabella River at the north-east corner of Mrs. Murphy's 320 acres at Ballyroe thence by the Isabella River to its head at the point of commencement.	W. B. Warner (District Registrar.)	Carcoar,
12a	Carcoar(Cowra).	Commencing at the confluence of Pannara Rivulet with the Belubula River and bounded thence by that river and the Lachlan River downwards to its confluence with the Kangarooby Creek thence on the west by that creek upwards to its source at the Sugarloaf Mountain in the range diving the waters falling to the Lachlan River and Crowther or Kooroowatha Creek from those falling to Tyagong and Burrangong Creeks thence by that range being part of the boundary dividing the counties of Monteagle and Forbes easterly and southerly to a box-tree in that range marked broadarrow MF conjoined 34 bearing south 50 degrees east and distant 59 chains from the south-east corner of G. Campbell's 160 acres at Lagoon Station thence again by the marked-tree boundary dividing the counties of Monteagle and Forbes to Crowtha or Kooroowatha Creek thence by that creek downwards to the confluence of Bang Bang Creek thence by that creek upwards to the boundary dividing portions 0 over 6 and 0 over 7 parish of Kooroowatha on that creek thence by part of the north-western boundary and the south-eastern boundary of those lands to Bang Bang Creek at the south-west corner of P. Maloney's 56 acres thence again by that creek upwards to its source in the range forming the boundary dividing the counties of Monteagle and Forbes thence by that range easterly to the source of Marongla Creek thence by the range forming the western watershed of the Booroowa River northerly to the confluence of the Booroowa and Lachlan Rivers thence by the Lachlan River upwards to the confluence of Milbourn Creek thence by that creek upwards to the source in the range dividing the waters of that creek upwards to the source in the range dividing the waters of that creek parads to the source in the range dividing the waters of that creek parads to the source in the range dividing the waters of the Booroowa River northerly to the confluence of Milbourn Creek thence by the road from Rockley to Carcoar north-westerly about 1½ mile to the source of Limestone Creek and thence by L	C.P.S.	Cowra.
13	The Clarence	Embracing an eastern portion of the pastoral district of Clarence Commencing on the sea-coast at the Red Rock at the mouth of the Redbank River and bounded thence by that river and Dirty Creek upwards to a point where the road from Grafton to Somervale crosses that creek thence by that road northerly and north-westerly to where it meets the road from Grafton to Yamba thence by that road northerly to a point due east from the south-east corner of portion 45 parish of Coldstream thence by a line west to that corner and by that boundary and its westerly continuation to the Coldstream River, and by that river southerly to a point east from the south-east corner of portion 3 parish of Lavadia thence by a line west to that corner and by the east and north boundaries of that portion and part of the east boundary of reserve 124 northerly westerly and again northerly to a point east from the south-east corner of portion 325 parish of Ulmarra thence by a line west to that corner and by the south-boundary of that portion and portion 304 westerly to the south-west corner of the latter portion thence by the north-western boundaries of portions 304 305 and part of 306 north-easterly to a point east from the south-east corner of portion 58 parish of Clarenza thence by a line west to that point thence by the north-east and eastern boundaries of portions 58 and 57 north-west and northerly and by the northern and north-western boundaries of portion 71 thence by the eastern northern and western boundaries of that portion northerly westerly and southerly to Swan Creek thence by that creek downwards to the Clarence River thence by that river downwards to a point opposite the junction of Alumy Creek thence by a line to that junction and by that creek and Lagoon Creek upwards to the eastern extremity of the south boundary of portion 183 parish of Southgate thence by the south boundaries of that portion and portion 197 and the south		

#### $\mathbf{K--} continued.$

iverpool.)	westerly to the road from Grafton to Casino thence by that road northerly to the range dividing the waters of the Clarence and Richmond Rivers and thence on the north by that range and the northern watershed of the Clarence River easterly to the sea and by the sea southerly to the point of commencement.  Commencing on Eastern Creek at its intersection with the centre of the Great Western Railway bounded thence by that creek upwards to the south boundary of the parish of Prospect and by that boundary easterly and the west boundary of the parish of St. Luke southerly to the junction of the old Orphan School Road with the old Cowpasture Road and by the former road westerly to South Creek upwards to the Bringelly Road by that road easterly to the Cowpasture Road at Carne's Hill and by that road southerly to the cross road of the south-west corner of the parish of Minto on the south by that cross road to the Campbelltown Road and by the south boundary of the parish of Minto to George's River thence by that river downwards to a point where the south boundary of the parish of Holsworthy meets it thence by that boundary bearing east to Woronora Creek thence by the south-west boundary of the parish of Southerland south-easterly to Port Hacking Creek by that creek upwards to a point where the south boundary of the parish of Wattamolla meets it thence by the south boundary of that parish easterly to the sea and by the sea northerly to Botany Bay by Botany Bay and George's River to Saltpan Creek thence by the west boundary of the parish of St. George and part of the west boundary of the parish of St. George and part of the west boundary of the parish of St. George and part of the west boundary of the parish of St. George and part of the west boundary of the parish of St. George and part of the west boundary of the parish of St. George and part of the west boundary of the parish of St. George and part of the west boundary of the parish of St. George and part of the west boundary of the parish of St. George and part of the w	Wm. Long, (District Registrar.)  Geo. M. Pope. C.P.S.	
iverpool.).	Commencing on Eastern Creek at its intersection with the centre of the Great Western Railway bounded thence by that creek upwards to the south boundary of the parish of Prospect and by that boundary easterly and the west boundary of the parish of St. Luke southerly to the junction of the old Orphan School Road with the old Cowpasture Road and by the former road westerly to South Creek by South Creek upwards to the Bringelly Road by that road easterly to the Cowpasture Road at Carne's Hill and by that road southerly to the cross road of the south-west corner of the parish of Minto on the south by that cross road to the Campbelltown Road and by the south boundary of the parish of Minto to George's River thence by that river downwards to a point where the south boundary of the parish of Holsworthy meets it thence by that boundary bearing east to Woronora Creek thence by the south-west boundary of the parish of Southerland south-easterly to Port Hacking Creek by that creek upwards to a point where the south boundary of the parish of Wattamolla meets it thence by the south boundary of that parish easterly to the sea and by the sea northerly to Botany Bay by Botany Bay and George's River to Saltpan Creek thence by the west boundary of the parish of St. George and part of the west boundary of the parish of St. George and part of the west boundary of the parish of Concord northerly to the centre of the Great Southern and Western Line and by that line westerly to the point of commencement but excluding therefrom the electoral district of Parramatta.  Commencing at the junction of the Lane Cove River with the Parramatta River and bounded thence by the Lane Cove River upwards	Registrar.)	
iverpool.).	the Great Western Railway bounded thence by that creek upwards to the south boundary of the parish of Prospect and by that boundary easterly and the west boundary of the parish of St. Luke southerly to the junction of the old Orphan School Road with the old Cowpasture Road and by the former road westerly to South Creek by South Creek upwards to the Bringelly Road by that road easterly to the Cowpasture Road at Carne's Hill and by that road southerly to the cross road of the south-west corner of the parish of Minto on the south by that cross road to the Campbelltown Road and by the south boundary of the parish of Minto to George's River thence by that river downwards to a point where the south boundary of the parish of Holsworthy meets it thence by that boundary bearing east to Woronora Creek thence by the south-west boundary of the parish of Southerland south-easterly to Port Hacking Creek by that creek upwards to a point where the south boundary of the parish of Wattamolla meets it thence by the south boundary of that parish easterly to the sea and by the sea northerly to Botany Bay by Botany Bay and George's River to Saltpan Creek thence by the west boundary of the parish of St. George and part of the west boundary of the parish of St. George and part of the west boundary of the parish of Concord northerly to the centre of the Great Southern and Western Line and by that line westerly to the point of commencement but excluding therefrom the electoral district of Parramatta.  Commencing at the junction of the Lane Cove River with the Parramatta River and bounded thence by the Lane Cove River upwards	Registrar.)	
	Creek by South Creek upwards to the Bringelly Road by that road easterly to the Cowpasture Road at Carne's Hill and by that road southerly to the cross road of the south-west corner of the parish of Minto on the south by that cross road to the Campbelltown Road and by the south boundary of the parish of Minto to George's River thence by that river downwards to a point where the south boundary of the parish of Holsworthy meets it thence by that boundary bearing east to Woronora Creek thence by the south-west boundary of the parish of Southerland south-easterly to Port Hacking Creek by that creek upwards to a point where the south boundary of the parish of Wattamolla meets it thence by the south boundary of that parish easterly to the sea and by the sea northerly to Botany Bay by Botany Bay and George's River to Saltpan Creek thence by the west boundary of the parish of St. George and part of the west boundary of the parish of St. George and part of the west boundary of the parish of Concord northerly to the centre of the Great Southern and Western Railway line thence by that line westerly to the Great Western Line and by that line westerly to the point of commencement but excluding therefrom the electoral district of Parramatta.  Commencing at the junction of the Lane Cove River with the Parramatta River and bounded thence by the Lane Cove River upwards	Geo. M. Pope, C.P.S.	
	and by the south boundary of the parish of Minto to George's River thence by that river downwards to a point where the south boundary of the parish of Holsworthy meets it thence by that boundary bearing east to Woronora Creek thence by the south-west boundary of the parish of Southerland south-easterly to Port Hacking Creek by that creek upwards to a point where the south boundary of the parish of Wattamolla meets it thence by the south boundary of that parish easterly to the sea and by the sea northerly to Botany Bay by Botany Bay and George's River to Saltpan Creek thence by the west boundary of the parish of St. George and part of the west boundary of the parish of Concord northerly to the centre of the Great Southern and Western Railway line thence by that line westerly to the Great Western Line and by that line westerly to the point of commencement but excluding therefrom the electoral district of Parramatta.  Commencing at the junction of the Lane Cove River with the Parramatta River and bounded thence by the Lane Cove River upwards	Geo. M. Pope, C.P.S.	
	of the parish of Southerland south-easterly to Port Hacking Creek by that creek upwards to a point where the south boundary of the parish of Wattamolla meets it thence by the south boundary of that parish easterly to the sea and by the sea northerly to Botany Bay by Botany Bay and George's River to Saltpan Creek thence by the west boundary of the parish of St. George and part of the west boundary of the parish of Concord northerly to the centre of the Great Southern and Western Railway line thence by that line westerly to the Great Western Line and by that line westerly to the point of commencement but excluding therefrom the electoral district of Parramatta.  Commencing at the junction of the Lane Cove River with the Parramatta River and bounded thence by the Lane Cove River upwards	Geo. M. Pope, C.P.S.	
	the west boundary of the parish of St. George and part of the west boundary of the parish of Concord northerly to the centre of the Great Southern and Western Railway line thence by that line westerly to the Great Western Line and by that line westerly to the point of commencement but excluding therefrom the electoral district of Parramatta.  Commencing at the junction of the Lane Cove River with the Parramatta River and bounded thence by the Lane Cove River upwards	Geo. M. Pope, C.P.S.	
	point of commencement but excluding therefrom the electoral district of Parramatta.  Commencing at the junction of the Lane Cove River with the Parramatta River and bounded thence by the Lane Cove River upwards	Geo. M. Pope. C.P.S.	
	matta River and bounded thence by the Lane Cove River upwards		Ryde.
	and the western boundaries of the parishes of Gordon and Broken Bay northerly and Cowan Creek downwards to the Hawkesbury	•	
	River thence by that river upwards to the south-eastern boundary of the parish of Frederick thence by that boundary south-westerly to the north road leading to Wiseman's Ferry thence by that road southerly to the north boundary of George Suttor's grant of 60 acres thence by part of the north boundary of that land bearing		
	west the west boundaries of that land J. Martin's 60 acres and M. O'Brien's 500 acres bearing south to the south boundary of the latter portion bearing east and part of the north-west boundary of W. Tunks' 173 acres south-westerly to the north boundary of the parish		
	of Castle Hill thence by the north and part of the west boundary of that parish westerly and southerly to the junction of the Windsor and Pitt Town Roads at Vinegar Hill thence by the Windsor Road south-easterly to the north boundary of the parish of Prospect at	• .	
	Seven Hills thence by that boundary westerly to Eastern Creek and by that creek upwards to the centre of the Great Western Railway Line thence by that railway line easterly to the west boundary of the parish of Concord thence by that boundary northerly to the Parramatta River and by the Parramatta River to		
rham (Dungog)	the point of commencement but excluding therefrom the electoral district of Parramatta.	C. G. Smith, P.M.,	Dungog.
	Allyn Rivers on the west by the range dividing the waters of the Allyn and Williams Rivers southerly to the crossing of the road from Paterson to Dungog thence by that road easterly to its crossing over Wallarobba Creek thence by that creek downwards to the	C.P.S.	
·	Williams River and by the Williams River upwards to a point where the road to Stroud crosses it thence by that road easterly to the range forming the eastern watershed of the Williams and Chichester Rivers thence by that range northerly and north-westerly		
cham (Clarence own.)	Bounded on the north from the range forming the eastern watershed of the Williams and Chichester Rivers from a point where the road from Stroud to Dungog crosses it thence by that road westerly to	A. Newman (District Registrar.)	Clarence Tow
	the Williams River and by the Williams River downwards to its junction with Wallarobba Creek thence by Wallarobba Creek upwards to a point where the road to Paterson crosses it thence by that road westerly to the range dividing the waters of the Williams		
	west corner of Hugh Torrens' 2,000 acres thence by the south boundary of that land to the north-west corner of Andrew Dixon's 1,600 acres thence by the west and part of the south boundary of		
	Thomas Bartie's 2,560 acres bearing south to a point due west from the south-west corner of A. Warren's 24 acres 3 roods 27 perches thence by a line east and the south boundaries of that portion and T. Hayes' 22 acres 32 perches and the southern boundary of the		
	willows of Cookers controlled to the controlled of Control of		
		the range forming the eastern watershed of the Williams and Chichester Rivers thence by that range northerly and north-westerly to the point of commencement.  Bounded on the north from the range forming the eastern watershed of the Williams and Chichester Rivers from a point where the road from Stroud to Dungog crosses it thence by that road westerly to the Williams River and by the Williams River downwards to its junction with Wallarobba Creek thence by Wallarobba Creek upwards to a point where the road to Paterson crosses it thence by that road westerly to the range dividing the waters of the Williams and Paterson Rivers thence by that range southerly to the south boundary of that land to the north-west corner of Andrew Dixon's 1,600 acres thence by the west and part of the south boundary of Thomas Bartie's 2,560 acres bearing south to a point due west from the south-west corner of A. Warren's 24 acres 3 roods 27 perches thence by a line east and the south boundaries of that portion and T. Hayes' 22 acres 32 perches and the southern boundary of the village of Seaham easterly to the eastern side of Crescent-street village of Seaham thence by that river downwards to the north boundary by the Williams River by that river downwards to the north boundary.	the range forming the eastern watershed of the Williams and Chichester Rivers thence by that range northerly and north-westerly to the point of commencement.  Bounded on the north from the range forming the eastern watershed of the Williams and Chichester Rivers from a point where the road from Stroud to Dungog crosses it thence by that road westerly to the Williams River and by the Williams River downwards to its junction with Wallarobba Creek thence by Wallarobba Creek upwards to a point where the road to Paterson crosses it thence by that road westerly to the range dividing the waters of the Williams and Paterson Rivers thence by that range southerly to the south boundary of that land to the north-west corner of Andrew Dixon's 1,600 acres thence by the west and part of the south boundary of that land bearing south and east part of the east, boundary of Thomas Bartie's 2,560 acres bearing south to a point due west from the south-west corner of A. Warren's 24 acres 3 roods 27 perches thence by a line east and the south boundaries of thát portion and T. Hayes' 22 acres 32 perches and the southern boundary of the village of Seaham easterly to the eastern side of Crescent-street village of Seaham thence by the eastern side of that street northerly

### CENSUS OF NEW SOUTH WALES, 1881—APPENDICES.

No.	Name of Census District or Sub-district.	Boundaries of Districts or Sub-districts.	Name of Enumerator.	Enumerator's Address.
15b	Durham (Paterson)	Bounded on the north by the range at the head of the Allyn and Paterson Rivers on the west by the Mount Royal Range and the	B. Newbury	Paterson.
		range dividing the waters of Glendon Brook from those of the		
		Paterson River to a point in a line with the eastern boundary of Gaggin's 2,000 acres grant on the river Hunter and by that line and		
		part of the eastern boundary of Gaggin's land to the north-west		,
	• .	corner of Underwood's 1,500 acres on the south by the north boundary of that land the west and north boundaries of Mitchell's 880		
Ì		acres the west and south boundaries of Lamb's 2,560 acres and the		·
·		north boundary of W. C. Wentworth's 1,034 acres to its north-east corner thence by a line south-easterly to the north-west corner of		
		Nolan's 3,800 acres and by the north boundary of that land and the		
		south boundary of J. P. Webber's 2,020 acres crossing the Paterson River to the south-west corner of W. Dunn's 1,300 acres grant by the	*	
		south boundary-line of that grant to its south-east corner thence by a	•	
		line easterly to the range forming the eastern watershed of the Paterson River thence by that range and the range forming the eastern water-		
	E4 (E4)	shed of the Allyn River northerly to the point of commencement.	District Training	- 13.1
16	Eden (Eden)	Bounded on the north from the sea by the boundary dividing the parishes of Bournda and Wolumla from Pambula and Cobra county	Richard B. Hayes C.P.S.	Eden.
		of Auckland westerly and southerly to Wolumla Peak and by a line		
	•	bearing west to the range dividing the waters of Snowy River from those falling to the Genoa Towamba and Bega Rivers on the west		
		by that range southerly to the boundary-line between New South		
1		Wales and Victoria on the south by that boundary-line to the sea at Cape Howe and on the east by the sea northerly to the point of	-	
		commencement.		
16a	Eden (Bega)	Bounded on the north from the sea by the northern margin of Lake Walluga westerly and northerly to the spur range on the eastern	John Davis, C.P.S	Bega.
		side of the boat harbour branch of that lake thence by that spur		
1		range northerly and the northern watershed of Walluga Lake		
		westerly to the road from Punkally to Dignam's Creek thence by that road south-westerly to Dignam's Creek near the southern		
		boundary of Solway's conditional purchase portion 57 parish of		
		Norooma county of Dampier thence by Dignam's Creek upwards to where it branches at about 25 chains above a gum-tree marked 16 <sub>M</sub>		
- 1		thence by the spur range dividing those branches south-westerly to		
		where the range dividing Dignam's and Narira Creek branches from the range dividing the Tuross River from Murrabine Creek		
1		thence by the range dividing the waters of the Tuross from those of		
		the Murrabine and the Dry River south-westerly to the range divid- ing the waters of the Tuross and Brogo Rivers thence by that range		
- 1	,	being the boundary dividing the counties of Auckland and Dampier		
		westerly to the Great Dividing Range on the west by that range being the range dividing the waters of the Snowy and Murrumbidgee		
		Rivers from those falling to the Towamba and Bega Rivers southerly		
		to a point due west from Wolumla Peak on the south by a line bear- ing east to that Peak and thence by the boundary dividing the parishes		
ļ		of Wolumla and Boornda from Cobra and Pambula as shown on the map of the County of Auckland northerly and easterly to the sea		
		and on the east by the sea to the point of commencement.		
16b	Eden (Broulee)	Bounded on the north from the sea about 2 miles south of Point	Wm. H. Thomas C.P.S:	Broulee.
1		Upright by the Duras Water westerly to Benandra Creek thence by the boundary dividing the parishes of Benandra and Clyde	0.1.5.	
		county of St. Vincent westerly to the new line of read from Bate-		
		man's Bay to Ulladulla thence by that road northerly to Cockwhy Creek thence by that creek downwards to its confluence with the		
ł		Clyde River thence by that river downwards to the confluence of		
ŀ		Currawan Creek and thence by that creek and Budawang Creek upwards to its source in the Budawang Range at C. Orford's 1,020		
		acres near Mount Murrengenburg thence by the Budawang Range		·
		to the source of Buckenbowra Creek thence by the range forming the eastern watershed of the Mongarlowe River southerly to its		
		intersection with a line forming the easterly prolongation of the		
		south boundary of portion 26 parish of Milo county of St. Vincent at the source of the Mongarlowe River thence by that line and that		
		boundary bearing west to the south-west corner of that portion and		
		thence by a line bearing south-westerly to the confluence of Araluen Creek with the Deua River and by that river upwards to the con-		
		fluence of Morlong Creek thence by the spur range which forms the	• *	
		southern watershed of that creek westerly to the eastern watershed of the Shoalhaven River and thence by the eastern and southern		
		watersheds of that river southerly and westerly to the Great		
		Dividing Range at Big Badja Hill and by the Great Dividing Range southerly to the range dividing the waters of the Brogo and Tuross		
	·	Rivers on the south by that range being the boundary dividing the		
		counties of Auckland and Dampier easterly to the range dividing the Dry River and Murrabine Creek from the Tuross River thence		
_		by that range north-easterly to the high peak where the range		
		branches which divides Dignam's and Narira Creeks thence by the spur range north-easterly to its termination where Dignam's Creek		
		branches at about 25 chains from a gum-tree marked 16M thence by		
-		Dignam's Creek downwards to the crossing of the road to Punkally near the southern boundary of Solway's portion 57 parish of		
		Noraoma county of Dampier thence by that road north-easterly		
		to the range forming the northern watershed of Walluga Lake thence by that watershed south-easterly and the spur range on the		
		eastern side of Boat Harbour branch of Walluga Lake southerly to		
		that lake thence by that lake to the sea and on the east by the sea northerly to the point of commencement.		-
	1	I A K Av AA	ı	ι

No	Name of Census District or Sub-district.	Boundaries of Districts or Sub-districts.	Name of Enumerator.	Enumerator's Address.
17	Forbes	Embracing part of the pastoral district of Wellington and bounded on the east from the confluence of Mandagery Creek with the Lachlan River by that creek upwards to Moura Creek thence by that creek being the western boundaries of the parishes of Moura and Terrara county of Ashburnham northerly to the range dividing the waters of the Little and Bogan Rivers and Goobang and Mandagery Creeks thence by that range northerly to Curumbenga Range thence by that range westerly and the range forming the western boundary of the county of Gordon northerly to Gingham Gap thence on the north-east by Ten-mile Creek and the Bogan River downwards to the boundary dividing the pastoral districts of Warrego and Wellington thence on the north-west by that boundary south-westerly to the north-eastern corner of the pastoral district of Lachlan thence on the west by the boundary dividing the pastoral districts of Lachlan and Wellington south-westerly to the confluence of Kalingalungaguy Creek with the Lachlan River and on the south by the Lachlan River upwards to Mandagery Creek at the point of commencement.	(deceased) succeeded by	Forbes.
18	The Glebe	County of Cumberland parish of Petersham bounded on the south from White's Creek by the Parramatta Road easterly to Johnstone's Creek by Johnstone's Creek to Orphan School Creek by that creek upwards to the centre of the Parramatta Road and thence again by that road easterly to Bay-street on the east by Bay-street northerly to Blackwattle Swamp on the north by the waters of Port Jackson to White's Creek and on the west by White's Creek southerly to Parramatta Road aforesaid.	W. R. Cobbin (District Registrar.)	Glebe.
19	Glen Innes	Embracing part of the pastoral district of New England Commencing on the Nymboi or Mitchell River at a point bearing east from the confluence of West Creek with the Timbarra River and bounded thence on part of the north by a line west to the Bolivia Range thence by the Great Dividing Range southerly to the source of the Glen or Beardy River at the spur forming the watershed between that river and the Severn River thence by the Glen or Beardy River downwards to its intersection by a line forming the northerly prolongation of the western boundary of H. Gordon's one hundred and sixty acres at Strathbogie thence on the west by that line southerly along that boundary to the Severn River and its southerly prolongation to the eastern watershed of the Arrawatta Creek thence by the range dividing the waters falling to the Arrawatta Creek King's Plains Creek Swan's Brook and the Macintyre River from those falling to Cameron's Creek Wellingrove Creek and the Beardy Waters tributaries of the Severn River southerly to the northern watershed of Clarke's Creek thence on the south by that watershed to Ben Lomond thence by the range forming the southern watershed of the Clarence River south-easterly to the road from Grafton to Armidale thence by that road northerly to Mount Lofty thence by a line north-westerly to the nearest source of Boundary Gully thence by that gully downwards to the Nymboi River and by that river upwards to the point of commencement.	W. J. Martin (District Registrar.)	Glen Innes.
20	Gloucester	Commencing on the eastern watershed of the Williams River at a point where the south boundary of the Australian Agricultural Company's grant of 464,640 acres crosses it bounded thence by that watershed southerly to the north boundary of D. McLeod's 1,000 acres thence by part of the north boundary of that land westerly to the Williams River by that river downwards to the river Hunter by that river downwards to Fullerton Cove by the northern shores of Fullerton Cove to the south-east corner of W. Russell's 1,165 acres thence by part of the east boundary of that land bearing north to the south-west corner of Kenneth Snodgrass's 1,120 acres thence by the south boundary of that land and the north boundary of J. Smith's 640 acres and its easterly prolongation to the sea and by the sea northerly to the southern shore of Port Stephens and by that shore westerly to the Karnah River and by that river upwards to a point where the south boundary of the Australian Agricultural Company's grant aforesaid meets it thence by that boundary bearing west to the point of commencement.	Wm. Gloag (District Registrar.)	Raymond Terrace
20a	Gloucester(Bullah Dellah.)	Bounded on the north-west and north from the sea at Sugar-loaf Point by the spur range passing between Myall and Smith's Lake and the range dividing the waters falling to Wallis Lake and the Maclean River from those falling to the Myall Lake and the Broadwater north-westerly to the eastern boundary of the Australian Agricultural Company's grant of 464,640 acres thence by that boundary bearing north to the corner of that grant near Millstone Hill thence by a line north-westerly to the confluence of the Gloucester and Manning Rivers thence by the Manning River to its source thence by the range forming the western watershed of that river and the Gloucester River southerly to the range at the head of the Paterson Allyn and Williams Rivers by that range easterly and the range forming the eastern watershed of the Williams River south-easterly and southerly to a south boundary of the Australian Agricultural Company's grant aforesaid thence by part of that boundary bearing east to the Karuah River and by the Karuah River downwards to Port Stephens by Port Stephens to the sea and by the sea northerly to the point of commencement,	E. L. Rowling, P.M. C.P.S.	Bullah Dellah.

No.	Name of Census District or Sub-district.	Boundaries of Districts or Sub-districts.	Name of Enumerator,	Enumerator's Address.
21	Goulburn	Embracing the town and suburbs of Goulburn in the county of Argyle Commencing at the point where the east boundary of Francis Rossi's grant of 2,560 acres called Rossiville meets the Wollondilly River and bounded thence on the west by that boundary southerly and by its continuation to the north-west corner of C. Thompson's 200 acres and thence by the west boundary of that 200 acres on the south by the south boundary of Thompson's 200 acres to the Mulwaree Ponds and by the Mulwaree Ponds downwards to the north boundary-line of J. Thorn's 410 acres by that boundary easterly to W. Bradley's 2,000 acres and by the north boundaries of that 2,000 acres to the south-east corner of the Goulburn Reserve on the east by the east boundary of that reserve which forms a west boundary of Bradley's 2,000 acres and the west boundaries of James Marsden's 55 acres 2 roods and 30 perches and William Sidwell's 86 acres and 57½ acres and on the north by the north boundary of the reserve which forms the north boundary of J. J. Woodward's 11 acres and 32 perches westerly to the Wollondilly River and by the Wollondilly River upwards to the east boundary of Rossi's 2,560 acres aforesaid.	W. Carver Harris	Goulburn.
22*	Grafton	Embracing part of the pastoral district of Clarence and bounded on the	Wm. Clarke, C.P.S.	Grafton.
22]	Granton	north by the range dividing the waters of the Clarence and Richmond Rivers from the crossing over that range of the road from Grafton to Casino westerly to Mount Neville thence by a line bearing south-west to the Clarence River at its junction with the Nymboi River thence by that river upwards to Boundary Gully thence by		Citation.
	•	Boundary Gully upwards to its source at Mount Lofty and by the road from Grafton to Armidale southerly to the range forming the	-	
	<u>.</u>	southern watershed of the Clarence River on the south by that range easterly and a line bearing east to the sea near the Solitary Islands thence on the east by the sea northerly to the Red Rock at the mouth of the Redbank River thence by that river and Dirty Creek upwards to a point where the road from Grafton to Somervale crosses that creek thence by that road northerly and north-westerly to where it meets the road from Grafton to Yamba thence by that road		
		northerly to a point due east from the south-east corner of portion 45 parish of Coldstream thence by a line west to that corner and by that boundary and its westerly continuation to the Coldstream River and by that river southerly to a point east from the southeast corner of portion 3 parish of Lavadia thence by a line west to that corner and by the east and north boundaries of that portion and part of the east boundary of reserve 124 northerly westerly		
•		and again northerly to a point east from the south-east corner of portion 325 parish of Ulmarra thence by a line west to that corner - and by the south boundary of that portion and portion 304 westerly to the south-west corner of the latter portion thence by the north-western boundaries of portions 304 305 and part of 306 north-easterly to a point east from the south-east corner of portion 58 parish		
	·	of Clarenza thence by a line west to that point thence by the northest and eastern boundaries of portions 58 and 57 north-west and northerly and by the northern and north-western boundaries of portions 57 and 59 westerly and south-westerly to the southeast corner of portion 71 thence by the eastern northern and		
		western boundaries of that portion northerly westerly and southerly to Swan Creek thence by that creek downwards to the Clarence River thence by that river downwards to a point opposite the junction of Albumy Creek thence by a line to that junction and by that creek and Lagoon Creek upwards to the eastern extremity of the south boundary of portion 183 parish of Southgate thence by the south boundaries of that portion and portion 197 and		
		the south boundaries of portions 23 25 26 50 14 and 12 parish of Clifden westerly to the road from Grafton to Casino aforesaid and thence by that road northerly to the range at the point of commencement.		
23	Grenfell	Embracing part of the pastoral district of Lachlan and bounded on the north from the confluence of the Kangarooby Creek with the Lachlan River by the Lachlan River downwards to the confluence of a small creek with that river at Booabungril from Cudgallagong Lake thence on the south-west by a line south-east to the range dividing the waters flowing to the Murrumbidgee River from those	C.P.S.	Grenfell.
		flowing to the Lachlan River thence on the south by that range easterly to where the spur branches which forms the western		
٠		watershed of Walladilly Creek thence by that watershed and the western watershed of Narraburra Creek northerly to the junction of the latter creek with the Yeo Yeo Creek thence by the Morangarell and Burrangong Road easterly to where the north-western boundary of the Burrangong Gold Field as proclaimed the 31st		
		August one thousand eight hundred and sixty-five crosses it at about two and three-quarter miles westerly from Thuddungara Lagoon thence by the north-western boundary of that Gold Field being a line bearing north-east to the Burrangong Creek at P. O'Maley's old sheep station hut at about three-quarters of a mile above P. Walsh's three and twenty acres thence by the continuation of that line to the southern boundary of the Tyagong Gold Field as pro-		
		claimed twenty-second March one thousand eight hundred and sixty-seven thence by the southern boundary of that Gold Field being the southern watershed of Tyagong Creek easterly to the range dividing the waters of that Creek and Burrangong Creek from Crowther's Creek thence by that range northerly to a		

#### $\mathbf{K--} continued.$

				. Serge con a
No.	Name of Census District or. Sub-district.	Boundaries of Districts or Sub-districts.	Name of Enumerator.	Enumerator's Address.
23	Grenfell—contd.	box-tree marked broad-arrow conjoined thirty-four bearing about south fifty degrees east and distant fifty-nine chains from the south-east corner of G. Campbell's one hundred and sixty acres at Lagoon Station thence by the marked tree boundary dividing the counties of Monteagle and Forbes northerly and westerly to the source of Kangarooby Creek at the Sugarloaf Mountain thence by that creek downwards to the Lachlan River at the point of commencement.		
24	Gundagai	Embracing portions of the Lachlan and Murrumbidgee Pastoral Dis- tricts and bounded on the west by a spur range which commences on the Murrumbidgee at the lower end of Jones's Flat and forms	Archd. S. Smith (District Registrar.)	Gundagai.
		the boundary between Hillas's Yabtree and Gordon's Borombola Run south-easterly to a point where the south boundary of the parish of Mundarlo meets it thence by the north boundary of the electorate of Tumut being the south boundary of the parish of Mundarlo part of the west and the south boundary of the parish of Bangus the south boundary of the parish of Tarrabandra county of Wynyard easterly to the Tumut River by the Tumut River downwards to a point where it meets the south boundary of the parish of Darbalara county of Buccleuch thence by the south and east boundaries of that parish part of the south boundary of the parish of Goobarralong	•	
		the south boundary of the parish of Nanangroe the west and south boundaries of the parish of Childowla easterly to the range dividing the waters of Adjungbilly Creek from those of the Goodradigbee River and Macpherson's Swamp thence by the range forming the eastern watershed of Jeremiah's Creek to the confluence of that creek with the Murrumbidgee River and by the Murrumbidgee River downwards to the confluence of Jugiong Creek with that river thence by the spur range and the range dividing the waters of Jugiong Creek from those of Kitticarrara Creek north-westerly and the range dividing the waters of the Murrumbidgee and Lachlan Rivers westerly until it meets the spur leading to the range which divides the waters of the Billabung Creek from those of Houlahan's Creek and by that range southerly to the boundary dividing Wantabadayan and Core Parabates.		
25	Gunnedah	badgery and Oura Runs thence by that boundary to the Murrum- bidgee River and by that river to the point of commencement.  Embracing parts of the counties of Nandewar and Buckland and the county of Pottinger and bounded on the east from Quirindi Creek at the south-east corner of portion two parish of Wallalla at the inter- section of that creek with the western boundary of Nicholas Lagoon Reserve from lease number nineteen notified ninth March one	T. K. Abbott, C.P.S.	Gunnedah.
		thousand eight hundred and fifty-eight by the west and north boundaries of that reserve northerly and easterly to the south-west corner of portion thirty-three parish of Grenfell county of Buckland L. P. Doyle's conditional purchase of three hundred and twenty acres thence by the west boundary of that portion bearing north to the south boundary of portion thirty-four of that parish thence by the south and the west boundaries of that portion westerly and northerly to the south-east corner of portion thirty-five thence by the south boundary of that portion westerly and the west boundaries of that		
		portion and portion thirty-six northerly to the north-west corner of the latter portion thence by part of the north boundary of that portion easterly to its intersection with the southerly prolongation of the west boundary of portion seventeen parish of Grenfell thence by that prolongation and that boundary bearing north to Werrie's Creek and thence by that creek downwards to the south-west corner of portion sixteen parish of Clift thence by the west and north boundaries of that portion northerly and easterly to its intersection with the southerly prolongation of the west boundaries of portions		
•		forty-seven twenty-seven thirty-six thirty-four and eighty-one parish of Clift thence by that prolongation bearing north and the west boundaries of those portions bearing north to the north-west corner of the latter portion thence by lines north fifty chains and west sixty-four chains and thence by a line north passing partly along the west boundary of portion eighteen on Currabubula Creek parish of Piallaway J. B. and W. B. and W. M. Christian's forty acres to the range dividing the counties of Buckland and Parry thence by that range north-westerly to Mount Moorawaba and thence by a line north to the Tamworth and Carroll Road thence by that road south-	-	
		westerly to the east boundary of portion fifty-four parish of Carroll thence by the east boundaries of that portion and portions seventy-nine eighty-one eighty-five and eighty-six northerly to the Peed River thence by that river to the Namoi River thence by the Namoi River downwards to the south-west corner of portion fifteen parish of Namoi county of Darling P. O'Brien's conditional purchase of forty-three acres thence by the west boundary of that portion north-		
		erly to its north-west corner thence by a line northerly to the southeast corner of portion fifty-two of that parish thence by the south and the west boundaries of that portion westerly and northerly to its north-west corner thence by a line north-westerly to the southeast corner of portion twenty-seven of that parish thence by the south boundaries of that portion and portion ten westerly to the south-west corner of the latter portion and thence by a line west to the east boundary of portion twenty-one parish of Gunenbene county of Nandewar thence by the east boundary of that portion northerly to its north-east corner thence by the boundary dividing the counties of Nandewar and Darling being a line northerly to the range dividing the waters of the Namoi and Manilla Rivers from		

### $\mathbf{K--} continued.$

No.	Name of Census District or	Boundaries of Districts or Sub-districts.	Name of Enumerator.	Enumerator's Address.
- 1	Sub-district.			
25	Gunnedah—contd.	those of Talcumba Creek a tributary of the Namoi River and by that range northerly to a point where the south boundary of the parish of		
		Connor meets that range thence by part of the south boundary of		·
	•	that parish the east and south boundaries of the parish of Bollol part of the east and south boundaries of the parish of Leard and the south		
		boundary of the parish of Therribry westerly to the Namoi River thence by that river downwards to the north boundary of the parish		
		of Bogabri county of Pottinger thence by the northern and part of	•	İ
	,	the western boundary of that parish and the northern boundary of the parish of Wallalla westerly to the western boundary of the		
		county being the spur range between the heads of Turrabeile and		
ł		Brigalow Creeks thence by that range southerly to the Warrabangle Range and thence on the south by that range and the Liverpool		
		Range south-easterly and easterly to the source of the Quirindi Creek thence by that creek downwards to the eastern boundary of the		
1		Wallabadah Reserve by the eastern northern and western bounda-		
		ries of that reserve to Quirindi Creek thence by that creek to the eastern boundary of Quirindi Reserve thence by the eastern northern		
ŀ		and western boundaries of that reserve to Quirindi Creek and thence by that creek downwards to the point of commencement.	•	
-		sy that order as walkers or only posses or commercially		
26	The Gwydir	Embracing part of the pastoral district of Gwydir Commencing on	F. C. M'Arthur	Warialda.
		the Dumaresq River at the boundary between Beboo and Texas Runs bounded thence by that boundary south-westerly to the	C.P.S.	
		western corner of Texas Run thence by the south-west boundary of		
		that run south-easterly to its southern corner thence by the east boundary of Trigamon Run and part of the west boundary of Eena		
	•	Run south-westerly and southerly to the north-east corner of Mandoe Run thence by the north-west and south boundaries of that		
	•	run bearing westerly southerly and easterly to Ottley's Creek thence		
		by that creek upwards to its source thence by a line southerly to Dungar's Little Plain Station thence by a line south to the Gwydir	•	
ļ		River thence by that river upwards to the junction of Cope's Creek		-
		thence by part of the western boundary of the county of Hardinge southerly to the north-east corner of the county of Darling thence by		•
. ]		the northern boundary of the county of Darling westerly to the north-east boundary of the county of Nandewar thence by part of	-	
	•	the north-eastern boundary of the county of Nandewar north-		
1		westerly to Mount Lindsay thence by the range to Mount Couradda thence by the range forming the southern watershed of the Gwydir		
		River westerly to the junction of the Gwydir and Macintyre Dumaresq or Barwon River thence by the Macintyre Dumaresq or		
ļ		Barwon River upwards to the point of commencement.		
27	Hartley	Embracing the western portion of the county of Cook the central por-	W. P. M'Dermott.	Hartley.
-,	110000	tion of the county of Westmoreland the north-eastern portion of the	(District Registrar.)	
		county of Georgiana and an eastern portion of the county of Roxburgh and bounded on the north from the nearest point on the		
		Turon River to Blackman's Crown below the confluence of Cool- amigal Creek by a line north-easterly to Blackman's Crown thence		
		by the Great Dividing Range and the range forming the eastern		,
	·	watershed of Coco or Cook's Creek to the Colo River at Sir John's Mouth thence by the Colo River downwards to the confluence of		
		Wollunganbe Creek on the east by Wollunganbe Creek to its head and by a line south-east to King George's Mountain thence by a line		
		to Mount Hay thence by a line to the Great Western Railway line		
		at the point where it crosses Jamieson's Valley Creek and thence by that creek to the Cox's River and by that river upwards to the con-		_
		fluence of the Kowmung River by that river upwards to the nearest source to Mount Collong and by a line to that mountain thence on		
		the south by the range to Mount Murruin by the range thence to		
		the main head of the Abercrombie River east of Mount Werong and by the Abercrombie River to the confluence of the Bolong River and		
		thence on the west by a line northerly to the Isabella River at the		
		north-east corner of Mrs. Murphy's three hundred and twenty acres at Ballyroe by the Isabella River to its head in the range dividing		
		the waters of the Abercombie and Campbell Rivers by that range easterly to the head of Fish River Creek by that creek to the Fish		
		River and by that river downwards to the confluence of Solitary Creek by Solitary Creek to the south-west corner of the village of Rydal	·	
		thence by the west and part of the north boundaries of that village	,	
		northerly and easterly to the Bathurst Road by that road westerly to the Great Dividing Range by that range northerly to the source		
		of Williwa Creek by Williwa Creek to the Turon River and by that river downwards to a point below the confluence of Coolamigal	'	
		*Creek aforesaid at the point of commencement.		
28	The Hestines and	Embracing the greater portion of the country of Massacranic and a worth	J Albert Creach	Manning River
<b>40</b> .	The Hastings and Manning.	Embracing the greater portion of the county of Macquarie and a north eastern portion of the county of Gloucester and bounded on the	C.P.S.	January Luvel
		south-west and west from the sea at Sugar-loaf Point by the spur range passing between Myall and Smith's Lakes and the range dividing		Ì
		the waters falling to Wallis's Lake and the Maclean River from those falling to the Myall Lake and the Broadwater north-westerly		
		to the eastern boundary of the Australian Agricultural Company's		-
		grant of four hundred and sixty-four thousand six hundred and forty acres thence by that boundary bearing north to the corner of		
		that grant near Millstone Hill thence by a line north-westerly to		

No.	Name . of Census district or Sub-District.	Boundaries of Districts or Sub-districts.	Name of Enumerator.	Enumerator's Address.
-	The Hastings and Manning.	Manning River upwards to its confluence with the Barnard River thence by a line north-easterly to Mount Sea View thence by a line north-easterly to Mount Kippera thence on the north by the range dividing the waters of the Macleay and Hastings Rivers easterly and a line south-east to Crescent Head and thence on the east by the sea southerly to the Sugar-loaf Point aforesaid.		
29	The Hawkesbury	Embracing a southern portion of the county of Hunter the north- eastern portion of the county of Cook and the north-western portion of the county of Cumberland Commencing on the range dividing the waters of Doyle's and Burreen's or Greig's Creeks from those of Wollemi Creek at Mount Monundilla thence by the range dividing the Waters of the Widdin Brook from those of James's or Baerami Creek and a spur range to Widdin Brook about three miles below the	W. H. Becke, C.P.S.	Windsor.
		junction of Blackwater Creek on part of the west by Widdin Brook to its head at Mount Coricudgy thence by the Great Dividing Range and the range forming the eastern watershed of Umbiella Creek to the Colo River at Sir John's Mouth on part of the south by the Colo River downwards to the confluence of Wollunganbe Creek again on the west by Wullunganbe Creek to its source and thence again on the south by a line south-easterly to King George's Mountain thence		
		by a line towards Mount Hay to the river Grose and by that river to its confluence with the Nepean thence by a line forming the south boundary of the parish of Ham Common bearing south-easterly to Rickaby's Creek at the crossing of the Blacktown Road and by that road south-easterly crossing South Creek to Eastern Creek and again on the east by Eastern Creek to the north boundary of the parish of Prospect near the confluence of Breakfast Creek by that		
	:	boundary bearing east to the Old Windsor Road at Seven Hills and by the Windsor Road to its junction with Pitt Town Road at Vine- gar Hill thence by part of the west and north boundaries of the parish of Castle Hill northerly and easterly to the north-west boun- dary of W. Tunks' one hundred and seventy-three acres thence by that boundary and part of the south and the east boundaries of M. O'Brien's five hundred acres J. Martin's sixty acres and George Sutton's given acres and north the first hard acres and george		
-		Suttor's sixty acres and part of the north boundary of the latter portion easterly to the north road to Wiseman's Ferry and again on the east by that road to the south-west angle of the parish of Frederick by the south-east boundary of that parish to the Hawkesbury River and by that river upwards to the south-east corner of the parish of Wonga county of Hunter by that boundary westerly to the Wheelbarrow Ridge by that ridge westerly to Bulga Road at Parr's Bush and by that road northerly to the south-west corner of		
		the parish of Wareng and by that boundary northerly to the north- east corner of the parish of Gullongulong thence by the north boun- dary of that parish to the east boundary of the parish of Myrtle and by the east boundary of the parishes of Myrtle and Medhurst north- erly to the range dividing the waters of Doyle's and Bureen or Greig's Creeks from those of Wollemi Creek aforesaid and by that range westerly to Mount Monundilla at the point of commencement.		
30	The Hume	toria being the Indi River downwards from its source in the Great Dividing Range to its confluence with the river Murray and by the Murray downwards to a point where the eastern boundary of the parish of Bowna meets it being the southern extremity of the east	J. C. W. Crommelin (District Registrar).	Albury,
		boundary of portion one hundred and ten of that parish John Hore's three hundred and twenty acres bounded thence by eastern and northern boundaries of that parish northerly and westerly to Bowna Creek thence by that creek upwards to its junction with Four-mile Creek and by Four-mile Creek upwards to a point due south of the south-east corner of portion two hundred and five parish of Jindera Ellen Sweeney's twenty-nine acres thence by a line and the east boundary of that portion north to its north-east corner thence by	•	
-		the north boundary of that portion and the General Cemetery at Jindera west to the road leading to Howlong thence by that road westerly to the western boundary of the county of Goulburn by that boundary northerly to a point where it meets the north boundary of the parish of Moorowatha county of Hume near the Huon Trigonometrical Station thence by the northern boundary of the parish of Moorowatha westerly to the east boundary of the parish		•
		of Morebringer thence by that boundary the north-east and east boundaries of the parish of Howlong southerly to the Murray River by that river downwards to a point south of Werinmunah or Woore's Hill on the west by a line north to Woore's Hill and thence by a direct line northerly to the confluence of the Columbo and Billabong Creeks including the whole of Noweronie Run on the Billabong thence by the Colombo Creek upwards to the north boundary of Cocketgedong Run on the north by the north boundary of that run and the boundary-line between those runs fronting on the Billabong Creek and those fronting on the Urana Lake Urana and Urangeline Creeks and on to Wollondoon Hill thence by the leading range round the southern sources of the Urangeline Creek until it joins	•	· · · · · · · · · · · · · · · · · · ·
	•	the range dividing the Mittagong and Yerong Creeks from Doodle Swamp Falls and Buckargina Falls until that range joins the main range between the Murray and Murrumbidgee thence by that range earterly until it joins the Great Dividing Range and on the east by that range southerly to that source of the Indi River which divides the Colonies of New South Wales and Victoria aforesaid.		

No.	Name of Census District or Sub-district.	Boundaries of Districts or Sub-districts.	Name of Enumerator.	Enumerator's Address.
31	The Hunter	Embracing a southern portion of the county of Durham and a northern portion of the county of Northumberland and bounded on the north from the Paterson River at the south-east corner of J. P. Webber's two thousand and twenty acres grant by the southern boundary of	Thomas Jones	Greta.
		that land the northern boundary of T. Nowland's land and a line north-westerly to the north-east corner of W. C. Wentworth's one thousand and thirty-four acres thence by the north boundary of that land the south and west boundaries of Lamb's two thousand five		
,		hundred and sixty acres the north and west boundaries of Mitchell's eight hundred and eighty acres and the north and west boundaries of Underwood's one thousand five hundred acres to the river Hunter at the south-east corner of Gaggin's two thousand acres grant and thence by the river Hunter to the confluence of Black Creek on the		
-		west by Black Creek to its western source and thence by a line bearing south-westerly to Broken Back Mountain on the south by the range from that mountain towards the Sugar-loaf Range to the source of Mulbering Creek and on the east by Mulbering Creek and Wallis Creek to the junction of Swamp Creek by that creek upwards		
		to the north-west corner of J. T. Hughes' four acres three roods thirty perches thence by the west boundary of that land the west boundary of Luke Ralfe's one hundred acres and Campbell's five acres to the north-west corner of the latter portion thence by part of the north boundary of that land bearing east to the south-west		
		corner of J. Hannan's forty acres thence by the west boundary of that land and John Balcot's forty acres to the north-west corner of the latter portion thence by part of the north boundary of that land bearing east to a small creek flowing into the Hunter River by that creek to that river thence by the Hunter River downwards to a point		
	-	opposite the north-east corner of J. Brown's grant of two thousand and thirty acres called Bulwarra by that boundary westerly to the Maitland and Paterson Road by that road to the road to the Paterson River at Lang's Mill by that road to the Paterson River and by that river upwards to the south-east corner of J. P. Webber's grant		
32	The Upper Hunter (Cassilis).	aforesaid at the point of commencement.  Bounded on the north by the Liverpool Range from Mount Terell to the source of the Coolaburragundy River and by the Coolaburragundy and Talbraga Rivers to the confluence with the latter of a small creek 2 miles east of J. M. Lowe's 1,280 acres called Bolaro	J. H. Thompson, C.P.S.	Cassilis.
		and forming part of the boundary between the counties of Bligh and Lincoln thence on the west by that creek to its source and by part of the range forming part of the county boundary aforesaid southerly to the road from Guntawang to Cobborah and by that road to Wyaldra Creek on the south by Wyaldra Creek to its source in the Great		
•		Dividing Range at the head of the Goulburn River by that range to the source of the Goulburn River and by that river downwards to where a spur range leading to the westward watershed of Worondi Rivulet meets it thence by that spur range and the western watershed of Worondi Rivulet and the range		
32a	The Upper Hunter	dividing the waters of Hall's and Gummim Creeks northerly to Mount Terell at the point of commencement.  Bounded on the north from the source of the river Hunter by the range dividing the waters of that river from those of the Manning River to the Liverpool Range by that range to a point where the	Geo. R. Evans, C.P.S.	Murrurundi.
		centre of the Great Northern Railway crosses it by the centre of that railway-line southerly to the northern boundary of the village of Scone thence by part of the north the east and part of the south boundaries of that village easterly southerly and westerly to the centre of the Great Northern Railway-line thence by that railway-		
. ÷	,	line southerly to the range dividing the waters of Musclebrook St. Hilier's Brook and Rouchel Brook from those of Saltwater Creek Foy Brook and Fal Brook and by that range and the Mount Royal Range and the range dividing the waters of the river Hunter from those of the Manning River northerly to the source of the Hunter		
. 327	The Upper Hunte (Scone).	River at the point of commencement.  Commencing on the Liverpool Range at a point where the centre of the Great Northern Railway line crosses it and bounded thence by that range westerly to Mount Terell on the west by the range dividing the waters of Hall's and Gummum Creeks and the range forming	J. Thompson Wilshire, C.P.S.	Scone.
		the western watershed of Worondi Rivulet to the Goulburn River thence by that river upwards to the confluence of Widdin Brook and by that brook to within 3 miles of the confluence of Blackwater Creek and a point opposite to the spur range forming the northern watershed of Blackwater Creek thence by a line to that range and		
		by that spur range and the range dividing the waters of Widdin Brook from those of Baerami or James's Creek to Monundilla and thence by the range dividing the waters of Greig's and Doyle's Creeks from those of the Macdonald River and on the east by the range dividing the waters of Parson's Creek and the Wollombi Brook from those of Doyle's Creek to the south-west corner of the	,	
· · ·		Jerry's Plains reserve and by the western boundary of that reserve and its continuation northerly forming the eastern boundaries of Sharpe's Robertson's Pringle's and M'Cartney's lands to the range dividing the waters of Musclebrook from those of the Saltwater Creek thence by that range easterly to the centre of the Great Northern Railway-line thence by that railway-line northerly to the		
		south boundary of the village of Scone thence by part of the south the east and part of the north boundaries of that village easterly northerly and westerly to the centre of the Great Northern Railway-line thence by that railway-line northerly to the point of commencement.		

No.	Name of Census District or Sub-district.	Boundaries of Districts or Sub-districts.	Name of Enumerator.	Enumerator's Address.
33	Illawarra	Embracing a north-eastern portion of the county of Camden and a south-eastern portion of the county of Cumberland Commencing at the south-east corner of the parish of Bulgo on the sea-coast and bounded thence on the north by the south boundaries of that parish	(resigned.)	Illawarra.
,		and the parish of Heathcote westerly to a point on the eastern boundary of the parish of Wedderburn thence by that boundary being the west boundary of the parish of Southend southerly to Cataract Creek thence by that creek to Cataract River and by that		
	•	river downwards to the confluence of Wallandoola Creek on the west by that creek upwards to a point due north of the confluence of Cordeaux River and Cordeaux Creek thence by a line south to that confluence thence by a line southerly to Mount Murray in the	·	
		Illawarra Range and by that range southerly to the source of the Macquarie Rivulet on the south by that rivulet to the Illawarra Lake and by that lake to the sea and on the east by the sea to the point of commencement.	•	- (*
34	Inverell	Embracing parts of the pastoral districts of New England and Gwydir Commencing at a point on the Glen or Beardy River bearing due north from the north-west corner of H. Gordon's 160 acres and bounded thence on the east by a line south along the west boundary	W.C.Cardew, C.P.S.	Inverell.
	* * * * * * * * * * * * * * * * * * *	of that land to the Severn River and thence by a line continuing south to the eastern watershed of Arrawatta Creek thence by the range dividing the waters falling to that creek King's Plain Creek Swanbrook and the Macintyre River from those falling to Cameron's Creek Wellingrove Creek and the Beardy waters tributaries of the	•	
		Severn Kiver southerly to the northern watershed of Clark's Creek on the south by the northern watersheds of Clark's Creek and Tienga and New Valley Creek to the confluence of the Tienga Creek with the Bundarra or Gwydir River on the west by that river downwards		
		to a point south of Dangar's Little Plain Station thence by a line north to that station and thence by a line northerly to the head of Ottley's Creek by that creek downwards to its intersection with the south boundary of Mandoe Run thence by part of the south the west and the north boundary of that run westerly northerly and easterly		
	. '	to its north-east corner at a point where it meets the west boundary of Eena Run thence by part of the west boundary of that run and the east boundary of Trigamon Run northerly and north-easterly to the southern corner of Texas Run thence by the south-west boundary.	· , · ,	\ \ \ \ \ \ \ \ \ \ \ \ \ \ \ \ \ \ \
		of that run north-westerly to its western corner thence by the north- west boundary of Texas Run dividing it from Beboo Run north- easterly to the Dumaresq River and thence by the Dumaresq and Glen or Beardy Rivers upwards to the point of commencement.		
35	Kiama	Embracing an eastern portion of the county of Camden and bounded on the north by the Illawarra Lake and the Macquarie Rivulet to its source on the west by the Illawarra Range and the middle source of the Kangaroo River to a point due west from the head of the Crooked River on the south by a line from that point to the head of		Kiama.
36	The Macleay	the Crooked River and by that river to the sea and on the east by the sea to the Illawarra Lake aforesaid.  Embracing part of the pastoral district of Macleav and part of the	John B. Casey, C. P.S.	Kempsey,
		county of Macquarie and bounded on the north by the range forming the southern watershed of the Clarence River and a line bearing east to the sea near the Solitary Islands on the east by the sea southerly to Crescent Head thence on the south by a line bearing north-west to the range dividing the waters of the Macleay and	•	
		Hastings Rivers by that range westerly to Mount Kippara and thence by a line south-westerly to Mount Sea View and thence on the west by a line north to the Hastings River and by that river upwards to a point south of Mount Werrikimbe thence by a line		
		north to the Macleay River at a point half a mile west from the west boundary of J. Warne's forty acres thence by the Macleay River downwards to the confluence of Comara Creek and thence by the western watershed of that creek being part of the western boundary of the county of Dudley northerly to the Kempsey and		
		Armidale Road thence by that road north-westerly to the junction of the road from Grafton to Armidale thence by the southern boundary of the Clarence Electorate being the southern watershed of the Clarence River aforesaid to the point of commencement.	,	
37	East Macquarie (Bathurst.)	Bounded from the junction of the Macquarie and Turon Rivers by the Macquarie River upwards to the confluence of Campbell's River and by that river upwards to its source in the Great Dividing Range thence by the Fish River Creek to the Fish River and by the Fish	Jas. Benzeville (District Registrar).	Bathurst.
	,	River to the confluence of Solitary Creek thence by Solitary Creek to the south-west corner of the village of Rydal thence by the west and part of the north boundary of that village northerly and easterly to the Bathurst Road and by that road westerly to the Great Dividing Range by that range to the range dividing the waters		
37a	East Macquarie	of the Turon from those of Winburndale Rivulet and the Macquarie River westerly to the point of commencement.  Bounded from the junction of the Turon and Macquarie Rivers by the	W. O. Newbury	Scfala.
	(Sofala.)	spur and range dividing the waters of the Macquarie River and Winburndale Rivulet from those of the Turon River easterly to the Main Dividing Range thence by that range to the source of Williwa Creek by that creek to the Turon River by that river downwards to the confluence of Round Swamp Creek thence by the range	(District Registrar).	
		· · · · · · · · · · · · · · · · · · ·		•

No.	Name of Census District or Sub-district.	Boundaries of Districts or Sub-districts.	Name of Enumerator.	Enumerator's Address.
37 <i>a</i>	East Macquarie	forming the western watershed of that creek and the range forming the southern watershed of Warrangunia Creek and a spur range to Cunningham's Creek opposite to the confluence of the tributary falling into that creek from Mount Corcalgong by Cunningham Creek and the Turon River downwards to the Macquarie River at the point of commencement.	,	
38	West Macquarie	Embracing the eastern portion of the county of Bathurst and the north-eastern portion of the county of Georgiana and bounded on the east and north by Campbell's River from its source in the Great Dividing Range to its confluence with the Macquarie River and by that river downwards to Swallow Creek thence by that creek	Jas. Benzeville	Bathurst.
	,	upwards to its source in the range dividing the waters of the Macquarie and Belubula Rivers and by that range southerly to the range dividing the waters of the Abercombie and Macquarie Rivers and on the south by that range easterly to the Great Dividing Range at the source of Campbell's River aforesaid but excluding therefrom the Electoral District of Bathurst.	•	
39	East Maitland	Embracing a northern portion of the county of Northumberland Commencing on the Hunter River at a point where the boundary which divides J. Griffith's two hundred acres from E. C. Close's two thousand and fifty acres meets it and bounded thence by the west boundary	C. Delohery, C.P.S.	East Maitland.
		of Close's land bearing south to its south-west corner thence by the south boundary of that land bearing east to the north-west corner of E. C. Close's five hundred and sixty acres thence by the west boundary of that land and the west boundary of J. Moore's two thousand five hundred and sixty acres being the west boundary of the parish of Alnwick county of Northumberland bearing south to the south-west		
		corner of that parish thence by the south boundary of the parish of Alnwick partly forming the south boundary of E. Spark's word thousand acres bearing east to the river Hunter thence by that river its south channel and by that channel to the confluence of Ironbark Creek thence by that creek upwards to where it meets the east		
		boundary of W. C. Wentworth's one thousand and seventy acres thence by that boundary southerly to its south east corner and by its south boundary westerly to the north-east corner of A. W. Scott's five hundred and ninety-eight acres thence by the east and south boundaries of that land the south boundary of W. C. Went- worth's six hundred and forty acres the south boundary of A. W.		
		Scott's one thousand one hundred and eighty acres Minmi and part of the south boundary of the parish of Stockington southerly and westerly to the Sugar-loaf Range thence by that range southerly and westerly to the source of Mulbring Creek thence by Mulbring and Wallace Creek downwards to the river Hunter and by the river Hunter to the point of commencement.		
<b>4</b> 0	West Maitland	Embracing the town of West Maitland in the county of Northumber- land Commencing on the river Hunter at the confluence with the river of a creek dividing the allotments of Hall and Balcot and bounded on part of the north by that creek so far as it bears		East Maitland
	·	westerly thence by a continued west line to the south-west corner of Hall's allotment on the west by Balcot's western boundary and its southerly continuation to P. F. Campbell's northern boundary-line again on the north by that boundary-line bearing west to its north-west corner again on the west by the western boundary-line of Campbell's and Luke Ralfe's lands to the north-west corner of		
		J. T. Hughes' four acres three roods and thirty perches on part of the south by the northern boundary-line of that land bearing east to Swamp Creek on the remainder of the south and part of the east by that creek to its confluence with Wallis Creek and thence by Wallis Creek to its confluence with the river Hunter thence on the east and north by that river to the confluence of the creek dividing		
41 -	Molong	the allotments of Hall and Balcot aforesaid.  Embracing a western portion of the county of Wellington and part of the pastoral district of Wellington bounded on part of the north by Buckinbah Creek from its confluence with the Little River upwards to Loombah Creek thence by that creek upwards to Googodery	3	Molong.
		Creek thence by that creek upwards to the south-west corner of portion seven parish of Catombal county of Gordon thence by the south boundary of that portion bearing east to its south-east corner thence by the east and part of the north boundary of that land the east boundary of portion three part of the south boundary of portion		
		twelve and the east boundaries of portions twelve and eighteer northerly and easterly to the north-east corner of the latter portion thence by a line bearing east forming the south boundary of portion eight parish of Cardington to its south-east corner thence by the east boundary of portion eighty north to its north-east corner thence		
		by a line forming the south boundaries of portions eighty-one and eighty-seven east and the east boundary of the latter portion north to its north-east corner thence by a line north-easterly to the source of Two-mile Creek and by Two-mile Creek downwards to the Bel River and by that river upwards to the Nandillion Ponds and by the Nandillion Ponds upwards to the north-west corner of Joseph	1 - ≥ 1	
		Taylor's two thousand five hundred and sixty acres thence by a line bearing south partly forming the west boundary of that land to the Molong Rivulet thence by that rivulet to Boreenore Creek and by that creek to its head thence by a line southerly to the Canobola thence by a line southerly to the Panuara Rivulet and by that	t	

			`	
No.	- Name of Census District or Sub-district.	Boundaries of Districts or Sub-districts.	Name of Enumerator.	Enumerator's Address.
41	Molong (contd.)	river downwards to its junction with the Lachlan River and by that river to the junction of Mandagery Creek thence by that creek upwards to Moura Creek thence by that creek' being the western boundaries of the parishes of Moura and Terrara county of Ashburnham northerly to the range dividing the waters of the Little and Bogan Rivers and Goobang and Mandagery Creeks thence by that range northerly to Currumbenya Range and by that range westerly to Bray's Mountain thence by a line to the source of Wandawondong or Cookamobil Creek thence by that creek downwards to the Little River and by that river downwards to Buckinbah Creek at the point of commencement.		
42	Monaro	Embracing the western portion of the pastoral district of Monaro and a small portion of the Murrumbidgee pastoral district Commencing on the Great Dividing Range at the source of the Queanbeyan River near Mount Tumanwong thence by that river downwards to its confluence with Tinderry Creek thence by that creek upwards to the Twins (or to the Tinderry Pics) at the source of the Micaligo Creek by that creek downwards to the Murrumbidgee River and by that river upwards to a tributary of Gap Creek by that tributary to Mount Clear thence by the range dividing the waters of the Murrumbidgee from those of the Goodradigbee Cottar and Gudjanby Rivers and Neece Valley Creek to the Main Dividing Range between the Tumut and Goodradigbee Rivers thence by that range to the Great Dividing Range southerly to the boundary which divides the Colonies of New South Wales and Victoria thence by that boundary to the range dividing the waters of the Snowy River from those of the Genoa Towamba and Bega Rivers and on the east by that range northerly to the point of commencement.	G. H. Smithers, C.P.S.	Cooma.
	Morpeth	Including a southern portion of the county of Durham and a northern portion of the county of Northumberland Commencing on the river Hunter at the south-east corner of the parish of Alnwick county of Northumberland being the south-east corner of E. Sparks' two thousand acres and bounded thence by the river Hunter upwards to its confluence with the Williams River and by that river upwards to a point where the eastern side of Crescent-street village of Seaham meets it thence by the eastern side of that street southerly to the northern boundary of A. Warren's one thousand acres thence by the northern boundary of that land which forms the southern boundary of the village of Seaham westerly the south boundaries of T. Hayes' twenty-two acres thirty-two perches A. Warren's twenty-four acres three roods twenty-seven perches and their continuation westerly to a point due north from the north-west corner of W. Hickey's six hundred acres thence by a line bearing north to the south boundary of A. Dixon's one thousand six hundred acres thence by that boundary westerly to its south-west corner and by the west boundary of that land northerly to the south boundary westerly to its south-west corner thence by that boundary westerly to its south-west corner thence by a line in a westerly direction to the	John Keating (District Registrar.)	Morpeth.
		south-east corner of W. Dunn's one thousand three hundred acres thence by that boundary westerly to the river Paterson on the west by the river Paterson downwards to where the road from the Maitland and Paterson Road to Laing's mill meets that river thence by that road to the Maitland and Paterson Road by that road southerly to the north boundary of J. Brown's two thousand and thirty acres called Bulwarra by that boundary easterly to the river Hunter by that river upwards to the boundary setween J. Griffiths' two hundred acres and E. C. Close's two thousand and fifty acres thence by the west and south boundaries of that two thousand and fifty acres southerly and easterly to the north-west corner of E. C. Close's five hundred and sixty acres thence by the west boundary of that land and the west boundary of J. Moore's two thousand five hundred and sixty acres to the south-west corner of the parish of Alnwick at a point west of the point of commencement thence by the south boundary of that parish partly forming the south boundary of E. Sparks' two thousand acres aforesaid easterly to that point.		
44	Mudgee(Mudgee.)	Bounded on the north from the confluence of Bylong Creek with the Goulburn River by that river to its head in the Great Dividing Range by that range and by Wyaldra Creek to its confluence with the Cudgegong River on the west by the Cudgegong River to the confluence of Meroo Creek thence on the south by the range forming the southern watershed of that creek to the head of Cudgegong Creek thence by Cudgegong Creek to the Cudgegong River thence by a line north passing to the west of the village of Dungeree to the Great Dividing Range and by that range easterly and the range forming the western watershed of Bylong Creek to the confluence of that creek with the Goulburn River aforesaid.	F. S. Isaacs, C.P.S.	Mudgeé.
44a	Mudgee	Bounded on the north by the Goulburn River downwards from the confluence of Bylong Creek to that of Widdin Creek thence on the east by Widdin Creek to its head at Mount Coricudgy thence by the Great Dividing Range and the range forming the eastern watershed of Umbiella Creek to the Colo River, at Sir John's Mouth by a line southerly crossing the Colo River and by the range forming the eastern watershed of Coco or Cook's Creek to the Great Dividing Range on the south by the Great Dividing Range westerly to	W. W. Armstrong, C.P.S.	Rylstone.

# CENSUS OF NEW SOUTH WALES, 1881—APPENDICES.

No.	Name of Census District or Sub-district.	Boundaries of Districts or Sub-districts.	Name of Enumerator.	Enumerator's Address.
44a	Mudgee (Rylstone) —contd.	Blackman's Crown thence by a line south-westerly to the nearest point of the Turon River near the confluence of Coolamigal Creek on the west by that river downwards to the confluence of Round Swamp Creek and thence by the range forming the western watershed of that creek, the range forming the southern watershed of Warrangunia Creek and a spur range to Cunningham's Creek		
		opposite the confluence of the tributary falling into it from Mount Corcalgong thence on the west by the western boundary of the county of Roxburgh being Cunningham's Creek upwards by a line northerly to the head of Cudjegong Creek, and by that creek to the Cudgegong River thence by a line north passing to the west of the village of Dungeree to the Great Dividing Range by that range easterly and the range forming the western watershed of Bylong Creek to the confluence of that creek with the Goulburn River aforesaid at the point of commencement.		
446	Mudgee(Tambaroora.)	Commencing on Cunningham's Creek opposite to the tributary falling into it from Mount Corcalgong thence by that creek downwards to the Turon River and by the Turon River downwards to the Macquarie River and by the Macquarie River downwards to where it meets the south-west corner of G. Suttor's 1,118 acres parish of Walters county of Wellington thence by the south boundary of that land easterly the west south and east boundaries of G. Suttor's	Jas. S. Willard (District Registrar.)	Tambaroora.
		640 acres southerly easterly and northerly and a line in continuation thereof to the range forming the south boundary of the parish of Canning thence by that range westerly to the east boundary of the parish of Wear thence by that boundary northerly to Guinel Creek at its confluence with the Cudgegong River thence by the Cudgegong River to the spur range leading to the southern watershed of Meroo Creek thence by that watershed easterly to the source of Cunningham's Creek and by that creek to the point of commencement.		
45	The Murray(Deniliquin.)	Bounded on the east by a direct line from Werinmunah or Woore's. Hill near the Murray River northerly to the confluence of the Colombo and Billabong Creeks excluding Noweronie Run on the Billabong thence by the Colombo Creek to the upper end of Colombo Creek Run and by the boundaries of that run on the Colombo and Bundure Run on the Yanko including both these runs to the north-		Deniliquin.
		east corner of Bundure Run thence on the north by the back or northern boundary of all the runs fronting the Yanko and Billabong Creeks westerly to the east boundary of the county of Wakool as shown on maps in the Surveyor-General's Office thence by that boundary southerly to the north-east boundary of Cadell thence by that boundary south-easterly to the Murray River and by the Murray River upwards to a point opposite the point of commencement thence by a line north to that point.		,
45a	The Murray(Moama.)	Commencing at the confluence of the Wakool with the Murray River and bounded thence by the Wakool River easterly to its confluence with the Edward River at a point where the dividing-line between Burrawang and Terarie Runs meets it on the west by that boundary northerly to the northern boundary of Burrawang Run thence by a line forming the northern boundary of that run and the northern boundaries of all the runs fronting the Edward River and Billabong Creek easterly to the eastern boundary of the county of Wakool thence by that boundary southerly to the north-eastern boundary of the county of Cadell thence by the north-eastern boundary of that county south-easterly to the Murray River and by the Murray River downwards to the point of commencement.	L. S. Donaldson, P.M., C.P.S.	Moama.
46	The Murrum-bidgee.	Embracing portions of the Murrumbidgee and Lachlan pastoral districts Bounded on the east by a spur range which commences on the Murrumbidgee River at the lower end of Jones's Flat and forms the boundary between Hillas's Yabtree Run and Gordon's Borambola Run until it joins the dividing range between the Tarcutta and Yaven Yaven Creeks by that range until the spur branches which leads over Bago Hill and terminates on the Tarcutta Creek about one mile below the Bago Hill Inn thence crossing the Tarcutta Creek and immediately ascending the spur range which joins the main range between the Murray and Murrumbidgee Rivers on the south by that range and the northern boundaries of the Electorates of The Hume and The Murray westerly to a point exactly south of a point between Macleay and Clarke's Mulberrygong and Burrabogie Runs thence on the west by a line north to that boundary and by that river to the boundary between Uardry and Beabula Runs thence by a line north to the Lachlan River at the western corner of portion one parish of Weepool county of Nicholson and by the Lachlan River upwards to its junction with a small creek on the Borabungril reserve thence by a line south-easterly to the north-east corner of the counties of Bland and Bourke thence by that boundary-line and the boundaries dividing the counties of Bland and Clarendon south-easterly and easterly until it meets the spur leading to the range which divides the waters of the Billabong Creek from those of Hullahar's Charle and beath there out be purposed.	Edward Rouse	Wagga Wagga
		of Houlahan's Creek and by that range southerly to the boundary dividing Wantabadgery and Oura Runs thence by that boundary to the Murrumbidgee River at the point of commencement.		,

No.	Name of Census District or Sub-district.	Boundaries of Districts or Sub-districts.	Name of Enumerator.	Enumerator's Address.
47	The Namoi (Coonabarabran.)	Commencing at the north-west corner of the parish of Willala county of Pottinger bounded thence by a line south-westerly to the confluence of Yanimbah and Borah Creeks with the Brigalow Creek	F. W. Edwards, P.M., C.P.S.	Coonabarabran
-		thence by a line south-westerly to the north-east corner of John Miller's one hundred and sixty acres pre-purchase Kiambir Run on Baradine Creek thence by the north boundary of that one hundred and sixty acres and its westerly prolongation to the range dividing the waters of the Namoi and Castlereagh Rivers thence by that range north-westerly to its intersection with a line		<b>,</b>
-		from the confluence of Moulma Creek with the Castlereagh easterly to the crossing of the road from the Castlereagh to the Namoi over Baradine Creek about one and a half mile above Bungle Gully Station thence by that line westerly to that confluence thence by the Castlereagh River upwards to the northern boundary of the population reserve of Coonamble as per Census		
		of one thousand eight hundred and seventy-one thence by the northern and eastern boundaries of that reserve easterly and southerly to Coonamble Creek by Coonamble Creek upwards to Calga thence by a line easterly to Square-top Mountain thence by the range via Currianawa Gap to Mount Boreable thence by a line		•
		to the source of Belar Creek thence by the southern watershed of Belar Creek a line crossing the Upper Castlereagh easterly and the southern watershed of Ulimambra Creek to the southern watershed of Bomera Creek being the south-western boundary of the Gunnedah Electorate thence by the Warrabangle range and the western boun- dary of the county of Pottinger northerly to the north-west corner		
<b>47</b> a	The Namoi (Narrabri.)	of the parish of Willala at the point of commencement.  Commencing on the north-eastern boundary of the county of Nandewar at Mount Lindsay and bounded thence by that boundary to Mount Couradda thence by the southern watershed of the Gwydir River westerly to the eastern boundary of the Pockataroo Run on the west	Chas. E. Smith P.M., C.P.S.	Narrabri.
		by the eastern boundary of that run southerly to its south-eastern corner thence by a line south-westerly to the north-western corner of Gorian Run on Pian Creek thence by the western boundaries of that run and Back Gorian Run southerly to the south-western corner of the latter run thence by a line southerly to the	•	7
		boundary dividing Berryabar and Narradool Runs and by that boundary southerly to the Namoi River thence by a line south-westerly to the crossing of the road from the Castlereagh to the Namoi over Baradine Creek about one and a half mile above Bungle Gully Station thence by a line westerly to the range dividing the waters of the Castlereagh and Namoi Rivers at a point in a direct line from		
	,	the aforesaid crossing to the confluence of Moulma Creek with the Castlereagh River thence on the south-west by the range dividing the waters of the Castlereagh and Namoi Rivers south-easterly to a point due west from the north-west corner of J. Miller's one hundred and sixty acres pre-purchase on Baradine Creek		
		Kiambir Run thence on the south by a line to that corner and by the north boundary of that land bearing east to its north eastern corner thence by a line north-easterly to the confluence of Yanimbah and Borah Creeks with the Brigalow Creek thence by a line to the north-west corner of the parish of Willala county of Pottinger thence by the northern boundary of that parish	:	1
	,	part of the western and the northern boundary of the parish of Bogabri easterly to the Namoi River thence by that river upwards to the south boundary of the parish of Therribry county of Nandewar thence by the south boundaries of the parishes of Therribry and Leard part of the east boundary of the latter parish the south and		
	(m) N	east boundaries of the parish of Bollol and part of the south boundary of the parish of Connor easterly to the eastern boundary of the county thence by part of that county boundary northerly to the point of commencement.		W-144
476	The Namoi (Walgett.)	Commencing at the junction of the Barwon with the MacIntyre or Gwydir River and bounded thence by that river downwards to the Wansuriana branch and by that anabranch to the Castlereagh River and by the Castlereagh River upwards to the confluence of Moulma Creek thence by a line from that confluence easterly to the crossing of the road from the Castlereagh to the Namoi over Baradine Creek		Walgett.
•		about one and a half mile above Bungle Gully Station thence by a line north-easterly to the Namoi River at the junction of the boundary dividing Yarradool and Berryabar Runs thence by that boundary northerly five miles thence by a line northerly to the south-west corner of Back Gorian Run		
		thence by the western boundary of that run and Gorian Run northerly to the north-west corner of the latter run thence by a line north-easterly to the south-east corner of Pockataroo Run thence by the eastern boundary of that run northerly to the southern watershed of the Gwydir River thence by that watershed westerly to the junction of the Barwon and Gwydir Rivers at the point of commencement.	•	
48	The Nepean	Embracing an eastern portion of the county of Cook and a western portion of the county of Cumberland and bounded on the north-east from Eastern Creek by the Blacktown Road north-westerly to Rickaby's Creek thence by a line bearing westerly to the confluence of the river Grose with the Nepean being the south boundary of the parish of Ham Common and by the river Grose to Mount Hay thence by a line to the railway line at the point where it crosses Jamison's	C.P.S.	Penrith.

## CENSUS OF NEW SOUTH. WALES, 1881—APPENDICES.

	, -			
No.	Name of Census District or Sub-district.	Boundaries of Districts or Sub-districts.	Name of Enumerator.	Enumerator's Address.
48	The Nepean (contd.)	Valley Creek thence by that creek to a point four miles northerly from Cox's River thence on the south by a line bearing east to the range forming the northern watershed of Cox's River and by that range and the range forming the northern watershed of the Warragamba River to the confluence of that river with the Nepean by the Nepean River upward to Bringelly Creek by that creek and the south boundary of the parish of Bringelly easterly to South Creek and on the east by South Creek downward to the Orphan School Road by that road easterly to the old Cowpasture Road by that road northerly by the west boundary of the parish of St. Luke northerly and the south boundary of the parish of Prospect westerly to Eastern Creek and by that creek downwards to the Blacktown Road aforesaid.		
49	Newcastle	Embracing a southern portion of the county of Gloucester and a north- eastern portion of the county of Northumberland Commencing at	John Burrowes, (Dis- trict Registrar).	Newcastle.
-	<b>V</b>	a point on the sea-coast due east from the north-east corner of J. Smith's six hundred and forty acres parish of Stowell county of Gloucester and bounded thence by a line west to that point and by the north boundary of that land and the south boundary of Kenneth Snodgrass's one thousand one hundred and twenty acres to the east boundary of W. Russell's one thousand one hundred and fifty-five acres thence by part of that boundary bearing south to Fullerton Cove thence by Fullerton Cove and the river Hunter to a point on the south side of its south channel where the Waratah Coal Company's railway meets it thence by that railway south-westerly crossing the Great Northern Railway to the centre of the road dividing	, , ,	
	, , , , , , , , , , , , , , , , , , ,	H. Dangar's thirty-nine acres thirty-two perches from J. Moore's thirty-nine acres thence on the west by a line southerly along the centre of that road to the centre of the cross road forming the south boundaries of H. Dangar's and J. Moore's lands aforesaid and thence by a line to the centre of the road dividing A. Brown's two acres one road one perch and L. B. Winship's two acres two roods thirty-two perches from A. Brown's four acres three roods eighteen perches and M. Fenwick's one acre thirty-seven perches thence by a line along the centre of that road southerly to a point due east from the southeast corner of M. Fenwick's one acre thirty-seven perches thence by		
	•	a line bearing south about one hundred chains on the south by a line bearing east to the south-west corner of the Australian Agricultural Company's grant of two thousand acres and by the south boundary of that grant easterly to a north-western boundary of the municipality of Newcastle as defined by proclamation dated seventh June one thousand eight hundred and fifty-nine and published in the Government Gazette of the eighth of June in the same year thence by part of that boundary bearing south twenty-seven degrees west to the north-western extremity of the south-western boundary-line of the borough aforesaid thence by a line bearing east twenty-seven degrees south to the sea by the sea northerly to the point of commencement and including Bullock Island.		
50	New England	Embracing the southern portion of the pastoral district of New England and bounded on the north by the range forming the southern watershed of the Clarence River westerly to Ben Lomond thence by the range dividing the waters of the M'Intyre and Gwydir Rivers the range dividing the waters of Cope's Creek and Tienga and New Valley Creek and the northern watershed of the latter creek to the confluence of that creek with the Bundarra or	Edwd. Marriott, C.P.S.	Uralla.
-		Gwydir River and thence by that river downwards to the western boundary of the New England District being the western extreme of the table-land on the west by that boundary southerly to the Great Dividing Range and by that range southerly and the Mount Royal Range to the source of the Manning River on the south by the Manning River to its confluence with the Barnard River and on the east by a line thence north-easterly to Mount Sea View thence on the east by a line north to the Hastings River and by that river upwards to a point south of Mount Werrikimbe thence by a line		
		north to the Macleay River at a point half a mile west from the west boundary of J. Warne's forty acres thence by the Macleay River downwards to the confluence of Comara Creek and thence by the western watershed of that creek being part of the western boundary of the county of Dudley northerly to the Kempsey and Armidale Road thence by that road north-westerly to the junction of a road from Grafton to Armidale thence by the road to Grafton northerly to the range aforesaid.		
51	Newtown	Embracing part of the county of Cumberland Bounded on the north from the bridge over Johnstone's Creek by that creek downwards to Orphan School Creek thence by that creek upwards to the centre of the Parramatta Road thence by that road easterly to the Newtown Road on the east by the centre of the Newtown Road southerly to its junction with Cleveland-street thence by the centre of that street being part of the southern boundary of the City of Sydney easterly to Blackwattle Swamp Creek thence by that creek and a line southwesterly being part of the north-western boundary of the Municipality of Redfern to the boundary dividing the Boroúgh of Newtown from the Municipality of Redfern thence by that boundary southerly and the boundary dividing the Municipality of Redfern and the Borough of Alexandria from that of Newtown and the Municipal District of Macdonald Town southerly and westerly to the Cook's River Road thence by the centre of that road southerly to May-street thence by the southern boundary of the Borough of Newtown to Edge	Harrold E. Field	Newtown.

	t	<u> </u>		
No.	Name of Census District or Sub-district.	Boundaries of Districts or Sub-districts.	Name of Enumerator.	En erator's Address.
	Newtown — (contd.)	ware Road thence on the west by the western boundary of that Borough being the Edgware Road north-westerly to Harrow Road Harrow Road to Juliet-street Juliet-street to Enmore Road Enmore Road to Stanmore Road Stanmore Road to Liberty-street Kingston Liberty-street to the railway-line thence by the western boundaries of the Boroughs of Newtown and Camperdown being Johnstone's Creek downwards to the Parramatta Road at the point of commencement.		
52	Northumberland	Embracing a north-eastern portion of the county of Northumberland Commencing on the south side of the south channel of the River Hunter at a point where the Waratah Coal Company's railway meets	Thos. Alnwick (Assistant District Registrar.)	Wallsend.
		it bounded thence by that railway south-westerly crossing the Great Northern Railway to the centre of the road dividing H. Dangar's thirty-nine acres thirty-two perches from J. Moore's thirty-nine acres thence by a line southerly along the centre of that road to the		
	. •	centre of the cross road forming the southern boundaries of H. Dangar's and J. Moore's lands aforesaid thence by a line to the centre of the road dividing A. Brown's two acres one road one perch and L. B. Winship's two acres two roods thirty-two perches	1	
	~	from A. Brown's four acres three roods eighteen perches and M. Fenwick's one acre thirty-seven perches thence by a line along the centre of that road southerly to a point due east from the south-east corner of M. Fenwick's one acre thirty-seven perches aforesaid		· · · · · ·
		thence by a line bearing south about one hundred chains thence by a line bearing east to the south-west corner of the Australian Agricultural Company's grant of two thousand acres by that boundary easterly to a north-western boundary of the Municipality of New-		
		castle as defined by proclamation dated the seventh of June eighteen hundred and fifty-nine and published in the Government Gazette of the eighth of June in the same year thence by that boundary bearing south twenty-seven degrees west to the north-western		·
		extremity of a south-western boundary-line of that borough thence by a line bearing east twenty-seven degrees south to the sea thence by the sea southerly to Kahibah at the entrance of Lake Macquarie thence by that entrance being the south boundary of that village wes-		
		terly to Lake Macquarie thence by part of the eastern the northern and part of the western shores of that lake northerly westerly and southerly to Dora Creek thence by that creek upwards to its source in the Sugar-loaf Range thence by that range northerly to the south		· ·
	,	boundary of the parish of Stockrington thence by that boundary and the south boundary of Scott's eleven hundred and eighty acres Minmi and the south boundary of W. C. Wentworth's six hundred and forty acres and the south boundary of A. W. Scott's five hundred		
		and ninety-eight acres to the south-east corner of the last-mentioned land thence by the east boundary of A. Scott's five hundred and ninety-eight acres aforesaid northerly and part of the south boundary of W. C. Wentworth's one thousand and seventy acres		
		easterly to the south-east corner of the last-mentioned land thence by the east boundary of that land northerly to Ironbark Creek and by Ironbark Creek downwards to the south channel of the River Hunter thence by that channel upwards until it meets the north channel and by the north channel easterly and southerly to the		
53	Orange	point of commencement at the Waratah Coal Company's railway.  Embracing the southern portion of the county of Wellington and a northern portion of the county of Bathurst and bounded on the	Wm. T. Evans, C.P.S.	Orange.
		north by Curragurra Creek from its confluence with the Macquarie River to its source thence by a line to the source of Larras Lake and by Larras Lake to the Bell River thence on the west by the Nandillion Ponds upwards to the north-west corner of Joseph Taylor's two		
		thousand five hundred and sixty acres and by the western boundary of that land to the Molong Rivulet thence by that rivulet to the Boreenore Creek and by that creek to its head and thence by a line southerly to the Conobolas then by a line southerly to the source of	. •	
		the Panuara Rivulet and by that rivulet to the section line forming the north boundary of the Church and School Estate on the Belubula River on the south by that section line the north boundary of the Church and School Estate and the section line forming that boundary and dividing Smith; and Simples of the church and dividing Smith; and Simples of the church and dividing Smith; and Simples of the church and dividing Smith; and Simples of the church and sim		
		boundary and dividing Smith's and Simmons' lands from Orr's one thousand nine hundred and twenty acres and a village reserve easterly to the range dividing the waters of the Belubula River from those of the Macquarie and on the east by that range to the source of Swallow Creek thence by that creek downwards to the Macquarie River and by the Macquarie River downwards to the confluence of Curragurra Creek aforesaid.		· · · · · · · · · · · · · · · · · · ·
54	Paddington		George Moss	Belmore Terrace, Paddington.
		by part of the east boundary of the City of Sydney being that stream upwards to the centre of the Old South Head Road and by that road easterly to the centre of Dowling-street and by that street southerly to a point where it intersects the southern boundary of the		
		Borough of Paddington thence by that boundary to its intersection with the centre of Regent-street thence by the centre of Leinsterstreet to the centre of Gordon-street thence by the centre of that street to the north side of Park Road thence by the north side of		
Į	87-	that road to the south-eastern angle of St. Matthias' Church land thence by the south-eastern and eastern boundaries of that land to the southern alignment of the South Head Old Road thence by the O [42]		

No.	Name of Census District Sub-district.	Boundaries of Districts or Sub-districts.	Name of Enumerator.	Enumerator's Address.
- · ·		southern alignment of that road easterly to its intersection with a line laid down marked out by stone posts and deemed to be the dividing line between the Sydney Common and the Water Reserve thence by the said dividing line to its intersection with the southern boundary of the Sydney Common thence by a line due east being the south boundary of the Water Reserve to its intersection with the centre of Bunnerong Road by the centre of that road southerly to its intersection with the centre of Rainbow-street by the centre of that street easterly to the sea by the sea northerly to the waters of Port Jackson and by the waters of Port Jackson to the stream aforesaid at the point of commencement.		
. 55	Parramatta	Embracing the town of Parramatta in the county of Cumberland and bounded on the east by a line from the Parramatta River at a point opposite to the mouth of Clay Cliff Creek bearing north one degree west fifty-five chains and thirty links and passing along the Orphan School Road to the north side of the Kissing Point Road thence on the north by a line bearing west eighteen and a half degrees north one hundred and twenty-four chains and forty links to the western side of the Windsor Road near the Darling Mills Bridge on the west by lines bearing south thirty-four degrees west twenty-four chains and fifty links south two and a half degrees west seventy-five chains and seventy links to a bridge over Domain Creek thence south twenty degrees east forty-six chains and ninety links crossing the Western Road and south twenty-one and three-quarter degrees east forty chains and fifty links on the south by lines bearing east nineteen and one-quarter degrees north forty chains crossing the Sydney Road and east twenty-eight and a half degrees north fifty-six chains and again on the east by a watercourse to Clay Cliff Creek and by that creek to the Parramatta River aforesaid.	C.P.S.	Parramatta.
56	Patrick's Plains	Embracing a southern portion of the county of Durham the northeastern portion of the county of Hunter and the north-western portion of the county of Northumberland and bounded on the north by the range from the Mount Royal Range westerly dividing the waters of the Rouchel Brook Saint Hillier's Brook and Muswell-brook from those of Falbrook Foybrook and the Salt Water Creek on the west by that range and the section line forming the eastern boundaries of Macartney's Pringle's Robertson's and Sharpe's lands and the western boundary of the Jerry's Plains. Reserve to the south-west corner of that reserve and thence by the range dividing the waters of Parson's Creek and the Wollombi Brook from those of Doyle's Creek on the south by the range dividing the waters of the Macdonald 'River from those of Parson's Creek the range dividing the waters of Werong and Drew's Creek and a spur range to the Wollombi Brook and thence by a spur range and the range forming the northern watershed of Culawine and Cedar Creeks to the Broken Back Mountain and on the east by a line north-easterly to the western source of Black Creek by that creek to the river Hunter and by the river Hunter downwards to the south-east corner of Gaggin's two thousand acres grant thence by the eastern boundary of that grant and its continuation northerly to the range dividing the waters of Glendon Brook from those of Lamb's Valley Creek and the Paterson River by that range northerly to the Mount Royal Range and by that range aforesaid to the point of commence-		Singleton.
57	Queanbeyan.	Embracing the greater portion of the county of Murray and part of the Murrumbidgee pastoral district bounded on the north from Wolowolar Mountain by the ridge north-westerly to Alianoyonyiga Mountain and thence by a small gully to Lake George at the village reserve at Kenny's thence by the northern margin of Lake George and by Cullarin Range to the source of Gundaroo Creek and by that creek to its confluence with the Yass River thence by a line bearing south-west to the range connected with One-tree Hill and by that range to One-tree Hill and thence by a line bearing west to the Murrumbidgee River thence by that river downwards to the spur range which commences on the left bank of the Murrumbidgee about half a mile below Yeumbera (and which forms the boundary between the Yeumbera and Cavan Runs) thence by that range until it joins the range between the Murrumbidgee and Cavan Mountain Creek on the west by the last-named range until it joins the range between the Murrumbidgee Rivers by the last-named range until the spur branches which divides the waters falling into the Flea Creek from those going into the Goodradigbee above the Flea Creek and by that range to its termination at the confluence of the Flea Creek with the Goodradigbee River thence by the spur range which commences immediately opposite the said confluence and leads to the main dividing range between the Goodradigbee and Tumut Rivers thence by that range and the range dividing the falls going direct to the Murrumbidgee from those going to the Goodradigbee Cotter and Gudjanby Rivers and Neece Valley Creek to Mount Clear thence on the south by a tributary of Gap Creek and by that creek to the Murrumbidgee and by that river downwards to the confluence of Micaligo Creek by that creek to its head at the Tinderry Pics thence by a line to the head of Tinderry Creek by that creek to the Queanbeyan River and by that river to its head near Mount Tumanwong and on the east by the Gourock Range to the Wollowolar Mountain aforesaid.	C.P.S.	Quean beyan.

No.	Name of Census District or Sub-district.	Boundaries of Districts or Sub-districts.	Name of Enumerator.	Enumérator's Address.
No.   58	of Census District or	Embracing part of the county of Cumberland bounded on the north by the centre of Cleveland-street being the south boundary of the city of Sydney from a point where it intersects the Blackwattle Swamp Creek easterly to the western boundary of the Sydney Common by that boundary southerly to its south-western corner thence by the south boundary of that common and part of the south boundary of the Sydney Water Reserve easterly to the centre of Bunnerong Road by the centre of that road southerly to its intersection with the centre of Rainbow-street and by the centre of that street easterly to the sea and by the sea to Botany Bay and by Botany Bay westerly to Cook's River and by the northern side of Cook's River to Shea's Creek and by Shea's Creek upwards to the south boundary of the borough of Alexandria thence by that boundary westerly to an eastern boundary of the municipal district of St. Peter's being a south-eastern boundary of Thomas Smith's four hundred and seventy acres Tempe thence by that boundary and that land north-easterly to the centre of the road dividing Thomas Smith's four hundred and seventy acres and D. Chambers' forty acres from the Waterloo estate known as Waterloo-street thence by that street to the Cook's River Road thence by the centre of that road to the south boundary of S. Burt's thirty acres being the southern boundary of the municipal district of Macdonald Town thence by the southern eastern and a northern boundary of that municipal district being the southern eastern boundary of the northern boundary of Redfern being the south-western boundary of the municipality of Redfern being the south-western boundary of the municipality of Redfern being the south-western boundary of Dames Chisholm's fifty-seven acres and part of the south-western boundary of the horth-eastern boundary of the borough of Newtown where the north-western boundary of the municipality of Redfern	Thomas Field	
59	The Richmond (Casino.)	meets it thence by that boundary to Blackwattle Swamp Creek at the point of commencement.  Bounded on the north by the range dividing the Colonies of New South Wales and Queensland from the head of the Tweed River westerly to the source of the Clarence River at Mount Wilson; on the west by the Clarence River downwards to a point due north from the north-west corner of portion 13 parish of Emu on Emu Creek county of Buller thence by a line south to that corner and by the west boundary of that portion and its southerly prolongation to the range forming the northern watershed of Plumbago Creek thence by that range easterly to a point due north from the northwest corner of portion 129 parish of Timbarra county of Drake thence by that line bearing south and by the west boundaries of that portion and portions 130 133 176 177 southerly to the southerwest corner of the latter portion and thence by a line southerly to the crossing of the Fairfield Road from Solferino over Yellow Creek thence by that road easterly and southerly to the range dividing the Clarence and Timbarra waters at Hamilton's Gap thence by that range Booth's range southerly and the watershed between Mookima Wybra Creek and Hamilton's Ponds southerly to the junction of Mookima Wybra Creek with the Clarence River thence by that river downwards to the confluence of the Nymboi River thence by a line bearing north-east to the range dividing the waters of the Clarence and Richmond Rivers at Mount Neville and by that range and the northern watershed of the Clarence River to the sea thence on the east by the sea northerly to the range dividing the waters of the Richmond River from those of the Brunswick and Tweed Rivers thence by that range westerly and northerly to the point of commencement.	C.P.S.	Casino.
59a	The Richmond (Tweed River.)	Bounded on the north from Point Danger by part of the boundary dividing the Colonies of New South Wales and Queensland being the range dividing the waters of the Logan and other rivers from those of the Clarence Richmond and Tweed Rivers westerly to the head of the Tweed River on the west and on the south by the range dividing the waters of the Tweed and Brunswick Rivers from those of the Richmond River southerly and easterly to the sea and on the east by the sea northerly to Point Danger aforesaid.		Tweed River.
60	Shoalhaven	Embracing the south-eastern portion of the county of Camden and the northern portion of the county of St. Vincent and bounded on the north by the Crooked River and a line due west from the head of that river to Kangaroo River by the Kangaroo River to the Shoalhaven River and by that river upwards on the west by the Shoalhaven River to the confluence of the Endrick River on the south by the range forming the northern watershed of that river easterly to the Budawang Range thence on the west by that range dividing the Shoalhaven and coast waters southerly to the source of Budawang Creek near C. Orford's one thousand and twenty acres near Mount Murrengenburg thence on the south by the Budawang and Currowan Creeks downwards to the Clyde River thence by that river upwards to Cockwhy Creek by that creek upwards to the new line of road from Ulladulla to Bateman's Bay thence by that road southerly to the boundary dividing the parishes of Clyde and Benandra county of St. Vincent thence by that boundary bearing east to the Duras water and by the Duras water easterly to the sea about 2 miles south of Point Upright and by the sea to the point of commencement.	C.P.S.	Shoalhaven.

	·			
No.	Name of Census District or Sub-district.	Boundaries of Districts or Sub-districts.	Name of Enumerator	Enumerator Address.
61	St. Leonards	Embracing the north-eastern portion of the county of Cumberland and bounded on the north by the Hawkesbury River from the sea at Broken Bay to its junction with Cowan Creek thence by that creek upwards being the south-east boundary of the parish of Cowan to the north-west boundary of the parish of Gordon and by that boundary southerly to the Lane Cove River by the Lane Cove River downwards to the Parramatta River by the Parramatta River and the waters of Port Jackson to the sea and by the sea northerly to the point of commencement.	Thomas Moser	Ashfield.
62	East Sydney	Embracing an eastern portion of the city of Sydney and bounded on the east from the bridge on the New South Head Road over the stream entering Rushcutters' Bay known as the valley and Lacrozia Creek by part of the east boundary of the city of Sydney being that stream upwards to the centre of the Old South Head Road bounded thence by the centre of the Old South Head Road westerly to its junction with Liverpool-street thence by that street to George-street thence by George-street northerly till it meets the road from the landing-place at Dawes' Battery Point by that road to the waters of Port Jackson thence by the waters of Port Jackson to the stream aforesaid at the point of commencement.	The Registrar General	Sydney,
63	South Sydney	Embracing the southern portion of the City of Sydney and bounded thence by the centre of Liverpool-street from its intersection with George-street to its junction with the Old South Head Road and by that road easterly to the centre of Dowling-street and by that street southerly to a point where it intersects the southern boundary to its intersection with the centre of the north by that boundary to its intersection with the centre of Regent-street thence by the centre of Leinster-street to the centre of Gordon-street thence by the north side of that road to the south-eastern angle of St. Matthias' Church land thence by the south-eastern and eastern boundaries of that land to the southern alignment of the South Head old road thence by the southern alignment of the South Stone posts and deemed to be the dividing-line between the Sydney Common and the Water Reserve thence by the said dividing-line to its intersection with the southern boundary of the Sydney Common thence by that boundary to the south-west corner of the said Common thence by the western boundary of that Common northerly to its intersection with the centre of Cleveland-street thence by the centre of that street westerly to the Newtown Road and by the centre of that street to George-street and by the centre of		Sydney.
64	West Sydney	George-street to its intersection with Liverpool-street at the point of commencement.  Embracing a western portion of the City of Sydney and bounded on the east from the landing-place at Dawes' Battery Point by the centre of the road thence to George-street and by George-street to Parramatta-street and by Parramatta-street to Bay-street thence by Bay street to Blackwattle Swamp Cove and by that cove and the waters of Port Jackson to Dawes' Battery Point aforesaid to include the islands of Port Jackson and Parramatta River.	The Registrar General	Sydney.
65	Tamworth (Tamworth.)	Commencing on Quirindi Creek at a point where the Great Northern Railway line crosses it bounded thence by that creek downwards to the south-east corner of portion 2 parish of Wallala county of Buckland and bounded thence by the east boundary of that portion and the western and northern boundaries of the Nicholas Lagoon Reserve northerly and easterly to the south-west corner of portion 33 parish of Grenfell county of Buckland Doyle's conditional purchase thence by the west boundary of that portion bearing north to the south boundary of portion 34 of that parish thence by the south and the west boundary of that portion westerly and northerly to the south-east corner of portion 35 thence by the south boundary of that portion westerly and the west boundaries of that portion and portion 36 northerly to the north-west corner of that portion and portion 36 northerly to the north-west corner of the latter portion thence by part of the north boundary of that portion easterly to its intersection with the southerly prolongation of the west boundary of portion 17 parish of Grenfell thence by that prolongation and that boundary bearing north to Werrie's Creek thence by that creek downwards to the south-west corner of portion 16 parish of Clift thence by the west and north boundaries of that portion northerly and easterly to its intersection with the southerly prolongation of the west boundaries of portions 47 37 36 34 and 81 parish of Clift thence by that prolongation bearing north and the west boundaries of those portions bearing north both enorth-west corner of the latter portion thence by lines north 50 chains and west 64 chains and thence by that prolongation bearing partly along the west boundaries of those portions bearing north bearing partly along the west boundary of portion 18 on Currabubula Creek parish of Piallaway Christian's 40 acres to the range dividing the counties of Parry and Buckland thence by that range north-westerly to Mount Moorawaba thence by a line north to the Tamworth and Carroll Road thence by	C.P.S.	Tamworth.
٠.	l	west corner of portion 15 parish of Namoi county of Darling P.		

No.	Name of Census District or Sub-district.	Boundaries of Districts or Sub-districts.	Name of Enumerator.	Enumerator's Address,
65	Tamworth.) Contd.	O'Brien's conditional purchase thence by the west boundary of that portion northerly to its north-west corner thence by a line northerly to the south-east corner of portion 52 of that parish thence by the south and west boundaries of that portion westerly and northerly to its north-west corner thence by a line north-westerly to the south-east corner of portion 22 of that parish thence by the south boundaries of that portion and portion 10 westerly to the south-west corner of the latter portion thence by a line west to the east boundary of portion 21 parish of Gunnenbene county of Nandewar thence by the east boundaries of that portion and portion 29 northerly to its north-east corner thence by the boundary dividing the counties of Nandewar and Darling being a line northerly to the range dividing the waters of the Namoi and Manilla Rivers from those of the Talcumbah and Maule's Creek tributaries of the Namoi River and by that range northerly to the range dividing the Manilla and Gwydir Rivers on the north by the boundary dividing the counties of Darling and Murchison being the Nandewar Range easterly to the western extreme of the table-land southerly to where the Great Northern Railway crosses it thence by the centre of that railway-line westerly and southerly to the eastern boundary of the Tamworth population reserve thence by part of the eastern and southern boundaries of that reserve southerly and westerly to a point where the Great Northern Railway-line crosses it again by that railway-line westerly and southerly to the eastern boundary of the suburban lands of Currabubula thence by part of the east the north and the west boundaries of those lands northerly westerly and southerly to the Great Northern Railway-line aforesaid and thence by that railway-line westerly and southerly to Quirindi Creek at the point of commencement.		
<b>6</b> 5a	Tamworth(Nundle.)	Commencing on Quirindi Creek at a point where the Great Northern Railway crosses it bounded thence by the centre of that railway-line northerly to the western boundary of the suburban lands at Currabubula thence by part of the western the northern and part of the eastern boundaries of that town northerly easterly and southerly to the railway line aforesaid thence by that railway-line northerly to the south boundary of the population reserve at Tamworth thence by part of the south and east boundaries of that reserve easterly and northerly to the Great Northern Railway aforesaid thence again by that railway northerly to the western extreme of the table-land of New England thence by the western extreme of that table-land southerly to the Liverpool Range on the south by that line westerly to the head of Quirindi Creek thence by that creek downwards to the point of commencement.	trict Registrar.)	Nundle.
6	Tenterfield	Embracing parts of the pastoral districts of New England and Clarence and bounded on the south-west Commencing at the confluence of the Glen or Beardy River with the Dumaresq River by the Glen or Beardy River upwards to its source at the spur of the Great Dividing Range forming the northern watershed of the Severn River thence by that range northerly to the Bolivia Range and thence by a line easterly crossing the Timbarra River near the junction of West Creek with that river to the Nymboi or Mitchell River on the east by that river downwards and the Clarence River upwards to the confluence of the Mookima Wybra Creek thence by the range between that creek and Hamilton's Ponds and Booth's Range northerly to the road leading to Fairfield thence by that road northerly to its crossing over Yellow Creek thence by a line northerly along the west boundary of portion number one hundred and seventy-seven parish of Timbarra county of Drake to the northern watershed of Plumbago Creek thence by that watershed westerly to a point due south from the south-west corner of portion thirteen on Emu Creek parish of Emu county of Buller thence by line due north along the west boundary-line of that portion to the Clarence River and by that river upwards to its source at Mount Wilson in the range dividing the Colonies of New South Wales and Queensland and thence on the north and north-west by that range westerly and south-westerly to the Dumaresq River and by that river downwards to the point of commencement.	Jas. B. Graham, P.M.	Tenterfield.
67	Tumut	Embracing part of the Murrumbidgee pastoral district bounded on the west by a spur range which commences on the Murrumbidgee at the lower end of Jones's Flat and forms the boundary between Hillas's Yabtree and Gordon's Boramboola Run from a point where the south boundary of the parish of Mundarlo county of Wynyard meets it and bounded thence by that range until the spur branches which leads over Bargo Hill and terminates on the Tarcutta Creek about one mile below the Bago Hill Inn thence crossing the Tarcutta Creek and immediately ascending the spur range which joins the main range between the Murray and Murrumbidgee Rivers on the south by that range easterly to the Great Dividing Range northerly the range dividing the waters of the Tumut and the Goodradigbee Rivers the range dividing the waters of Adjungbilly Creek from those of the Goodradigbee River and Macpherson's Swamp to the south boundary of the parish of Childowla county of Buccleuch thence by the south and west boundaries of that parish the south boundary of the parish of Nanangroe the east and part of the south boundary of the parish of Goobarralong the east and south	Wm. Bridle, J.P	Tumut.

1	۷o.	Name of Census District or Sub-district.	Boundaries of Districts or Sub-districts	Name of Enumerator.	Enumerator's Address
	67	Tumut—contd.	boundaries of the parish of Darbalara to the Tumut River by the Tumut River upwards to the south boundary of the parish of Tarrabandra county of Wynyard thence by the south boundary of that parish the south boundary of the parish of Willie Ploma the south and part of the west boundary of the parish of Bangus and the south boundary of the parish of Mundarlo to the point of commencement.		
	68	Wellington	Embracing the western portion of the county of Wellington the southern portion of the county of Bligh a portion formerly in the pastoral district of Bligh which is now within the Settled Districts	F. Marsh, P.M	Wellington.
		<del>.</del>	and a portion of the pastoral district of Wellington and bounded on the north from Wialdra Creek near its confluence with the Cudge- gong River by a road north-westerly from Guntawang to Cobbora to the range forming the western boundary of the county of Bligh by	•	
	`		that range which partly divides the waters of the Talbragar and Macquarie Rivers south-westerly to within ten miles of the town of Wellington and by the boundary of the Settled Districts (being a curved line including all lands within ten miles from any point of		••
	-	`	the outward limits of the said town) westerly to the Macquarie River thence by that river downwards to the Little River thence by that river upwards to Buckinbah Creek and by that creek		
			upwards to Loombah Creek thence by that creek upwards to Googodery Creek thence by that creek upwards to the south-west corner of portion seven parish of Catombal county of Gordon thence by the south boundary of that portion bearing east to its south-east corner thousably the seast and part of the porth boundary of that lend	·	:.
·.		·	corner thence by the east and part of the north boundary of that land the east boundary of portion three part of the south boundary of portion twelve and the east boundaries of portions twelve and eighteen northerly and easterly to the north-east corner of the latter portion thence by a line bearing east forming the south boundary of portion	•	:
•			eighty parish of Cardington to its south-east corner thence by the east boundary of portion eighty north to its north-east corner thence by a line forming the south boundaries of portions eighty-one and eighty-seven east and the east boundary of the latter		
			portion north to its north-east corner thence by a line north-easterly to the source of Two-mile Creek and by that creek downwards to the Bell River and by that river upwards to the confluence of Larras Lake on the south by Larras Lake to its head thence by a		
-	-		line to the head of Currugurra Creek by that creek to the Macquarie River thence by the Macquarie River downwards to the south-west corner of G. Suttor's eleven hundred and eighteen acres on Oakey Creek parish of Walters county of Wellington thence by		
-	. ]	and and an	the south boundary of that land the west and south boundaries of G. Suttor's six hundred and forty acres and by the east boundary of that land and a line bearing north to the range forming the south boundary of the parish of Canning thence by that range westerly to		; -
-		· . -	the east boundary of the parish of Wear thence by that boundary northerly to Gunnel Creek at its confluence with the Cudgegong River and by the Cudgegong River upwards to the point of commencement.		
•	69	Wentworth	Bounded on the south by the Murray River upwards from the boundary dividing the Colonies of New South Wales and South Australia to the confluence of Taila Creek on the east by a line north-easterly to the south-western corner of Caringy Run by the west and north	P.M.	Wentworth.
_			boundaries of that run northerly and easterly to the west boundary of Back Boomiaricool Run by that boundary northerly easterly and again northerly and the west boundaries of Outer Back Turlee Block B northerly to the south boundary of Outer Back Turlee Block C by the south boundary of that run westerly to its south-	·	
	`	,	west corner thence by a line northerly dividing Outer Back Turlee Block C North Turlee Block A North Turlee and Golgalan Runs from Marma Buraguy Arumpo and Outer Back Bullanmong Runs to the south boundary of East Tarcoola Block A by that boundary		-
٠.			easterly forming part of the north boundary of Golgalan Run aforesaid to the south-west corner of Garnpung Run thence by a line northerly dividing Garnpung Run aforesaid Panban and North Panban Runs from East Tarcoola Block A aforesaid and East Tarcoola and		
	,		West Panban Blocks A and B Runs to the south-eastern corner of Camelot Run on the north by the south boundaries of Camelot and North Mythis Block C Runs westerly to the east boundary of East Barrara Divide Run thence by the east boundary of that run north boundaries of Foot Barrara Divide Runsell Burnara Divide Runsell		; ; ;
	* i		therly and by the north boundaries of East Barrara Divide Run aforesaid and East Barrara and Barrara Runs westerly to the Darling River thence by that river downwards to the boundary dividing Yaltolka and Yartla Runs thence by the south boundaries of Yaltolka Outer Yaltolka Outer Cuthro and Nadbuck West Runs		
	•	, .	westerly to the south-west corner of the latter run and thence by a line bearing west to the boundary dividing the Colonies of New South Wales and South Australia and on the west by that boundary being the 141st meridian of east longitude southerly to the Murray		
•	69a	Wentworth (Menindie).	River aforesaid.  Bounded on part of the south from the Darling River by the northern boundaries of Barrara East Barrara and East Barrara Divide Runs easterly to the north-eastern corner of the latter run thence by the		Menindie.
			east boundary of East Barrara Divide Run southerly to the north- west corner of North Mythis Block B Run thence by the north- boundaries of that run North Mythis Block A West Panban Block B and North Panban Runs bearing east to the north-east corner of		- 1

### 

No.	Name of Census District or Sub-district.  Boundaries of Districts or Sub-districts.		Name of Enumerator.	Enumerator's Address,
	Wentworth (Menindie)—contd.	the latter run thence by the eastern boundary of that run bearing south about four miles thence by a line bearing east to the south western corner of Kilfera Block C Run and by the south boundaries of that run and Kilfera Blocks B and A easterly to the southwestern corner of North Clare 3 Run thence on the east by the boundary dividing North Clare 3 aforesaid Kilfera Blocks N M L K and Arlington Plains Block A from Kilfera Blocks A D F H J Runs and Arlington Plains Block B northerly to the south boundary of Manara Run thence by the south and part of the east boundary of	,	
-		that run easterly and northerly to the dividing boundary as marked by Mr. Licensed-Surveyor M Cormack in 1865 for the pastoral districts of Albert and Darling at about twenty miles north-westerly from the marked one hundred and twelve broad-arrow north-eastern corner-post of the pastoral district of Darling thence by a line bearing north about fifteen and a half degrees west by compass about fifty-two and a half miles to the southern corner of Wongolaroo Run thence by the south-eastern and north-eastern boundaries of that run north-easterly and north-westerly to the back or south-eastern boundary of Onondoo run thence by the south-eastern boundaries of that run and Outer Merry Run north-easterly to the eastern corner of the latter run thence by the north-eastern or upper boundaries of Outer Merry and Merry Runs north-westerly to the Dar-		
-		ling River at a box stump marked broad-arrow thence by that river upwards to the boundary dividing Anaralla and Walker's twenty-two camp Runs thence by the south-western boundaries of Walker's twenty-two-camp Back Run Mount M'Pherson Mount M'Pherson Block A and Mount M'Pherson Block I and its continuation north-westerly to the southern boundary of Bathing Spring Run at three miles easterly from the south-western corner of that run thence by the southern and western boundaries of that run westerly and northerly and the western boundary of the East Piri Run northerly to its north-western corner and thence by the western boundary of Yetabangee Run northerly and north-easterly to the south-western corner of Tungo Run South on Tungo Creek to Paroo River thence by the west boundaries of that run and Tungo		
		North Run crossing Tungo Creek northerly about eleven miles to the north boundary of the latter run thence by that boundary easterly five miles by the east boundary of that run southerly to the north boundary of Mulla Woolka Run West on the Paroo River thence by that boundary to the back boundary of Warramutty West Run thence by the back or western boundaries of all the runs fronting on the western side of the Paroo River leaving those runs in the Bourke district northerly to the twenty-ninth parallel of south latitude being the boundary dividing the Colonies of New South Wales and Queensland on the north by that boundary westerly to the one hundred and forty-first meridian of east longitude being the boundary dividing the Colonies of New South Wales		
•		and South Australia on the west by that meridan southerly to a point bearing due west from the south-western corner of Nudbuck West Run thence on the remainder of the south by a line east to that corner, and by the south boundaries of that run Outer Cuthro Outer Yaltolka and Yaltolka Runs easterly to the Darling River and thence by that river upwards to the north boundary of Barrara Run aforesaid.		
70	Wollombi	Embracing a southern portion of the county of Northumberland and a south-eastern portion of the county of Hunter Commencing on the range dividing the waters of Parson's Doyle's and Creig's Creeks from those of the Macdonald River at Howe's Mountain and bounded thence by that range westerly to the north-east corner of	A. J. Kingsmill, C.P.S.	Brisbane Water.
	•	the parish of Medhurst thence by the east boundary of that parish and the east boundary of the parish of Myrtle southerly until it meets the north boundary of the parish of Gullongulong thence by that boundary easterly to the west boundary of the parish of Wareng thence by that boundary southerly to the Bulga Road by that road southerly to a spur branching at Wheelbarrow ridge near Parr's bush thence by that ridge easterly to the western extremity of the south boundary of the parish of Wonga and by that boundary easterly to the Hawkesbury River by the Hawkesbury River downwards to the sea and by the sea northerly to Reid's Mistake at the entrance of Lake Macquarie thence by part of the eastern the southern and part of the western shores of that lake to Dora Creek		
		by Dora Creek to the range dividing the waters of Wollombi Brook from those of Lake Macquarie and by that range northerly the Brokenhack Range westerly the spur forming the northern watershed of Culawine and Cedar Creeks and a spur range to the Wollombi Brook and thence by a spur range dividing the waters of Werong and Drew's Creeks to the range dividing the waters of Wollombi Brook and the Macdonald River thence by that range to Howe's Mountain aforesaid at the point of commencement to include the Islands of Lake Macquarie.		
71	Yass Plains	Embracing a southern portion of the county of King a north-western portion of the county of Murray and portions of the pastoral districts of Murrumbidgee and Lachlan Commencing at the confluence of Jeremiah Creek with the Murrumbidgee River and bounded thence on part of the west by a line to the spur of the range forming the eastern watershed of that creek and by that range until it joins the range between the Goodradighee and Tunut Rivers and by that range to the point where the spur branches from it which terminates	C.P.S.	Yass.

No.	Name of Census District or Sub-district.	Boundaries of Districts or Sub-districts.	Name of Enumerator.	Enumerator's Address.
71	Yass Plains—contd.	on the Goodradigbee exactly opposite the confluence of Flea Creek		
. :		on the south by that spur to the Goodradighee River thence by the		
	'	leading range between Flea Creek and the waters falling into the Goodradigbee above that creek until that range joins the dividing		
		range between the Goodradigbee and Cotter Rivers on the east by		
	·	that range northerly until it reaches the sources of Cavan Mountain Charles the near the dividing range between Cavan Mountain		
		tain Creek thence by the dividing range between Cavan Mountain Creek and the Murrumbidgee until the spur range branches which		
٠,		terminates on the Murrumbidgee about half a mile below Yeumbera		
		House (and which forms the boundary between the Cavan and		
	,	Yeumbera Runs) by that spur to the Murrumbidgee and by the Murrumbidgee upwards to a point due west of One-tree Hill thence		
		on the south by a direct line to that hill thence by a range northerly		
		about three miles thence by a line north-easterly to the confluence		
•		of Gundaroo Creek with the Yass River and by that creek to its source at the foot of the Cullarin Range again on the east by that		
		range and the Great Dividing Range to the south boundary of the		
	. 1	parish of Crookwell county of King thence by that boundary and		
		the southern watershed of the Crookwell River westerly and north- westerly to a point where the road from Binda to Boorowa crosses		
	.	that watershed thence by that road north-easterly to the Crookwell		
. , .	' .	River thence by that river to the Lachlan River thence again on the		
•	,	west by the Lachlan upwards to the confluence of Old Man Creek at Wallah Wallah thence by that creek to its head in the range		
. •		dividing the waters of the Boorowa and Lachlan Rivers and thence		
	, ,	by that range southerly again on the north by the southern water-	,	
	ļ	shed of Pudman's Creek and the range dividing the waters of Kiangaroo and Laing's Creeks to a point on the Boorowa River one		
	[	mile below the north-west corner of N. R. Besnard's three hundred		
•	ĺ	and twenty-six acres thence on the remainder of the west by the		
		Boorowa River upwards to the confluence of Hassall's Creek thence by Hassall's Creek to its source in the range dividing the waters of		
		the Yass River and the Jugiong Creek thence by that range		
. :		southerly to the source of Illalong Creek thence by that creek	·	
		downwards to its junction with Jugiong Creek thence by that creek downwards to its confluence with Bogalong Creek and by a spur		•
,		range and the western watershed of Bogalong Creek Barber's Creek	•	
	ļ	and Oak Creek to a point due north of the confluence of Oak Creek		
:		with the Murrumbidgee thence by a line south to that confluence and thence by the Murrumbidgee River upwards to the confluence		
•		of Jeremiah Čreek aforesaid.		
72	Young	Embracing part of the pastoral district of Lachlan counties of Hardan	H. A. Smith, C.P.S.	Voung
,,	Loung.	Embracing part of the pastoral district of Lachlan counties of Harden Monteagle and Bland and bounded on the east from the southern		Toung.
_		source of Morongla Creek by the range forming the western water-	·	
		shed of the Boorowa River southerly to the range dividing the		
•	i i	waters falling to the Lachlan River from those falling to the Murrumbidgee River and by that range westerly and the range		
- `	1.	forming the western watershed of Douglas Creek southerly to a	,	
	·	point due east from the south-east corner of J. C. Wellman's three hundred and twenty acres on Barwang Creek thence by a line west to		
1		that corner and by the south boundary of that land and its westerly		
•		prolongation bearing westerly in all two and three quarter miles		
•		thence by a line bearing south to the north-east corner of S. K. Salting's portion one hundred and twelve parish of Cunningar and		
,		by the eastern boundaries of that portion portion one hundred		-
	1	and thirteen and S. K. Salting's portion one hundred and seventeen	,	
	1	R. Whiskin's portion one hundred and eighteen and S. K. Salting's	-	•
		portion one hundred and nineteen and one hundred and thirty-eight bearing south in all five miles to the south-east corner of portion	,	
		one hundred and thirty-eight aforesaid thence by the southern		
•.		boundaries of portion one hundred and thirty-eight aforesaid and	•	
		S. K. Salting's portions one hundred and thirty-seven and one hundred and thirty-six J. D. Macansh's portion one hundred and	, 	
	,	thirty-three S. K. Salting's portions one hundred and thirty-one and		•
`		one hundred and thirty parish of Cunningar and S. K. Salting's portions one hundred and twenty-nine and one hundred and twenty-	-	
	1	eight in the parish of Murrimboola and its westerly continuation to		
		the eastern boundary of the reserve on account of population of		
	!	the town of Murrimboola thence by that boundary and the south boundary of that reserve southerly and westerly to the road from		
• .		Muttama via Beggan Beggan to Murrimboola and thence by that		
	1.	road southerly to the range dividing the waters of Jugiong and		
		Kitticarrara Creek from Mutta Muttama Creek thence on the		·
		south by that range and the range dividing the waters of the Murrumbidgee and Lachlan Rivers being the northern boundaries		
.:	1	of the Gundagai and Murrumbidgee Electorates westerly to where		
	]	the spur branches which forms the western watershed of Walladilly	•	
	j i	Creek thence by that watershed and the western watershed of Narraburra Creek northerly to the junction of the latter creek with	]	
		Yeo Yeo Creek thence by the Morangarell and Burrangong Road		
<i></i>		easterly to where the north-western boundary of the Burrangong		
	<b> </b>	Gold Field as proclaimed on the 31st day of August 1865 crosses it at about two and three-quarter miles westerly from		•
	1.	Thuddungra Lagoon thence by the north-western boundary of that		
		gold-field being a line learing north-east to the Burrangong Creek	,	
,	[1, 1	at P. O'Maley's old sheep station hut at about three-quarters of a mile above P. Walsh's 320 acres thence by the continuation of that		i
		line to the southern boundary of the Tyagong Gold-field as pro-	]	7
• :	ι . Ι	claimed twenty-second March eighteen hundred and sixty-seven		
٠	,			•

No.	Name of Census District or Sub-district.	Boundaries of Districts or Sub-districts.	Name of Enumerator.	Enumerator'sAddress.
72	Young-contd.	thence by the southern boundary of that gold-field being the		
		southern watershed of Tyagong Creek easterly to the range dividing		
		the waters of that creek and Burrangong Creek from Crowther	•	}
-		Creek thence by that range northerly to a tree marked broad-		
ı		arrow over MF conjoined over 34 bearing south 50 degrees east and		
- 1		distant fifty-nine chains from the south-east corner of G. Campbell's	•	
		160 acres at Lagoon Station thence again by the marked tree		
- 1		boundary dividing the counties of Monteagle and Forbes easterly		1
		marked at intervals with broad-arrow MF conjoined 34 broad-arrow	•	
- 1	•	MF conjoined 33 broad-arrow MF conjoined 32 broad-arrow MF conjoined 31 broad-arrow MF conjoined 31 broad-arrow MF conjoined 32 broad-arrow MF conjoined 31 broad-arrow MF conjoined 32 broad-arrow MF conjoined 31 broad-arrow MF conjoined 32 broad-arrow MF		· ·
		joined 31 broad-arrow MF conjoined 30 broad-arrow MF conjoined		
-		29 to Crowther or Koorowatha Creek thence by that creek downwards to the confluence of Bang Bang Creek thence by that creek	• "	
- 1	j	upwards to the boundary dividing portions 0 over 60 over 7 parish		
- 1	·	of Koorowatha on that creek thence by part of the north-western		
- 1		boundary of the suburban lands at Koorowatha as defined by		· ·
ļ		notice in the Government Gazette of the 28th April 1863 folio 986		
1		bearing north forty degrees east about twelve chains thence by the		
		north-eastern boundary of those lands bearing east forty degrees		
		south seventy-nine chains and thence by the south-eastern boundary		
		of those lands bearing south forty degrees west about fifty-six and		
		a-half chams to Bang Bang Creek at the south-western corner of	i	
1	1	portion 0 over 5 P. Maloney's fifty-six acres thence again by that		l' · .
	. (	creek upwards to its source in the range forming part of the		,
-	ĺ	boundary dividing the counties of Monteagle and Forbes near a		
-		gum-tree marked broad-arrow MF conjoined 23 thence by that range		,
-	,	easterly to the southern source of Morongla Creek aforesaid at the		
	1	point of commencement.		

 ${\bf L}.$  Index to Description of the Boundaries of Census Districts and Sub-districts.

District or Sub-district.	Page.	District or Sub-district.	Page.
lbury	LXXXV	Inverell	XCIX
rgyle	,, •	Kiama	
almain		The Macleay	"
alranald	,,	East Macquarie (Bathurst)	,,
alranald (Hay)	LXXXVI	Fast Macquarie (Safala)	,,
athurst		East Macquarie (Sofala)	. ,,
he Bogan	"	West Macquarie	G
oorowa	,,	East Maitland	,,
ourke	LXXXVII	West Maitland	,,
ourke (Brawanine)	,,,	Molong	• • •
ourke (Brewarina)	TXXXAIII	Monaro	CI
raidwood	. 21	Morpeth	,,
amden (Canada 114	,,	Mudgee	,,
amden (Campbelltown)	LXXXIX	Mudgee (Rylstone)	,,,
amden (Berrima)	,,	Mudgee (Tambaroora)	CII
amden (Picton)	,,	The Murray (Deniliquin)	,,
anterbury (Concord)	,,	The Murray (Moama)	3,
anterbury (St. George)	",	The Murrumbidgee	,,
arcoar	xc	The Namoi (Coonabarabran)	ciii
arcoar (Cowra)	"	The Namoi (Narrabri)	;,
ne Clarence		The Namoi (Walgett)	
entral Cumberland (Livernool)	XCI	The Nepean	;;
entral Cumberland (Ryde)		Novvogetlo	"
urham (Dungog)	. 22	Newcastle	CIV
urham (Clarence Town)	,,	New England	,,
urham (Patterson)	,,	Newtown	,,
den	xcm	Northumberland	cv
don /Dom)	,,	Orange	,,
den (Bega)	,,	Paddington	11
den (Broulee)	,,	Parramatta	CVI
orbes	XCIII	Patrick's Plains	,,
he Glebe	,,	Queanbeyan	,,
len Innes	,,	Redfern	CVII
loucester (Raymond Terrace)	,,	The Richmond (Casino)	
loucester (Bullah Delah)	,,	The Richmond (Tweed River)	,,
oulburn	xciv	Shoalhaven	"
rafton		St. Leonards	cviii
renfell	"	East Sydney	
undagai	, xcv	South Sydney	,,
unnedah		South Sydney	,,
he Gwydir	***	West Sydney	,,
artley	xcvi	Tamworth	,,
he Hestings and Monning	,,	Tamworth (Nundle)	CIX
he Hastings and Manning	,,	Tenterfield	,,
he Hawkesbury	XCAII	Tumut	,,
he Hume	,,	Wellington	$\mathbf{cx}$
he Hunter	XCVIII	Wentworth	,,
he Upper Hunter (Cassilis)	,,	Wentworth (Menindie)	,,
he Upper Hunter (Murrurundi)	,,	Wollombi	CXI
ne Upper Hunter (Scone)	,,	Yass Plains	,,
lawarra	xcix	Young	CXII

M.

Names of the Enumerators, and their Districts or Sub-districts.

	Name.	District or Sub-district.	Name.	District or Sub-district.
<u>A</u>	bbott T. K., C.P.S.	Gunnedah.	Lovegrove William, C.P.S	Shoalhaven.
	atill W. R.	Camden (Picton).	Macarthur L. W. A., C.P.S.	Balranald (Hay).
	rmstrong W. W., C.P.S	Mudgee (Rylstone).	Macarthur F. C., C.P.S	The Gwydir.
Ñ	nwick Thomas	Northumberland.	Mackenzie S.	Wentworth (Menindie).
۲,	ray Joshua, P.M.	The Richmond (Tweed River).	Marriott Edward, C.P.S	New England.
R	ecke W. H. H., C.P.S	The Hawkesbury.	Marsh F., C.P.S.	Wellington.
	euzeville James	Bathurst.	Martin John B., C.P.S.	Camden.
,		East Macquarie (Bathurst).	Martin W. J., C.P.S.	Glen Innes.
	,,		Marin W. J., C.F.S	
<b>D</b> -	::31. W::11: T.D.	West Macquarie.	Matthews George	Canterbury (St. George).
	ridle William, J.P.	Tumut.	Miller J. S.	The Namoi (Walgett).
	odie George C., C.P.S	Grenfell.	Mitchell R. B., P.M., C.P.S.	Balranald.
ຮເ	ırrows John	Newcastle.	(resigned), succeeded by	
Jа	mpbell M. M., C.P.S		J. C. Bowden	
Ja	rdew W. C., Ć.P.S	Inverell.	Moser Thomas	St. Leonards.
Zа	sey John B., C.P.S	The Macleay.	Moss George	Paddington.
Cl	arke William, C.P.S	Grafton.	M'Dermott W.P	Hartley.
C	eeve John K., C.P.S	The Nepean.	M'Donald John, C.P.S	Tamworth.
c	bbin W. R	The Glebe.	M Naughton Samuel	The Clarence.
Cr	eagh J. Albert, C.P.S	The Hastings and Manning.	Newbury B	Durham (Patterson).
Ĉ٢	ommelin J. C. W	Albury.	Newbury W. O.	East Macquarie (Sofala).
-	••	The Hume.	Newman A.	Durham (Clarence Town).
D٦	ılhunty R. G	The Bogan.	Parker William	Balmain.
Ď:	vis John, C.P.S.	Eden (Bega).	Pope George M., C.P.S.	Central Cumberland (Ryde).
	elohery C., C.P.S.	East Maitland.	Richardson W. L., P.M	Wentworth.
,	stonery C., C.I.D.	West Maitland.	Robertson W. F., C.P.S	Braidwood.
<b>n</b> :	llon Hubert, C.P.S.		Robinson F. T.	Patrick's Plains.
יי	onaldson L. S., C.P.S.	Camden (Campbelltown).		
00	maidson L. S., C.F.S	The Murray (Moama).	Rouse Edward	Murrumbidgee.
	lwards W. C. (deceased),	Forbes.	Rowling E. L.	Gloucester (Bullah Delah).
Б.	succeeded by W. H. Perry	771 N. 1	Russell F. B., P.M.	Queanbeyan.
	lwards Fredk. W., P.M	The Namoi.	Smith Archibald S,	Gundagai.
٣ı	rans G. R., C.P.S	The Upper Hunter.	Smith Chas. F	Illawarra.
	vans W. T., C.P.S	Orange.	Simpson W. B	Carcoar (Cowra).
	7ans C. H	Molong,	Smith C. G., C.P.S	Durham (Dungog).
	eld Harold E	Newtown.	Smith Chas. E., P.M	The Namoi (Narrabri).
Pi	eld Thomas	Redfern.	Smith H. A., C.P.S	Young.
Ή	oag William	Gloucester (Raymond Terrace).	Smithers G. H. F., C.P.S	Monaro.
71	aham J. B., P.M	Tenterfield.	Somerville James	Kiama.
$\mathbf{H}$	arris W. Carver	Argyle.	Thomas W. H., C.P.S	Eden (Broulee).
	••	Goulburn.	Thompson James H	The Upper Hunter (Cassilis)
E	ayes Richd. B., C.P.S	Eden.	Ward E. G. (Registrar-Gen'l.)	East Sydney.
	ooper W. H.	The Murray (Deniliquin).	,,,,,,,,,,,,,,,,,,,,,,,,,,,,,,,,,,,,,,,	
	acs C. S., C.P.S	Mudgee.	,,	
	nes Thomas	The Hunter.	Warner W. Badcock	Carcoar.
	eating John	Morpeth.	Willard James S.	Mudgee (Tambaroora).
	ermode Samuel	Tamworth (Nundle).	Wilshire F. R., P.M.	Camden (Berrima).
	ngsmill A. J., C.P.S.	Wollombi.	Wilchire T T C D C	
بد	ward Louis F CDC /		Wilshire J. T., C.P.S	The Upper Hunter (Scone).
_id	yard Louis F., C.P.S. (re-	Bourke.	Wickham George, C.P.S	Parramatta.
-	signed), succeeded by T.		Wotton W. J. E., C.P.S	Boorowa.
	Hbery	i.,	Yates Leopold, C.P.S	
٦0	ng William	Central Cumberland (Liverpool).	Young Michael B	Canterbury (Concord).

N.

Names of the Persons appointed Collectors of the Census in the various Districts and Sub-districts.

District or Sub-district.	Collectors.	Enumerators.	District or Sub-district.	Collectors.	Enumerators.
East Sydney	Wm. Finley Geo. G. Shaw. Wm. Frost. Geo. West. Thos. Webb. Alfred Brockstoyne. Alfred Clarke. Charles Manton. Harry S. Bolt. G. A. Hewitt. T. G. Skrine. Frank Bowerman. J. C. M'Callum. W. H. Taylor. Geo. Hoskins.	E. G. Ward, J.P., Registrar General.	South Sydney— continued.  West Sydney	Thos. Jesse. N. W. Montagu. Richard O'Brien. Chas. Elliott. Maurice O'Connor. Edward Holloway. Walter Pierce. Charles Wiseheart. C. S. Jones. J. E. Baylis. David Williams. Alfred Orchard.  James Coleman. William Talbot	E. G. Ward, J.P., Registrar General
South Sydney	James Pope. Walter Coar. Thomas Shone. J. G. Sankey. J. S. Hillier. J. G. Humphrey.  David Mason. Wm. P. M'Girr. Joseph T. Morris. Wm. Anderson. T. W. Willis. Geo. Staples	E. G. Ward, J.P., Registrar General.		William M'Curtayne. Cecil Peters. W. B. Clarke. Chas. Le Forest. John Brearly. Oliver H. Stokes. W. H. Tindell. Benjn. M'Dermott. Henry Fairfax. W. Mason. J. M. Webb. Henry Beed. John J. Frost	

District or Sub-district.	Collectors.	Enumerators.	District or Sub-district.	Collectors.	Enumerators.
West Sydney— contd.	J. C. Moylan. John Quinlan. Henry M. Dennes, M. J. Fuller. Wm. M'Aleer. John De B. Carr.		Argyle and Goulburn.	J. L. Henderson, R. J. Shirriff, W. Mackenzie, Thomas Brown, F. O. Henderson,	W. Carver Harris.
Balmain	Andrew Maguire. Llewellyn Williams. William Hopkins. John Manning. Andrew Bogle. Charles Stone. Alfred Jones. John Thomas Maxwell.	Wm. Parker, District Registrar.		E. A. Henderson. Henry Morphy. Thomas Russell. A. Phelps. John Strong. Archibald Styles. L. Hawkins. G. Martyr. B. A. Batty.	
The Glebe	F. W. Jackson. Wm. C. Farren. Robt. C. Laing. J. Hales. Henry Evans.	W. R. Cobbin, District Registrar.	Balranald	S. B. Henderson. Charles Ah Chung. Richard Brice Souther. Frederick Bullock. Thomas Robinson.	R. B. Mitchell, succeeded by J. C. Bowden.
Newtown	Robert Hannon. Thomas Hills. James Quinan. James Thornton, junr. Edward Coleman. James Conacher.	Harold E. Field.	Balranald (Hay)	W. Hamilton. G. Allison. W. Butterworth. H. E. Thompson. G. H. Radcliffe. J. Jordan.	L. W. A. Macarthur, C.P.S.
Paddington	H. M. Blanch.  Thomas Rooke.  James Robert Campbell.  William Barnett Smith.  William Henry St. Maur  Webb.	George Moss.		A. G. Begg. W. J. Donohue. M. Riley. J. Porter. H. Lowes. J. Dillon. B. Allison.	
Redfern	Montefiore Moses Moss. William Henry Monkhouse. Charles Moss.  E. G. Sayers. N. C. Berry. W. Grant. Arthur Squire.	Thomas Field.	Bathurst	John Honey.  M. M. M'Carthy. John Thompson. Henry Tuckwell. L. P. Fraley. J. W. Maish. William Beacham.	James Beuzeville, District Registrar.
	C. Manton. T. Casey. J. Daniels. S. Thornthwaite. S. Nettleton. J. Newsham. P. J. Shoppe. S. B. Edwards. Michael M'Dermott. F. Hearn.		The Bogan	Ernest W. Soane. Hubert Dulhunty. T. H. Purvis. W. C. Tibbits. F. C. Kyrrett. A. Kuyrett. J. C. Tibbits. Henry Tristin Beresford. J. Gillis.	G. R. Dulhanty.
St. Leonards	J. M'Neigh.  William Alexander Stack. Henry J. Daniels. B. Henry d'Avigdor. Augustus Henry Murray.	Thomas Moser.		James Facir. W. G. Thompson. D. A. Gillis. Jas. Gillis. Foster E. W. Ward. — Blanchford.	
Canterbury (Concord).	Frank Thornthwaite. James Allison. James Kevin. William Charles Grosvener. Thomas William Gibbs. Frederick Dundas.	Michael B. Young, District Registrar.		John Walsh. George Couch. Benjn. Morgan. David Stuart. Resolute Bell Gibbons. Charles Wildarsh. William Wotton.	W. J. E. Wotton, C.P.S.
Canterbury (St. George).	Thomas Tompson. Wm. J. Hamill. Darcy Leigh.	George Matthews.		Alex. M. Campbell. A. Campbell. Frank Wildash. James Rose.	
Hume.	George S. Dulley. John Mackenzie. David Crabb. James Day.	J. C. W. Crommelin.		John Gardiner. Joseph Martin. Henry Hall. Patrick Magennis.	
	George Day. Murdoch M Donald. James Ringwood. Richard Zouch. George Lipsett. Charles W. Conley. Samuel S. C. V. North.			Edward Ward. Alfred Eccles. Alfred Shaw. William Byron. Thomas Donohoe. Adolph Warfell. Thomas Woods.	Louis F. Layard, succeeded by T. Ilbery.
	William R. Conley. Henry F. St. John Scurr. Armour A. Boyle. Charles Easterly. Joseph Martin. Alfred J. Martin. George Piggin.			John E. Rex. Patrick J. Galwa John W. Bunn. William A. Kershaw Thomas J. Aldcorn.	W. F. Robertson, C.P.S,

# CENSUS OF NEW SOUTH WALES, 1881—APPENDICES.

District or Sub-district.	Collectors.	Enumerators.	District or Sub-district.	Collectors.	Enumerators.
Braidwood—cont.	Thomas Atkinson. John Wallace. William A. M. Dorogh. John G. Merest.	<del>-</del> .	Eden (Bega)	Samuel Brown. John Alfred Davis. Patrick Mooney. William Thomas Rumney.	John Davis, C.P.S.
Camden	Thomas Ah Lee. Thomas Lee Chin.  Ernest Lowe.	John B. Martin, C.P.S.		William Davis. Alfred Black. Clement John Walsh Styles. John Sharp.	· 
Camden (Camp-	David Nott. Charles Cross. Charles Ernest Matthews.	Hubert Dillon,	Eden (Broulee)	John Thomas Hobbes. John Thomas Hobbes, junr. John Shothie. George Boot.	W. H. Thomas, C.P.S.
belltown).	Thomas Wilshire Elliot. Thomas Jenner Winton.	C.P.S. F. R. Wilshire,		Henry William Barlow. John Buckley. Alfred Ling.	
Camden (Berrima)	Richard Waddy Cordeaux. David Moffit. Joseph Wallace. Charles Salter Payne.	P.M.	Forbes	Bernard Joseph Buckley. Michael Bell. John Woodliffe Girdham. W. S. Hudson.	W. C. Edwards, succeeded by
	Charles John Nicholson. Edward Hamilton Badgery. Julius Ruben. Henry Morrice.			Thomas Harper. Louis Albrecht. C. S. Jackson. L. R. H. G. Lane.	W. H. Perry.
Camden (Picton)	Brisbane Challis Wilshire. William B. Bell.	W. R. Antill.	Glen Innes	C. H. Battye. John Martin. Donald Macdonald.	W. J. Martin, C.P.S.
· ·	William A. Campbell. William B. Campbell. Charles Thompson.			Richard Coulston. F. A. Rossiter. J. P. Stuart.	
Carcoar	William Henry Madew. Joseph Walker West. John William Fox. Edwin Cock.	W. Badcock War- ner.	·	W. F. Poole. P. Power. G. S. Peel. John Potter. Andrew Heydon.	·
	Robert Pollock M'Kelly. Stephney Alured Clarke. Alexander Ewin. James Stammers. Frederick William M'Fadden			James Burn. John M'Innes. Edward Sargeant. Sam. Hong.	·
Carcoar (Cowra)	John Thomas West. Joseph Ebenezer Taylor. John Chapman.	W. B. Simpson.	Gloucester (Bul- lah Delah).	James Hook. Charles Dee. Thomas Laman, junr. John Donaldson.	E. L. Rowling.
	Harry Mawby. Edward Fitzgerald.			Edward Charles Nicholls. Thomas Nicholls. William Alma Smith. Phillip Isaac Longworthy.	
The Clarence	Donaldson Kinnear. James Madgwick.	Saml. M'Naughton.	A1		
	Alexander Campbell. C. N. Child. Neil M'Innis. George Jones.		Gloucester (Raymond Terrace).	George Gale Street. John Cherrie. Robert M'Kenzie.	William Gloag.
Central Cumber-	William James Peek. James Knox.	Wm. Long.	Grafton	Thomas Bowden. Thomas Dellow. Michael Tierney. Roderick Marcus M'Donald.	William Clarke, C.P.S.
land (Liverpool).	Francis Atkin Kenyon John Wilson. Clarence Browne. Ernest Logan.			Frederick Clifford. John Hill. William Alexander Irwin. Duncan Weir Munro.	
	James Doyle Browne. Henry Wheeler. Saul Solomon. Julius Madsen.	,	,	Thomas Martin. Albert Goodyear. George Kelly.	
Centra Cumber- land (Ryde).	Robert Vining Gale. Henry Sims. William Spinway. Philip R. Young. James Gordon.	Geo. M. Pope, C.P.S.	Grenfell	William Henry Hazelton. Thomas Macfarland. Terence Macfarland. William Maloney. Thomas Gollan. Jeffrey M. Dodd.	George G. Brodie C.P.S.
	Patrick Hayes. William Coulter.			Robert E. Logan. David Reid. John Ronald.	
Durham (Clarence Town).	Frederick John Newman. Robert A. Mailer. John Clode.	A. Newman.	Gundagai	Richard Henry Goodridge.  William Joseph Crowe. John Isaac. David Winton.	Archibald S. Smith
Durham Dungog)	John E. Robertson, Thomas Hanna, W. A. Smith.	C. G. Smith, C.P.S.		Frank Norton. Edward Green Adams.	
Durham (Paterson).	Thomas Irwin.  Moses Smith. James Oldfields. Herbert Doust.	B. Newbury.	Gunnedah	John Day. George Humphries. James Rixon. John O'Rourke. C. Prentice. James F. Williams.	T. K. Abbott, C.P.S.
Eden	Arthur Clarke. Tyrone White. Samuel Martin	Richard B. Hayes, C.P.S.		James F. Williams. Christopher Geddes. O. Bennett. F. Rixon.	

# N-continued.

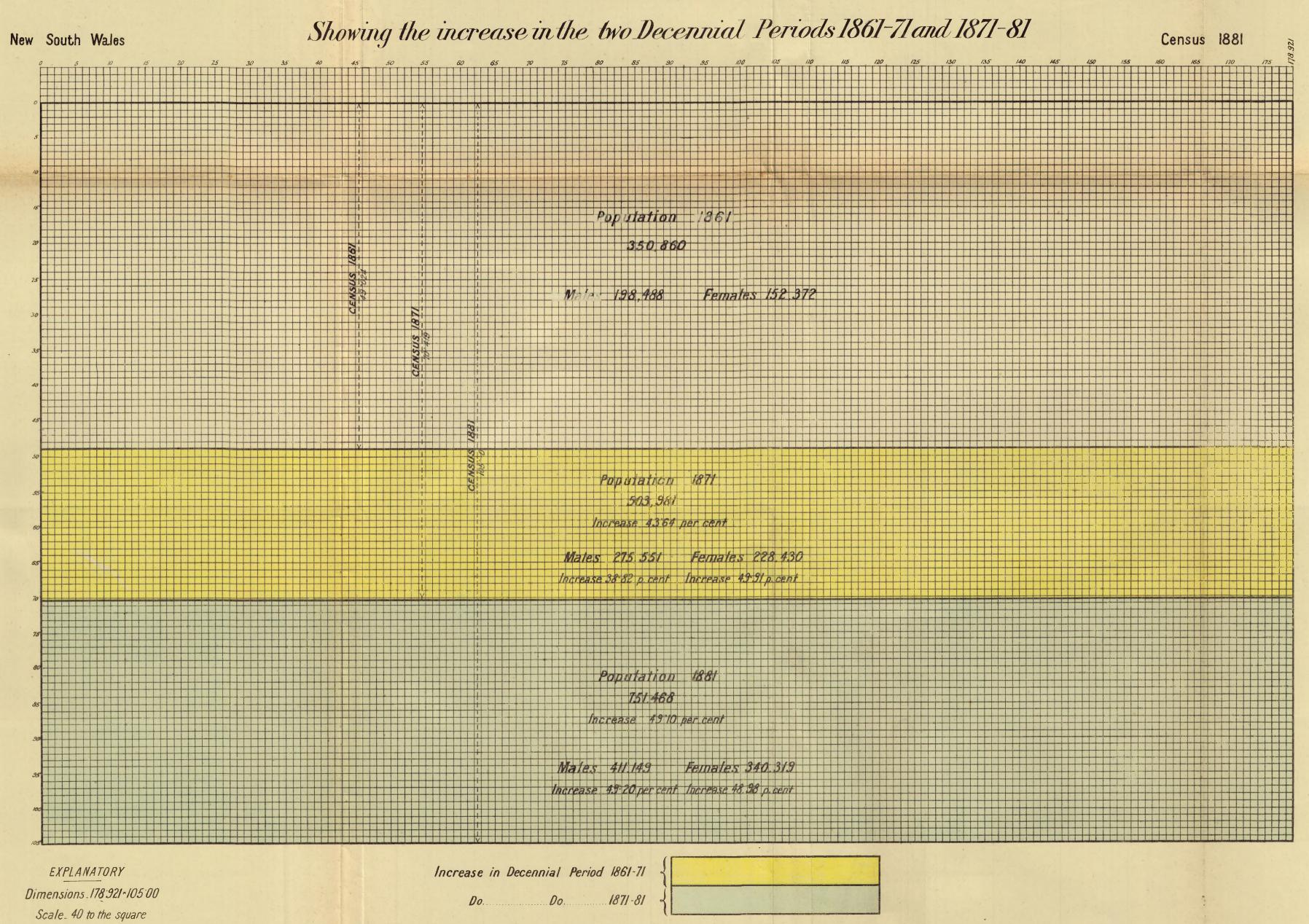
District or Sub-District.	Collectors.	Enumerators.	District or Sub-District.	Collectors.	Enumerators.
The Gwydir	Robert Balfour Munro. George Oliver Shaw. E. A. Traynor. R. M. Morey. Charles S. Mills. A. W. Mallon.	F. C. Macarthur, C.P.S.	Kiama	F. S. Hall. J. R. Somerville. W. Black. J. M. Somerville. A. A. Somerville.	James Somerville.
Hartley	H. Gainey. Joseph Cameron.  Patrick Finn. James Wilson. Wm. P. Macdermott, jun. Alaric Anderson. Maurice Lynch. Hassan Mylecharane. R. L. Icely Rowling. Henry Mortlock.	W. P. Macdermott, District Registrar.	The Macleay	John M'Maugh. Adolphus Brompton Cheers. William Robertson. Hugh M'Maugh. William Grey Ducat. James Stewart Ducat. George Henry Chapman. William M'Lean, jun. William M'Lean, sen. Charles Maunsell.	John B. Casey, C.P.S.
The Hastings and Manning.	William Robert M'Coy. Joseph Fitzgerald. George Ocles. David John Lobban. John Allan.	J. Albert Creagh, C.P.S.	·	George Henderson. Lauchlin Francis M'Dougall. Aaron Crossman. Thos. Wills. Henry C. Wilson.	
	John Hill.  Henry Wynter Flett. George Murdoch. John F. Hall. Joseph Fagan. James Lyon. John Doyle. James Johnston.		East Macquarie (Bathurst)	James Wright. T. A. Cummings. John M'Kinnon. Matthew Murray. W. C. Knight. G. F. Pickering. J. B. Kien. Ah Kick.	James Beuzeville, District Registrar.
The Hawkesbury.	Thomas Anderson. William Bell. James Wm. Cobcroft. Edward Day. John Dunstan. Stephen John Dunstan. Dominie Gerald Gallagher.	W. H. H. Becke, C.P.S.	East Macquarie (Sofala)	James Fitzherbert M'Williams. E. Peter M'Kinnon. Hamilton J. Ray. John Bond. Andrew Halpin. Ah Gee.	W. O. Newbury, Assistant District Registrar.
	John Holden, jun. William Thomas Price. James Thomas Rowthorn. John Thomas Smith. Matthew Adam Walker.		West Macquarie	George Saville. John Stanley. J. H. Berney. Robert Williams. Albert Perdue Loden.	James Beuzeville, District Registrar.
The Hunter	Thomas Jones. Melville W. Hungerford. Patrick Fleming. George Peck.	Thomas Jones.	East Maitland	Robert Knott. Herbert Hamilton Oakes. John Hogan. William Payn Lewis.	C. Delohery, C.P.S.
The Upper Hunter (Murrurundi.)	George Frederick Inder. Beinard Haydon. Thomas Abbott. Thomas Goodyear. Thomas H. Kendall.	G. R. Evans, C.P.S.	West Maitland	Charles Atkinson William B. Barnes. Daniel Charles Carter.  James Knight Osborne	C. Delohery, C.P.S.
The Upper Hunter (Cassilis.)	William Miller. John Miller. Edward Joseph Collier. Meredith Parkes. Edward Scully, Thomas Marks.	Jas. H. Thompson.	Molong	William Arthur Hughes, Ernest Leslie Maitland.  Frederick Shield.  William Campbell Mockett. Lewis Jewell.	C. H. Evans.
The Upper Hunter (Scone.)	Thomas Moody James Coady. James Barling. James Dodds. Frederick William Morriss. Charles Hobart Cox. Henry S. Hawkins.	J. T. Wilshire, C.P.S.		Peter Grimley. John Benson. Joseph Jeffries Morris. Frederick Hembrough. Frederick Morris. Henry Winfred Coomber.	
	Walter Alexander M'Dougall James T. Arndell, Richard John Dawes.		Monaro	Ezra Paul Margoschis. John Ignatius O'Brien. Patrick Dillon. Thomas Scott.	G. H. F. Smithers, C.P.S.
Illawarra	Henry Thomas Hicks. William Fry. Henry Stumbles. Michael Shannon. Thomas Francis Lindsay. George Brown. William Osborne.	Chas F. Smith.		Felix Parkinson White. George Younge Mould. Samuel Mackay. Arthur Cadogan Llewellyn. Charles Hudson. Robert Birch. Edward Frederick Drimth. Henry Charles Merritt.	
Inverell	Thomas Borthwick. William White. Alexander Kerr. Eugene Cunningham. John Nicholls. Festus John Farnswörth Jemmy Ah Lee	W. C. Cardew, C.P S.	<b>R</b> .	Andrew Sturgeon. Henry Niblock. Joseph Matthews Gleeson William Edward Kyte. Alfred Edward Jerome Given Charles George Kite. John Edward Wright.	

### N-continued.

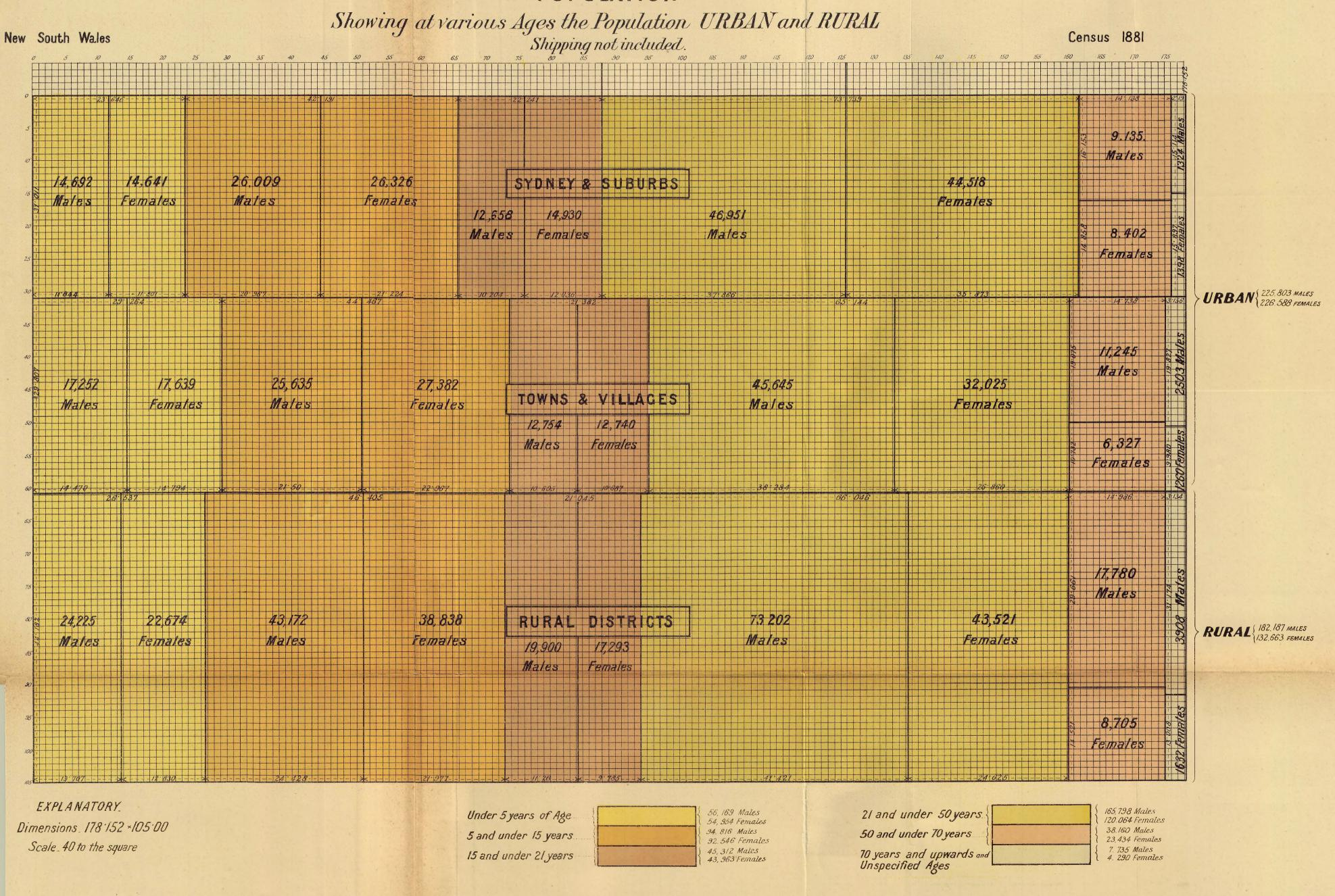
District or Sub-District.	Collectors.	Enumerators.	District or Sub-district.	Collectors.	Enumerators.
Morpeth	Thomas O'Dell. Henry Sparks. William Keating. Henry Shipton Carpenter. Frederick Stuart. John Myles Jones.	John Keating.	The Namoi Walgett),	John Hoath, James Reid Millar, Alfred David Millar, John M'Namara, W. H. Barnett, Keith E. C. Hallowes, John Brown,	J. S. Miller.
Mudgee	Ebenezer Lovejoy. Henry E. A. Wells. William Grant.	F. S. Isaacs, C.P.S.		Angus M'Innes. Charles Edward Millar. George Blake.	
•	George J. Carter. George Walker. Horatio Thurston, Joseph H. Cox. T. H. Price. A. G. Taylor. John Barry.		The Nepean	John Price. George Henry Dempsey. John Ryan. Robert Stuart. William Neale. Alfred Collets. James T. York,	John K. Cleeve, C.P.S.
•	Stephen E. Tuckerman. Ah Cooey.		Newcastle	Richard Hudson. Thomas W. Hogue.	John Burrowes.
Mudgee (Rylstone).	Joseph Taylor. Charles A. Tailby. John Lloyd. John M'Alister.	W. W. Armstrong, C.P.S.		William Tribe. Walter S. Collins. Frank L. Burrowes. Charles T. Cooke. Andrew Hogg.	
Mudgee (Tam- baroora)	William Cullen. John Renshall. William Willard. Thomas Paten.	Jas. H. Willard.	Now Fueloud	George White. Thomas Burrage. Charles T. Grant.	
The Murray (Deniliquin).	Henry Willard. Tong Gee. Ah Too.  Benjamin Lister. Neil M Kenzie. Thomas Broughton Carne,	W. H. Hooper.	New England	John B. Fitzgerald. A. J. Cavanagh. G. A. Buckland. William Taggart. Robert Perrott. Osgood H. Carter. A. M Donald.	Edward Marriott, C.P.S.
	jun. Andrew Kobertson. Erasmus Robert Wren. Henry William M'Culloch.			Edward Brazier. Fred. M. C. Forster. Charles W. Perry. David Turner Pearson. Mervyn Crawford. Saml. Farrell, jun.	
The Murray (Moama).	Fyfe Duff Watt. George Howe. William M'Connell. Charles Hunt. Thomas Thompson. James Laing, jun. Thomas Brown. Joseph Rogerson. Patrick Keily.	L. S. Donaldson, C.P.S.		Saml. Watts. W. M. Stevenson. William Doran. William Dawson. T. Danvers Leece. J. M. Hill. E. G. Clerk. John Toole. Ah Lin.	
The Murrum-	W. Stinson.	Ed. Rouse.	Northumberland.	Richard Hickey. David Watson.	Thomas Alnwick.
bidgee.	J. W. Roach. John C. Macalister. J. Mackay. C. Rich. F. Lintott.			Samuel Greenland. Mathew Thornton. Edward Robinson. George Anderson. Daniel Reece.	
	Morphy. C. H. Daniels. G. Donoghoe. D. Fergusson. Wm. Larkin. A. Napthali. J. Crook.			Joseph Dobinson. Thomas Leonard. Francis Craig. Henry Hurman. John Bedford. William Thornton.	
	J. Angel. J. Manton.		Orange	Robert Thornton,  W. R. Davies. John Muddleton. Arthur H. Lack.	Wm. T. Evans, C.P.S.
	John Gordon. J. Wilson. G. Brooks. Simon San Ling. Sam Tung.			Thomas Faram. Michael Ryan. Harley G. Evans. Henry Pembert. Edward Lakeman.	
The Namo (Coonabarabran)	Grace Civing. Kenneth Murchison. James M'Neale. James Kirkpatrick.	Fred. W. Edwards, P.M.		Thomas Deighton. Thomas Singleton. William J. Hosie. Henry Watson. John M. Patterson.	
The Namoi /Narrabri).	Wilfred Wilmott.  John J. Craig. William J. Coleman. Thomas Carr. Denis Roche.	Chas. E. Smith, P.M.		Wm. May. John Nicholls. Richard Spencer. James Bothick. John Conybeer. H. H. Chippendale.	
	William J. Foxe. George H. Thorley.	,		Raymond Evans. Charley Ah Ting.	

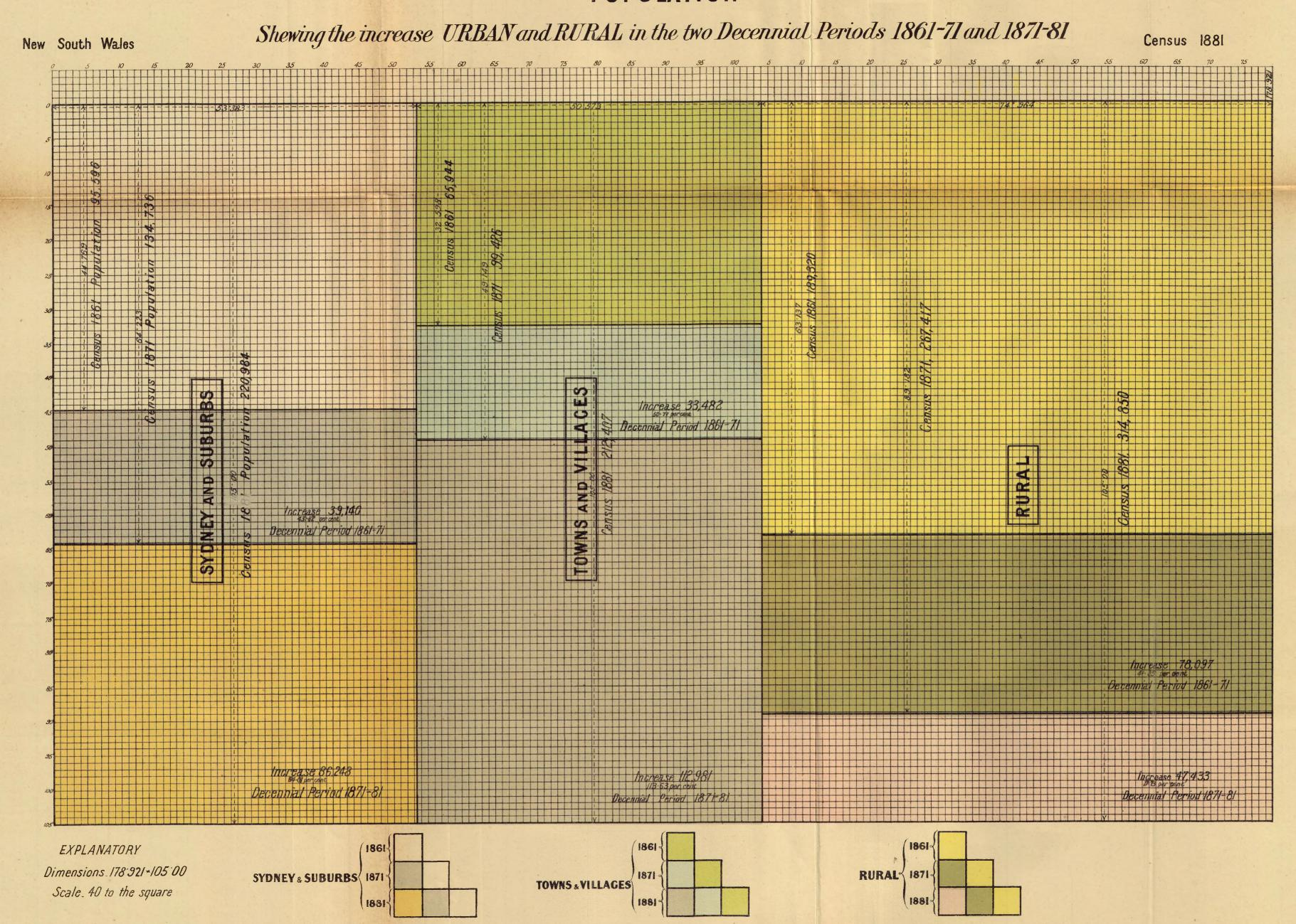
District or Sub-district.	Collectors.	Enumerators.	District or Sub-district,	Collectors.	Enumerators.
Parramatta	Frederick M. Overton. Arthur H. Hayes. Thomas A. Fergusson. Alfred G. Golledge.	George Wickham, C.P.S.	Tenterfield— continued.	William Henry Fisher. Marcus Dulhunty. Thomas Kemp. John Tyrrell.	
Patrick's Plains	Richard Dawes. Arthur Caswell Robinson. Joseph Alexander Key. Harry Pinchin. George Alexander Baker. John Henry Alcorn. William Blackburn.	E. J. Robinson.	Tumut	Ebenezer Erskine Ruther- ford. Edward O. Mara. William Edward Wilkinson. John Ah Youk. Ah Ti.	Wm. Bridle, J.P.
	Frederick James Robinson. William Wells Robinson.		Wellington	Matthew J. Ryan. John Trafford. Wm. Madden.	F. Marsh, C.P.S.
Queanbeyan	Alfred Dulhunty. Pemberton Campbell Palmer George Dudley. Michael Reilly. Walter Dyce. Joseph Henry Hickman.	F. B. Russell, P.M.	•	Leo N. Hyeronimus. Christopher W. Chiplin. John W. H. Chiplin. Robert A. Stace. Thomas H. Wilton.	`-
The Richmond	Percy Clifford Hodgkinson. William Bradshaw Smith. Henry Edmund Palmer. John Ford.		Wentworth	Albert Bateer. Montagu Henry Herbert. Archibald C. Lockhart. Charles William Porter. Donald Ross.	W. L. Richardson, P.M.
	Alexander M'Cracken. Michael H. Fitzhenry. Thomas Borton.	M. M. Campbell, C.P.S.		James Bolton. William Thornton Read.	- 1
	Alexander S. Meares. William Hart. Wallen Thomas Hobbs. Thomas C. Bagot		Wentworth (Menindie.)	Edward Druman. James B. Cameron. Charles Marshall. Edward Toon. Charles Maiden,	. Mackenzie.
The Richmond (Tweed River.)	Fritz Johnson. James Rowland. John J. M. Marks. Walter A. Black.	Joshua Bray, P.M.	Wollombi	J. M'Kinnon.  — Thomson.  Thomas C. Batley, jun.	A. J. Kingsmill.
Shoalhaven	Henry Matthews Taylor. Robert T. Thorburn. Thomas Irvine. Christopher Murray. John Hewitt. Bernard Brown. Isaac Thorburn.	Wm. Lovegrove, C.P.S.		William Dudley Nunn. Charles C. Fagan. John Worley. Alfred Elliott. Edwin Hinchliffe. Thomas J. Townsend. Moses Jones.	
	George Underwood Alley. William Bryce. Christopher Henry Green- wood. John Jewell Rutter.		Yass Plains	John Harper, J. Grogan. Richard Sheriff. Thomas Walsh, R. L. Hall. Charles Jenkips.	Leopold Yates, C.P.S.
Tamworth	Ralph Bamford. Hanley Bennett. Stephen Veness. John L. Proctor.	John M'Donald, C.P.S.	Young	Oliver Poplin, John Bailding, Joseph Powell.	H. A. Smith, C.P.
	James Dwyer. Robert Stanton. Thomas Weatherall. Daniel Edward Veness.			Richard Eastley. S. J. Space. Alfred T. Colles. Herbert C. Croaker.	
Tamworth (Nundle)	H. Ladbury. John Kermode. James Hyde.	Samuel Kerm! le.		J. T. Graham. Patrick Martin. James Drum, John Dean. Robert William Chamberlain Thomas Dean.	
	Sang Suey Lowing.  David G. Smith.  Patrick Curran.  Edward C. Bathurst.  John Toobey.	J. B. Graham, P.M.	, , , , , , , , , , , , , , , , , , , ,	Conrad Shumph. Joseph Jacobs. Charles Sim W. G. C. Ryves. John B. Ranfer. William Sang Choi.	-

### POPULATION

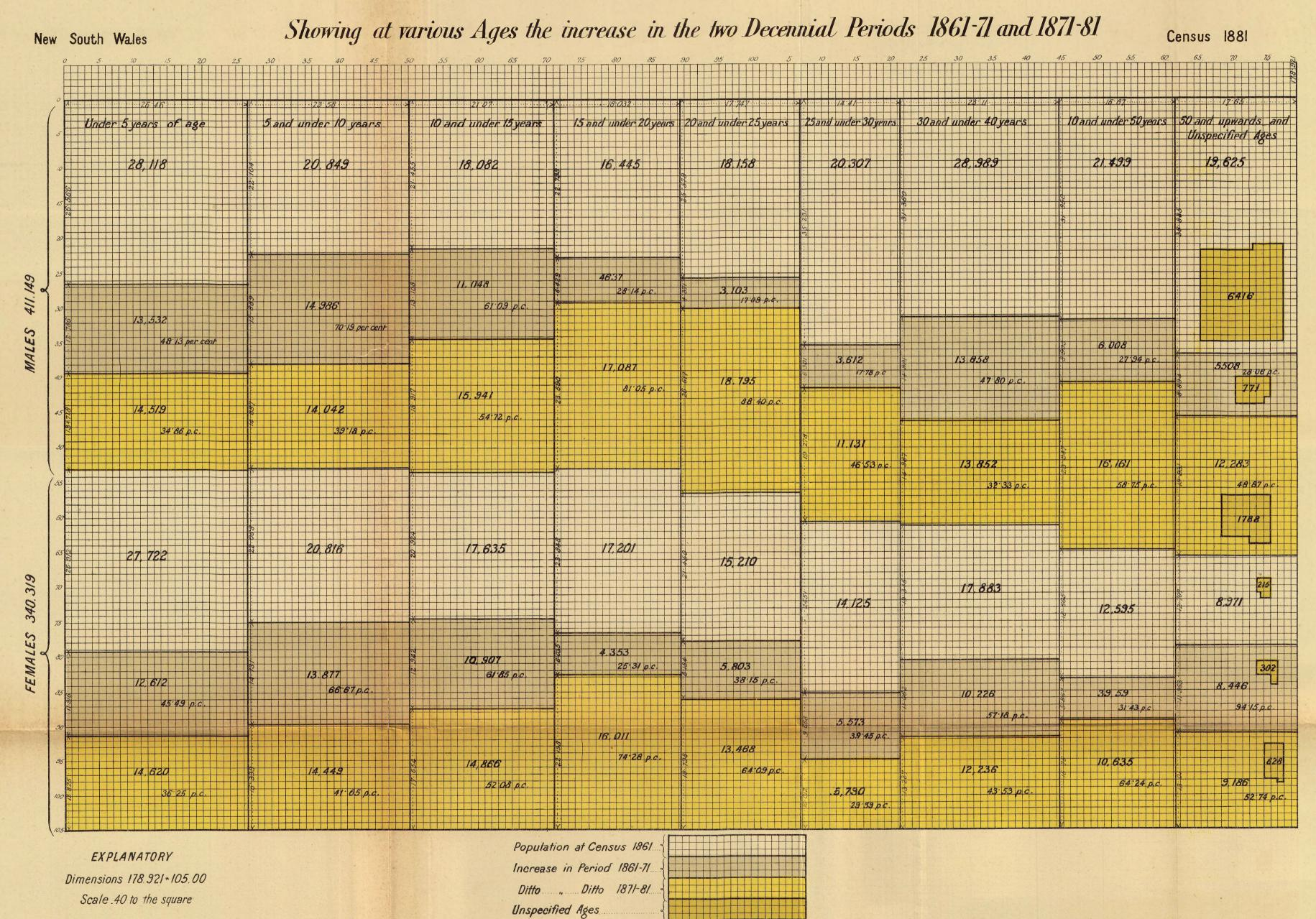


### POPULATION

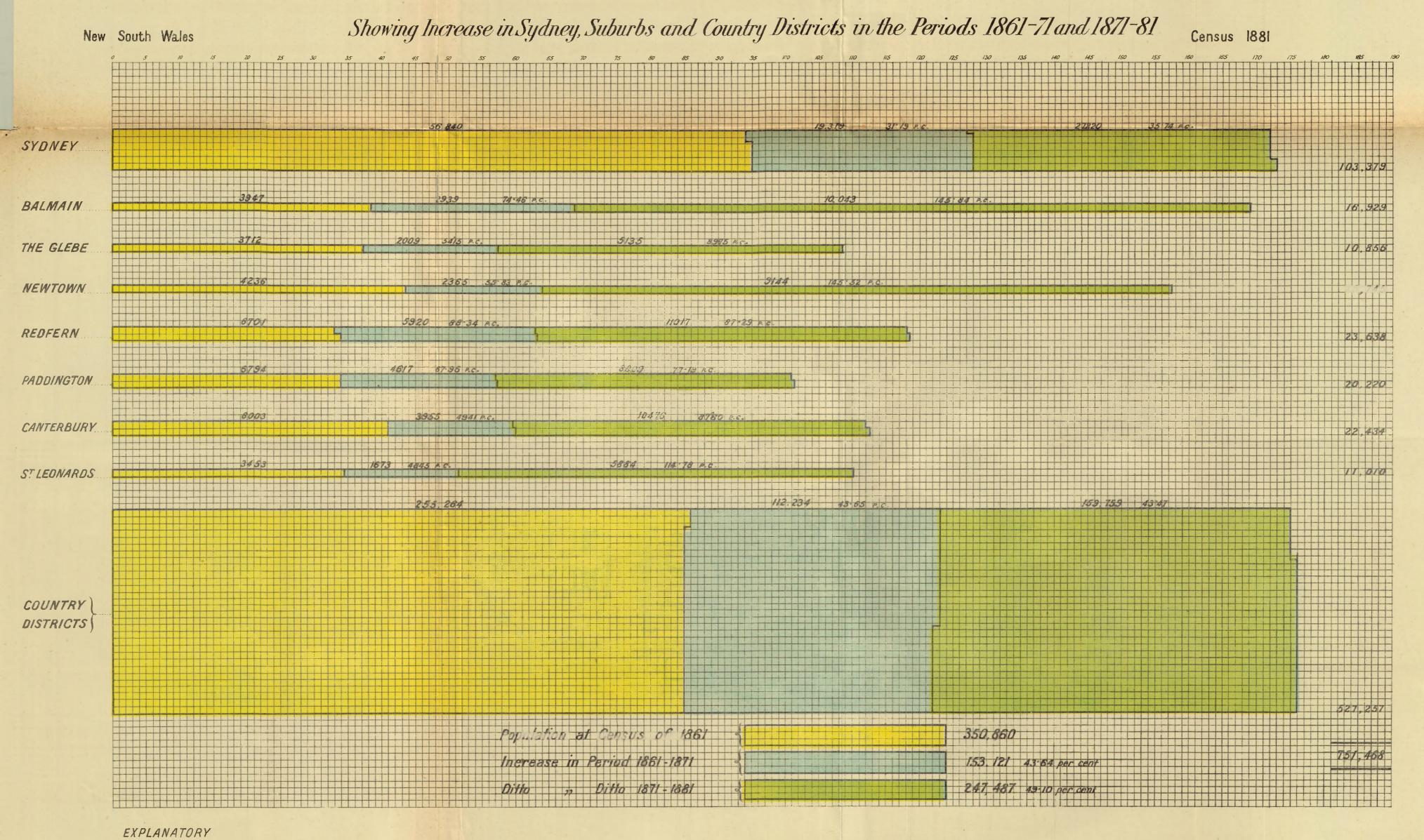




Nº 4
POPULATION

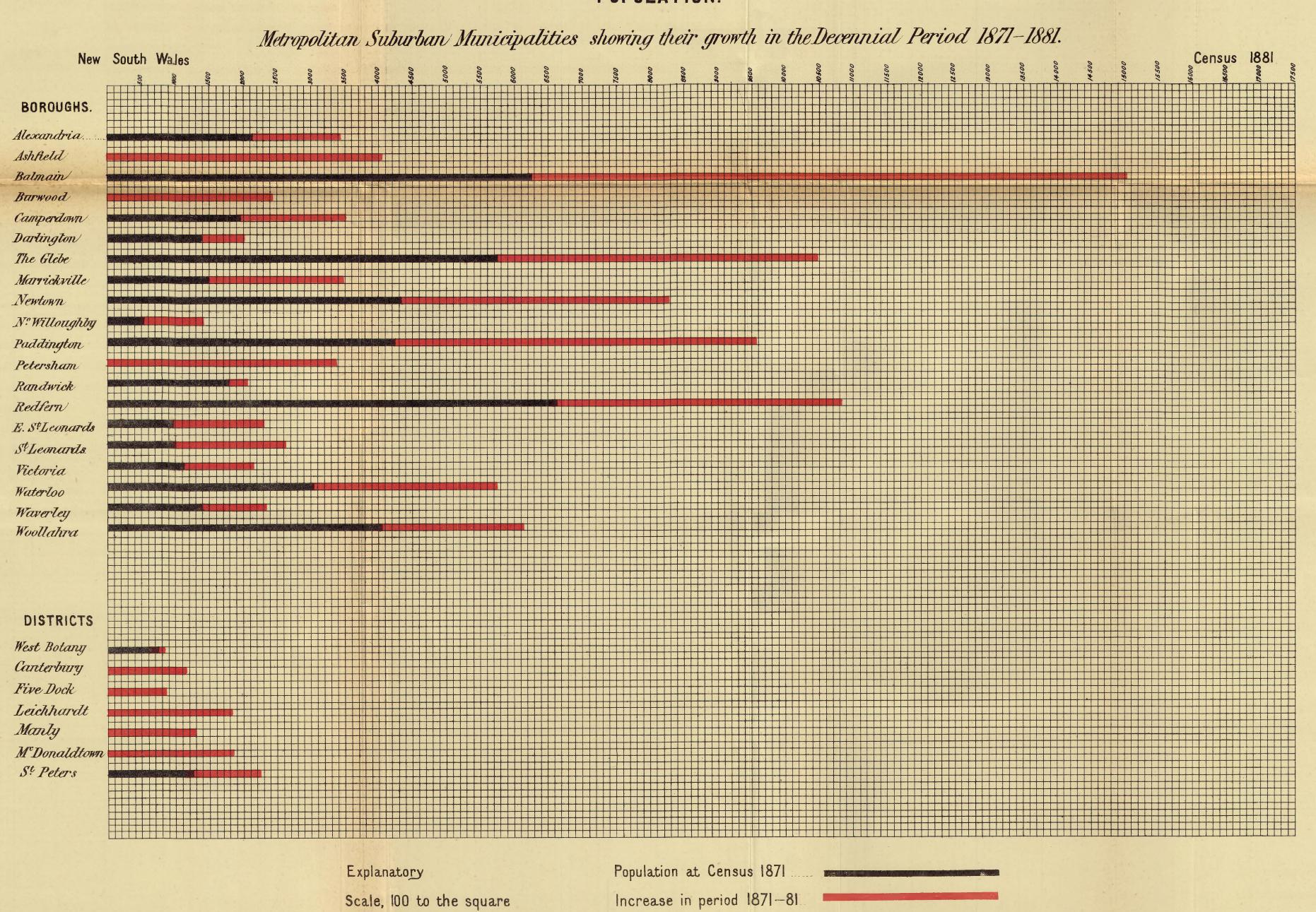


Nº 5
POPULATION



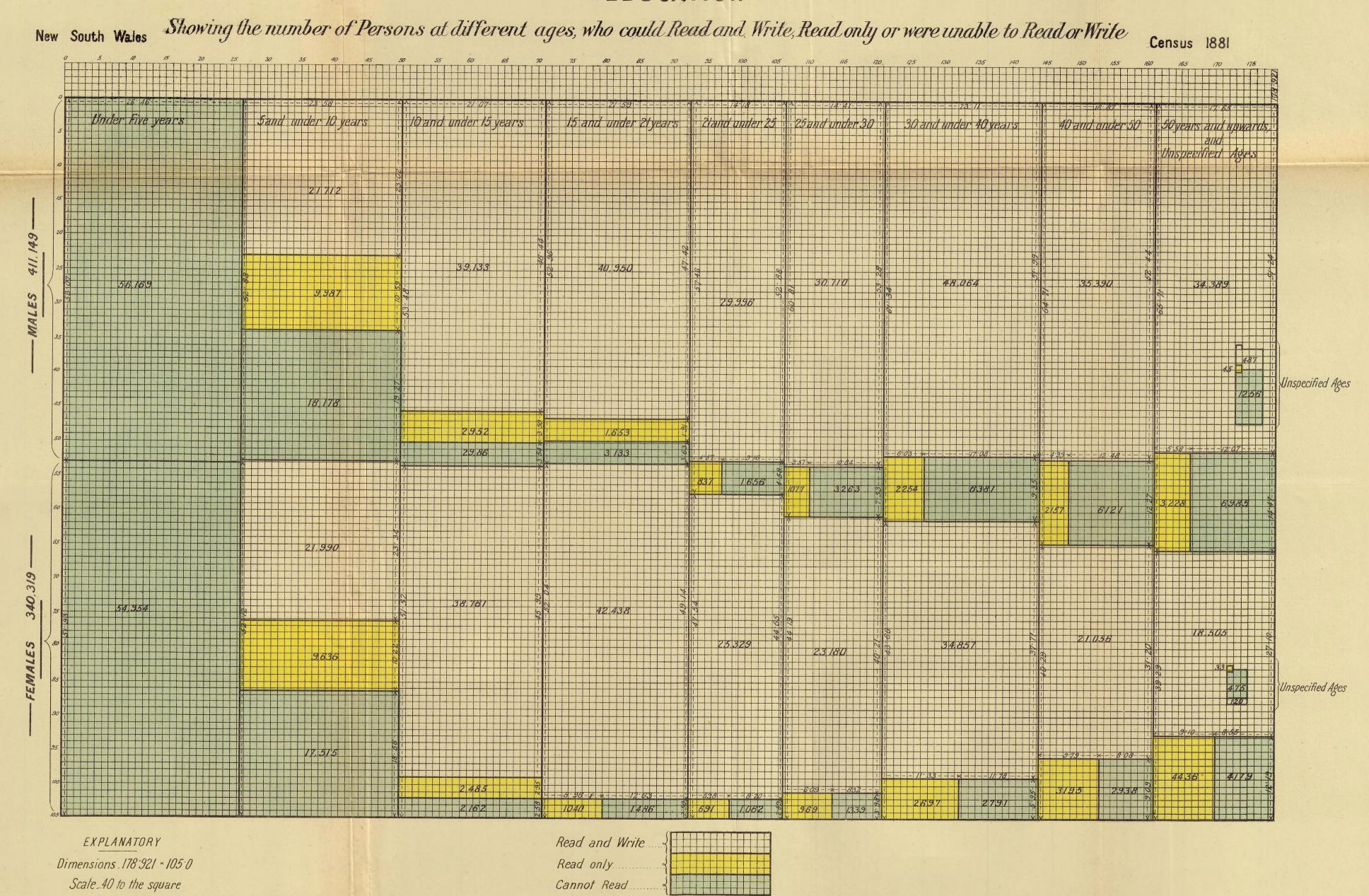
Scale . 100 to the Square

Nº 6
POPULATION.





# EDUCATION




Nº 9

### **EDUCATION**

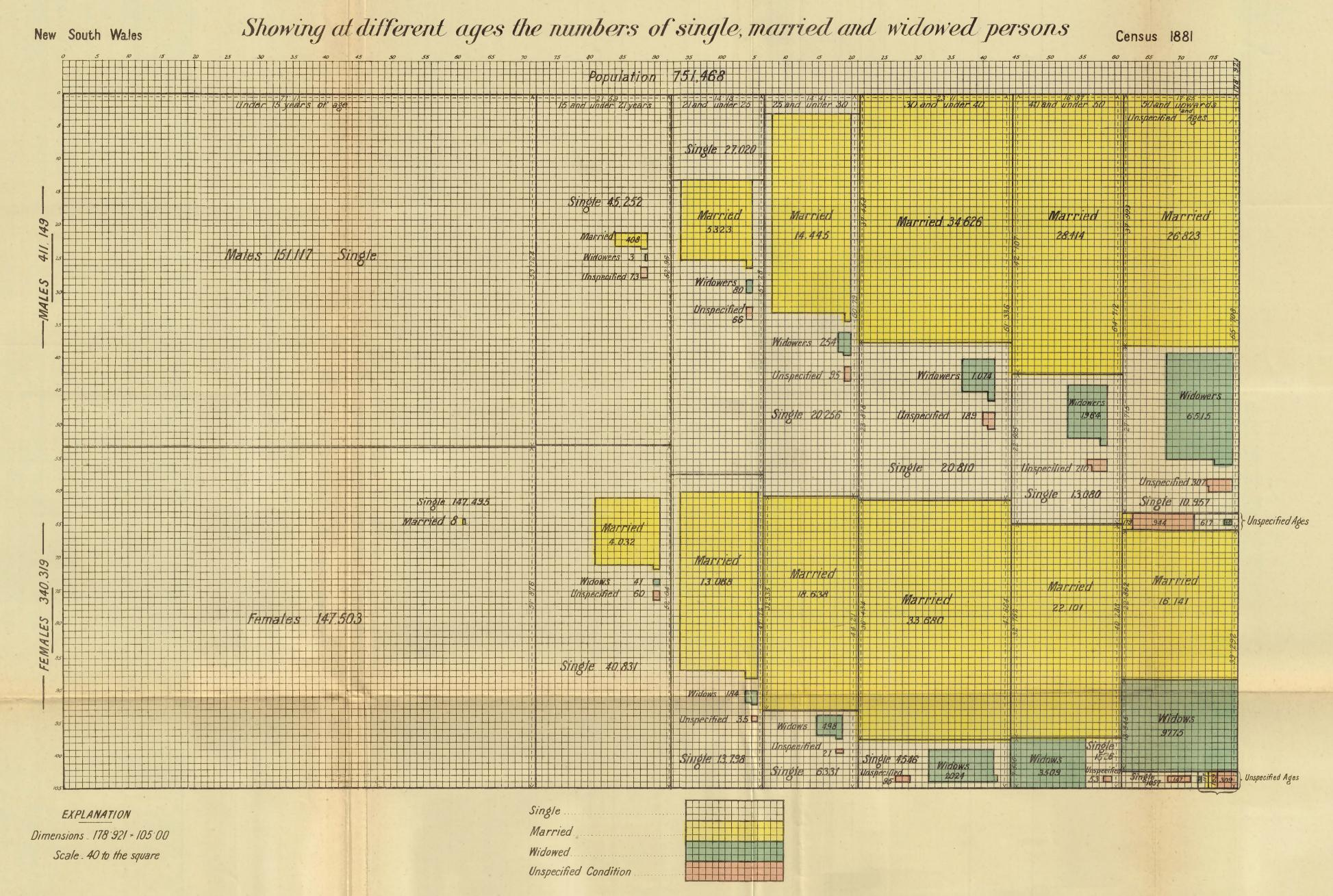
Showing the number of Persons who could Read and Write, Read only or were unable to Read or Write in 1871, and the Increase or Decrease in the Decennial Period 1871-81

New South Wales

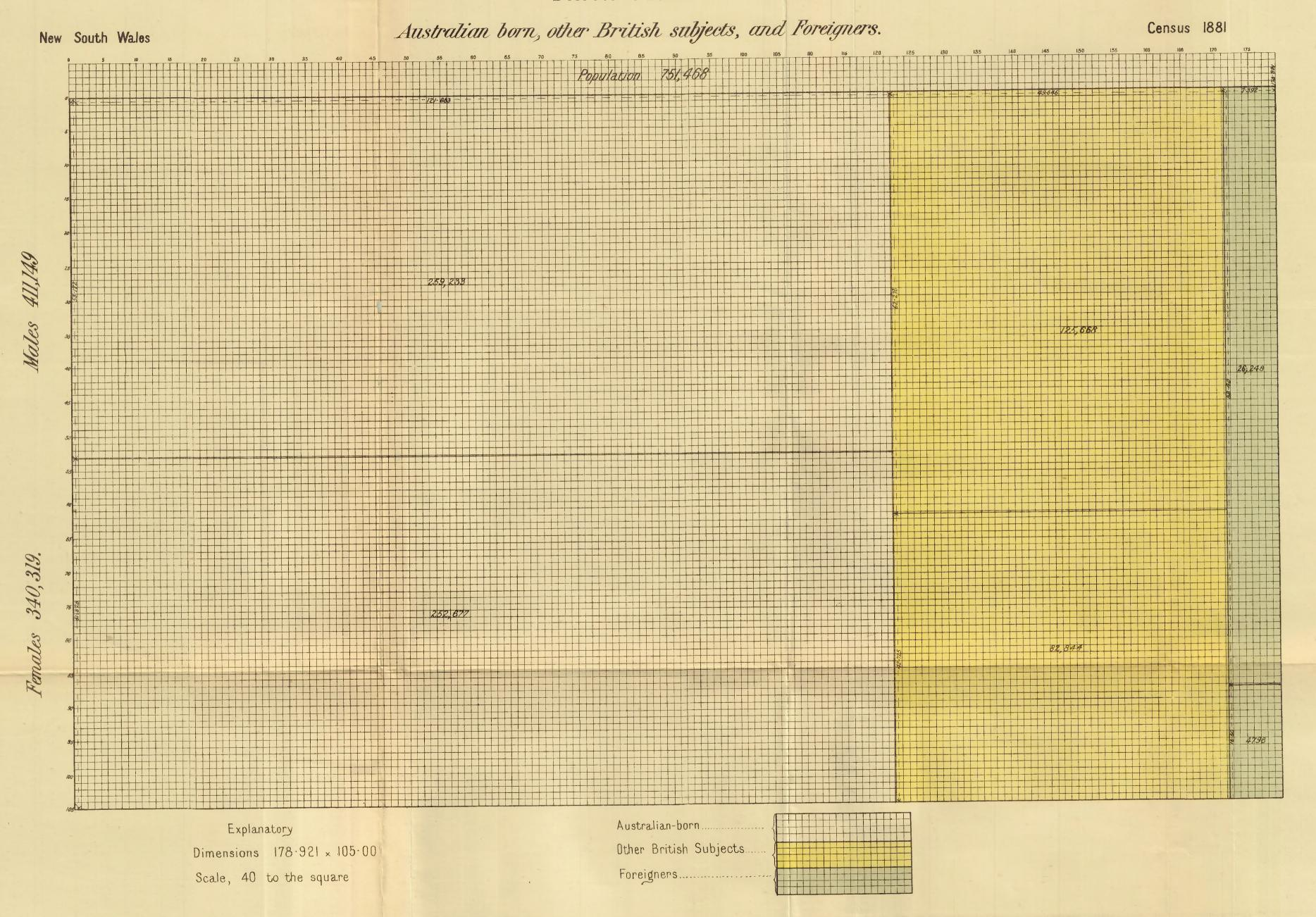
Census 1881



Nº 10 SOCIAL CONDITION



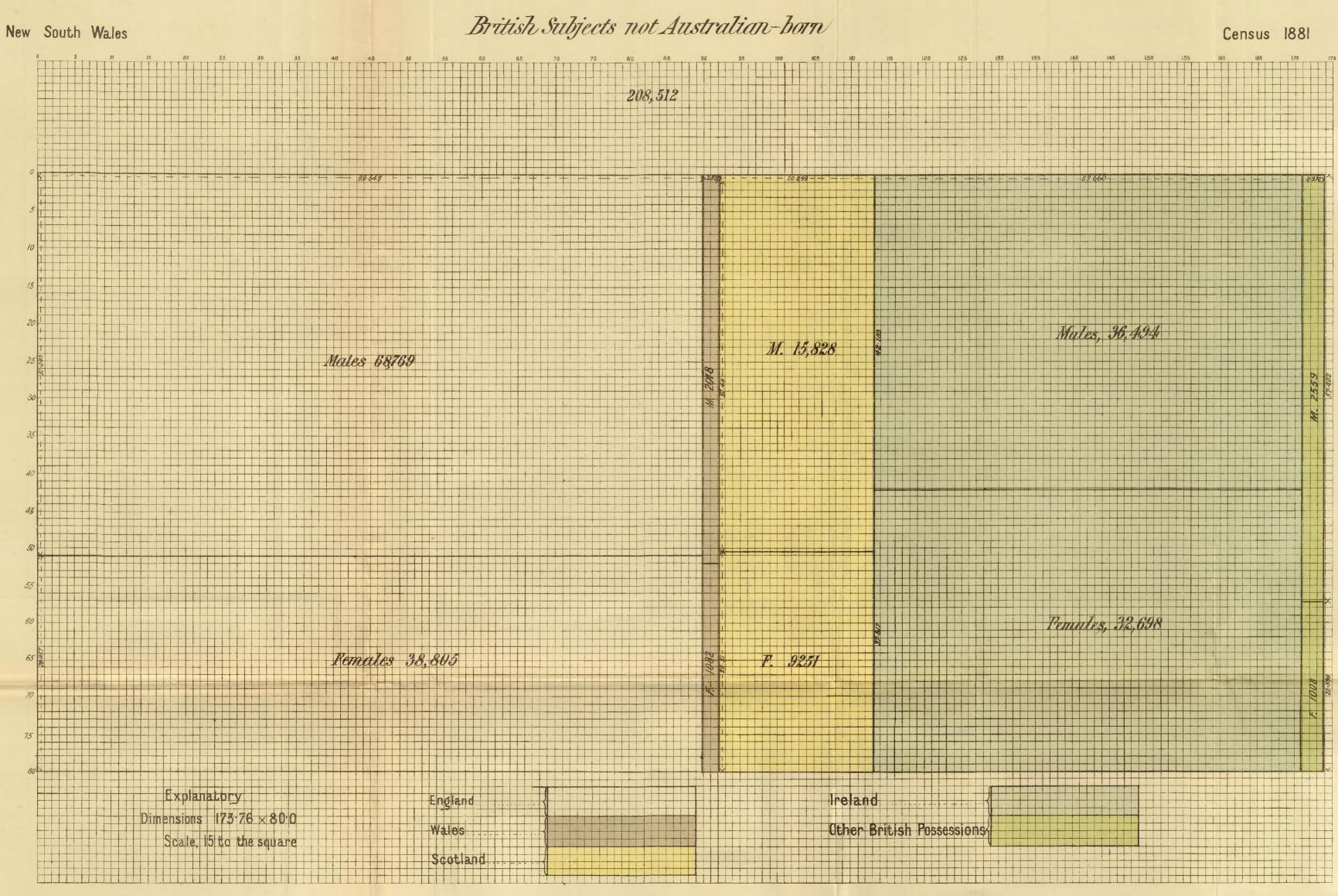
# BIRTH PLACES

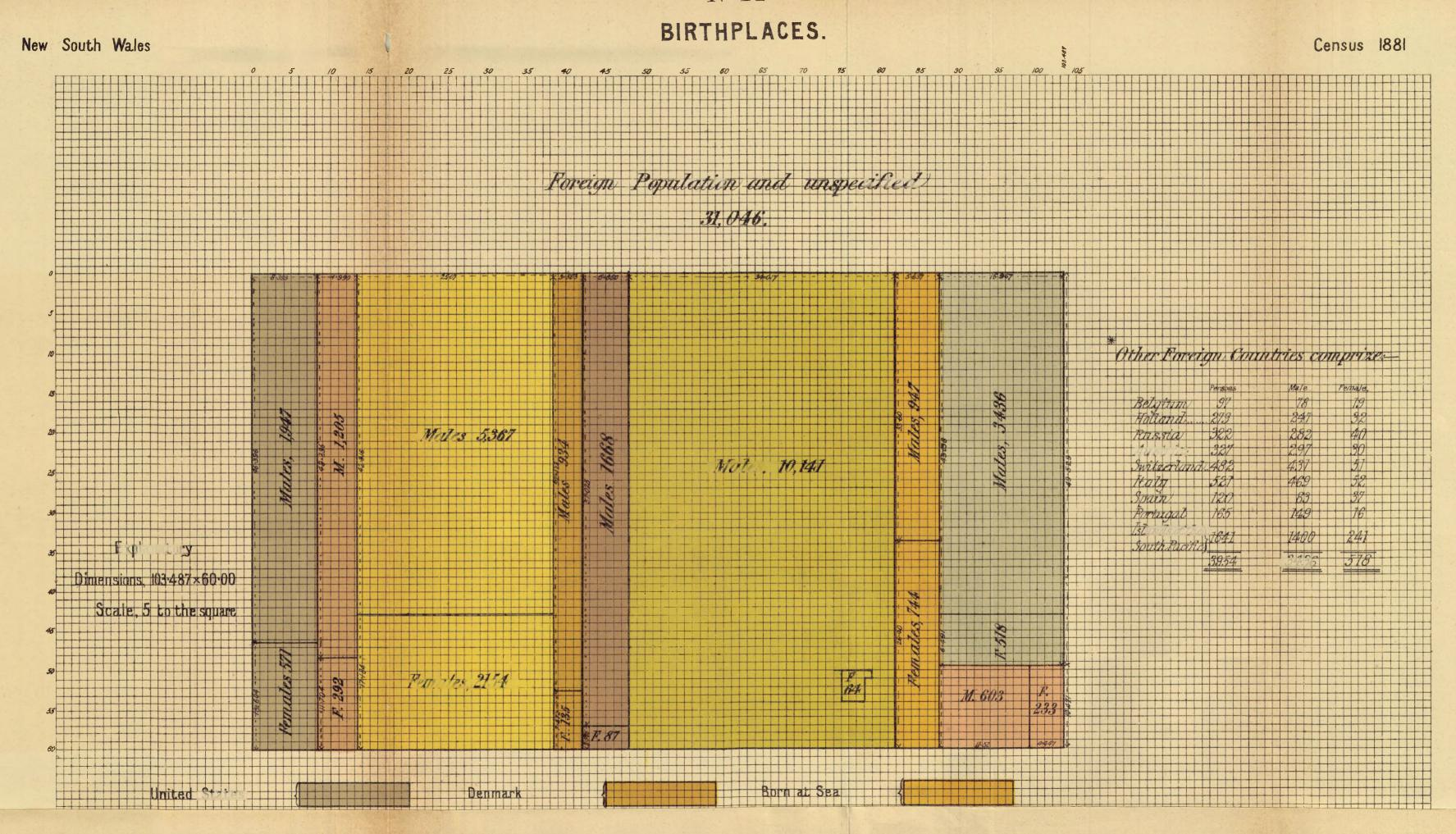


Nº 12
BIRTHPLACES

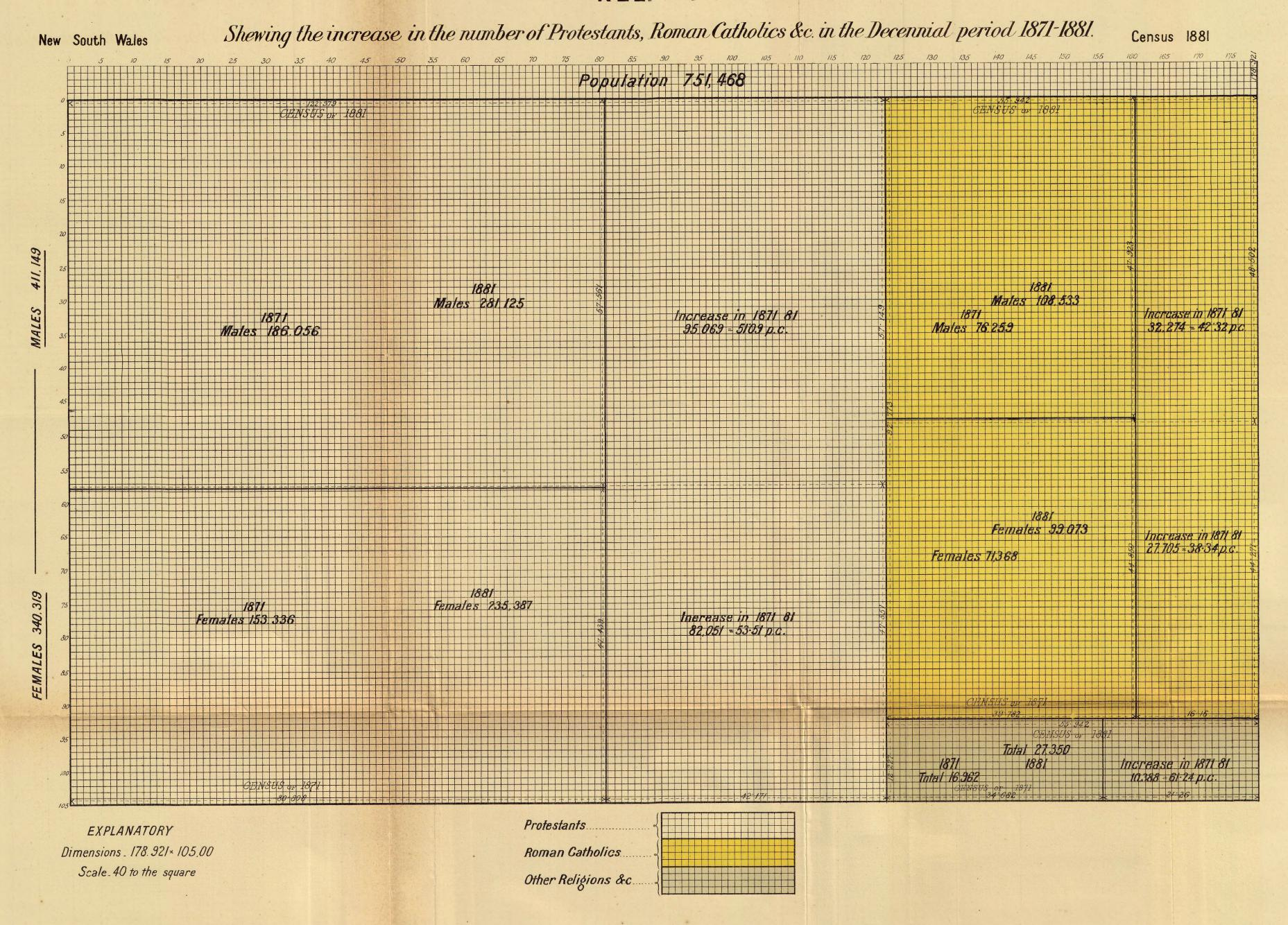
Australian-born Population 511,910 Census 1881 New South Wales 2.7/2 NEW SOUTH WALES 14. 328 1831 10.678 1.619 EXPLANATORY Victoria ... Tasmania. Aborigines... Dimensions 186:149 \*110:00 Queensland ... New Zealand. Australia Undefined Scale 25 to the square W. Australia South Australia.

Nº13.
BIRTHPLACES

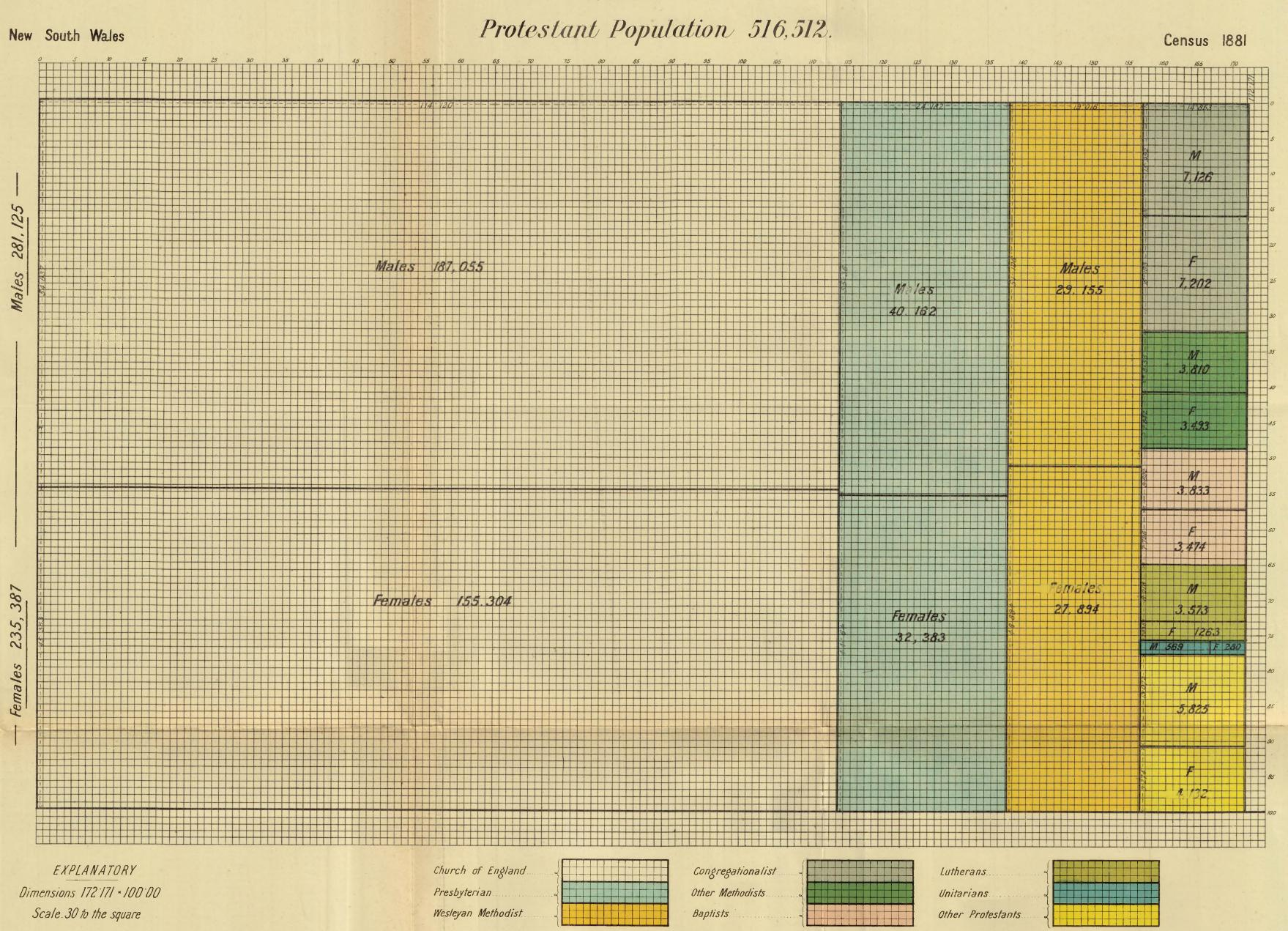




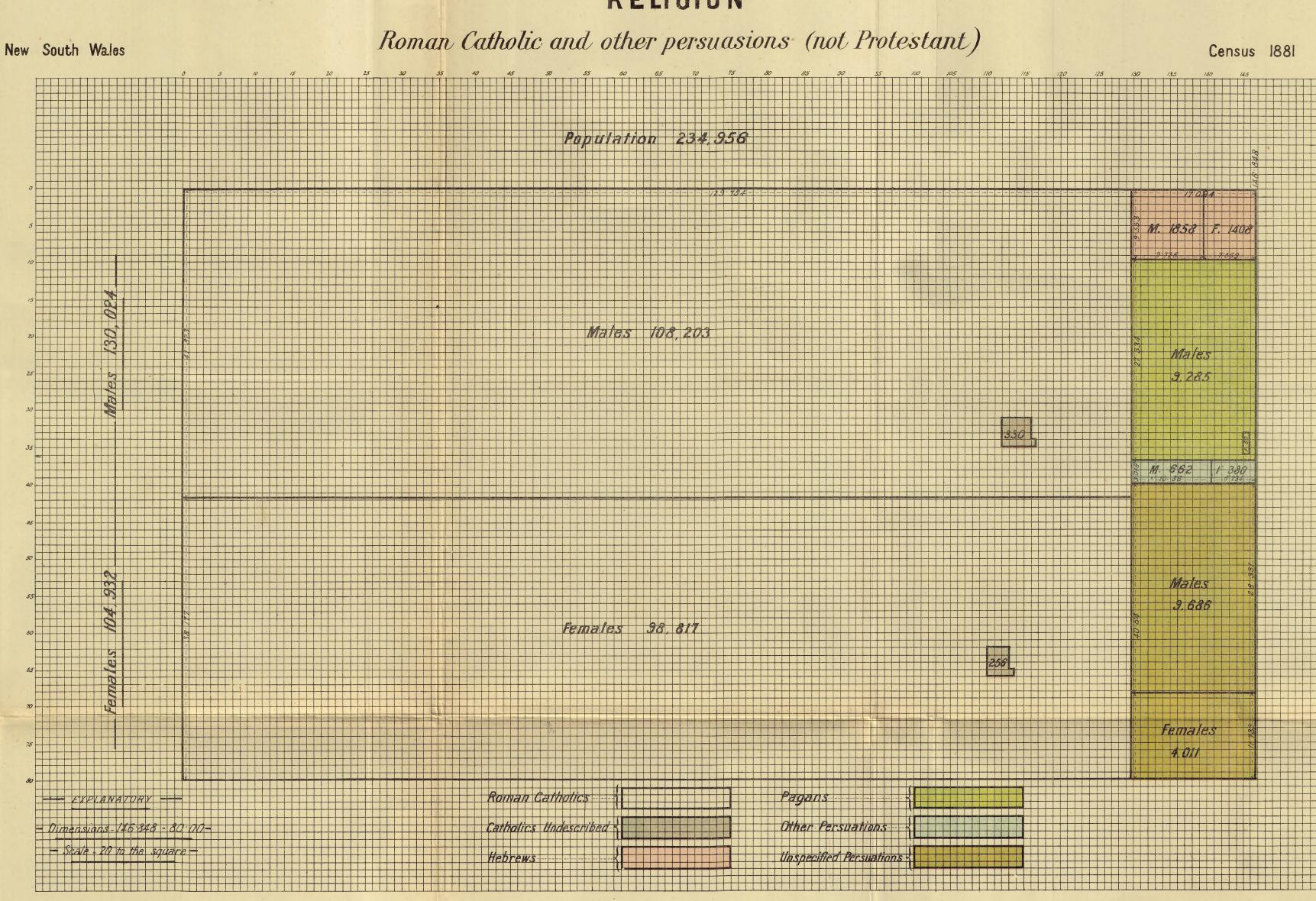
# RELICION



Nº 16
RELICION

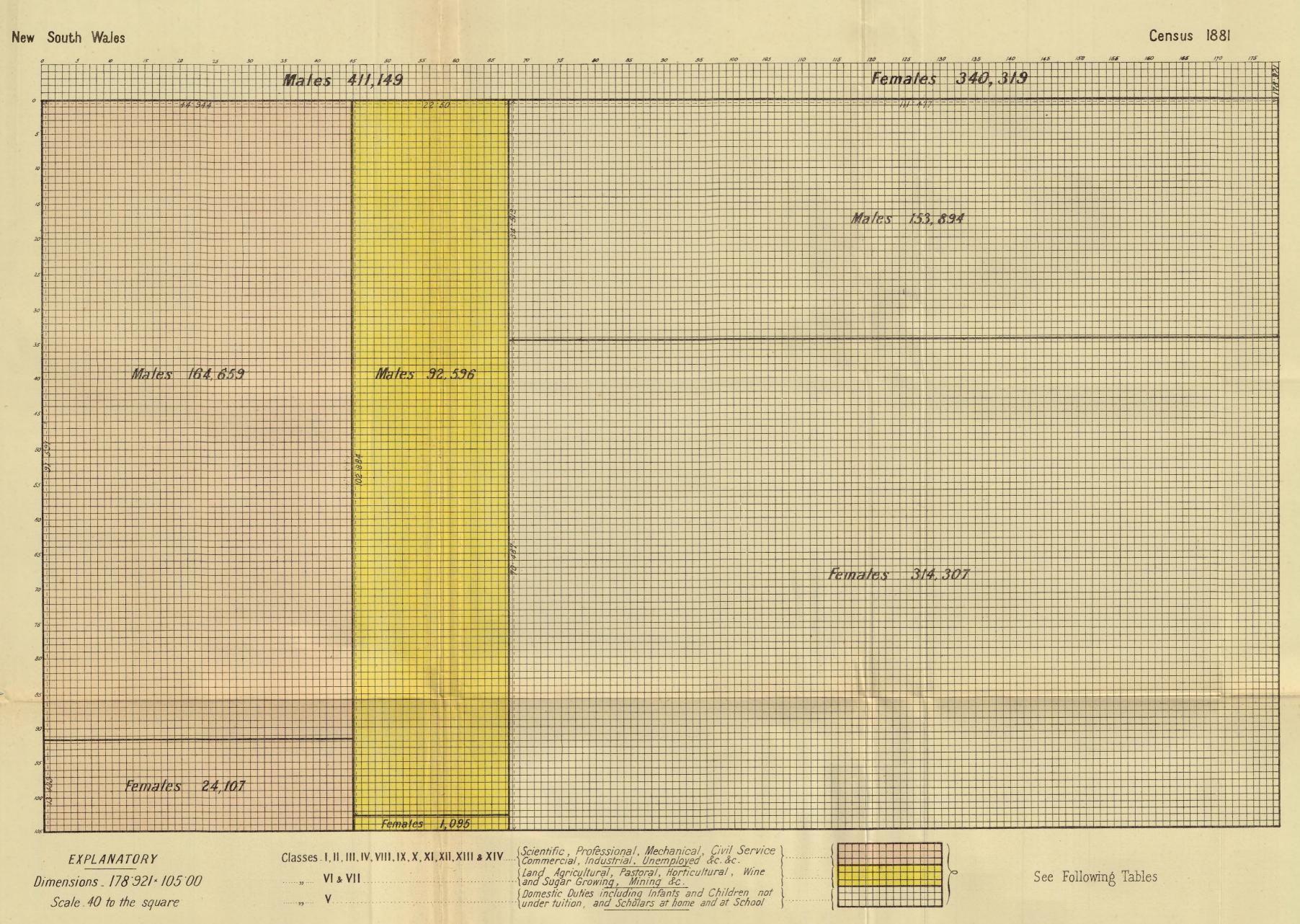


Nº17
RELIGION



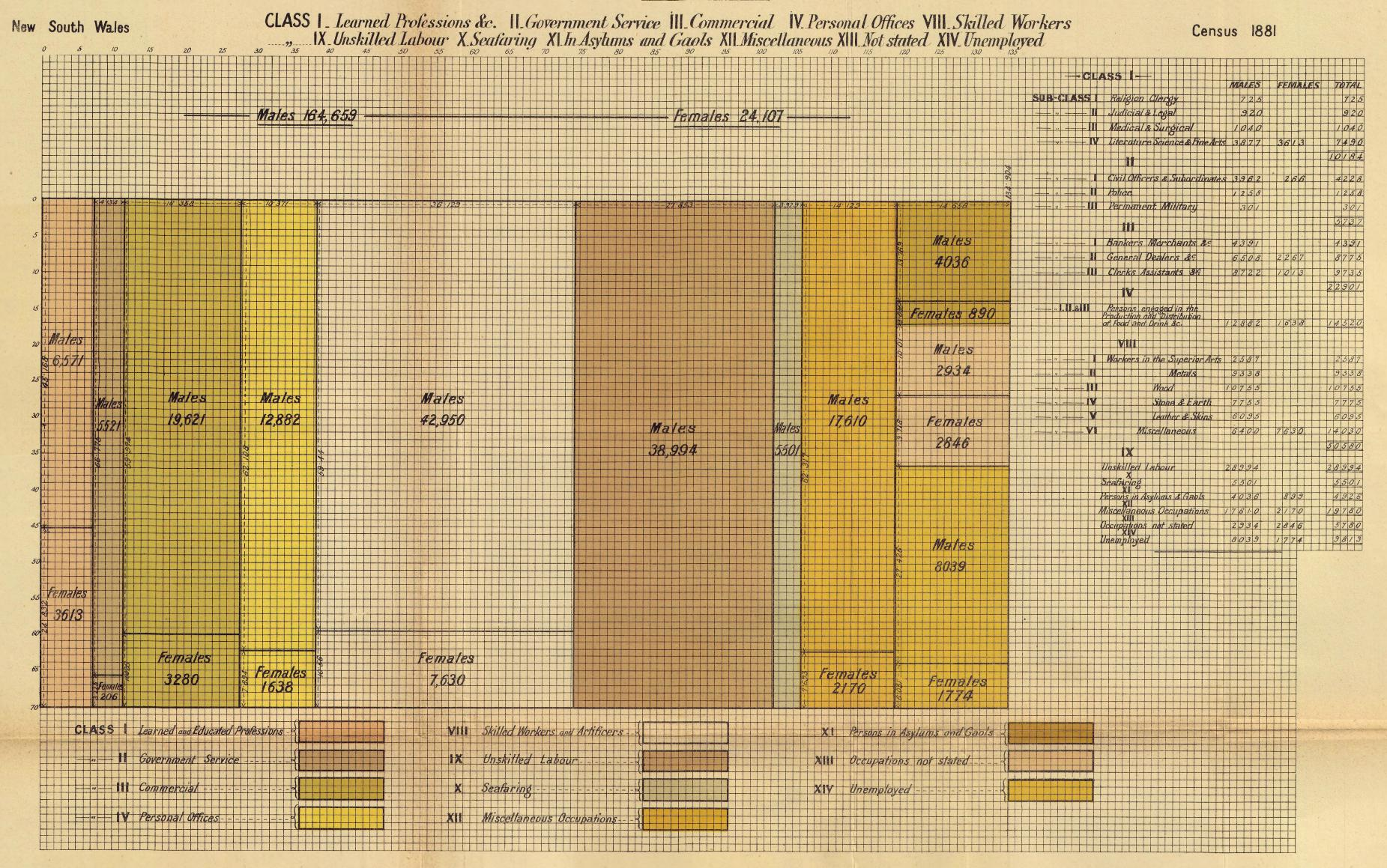
### Nº 18

### OCCUPATIONS



No 10

### OCCUPATIONS



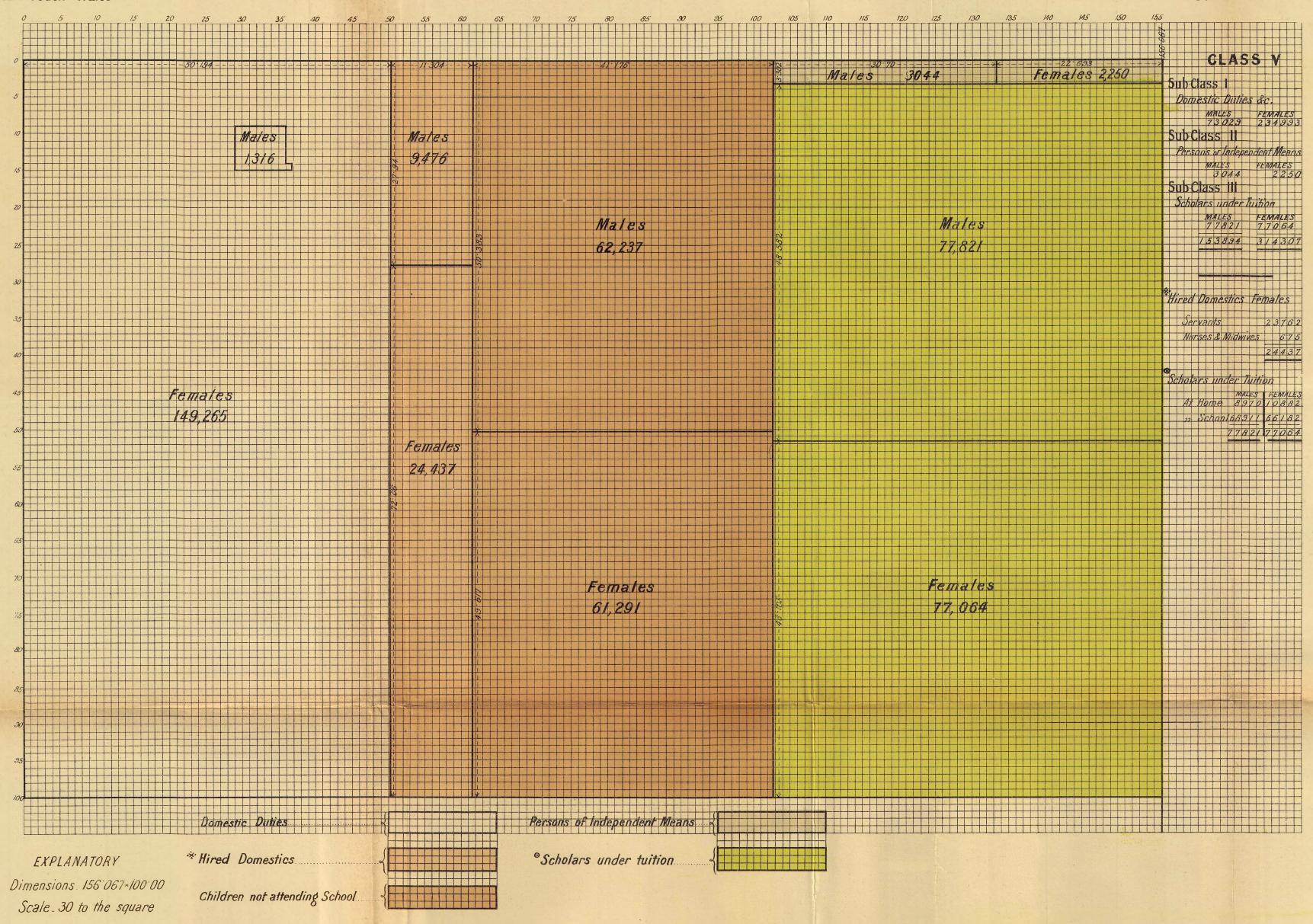
Dimensions \_ 134:904 × 70:00

Scale 20 to the square

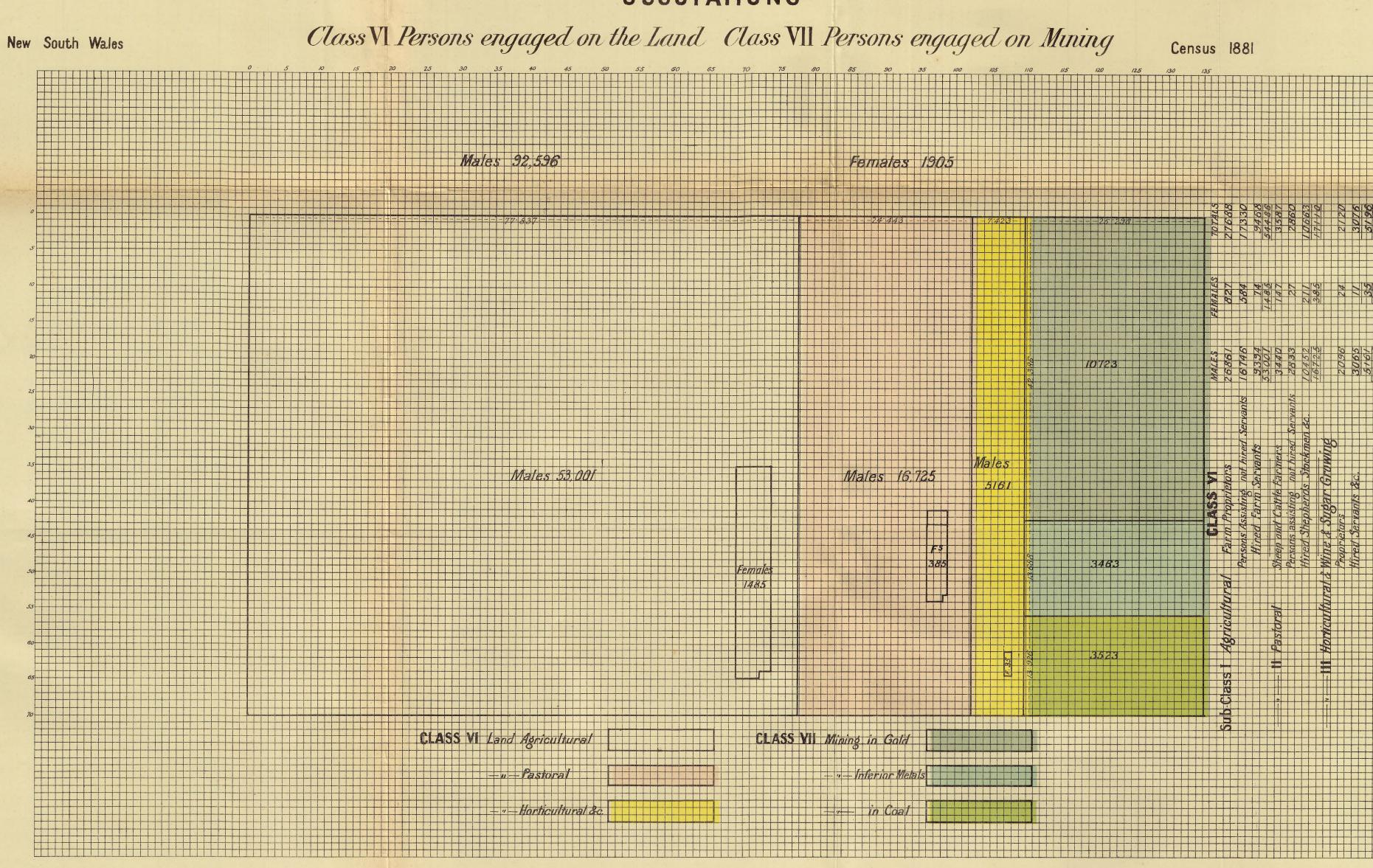
New South Wales

Class V. Domestic &c.

Census 1881



Nº 21
OCCUPATIONS



EXPLANATORY

Dimensions 135:001×70:00

Scale\_10 to the Square

### STATISTICAL VIEW OF THE PROGRESS OF THE COLONY OF NEW SOUTH WALES, FROM THE YEAR 1821 TO 1883 INCLUSIVE.

1					schools.	COMMIT-	-	MILLS MAN	NUFAC- N	NUMBER OF		LIVE	STOCK.		COAL I	RAISED.	LANI	D SALES.		shi	PPING.			EXPORTS, T	THE PRODUCE OF	THE COLONY.				VALUE	VALUE	REVEN	UE.	EXPENDITURE.	
YEAR.	POPULATION.	BIRTHS.	MARRIAGES.	DEATHS.	Number of	MENTS FO	OR CONVIC-	FOR TO		CRES UNDER		77	Channe	Prog	0	V	QUANTITY.	AMOUNT	In	NWARDS.	OUTWARDS		Wool.	TALLOW	7. Оп., &с.		Golu.*	COAL.		į	OF TOTAL				YEAR
		T. ALLA AAAA AND MICHOLOGO		The state of the s	SCHOOLS. SCHOLARS.			GRAIN. WOR	RKS, &c.	CROP.	Horses.	Horned Cattle.	Sнеер.	Pigs.	QUANTITY.	VALUE.	QUANTITY.	ACTUALLY RECEIVED.	Number of Vessels.	Tonnage.	Number of Vessels. Toni	age. Quantity.	Value.	Quantity.	Value. Value.	Quantity.	Value.	Quantity.	Value.	MPORTS.	EXPORTS.	GENERAL.	LOANS.	ORDINARY. LOANS.	.
								And the second s	Anna Managara	n promiter a constant of the second of the s					tons.	£	acres.	£	-			lbs.	£	cwt.	££	ozs.	£	tons.	£	£	£	£	£	£	
1821	b 29,783					. *****	•••••						138,755	•••••			********	••••••	71	22,924	60 20,		1		•••••	•••••	•••••			•••••	•••••	36,231	••••••		1821
$1822 \\ 1823$	30,756 31,729	•••••				•••••							177,935					•••••	71	20,824	77 22,					•••••	*******	650	24.1			45,210	*****	46,429	
1824	32,702								1				184,836		•••••			279		•••••		975 760								1		49,471		•••••	$\begin{array}{ c c }\hline 1823 \\ 1824 \end{array}$
1825	33,675	442	239	392		••••				$45{,}514\frac{1}{2}$	6,142	134,519	237,622	39,006	•••••			5,548	85	24,559	75 22,	1								800,000	100,000	71,682		93,020	1825
1826	34,649	529	278	502	·····	••••						••••••••	**********		•••••			2,596	62	17,178	60 17,0			1	34,850	1 1	••••••	122		360,000	106,600	72,221		97,866	1826
1827	35,623		01/7			••••	917			71,523	12,479	262,868	536,391	•••••	•••••		********	5 004	103	26,508 32,559	63   14,6 69   20,1	,	24,306 40,851		$\begin{array}{c ccccccccccccccccccccccccccccccccccc$		•••••	771		362,324	76,314	79,310	•••••	114,510	1827
$1828 \\ 1829$	b 36,598 41,450	681	336	632	54 2,003		273				12,170				780	394		2,710	158	37,342	168 37,8	1	63,555		55,975		*******	218		570,000 501,004	90,050	102 785	•••••	97,952	1828
1830	46,302	683	339	570			275	54	94	•••••					4,000	1,800		943	157	31,225	147 28,8	22 899,750			59,471			42		120,480	141,461	104 729		$\begin{array}{c ccccccccccccccccccccccccccccccccccc$	$oxed{1829}{1830}$
1831	51,155	911	436	615			361	72	68 .			•••••			5,000	2,000		2,597	155	34,000	165 35,5	1 ' '	75,979		95,969			196	121 4	190,152	324,168	121,066		103,228	1831
1832	53,524	1,254	619	880			425	78	63 .				•••••••		6,000	2,100	20,860	12,509	189	41,350	194 42,8		1	983	2,734   147,409		••••••	866		604,620	384,344	135,847		115,004	1832
1833	<sup>b</sup> 60,794	1,560	698	1,150	•••••		565 685	71	62 58	60,520 74,811	•••••	•••••			328 8,490	3.750	29,001 91,399	41.844	245	58,532	$egin{array}{ c c c c c c c c c c c c c c c c c c c$		103,692 213,628		$\begin{array}{cccccccccccccccccccccccccccccccccccc$		•••••	1,339	ł		394,801 587,640			126,693	1833
$1834 \\ 1835$	66,212 71,592	1,857 1,803	705 744	1,164			771	76	82	79,256					12,392	5,483	271,947	80,784	260	63,019	269 66,9		299,587	500	$\begin{array}{c ccccccccccccccccccccccccccccccccccc$			2,460			682,193	974 501		138,660 171,044	1834 1835
1836	b 77,096	2,120	774	1 699	3,391			66	77	87,432		•••••			12,646	5,747	389,546	126,458	269	65,414	264 62,8	34 3,693,241	369,324	218	502 140,220		••••	1,724		237,406		330 579		217,877	1836
1837	85,267	2,270	916	1,799				74	71	92,125			•••••		16,083	7,828	370,376	120,427	400	80,114	402 78,0	1	332,166	500	1,209 183,122			741	1,104 1,2	297,491	760,054	354,802		305,388	1837
1838	97,912	2,836	970	2,104	5,843	••••				92,912			•••••		17,220	8,399	316,160	116,324	428	91,777	409 93,0		405,977	276	695   197,644		•••••	1,388		1	1		1	499,393	1838
1839	114,386	3,335	1,157	2,496	166 6,790		912	77 1	50	95,312		·· ···· · ·	•••••		$21,\!283$ $30,\!256$	$10,441 \\ 16,498$	272,619 189,787	152,962 316,626	563 709	$\frac{135,474}{178.958}$	548   124,7 665   163,7	1	442,504 566,112	166	396   172,315 968   224 144		•••••	2,300	'   '		948,776			579,765	1839
1840	129,463	4,233	1,631 1 094	2,382	209 9,040		832	85	61	126,116 115,130			******		50,256	20,905	100,707	90,387	714	183,778	690 172,1		517,537	490	$\begin{array}{c c} 968 & 224,144 \\ \dots & 127,470 \end{array}$			2,529			,399,692	683,112 493,980		570,032	1840
$egin{array}{c} 1841 \\ 1842 \\ \end{array}$	<sup>b</sup> 149,669 159,889	6,333	2,511	2,717	257 11,174		693	117	69	126,874	56,585	897,219	4,804,946	46,086		23,940		14,574	628	143,921	633 134,9		595,175		77,012				1,4		,067,411	428,731		232,298 498,182	$egin{array}{ c c c c c c c c c c c c c c c c c c c$
1843	165,541	7,182	1,848	2,293	317   12,507		654	121	95	146,165	62,017	1,017,316	5,055,337	57,767	25,862	16,222	5,227	11,297	558	110,864	564 110,0	26   12,704,899	685,647	5,680	9,639 72,989			1,624		·	,172,320	350,891		369,490	1843
1844	173,377	7,956	1,815	2,141	355 14,472		616	134	96	144,661	71,169	1,159,432	5,604,644	56,242	23,118	12,363	4,260	7,402	417	87,539	569 109,2		645,344		3,511 57,493			1,702	· .		,128,115	310,953		345,584	1844
1845	181,556	8,522	1,837	2,128	367 16,516		594	145 1	121	163,979	82,303	1,348,022 $1,430,736$	6,202,031 $7,906,811$	60,008	22,324 38,965	8,769	7,747	27.060	597 787	105,352	$\begin{array}{ c c c c c c }\hline & 614 & 103,9 \\ \hline & 754 & 134,9 \\ \hline \end{array}$	$\begin{array}{c c} 61 & 17,364,734 \\ 98 & 16,479,520 \end{array}$	1,009,242	$egin{array}{ c c c c c c c c c c c c c c c c c c c$	$2,746 \mid 96,804 \mid 70,196$	•••••		2,594	,	233,854   1		366,687	1	292,769	1845
1816	b 196,704	8,473	1,796	2,550	394   19,033 438   21,814		651 551	138 1	$egin{array}{c c} 124 & & \\ 122 & & \\ \end{array}$	183,360 165.784	104.271	1,430,730	10,071,625	45,600 62.670	40,732	13,714	28,726	62,801	878	154.904	933 168.6		1,013,333	69.690 10	$ \begin{array}{c ccccccccccccccccccccccccccccccccccc$			5,347 8,300	$\begin{array}{c ccccccccccccccccccccccccccccccccccc$	$\begin{array}{c ccccccccccccccccccccccccccccccccccc$	,481,539 .870,046	352,778 396 260	••••••	290,092	1846
1847	220,474	8,826	1,809	2,587	462 23,374		571	172 1	133	164,664	113,895	1,752,852	11,660,819	70,875	45,447	14,275	21,480	47,262	996	199,304	945 187,8	22 22,969,711	1,240,144	98,213 14	0,579 68,969		,,,,,,,	6,266	2,980 1,5	556,550 1	,830,368	396,863		460,531	1848
1849	246,299	9,842	2,365	3,435	558 25,682		668	168 1	186	182,739	121,859	1,810,213	12,102,540	58,674	48,516	14,647	36,257	85,734	898	218,967	907 214,0	56 27,963,530	1,238,559	154,103 24	9,932 45,468			10,423	4,593 1,7	793,420 1	,891,270	575,692		516,533	1849
1850	265,503	10,037	2,825	3,379	659 28,604	* *****	666	182 2	206	, ,	132,437	1,738,965	13,059,324	61,631	71,216	23,375	52,483	156,698		234,215	1,014 263,8		1,614,241	217,878 300	0,721 29,368			31,608 1	$15,558 \mid 2,0$	078,338 2	,399,580	575,794	57,917	567,165	1850
1851	b 197,168 °	7,675	1,915	2,600	423 21,120	••••	574		140		116,397 123,404	1,375,257 $1,495,984$	7,396,895 $7,707,917$	78,559	67,610 67,404	25,546 $36,885$	24,030	55.808	721	153,002 $197.366$	503   139,0 701   175,9		828,342 676,815		$\begin{array}{c ccccccccccccccccccccccccccccccccccc$	144,120 818,751	468,336 2,660,946				,796,912	406,056 537.961	80,642	444,108°	1851
1852	208,254	7,866 8,860	2,175 2,569	3,605	$\begin{array}{c ccccccccccccccccccccccccccccccccccc$		527 604	$egin{array}{c ccc} 145 & 1 \\ 143 & 1 \\ \end{array}$	141	, ,	139,765	1,552,285	7,929,708	71,395	96,809	78,059	73,675	211,039	1,048	336,852	1,061 341.5		999,896				1,781,172		,,,,,,,,,,,,,,,,,,,,,,,,,,,,,,,,,,,,,,,	10000	700.040	828,725	158 752	632,621 $50,000$	1852
1854	$231,088 \\ 251,315$	9,663	2,761	4,511	413 25,953		637	140 1	146		148,851	1,576,750	8,144,119	63,255	116,642	119,380	83,396	319,533	1,058	376,927	1,112 409,4	89 18,976,300	1,181,956	82,120 16		237,910	773,209	59,297	, , , , , , , , , , , , , , , , , , , ,	07 000		004.40	234,680	966,569 170,000	1
1855	277,579	10,344	2,765	4,022	476 27,243	•••••	526	147 2	255	$171,100\frac{1}{4}$	158,159	1,858,407	8,602,499	68,091	137,076	89,082	127,952	270,636	1,152	353,323	1,185   362,4	$82 \mid 17,671,684$	1,078,017	57,325 123	$3,255 \mid 20,770$	64,384	209,250	61,484 5	58,893 $4,6$	668,519 2	,884,130	800,989	859,721	886,724 788,300	1855
1856	<sup>b</sup> 286,873	10,097	2,778	4,203	565 29,426		461		314		168,929	2,023,418	7,736,323	105,998	189,960	117,906	167,753	245,555		321,679	1,219   336,1		1,303,070	77,314 13	,	42,463	138,007		,	60,971 3	011010		856,539 1,	146,468   688,666	1856
1857	305,487	12,501	2,902	4,846	550 29,236	700	395		284	,	180,053	2,148,664 $2,110,604$	8,139,162 $7,581,762$	1 '	210,434 216,397	$148,\!158$ $162,\!162$	145,102	210,333		351,413 348,984	$\begin{vmatrix} 1,204 & 377,1 \\ 1,254 & 366,5 \end{vmatrix}$		$\begin{array}{c c} 1,275,067 \\ \hline 1,126,486 \end{array}$				983,850					,185,562	, , , , , , , , , , , , , , , , , , , ,	104,995   438,333	200.
1858	342,062 d $336,572$	13,802	2,992 $3,295$	5,883	653   33,236 739   32,840	758	406	$egin{array}{c c} 169 & 2 \ 177 & 5 \end{array}$	549		200,713 214,684	2,110,004		119,701		204,371	135,167	252,627	/	363,121	1,299 387.0		1,458,005	17,376 3	,	254,907 435,995	994,960 1,698,078		,,,,,,,,,,,,,,,,,,,,,,,,,,,,,,,,,,,,,,,	$059,366 \mid 4$ $057,053 \mid 4$		,379,675		$egin{array}{c c} 209,796 & 360,770 \ 425,028 & 433,138 \ \end{array}$	
1859 $1860$	348,546	14,233	2,945	6,562	798 34,767	685	405	193 7	745		251,497	2,408,586	6,119,163	180,662	368,862	226,493	109,216	155,316	1,424	427,835	1,438 431,4	84 12,809,362	1,123,699	10015		483,012	1,876,049	,		519,285 5	,072,020 1	,319,779		$\begin{array}{c ccccccccccccccccccccccccccccccccccc$	1000
1861	<sup>b</sup> 358,278	14,681	3,222	5,343	849 37,874	820	437	184 7	788	297,575	233,220	2,271,923		1	342,067	218,820	189,936	222,594	1,327	366,236	1,391 379,4	60   12,745,891	1,396,426	60,638 60	0,816	488,293	1,890,908	207,780	60,965 6,3	391,555 5	,594,839 1	,448,610	394,457 1,	540,005 433,224	1861
1862	$367,\!495$	15,434	3,326	6,524	925 42,211	879	514	181 8	859	$302,138\frac{1}{2}$	273,389	2,620,383	6,145,651	125,541	476,522	305,234 }	357,281	216,988	1,493	454,837	1,568 467,3	56 13,482,139	1,283,818	71,281 10	4,030	699,566	2,715,037	308,782 24	$45,422 \mid 9,3$	334,645 7	$,102,562 \mid 1$	,628,885	644,285 1,	608,810   526,708	3 1862
1863	378,934	15,679	3,314	6,653	976 46,810	887	497	180 1,7	768	307,035	262,554	2,032,522	7,790,969	135,899	433,889	$236,230$ $\left\{ \right.$	°259,370 }	192,113	1,494	479,827	1,603 511.3	73 14,791,849	1,262,274	17,709 3	1,221	605,722	2,361,949	298,038 22	20,181 8,3	$619,576 \mid 6$	,936,839   1	,550,047	649,116 2,	064,299   537,795	1863
1864	392,589	16,881	3,480	6,445	,022 48,427	975	590	174 2,0	084	318,854	284,567	1,924,119	8,271,520	164,154	549,012	$270,171$ $\Big \{$	$\left\{ \begin{array}{c} 68,198 \\ 165,617 \end{array} \right\}$	112,719	1,849	607,168	1,842 647,0	57 25,827,917	2,294,615†	61,056	0,654	758,109	2,952,471	372,466 21	12,488 10,1	.35,708† 9	,037,832† 1	,693,792 <sup>r</sup>	290,983   1,	862,245 464,656	3 1864
1865	411,388	17,283	3,578	6,596	,069 53,453	1,123	686	175 2,1	132	$378,254\frac{1}{2}$	282,587	1,961,905	8,132,511	146,901	585,525	274,303 }	110,307 { 151,450 }	213,241	1,912	635,888	2,120 690,2	94 29,858,791	2,283,560†	75,810 125	2,270	682,521	2,647,668	382,968 21	14,158 10,6	35,507+ 9	,563,818† 1	,938,656s	298,578 1.	760,516 <sup>g</sup> 554, <b>2</b> 78	3 1865
1866	431,412	16,950	<i>´</i> 1	7,361	,155 59,594	1,255	770	159 2,3	889	451,2254	278,437	1,771,809	11,562,155	137,915	774,238	$324,049$ $\}$	117,889 7	261,590	2,099	730,354	2,259 784,3	81 36,980,685	2,830,348†	27,726 5	1,826 285	751,700	2,924,891	540,905 30	00,588 9,4	03,192† 9.	,913,839† 2			125,414 <sup>g</sup> 887,157	
			1		,180 63,183		702			413,164			13,909,574			$342,655$ $\}$	138,906 )		1,868	646.970	2,104 726,7	21 21,708,902	1,711,322				2,170,165							249,521s $686,112$	
1867	447,620	18,317	, l				601			484,7561	,					417,809 {	151,829				2,218 776,4								į .					646,303 g   640,536	
1868	466,765	18,485		7,225 1			THE PERSON OF STREET		Secretarian annual properties (co.		200.001		14,989,923		919,774	, (	*239,517 } 164,890 }					18 51,269,672				1									
1869	485,356	19,243	<i>'</i>		,304 71,523	1,112	682			482,324 2							*397,329 <b>\$</b> 94,374 <b>}</b>			,									The second second second second	No of the last of the control of the	e de como recordo, desta de porta de desta esta de de la como de esta de como de esta de esta de como de esta de esta de como de esta	ren en en erregen anom, restrontantes desego, el	erine dels altratio dels dels compositions en considerate anno en considerate dels considerates del considerates del considerate del considerates del considerates del considerates del considerates del considerates del considerates del considerates del considerates del considerates del considerate del considerates del considerate del considerate del considerate del considerate del considerates del considerates del considerates del considerates del considerates del considerates del considerates del considerates del considerates del considerate del considerate del considerate del considerate del considerate del considerate del considerate del considerates del considerates del considerate del considera	649,329* 616,476	and the second s
1870	502,861	19,648	,	6,558 1				187   6,80		426,976		, ,		'		316,836 {	*329,318 } 88,638 }		'	689,820		47,440,610			7,819† 3,674									638,264 <sup>g</sup>   660,089	
1871	<sup>b</sup> 519,182	20,143	3,953	6,407		1,084	628	190   6,83		417,801				213,193		316,340 {	*358,682 } 166,834 }			,	2,123 794,4												,380,709   3,6	$006,576^{\rm h}$ $595,928$	1871
1872	539,190	20,250	3,925	7,468	,464 106,691	1,073	643	188 7,70	769	454,634	328,408	2,287,660	17,560,048	218,904	,012,426	396,198 }	*749,587	432,373	2,011	774,490	2,091   813,5	50,233,453	3,342,900†	107,635+ 180	0,365† 401	543,430	2,111,231	669,110 30	07,861   9,2	08,496+10,	,447,049† 3	$,592,979^{ m h}$	568,436 2,	986,186 <sup>h</sup> 652,437	1872
1873	560,275	21,444	4,384	7,611 1	,508 110,287	1,166	647	182 8,20	268	456,825	334,462	2,794,327	20,501,506	240,680	,192,862	665,747	390,688 } e1,391,719 }	845,410	2,161	874,804	2,212   887,6	74 31,606,846	2,201,910	66,604 10	,288 1,977	665,676	2,590,145	773,079 52	26,089 10,4	$71,483 \mid 9,$	,387,873 3	$,937,410^{ m h}$	217,270 2,	$333,166^{\text{h}}   427,286$	1873
1874	584,278	22,178	4,343	8,652 1	,547 119,133	1,311	700	172 9,24	241	464,957	346,691	2,856,699	22,872,882	219,958	,304,567	$790,225$ $\Big\{$	1,000,202		1 1			25 75,156,924		1	1	1 1						i	365,560 4,4	426,040 <sup>h</sup> 575,732	1874
1875	606,652	22,528	4,605	10,771 1	,586 124,756	1,245	707	161 9,74	44	451,1383	357,696	3,134,086	24,382,536	199,950	,329,729	819,430 {	$\{1,135,274\}$	1,760,570	2,376 1,	,109,086	2,294 1,059,1	01 87,534,280	5,651,643†	69,558† 112	2,072+ 1,327	552,592	2,097,740	927,007 67	71,483 13,4	90,200† 13,	671,580† 5	,989,697 <sup>h</sup>	902,358 5,3	$117,903^{ m h}$ $1,255,22$	4 1875
1	629,776	23,298	′		,629 131,620		810	164 10,65	323	513,840	366,703	3,131,013	24,503,388	173,604	,319,918	803,300 }	2,062,138	2,513,404	2,313 1,	,074,425	2,265 1,053,3	00 100,736,330		1	1		1			Į.	1	1		030,410 <sup>h</sup> 1,198,33	
1876			,		,695 138,267	1,411		163 11,91		546,556			20,962,244	1								75 102,150,246	1	1	1	1	1		1	1	ļ	1	1	$0.984,462^{\text{h}}$ $1,020,87$	
1877	662,212	23,851	_,	,,,,,,	´   ´			165 13,89			·		23,967,053	1							2,387 1,192,1			60,035† 96			1,699,953								
1878	693,743	25,328		1	,744   148,788									1 1		ĩ	483,227 (	1	[		1	1				'	**	, ,		, ,		´ ´		152,479h 1,018,27	
1879	$734,\!282$	26,933	5,391		,819   155,290	1		161   13,25			į		29,043,392			950,879 {	° 924,136 ∫			,		123,710,450		148,849† 215									"  '	$008,394^{ m h}$   2,164,17	
1880	770,524	28,162	5,572	11,231	,910 169,441	1,717	1,152	150 14,47	74	706,498	395,984		32,399,547				e 1,147,001 \\ 1,226,267		' ! '		2,043 1,190,3			252,826† 350				(		1	1			$570,056^{h}$ $2,496,99$	
1881	781,265	28,993	6,284	11,536 2	,006 197,412	1,626	1,066	159 15,33	34	645,068	346,931	2,180,896	33,062,854	213,916	.,775,224	603,248 }	4,528,202	2,483,338	2,254 1,	,456,239	2,103   1,330,2	31   139,601,506	7,149,787†	195,318+ 267	7,177† 839	499,881	1,915,023	1,029,844 41	17,530 17,4	09,326† 16,	049,503†   10	0,343,128 <sup>h</sup> 2,	112,629¶ 8,	$975,210^{ m h}$ $\P_{2,862,86}$	6 1881
1882	817,468	29,702	6,948	12,816 2	,161 211,037	1,724	1,065	166 17,38	53	733,5823	328,026	1,859,985	31,796,308	154,815 2			[4,000,220 J					146,221,182		1		433,894	1,697,791	1,261,545   64	17,033 21,2	81,130† 16,	716,961† 1	0,431,825h	500,000 <sup>j</sup> 9,5	256,790° 2,832,75	9 1882
1883	869,310	31,281	7,405	12,249 2	,315 189,983	1,606	1,012	154 20,23	18	$789,082\frac{1}{2}$	326,964	1,646,753	34,418,488	189,050 2	2,521,457	1,201,942	168,455 \ 1,621,948	1,269,479	2,587 1,	,935,189	2,774 2,071,0	8 188,161,710	9,598,761†	220,362† 358	3,914† 431	434,137	1,689,517	1,512,445 82	29,662 20,96	60,157† 19,	886,018† 1	0,100,1981 4,	,504,506 11,1	161,933 3,265,71	1 1883
1000		,					. ,								-		, -,,	l	l		-				1										

Exclusive of the overland traffic.

b The Census was taken in 1821, 2, 3, 5, 8, 83, 6; population as above.

2nd March, 1841, population 130,856

2nd March, 1846, "189,609

1st March, 1851, "187,243

1st March, 1856, "266,189

7th April, 1861, "350,860

2nd April, 1871, "503,981

Brd April, 1881, "751,468

The population from the year 1836 is estimated up to the end of each year.

b The reduction in the year 1851 was caused by the separation of Port Phillip from New South Wales

The reduction in the year 1859 was caused by the separation of Queensland from New South Wales

Lands conditionally sold under the "Crown Lands Alienation Act of 1861."

Price of land in 1825, 7s, 6d. to 10s. per acre.

The minimum price of land was 5s. per acre from 1832 to 1840; 12s. per acre, 1840-2. (20s. in Port Phillip, in 1841). 20s. per acre from 1843 to present time.

In 1822, 3, 4, 5, the accounts were kept in Spanish dollars and British money; generally in Spanish dollars. Transportation ceased in 1840.

Thansportation ceased in 1840.

The Return of the Revenue and Expenditure previous to 1850 cannot be accurately ascertained. In addition to the above Expenditure, the Imperial Government paid large sums for the maintenance of Convicts and Military.

Gold discovered in May, 1851.

The Loans Expenditure previous to 1853 cannot be shown.

Includes £270,543 proceeds of Treasury Bills, issued under the Act of Council 27th Vict., No. 8, to cover deficit of 1863 and previous years.

5 The Revenue and Expenditure columns include "Church and School Lands Revenue," "Police Reward Fund," "Police Superannuation Fund," and "Superannuation Fund," 27th Vict., No. 11.

i Includes £250,000 advances from the Consolidated Revenue Fund.
i Proceeds in part of the £2,000,000 Loan lately negotiated in London.
i Proceeds in part of the £2,000,000 Loan lately negotiated in London.
i Includes the Gold received at the Mint from other Colonies and converted into Bars and Coin.
i Includes the Gold received at the Mint from other Colonies and converted into Bars and Coin.
i Includes £200,000 repaid in part to the Consolidated Revenue Fund advanced to Loan Fund.
i Includes advances from Consolidated Revenue Fund to Loan Fund £550,000.
II Includes repayment, in part, of advances made to the General Loans Account to the extent of £906,188 in 1879;
in 1880, £828,374; in 1881, £465,437 188. 7d.
Includes advances from Consolidated Revenue Fund, £250,000, and advances by Bank of New South Wales on account of the late Loan, £400,000 in 1879. And 1880 includes repayment of advances from Consolidated Revenue Fund to the extent of £828,374; and in 1831, £465,437 188. 7d.

\*\*\*Includes advances to General Loan Fund, £250,000, and repayment of advances from Consolidated Revenue Fund, £3,308



# STATISTICAL REGISTER



OF

### New South Wales,

FOR THE YEAR

1882,

COMPILED FROM OFFICIAL RETURNS IN THE REGISTRAR-GENERAL'S OFFICE.

Presented to Parliament by Command.



SYDNEY:

BY AUTHORITY: THOMAS RICHARDS, GOVERNMENT PRINTER, PHILLIP-STREET,

1883.





#### THE REGISTRAR-GENERAL'S REPORT TO THE HONORABLE THE COLONIAL SECRETARY.

Registrar-General's Department, Sydney, 8 October, 1883.

I have already forwarded you several parts of the Statistical Register for the year 1882, and I now beg to call attention to the results disclosed by these The remaining portions of the work will, I trust, be in your hands in the course of a few days.

Sir,

#### PART I.

#### POPULATION, IMMIGRATION, &c.

The estimated population of the Colony on 31st December, 1882, was 817,468 Population persons; the percentage of males being 54.97, and of females 45.03. These figures show an actual increase of 36,203 persons on the estimated population at the end of the previous year. The natural increases to the population for the year, that is the excess of Births over Deaths, was 16,886 persons. The natural increase for the decade was 147,775 persons. The excess of arrivals over departures amounted to 19,317 persons.

ESTIMATED Population of the Colony of New South Wales for the Year 1882.

	Males.	Females.	Total.	Males.	Females.	Total.
Births during the year Arrivals by sea	15,087 32,687	14,615 14,602	29,702 47,289	47,774	29,217	76,991
Deaths during the year	7,596 20,114	5,220 7,858	12,816 27,972	27,710	13,078	40,788
Increase during the year Estimated Population, 31st December, 1881				20,064 429,278	16,139 351,987	36,203 781,265
Estimated Population on 31st December, 1882	2			449,342	368,126	817,468

The number of Marriages celebrated in the Colony during the year 1882 was Marriages, 6,948, being an increase of 664 on the number in the previous year. Births registered in the year numbered 29,702, which show an excess of 709 on the Births of the preceding year. The number of Deaths registered was 12,816, being an increase of 1,280 on the figures for 1881.

Decennial returns of the Population of the Colony, of Marriages, Births, and Deaths, and the number of Marriages celebrated by each of the various denominations and Registrars, are given on pages 2 and 3. Detailed returns, with my Report thereon, will be found in the volume on Vital Statistics for the year 1882.

From these returns we find the total number of Immigrants for the year Immigration 1882 to have been 47,289 persons. Of this number, 3,233 were introduced at the and Emigration. public expense, under the assisted Immigration regulations, and 1,007 were Chinese. The nationality of assisted Immigrants is as follows:—England and Wales, 2,017; Scotland, 408; Ireland, 764; other countries, 44. The *Emigration* Returns show a total of 27,972 persons, of whom 884 were Chinese; the gain to the Colony by the excess of Immigration being 19,317 persons. These returns relate to persons arriving and departing by sea only.

Returns have been received from fifty Hospitals in the Colony showing the Charitable number of persons admitted, discharged, died, &c., and the receipts and disburse-Institution ments for the year 1882. The number of cases admitted into the Sydney Hospital

during

25—A

during the year was 2,894. There were 2,493 discharges, and the deaths numbered 381, leaving, with the number in the Hospital at the beginning of the year, 208 patients at the end of the year 1882. The receipts for the year were as follows:—£21,306 from the Colonial Treasury, and £10,085 from voluntary contributions, fees, &c.; in all, £31,391. The total admissions for the year in the various other Hospitals, from which returns have been furnished, numbered 4,696, and 4,189 patients were discharged in the same period. There were also 513 deaths. receipts of these Hospitals for the year amounted to £42,582, viz.:—£21,435 from the Public Treasury, and £21,147 from private funds, fees, &c.

The total receipts for the year on account of all the Hospitals in the Colony amounted to £73,973, of which sum £42,741 was obtained from the Colonial

Treasury, and £31,232 from voluntary contributions, &c.

The total receipts under the heading of Benevolent Asylums for the year 1882 amounted to £27,942, the greater portion of which (£25,064) was defrayed The Asylums in Hyde Park, Sydney, and at Parramatta from the Public Treasury. and Liverpool were maintained at a cost of £18,424.

These schools show their total receipts to have been £48,624 for the year The portion received from voluntary contributions, fees, &c., amounted to £19,999, and the Colonial Treasury provided £28,625. The number of inmates in these establishments at the beginning of the year was 2,056. There were 476 admissions, 554 discharges, and 14 deaths. The number on the roll at the end of

the year was 1,928.

Hospitals for the Insane.

Benevolent

Asylums, &ç.

Orphan and

Industrial

Schools.

The number of inmates in the various Hospitals for the Insane at the beginning of the year 1882 was 2,221, comprising 1,362 males and 859 females. the larger number of patients were located in the Asylums at Gladesville and Parramatta, in each of which there were 808 and 758 inmates respectively. The total number of patients under care during the year was 2,248. There were 142 deaths in the year, which gives a percentage of 6:30 on average numbers resident. The number remaining at the end of the year was 2,310. The total amount expended in maintenance, erection of additional buildings, repairs, alterations, &c., in the year was £143,055.

Miscellaneous.

From the return of Miscellaneous Charities, of which there were seven, we find the total amount of receipts for the year was £9,939, the whole of which, less £1,877 paid from the Treasury, was obtained from voluntary contributions.

The general total receipts on account of all charitable institutions for the year 1882 amounted to £303,827. Of this amount £62,452 was from voluntary

contributions, fees, &c.

Rates of Wages, &c. Price of Provisions.

Pages 12 and 13 give returns of the average rate of wages of skilled and other kinds of labour for the years 1876 to 1882 inclusive, and the current prices of clothing, &c., paid in Sydney, for the same period. On the following page will be found a return showing the retail prices of provisions, &c., during the year 1882.

#### PART II.

#### RELIGION, EDUCATION, AND CRIME.

Ecclesiastical.

The Ecclesiastical returns show the sums received as salaries and allowances. and also amounts paid from the Church and School Estates to certain religious denominations.

The following table sets out these denominations, and the amounts received by each of them.

. ,		Salaries and Allowances.	Church and School Estates.	Total.
Church of England Roman Catholic Presbyterian Church of New South Wesleyan Methodist	Wales	 £ 6,558 3,488 1,636 1,455	£ 2,376 1,822 581 321	£ 8,934 5,310 2,217 1,776

The number of Ministers of religion registered under Acts 30 and 34 of 19 Vic., and the number of Churches and Chapels, &c., for the year 1882, will be seen from the following figures:—

	No. of Ministers.	Cḥ:	urches and Cha	pels.	All other places used for Public Worship.
		No.	No. of individual sittings.	Average attendance.	Average attendance.
Church of England	252	485	82,403	59,051	13,992
Roman Catholic	209	344	49,753	69,369	6,412
Presbyterian Church of New South Wale	es 85	126	20,843	13,178	5,990
Presbyterian Synod of Eastern Australia	i 11	19	3,320	1,660	830
Presbyterian other than above stated	1	$\overset{\circ}{2}$	250	200	
Wesleyan Methodist	109	287	41,105	24,080	0115
Congregational (Independent)	42	49	13,146	7,461	8,115
Baptist	14	12	2,390		551
Primitive Methodist	17	68	11,850	1,350	591
Particular Bantist	3	3	820	9,000 355	1,280
United Methodist Free Church	4	9			180
United Free Gosnel	7	9	1,470	600	40
Protestant Enigonal Church (II a)	1		*******	•••••	•••••
German Lutheren		4	400		•••••
Norwegian Evangelical Lutheren	1 ,	4	460	350	
(terman Evangelica)				••••	37
Church of Christ		1	60	40	65
77 Cl ' 1' Cl 1	3	1	300	<b>17</b> 0	70
Independent (unconnected)	1			51	78
Wolch Comment and	1	1	120	50	45
Welsh Congregational	1	1	50	50	
Hebrew	3	. 2	586	37 <b>7</b>	
Evangelical Lutheran	1	. 3	370	230	
Unitarian	1	1.	162	50	
Catholic Apostolic	1	<b>2</b>	144	157	29
Free Church of England	1				
Bible Christian	1	******			•••••
Anglo-Israelite	1	******		•••••	*******
Presbyterian in Scotland	1	********			••••••
m1			- <del> </del> -		
Total	768	1,420	229,602	187,829	38,305
		!	. `	226,	134

The general total number of children on the registers of the Sunday Schools sunday of the various religious denominations for the year 1882 was 102,141. There were Schools 1,318 of these schools, and the average attendance is given as 75,727, being 74·14 per cent. of the number on the rolls. The number of teachers employed was 9,190, consisting of 3,729 males and 5,461 females.

The attendance at Private Schools had increased from 18,317 scholars in 1881 Private to 19,746 scholars in 1882, showing an increase of 1,429 pupils. There were 491 of Schools, these schools in existence during the year 1882, in which 1,154 teachers were

The amount expended by the Colonial Treasury on schools under the Depart-Public Inment of Public Instruction during the year 1882 was £618,800. Fees received struction during the year amounted to £51,312, so that the actual outlay was £567,488.

The following figures show the number of each description of school under the Public Instruction Department, and the number of scholars attending during the year 1882:—

Public Schools Provisional Scho Half-time Evening	•			No.  	of Schools. 1,229 188 81 36	No. of Scholars. 151,608 4,732 1,881 1,269
	Totals				1,534	$\frac{1,209}{159,490}$
Church of Engla	ınd		•••		42	11,927
Roman Catholic		• • •		• • •	75	16,595
Presbyterian Wesleyan	•••	• • •		• • •	$^2$	174
Hebrew	•••	•••	•••		4.	752
33.002011	•••		•••	1	1	203
	${\bf Totals}$	•••			124	29,651

The total number of those schools was 1,658, and of scholars 189,141. The

total number of teachers engaged was 2,926.

The summary return of schools, teachers, &c., gives the total number of all who were receiving instruction during the year to have been 211,037, to which must be added the number of scholars in private schools; and we have a general total of 230,783 scholars in the various schools of the Colony during the year 1882.

On page 21 will be found decennial returns giving the number of students in the University of Sydney, the number attending lectures, &c.; also a like return of the number of graduates, and a return of the receipts and expenditure of Sydney

University for the past ten years.

Art Gallery.

The return of the Art Gallery, which is on page 22, shows that the total amount received from the Government to the end of the year 1882 was £30,019. The sums expended in the purchase of paintings, water-colour and other drawings, engravings, statuary, &c., are stated, together with the wages paid and other There is also a column giving a description of presentations and expenses incurred. the names of donors.

**A**ustralian Museum.

The number of visitors to the Australian Museum for the year 1882 was Visitors on week days numbered 81,596, and those on Sundays 52,445. The expenditure for the year amounted to £7,543 on behalf of purchases, and £2,230 for salaries and wages, making a total outlay of £9,773.

Free Public Library.

From the return of this Library we find there were 54,937 volumes, pamphlets, and parts at the close of the year 1882. The number of volumes presented was 252. The number of visits recorded was 135,731. The sum of £2,471 was expended by the Government, exclusive of salaries and maintenance.

Schools of Arts, Public Libraries, &c.

Gaols.

There were seventy-nine Schools of Art, Public Libraries, &c., in the Colony at the end of the year 1882. The table, which will be found on pages 24 and 25, shows date when first opened, whether premises are freehold or leasehold, cost of erection, amounts received from Government and from private contributions, number of volumes of books, and number of visits paid.

The number of prisoners received into the various Gaols of the Colony during Of this number 14,244 were under sentence. Of the the year 1882 was 17,413. total number received we find 84.21 per cent. could read and write, 3.54 per cent could read only, and 12.25 per cent. were unable to read.

We now come to the birthplaces and religions of prisoners received into the several Gaols. The percentages which the birthplaces bore to the number of distinct persons received into the several Gaols is as follows:-

> Australian Colonies ... 34.44 England and Wales ... 24.06 Ireland... 26.907.22Scotland ...

Of these nationalities we find 49.85 per cent. were Protestants, and 48.14 per cent. Roman Catholics.

The proportions of the birthplaces of the people to the total population of the Colony at the Census of 1881 were as follows:

Australian C	olonies	 	 		 68.12
England and	Wales	 	 	•••	 14.72
Ireland		 	 		 9.21
Scotland			 		 3.34

By the same Census we find that Protestants formed 68.73 per cent., and

Roman Catholics 27.63 per cent. of the total population.

Supreme and Circuit Court cases, &c.

On page 54 and subsequent ones are returns showing the number of Supreme and Circuit Court cases; also the number of Quarter Sessions cases in the several In addition to these are returns of convictions, execudistricts of the Colony. tions, offences reported to the police, apprehensions, and summonses, summary convictions, &c.

#### PART III.

#### TRADE AND COMMERCE.

Imports and Exports.

The general total value of Imports for the year 1882 amounted to £21,281,130, and Exports reached the sum of £16,716,961, the excess in value of Imports being The value of the total trade of the Colony amounted to £37,998,091, £4,564,169. Imports being an increase on the previous year of £4,539,262.

Imports were £3,871,804 in excess of the figures of the previous year, and Exports show an advance of £667,458. The trade per head of estimated mean population was £47 13s. Import trade was £26 13s. 9d., and Export trade £20 19s. 3d. per head of population.

The following figures show the Countries importing, and their values, as

compared with the previous year:

United Kingdom British Possessions Foreign States	 1882. £11,155,917 7,924,479 2,200,734	1881. £8,986,838 6,633,107 1,789,381	Increase. £2,169,079 1,291,372 411,353
	21,281,130	$\overline{17,409,326}$	3,871,804

The value of Exports for the year 1882 and previous year, to the United Kingdom, British Colonies, and Foreign States, is shown by the following figures:—

United Kingdom British Colonies Foreign States	1882. £7,309,691 8,200,396 1,206,874	$1881. \ \pounds 7,561,114 \ 7,189,544 \ 1,298,845$	Increase. £1,010,852	Decrease. £251,423 91,971
	16,716,961	16,049,503		

Of the total Exports of the year we find £13,208,459 was the value of the produce and manufactures of the Colony, and the remaining portion of Exports, to the value of £3,508,502, consisted of British, Foreign, and other Colonial produce and manufacture.

Among the list of articles of export by far the largest item is that of wool, which amounted to £7,433,091 in value, the produce of the Colony. Great Britain stands first on the list as a customer of this staple product, with a value of £4,033,533, and the Colony of Victoria comes next, with a value of £2,394,988. The greater part, if not the whole of this last-named amount, is, no doubt, the value of wool exported from this Colony to Great Britain or other countries vid Melbourne.

#### SHIPPING.

The number of vessels entering the various ports of the Colony during the year 1882 was 2,437, consisting of 1,179 sailing and 1,258 steam vessels. The tonnage of sailing ships was 673,188, and of steam-ships 1,013,432; in all a total of 1,686,620 tons. The crews employed numbered 15,792 hands in sailing and 46,141 in steam ships, making a total of 61,933 hands. Out of the 2,437 vessels arriving, we find 627 were British, 1,603 belonging to British possessions, 72 American, 26 French, and 73 German, the remaining 36 belonging as stated in the return. number of vessels which cleared at the various ports of the Colony was 2,340. Of this number 1,127 were sailing and 1,213 steam vessels, the tonnage of the former being 626,814, and of the latter 983,231, making a total of 1,610,045 tons. number of hands was 58,840, sailing ships employing 14,425, and steam-ships 44,415.

During the year 1882 there were 65 vessels built, of an aggregate of 4,734 vessels built

tons, and 128 vessels were registered, with an aggregate of 22,010 tons.

On page 178 will be found a return of stocks in Bonded Warehouses at the Bonded

end of the year 1882.

The total Revenue collected by the Department of Customs, from the 1st Customs January to 31st December, 1882, amounted to £1,514,263. The principal sources revenue, &c. of this revenue were as follows:—Spirits, wine, and beer, £786,062. More than Tobacco and cigars 88 per cent. of this sum was received as duty on spirits alone. realised £128,657; tea, £87,829; sugar (refined and raw), £46,311; dried fruits, £51,522; rice, £15,224; opium, £12,961; specific duties, £280,015. Under the heading Pilotage, £26,455 was received, and Harbours and Lights Rates produced £13,553.

#### PART IV.

#### MILLS AND MANUFACTURES.

At the end of the year 1882 there were 166 mills in the Colony for grinding The aggregate horse-power of these mills was 3,025. and dressing grain. number of hands employed was 703, and there were 403 pairs of stones in operation. In 156 of these mills the motive power was steam, amounting to 2,929 horse-power.

Manufacto-Works,

Page 182 gives a return showing the number of mills for grinding and dressing grain in each Electoral District of the Colony. On page 184 is a return of the number of manufactories, works, &c., in each Electoral District. The number of manufactories established and the various kinds of machines used will be seen on The general total number of manufactories, works, &c., in the Colony at the end of the year 1882 was 3,036, employing a total of 32,660 hands, viz., 30,556 males, and 2,104 females. The following table gives a general description of manufactories and works employed in certain industries connected with the agricultural, pastoral, and other interests of the Colony:

		politan ricts.	Cour Distr		Genera	l total.
	. No.	No. of hands.	No.	No. of hands.	No.	No. of hands.
Connected with or dependent on Agriculture Raw materials, the production of the Pastoral	21	818	157	2,553	178	3,371
Interest	. 97	1,458	234	1,922	331	3,380
Articles of Drink, &c., &c.	69	1,368	247	869	316	2,237
Building Materials and Plastic Manufactures Machine Manufactories, Brass, Lead, and Iron	219	2,626	722	4,060	941	6,686
Works, &c	146	2,741	58	401	204	3,142
Miscellaneous Works and Manufactories	456	8,896	610	4,948	1,066	13,844
	1,008	17,907	2,028	14,753	3,036	32,660

 $\dot{\mathbf{Woollens}}$ manufac-tured.

Mills.

There were eight establishments in operation for the manufacture of Woollens during the year 1882. One of these has either neglected or refused to supply me with information. From the other seven mills we find that Cloth and Tweed was manufactured to the extent of 169,225 yards. From the decennial table we find that this industry appears to be in a languishing condition, as compared with the production of former years.

Soap and

Tobacco.

Sugar, &c.

Sugar Refineries

Tallow and Lard.

Colonial Spirits.

Taxes. Duties, Fees,

The manufacture of Soap and Candles was carried on in thirty-six establishments, the production being 112,513 cwt. of Soap, and 27,377 cwt. of Candles.

The manufacture of Tobacco for the year 1882 amounted to 22,814 cwt.production of seventeen establishments. This quantity is in excess of that for the years 1880 and 1881, but lower than that of 1879.

During the year 1882 there were eighty-six mills in operation for the manufacture of Sugar. Seventy of these were worked by steam, with an aggregate of 978 horse-power, and sixteen were worked by cattle, with an aggregate of 49 horse-power. The quantity of Sugar produced was 210,568 cwt., and of Molasses, 623,247 gallons.

There were two refineries in operation during the year 1882, and 508,500

cwt. was the quantity produced.

The number of boiling-down establishments for the year 1882 was thirty-The aggregate quantity of Tallow obtained was 199,315 cwt. The number nine. of Sheep slaughtered was 168,920, and of Horned Cattle, 21,574. The number of Pigs slaughtered was 1,655, and the produce in Lard amounted to 9,000 lbs. refuse from butchers' shops supplied a large quantity of the Tallow.

The quantity of Rum distilled from Molasses in the year 1882 was 118,066 proof gallons. These figures show a large increase on those for 1881 and 1880, but an actual decrease on the production of the five previous years.

#### PART V.

#### MONETARY AND FINANCIAL.

The first portion of this part of the volume of Statistics is composed of Schedules of Taxes, Duties, Fees, and other sources of revenue, specified under the respective laws or authorities under which they are derived. Also, returns showing the rate per cent. per annum Discount on Local Bills and Rates of Exchange on Bills on London in the year 1852, and the Rates of Interest allowed to depositors by the Banks.

The total amount of Coin and Bullion in the Sydney Branch of the Royal Coin and Bullion Mint and the several Banks of the Colony on 31st December, 1882, was £2,839,106.

Of this sum Coin represented £2,672,799, and Bullion £166,307.

The following is an estimate of the amount of Gold, Silver, and Bronze Coin in the Colony at the close of the year 1882:—Gold, £5,561,066; Silver, £364,550; Bronze, £20,501; in all a total of £5,946,117. A return of new Silver and Bronze Coin issued in the year 1882 and previous years will be found on page 235, and also a decennial return of worn Silver Coin withdrawn from circulation.

The amount of Notes of the several Banks in circulation on the 31st Paper cur-

December, 1882, was £1,764,222, the average for the year being £1,632,614.

A general Abstract of the sworn Returns of the average Assets and Bank Liabilities and Liabilities and of the Capital and Profits of the several Banks of the Colony for ties and Assets.

each quarter of the year 1882 is given on pages 236 and 237.

The total number of Depositors in the various Savings Banks of New South Savings Wales on the 31st December, 1882, was 42,274, with a credit of £1,856,641, the Bank of New Wales. increase on the previous year amounting to £129,439. Sydney Depositors numbered 33,412, with a credit of £1,466,086; and the number of Country Depositors was 8,862, with a credit of £390,555. The rate of interest paid to Depositors on amounts not exceeding £100 was 5 per cent. The rate charged for money advanced on mortgage was 5 per cent. from the 1st January to 9th December, and  $5\frac{1}{2}$  per cent. afterwards to the end of the year. The Reserve Fund showed a credit of £162,600.

The following table gives the number of Depositors, and the amount of their

deposits, arranged in accordance with certain specified sums:-

	No.	Amount.
Under £20 Between £20 and £50 ,, 50 and 100 ,, 100 and 200 ,, 200 and 300 £300 and upwards	20,502 7,524 6,521 7,392 183 152	£ 116,583 254,164 478,224 825,580 43,703 138,387
Total	42,274	£1,856,641

The number of Depositors on the 1st January, 1882, was 40,532, and the number on the same date in 1883 was 42,274, showing an increase of 1,742 Depositors.

There were 233 Government Savings Banks in operation in the year 1882 in government various parts of the Colony. The number of accounts open at the close of the year Savings Banks. 1881 was 31,852. There were 20,968 accounts opened during the year 1882, and the number of accounts closed during the same period was 13,967, leaving 38,853 accounts open at the close of 1882. The balance at credit of depositors on 31st December, 1881, amounted to £971,501, and on the same date in 1882 it was, As compared with the year 1881, we find the increase in the number of accounts was 7,001, and the balance to credit of depositors had advanced by £186,953.

The quantity of Gold received at the Mint for coinage during the year 1882 Gold received was 401,559 ounces, valued at £1,477,134. The value of coin issued was £1,324,000, and issued was £1,324,000, at the Mint, and of bullion, £149,008. The revenue of the Mint for the year amounted to £8,987, which was obtained as follows: From Mint charges on gold, £4,686; from silver, £3,001; and from other sources, £1,300.

The total earnings of the Railways of the Colony for the year 1882 amounted to Railways and Of this sum £582,424 was received under the heading of "coaching," Tramway and £1,106,770 for carriage of goods, miscellaneous receipts being £9,669. The expenditure for working expenses amounted to £934,635, which leaves £764,228 as the net earnings over working expenses. The total number of passengers carried during the year was 8,984,313, and the number of tons of goods was 2,557,260.

The return of Tramways shows the number of passengers who travelled during the year 1882 was 15,269,100, and the receipts from these amounted to £125,836, which, with the miscellaneous receipts (£365), brought up the total earn-The expenditure on working expenses came to £117,461, which ings to £126,201. gives the sum of £8,741 as the net earnings.

The Camden Tramway carried 27,138 passengers during the year. The return from this service amounted to £1,287, and £865 was received for the carriage of goods, making the total earnings £2,152. Working expenses absorbed £2,720, and

were in excess of earnings by £568.

The return of Electric Telegraphs shows the number and value of Telegrams Electric Telegraphs. sent from each station in the Colony during the year 1882. The following table shows the aggregate of the business transacted :-

	Messages—No.	Value of Trans- mitted Messages.	Amount due New South Wales
Colonial	£ 1,952,738	£ 112,537	£ 112,537 3,661
Intercolonial balances	6,863	37,085 3,932	2,130
Total messages		153,554	120,265

Post Offices.

From the decennial return of Post Offices, Letters, &c., we learn there were 1,005 Post Offices in the Colony in the year 1882, and 169 Receiving Offices. number of persons employed was 1,824. The extent of postal lines was 23,923 The number of letters transmitted in the year was 29,326,500, consisting of 3,589,200 foreign and 25,737,300 inland and town letters.

Newspapers forwarded by post numbered 18,082,300, viz., 2,720,600 foreign and 15,361,700 inland. There were also 1,262,800 packets and book parcels carried during the year; of these, 1,044,200 were inland, 218,600 foreign.

The income of the year amounted to £229,911. A foot-note to the return states that the total collections for the year amounted to £24,000 more than this sum, and was transferred to Stamp Duties as approximate value for postage stamps used for duty stamps purposes.

The expenditure for the year was £288,186, which amount does not include outstanding liabilities, but is the total sum expended during the year, irrespective of

date of claims.

There were 390 Money Order Offices in the Colony in the year 1882. number of Orders issued was 247,716, covering an amount of £883,523 14s. 5d. The number of Orders paid was 218,354, representing the sum of £772,026. revenue received for commission on Orders was £10,027.

On page 251 will be found a return giving the number and value of Money Orders issued in New South Wales and payable at various parts of the world, and Orders issued from various parts of the world and payable in New South Wales.

Immigration: Expenditure.

Money

Orders:

The amount of money paid out of the Revenues of the Colony on account of Immigration in the year 1882 was £46,130. The distribution of this sum was as follows: Expenses in England, £26,057; Gratuities to Surgeon-Superintendents, &c., £3,726; lodging, maintenance, &c., of Immigrants after arrival, and salaries The number of Immigrants introduced was and contingent expenses, £16,347. 3,233.

Naval and Military
Expenditure.

The expenditure incurred in the year 1882 on account of Defence and for Naval and Military services was as follows:—Military, £60,798. This sum includes £39,756 expended in completing the fortifications of Port Jackson, and £17,286 in Colonial Military Stores and Gunpowder Magazine. The Permanent and Volunteer Forces absorbed £73,427; under the heading Naval, £17,696, of which sum £11,653 was appropriated to maintain the ship "Wolverene." The general total amount expended was £151,921. On

On pages 253, 254, and 255 will be found returns showing the total esti-Local mated value and annual value of ratable property in the several *Boroughs* and <sup>Revenues.</sup> *Municipal Districts* of the Colony at the time the last rate was struck; also the receipts and expenditure, &c., in the Municipal year commencing 7th February, 1882, to 5th February, 1883. The receipts distinguish the amounts received from ordinary rates from other sources of revenue. The amounts expended for various purposes are also given in separate columns, and the total extent of roads and streets in each Borough or Municipal District.

Immediately following the Municipal Returns is a return showing the Road Trusts. receipts and disbursements of the several Road Trusts for the year 1882, with the

number of miles of road under the care of the Commissioners.

#### PART VI.

#### PRODUCTION.

The estimated quantity of Gold produced in New South Wales in the year Gold. 1882 amounted to 129,233 ounces, valued at £491,594. The following figures give the quantity, value, &c., received at the Mint for coinage from the several Gold Districts of the Colony:—

	Weight.	Gross Value.	Per Ounce.
Western	Ozs. 40,947	£ 153,774	£ s. d. 3 15 1
Southern	48,294	189,652	3 18 6
Northern	14,300	49,323	3 9 0

From the return of the estimated quantity and value of Gold, the produce of New South Wales from the year 1851 to 1882, we find that during this period the

total quantity raised was 9,310,501 ounces, valued at £34,518,708.

There were 39 Coal-mines in operation during the year 1882. The total Mines output was 2,109,282 tons, valued at £948,965. The total number of hands employed was 4,647. The produce from the Northern Coal-fields amounted to 1,569,517 tons, the average price per ton being about 9s.  $1\frac{1}{2}$ d. The quantity raised from the Southern and Western Fields was 539,765, of the value of £233,028, which gives an average of 8s.  $7\frac{1}{2}$ d. per ton.

During the year 1882 there were 48,065 tons of Shale raised, of the value of shale £84,114, the average price per ton being about 35s. This industry gave employ-

ment to 317 miners.

The quantity of Copper Ore raised and Copper smelted in the year 1882 was Copper Ore 4,536 tons, valued at £250,175. The value of smelted Copper from the Cobar Mine and Copper alone is given as £207,050, and from Rockley as £32,550.

From the Tin-producing districts of the Colony we have a return of 7,595 Tin. tons, valued at £416,495. The largest quantities of this metal were obtained from

Tingha and Emmaville.

From Lithgow the production of Iron for the year 1882 was 7,476 tons, of Iron.

the value of £37,224.

The return of Live Stock in the several Electoral Districts of the Colony for Live Stock the year ending 31st March, 1883, will be found on page 261. The total number of Horses was 328,026, of Horned Cattle, 1,859,985, and of Sheep, 31,796,308. The number of Pigs was 154,815. From the decennial return it will be seen that the number of Live Stock in the year under review had decreased, as compared with the previous year, Horses by 18,905, Horned Cattle by 320,911, Sheep by 1,266,546, and Pigs by 59,101.

The Abstract Return of Agriculture for the year ending 31st March, 1883, Agriculture shows the number of holders of land of 1 acre and upwards, the extent and nature of holdings, and the area under different kinds of crops, with the produce thereof, in

each Electoral District of the Colony.

The total number of holders of land was 39,760, with an aggregate area of 30,714,350 acres, of which 27,352,628 were freehold, and 3,361,722 leasehold. total area under crop was 733,583 acres. Land enclosed but not in cultivation covered an area of 24,977,048 acres, and there were 5,003,719 acres unenclosed. As compared with the previous year, the extent of land in cultivation had increased by 88,515 acres, and land enclosed but not in cultivation by 2,978,563 acres.

The following table shows the number of acres under each kind of crop and

the produce of the same:—

				Acres.	. Produce.
Wheat				247,361	4,042,395 bushels.
Maize				118,180	4,057,635 ,,
Barley			• • •	6,473	133,050 ,,
Oats				24,818	617,465 ,,
Rye				1,031	17,380 ,,
${ m Millet} \dots$				200	3,066 ,,
Potatoes				14,462	43,461 tons.
Tobacco .				1,815	17,540 cwt.
Sorghum and	l Imphee			37	628 ,,
Arrowroot				14	16,034 lbs.
9	Productive			6,362	11,650,688 ,,
Sugar-cane {	Productive Unproductive			7,176	***************************************
Sown Grasse	es, Ōats, Whea	at, &c.,	for		•
Hay				179,567	242,921 tons.
	s, Oats, Wheat,	, Sorgh	ıum,	•	
&c., for	Green Food fo	r Cattl	e	92,606	

Vines covered an area of 4,448 acres, the produce in the aggregate being 543,596 gallons of wine, and 1,440 tons of grapes as fruit for table use.

Gardens and Orchards occupied 17,060 acres and Orangeries 6,716.

estimated quantity of Oranges produced was 4,978,829 dozens.

The average yield of Wheat per acre was about 16½ bushels, of Maize,  $34\frac{1}{2}$  bushels, of Barley,  $20\frac{1}{2}$  bushels, of Oats, 25 bushels, of Potatoes, 3 tons.

#### PART VII.

#### MISCELLANEOUS.

Railways.

The actual amount expended on the finished lines of Railway was £15,338,494. The amount expended on unfinished Railways to the 31st December, 1882, was £1,438,149.

The total amount expended in the year 1882 was £1,895,071.

Tramways.

On the finished lines of Tramway, at the close of 1882, the sum of £447,939 had been expended, and a further sum of £10,206 on unfinished lines. The total amount expended on account of Tramways in the year 1882 was £236,979.

The sum expended on Telegraphs during the year 1882 was £44,371.

Telegraphs. Roads, Bridges, &c.

Roads and Bridges absorbed £577,864 during the year, and the Harbours and Rivers Department £596,332, and £335,077 was expended on the various Public Buildings of the Colony.

Meteorology.

Abstracts of Meteorological Observations taken at Sydney Observatory and at various stations in the Colony during the year 1882 will be seen on pages 306 to 313.

Real and Estates.

The total number of Deeds registered during the year 1882 in the Registration of Deeds Office amounted to 24,136. In this number is included 9,097 Transfers of The total amount of consideration money was £12,701,751, Conditional Purchases. which is exclusive of £57,773, being the sum expressed in Leases exceeding a period of three years.

The total number of Mortgages registered was 4,159, representing the sum of £4,924,595; and there were 2,051 Discharges of Mortgage registered, of the

value of £1,676,224.

Preferable Liens on Wool numbered 1,289, the security being 4,837,667 sheep, and the sum raised amounting to £801,174.

1,074 Live Stock Mortgages were also registered to secure the sum of £3,391,984, the security consisting of 3,865,331 Sheep, 112,441 Horned Cattle, and

and 8,391 Horses. The amount expressed in 258 Discharges on Live Stock was The sum of £40,379 was secured on 854 Liens on Growing Crops.

The number of applications for Certificates of Title under the Real Property Real Property Act (26 Vic. No. 9) during the year 1882 was 287. The area of land included in these applications amounted in the aggregate to 54,937 acres, valued at £837,883. Comparing the area and value of land applied to be brought under the provisions of the Real Property Act in the year 1882 with former years, we find a large increase on any one year of the decade. The total number of transactions registered under the Real Property Act in 1882 was 12,579. The amount expressed in Transfers was £2,960,405, in Mortgages £4,710,855, in Discharges of Mortgage £2,417,460, and in Encumbrances £2,200, making a total of £10,090,920. The number of new Certificates of Title issued was 5,424, and the total fees paid into Consolidated Revenue amounted to £14,617. There were 8,965 Crown Grants registered under the Real Property Act in the year 1882, the combined area of which was 1,257,449 acres, purchased at the sum of £1,402,722.

Under the heading Civil Justice are returns showing the business of the Civil Justice. Supreme and Circuit Courts and Divorce and Matrimonial Causes Court during the year 1882. Also, the number of Civil Cases tried in the Supreme and Circuit Courts, and the number of Suits commenced in the several Districts Courts of the

Colony, during the twelve months preceding the 1st day of March, 1882.

Page 319 gives a decennial return of the amount of Fees collected in the Supreme Court and Departments of the Master-in-Equity and the Prothonotary, and a decennial return Equity Fees Intestate of Intestate Estates.

During the year 1882 there were 734 Insolvencies, of which 686 were Insolvencies. voluntary and 48 compulsory. The aggregate amount of Liabilities, as shown in Insolvents' Schedules, was £307,084. The amount of Deficiency shown in the Insolvents' Estates was £139,208, which is the lowest sum of any one year in the decade

The number of Miners' Rights issued at the several Gold-fields of the Colony Miners' There were also 1,090 Mineral and 1,175 Business Rights, &c. in the year 1882 was 12,445. Licenses issued. By far the larger portion of these were issued at Local Offices.

The number and description of Machines employed in Quartz and Alluvial Gold-mining

Mining on the various Gold-fields in the year 1882 will be seen on page 321. The number of Publicans' Licenses issued in the Colony during the year Publicans'

1882 was 3,063, showing a decrease of 373 on the previous year.

Pages 323 to 325 are devoted to returns showing the distribution of the Military. Regular Military Forces, the Volunteer Force, and Naval Brigade, on the 31st Also, a return giving the number and calibre of Artillery Guns.

The total number of Electors on the Rolls of the several Electoral Districts Electors and Colony at the General Election in 1882 was 106 280. The result of the Voters. in the Colony at the General Election in 1882 was 196,289. In nearly all of the Districts in which the Elections were contested the number of persons who voted

and the number of persons who recorded informal votes are also shown.

The general total number of Electors on the Rolls of the several Boroughs Registered

The several Rolls of the several Boroughs Registered Rolls of the several Boroughs Registered Rolls of the several Rolls was Electors and Rolls of the several Rolls of and Municipal Districts for the Municipal Year, ending 5th February, 1883, was Voters in The return gives the number of Electors entitled to one, two, three, or four Boroughs, and votes, and sundry other details.

On page 328 will be found a return showing the number of persons vaccin-vaccination, ated by the Government Vaccinators during the year 1882, and an additional return

of the same nature for the year 1881.

In the decennial return of lands sold, otherwise than conditionally, it will Land Sales, be seen that the quantity of land sold in the year 1882 amounted to 1,029,998 &c., &c. acres. The number of acres sold conditionally during the same period was 2,392,219 acres. The total amount actually received during the year under these headings, including interest on Conditional Purchases, &c., was £2,455,041. The revenue received from Lands and Gold-fields in the year 1882 was as follows:-

Under Lands	Alienation Act		 	٠ ٠		£2,297,584
. ,,	Occupation Act	•••	 	• • •	•••	306,949
,,	Gold-fields Act	, <b></b>	 •••			22,055
Miscellaneous		•••	 	•••		31,023
		•				£2,657,611

Page 333 gives a return of land set apart for Public Purposes during the year 1882, and immediately following is a return showing the areas of land Alienated and Unalienated in each County in the Colony on 31st December, 1882.

The total area of land alienated in virtue of Volunteer Land Orders at the end of the year 1882 amounted to 149,450 acres. The area of land leased for Pastoral Purposes at the close of the year 1882 was 227,756 square miles, the rent payable for which amounted to £306,949.

I have the honor to be, Sır., Your obedient servant, EDWD. GRANT WARD, Registrar-General.

## STATISTICAL VIEW OF THE PROGRESS OF THE COLONY OF NEW SOUTH WALES, FROM THE YEAR 1821 TO 1882 INCLUSIVE.

						SCHOOLS.	сомміт	r-	MILLS M	AANUFAC-	NUMBER OF		LIVE S	TOCK.		COAL F	RAISED.	LAND	SALES.		SHIP	PING.				EXPORTS, 1	THE PRODUC	E OF THE C	OLONY.			VALUE	VALUE	REVE	NUE.	EXPENDITU	RE.
YEAR.	POPULAT	rion. BIRT	HS. MAI	RRIAGES.		Number of	MENTS F	OR CONVIC-	FOR 7		ACRES UNDER	Transper	Horned Cattle.	SHEEP.	Pies.	QUANTITY.	VALUE.	QUANTITY.	AMOUNT		WARDS.	Number ]	VARDS.	Woo	)OL.	TALLO		OIL, &c.	Gold.*		COAL.	OF TOTAL IMPORTS.		GENERAL.	Loans.	ORDINARY.	YEAR
						Schools. Scholars.			GRAIN. WO	ORKS, &c.	CROP.	Horses.	HORNED CATTLES.	SHEET.		<b>W</b>	, 111011		RECEIVED.	Number of Vessels.	Tonnage.	of Vessels,	Tonnage.	Quantity.	Value.	Quantity.	Value.				untity. Valu	10.			HOAKS.	OADINARI.	JOANS.
1821	b 29,7	783						******								$ ext{tons.}$	£	acres.	£					lbs.	æ	cwt.		1	ozs	+	ons.	£ £	æ	£ 36,231	£	£	£   1821
1822	30,7							,,,,,			**********			138,755		•••••	•••••			71	22,924 20,824	1	20,793 22,332	172,880 198,240							650 S	241	•••••	45,210	*****	46,429	1822
1823	31,7 32,7				•••••									177,935 184,836			*******		279					275,760			ŀ							49,471			1823     1824
1824 1825	33,6	1	142	239	392						$45,514\frac{1}{2}$	6,142	134,519	237,622	39,006	•••••	•••••		5,548	85	24,559	1	22,688	411,600	40 904	•••••					100 1			71,682		-	1825
1826	34,6		529	278	502			******		•••••									2,596 $2,274$	103	17,178 26,508	1	17,020 14,501	552,960 407,116	48,384 24,306			21 200				$\begin{bmatrix} 360,000 \\ 71 \end{bmatrix} = 362,324$		72,221 79,310		114.510	$\begin{array}{c c} \dots & 1826 \\ \dots & 1827 \end{array}$
1827 1828	35,6 b 36,5	l	881	317	632			917			71,523	12,479	262,868	536,391					5,004	137	32,559	1 1	20,186	834,343	40,851	••••	1	·					1	96,713		97,952 .	1828
1829	41,4	450	380	336	615	54 2,003		1			***************************************		•••••	•••••		780 4,000	394 1,800		2,710 $943$	158 157	37,342 31,225	1	37,586 28,822	1,005,333	63,555 34,907			(0.471			$\begin{bmatrix} 218 \\ 42 \end{bmatrix}$	51 601,004 420,480	161,716 141,461	102,785 104,729		109 195	1829 1830
1830 1831	46,3 51,1		383   911	339 436	570 615			961	54 72	68	•••••					5,000	2,000		2,597	155	34,000	1 1		1,401,284	75,979			5 060		••••	196 1	21 490,152		121,066		109 999	1831
1832	53,5		254	619	880				78	63	.,,,,,,,,,					6,000	2,100	20,860	12,509	189 210	41,350 50,164		,	1,515,156 1,734,203	73,559 103,692	983		GOEE			990	604,620 713,972	1	135,847 164,741		· '	1832
1833	<sup>b</sup> 60,7		560 357	698 705	1,150			695	60 71	62 58	60,520 $74,811$					328 8,490	$124 \\ 3,750$	29,001 91,399	$24,956 \ 41,844$	245	58,532			2,246,933	213,628			7 994		2	,040	001 000		205,443	•••••	199.660	$ \begin{array}{c cccc} & 1833 \\ & 1834 \end{array} $
1834 1835	66,2		803	744	1,453			771	76	82	79,256					12,392	5,483	271,947	80,784	260	63,019	1		3,893,927	299,587	500	1	1				12 1,114,805		274,591	•••••		1835
1836	ь 77,0	1		774	1,628	3,391			66	77	87,432 92 125		•••••			12,646 $16,083$	5,747 $7,828$	389,546 370,376	126,458 $120,427$	269 400	65,414 80,114			3,693,241 4,448,796	$369,\!324$ $332,\!166$	500	7 000	29 100	1		$egin{array}{c c} ,724 & 1,7 \ 741 & 1,1 \ \end{array}$		748,624 760,054	$330,579 \\ 354,802$	•••••	905,900	$ \begin{array}{c cccc} & 1836 \\ & 1837 \end{array} $
1837 1838	85,2 97,9	1	270   336	970	1,799 2,104	5,843		•••••	74		92,125 $92,912$					17,220	8,399	316,160	116,324	428	91,777	409	93,004	5,749,376	405,977	276	695 19	7,644		1	,388 1,1	1,579,277	802,768	335,294	•••••	499,396	1838
1839	114,3	1	335	1,157	2,496	166 6,790		912	77	100	95,312		,		·····	21,283 30,256	10,441 16,498	272,619 189,787	152,962 316,626	563 709	135,474 178,958	1 ' 1	· 1	7,213,584 8,610,775	$442,\!504$ $566,\!112$	166 436		24.144		$egin{array}{cccccccccccccccccccccccccccccccccccc$		$egin{array}{c c} 300 & 2,236,371 \ 324 & 3,014,189 \ \end{array}$	948,776 1,399,692	458,301 683,112		570.099	1839 1840
1840	129,4		233	1,631 1,924	2,382 2,894	167   9,040 209   9,632		832 725	97 85	61	$126,\!116$ $115,\!130$					30,256	20,905	109,707	90,387		183,778			8,390,540	517,537		-	27 470				2 527 988		493,980		999 900	1840
1841 1842	b 149,6 159,8	·	333	2,511	2,717	257 11,174		693	117	69	126,874	56,585	897,219	4,804,946	46,086		23,940		14,574	628	143,921		1	9,428,036	595,175	5 600		′		1 -				428,731		· 1	1842
1843	165,5	541 7,1			2,293	317 12,507		654	121	95 96	$146,165 \\ 144,661$	62,017	1,017,316 1,159,432	5,055,337 5,604,644	57,767 56,242	25,862 $23,118$	16,222 $12,363$	5,227 4,260	11,297 $7,402$	558	110,864 87,539	1	· ·	12,704,899 13,542,173	685,647 645,344	5,680 56,609		57 409		$egin{array}{cccccccccccccccccccccccccccccccccccc$		$\begin{array}{c ccccccccccccccccccccccccccccccccccc$	1	350,891 310,953	•••••	945 594	$ \begin{array}{c cc} & 1843 \\ & 1844 \end{array} $
1844 $1845$	173,3 181,5	1	956 522	1,815 1,837	$2,141 \\ 2,128$	$\begin{array}{c ccccccccccccccccccccccccccccccccccc$		616 594	134 145	121	163,979	82,303	1,348,022	6,202,031	60,008	22,324	8,769	7,747	18,451	1	105,352	614 1	103,961	17,364,734	1,009,242	71,995 1	1	6,804		2	1	$728 \mid 1,233,854$	1,555,986	366,687		202 760	1845
1846	b 196,7	704 8,4	173	1,796	2,550	394 19,033		651	138	124	183,360	88,126	1,430,736	7,906,811	45,600	38,965	13,714	7,683	27,060	767 878	141,467	1	134,998   1 168,664   2	$\begin{array}{c c} 16,479,520 \\ 22,379,722 \end{array}$	1,019,985 1,272,118	20,357 69,690 1		70,126 . 30,528 .	••••			$\begin{array}{c ccccccccccccccccccccccccccccccccccc$		352,778 396,260		,	1846
1847	205,0		910		2,694 2,587	438 21,814 462 23,374		551	144 172	$\begin{array}{c} 122 \\ 133 \end{array}$	165,784 $164.664$	$\begin{array}{ c c c }\hline 104,\!271 \\ 113,\!895 \\ \hline\end{array}$	1,614,967 1,752,852	10,071,625 11,660,819	62,670 70,875	40,732 $45,447$	13,750 $14,275$	28,726 21,480	$62,801 \\ 47,262$	996	154,904 199,304	945 1	′	22,969,711	1,240,144	, , , , , ,		20,000	·	6		$\begin{array}{c c}  & 1,552,529 \\  \hline  & 1,556,550 \end{array}$		396,863		400 501	1847
1848 1849	220,4 $246,2$	,	826 842	2,365	3,435	558 25,682		668		186	182,739	121,859	1,810,213	12,102,540	58,674	48,516	14,647	36,257	85,784	898	218,967		,	27,963,530	1,238,559	1 ' 1	· .	· 1				593 1,793,420		575,692		, 1	1849
1850	265,5			2,825	3,379	659 28,604			182	206	$198,056\frac{1}{2}$	,	1,738,965	13,059,324 $7,396,895$	61,631 65,510	$71,\!216$ $67,\!610$	23,375 25,546	52,483 24,030	156,698 64,425	976 553	234,215 $153.002$	$\begin{vmatrix} 1,014 & 2 \\ 503 & 1 \end{vmatrix}$		82,361,829 15,269,317	$\begin{array}{c} 1,614,241 \\ 828,342 \end{array}$	$\begin{vmatrix} 217,878 & 3 \\ 86,460 & 1 \end{vmatrix}$	,	$29,368 \mid \ 25,877 \mid 14.$			$\begin{array}{c ccccccccccccccccccccccccccccccccccc$		1	575,794 406,056	57,917 80,642	444 100 c	1850
1851	ь 197,1		675	1,915	2,600 3,605	423   21,120 351   23,668		574 527	151 145	140	$153,117\frac{1}{4}$ $131,730\frac{1}{4}$	116,397 123,404	1,375,257 1,495,984	7,390,393	78,559	67,404	36,885	26,550	55,808	721	197,366			11,086,974	676,815			84,562 81			,794 109,9	, ,		537,961	144,176	600 999	1852
1852 $1853$	208,2		866 860	2,569	4,176	420 25,660		604	143	141	$139,014\frac{1}{4}$	139,765	1,552,285	7,929,708	71,395	96,809	78,059	73,675	211,039		336,852			16,358,869	999,896	90,675 1		25,490 54			.,501 81,0	1		828,725	158,752		0,000 1853
1854	251,8	815 9,6	363	2,761	4,511	413 25,953		637	140	146	$131,857$ $171.100\frac{1}{2}$	148,851 158,159	1,576,750 1,858,407	8,144,119 $8,602,499$	63,255 68,091	$116,642 \\ 137,076$	119,380 89.082	83,396 127,952	319,533 270.636	,	376,927 353,323	$\begin{vmatrix} 1,112 & 4 \\ 1,185 & 8 \end{vmatrix}$		18,976,300 17,671,684	1,181,956	$\begin{array}{c ccccccccccccccccccccccccccccccccccc$	,	$egin{array}{c c} 28,155 & 23 \ 20,770 & 6 \ \end{array}$			$egin{array}{c c} 0,297 & 101,5 \ .484 & 58,8 \ \end{array}$		$\begin{array}{c ccccccccccccccccccccccccccccccccccc$	1,004,467	234,680 859,721		$egin{array}{c c c} 0,000 & 1854 & \\ 8,300 & 1855 & \\ \hline \end{array}$
1855 1856	277,5 b 286,8	1		$\frac{2,765}{2.778}$	4,022 4,203	476     27,243       565     29,426		526 461	154	$\begin{array}{c c} 255 \\ 314 \end{array}$	$171,100\frac{1}{4}$ $186,033\frac{1}{2}$	1 ' 1	2,023,418	7,736,323	105,998	189,960	117,906	167,753	245,555		321,679	1,219		19,200,341	1,303,070	77,314 1	2   2   2	25,355 4	2,463 18	88,007 84	65,086	730 5,460,971	3,430,880	1,130,014	856,539	1,146,468 68	8,666 1856
1857	305,4	1	į	2,902	4,846	550 29,236		395	157	284	$184,513\frac{1}{2}$	1 '	2,148,664	8,139,162	109,166	210,434	148,158	145,102	210,333	1.	351,413	1,204 S		17,044,201 13,553,835	1,275,067 $1,126,486$			$egin{array}{c c} 32,306 & 25 \\ 1,450 & 25 \\ \hline \end{array}$	,	$83,850 \mid 96$ $84,960 \mid 113$	3,457   45,9 8,649   89,9	$\begin{array}{c c} 960 & 6,729,408 \\ 200 & 6,059,366 \end{array}$	1 ' '	1,185,562 1,379,675	345,575 76,776	$egin{array}{c c} 1,104,995 & 48 \ 1,209,796 & 36 \ \end{array}$	8,333   1857 0.770   1859
1858	342,0	1	1	2,992	5,883	653 33,236	780 753		169 177	295 549	$223,295\frac{1}{3}$ $247,542\frac{3}{7}$	1 '	2,110,604 2,190,976	7,581,762 $5,162,671$	$\begin{array}{ c c c c c }\hline 92,843 \\ 119,701 \\ \hline \end{array}$	216,397 $308,213$	$162,162 \\ 204,371$	169,214 135,167	240,633 252,627	$\begin{vmatrix} 1,141 \\ 1,250 \end{vmatrix}$	348,984 363,121			16,988,016	1,458,005	1 '	37,275	·	1			984 6,597,053			816,822	$\begin{array}{c ccccccccccccccccccccccccccccccccccc$	
1859 1860	d 336,5 348,5			3,295 2,945	5,642 6,562	$\begin{array}{c c} 739 & 32,840 \\ 798 & 34,767 \end{array}$	685		193	745	260,798	1 '	2,408,586	6,119,163	180,662	368,862	226,493	109,216	155,316	1,424	427,835	1 / - 1		12,809,362	1,123,699	,	28,794	i	, , ,	<i>'</i>		761 7,519,285		1,319,779		1,321,724 72	
1861	ь 358,2			3,222	5,343	849 37,874	820			788	297,575		2,271,923	5,615,054 $6,145,651$	146,091	342,067 476 522	218,820 305,234 {	189,936 <b>8</b> 8,086 }	222,594 216,988	1,327	366,236 454,837	-,	,	12,745,891 $13,482,139$	1,396,426 1,283,818	60,638	60,816					$egin{array}{c c} 965 & 6,391,555 \ 422 & 9,334,645 \ \end{array}$		1,448,610 1,628,885	· · · · · · · · · · · · · · · · · · ·	1,540,005   $45$ $1,608,810$   $52$	,
1862	367,4	15,4			6,524	925 42,211	879			859	302,1381		2,620,383 2,032,522	, ,	135,899		286.230	* 357,281 } 96,679 }				1,603		14,791,849	1,262,274							181 8,319,576				2,064,299 58	
1863	378,9	934   15,€			6,653	976 46,810				1,768	910 054		1,924,119	, ,		549,012	1 ' 5	\$\begin{align*}		1 1	į	1,842		25,827,917†	2,294,615†			Ì				488 10,135,708				1,862,245 46	
1864	392,5	1		·		1,022 48,427	975				$318,854$ $378,254\frac{1}{3}$		1,961,905	, ,	146,901		274,303	110,307	213,241	1. 1		2,120		29,858,791†	2,283,560†	75,810 1		ı				158 10,635,507					64,278 1865
1865	411,3				´	1,069 53,453 1,155 59,594			175 159		$451,225\frac{1}{4}$			, ,		774,238	}	151,450 $117,889$ $358.652$	261,590				,	36,980,685†	2,830,348†	27,726						588 9,403,192					87,157 1866
1866	431,4															770,012		138,906 \ 232,176	264,660		i			21,708,902	1,711,322	37,211	63,648	369 55	9,079 2,17	70,165 478	3,357 253,	259 6,599,804	6,880,715	2,034,490g	534,966	2,249,521 <sup>g</sup> 68	86,112   1867
1867	447,6					1,180 63,183 1,254 66,835					434,7561		, , , , , ,	15,080,625	176,901		417,809	151,829 }			724,193			25,721,632	1,879,751	93,901 1	144,377	630 48	7,600 1,89	548	3,036 292,	201 8,051,377	7,192,904	2,476,700 <sup>g</sup>	1,617,112	2,646,303 g	0,536   1868
1868	466,7			<i>'</i>	´	1,304 71,523			100		,		, ,	14,989,923			346,146	164 0005	319,613	2,022	741,369	2,236	833,248	51,269,672†	3,162,522†	101,622† 1	177,059†	4,515 64	2,358 2,49	93,869 598	5,553 298,	195 8,392,758	9,933,442†	2,590,217 <sup>g</sup>	1,073,292	2,649,329s 61	6,476   1869
1869	485,8			<i>'</i>	<i>'</i>	1,381 74,503					426,976	337,597	2,195,096	16,308,585	243,066		316,836	94,374 )	250,843	1,858	689,820	2,066	771,942	47,440,610†	2,741,141†	136,661+ 2	227,819+	3,674 41	0,547   1,58	85,736 578	8,389 267,	681 7,757,281	+ 7,990,038+	$2,\!490,\!203^{ m g}$	85,106	2,638,264g 66	30,089   1870
1870	502,8 519,1					1,450 77,889	a and an a set person to only	para manggaran and an ana		-and and also harded an existence of their	417,801	304,100	2,014,888	16,278,697	213,193	898,784	316,340	88,638 358,682	261,401	1,891	706,019	2,123	794,460	65,611,953†	4,748,160†	158,845† 2	258,323†	1,275 53	5,492 2,0	74,937 565	5,429 256,	690 9,609,508	11,245,032+	2,908,158 <sup>h</sup>	1,380,709	3,006,576 59	5,923   1871
1871 1872	539,1			· 1	,	1,464 106,691			188	7,769	454,634	328,408	2,287,660	17,560,048	218,904	1,012,426	396,198	166,834 }	432,373	2,011	774,490	2,091	813,550	50,233,453†	3,342,900†	107,635† 1		and the same of th				861 9,208,496			568,436	2,986,186h 68	2,437   1872
1873		$\frac{20,2}{275}$ $\frac{20,2}{21,4}$		· /	,	1,508 110,287		647	182	8,268	456,825	334 162	2,794,327	20,501,506	240,680	1,192,862	665,747 {	390,688 }	845,410	1 1				31,606,846		66,604 1						089 10,471,488				2,333,166h 42	
1874	584,2					1,547 119,133	1	700	172	9,241	464,957	346,691	2,856,699	22,872,882	219,958	1,304,567	790,225 {	1 105 074						75,156,924†								247 11,293,789					75,732 1874
1875	606,6					1,586 124,756		707	161	9,744	451,1383	357,696	3,134,086	24,382,536	199,950	1,329,729	1	1,700,070	1,760,570	1 1		1		87,534,280†								483 13,490,200					255,224 1875
1876	629,7	1		4,630	11,193	1,629 131,620	1,391	810	164 1	10,623	513,840	366,703	3,131,013	24,503,388	173,604	1,319,918		$\left\{ \begin{array}{c} 2,062,138 \\ 1,984,212 \end{array} \right\}$	1	1 1		1 1	l l	00,736,330†		77,539† 1						211   13,672,776					
1877	662,2			4,994	9,869	1,695   138,267	1,411	817	163 1	11,911	546,556	328,150	2,746,385		191,677		, (	1,000,010	-	1		1	,101,775			90,169† 1						977 14,606,594					
1878	693,7		-	5,317	10,763	1,744   148,788	1,740	986	165 1	13,892	613,642	336,468	2,771,583	,	220,320		}	1,214,756 $0,588,248$ $0,483,227$		1		1 1	1	11,833,017†		60,035†						406 14,768,878				\$7,152,479h   1,0	,
1879	734,2		033	5,391	10,200	1,819   155,290	1,743	1,090	161 1	13,237	635,641	360,038	, ,		256,026		950,879 }	6924,136 )	' '					23,710,450†				483 17		·		707   14,198,847			"	<i>'</i>	
1880	770,5		162	5,572	11,231	1,910   169,441	1,717	1,152	150 1	14,474	706,498			32,399,547			1 (	0 1.147.001 S	1,382,026	1 1			´ ´	54,871,832†	8,040,625†			•				299 13,950,075					,496,992 1880
1881	781,2	265 28,9	993			2,066   197,412	1	l	1 1	1	,			33,062,854			1 6	1,336,367 \ 2,329,202 \ 1,028,998 \	2,483,338	2,254	1,456,239	2,103 1,8	,330,261	39,601,506†		195,318† 2			, ,		1	530   17,409,326 033   21,281,136				, ,	, ,
1882	81.7,4		702	6,948	12,816	2,161 211,037	1,724	1,065	166 1	17,353	733,5823	328,026	1,859,985	31,796,308	154,815	2,109,282	948,965	1,028,998 $2,392,220$	2,455,041	$\begin{vmatrix} 2,437 \end{vmatrix} 1$	1,686,620	2,340  1,6	,610,045	46,221,182†	7,433,091†	150,377† 2	250,271†	1,559   43	5,894 1,6	91,191 1,26	л,э <b>4</b> 5 647,	033 21,281,130	7110,710,8017	10,431,825 <sup>h</sup>	900,000°	<i>⊎</i> ,∠∂0,790°  2,8	332,759 1882
			i i		ŀ				<u> </u>	l		-			1			l was 5s. per ac					!			Trust Fund, Tr		_	***************************************								

Exclusive of the overland traffic.

The Census was taken in 1821, 2, 3, 5, 8, 33, 6; population as above.

2nd March, 1841, population 130,856

2nd March, 1851, ,, 189,609

1st March, 1856, ,, 266,189

7th April, 1861, ,, 350,860

2nd April, 1871, ,, 503,981

3rd April, 1881, ,, 751,468

The population from the year 1836 is estimated up to the end of each year.

The reduction in the year 1851 was caused by the separation of Port Phillip from New South Wales.

The reduction in the year 1859 was caused by the separation of Queensland from New South Wales.

Lands conditionally sold under the "Crown Lands Alienation Act of 1861."

Price of land in 1825, 7s. 6d. to 10s. per acre.

The minimum price of land was 5s. per acre from 1832 to 1840; 12s. per acre, 1840-2. (20s. in Port Phillip, in 1841). 20s. per acre from 1843 to present time.

In 1841). 20s. per acre from 1843 to present time.

In 1822, 3, 4, 5, the accounts were kept in Spanish dollars and British money; generally in Spanish dollars.

Transportation ceased in 1840.

The Return of the Revenue and Expenditure previous to 1850 cannot be accurately ascertained. In addition to the above Expenditure, the Imperial Government paid large sums for the maintenance of

Convicts and Military.
Gold discovered in May, 1851.
The Loans Expenditure previous to 1853 cannot be shown.

<sup>Includes £270,543 proceeds of Treasury Bills, issued under the Act of Council 27th Vict., No. 8, to cover deficit of 1863 and previous years.
The Revenue and Expenditure columns include "Church and School Lands Revenue," "Police Reward Fund," "Police Superannuation Fund," and "Superannuation Fund," 27th Vict., No. 11.</sup> 

h Includes Trust Fund, Treasury Bills, &c.
i Includes £250,000 advances from the Consolidated Revenue Fund.
j Proceeds in part of the £2,000,000 Loan lately negotiated in London.
# Includes the Gold received at the Mint from other Colonies and converted into Bars and Coin.
† Inclusive of the Overland Traffic.
† Includes £200,000 repaid in part to the Consolidated Revenue Fund advanced to Loan Fund.
§ Includes advances from Consolidated Revenue Fund to Loan Fund £550,000.
|| Includes repayment, in part, of advances made to the General Loans Account to the extent of £906,188 in 1879;
in 1880, £828,374; in 1881, £465,487 18s. 7d.
|| Includes advances from Consolidated Revenue Fund, £250,000, and advances by Bank of New South Wales on
account of the late Loan, £400,000 in 1879. And 1880 includes repayment of advances from Consolidated
Revenue Fund to the extent of £828,374; and in 1881, £465,437 18s. 7d.
|| \*\*\*Includes advances to General Loan Fund, £250,000, and repayment of advances from Consolidated Revenue
Fund, £3,308

# STATISTICAL REGISTER.

## 1882.

### TABLE OF CONTENTS.

		PAGE.
Part I.—Population, Immigration, Vital Statistics, &c. (Embracing Returns numbered 1 to 15.)	•••	1
Part II.—Religion, Education, and Crime (Embracing Returns numbered 16 to 45.)	•••	15
Part III.—Trade and Commerce (Embracing Returns numbered 46 to 69.)		71
Part IV.—Mills and Manufactures (Embracing Returns numbered 70 to 81.)	•••	181
Part V.—Monetary and Financial (Embracing Returns numbered 82 to 113.)	•••	195
Part VI.—Production	•••	257
Part VII.—Miscellaneous (Embracing Returns numbered 124 to 164.)	•••	267
Statistical View of New South Wales from 1821 to 1882	•••	••••
Australasian Statistics	•••	•••••
Alphabetical Index to Contents	•••	•••••

# ALPHABETICAL INDEX TO CONTENTS.

ABATTOIRS, GLEBE ISLAND-FEES		PAGE. 229	CIDER AND PERRY—LICENSE FEES PAGE
ACCOUNTS-KEPT IN STERLING MONEY		232	C
AGRICULTURE—	,	-3-	Cray Nigra Property of Garage
In each Electoral District		263	CIVIL JUSTICE:—
Decennial Return Holdings of various sizes, with acreage under cr	on fra	265 266	Business done in Supreme and Circuit Courts and
ALE, BEER, AND PORTER, IMPORTED—DUTY ON		200 196	Divorce and Matrimonial Causes Court 317 Cases tried in the Supreme and Circuit Courts 317
APPREHENSIONS BY THE POLICE, AND HOW DISPOSI		190	Decennial Return
together with Ages, Birth-places, &c		68	Cases tried in the District Courts 318
" AND SUMMONSES, &c	•••	63	CLOTHING—AVERAGE PRICES OF (SEPTENNIAL RETURN) 13
ART GALLERY OF NEW SOUTH WALES		22	COAL—
ARTILLERY GUNS	•••	325	Raised at the Mines and Value 260 , (Decennial Return) 261
Assessments on Runs		206	COFFEE AND CHICORY, IMPORTED—DUTY ON 196
ASYLUMS—		-	COIN AND BULLION-
Benevolent	•••	6 6-20	In the Branch Royal Mint
Hospitals for the Insane		7-8	In the Colonial Treasury 233
Government—(Infirm and Destitute)		6	Issued at the Branch Royal Mint
AUCTIONEERS' LICENSES—Fres	• • •	207	Estimate of, in New South Wales at close of 1882 234  New_Silver and Bronze Coin issued from Sydney
AUSTRALASIAN COLONIES—STATISTICAL RETURN SHO	DWING		Branch of Royal Mint
A HOME LYTLIN MYGGETTE	•••		Worn Silver, withdrawn from circulation 235
Diggs Tames D	•••	23	Coins—In Circulation 234
Digg ism Clara Tomorom Dom		196	COLLEGES 20
BANKS—	•••	196	COLONIAL DISTILLED SPIRITS—DECENNIAL RETURN 194
Liabilities, Assets, &c.—Abstracts of		236	Compits, Imported—Duty on 196
Coin and Bullion in		234	COMMITMENTS FOR TRIAL—
,, (Decennial Return) Paper Currency in Circulation	•••	234	Supreme and Circuit Courts 54 Courts of Quarter Sessions 55
Rates of Interest allowed by		235 233	C +
Rates of Interest allowed by New South Wales Savings Bank—Deposits, I	nvest-		Convictions—
ments, &c		238	In the Supreme and Circuit Courts 54-62
(Decennial Return)		239 239	In the Courts of Quarter Sessions 55-62 Decennial Return 62
Government Savings Bank—Deposits, &c.	•••	239	In the Magistrates' Courts—Offences and Punishments
Course of Exchange		232	inflicted 63
Description of the Control of the Co		7-8	CONVICTS— Executed—Age, Religion, &c 62
Provence many Agreemen	•••	196 6	(Decennial Return) 62
BIRTHS—.	•••	٥	Lunatics and invalids 7-8
In each Quarter of the Year		3	COPPER MINES—QUANTITY RAISED AND VALUE 260
Decennial Return	•••	3	CORDAGE, IMPORTED—DUTY ON 196
Dragging Tamoning D	•••	219	CORN FLOUR, IMPORTED—DUTY ON 196
D T. D	•••	196	CRIME— Apprehensions by the Police—Showing the Offences,
BOATMEN—LICENSES	•••	. 196	Ages, &c., &c 65
Boiling-down Establishments	•••	208	Apprehensions and Summons Cases 63 Commitments, Convictions, &c., &c.—In the Supreme
Bonded Distilleries and Sugar-houses—Duties	••••	184	and Circuit Courts
BONDED WINDSHOTE COLUMN		196	Commitments, Convictions, &c., &c.—In Courts of
Stocks in		200 178	Quarter Sessions 55 Convictions in Supreme and Circuit Courts and Courts
BOROUGHS AND MUNICIPAL DISTRICTS-RECEIPTS			of Quarter Sessions (Decennial Return) 62
Expenditure	•••	254	Executions 62 Indictments and Informations in the Supreme and
Electors and Voters	•••	327	Circuit Courts and Courts of Quarter Sessions 64
Brands—Fees on Registration of	•••	220	Offences—Number reported to the Police 63 Summary Convictions—Offences and Punishments
Made in the Colony—(See "AGRIOULTURE")			inflicted 62
Imported—Duty on	•••	263 196	Summary Table of Offences reported to the Police—
Colonial—Duty on		196	Apprehensions, Convictions, and Acquittals 64 Gaols and Prisoners 26
CANDLES-MANUFACTURED DURING THE YEAR (Dece	ennial		CROPS—LIENS ON 316
Return)		192 196	,, Fees for Registration 218
CATTLE—	•••	190	CROWN GRANTS REGISTERED 316
Exported—Fees		229	CUSTOMS CHARGES—(See "DUTIES") 196 ,, REVENUE 179
Slaughtered for Tallow and Lard (Decennial Re Fees for Slaughtering	eturn)	194 229	Diame Territoria
CEMENT, IMPORTED—DUTY ON		196	DAT SQUEEZE AND SQUEEZE
CHAPELS, &c.—Number and attendance	•••	190	Draw tare Draw to Draw I
CHARITABLE INSTITUTIONS		5	DEATHS—  DEATHS—
CHEESE, IMPORTED—DUTY ON	•••	196	In each Quarter of the Year 3
CHURCHES, CHAPELS, &c.—Number and attendance	•••	16	Decennial Return 3
	•••	10	Search Fees 219

						D.C.		PAGE.
DESTITUTE CHILDREN'S AS	утли					PAGE. 6-20	GAOIS—	LAVID.
DISEASES IN GAOLS					•••	11	Prisoners received into, and Education	26
DISEASES IN GAOLS DISTILLERIES—LICENSED—			•••			196	", ", Birth-places and Religions " in confinement	34 36
DISTILLERIES—LICENSED— DISTILLING SPIRITS—LICE						207	Distinct persons received in, together with Education,	ی ۔
DISTILLING SPIRITS—LICE DISTRICT COURTS CASES						318	Ages, Birth-places, and Religions	44
DISTRICT COURTS CASES  DIVORCE AND MATRIMONIA						225	Diseases in	11
DIVORCE AND MATRIMONIA	UAUS]	U0€		rees siness (	_	225 317	GINGER, IMPORTED—DUTY ON	196 7–8
DOCK DUES "		•••				211	GLADESVILLE—HOSPITAL FOR THE INSANE	7-8
Dogs-Registration Fee	s	•••				231	GLEBE ISLAND ABATTOIRS—FEES	229
Doors, Imported—Duty			•••			196	GOLD— Raised and Value (from 1851 to 1882)	259
DRIED FRUITS, IMPORTED-			•••			196	Received at Mint by Escort from Gold-fields	258
DRUNKARDS PUNISHMENT		,				230	" (Decennial Return)	258
DRY DOCK, COCKATOO IS:					•••	210	Changes on	242 · 200
Dues—		MARCH	,,,,	•••	•••	210	Coined at the Branch Royal Mint	242
Tonnage	•••					206	Licenses to dig for	206
Fitz Roy Dry Dock		•••	•••	•••	•••	211	Miners' Rights, &c., Issued Revenue from	320 340
Duties-						_	Gold-mining Machinery	321
On Goods Imported Gold into Branch l	 Royal 3/4	 int	•••	•••	•••	196 200	GOVERNMENT ASYLUMS FOR THE INFIRM AND DESTITUTE	6
	•	īπι	•••	•••	•••	200 16	GRAIN—	-
Ecclesiastical Return	•••	•••	•••	•••	•••	10	Grown in the Colony	263
EDUCATION— Private Schools and Sc	holore i	acah "	Fleator	nal Die	trict	10-20	Mills for Grinding and Dressing (Decennial Return)	182 183
Summary of Schools and Schools a						20	GUNPOWDER—STORAGE FEES	229
(Decenni	al Returi	n)	•••	•;•	• • •	20	Guns—Artillery	325
Sunday Schools (Decenni	ol Retur		•••			17 18	HAMS, IMPORTED—DUTY ON	196
University of Sydr	iey - N	Vumbe:	rs of	Stud	ents,	10	HARBOUR AND LIGHT RATES	209
Graduates, &c	—(Decen	nial R	eturn)	•••		21	HARBOUR REMOVAL DUES	209
ELECTORAL RETURN	•••		•••			327	HAWKERS' AND PEDLERS' LICENSE FEES	207
ELECTRIC TELEGRAPHS—							HOME INSTITUTION	7
· Number and Value of						. 247	Hops, Imported—Duty on	, 196
" Decennia				 oni::1 !	Tole	247	1	190 5
Revenue received for grams, &c.		and II	itercol	onial :	reie-	247	HOSPITALS	. 3
Scale of Charges		•••		•••	•••	213	Callan Park	7-8
EMIGRATION SEAWARD	•••					2-4	Cooma	7-8
" Decennial Re				•••	•••	4	Gladesville	7-8 7-8
Exchange—Course of	,,,	•••	•••	•••		232	Parramatta—Criminal	78
Executions—	•••	•••	•••			- J <b>-</b>	" —Free	7–8
Religion, Age, &c.						62	HOUSE OF THE GOOD SAMARITAN	7
Decennial Return	•••	•••	•••	•••	•••	62	HOUSE RENT-CURRENT PRICES PAID FOR	14
EXPENDITURE—					•		Immigration—	
Military and Naval	•••	•••	•••	•••	•••	252	Arrivals seaward	2-4 1
EXPORTS— Summary of						72	Expense on account of, &c.—(Decennial Return)	4 252
General Return—Art	icles and	Value		•••	•••	104	Imports—	
Decennial Return—A	rticles an	d Valu	ıe		 • to	151	Duty on	196
Decennial Return— which export		uishing 				168	Summary of General Return—Articles and Value	72 73
Decennial Return—(	the Pro	oduce	or M				Decennial Return—(Distinguishing the Countries	_
of the Colon	y, &c.)		•••	•••		169	from whence imported)	167
Live Stock—(Decenni Tallow— Wool—	ы леtur (Ditto)	<b>л</b> )			•••	170 170	Decennial Return—Articles and Value Live Stock (Decennial Return)	142 169
Wool—	(Ditto)	·			•••	•	IMPOUNDING—FEES	231
Fres—		•-		m			INDUSTRIAL SCHOOLS FOR GIRLS	6–20
Schedule of, taken in Chief Inspector of				tfices—		220	INSOLVENCIES—DECENNIAL RETURN	320
Colonial Secretary's	Office	 anus,	, 	•••			INSOLVENT ESTATES PROCEEDINGS—FEES TAKEN IN	226
. Coroners	•••	•••	•••		•••	228	INTESTATE ESTATES—DECENNIAL RETURN	319
Court of Claims District Courts Offi	•••	•••	•••	•••	•••	•	IRON, IMPORTED—DUTY ON	196
Divorce and Matrin	nonial Ca	auses (	Court			•	IRON MINES—QUANTITY RAISED, AND VALUE	260
Government Printin	ng Office	•••	•••	•••	•••	227	JAMS AND JELLIES, IMPORTED—DUTY ON	196
Insolvency Court O Lands Office	ffice	•••	•••	•••			KEROSENE SHALE MINES—QUANTITY RAISED, AND VALUE	260
Marine Board			•••		•••	209	Lands—	
Ordnance Storekeep	er Office	•••	•••	•••	•••	_	Sold	329
Registrar General's Supreme Court	Omce	•••	•••		•••		(Decennial Return) Sold conditionally	332 332
Supreme Court Survey Office						217	Set apart for Public purposes	333
Sheriff's Office and Miscellaneous	Fee	•••	•••	•••		23-226	Fees on Grants of	217
Fres received by Mast		 'Arrang	 &c (	 Drops	 Jytat.		Mortgages on	218
RETURN)		OGULTY	, œc. (	DECE			Discharges of Mortgages on	315
Ferries—Dues		•••	•••			_	Alienated and Unalienated Average price per acre	334 340
FISH-IMPORTED-DUTY							Leased for Pastoral purposes (Decennial Return)	340 341
FITZ ROY DRY DOCK-D	UES, &c.		•••				Revenue from, and Gold-fields	340
FREE PUBLIC LIBRARY		•••					Crown Grants Registered Area alienated in virtue of Volunteer Land Orders,	316
FRUITS, IMPORTED-DUTY	r'on		•••			_	from 1870 to 1882 inclusive	336
		,					1	

LARD-	PAGE.	Mongalana		PAGE.
Made in each Police District, &c. (Decennial Return)	194	Mortgages— On Land (Decennial Return)		315
LETTERS POSTED	248	Live Stock (Ditto)		315
LIBRARIES—FREE PUBLIC	23-24	Discharges of (Ditto)		315
LICENSED HOUSE FOR THE INSANE, COOK'S RIVEE	7-8 206			218
LICENSES—FOR VARIOUS PURPOSES—FEES Publicans'—Number issued	322	MUNICIPALITIES— Sydney (City)—Revenue and Expenditure		253
Fees for issuing	206	Other ,, ,,		254
LIENS-ON WOOL	315	" Electors and Voters		326
" Growing Crops	316 218	MUSEUM—AUSTRALIAN— Number of Visitors &c.		2.7
LIVE STOCK—		,		23 196
In each Electoral District	261	1	•••	196 196
Decennial Return Slaughtered for Tallow and Lard (Decennial Return)	262 194			6-20
Mortgages on (Decennial Return)	315			0-20 325
Discharges of Mortgages on (Decennial Return)	315	77		3 <sup>2</sup> 5 252
Registration Fees on Mortgage	218			252
LOCAL REVENUES—Municipality of City of Sydney Boroughs and Municipal Districts	253 254			- 40
Roads Trusts	256	ll' _		248 196
Lunacy—	7-8	D		
Hospital for the Insane, Callen Park	7-8	OILS, IMPORTED—DUTY ON OILS, IMPORTED—DUTY ON		- /
Gladesville	7-8	n '		
" Parramatta (Criminal)	7-8	ll _ `		<i>-</i>
(Free)	7-8			
Receiving-house for the Insane Darlinghurst	7-8			
Licensed House for the Insane, Cook's River		PAINTS, IMPORTED—DUTY ON PAPER CURRENCY IN CIRCULATION		-
MACHINERY USED IN GOLD-MINING MAIZENA, IMPORTED—DUTY ON		H		
MAIZENA, IMPORTED—DUTY ON MALT, IMPORTED—DUTY ON	6	PAPER, IMPORTED—DUTY ON PASTURES AND STOCK PROTECTION ACT—Fres	PAYABLE	
Manufactories, Works, &c.—		PASTURES AND STOCK PROTECTION ACT—Fres	··· ···	
In each Electoral District	184	Pawnbrokers' Licenses—Fees		<u></u>
In Metropolitan and Country Districts, showing num- ber of hands employed	188	Pepper, Imported—Duty on		
ber of hands employed (Decennial Return)		PERRY—LICENSE FEES		
Manufactures—		PETTY SESSIONS—FEES		
Colonial Distilled Spirits—(Decennial Return)		PILOTAGE AND LIGHT RATES		
Refined Sugar—(Decennial Return) Soap and Candles (Decennial Return)	192	" CERTIFICATES—FEES	•••	209
Sugar from Cane grown in the Colony (Decennial Retu	rn) 193	Police—	••	
Tallow and Lard (Decennial Return)	194	Apprehensions made by, showing the nature	of offence,	, .
Tobacco (Decennial Return) Woollens (Decennial Return)	_1.	together with ages, birth-places, &c.		. 65
Marine Board—Fres		POLICE OFFICES—FEES		_
MARRIAGES-DECENNIAL RETURN	. 3	POLITICAL FRANCHISE		. 32б
Search Fees, &c		POPULATION ON 21ST DECEMBER		. I . 2
Measures— In use	. 232	POPULATION ON 31ST DECEMBER		
In use	. 230'	" (Decennial Return)		. 2 . 211
METEOROLOGY—Abstract of Observations at Sydney Observa	atory 306	POST OFFICES, AND LETTERS PASSING THROUGH	SAME, &C	
Mean Temperature at Sydney Readings of Earth Thermometers at Sydney	· 307	POST OFFICES, AND LETTERS PASSING THROUGH (DECENNIAL RETURN)	SAME, &C	. •
Abstract of Observations at Country Stations	- 6	POUNDKEEPERS' FEES	•••	
MILITARY	-	POUNDREEPERS FEES	••	-34
Permanent Military Forces	. 323	POWDER—   Blasting and Sporting—Imported—Duty or	ı	. 197
Volunteer Force		Blasting and Sporting—Imported—Buty of Storage of—Fees		
MILLS AND MANUFACTURES—CONTENTS	. 181	PRESERVES, IMPORTED—DUTY ON		
Mills-		PRISONERS IN GAOLS		. 26
For Grinding and Dressing Grain in each Electoral Dis		PRIVATE SCHOOLS		. 19-20
(Decennial Return)		PRODUCTION—CONTENTS		
MINERALS AND METALS	. 200	PROTESTANT ORPHAN SCHOOL		6
Miners' Rights and Business Licenses Issued  Fees		PROVISIONS AND CLOTHING—RETAIL PRICES O		- :
Mines—		Publicans—Licenses issued to		. 322
Coal, Copper, Iron, Tin, &c.—Quantity raised and Value		,, , FEES FOR ISSUING		. 206
" (Decennial Return)		PUBLIC WORSHIP	•	• 16
MINT, ROYAL BRANCH, SYDNEY— Gold in		Public Schools, &c		20
Gold Received and Issued since its opening	. 242	Public Works		268
Gold Received by Escort	. 258 . 200	QUARANTINE-EXPENSE ON ACCOUNT OF		252
Miscellaneous—Contents	-6-	QUARTER SESSIONS—COURTS OF—		
MOLASSES AND TREACLE IMPORTED—DUTY ON		Committals, Trials, Convictions, and Acquit		. 55
MONEY PAID FOR IMMIGRATION		Indictments and Informations in	"	64
Money-	_	RAGGED SCHOOLS		7
Coin and Bullion in Mint, Banks, &c		RAILWAYS AND TRAMWAYS—		
Paper Currency in Circulation		Traffic during each Month of the Year	•••	
(Decennial Return)	251	(Decennial Return)		244 12
Commission for Issuing		RATES OF WAGES—AVERAGE (SEPTENNIAL RE	י (אשרייי	12
		11		

REAL AND LEASEHOLD ESTATES—TRANSACTIONS IN		PAG
REAT. PROPERTY ACT. Thanks	Mode in the Colony and work or Manufact.	
DEALINGS REGISTERED UNDER  DEALINGS REGISTERED UNDER	Imported—Duty on	193
" CROWN GRANTS REGISTERED	Refined — (Decennial Return)	193
Times	310 Sugar-cane grown in the Colony—(See "Agricul-	
DECEMBER OF THE PROPERTY OF TH	7 (I TUBE )	263
Punchas and Total Control Control	T 3.75 3.3	
RECISERRY Framons for	(Decennial Return)	10
RELIGION EDUCATION AND CONTRACT CONTRACT	SHADLE COMPOSE	
REVENUE CHOMORO	Of each Denomination	17
RICE IMPORTOR Deservices	1/9 (Decennial Return)	18
Doing Theoretic Divity ON	SUPREME AND CIRCUIT COURTS—	
ROADS TRUSTS	· 256 Criminal Cases	54
ROMAN CATHOLIC ORPHAN SCHOOL	6-20   Civil Cases	317
Rope, Imported—Duty on	Trigictments and Informations in the	221
RUM DISTILLED IN THE COLONY—(DECENNIAL RETURN)	) 194   Sydney Female School of Industry	64 6
RUNS FOR PASTORAL PURPOSES—RENTS AND ASSESSMENTS	S Canada Barrian Barrian	
OF		7
SAGO, IMPORTED—DUTY ON	SYDNEY GRAMMAR SCHOOL	20
SALT AND SALTPETRE, IMPORTED—DUTY ON	. 197 SYDNEY SAILORS' HOME	7
SARSAPARILLA, IMPORTED—DUTY ON	TALLOW—	
Sashes, Imported—Duty on	Made in the Colony (Decennial Return)	194
Schools—	TAXES, DUTIES, &c	196
Aboriginal Mission, Maloga		197
Under Department of Public Instruction Protestant Orphan School	II ZDDGWAMD	
-Roman Catholic Orphan School	i i i i i i i i i i i i i i i i i i i	247
Nautical School Ship "Vernon"	6-20	213
Reformatory and Industrial Schools	6-20 Timber—	
Asylum for Destitute Children Sydney Female School of Industry Deaf and Dumb and Blind Institution	Licenses to out	197 207
Deaf and Dumb and Blind Institution		260
Ragged Schools		200
Summary of Schools, and Scholars and Receipts	Imported — Duty on	197
Public Denominational	Manufactured during the Year (Decennial Return)	192
D	20 Grown in the Colony—(See "AGRICULTURE.") 2	263
(Decennial Return)	20   TOLLS—FEES 2	802
Sunday	II Marray on De-	206
(Decennial Return)	Town Allotments-(See "Land Sales") 3	329
, Of Art, Public Libraries, &c	24	71
SHEEPOWNERS—CONTRIBUTIONS PAYABLE BY	220   70 75	20
Shipping—Steam and Sailing Vessels—	m	
Inwards—Countries from whence arrived	172	43
Nationality of Ports at which entered		97
(Decennial Return)		97
Outwards—Countries to which departed	174	21
Nationality of	177 , GRADUATES, &C	21
Ports from which departed (Decennial Return)		21
Built and Registered—Number, Tonnage, and Descrip-	178 VACCINATION	28
tion	.	97
(Decennial Return)	"VERNON"-NAUTICAL SCHOOL SHIP 6-2	
SHIPPING MASTERS—ENGAGEMENT AND DISCHARGE OF	W (G ( G ) )	71
CREWS—CHARGES	210	•
SHOT, IMPORTED—DUTY ON	107 11	97
SHUTTERS, IMPORTED—DUTY ON		63
SLAUGHTER-HOUSES—INSPECTION FEE	229 VOLUNTEER FORCE 32	23
SOAP—	" " Expense on account of 25	
Manufactured during the Year (Decennial Return)	192	-
SODA CRYSTALS, IMPORTED-DUTY ON	197	12
SPICES, IMPORTED—DUTY ON	WAREHOUSES, BONDED-CHARGES ON 20	)0
SPIRIT MERCHANTS-REGISTRATION FEES	207 WATERWORKS 30	25
Spirits—	Weights in Use 23	ξ2
Imported—Duty on	197 , Comparing and Stamping-Fres 23	
Brandy made in the Colony	263 WHIPPION BIRDS	
Colonial Brandy—Duty on	-75	1
Licenses to distil, and for rectifying and compounding	207	
St. Andrew's College	20   Made in the Colony (See "AGRICULTURE") 26	
Om Divira Correga	77 T	•
Sm. John's Corrects	, , , , , , , , , , , , , , , , , , , ,	7
Omisen Theorem	20 WOOL— 108 Exported—(Decennial Return) 16	.
Ominor Tienonom Deme ou	Liens on	-
STARCH, IMPORTED—DUTY ON	Registration Fees 21	
	····· Woollens—	
STOCKS IN BONDED WAREHOUSES	178 Manufactured (Decennial Return) 192	2
SUCCADES, IMPORTED—DUTY ON	197 WOOLPACKS, IMPORTED—DUTY ON 197	<sub>7</sub>

# STATISTICAL REGISTER

OF

NEW SOUTH WALES,

1882.

## AUSTRALASIAN COLONIES.

STATISTICAL RETURN showing the relative positions and aggregate importance of the Australasian Colonies, at the close of the Year 1882.

NAME OF COLONY.	Area in Square Miles.	Estimated Population at the middle of 1882.	Revenue of 1882.	Revenue per head of Population.	Proportion of Revenue of 1882, raised by Taxation.	Rate of Taxation per head of Population.	Value of Imports for 1882.	Value of Imports per head of the Population.	Value of Exports for 1882.	Value of Exports per head of the Population.	Total Value of Trade, Imports and Exports.	Value of Trade per head of the Population.	Miles of Railway Open, 31 Dec., 1882.	Miles of Railway in course of Construction, 1 Dec., 1882.	Miles of Telegraph Lines Open, 31 Dec., 1882.	Miles of Telegraph Wire Open, 31 Dec., 1882.	Miles of Telegraph in course of Construction, 31 Dec., 1882.	No. of Acres under Crop in 1882.	No. of Horses in 1882.	No. of Cattle in 1882.	No. of Sheep in 1882.	No. of Pigs in 1882.	Estimated Population on 31 Dec., 1882.	Public Debt on 31 Dec., 1882.	Rate of Indebtedness per head of Population.
			£	£ s. d.	£	£ s. d.	£	£ s. d.	£	£ s. d.	£	£ s. d.					Length of Length of Wires.							£	£ s. d.
New South Wales	310,700 612	797,377	7,410,737	9 5 10	1,903,412	2 7 8	21,281,130	26 13 9	16,716,961	20 19 3	37,998,091	47 13 0	†† 1,313	504	9,0131	15,901 ½	333 98	733,5823	328,026	1,859,985	31,796,308	154,815	817,468	18,721,219	22 18 0
Victoria	87,884	890,470	5,592,362	6 5 7	2,317,706	2 12 0	18,748,081	21 1 1	16,193,579	18 3 8	34,941,660	39 4 9	1,355	340	3,493	6,922	•••••	2,040,916	280,874	1,287,088	10,174,246	237,917	906,225	22,103,202	24 7 10
South Australia	90 <b>3</b> ,690	289,636	2,087,075	7 4 1	653,864	2 5 2	6,707,788	23 3 3	5,359,890	18 10 1	12,067,678	41 13 4	945	109	5,0931	8,0703	94 572	2,370,980	162,400	306,046	6,388,366	100,075	293,509	12,472,600	42 9 10
Queensland	668,224	237,611	2,255,189	999	879,089	3 14 0	6,318,463	26 11 10	3,534,452	14 17 6	9,852,915	41 9 4	867	382	6,344	9,355	237 697	149,6244	229,124	4,089,715	12,043,893	50,097	248,255	13,125,350	52 17 5
Tasmania	26,215	120,701	551,213	4 11 4	370,856	3 1 5	1,670,872	13 16 10	1,587,389	13 3 0	3,258,261	26 19 10	167	30	*1,228	*1,497	80 96	147,555	25,857	122,504	1,845,455	47,826	122,479	2,050,600	16 14 10
Western Australia	978,299	30,389	250,372	8 4 9	134,657	4 8 7	508,755	16 14 10	583,055	19 3 8	1,091,810	35 18 6	95	21	1,5843			56,691	31,325	65,473	1,259,797	16,898	30,766	511,000	16 12 2
Total	2,975,012	2,366,184	18,146,948	7 13 4	6,259,584	2 12 11	55,235,089	23 6 10	43,975,326	18 11 8	99,210,415	41 18 6	4,742	1,386	26,7561	41,7461	744 1,463	5,499,349	1,057,606	7,730,811	63,508,065	607,628	2,418,702	68,983,971	28 10 5
New Zealand	104,403	+507,811	3,917,160	7 14 3	** 1,967,832	** 3 18 6	8,609,270	16 19 1	6,658,008	13 2 2	15,267,278	30 1 3	‡1,465	171	4,011	12,800	5 9	§1,333,295	161,736	698,637	12,985,085	200,083	†517,707	30,235,711	58 8 o
Total for the Australasian Colonies	3,079,415	2,873,995	22,064,108	7 13 6	8,227,416	2 17 3	63,844,359	22 4 3	50,633,334	17 12 4	114,477,693	39 16 7	6,207	1,557	30,767½	54,5461	749 1,472	6,832,644	1,219,342	8,4 <b>29,44</b> 8	76,493,150	807,711	2,936,409	99,219,682	33 15 9

<sup>\*</sup> Includes Tasmanian Cable.

<sup>†</sup> Exclusive of Maori Population, 44,097.

<sup>||</sup> Of which £2,462,496 is accrued Sinking Fund.

<sup>\*\*</sup> Approximately.

# PART I.

# POPULATION, IMMIGRATION, VITAL STATISTICS, &c.

## CONTENTS.

<b>}</b>		1
Number of ,		Page.
Return.		
		l
] 1	Population on 31 December	2
2	" (Decennial Return)	2
3 .	Marriages—(Decennial Return)	. 3
4	Births and Deaths—for each Quarter of the year	3
5	,, , (Decennial Return)	3
6	Immigration—(Decennial Return)	<b>4</b> .
7,	Emigration—(Decennial Return)	4
8	Charitable Institutions	, 5
9	Lunacy:—	
	Hospital for the Insane, Gladesville	8,9
	" " Parramatta (Free)	8,9
,	" " Parramatta (Criminal)	8,9
	, , , Parramatta (Convict)	8,9
. *	" " Newcastle	8,9
	" " Cooma (Temporary)	8,9
	" " Callan Park	8,9
s	Receiving House for the Insane, Darlinghurst	8,9
	Licensed House for the Insane, Cook's River	8,9
10	Suicides—Distinguishing modes of Death and Number in each Month	10 '
11.	" (Decennial Return)	10
12	Diseases in the several Gaols and Police Gaols	11
13	Average Rates of Wages—(Septennial Return)	12
14	Average Prices of Clothing—(Septennial Return)	13
15	Retail Prices of Provisions &c. and House Pont	14

#### POPULATION.

No. 1.—RETURN of the INCREASE and DECREASE of the POPULATION of the Colony, from the 1st of January to the 31st of December, 1882, and of the total Number on the latter date.

-		Mal	es.	Fem	ales.	Total	General Total.
IMMIGRATION AND BIRTHS—							
Increase by Immigration (Seaward)		 a32,687		14,602		47,289	
Births		 15,087		í4,615		29,702	
Total Increase	···· .	 	47,774		29,217	·······	76,991
EMIGRATION AND DEATHS—				,			
Decrease by Departure (Seaward)		 <sup>b</sup> 20,114		7,858		27,972	
Deaths		7,596		5,220		12,816	
Total Decrease	'	 	27,710		13,078		40,788
Net Increase		 *****	20,064		16,139		36,203
Estimated Population on 31st December,	1881	 	429,278	•	351,987		781,265
Estimated Population on 31st Décember,	1882	 •••••	449,342	-	368,126		817,468

Includes 1,007 Chinese.

No. 2.—DECENNIAL RETURN of the POPULATION of the Colony.

V	Estimated	Population on 31st D	ecember.		Estimated Population on 31st December.						
Year.	Males.	Females.	Total.	· Year.	Males.	Females.	Total.				
1873	307,329	252,946	560,275	1878	385,678	308,065	693,743				
1874	321,447	262,831	584,278	1879	409,665	324,617	734,282				
1875	334,461	272,191	606,652	1880	431,461	339,063	770,524				
1876	347,869	281,907	629,776	1881	429,278	351,987	* 781,265				
1877	367,323	294,889	662,212	1882	449,342	368,126	817,468				
					·		,				

<sup>\*</sup> Figures adjusted from Census.

ь Includes 884 Chinese.

N.B.—There are no means of ascertaining the overland migration between New South Wales and the neighbouring Colonies.

#### - MARRIAGES.

No. 3.—DECENNIAL RETURN of the Number of Marriages registered in the Colony.

DENOMINATION.	1873.	1874.	1875.	1876.	1877.	1878.	1879.	1880.	1881.	1882.
	Ņo.	No.	No.	No.	No.	No.	No.	No.	No.	No.
Church of England	1,547	1,572	1,618	1,759	1,869	2,098	2,182	2,252	2,487	2,768
Roman Catholic	. 992	837	953	921	990	1,009	982	1,021	1,171	1,315
Presbyterian	. 914	886	906	761	854	821	722	768	872	955
Wesleyan Methodist	. 462	518	502	487	509	556	605	618	651	704
Primitive Methodist	60	60	93	101	110	94	111	101	146	134
Congregationalist	164	180	186	232	243	291	331	364	433	516
Baptist	. 44	52	46	39	70	89	90	93	85	79
Unitarian	3	r	I			ı	I			
Hebrew	10	10	11	. 14	20	20	22	17	27	22
Protestant Episcopal	. 2	5	16	16	3	7	2	2		<b></b>
Free Church of England .				• • • • • • • • • • • • • • • • • • • •	•••••					• • • • • • • • • • • • • • • • • • • •
German Evangelical	. 7	14	17	19	20	11	13	9	13.	14
Christians			4	4	3	11	7	9	3	5
Holy Catholic and Apostolic Church.	c		•…,,,				••••		2	·
Independent (unconnected)							;			, , , , , , ,
Welsh Church				•••••			ı			2
Free Christian Church			2	2	•••••				2	
Registrars' Offices	. 179	208	250	275	303	309	322	318	392	434
Totals	4,384	4,343	4,605	4,630	4,994	5,317	5,391	5,572	6,284	6,948

#### BIRTHS AND DEATHS.

No. 4.—RETURN of the Number of Births and Deaths of both Sexes registered in the Colony during each Quarter of the Year 1882.

		Births.		,		- Deaths.		
Quarter ending—	Males. Females.		Total.	Quarter ending—	Males.	Females.	Total.	
31 March	3,691	3,504	7,195	31 March	 2,058	1,427	3,485	
30 June	3,705	3,568	7,273	30 June	 1,961	1,329	3,290	
30 September	3,947	3,880	7,827	30 September	 1,726	1,185	2,911	
31 December	3,744	3,663	7,407	31 December	 1,851	1,279	3,130	
Total	15,087	14,615	29,702	Total	 7,596	- 5,220	12,816	

No. 5.—DECENNIAL RETURN of BIRTHS and DEATHS registered in the Colony.

**		Births.			-	Deaths.	
Year.	Males. Females. Total.	Year.	Males.	Females.	Total.		
1873 1874 1875 1876 1877 1878 1879 1880 1881 1882	10,952 11,323 11,380 11,791 12,292 13,082 13,840 14,424 14,891 15,087	10,492 10,855 11,148 11,507 11,559 12,246 13,093 13,738 14,102 14,615	21,444 22,178 22,528 23,298 23,851 25,328 26,933 28,162 28,993 29,702	1873 1874 1875 1876 1877 1878 1879 1880 1881	4,599 5,022 6,245 6,508 5,877 6,284 6,082 6,638 6,753 7,596	3,012 3,630 4,526 4,685 3,992 4,479 4,118 4,593 4,783 5,220	7,611 8,652 10,771 11,193 9,869 10,763 10,200 11,231 11,536 12,816

#### IMMIGRATION.

No. 6.—DECENNIAL RETURN of the Number of Immigrants who arrived in the Colony Seaward, distinguishing those who arrived at the Public Expense, from the United Kingdom.

			om (und		Expense Assisted ns).			Iı	mmigran	migrants at their own Expense from all C					s.		Т	otal Num	iber of l	Immigrants	arrived	i.		Religion the P	of Immi ublic Ex	grants at pense.	Native (	Countrie he Publ	es of Imn lic Exper	nigrants nse.
Year.		Adults.			Children	•	Total.		Adults.			Children		Chinese:	Total.		Adults.			Children.		hinese.	General	Protest-	Roman Catho-	Other Reli-	England	1 2000	T11	Other Coun-
	Male.	Female.	Total.	Male.	Female.	Total.	10001.	Male.	Female.	Total.	Male.	Female.	1 1	Cilinese,	rotai.	Male.	Female.	Total.	Male.	Female. T		nmese.	Total.	ants.	lics.	gions.	and Wales.	land.	Ireland.	tries.
	427 395 642 2,892 2,091 1,906 1,150 929	1,627 1,754 2,141 1,195	838 719 1,071 4,519 3,845 4,047 2,345 1,958	699 840 414	119 184 756 646 844 375 292	254 392 1,499 1,345 1,684 789 619	1080 973 1463 *6018 †5190 5731 3134 2577	15,610 19,242 19,815 20,614 20,746 20,769 23,832 25,744 25,783 27,207	5,361 5,914 6,345 7,020 7,427 8,528 9,304 9,741	20,362 24,603 25,729 26,959 27,766 28,196 32,360 35,048 35,524 37,749	1,738 2,033 2,156 2,152 2,173 2,297 2,518 2,689	1,470 1,667 1,668 1,808 1,835 2,134 2,228 2,468	3,114 3,208 3,640 3,824 3,960 4,008 4,431 4,746 5,157 5,300	865 625 696 884 2,485 1,979 2,942	28,676 29,994 31,479 32,610 34,689 38,770 42,736 45,146	15,623 19,669 20,210 21,256 23,638 22,860 25,738 26,894 26,712 27,207	5,772 6,238 6,774 8,647 9,181 10,669 10,499	37,393 37,482	1,847 2,168 2,364 2,895 2,872 3,137 2,932 3,016	1,603 3 1,726 3 1,852 4 2,564 5 2,481 5 2,978 6 2,603 5	3,450 3,894 1,216 5,459 5,353 5,115 5,535	406 865 625 696 884 2,485 1,979 2,942 4,465 1,007	30,967 32,942 38,628 39,879 44,501 45,870	721 675 1,086 4,554 3,417 3,697 1,649 1,235	32 359 298 375 1,403 1,716 2,013 1,470 1,292 626	 2 61 57 21 15 50 20	104 533 494 841 3,689 2,864 2,808 1,205 906 2,017	2 108 163 188 418 304 700 213 211 408	34 433 306 407 1,446 1,840 2,125 1,648 1,389 764	 6 10 27 465 182 98 68 71 44

<sup>\*</sup> Includes 761 assisted Immigrants who arrived from New York

Do. 173 do. do.

 ${\tt Note.} {\color{red}\textbf{-No}}\ {\tt account}\ {\tt is}\ {\tt kept}\ {\tt of}\ {\tt the}\ {\tt number}\ {\tt of}\ {\tt persons}\ {\tt who}\ {\tt arrive}\ {\tt overland}\ {\tt from}\ {\tt the}\ {\tt adjacent}\ {\tt Colonies}.$ 

#### EMIGRATION.

No. 7.—DECENNIAL RETURN of the Number of EMIGRANTS who departed from the Colony SEAWARD.

Year.	3	Adults.			Children.	,	Chinese.	General Total.
Tout.	Males.	Females.	Total.	Males.	Females.	Total.	Chinese.	General Total.
1873 1874 1875 1876 1877 1878 1879 1880 1881	10,885 12,508 12,748 14,089 12,908 13,691 12,853 16,270 15,101 17,683	3,75 <sup>1</sup> 3,997 4,401 4,945 5,150 5,393 5,415 7,054 6,704 7,080	14,636 16,505 17,149 19,034 18,058 19,084 18,268 23,324 21,805 24,763	1,051 1,123 1,167 1,162 980 1,409 1,215 1,612 1,424	683 718 825 787 646 860 655 747 667 778	1,734 1,841 1,992 1,949 1,626 2,269 1,870 2,359 2,359	400 933 1,209 940 490 1,560 557 876 929 884	16,770 19,279 20,350 21,923 20,174 22,913 20,695 26,559 24,825 27,972

Note.—No account is kept of the number of persons departing overland to the adjacent Colonies.

#### CHARITABLE INSTITUTIONS.

No. 8.—RETURN of the Number of Charitable Institutions in the Colony in the Year 1882; showing the Number of Persons Admitted, Discharged, Died, &c.; and the Receipts and Disbursements.

INSTITUTIONS.	In the Establishment on 31st Dec., 1881.	Admitted during the Year 1882.	Discharged, &c., during the Year 1882.	Died during the Year 1882.	Remaining in the Establishment on 31st Dec., 1882.	Paupers receiving out-door Relief during the Year 1882.	Receipts during the Year 1882.	Disbursements  Disbursements  during  Amount expended on the building in 1882, and
	M. F. Total.	M. F. Total.	M.   F.   Total.	M. F. Total.	M. F. Total.	M. F. Total.	From the Colonial Contributions, Fees, Police Fines, and other sources.	the Year 1882. included in the previous column.
Hospitals.  Sydney Hospital  *St. Vincent's (Sydney)  *Albury  *Araluen  Armidale  Balranald  Bathurst  Bourke  Braidwood  Carcoar  Cobar  Cooma  Coonamble  Copeland  Cowra  Deniliquin  *Dubbo  Forbes  Glen Innes  Goulburn  Grafton  Grafton  Grenfell  Gulgong  *Gundagai  Gunnedah  Hay  Hill Eud  Inverell  Kempsey  Maitland  *Little Bay (Coast Hospital and  Sanatorium).  Mudgee  Murrurundi  Muswellbrook  Narrabri (also Asylum)  Newcastle  *Orange  Parkes  Parkes  *Port Stephens  Queanbeyan  Scone (also Asylum)  Sofala			1790 703 2493	277 104 381 10 2 12 2 2 12 3 15 21 4 8 8 2 2 4 6 5 3 3 14 2 16 13 1 14 8 8 2 3 14 2 16 18 18 7 7 4 4 4 4 8 17 17 3 3 11 18 18 7 7 4 4 12 3 15 17 17 3 1 4 12 3 15 17 17 3 1 4 12 3 15 15 4 19 94 3 97 4 17 17 3 1 4 19 94 3 97 4 18	140 68 208 16 3 19 5 5 11 4 15 14 6 5 1 6 2 2 3 3 1	18431   1843	701 15 1 563 0 5 1,264 15 154 10 4 173 4 3 327 14 116 13 4 347 0 5 463 13 266 6 4 120 8 10 386 13 624 7 10 73 10 0 697 17 170 18 6 473 18 2 644 16  169 17 1 495 13 1 665 10 173 16 4 420 7 7 594 3	8 34,525 10 6 18,858 9 5

institutions.		In thablish	ment on	dur	Admit ing the 1882	e Year	Disc duri	harge ng the 1882	Year	duri	Died ing the 1882.	Year	Es	tablish	g in the ment c., 1882.	Re	Paupe ving o lief du e Year	ut-door iring	Rece	pipts during the Year	r 1882.	Disbursements during the Year 1882.	Amount expended on the building in 1882, and
	М.	F.	Total.	М.	F. [	Total.	М.	F.	Total.	м.	F.	Total.	м.	<b>F</b> .	Total.	М.	F.	Total.	From the Colonial Treasury	From Voluntary Contributions, Fees, Police Fines, and other sources.	Total.	the Year 1882.	included in the previous column.
HOSPITALS—continued. Tamworth Temora Tenterfield Urana Vegetable Creek* Warialda Wellington Wilcannia Windsor Wollongong Walgett Wagga Wagga Yass Young Total		1	4 3 18 2 6	38 27 45  43 36 194 79 38 73 123 23	5 4 5 2 5 2 3 6 7 29 3	43 31 50  45 41 194 102 44 80 152 26 85	90 32 22 39 40 33 172 68 31 63 108 198 48 5328	5 3 5 1 5 1 2 1 6 7 2 0 2 2 2 2 2 2 2 2 2 2 2 2 2 2 2 2 2	107 37 25 44  41 38 173 89 37 70 128 21 70	17 4 35  37 8 99 18 4 7	   5	22 4 3 5  3 17 13 10 9 30 5 9	7 2 2 2 1 1 5 18 28 1 4 11 1 8 745	   7  	8 2 3 1 6 18 35 1 4 4 . 12 2 12 868	     23 6 41  457	.53 	47 7	£ 8. d. 453 10 2 799 19 8 115 1 7 421 19 8 1,000 0 0 231 8 3 2517 0 11 1,197 1 1 383 13 9 199 19 10	£ 8. d. 233 19 11 296 10 0 183 15 10 420 7 0 1,163 2 11 195 1 11 136 0 0 1,101 2 5 636 0 6 248 8 6 622 3 2 747 0 0 71 16 3 224 0 1 31,231 15 6	£ s. d. 687 10 1 1,096 9 8 298 17 5 842 6 8 2,163 2 11 426 10 2 653 0 11 2,298 3 6 1,019 14 3 448 8 4 622 3 2 2,014 0 0 210 4 2 967 1 9 73,973 6 3	£ s. d. 782 10 2 981 13 3 353 11 2 11,036 6 0 500 14 0 462 16 2 632 13 3 1,934 17 9 1,038 19 5 354 17 2 915 7 3 1,619 0 0 320 0 0 955 6 4	£ s. d.  298 I 8  II 14 0  244 I0 I0  90 II 6  278 8 9  242 0 I  81 5 5  II 10 3  300 0 0  24,792 I II
BENEVOLENT ASYLUMS. Government Asylums— Hyde Park, Sydney Parramatta Liverpool Sydney (Pitt-street) , (Children and births) Parramatta Singleton Total (Children and births)	237 724  3	73  15 6	237 724 73 145 18 16	 487 1093  7 45 1632	31;  18	333 487 1093 311 573 25 . 57	 442 813   3 41 1299	251  293  10 7 561	251 442 813 293 494 13 48	 63 271  3 337	75    7 85	75 63 271 3 68  10 422 68	 219 733  7 11 970	284  88  23 4 399	284 219 733 88 156 30 15	   21	   6 6	27 12832 27 12832	\begin{cases} 18,423 14 5 \end{cases} 6,065 6 6 \tag{6 12 7} 498 5 2 \end{cases} 25,063 18 8	2,414 2 9 203 16 7 259 17 8 2,877 17 0	18,423 14 5 8,479 9 3 280 9 2 758 2 10 27,941 15 8	18,423 14 5 6,183 4 10 149 16 1 804 5 4 25,561 0 8	409 5 4
BENEVOLENT SOCIETIES. Bega West Maitland Total		— <u> </u>	13 13	 59 _59	<u>52</u>	111	 . <u>57</u> 57	 51	108	 2 2	 I	3		 3	. 13	14 128 142	7 94 101	21 222 243	11 9 5	5 10 0 275 14 0 281 4 0	16 19 5 275 14 0 292 13 5	14 17 6 459 13 11 474 11 5	
ORPHAN AND INDUSTRIAL SCHOOLS, &c. Protestant Orphan School Roman Catholic Orphan School Nautical School Ship "Vernon" Industrial School for Girls, Biloela Shaftesbury Reformatory for	177	142	320 177	36 24 119 2	21 15 	57 39 119	33 45 109	63 54 	96 99 109	1 1	2		149 156 186	37 100 	186 256 186				} 7,775 15 2 4,800 18 3 2,681 6 0		7,775 ±5 2 4,800 18 3 2,681 6 0	7,775 15 2 4,821 4 3	123 14 10
Girls  Asylum for Destitute Children, Randwick  State Children's Relief Depart- ment	395	19 276 		 93 	17 50 	17 143 		7 69 	7 169			2	 3 <sup>8</sup> 7	29 256 	29 643 				361 17 5 9,000 0 0 3,158 13 0	7 10 0 **10,018 10 6	369 7 5 19,018 10 6 3,158 13 0	**23,798 o 9	822 19 10 

institutions.			ne nent on , 1881.		Admit ring th	e Year		charge ing th 1882	e Year	dur	Die ing th 1882	e Year	E	stablis	; in the hment c., 1882.	l R	elief d	ers out-door luring r 1882.	Rece	eipts during the Yes	hr 1882.	Disbursements during the Year 1882.	Amount expended on the building in 1882 and included in
	M.	F.	Total.	M.	F.	Total.	М.	<b>F</b> .	Total.	M.	F.	Total.	M.	F.	Total.	м.	F.	Total.	From the Colonial Treasury.	From Voluntary Contributions, Fees, Police Fines, and other sources.	Total.	one Tear 1002.	the previous column.
Orphan and Industrial Schools, &c.—contd.			  -																£ s. d.	£ s. d.	£ s. d.	£ s. d.	£ s. d.
Sydney Female School of Industry Deaf and Dumb and Blind		38	38		8	8		11	11					35	35	•••		· · · · · · ·		218 7 0	218 7 0	······································	
Institution Industrial Blind Institution	32	39	71		3	14		5					37	37	74				764 19 6	6,290 12 4	7,055 11 10	2,819 7 6	350 10 3
$ \begin{array}{c} \mathbf{Ragged} \\ \mathbf{Schools} \end{array} \begin{cases} \mathbf{Kent\text{-}street}, \mathbf{Sydney} \\ \mathbf{Harrington\text{-}street} \dots \\ \mathbf{Glebe} \end{array} $	5 I	50											43 46 62	36	82					448 18 0 a800 0 0	2,641 5 1	1,260 12 6	<i>c</i> 447 o o
Aboriginal Mission School Maloga "Lisgar" Training School for	52 51			15	12	27				4	3	7	62						81 17 9	822 14 8	904 12 5	860 о з	
Domestic Servants			•••••													ļ	•••				,		
Total	1164	892	2056	300	176	476	300	254	554	8	6	14	1144	784	1928			••••	28,625 7 1	19,998 19 7	48,624 6 8	41,335 0 5	1,744 5 11
HOSPITALS FOR THE INSANE. (See also p. 8.) Gladesville (Free) Parramatta (Criminal)					•	-											•		21,691 12 4	] ]	21,691 12 4 20,816 4 6	21,691 12 4	
Callan Park Receiving-house for the	1362	·859	2221	540	295	8 <sub>35</sub>	372	229	601	94	48	142.	<sup>1</sup> 433	877	2310				6,326 5 4 2,695 8 10 5,012 17 6	\ \ d	6,326 5 4 2,695 8 10 5,012 17 6	6,326 5 4 2,695 8 10 5,012 17 6	
Insane, Darlinghurst Licensed House for the Insane, Cook's River Road Hospitals generally	·· <b>·</b>					· · · · · · ·					•••				•••••				*85,286 7 3	<b></b>	1,226 8 6 *85,286 7 3	*85,286 7 3	
Total	1362	859	2221	540	295	835	372	229	601	94	48	142	1433	877	2310				143,055 4 3		143,055 4 3	143,055 4 3	
MISCELLANEOUS. The Home House of the Good Samaritan Sydney Sailors' Home	 , 24	13 49	13 49 24		129 78	129 78 1102		132 69	132 69 1081		2	2	  45	10 56	10 56 45					346 5 9	346 5 9	374 10 6	
Sydney Female Refuge Infants' Home, Ashfield Hospital for Sick Children, Glebe City Night Refuge and Soup Kitchen	30 15 21	41 17 11	41 47 26 21	 32 47 	64 38 47 	64 70 94 	 16 38 	58 21 32 	58 37 .70	 19 8	 11 3 	30	30 16 20	47 20 23 	47 50 39 20			 ‡67161	1,044 16 7 831 17 2	†3,932 10 3 1,503 5 5 1,665 9 8 615 3 8	3,932 10 3 2,548 2 0 2,497 6 10 615 3 8	1,235 13 4 1,278 13 10 2,020 9 8 602 16 9	81 0 0 42 0 0
Total	90	131	221	1181	356	1537	1135	312	1447	27	16	43	111	156	267			‡67161	1,876 13 9	8,062 14 9	9,939 8 6	5,512 4 1	123 0 0
General Total	4358	2353	6711	9731	2900	12855	8491	2560	11252	1173	327	1518	4413	2342	6755	620	377	e76619	241,374 3 11	62,452 10 10	303,826 14 9	288,364 14 10	27,068 13 2
(Children)	- ]		145			573			494			68			156	[		2832 cases.	<b>}</b>				

<sup>\*</sup> Viz.—Hospitals generally, £1,443 3s. 1d.; Lunatic Patients, £1,734 1s. 7d.; Official Visitors, £575; Master in Lunacy, £1,100; Fees for examining lunatics, £276 15s.; Additional buildings, Gladesville, £3,809 0s. 5s.; Fire-engine shed, &c., Gladesville, £414 14s.; Drain-pipes, Gladesville, £150; Additional buildings, Parramatta, £10,004 5s. 1d.; Temporary buildings, Parramatta, £1,715; Newcastle Asylum for Imbeciles, repairs, &c., £30; Erection of a new Lunatic Asylum, Callan Park, £17,55; Erection

No. 9.—RETURN showing the Admissions, Re-admissions, Discharges, Deaths, &c., as well as the Nationality

No. 9.—E						ns in the						8-	i, 20	·,	· · ·	1				
	Re	maining o	on	A	amissio	ns in the	e Year	1882.		fro	ansfer om otl	ıer	,	Total number	of			Patie	nts Disc	harged,
	31	1881.	ι,		dmitte e first i		Re-	admit	ted.	Ho Licen	spitals sed Ho	or ouses.		tients u care.			schar cover		Disch relie	arged
.:	м.	F.	Total.	м.	F.	Total.	м.	F.	Total	М.	ŕ.	Total	М.	F.	Total.	М.	F.	Total	м.   1	F. Total
Hospital for the Insane, Glades-								i i									!	.		
ville	404	206	808 758	147	112	259	17	25	42	4 · 26		4	168	137	305	62	73	135	_	5 27
Parmamatta Criminal	552 50	6	75°   56	52 26	20	72 28					I	27	630 76	227 8	857 84	26 8	9	35	I .	i i
Convict	18	3	21		*							•••	18	3	21					
" Newcastle	128	107	235	11	4	15				5	2	7	144	113	257				2	
" Соота	62		62								٠		62		62				.	
" Callan Park	. 140		140	43		43	3		3	2		. 2	188		188	20		20	6 .	6
Receiving House for the Insane, Darlinghurst	2	, т	3	192	107	299	4	7	11				198	115	313	12	12	24		
Licensed House for the Insane, Cook's River Road	6	132	138	7	.   4	11				I	11	12	14	147	161	2	2	4	ı	I 2
Total	1362	859	2221	478	249	727	24	32	56	38	14	52	1498	750	2248	130	96	226	22 I	6 38
				<del></del>	L		• .	1 •	L		!	t .	·	J	1	<u> </u>	L	<u>.                                      </u>	Native Co	untries
				·-····································	Briti	sh Color	ies.									·····				Great
,	Ne	w South	Wales.		Other E	ritish C	olonie	s.			Fotal.			]	Eng <sup>l</sup> land.				Scotland	<del></del>
·.	M.	F.	Tota	il.	м.	F.	To	tal.	М.		F.	То	tal.	М.	F.	Tota	al.	М.	F.	Total.
Hospital for the Insane, Glades-				ĺ	Ì		İ					Ì	Ť	i		Ì	T	· ·	Ì	<del>i</del>
ville	120	136	256	5	16	17	3	33	136		153	28	89	193	126	3	19	32	30	62
(Free	120	37	157	7	6	1.		7	126		38	, 10	54	172	55	2:	27	38	12	50
,, Parramatta Criminal	I 2	3	15	5	2	•••		2	14	.	3	:	7	23	•••	:	23	4		4
Convict , Newcastle			•••			•••	.		•••	1	•••	ì		9	3		12	I		1
Coome	103 9	89	192		6	2		8	109	i	91	1	00	22	8	1	30	2	2	4
,, Cooma,	9 48		48		1 2			I 2	10 50				50	61	. ···	1	15 61	4	'''	10
Receiving House for the Insane, Darlinghurst	53	30	83	- 1	7	4	· ,	11	60		34		94	70	24		94	13	6	19
Licensed House for the Insane, Cook's River Road	4	30	34	4	r	1		2	5		31		36	1	35		36	3	7	10
Total	469	325	794		41	25	-	56	510		350	-	50 50	566	251	·	17	107	57	164
,			ľ		<u> </u>		<u> </u>			_		<u> </u>	· ·			<u>l</u>			<u>I</u> .	Ages of
		1 to 5 yes	ars.		· 5 t	о 10 уеа	rs.	]		10 to	15 ye	ars.	1	15	to 20 ye	ars.	<u> </u>	20	to 30 ye	
	М.	F.	Tota	ıl.	м.	F.	1	tal.	м.	<del>-</del> -	F.	<del></del>	otal.	м.	F.	Tot	al.	М.	F.	Total.
Hospital fautho Treams Clade		<del> </del>	1	<del>-                                    </del>			ή-	]	•-	1		1	. <u>.</u>	]		_	_ <u> </u>		[	1
Hospital for the Insane, Glades- ville				.	. I	•••		1	1		2		3	12	12		24	105	97	202
(Free	• •••			ì		•••.	.		I	}	•••		1	7	3	1	10	54	11	65
" Parramatta Criminal	•••			.		•••	.		•••		•••				•••			. 12	2	14
Convict	. •••				•••	•••	1		•••	. 1	•••			•••	•••			•••		•••
" Newcastle, Cooma	3	I		·	17	12	1	29	26		11		37	31	23		54	35	31	66
,, Cooma,		""				•••	1				•••	'	т		•••	"	١.	7		7
Receiving Houseforthe Insanc.	•••	"		•			'	•••	1				·I	5	•••		5	37		. 37
DarlinghurstLicensed House for the Insane.	•••			•	I	•••		ı	5		I		6	8	5	:	13	51	35	86
Cook's River Road	•••		<u> </u>			•••	<del> </del>		•••		•••	-	-		2		2	•••	6	6
Total	3	I	4	<sup>‡</sup>	19	12	31	T	34	.	14	1 '	48	63	45	10	08	301	182	483

ACY.

and Ages of the Patients in the Hospitals for the Insane, &c., during the Year 1882.

Died,	, and Es	caped.						,			Ren	, naining	z on	,	Averag	ge rs	of	ercenta Recove	ries	Pati	ercentage ents reli	eved		rcentage	
other H	ferred to lospitals d Hous	or	Died	l <b>.</b>	re	ped an captur in 28		discha	ıl nun irged, escap	died,		Decem 1882.		dı dı	resider uring t ear 18	nt the	and I	Admis Re-adm Iuring t Year 189	issions he	and l	Admissi Re-admis ing the 1882.	sions	aver:	Deaths on age numl resident.	n bers
м. ′	F. Tot	al M.	F.	Total	М.	F.	Total	М.	F.	Total	М.	F.	Total	м.	F.	Total	М.	F.	Total.	М.	F.	Total.	M.	F.	Tota
_ ].	_					-			0				0	,	0		0 -								
9	10 19	1	14	60 38	2 I		2	125 53	118 26	243 79	447 577	423 201	870 778					53°28		7.31	10.94		9.24	5.05	7:3
24	3 1 2 1 2 1		ī	30				32	2	34	44	6	50	52			30.26	1.5	28.57	1.05		1.38	4.5	6.79 20.00	4.2
·	`	_		ı				1		1	17	. 3	20	17	-	20					•••		5.88		5.0
		12	4	16	.:.			14	4	18	.130	109	239	128	109	237				18.18	•••	. 13'33	9.37	3.66	_
		. 2		2		···		2		2	·60		60	60	·	60				•	•••		3.33		3.3
3	3	13		13	•••	•••		42		42	146		146	144		144	43'47	• • • •	43'47	13.04	•••	13.04	9.03		9.0
82 10	03 285	ı		r		•••		195	115	310	3		3	4	2	6	6.13	10.25	7.74			•••	25.00		16.6
ı .	1	I	9	10				5	12	. 17	9	135	144	7	133	-			36.36	14.58	25.00		14.58	6.77	7·1
20 1	17 337	94	48	142	3	.••	3	469	277	746	1433	877	2310	1395	856	2251	25.89	34.16	28.86	4.38	5.69	4.82	6.73	5.60	6.3
of the	Patient	3 <b>.</b> .																							
Britair	n.		•					•																- · · · · ·	
	Ireland	 l.			Total.		_		Fran	ce.			Ger	many.			•	China.		Oth	ner Coun	tries.		Total.	
М.	F.	Total		м.	F.	Tot	tal.	М.	F.	·   T	otal.	М.		F.	Total	ı. 1	м.	F.	Total.	М.	F.	Total.	M.	F.	Tota
						].																			
132	215	347	,   ;	357	371	7	28	4	3		7	24		8	32	1	6		16	35	6	41	572	541	111
176	113	289	;   ;	386	180	5	66	5	2	:	7	17		. 2	19	4	I	•••	41	55	5	60	630	227	85
24	5	29		51	5		56	I			I	2			2		5		5	3		3	76	8	8
8		8		18	3	1	21			i		•••			•••	.	••	•••	•••	···	•••		18	3	·2
7	10	17		31 38	20	1	51 38	···			п	•••		•••	•••	'	"	•••		4	2	6	144 62	113	<sup>25</sup>
19 48		48	.	119	•••	1	19	r			ı						3		4	9		. 12	188		18
35	48	83		118	78		96		1		ı	4			4		5	•••	5	11		13	198	115	31
2	58			6	100	1	06	<b></b>	r	ŀ	r	2		3 .	5					,	12	13	14	147	16
451	449	900	) I	124	757	18		12	7	,	19	. 52		13	65	7	4		74	130	27	157	1902	1154	305
the Pa	atients.	·		·····			, ,		,			`				<u>,</u>	· · ·			<u>'</u>	· · · · ·	<u> </u>		·	· ·
30	to 40 ye	ars.		40 t	о 50 уе	ars.		50	to 60	years.			60 to :	70 уеа	rs.		70 to	80 year	s.	80 yea	ırs and u	ipwards.		Total.	
м.	F	Total	.   1	м.	F.	Tot	al.	м.	F.	1	otal.	М.		F.	Total	. 1	ſ.	F. ]	Total.	м.	F.	Total.	м.	F.	Tota
	Ì	<u> </u>	Ť	ij		İ	ij			İ			Ť	j		Ì	Ť				Ì	1			1
143	138	281	:   :	136	139	2	75	100	9	ı	191	50	5 .	41	97	7   1	6	17	33	2	4	6	572	541	111
145	41	186	5   - :	197	59	2	56	132	6	ı	193	6:	2   .	40	102	2 2	7"	10	37	5	2	7	630	227	-85
23	4	27	'	19	2		21	16			16				e	i							76	8	8
•••					•••			3		I	4		9	I	10	1	6	1	7				18	3	l.
5	25	30		11	3	1	14	7 8		3	10 8		5	3	8		4	I	5.	••• •			144	113	25
		52		<sup>2</sup> 3	•••	1	23 42	28			28		_		 16	- 1	6	···	 6	т		ı	188		18
24 52	1		- 1	-τ~		1 '	T-		٠	- 1		-`	-		- `	1	-	-2.	,	1 -		1 -		ı	1 .
52				48	27		75	15	1	1	26	1	3	2	I	5	3		3		<b></b>		108	115	31
5 <sup>2</sup>	34	88	3	48	. 27		75	15				1;			ij		3		3			•••	198	115	
52		88	3	48	55	_	62	2		3	25			2 17	17		3		3 5				198	115	
5 <sup>2</sup>	34	88	3			_				3			_			7 .			-	1					16

#### SUICIDES.

No. 10.—RETURN of the Number of Suicides in the Colony, during the Year 1882, distinguishing the Modes of Death, and the Number in each Month.

									`				-			Mod	es of	Dea	th.		,										
Months.	2	-Simmword	Hensing	Hauguig.	Shooting	SHOULDS	Cutting	Throat.	Hemorrhage	ing, &c.		Folsoming.	Throwing	nimsen from a window.	Wounds on	body.	Tetanus from	Cuts.	Throwing	self down open Shaft.	Stranonia.	tion.	Blooding the	Arm.		Stabbing.	Allowing	Train to pass over him.		Tot	al.
	М.	F.	M.	F.	м.	F.	M.	F.	М.	F.	M.	F.	M.	F.	M.	F.	M.	F.	М.	F.	м.	F.	М.	F.	M.	F.	M.	F.	M.	F.	Total.
January	1		2		·		2				1				2	••	<u>:</u> .												.8		8
February		2	2		. 1		1				2																••		6	2	-8
March	ļ				1						2				٠		٠٠,				••								3	629	3
April	1	1	2		2						3							••											8	ì	9
May	1		1		1		1			··		1							• • •			٠					••	·	4	1	5
June			1				1					1							· <b>.</b> .										.2	1	3
July			1				1																						2		2
August	1		2	1	1		1												٠٠.										5	1	6
September			1			<i>:</i> .					1																	{	2	••	2
. October	1		2		1		2									٠		••											6		6
November		1		i			2				1															••	••		3	2	5
December			2				••			••	1																		3		. 3
Totals	5	4	16	2	7		11		•••		11	2			2												•••	:	52	8	60

No. 11.—DECENNIAL RETURN of the Number of Suicides in the Colony.

`										-					•	Mod	ies o	T De						•	•	,							
Year.		Drowning.	Honoina	Hanging.	G1. 0 4 1 1 1 1	snooning.	Cutting	Throat.	Hemorrhage	ing, &c.	ç	rotsoning.	Jumping, &c.,	or off a wall.	Wounds on	body.	Tetanus from	Cuts.	Throwing	Shaft.	Strangula-	tion.	Bleeding the	Arm.	0.11	Standing.	Onium-	smoking.	Allowing	Train to pass over him.		Tota	.1.
	й.	F.	м.	F	М.	F.	M.	F.	М.	F.	, M.	F.	М.	F.	M.	F.	М.	F.	M.	F.	М.	,F.	M.	F.	М.	F.	M.	F.	M.	F.	М.	F.	Total.
1873	2	4	7		1		10	3			4	5	1								3	1									28	13	41
1874	8	3	22	2	3		9	1			4	10													1	1					47	17	64
1875	8	3	13		7		11	3			7	1	1								٠1										48	7	55
1876	8	3	7		4		15	2			17	5																			51	10	61
1877	9	3	9	2	6		11				11	5			5	1	1				2						1				55	11	66
1878	8	2	8		2		10				9	4			2					1	1				1						41	7	48
1879	8	1	13	1	9		12	1			10	4									2				1						55	7	62
1880	3	4	16	5	8		7	3			11	5			2						2								1		50	17	67
1881	10	2	24	3	13		10	1			8	4	. 3																		68	10	78
1882	5	4	16	2	7		11				11	2			2				٠.					.:							52	8	60
							<u> </u>											l		l .						L							

#### DISEASES IN GAOLS.

No. 12.—RETURN showing the Number of DISEASES that have been most prevalent in the several Gaols and Police Gaols during the Year 1882.

GAC	DLS.	M Brain and Nerves.	Z Circulatory Organs.	Respiratory Organs.	od Alimentary Canal.	Z Urinary Organs.	Hepatic	o. Eyes.	o. Skin.	Cellular Texture.	o Children.	o Fevers.	Rheumatic.	N Dropsy.	Venereal.	o. Scorbutic.	Uterine Organs.	o Ulcers.	Pregnancy and o Parturition.	Wounds and Accidents.	3x Cancer.	Kernia.	o. All other.	Total Number of Cases treated.	Greatest Number of Cases treated in any one time.	Day of Mouth
Sydney Parramatta Berrima Maitland Bathurst Goulburn Mudgee Armidale Young Albury Deniliquin Wagga Wagga Yass Grafton Hay Tamworth  Total Gaols	In the Hospital Out of In the Hospital Out of	1380 705 135 9 866 2 955 122 956 300 311 53 4 4 7 7 222 1. 266 14 2 2.	199 2 9 2 24 2 4 2 13 5 139 . 8 4 13 2 4 1 2 	90 21222 199 173 11 150 8 136 16 160 8 136  7 4 80 8 14  16  6  7 7 4 4 80  16 16 16  16 16 16  16  16  16  16  16  16  16  16  16  16  16  16  16  16  16  16  16  16 16 16  16 16 16 16 16 16 16 16 16 16 16 16 16	9 428  10  66 1 52 16  19  64  76	17 154 5 22 3 36 1 1 31 2 4 6 4 1  6  1 1 2  1 3 3 3 3	2 16  6 1 23 5 5 7 3 3 2 2 1 64  2 2  2  4  2  1 1 1 1 1 1 1 1 1 1 1 1 1 1 1	12 79  25 2 14 5 30 1 50  12  8  9 1 10  15  10 10 10 10 10 10 10 10 10 10 10 10 10	2 293 33 41 1 25 51 25 10 8  10 11 132 8 27 698	26 64	14 1 8 3	16 108 5 17 3 7 6 15 2 3 1 13 3 14 4 192	39 976  74 4 73 2 81 10 94 4 120 1 4  22  3  10  3  10 	1	14 194 15 2 20 4 6 3 52   3  1  6 1 89  15  15  16  17  18  1		3 67	154 6 15 1 2 1 1 1 1 1 1 1 27 8 10 269	8	31 185 4 22 5 111 8 52 3 7 5 6 3 1  2  4  3  3  3  4  4  4  3  4  3  4  3 5  3 3 3  3 3  3  3  3  3  3 3  3 3 3 3  3  3  3  3  3  3  3  3  3  3  3 			56 261 4 181 6 6 26 5 444 7 50   7   15 	971 8724 146 64 831 49 1112 88 631 125 58 13 37 17 1266 64 64 63 13 13 13 146 166 64 64 64 64 64 64 64 64 64	10 12 7 8 23 17 14 12 4 7 14 7 12 4  5 12  10 10 11 12 4 7 14  5 10 11 12 12 14 15 15 16 16 16 16 16 16 16 16 16 16 16 16 16	1882. 2]Feb. 27 Dec. 6 Dec. 28 Sept. 24 Dec. 8 May. 7 Aug. 11 Sept. 25 Nov. 10 June. 14 Jan. 30 Jan. 11 April. 26 May. 120 April. 14 Dec. 11 Aug. 126 Sept. 13 May.
POLICE GAOLS. Bega Bingera Bourke Braidwood Campbelltown Casino Cooma Coonabarabran Coonamble Dubbo Forbes Glen Innes		3 7 6 8 1 10 3 5 7 12 5	6 1 1 2 1 5	1 14 7 1 5 12 3 1	1 14 2 4 1 5 1 2 4 1 1 2 4 1 1 2 4 1 1 2 4 1 1 1 2 4 1 1 1 1	 7 6  1				3			5							1 1 1 2 4				6 79 48 17 2 25 9 22 76 40 8	1 5 9 3 1 3 4 3 1	1882. 28 Aug. 29 Aug. 29 April. 19 July. 16 June. 22 Dec. 21 Sept. 9 Feb. 29 July. 4 Jan.
Grenfell		4 3 2 1 15 6 1 3 8		2 2 1 11 5	1 1 1  12 16 4 2			2 3 9 2					4 4		4					4 1 1 3 2			1	1 4 18 6 3 2 43 60 35 12	1 4 1 1 6 4 3 3 1 1	30 Mar.  7 June. 13 Sept. 13 Mar. {16 June. 7 July. 12 Aug.
Tenterfield  Walgett  Warialda  Wellington  Wentworth  Wilcannia  Windsor  Wollongong  Total, Police Gaols  General Total		- 1	- 1	1  18 1 9  7 94 3547	ŀ	2 1 3 23 441	  2 2  1 38 248	 1 4 6 2  56 391		1 6	- 1	   2  1 6 198	3 1 3 2 4 4 41 1686		 2 1 2   30 479			4 4 2 21 2290		7 3 5  4 42 461			10  3 7 2 66 1128	1 14 1 75 38 62 31 44 792 17,963	3  5 5 5 5 4 86 398	18 July. 

#### RATES OF WAGES.

No. 13.—RETURN of the Average Rates of Wages of Labouring People in the Colony in the Years 1876 to 1882 inclusive.

			,			<del>, ,</del>		· · · · · · · · · · · · · · · · · · ·
Trade or Calling.		1876.	1877.	1878.	1879.	1880.	1881.	1882.
Waggon-builders Carriage-builders Carriage-puinters Sawyers, in mill Compositors Bookwork Stonemasons Stonemasons' labourers Plasterers Plasterers Plasterers' labourers Bricklayers' labourers Bricklayers' labourers Carpenters Joiners Painters Shipwrights Labourers Saddlers Tailors (paid by the piece) can average about. Shoemakers (paid by the piece) can average about. Shoemakers (paid by the piece) can average about. Shoemakers ipobling Shipsmiths Dressers Furnace-men Iron-turners Engine-fitters Coppersmiths General-fitters Blacksmiths ", strikers Iron-moulders Boiler-makers Boiler-makers Boiler-makers Boiler-makers Boiler-makers Boiler-makers Brass-finishers Machine-men in fitting-shop.	per hour  y	1/1 to 1/4  10d. to 1/4  10d. y, 1/3  1/ y, 1/1  11/ 8/  8/ 12/ 8/ 1/3  9/ to 10/	£3 ,, £3 10s.  1/2 to 1/4, 1/2 ,, 1/4 1/4 ,, 1/6 1/1 ,, 1/3 1/2 ,, 1/7 9d. ,, 11d. 1/3 ,, 1/5 1/2 ,, 1/4 8d. ,, 11d. 7d. ,, 8d.  1/2 to 1/4 1,1 ,, 1/3 11d.	1/1 to 1/4 1/2	£1 15s. ,, £2 10s. £2 10s. ,, £3	£1 15s. ,, £2 10s. £2 10s. ,, £3 1/ ,, 1/6 8\{1/ ,, 1/6 8\{1/ ,, 1/6 10d. ,, 1/1 1/ ,, 1/5\{1} 11d. ,, 1/4 1/1 ,, 1/3 1/ ,, 1/4 8d. ,, 10d. 1/ ,, 1/3 1/ ,, 1/4 1/ ,, 1/3 1/ ,, 1/4 1/ ,, 1/3 1/ ,, 1/4 1/ ,, 1/3 1/ ,, 1/4 1/ ,, 1/3 1/ ,, 1/4 1/ ,, 1/3 1/ ,, 1/4 1/ ,, 1/3 1/ ,, 1/4 1/ ,, 1/3 1/ ,, 1/3 1/ ,, 1/3 1/ ,, 1/4 1/ ,, 1/3 1/ ,,	10/ to 11/ 9/ " 10/ 9/ " 12/ 7/ " 9/ 45/ " 55/ £2 10s." £3 10s. £1 15s." £2 10s. £2 10s." £3 1/ " 1/6 8\\ 3\\ d. to 11d. 10d. " 1/1 11' " 1/5\\ 11d. " 1/4 1/1 " 1/3 1/ " 1/4 8d. " 10d. 1/ " 1/3 1/ " 1/4 1/ " 1/3 1/ " 1/4 1/ " 1/3 1/ " 1/4 1/ " 1/3 1/ " 1/4 1/ " 1/3 1/ " 1/4 1/ " 1/3 1/ " 1/4 1/ " 1/3 1/ " 1/4 1/ " 1/3 1/ " 1/4 1/ " 1/3 1/ " 1/4 1/ " 1/3 1/ " 1/4 1/ " 1/3 1/ " 1/4 1/ " 1/3 1/ " 1/4 1/ " 1/3 1/ " 1/4 1/ " 1/3 1/ " 1/3 1/ " 1/4 1/ " 1/3 1/ " 1/4 1/ " 1/3 1/ " 1/4 1/ " 1/3 1/ " 1/4 1/ " 1/3 1/ " 1/4 1/ " 1/4 1/ " 1/4 1/ " 1/3 1/ " 1/4 1/ " 1/4 1/ " 1/4 1/ " 1/3 1/ " 1/4 1/ " 1/4 1/ " 1/4 1/ " 1/4 1/ " 1/4 1/ " 1/3 1/ " 1/4 1/ " 1/4 1/ " 1/4 1/ " 1/4 1/ " 1/4 1/ " 1/4 1/ " 1/4 1/ " 1/3 1/ " 1/4 1/ " 1/4	1/ to 1/3 10d 1/6 10d 1/3 9d 1/3 9d 1/3 1/ 1/1 11/ to 12/ 7/ 8/ 11/ 14/ 17/ 9/ 12/ 13/ 8/ 10/ 10/ to 12/ # dax 10/ to 12/ 10/ 12/ 9/ 12/ 9/ 12/ 9/ 12/ 9/ 12/ 10/ 50/ £2 10s £3 10s. £1 15s £2 10s £2 10s £3 1/ 1/6 \$\frac{1}{2}\$
Coal-miners Saw-mill hands	per day per hour	10/ to 15/	10/ to 15/	10/ ,, 15/	10/ ,, 15/	10/ ,, 15/ 9d. ,, 1/	10/ ,, 15/ 9d. ,, 1/	10/ ,, 15/ 9d. ,, 1/
Married couples for stations. Farm labourers Bullock-drivers Bullock-drivers Horse-team drivers Boundary-riders Stockmen Shepherds Road-makers Grooms Gardeners (country) Blacksmiths (country) Bakers Butchers Cooks (private houses) ", (hotels) Laundresses House and parlour maids General female servants Nursemaids Grooms and coachmen (in town) Useful boys on stations. Wheelwrights (country) Railway labourers Gangers Brickmakers Potters Pipemakers Tinsmiths Galvanized-iron workers	per week  per week  per week  per ueck  per week  per day	£2 10/ 32 to 52 52	£55 to £65  35	£60 to £75  35	£60 to £75  30 ,, 45 40 ,, 65 40 ,, 65 40 ,, 65 40 ,, 65 40 ,, 60 40 ,, 60 40 ,, 62 52 ,, 65 75 ,, 83 61 10s. ,, £3 61 10s. ,, £3 61 10s. ,, £3 26 ,, 45 26 ,, 45 26 ,, 45 26 ,, 35 26 ,, 45 26 ,, 35 26 ,, 45 26 ,, 35 26 ,, 45 26 ,, 35 27 ,, 65 45 ,, 65 45 ,, 65 45 ,, 65 45 ,, 65 45 ,, 65 46 ,, 35 26 ,, 45 26 ,, 45 26 ,, 35 27 ,, 45 28 ,, 65 47 ,, 65 48 10s. 77 ,, 10 ,, 10/6 9/ ,, 10/	£60 to £75  30	## ## ## ## ## ## ## ## ## ## ## ## ##	#60 to #80  40
Lumpers and wharf labourers:— Day-work for handling general cargo. Day-work for handling coal. Night-work Plumbers Gas-fitters	per hour	1/ 1/3 1/6 10/ 10/	1/ 1/3 1/6 10, 10/	1/ 1/3 1/6 10/ 10/	1/ 1/3 1/6 10/ to 12/ 10/	1/ 1/3 1/6 8/ to 10/ 8/ ,, 11/	1/ 1/3 1/6 8/ to 10/ 8/ ,, 11/	1/ 1/3 1/6 10/ to 13/ 9/ ,, 11/
Coopers on odd jobs Do. on piece, as follows:— Wine-casks Oil-casks Tierces Hogsheads Ten-gallon kegs Five ,,,, Two ,,,, Tallow-casks	per tun	22/6 20/ 3/6 5/6 3/ 5/ 1/9	22/6 20/ 3/6 5/6 3/ 2/ 1/9 14/6	22.6 20/ 4/ 6/ 3/ 2.3 1/9 14.6	22/6 20/ 3/old; 3/6 new. 6/ 2/9 2/ to 2,3 1/6 13/6 to 15/	8/ ,, 10/ 22/6 20/ 3/ old ; 3/6 new. 6/ 2/9 2/ to 2/3 1/6 13/6 to 15/	8/ ,, 10/ 22/6 20/ 3/ old; 3/6 new. 6/ 2/9 2/ to 2/3 1/6 13/6 to 15/	22.6 20/ 3/old; 3/6 new 6/ to 8/ 2/9 ,,, 3/2 1/6 13,6 to 15

### CLOTHING.

No. 14.—RETURN showing the Current Prices of Clothing, &c., paid in Sydney, for persons of the labouring class, in the Years 1876 to 1882 inclusive.

		1876.	1877.	1878.	1879.	1880.	1881.	1882.
				-			·	
		:	CLOTHIN	G—MEN'S.		-		
Boots, strong	per pr.	6/6	6/6	6/6	6/6	6,'6	6/6	5/ (
Caps	. each	2/	2/	2/	2/	2/	2/	2/ ·
Coats, shepherds'	,,	12/ to 16/	12/ to 16/	12/ to 16/	12/ to 16/	12/ to 16/	12/ to 16/	16/
Frocks, duck	,,	2/9 ,, 3/9	2/9 ,, 3/9	2/9 ,, 3/9	2/9 ,, 3/9	2/9 ,, 3/9	2/9 ,, 3/9	2/9 to 3,9
Handkerchiefs, cotton	,,	/4 ,, /6	/4 ., /6	/4 ,, /6	/4 ,, /6	/4 ,, /6	/4 ,, /6	/6
Hats, felt	,,	27 ,, 4/6	2/ ,, 4/6	2/ ,, 4/6	2/ ,, 4/6	2/ ,, 4/6	2/ ,, 4/6	4/
Do. Manilla or Panama	,	2/6 ,, 6/	2/6 ,, 6/	2/6 ,, 6/	2/6 ,, 6/	2/6 ,, 6/	2,6 ,, 6/	6/
Do. straw	,,	1/ ,, 3/	1/ . ,, 3/	1/ ,, 3/	1/ " 3/	1/ " 3/	1/ ,, 3/	2/6
Shirts, Crimean	,,	3/6 ,, 6/6	3/6 ,, 6/6	3/6 ,, 6/6	3/6 ,, 6/6	3/6 ,, 6/6	3/6 ,, 6/6	4/6
Po. white cotton	19	3/ ,, 4/6	3/ ,, 4/6.	3,' ,, 4/6	3/ ,, 4/6	3/ ,, 4/6	3/ ,, 4/6	4/6
Do. coloured or striped cottor	,,	2/ ,, 3/6	2/ ,, 3/6	2/ ,, 3/6	2/ ,, 3/6	2/ " 3/6	2/ ,, 3/6	3/
Do. flannel (under), or merine	,,	3/6 ,, 6/	3/6 ,, 6/	3/6 ,, ` 6/	3/6 ,, 6/	3/6 ,, 6/	3/6 ,, 6/	5/
Shoes, strong	per pr.	4/6 . ,, 5/6	4/6 ,, 5/6	4/6 ,, 5/6	4/6 -,, 5/6	4/6 ,, 5/6	4/6 ,, 5/6	4,6
Socks, cotton	,,	/6 ,, /10	/6 ,, /10	/6 ,, /10	/6 ,, /10	/6 ,, /10	/6 ,, /10	/6 to /10
Do. woollen	,,	1/ ,, 1/6	1/ ,, 1/6	1/ ,, 1/6	1/ " 16	1/ " 1/6	1/ ,, 1/6	1/
Stockings, cotton	,,	1/ " 2/	1/ ,, 2/	1/ ,, 2/	1/ ,, 2/	1/ ,, 2/	1/ ,, 2/	1/6
Do. woollen	,,	2/ ,, 3/	2/ ,, 3/	2/ ,, 3/	2/ " 3/	2/ " 3/	2/ ,, 3/	2/
Trousers, common (tweed) .	,,	8/ ,, 12/	8/ ,, 12/	· 8/ ,, 12/	8/ ". 12/	8/ " 12/	8/ ,, 12/	7/
Do. duck	. ,,	2/6 ,, 3/	2/6 ,, 3/	2/6 ,, 3/	2/6 ,, 8/	2/6 ,, 3/	2/6 ,, 3/	2 6
Do. moleskin	,,	5/6 ,, 7/	5/6 ,, 7/	5/6 ,, 7/	5/6 ,, 7/	5/6 ,, 7/	5/6 ,, 7/	5/_
Vests, common (tweed)	each	4/ ,, 6/6	4/ ,, 6/6	4/ ,, 6/6	4/ , 6/6	4/ .,, 6/6	4/ ,, 6/6	4/6
Suits, drill or moleskin	<b>,</b> ,	35/	35/	35/	35/	35/	35/	21/
Do. tweed or cloth	,,	30/ to 40/	30/ to 40/	30/ to 40/	30/ to 40/	30/ to 40/	30/ to 40/	35/
						]		
						1		
			CLOTHING	-WOMEN'S.		1		
			ODOLDING.	— W OMEN S.				
Rlankata	nor	7/8 40 15/	( 7/0 to 351	. 710	7.00	H to 1	7/8 4- 15/	30/0
Blankets	1 .	7/6 to 15/	7/6 to 15/	7/6 ,, 15/	7/6 ,, 15/	7/6 to 15/	7/6 to 15/	12,/6
Bonnets, straw	each	1/ ,, 3/	1/ ,, 3/	1/ ,, 3/	1/ ,, 3/	1/- ,, 3/	1/ ,, 3/	1/6
Do. white	per yd.	/3 ,, /6	. /3 ,, /6	/3 ,, /6	/3 ,, /6	/3 ,, /6	/3 ,, /6	· /5
	, ,,	/4 ,, /7½	/4 ,, /7 1	/4 ,, /7½	/4 ,, /7½	/4 ,, /7½	/4 ,, /	/5
Dresses, merino or alpaca .	each .	7/6 ,, 16/6	7/6 ,, 16/6	7,6 ,, 16/6	7/6 ,, 16/6	7/6 ,, 16/6	7/6 ,, 16/6	· 12/6
Do. print		2/6 ,, 7/	2/6 ,, 7/	2/6 ,, 7/	2/6 ,, 7/	2/0 ,, 7/	2/6 ,, 7/	7/
Do. muslin		4/ ,, 7/6	4/ ,, 7/6	4/ ,, 7/6	4/ ,, 7/6	4/ ,, 7/6	4/ ,, 7,6	7/
Flannel	1	/10 ,, 1/6	/10 ,, 1/6	/10 ,, 1/6	/10 ,, 1,6	/10 ,, 1/6	/10 ,, 1/6	1/6
1 :		12/ ,, 20/	12/ ,, 20/	12/ ,, 20/	12/ ,, 20/	12/ ,, 20/	12/ ,, 20/	15/
Palliases	,,	10/ ,, 16/	10/ ,, 16/	10/ ,, 16/	10/ ,, 16/	10/ ,, 16/	10/ ,, 16/	12/
Petticoats, calico  Do. flannel	,,	2/6 ,, 4/	2/6 ,, 4/	2/6 ,, 4/	2/6 ,, 4/	2/6 ,, 4/	2:6 ,, 4/	3/
Do. flannel Shawls, woollen or printed	- "	4/ ,, 7/	4/ ,, 7/	4/ ,, 7/	4/ ,, 7/	4/ ,, 7/	4/ ,, 7/	7/
l ' '	ner vd	5/ ,, 20/	5/ ,, 20/	5/ ,, 20/	5/ ,, 20/	5/ ,, 20/	5/ ,, 20/	15/
Sheeting, grey calico		/10 ,, 1/6	/10 ,, 1/6	/10 ,, 1/6	/10 ,, 1/6	/10 ,, 1/6	/10 ,, 1/6	1/6
ar.		2/6 4/6	1/ ,, 2/	1/ ,, 2/	1/ ,, 2/	1/ ,, 2/	1/_ ,, 2/	2/ 4/G
l · ,	each	2/6 ,, 4/6	2/6 ,, 4/6	2,6 ,, 4/6	2/6 ,, -4/6	2/6 ,, 4/6	2/6 ,, 4/6	4/6
Shoes	per pr.	4/6 ,, 6/	4/6 ,, 6/	4/6 ,, 6/	4/6 ,, 6/	4/6 ,, 6/	4/6 ,, 6/	5/ 2/6
Stays Stockings	each ner pr	2/6 ,, '5/6	2/6 ,, 5/6	2/6 ,, 5/6	2/6 ,, 5/6	2/6 ,, 5/6	2/6 ,, 5/6	3/6
Stockings	per pr.	[ /9 ,, 2/	/9 <b>,,</b> 2/	/9 ,, 2/	/0 ,, 2/	/9 ,, 2/	/9 ,, 2/	1/6
								· ·
-								
B .	1		l	ł		1		
	,							

### PROVISIONS, &c.

No. 15.—RETURN showing the Retail Prices of Provisions, &c., &c., during the Year 1882.

Retail Prices—Current Rates.

•				1	) s.	d.		s.	d.
Bacon				per lb.	1	0			
Blue				_	1	0			٠
Bread				1	0	31	to	0	4
Butter, fresh				a	1	3 .			
Do. salt	., .,				· 1	3			
Candles, mould					0	6.			
Cheese, English				. "	1	6	,,	1	9
Do. New Zealand				,, .	1	0			
Do. American				,,	1	0			
Do. Colonial				,,	0	8			
Coffee				,,,	1	4	,,	1	6
Eggs				per doz.	2	0			
Flour, 1st				per 100 lbs.	15	0			
Do. 2nd				,,	14	0			
Milk				per quart	0	6			
Meat-beef, fresh			·· ·:	per 1b.	0	5			
Do. do. salt				,,	. 0	4			
Do. mutton, fresh				,,	0	4			
Do. do. salt				į	0	4			
Do. pork			·· ·· ·· ··	,,	0	7			
Do. veal		•			0	6			
Mustard			••	,,	1	6			
Oil-kerosene				,, per gallon	1	6	. ,,	1	9
Oatmeal			• • • • • • • • • • • • • • • • • • • •	per ib.	0	4	,,	-	•
Pepper			••	_	1	2			-
Dotatasa .				per cwt.	5	6			
Di				per th.	0	21	,,	0	4
Come				_	o	4		0 -	
C-14				per cwt.	7	0	"	•	
Coon					18	0		21	0
Starch				per tb.	0	6	"		·
Sugar					0	31		0	41
Tea				,,	ĭ	4	"	2	6
Tobacco, American			• • • • •	"	5	0	"	-	Ū
Do. Colonial	:.	•		"	3	0			
Honey			• ••	"	0	7		-	
Hay—Oaten	•• ••		•••	per ton	120	0			
Do. Lucerne	:			-	60	0		80	0
Do. Grass				<b>"</b>	60	. 0	"	00	•
Maize				per bushel	5	6			
Oats				,,	4	0			
Bran					2	0			
Pollard				"	1.	6	. •		
Chaff				per cwt.	7	0			
Coal				per ton	25	0			
Wood				, ,,,	20	0			
Apples				per doz.	1	0			
Pine-apples				, ,,	18	0			
Bananas				·	1	0			
Oranges				"	1	6			
Turnips				,, per doz. bunches	. 3	0			
Onions				per lb.	0	6			
Cabbages				per doz.	6	0		•	
Carrots				per doz. bunches	2	0.			
Parsnips				,,	3	0			
				"		•			

#### HOUSE RENT, &c.

Small cottages in Sydney and in Suburbs, 3 or 4 rooms and kitchen, 10/ to 16/ per week.

Small houses in Suburbs, 3 or 4 rooms with kitchen, &c., 14/ to 18/ per week. In Sydney, larger houses from 18/ per week, and upwards.

Board and lodging for single men, from 18/ to 21/ per week.

#### STATISTICAL REGISTER—1882.

#### ERRATA.

		Page 16	-In lieu of Total	Presbyterian Cl	urches ar	id Chapels	s, &c.		•
	I			·	21	3,570	1,860	830	
<del></del>				read		-	·		
	97	1,636 3 4	581 10 4	2,217 13 8	147	24,413	15,038	6,820	
			ERRATA.	Return No. 16	, page 17.				
General Tota	1			,	.	1,421	229,502	187,778	38,227
-				read				226,0	005
General Tota	1		<u> </u>			1,420	229,602	187,829	38,305
		,					,	226,1	34

# PART II.

# RELIGION, EDUCATION, AND CRIME.

## CONTENTS.

Number		
of Return.		Page.
	<u> </u>	<u> </u>
16	Ecclesiastical—Expense of Establishment: The Number of Churches and Chapels, and their Sittings, and the average Attendance of Persons at same, &c	16
17	Sunday Schools of the different Denominations—showing the Number of Teachers and the Average Attendance of Scholars	17
18	Ditto ditto (Decennial Return)	18
19	Private Schools, Teachers, and Scholars in each Police District	19
20	Summary of Schools, Teachers, and Scholars—showing the amounts paid by Government	
	and received from Voluntary Contributions	20
21	Schools, Teachers, and Scholars—(Decennial Return)	20
· 22	University of Sydney—Decennial Return of the number of Students	21
23	Ditto ditto ditto Graduates	21
24	Ditto ditto Receipts and Expenditure	21
25	Art Gallery of New South Wales	22
26	Australian Museum—Number of Visitors, Cost of Erection, Receipts, &c	23
27	Free Public Library	'23
- 28	Schools of Art, Public Libraries, &c.—Amounts received from Government and Private	
	Contributions; the Number of Volumes of Books in the Institutions; and the Number of Visits paid during the year	24
29	NT 1 CD : Cools and the Tilluction of some	2 <del>4</del> 26
30	Title 124 Police Cools 1244	32
30 31	Did to the Color of Diversity of the Color of Delice Color	34
$\frac{31}{32}$	NT 1 CD: C C	3 <del>4</del> 36
32 33	T11	42
33 34	Number of distinct Persons received in the Gaols and Police Gaols, showing the Educa-	· 4:4
	tion, Ages, Birth-places, and Religions	44
35	Supreme and Circuit Court Cases—Commitments for Trial, Trials, Convictions, and Acquittals	54
36	Quarter Sessions Cases— ditto ditto ditto	56
37	Convictions in the Supreme and Circuit Courts and Courts of Quarter Sessions— (Decennial Return)	62
38	Criminals executed—Religion, Age, &c	62
39	Ditto (Decennial Return)	62
40	Offences—Number reported to the Police	.63
41	Apprehensions and Summonses—Number of Persons brought before the Magistrates' Courts, by Arrest, Warrant, or Summons; and how their Cases were disposed of	63
42	Summary Convictions—showing the Offences and kinds of Punishments inflicted	63
43	Indictments and Informations in the Supreme and Circuit Courts and Courts of Quarter Sessions	<b>64</b> <sup>-</sup>
44	Summary Table showing the Number of Offences reported to the Police—Apprehensions, Convictions, and Acquittals, in the years 1876 to 1882 inclusive	64
45	Apprehensions by the Police, and how disposed of in the Magistrates' Courts; together with the degree of Education, Ages, and Birth-places	65

### ECCLESIASTICAL.

No. 16.—RETURN showing the Expense of the Ecclesiastical Establishment in the Year 1882; also, the Number of Churches and Chapels, and their Sittings, with the average Attendance on Sundays, &c.

	Number of Ministers		Expense.		Chu	rches and (	Chapels.	All other Places used
DENOMINATION.	registered under the Act 19 Vic. Nos. 30 and 31.	Salaries and Allowances.	From the Church and School Estates.	Total.	Number.	Total Number of individual Sittings.	Average Attendance.	for Public Worship. Average Attendance
Church of England— Diocese of Sydney— City and Suburbs of Sydney	76	£ s. d.	£ s. d.	£ s. d.	\$ 59	25,295	22,533	543
Country Districts	39	} 4,124 3 8		İ	1 .77	12,545	9,036	1,907
Diocese of Newcastle Diocese of Goulburn Diocese of Bathurst Diocese of Grafton and Armi-	30 50 34	1,500 0 0 800 0 0	2,376 6 9	8,933 17 1	91 117 93	12,130 13,722 13,015	9,111 7,610 6,890	2,018 4,200 2,473
dale	23	133 6 8	<u> </u>	<u> </u>	48	5,696	3,871	2,851
Roman Catholic Church—	252	6,557 10 4	2,376 6 9	8,933 17 1	485	82,403	59,051	13,992
Diocese of Sydney— City and Suburbs of Sydney Country Districts	66 30		-		55 94	16,232 9,740	30,790 10,181	635 2,274
Diocese of Maitland Diocese of Goulburn Diocese of Bathurst Diocese of Armidale	32 33 28 20	3,487 10 0	1,822 8 2	5,309 18 2	58 54 54 29	8,360 5,274 6,462 3,685	9,181 9,079 6,478 3,660	1,115 896 2,557 1,190
D. I	209	3,487 го о	1,822 8 2	5,309 18 2	344	49,753	69,369	6,412
Presbyterian Church— Presbyterian Church of New South Wales— City and Suburbs of Sydney Country Districts		} 1,636 3 4	581 10 4	2,217 13 8	. 19	7,549	5,080	398
Country Districts	85	1,636 3 4	581 10 4			13,294	8,098	4,592
Presbyterian Church—Synod of Eastern Australia—		1,030 3 4	501 10 4	2,217 13 8	126	20,843	13,178	5,990
Sydney and Suburbs Country Districts	. 3	}		{	15	1,250 2,070	510 1,150	60 770
Presbyterian Church, other			***************************************		19	3,320	1,660	830
than above stated— Country Districts	1	•••••			2	250	200	
Wesleyan Methodist Church—	I			***********	21	3,570	1,860	- 830
City and Suburbs of Sydney Country Districts	29 80	} 1,455 8 7	320 10 11	1,775 19 6	35 252	10,329 30,776	5,920 18,160	90 8,025
Congregational Church (In-	109	******	•••		287	41,105	24,080	8,115
dependents)— City and Suburbs of Sydney Country Districts	27 15	}		{	31	9,696 3,450	5,770 1,691	68 483
Baptist Church—	42	••••••	•••••		49	13,146	7,461	551
City and Suburbs of Sydney Country Districts	7 7	}		{	4 8	1,430 960	800 550	
Primitive Methodist Church—	14			************	12	2,390	1,350	591
City and Suburbs of Sydney Country Districts	5 12	}	***************************************	{	18 50	5,350 6,500	3,765 5,235	430 850
Particular Baptist Church—	17			***************************************	68	11,850	9,000	1,280
Sydney Country Districts	2	}		{	I 2	500 320	200 155	150 30
United Methodist Free	3	***************************************	•••••	************	3	820	355	180
Church— Suburbs of Sydney Country Districts	! _	}			2 7	250 1,220	140 460	
	. 4	•••••			9	1,470	600	40
United Free Gospel Church— Country	1 -		•••••					

#### ${\tt ECCLESIASTICAL-} continued.$

No. 16 (continued).—RETURN showing the Expense of the Ecclesiastical Establishment, &c.—continued.

	Number of Ministers		Expense.		Chu	rches and C	hapels.	All other Places used for Public
DENOMINATION.	registered under the Act 19 Vic. Nos. 30 and 34.	Salaries and Allowances.	From the Church and School Estates.	Total.	Number.	Total Number of individual Sittings.	Average Attendance.	Worship.  Average Attendance.
Protestant Episcopal Church (U.S.)—Country German Lutheran Church—	I	£ s. d.	£ s. d.	£ s. d.				
Country  Norwegian Evangelical Lutheran—	1				4	460	350	
—Čit <del>y</del>	1		*********					37
German Evangelical—Country Church of Christ—	I	•••••			I	60	40	65
Sydney and Suburbs Country	2 I	}		{		300	170	14 56
	3				I,	300	170	70
Free Christian Church—Sydney Independent (Unconnected)—	I					•••••	51	78
Country Welsh Congregational Church—	ı.				· r	120	50	45
Country	1				ı	50	50	
Hebrew Church—City of Sydney	3				2	. 586	377	
Evangelical Lutheran Church			**********	•••	3	370	230	
Unitarian Church—City Catholic Apostolic Church Free Church of England—Country Bible Christian Church Anglo-Israelite Church Presbyterian Church in Scotland	I				1 2 	162 144	50	29
General Total	768	13,136 12 3	5,100 16 2	18,237 8 5	1,421	229,502	187,778	38,227
	İ	]				}	226	,005

#### SUNDAY SCHOOLS.

No. 17.—RETURN showing the Number of Sunday Schools of the several Denominations, in the Year 1881, as well as the Number of Teachers, the Number of Children on the Registers, and the Average Attendance of Scholars.

-	DENOMINATION.	Number of	Numb	er of Tea	chers.		er of Child he Register			ge Attenda n at Sunday	
		Schools.	Male.	Female.	Total.	Male.	Female.	Total.	Male.	Female.	Total.
Church of England.	Diocese of City and Suburbs of Sydney  Sydney. Country Districts  Diocese of Newcastle  Diocese of Goulburn  Diocese of Bathurst	66 85 151 72 106 80	373 180 553 189 166 167	677 307 984 294 365 311	1,050 487 1,537 483 531 478	7,065 2,460 9,525 2,489 2,322 2,408	7,946 2,611 10,557 2,604 2,982 2,701	15,011 5,071 20,082 5,093 5,304 5,109	4,616 1,702 6,318 1,866 1,708 1,588	5,388 1,910 7,298 2,049 2,258 1,990	10,004 3,612 13,616 3,915 3,966 3,578
	Diocese of Grafton & Armidale	44	<u>75</u>	186	261	1,279	1,723	3,002	880	1,338	2,218
	(City and Subunha	453	1,150	2,140	3,290	18,023	20,567	38,590	12,360	14,933	27,293
Roman	Diocese of Sydney of Sydney Country Districts	48 75	<sup>2</sup> 97 80	456 186	753 266	4,379 1,455	5,203 1,882	9,582 3,337	3,501 1,098	4,046 1,420	7,547 2,518
Catholic Church.	Diocese of Maitland Diocese of Goulburn Diocese of Bathurst Diocese of Armidale	123 89 56 40 38	377 87 32 32 25	642 145 114 128 71	1,019 232 146 160 96	5,834 1,564 1,273 1,108 711	7,085 1,754 1,562 2,106 752	12,919 3,318 2,835 3,214 1,463	4,599 1,200 . 1,029 927 588	5,466 1,416 1,243 1,862 658	10,065 2,619 2,272 2,789 1,246
	a de de de	346	553	1,100	1,653	10,490	13,259	23,749	8,343	10,645	18,988
	Presbyterian City and Suburbs Church of of Sydney New South	23	127	213	340	1,505	1,942	3,447	1,109	1,466	2,575
	Wales Country Districts	93	206	310	516	2,032	2,374	4,406	1,492	1,823	3,315
	Presbyterian   Sydney and suburbs	3	333 18	<u>523</u>	856 32	3,537 93	4,316	-7,8 <u>53</u> 209	2,601 60	3,287 79	5,890 139
Presby- terian Church.	Synod of } Eastern   Country Districts	11	17	19	36	175	179	354	137	147	284
Onuren.	Australia )	14	35	33	68	268	295	563	197	226	423
	Presbyterian Church other than above Country District	3	5	4	9	25	25	50	25	25	50
	stated)	133	373	560	933	3,830	4,636	8,466	2,823	3,540	6,363

#### SUNDAY SCHOOLS—continued.

No. 17 (continued).—RETURN showing the Number of Sunday Schools, &c.—continued.

DENOMINATION.	Number of	Numb	er of Tea	chers.		er of Child he Registers		Avera Childre	ge Attenda n at Sunday	nce of School.
DENOMINATION.	Schools.	Male.	Female.	Total.	Male.	Female.	Total.	Male.	Female.	Total.
Wesleyan Methodist { City and Suburbs of Sydney Church { Country Districts	36 208	258 699	276 717	534 1,416	2,619 5,650	2,873 6,159	5,492 11,809	1,889 4,194	2,183 4,613	4,072 8,807
	244	957	993	1,950	8,269	9,032	17,301	6,083	6,796	12,879
Congregational City and Suburbs of Sydney Church	35	220	245	465	2,305	2,688	4,993	1,623	1,893	3,516
(Independents) Country Districts	17	63	74	137	539	641	1,180	315	382	-697
	52	283	319	602	2,844	3,329	6,173	1,938	2,275	4,213
Baptist Church { City and Suburbs of Sydney Country Districts	4	26 25	26 20	52 45	311	335 223	646 410	201 147	225 168	426 315
	15	51	46	97	498	558	1,056	348	393	741
Primitive { City and Suburbs of Sydney Methodist Church { Country Districts	18 39	111	107 138	218 323	1,200 1,461	1,370	2,570 2,862	840 1,200	850 1,312	1,690 2,512
	57	296	245	541	2,661	2,771	5,432	2,040	2,162	4,202
Particular Baptist   Sydney Church   Country Districts	1 2	5 7	3 5	8 -12	. 30 58	30 67	60 125	20 49	20 56	40 105
	3	12	8	20	88	97	185	69	76	145
United Methodist Suburbs of Sydney Free Church Country Districts	. 2	10 •23	9 21	19 44	55 286	78 340	133 626	30 203	80 275	110 478
	9	33	30	63	341	418	759	233	355	588
United Free Gospel Church—Country								******	•••••	
Protestant Episcopal Church (U.S.)—Country										
German Lutheran Church—Country	,									
Norwegian Evangelical Lutheran—Country				•••	••••	•••••				
German Evangelical Lutheran—Country	1	2	3		22	26	48	15	20	35
Church of Christ { City and Suburbs of Sydney Country Districts	I	6 2		12 2	50 8	54 12	104 20	28 7	31	. 18
	2	8	6	14	58	66	_124	35	42	77
Free Christian Church, Sydney		- <del>-</del>				,				
Independent (Unconnected)—Country								•••••		
Welsh Congregational Church	I	4	3	7	27	25	52	25	20	45
Hebrew Church—City of Sydney	· I	6	8	14	98	88	186	75	67	142
Evangelical Union, &c	1	1		1	8	12	20	6	10	16
Unitarian	···					•••••		******		
General Total	1,318	3,729	5,461	9,190	47,257	54,884	102,141	34,393	41,334	75,727

No. 18.—DECENNIAL RETURN of the Number of Sunday Schools, Teachers, and Scholars.

	37 1 69 1	NT S Manakana		Average Attendance.	_
Year.	Number of Schools.	Number of Teachers.	Male.	Female.	Total.
1873 1874 1875 1876 1877 1878 1879 1880 1881	1,023 1,037 1,012 1,058 1,121 1,196 1,285 1,340 1,405 1,318	6,497 6,679 6,731 7,099 7,615 8,063 8,491 9,027 9,289 9,190	24,207 24,624 25,568 27,443 28,943 29,877 31,802 33,304 34,950 34,393	27,267 27,460 28,900 31,394 33,094 34,699 37,710 39,089 40,722 41,334	51,474 52,084 54,468 58,837 62,037 64,576 69,512 72,393 75,672

#### EDUCATION.

#### PRIVATE SCHOOLS.

No. 19.—RETURN showing the number of Private Schools, Teachers, and Scholars, in each Electoral District of the Colony, in the Year 1882.

Balamaid	of Scholars.	iber of S	Nun	hers.	ber of Teacl	Num		f Schools.	Ņumber o	•		RICTS	<sub>1.</sub> ከነደጥ፡	TORAT.	Ei.ra
Argylo Eslamain    1	nale. Toțal.	Female	Male.	Total.	Female.	Male.	Total.	Mixed.	Girls.	Boys.		iviois.	n Diģīņ	JUMAL	EIE
Argylo Balmani	217 36	. 21	150	T./	,,,	2		2	ī	r				-··	Alburv
Edhman					l i					1	•••	•••			Argyle
Bakhurst	740 1,15	74		49							•••	•••			
The Bogsan	88 12					3				1					
Boorows										3					
Jamele									1		ì				
Praidwood		l .							l .		- 1				
Alameden	Ğı   7		15	6	6	•••••	4			•		••	•••		
Seronar	50 10	5				3	5					•••			
The Charence	,	1								. 2	••••				
Sembral Cumberland			-						l 1		•••				
											- 1				
The Glebe	10 2				l ·			2	_ [						
The Glebe	14 1	ı	•••••	I					1						
clen lnnes (Esmawille)	163 34		178.												
len Imnes			368		- 1				l i	_	)		nma <del>vi</del> ll		
Jouostère			-	1								-			
oublurn			-	6	6				l .						
Taffoon	197 4	1							ı r						oulburn
undagai	91 1			11	7	4	7		3						
unnedah         I         I         3         5          8         8         77         85           artley           4         4         3         I         4         13         2         2         2         2         2         2         1         2         3         1         4         13         2         6         8         60         138         8         8         6         138         8         8         6         138         8         8         6         138         8         8         6         138         8         8         6         138         8         8         6         138         8         8         77         8         24         1         3         5         2         2         16         3         3         1         4         3         7         9         9         1         4         4         1	17							. 1						:	renfell
the Gwydir	140 2		•	9	9				1						
artley									1						
he Hastings and Manning he Hawkesbury	25 84 16	8		4		3				- 4					artlev
he Hawkesbury			16	2				I				nning	nd Man	ings an	he Hast
he Hume	138 10	. 13	60				3						r <b>y</b>	kesbur	he ${f Haw}$
he Upper Hunter	58 10	j 5		5	′ 3	2	4		•••			• • •	•••		
lawarra	9 .4							1		I	•••				
											1			er Hun	ne Uppe lawarra
imma			78		9	2.	5	3		i					
he Macleay ast Macquarie					4										
ast Macquarie	36	1 2				2		2	I			•••			
ast Maitland         I         I         I         3         5         10         6         16         64         85           lest Maitland         2         3         I         6         5         17         22         43         163           lolong         3         3         3         8         8         70         76           lonaro         I         5         6         3         6         9         45         70           lonaro         I         5         6         3         6         9         45         70           longe         1         6         7         I         9         10         126         11         85           lo Murray         1         1         6         7         I         9         10         126         11         12         3         3         17         41         41         41         41         41         41         41         41         41         41         41         42         43         31         3         17         7         61         11         14         13         44         13         14         13 <td>98 18</td> <td>9</td> <td>· 89</td> <td></td> <td></td> <td>ĭ</td> <td></td> <td></td> <td></td> <td></td> <td></td> <td>•••</td> <td></td> <td></td> <td></td>	98 18	9	· 89			ĭ						•••			
Vest Maitland	54 10	5			9	•••••	3		1						
Colong	85 14	8	•				5				- 1				
Corpeth	76 14	70			8	5					1				
Corpetit				_		3	ŏ	5							
udgee       2       3       5       I       II       12       10       85         he Murray       I       6       7       I       9       10       126       110       126       110       126       110       126       110       126       110       126       110       126       110       126       110       126       110       126       110       126       110       126       110       126       110       126       110       126       110       126       110       126       110       127       126       110       127       141       <	79 17		61		3			3	·				· · ·	•••	
he Murrumbidgee	85			12				3		•••••				•••	ludgee
he Namoi							7								
the Nepean			39						2				U		
we castle	116 1				3 7			L	т	i .					
Sewtown   Sewt	130 1										i i				ewcastle
forthumberland          1         97         36         73         307         554         219         307         554         73         307         554         219         219         219         219         217         37         269         219         221         221         221         222         231         4         7         11         89         56         56         73         307         269         219         221         221         222         233         269         219         221         221         221         221         221         221         221         221         221         231         231         231         231         231         231         231         231         231         231         231         231         231         231         231         241         241         241         241         241         241         241         241         241         241         241         241         241	119 2:			18				. 8		1	- 1		•••		
range	376 5		•			2			3				4		
addington       2       5       22       29       17       56       73       307       554         arramatta       3       1       5       9       20       17       37       269       219         atrick's Plains       1       2       3       4       7       11       89       56         ueanbeyan       1       2       3       4       7       11       89       56         edfern       1       2       3       4       7       11       89       56         he Richmond       1       21       22       2       4       32       36       305       444         he Richmond       3       4       7       10       10       10       65       114       246         he Richmond       2       2       2       2       2       2       2       26       36       144       14       246       36       144       14       246       36       114       246       34       17       21       114       246       36       79       770       120       752       752       752       752       752       752	15 :				1 1										
arramatta	<i>"</i> 1						1	- 1							
atrick's Plains	219 4							L			1			ta	arramat
	56 7														
he Richmond	73	7	17		5	•••••	3	- 1						an	
Annotation	444 7					4								 mar 3	
t. Leonards	2 1	l .			I	•••••			3		E E				
Sect Sydney															
outh Sydney     3     4     23     30     16     63     79     770     1,219       Vest Sydney     3     1     13     17     16     30     46     712     881       amworth     1     3     4     1     8     9     117     138       enterfield     3     3     8     8     33     51       umut     5     5     5     5       Vellington     6     4     4     4     4     4     4     32     66       Vollombi     1     2     3     1     4     5     60     47       ass Plains     1     1     1     6     6     14     104										1	ļ			ney	ast Syd
Vest Sydney       3       1       13       17       16       30       46       712       881         amworth       1       3       4       1       8       9       117       138         enterfield       3       3       8       8       33       51         umut       5       5       5       5       5         Vellington       6       4       4       4       4       4       4       32       66         Vollombi       1       2       3       1       4       5       60       47         ass Plains       1       1       1       1       6       6       14       104	,219   1,9	1,21				16					- 1			dney	outh Sy
Centerfield	881 1,5	88	712		30		17	13		3		•••	•••		
umut	138 2		•						1					n	amwort.
Ventworth	- 1	_			- 1			3							
Ventworth         4       4        4       32       66         Vollombi        1        2       3       1       4       5       60       47         ass Plains         1       1        6       6       14       104	I	l												on.	Vellingt:
Vollombi	66							4						th	Ventwor
	- 47	1						2	******		1				
$0000g \dots \dots \dots 1 \dots 1 \dots 15 0 4 7 11 112 131$	104	1	•				1						•		
<u> </u>	131 2	13	113	11	7	4	6	5		I		•••	•••	•••	oung
General Total 50 85 356 491 248 906 1,154 7,896 11,850	,850 19,7	TT Q-	n 8.6	T T#1	006	218	407	256	Q-				] Total	eneral	C

#### STATISTICS-1882.

#### EDUCATION—continued.

#### SUMMARY OF SCHOOLS, TEACHERS, AND SCHOLARS, &c.

No. 20.—RETURN showing the Number of Schools and Teachers, and the Number of Scholars in the Colony, in the Year 1882; also, the Amounts paid by Government, and received from Voluntary Contributions, &c.

-	Nui M.	·	f Schoo	ı		imber eacher		Numb	er of Sch	nolars.	Amounts paid by Govern- ment from the Colonial Treasury in the Year 1882.	Amounts received from Voluntary Contributions, Fees, and other Sources, in the Year 1882.	Total.
	M.	F.	Mixeu	Total.	ы.	r	10141.	ы.	F.	10021.		10021	
Orphan Schools— Protestant Roman Catholic		••	1 1	1 1	1	2 2	3	148 168	64 122	212 290	£ s. d.	£ s. d.	£ s. d. 8,781 2 6
Total of Orphan Schools			2	2	2	4	6	316	186	502	8,781 2 6		8,781 2 6
Asylum for Destitute Children	••		1	1	4	9	13	404	268	672	d12,158 13 0	10,018 10 6	22,177 3 6
Reformatories and Industrial Schools— Nautical School Ship "Vernon" Industrial School for Girls, Biloela Shaftesbury Reformatory for	1			1 1	12	2	12	186 18	102	186 120	4,800 18 3 2,681 6 0		4,800 18 3 2,681 6 0
Girls		1		1	••	1	1	••••	29	29	361 17 5	7 10 0	369 7 5
Total of Industrial Schools	1	2		3	12	3	15	204	131	335	7,844 1 8	7 10 0	7,851 11 8
Public Instruction— Public Schools	::::	::::	1,229 188 81 81 36	1,229 188 81 36	1,254 67 37	1,116 105 1	2,370 172 38	78,194 -2,418 961 1,242	73,414 2,314 920 27	151,608 4,732 1,881 1,269		-	
			1,534	1,534	1,358	1,222	2,580	82,815	76,675	159,490			
Certified Denominational Schools— Church of England Roman Catholic		::::	42 75 2 4 1	42 75 2 4 1	41 91 2 4 1	81 119  4 3	122 210 2 8 4	6,175 8,930 95 407 113	5,752 7,667 79 345 90	11,927 16,595 174 752 203	618,800 8 9	b	618,800 8 9
Total, Denominational Schools			124	124	139	207	346	15,720	13,931	29,651	)		
Total of Schools under Depart- ment of Public Instruction			1,658	1,658	1,497	1,429	2,926	08,535	90,606	189,141	618,800 8 9	ь	618,800 8 9
Total of Orphan and Industrial Schools and Schools under Department of Public Instruction	1	2	1,661	1,664	1,515	1,445	2,960	99,459	91,191	190,650	647,584 · 5 11	10,026 0 6	657,610 6 5
University of Sydney St. Paul's College St. John's College St. Andrew's College Sydney Grammar School Deaf and Dumb and Blind Institution Industrial Blind Institution* Private Schools	1 1 1 1		    1 356	1 1 1 1 1 1 491	9 3 5 2 16 1  248	  4  906	9 3 5 2 16 5	.97 17 10 34 406 38  7,896	39	97 17 10 34 406 77	°12,963 11 0 458 6 8 458 6 8 458 6 8 1,500 0 0 764 19 6	3,185 19 1 1,009 2 5 600 0 0 2,363 14 6 5,826 5 6 6,290 12 4	16,149 10 1 1,467 9 1 1,058 6 8 2,822 1 2 7,326 5 6 7,055 11 10
General Total	56	87	2,018	2,161	1,799	2,355	4,154	107,957	103,080	211,037	664,187 16 5	29,301 14 4	693,489 10 9

<sup>\*</sup> Includes £123 14s. 10d. for additions, Protestant Orphan School; and £881 12s. 6d. for additions, Roman Catholic Orphan School.

\* School Fees received and paid into the Treasury, £51,312 5s. 11d.

\* Includes £1,500 for scientific apparatus, £463 11s. additions and repairs, and £1,000 additional lecturers.

\* No return.

No. 21.—DECENNIAL RETURN of the Number of Schools, Teachers, and Scholars.

	Number	1	Number of Teachers.			Number of Scholars	•
Year.	of Schools.	Males.	Females.	Total.	Males.	Females.	Total.
1873	1,508	1,148	1,186	2,334	57,917	52,370	110,287
1874	1,547	1,184	1,254	2,438	58,076	61,057	119,133
1875	1,586	1,234	1,308	2,542	64,915	59,841	124,756
1876	1,629	1,267	1,382	2,649	68,802	62,818	131,620
1877	1,695	1,260	1,528	2,788	, 72,213	66,054	138,267
1878	1,744	1,345	1,583	2,928	77,233	71,555	148,788
1879	1,819	1,416	1,714	3,130	80,575	74,715	155,290
1880 .	1,910	1,518	1,875	3,393	86,962	82,479	169,441
1881	2,066	1,655	2,117	3,772	101,450	95,962	197,412
1882	2,161	1,799	2,355	4,154	107,957	103,080	211,037

#### UNIVERSITY OF SYDNEY.

No. 22.—DECENNIAL RETURN of the Number of Students.

			,	Number of Students	Number of Students		Public Exa	minations.	
	Yea	r.		qualified for Matriculation.	attending Lectures.	Number of Seniors who came up.	Number of Juniors who came up.	Number of Seniors who passed.	Number of Juniors who passed.
1873	• •••	•••	•••	- 22	47	63	173	45	103
1874	•••	•••		. 20	46	63	214	40	131
1875	•••	•••	•••	22	48	65	297	45	149
1876			•••	. 34	. 58	53	356	40	212
1877	•••		•	23	61	63	303	38	135
1878	•••	•••	• • • •	. 24	62	58	364	41	243
1879		•••		58	.83	. 76	333	64 ,	247
1880	••••	•••	•••	64	76	66	381	54	209
1881	•••	. •••	•••	80	81	48	392	36	231
1882				101	97	57	398	43	240

Note.—The Public Examinations are similar to the *Middle Class* Examinations of Oxford and Cambridge. They are held annually, in November, and are intended to test the qualifications of boys attending schools or being instructed privately. They are divided into Senior and Junior, and certificates of competency in the *several* subjects of examination are given to the successful candidates. These examinations are *distinct* from the examination for the Civil Service.

No. 23.—DECENNIAL RETURN of the Number of GRADUATES.

•	Year.			В.А.	M.A.	M.B.	M.D.	LL.B.	LL.D.	Total.
1873				10	6	I	ı	ı	3	22
1874		•••		14	6	2	2		ı	25
1875				7	11		ī			19
1876		•••		11	17		•••	. 1		29
1877		•••		12	6	***	2		2	22
1878		•••		II	8				ı	20
1879		<i></i>		17	10			•••		27
1880				23	4	•••	•••	••• .		27
1881		•••	•	10	8	, I	2	ı	•••	22
1882				19	20		9	ı	2	. 51
	Total	•••		134	96	4	17	4	9	264

No. 24.—DECENNIAL RETURN of RECEIPTS and Expenditure of the University of Sydney.

	37.				•	Rece	ipts.		Expenditure.
	Ye	ar.			Government Aid.	College Fees.	Other Sources.	Total.	Ехренавине.
873	•••		•••		£ s. d. 5,000 0 0	£ s. d. 372 4 6	£ s. d.	£ s. d. 6,673 8 4	£ s. d. 6,410 0 1
874	•••		•••		5,000 0 0	366 10 9	2,498 14 6	7,865 5 3	8,117 5 9
875		•••			5,000 0 0	366 8 9	1,634 3 10	7,000 12 7	7,232 16 0
876		•••	•••		5,000 0 0	403 4 6 .	4,904 13 10	10,307 18 4	10,681 11 8
877	•••				5,000 0 0	333 18 o	6,261 15 4	11,595 13 4	9,616 17 3
878	•••				6,168 o o	324 6 6	3,556 1 1	10,048 7 7	10,849 14 10
وج8		<u>:</u>			5,114 3 6	476 5 7	3,223 7 10	8,813 16 11	8,661 o 9
o88	•••				6,500 o o	457 9 9	3,960 8 7	10,917 18 4	9,870 16 5
1881				•••	6,000 o o	705 15 3	8,577 7 11	15,283 3 2	10,693 4 11
1882		***			*12,963 11 0	1,080 3 6	2,105 15 7	16,149 10 1	12,700 19 3

Note. -- In some years the total receipts do not correspond with the figures given in the Statistical Registers.

\* Includes £463 11s., additions, repairs, and furniture.

#### ART GALLERY OF NEW SOUTH WALES.

No. 25.—RETURN of the ART GALLERY of NEW SOUTH WALES, for the Year ending 31st December, 1882.

	Amount of Aid from the Government.	Number of		
Hours between which it is open.  Date when first opened.	Prior to 31st May, 1882. During the seven months ending 31st December, 1882	Oil-paintings.  Oil-paintings.  Water-colour and other Drawings, Engravings, Photographs, &c.	Statuary and other Works.	Presentations.
Daily on Mondays, Tuesdays, Thursdays, and Fridays, from 10 a.m. to 1 p.m., to Students only; and on the same days and Wednesdays to the public, from 1 p.m. to dusk; on Saturdays to the public from 10 a.m. to dusk; on Sundays, from 2 p.m. to 5 p.m.	£2,000. Museum votes for same purpose.	Sixty-five 16,147 0 6 700 0	### Fifteen vases, plaques, &c., in bronze, iron, and ceramic and glassware, and reproductions of armour, £344 6s.  #### Books	37 oil-paintings. 2 water-colours. 3 Graphic sketches. 1. proof engraving (Doré). 1 crayon. 29 engravings from etchings, by late Jas. Barry, R.A. 3 photographs. A marble statue, "The Scanstress." Statuettes—"Achilles and Lycaon," and "The Council of War." 20 casts from the antique. About 200 casts for instruction of Art Students. 2 cases small casts. 2 Sèvres vases. The "Aurora," "Apollo," "Schinkels," and a collection of 15 other European vases, and 30 Japanese vases. Sundry engravings and vases. Collection of British war-medals. 20 vols. works on Art subjects. Ivory brooch. Coronation medal (gold). Of the above, 30 oil-paintings, the "Aurora Vase," with 19 others, were purchased by the Honorable the Colonial Secretary and presented by him to the Art Gallery, together with the donations from the Japanese Commissioners. 2 oil-paintings, presented by Thos. Robertson, Esq. 5 oil-paintings, 2 water-colours. 1 crayon. 1 cast from the antique. 2 cases small casts, &c. 2 Sèvres vases were originally presented to the "New South Wales Academy of Art," and on the dissolution of that Society were handed over by its members to the "Art Gallery of New South Wales," together with 200 casts, 20 vols. of works on Art subjects, and sundry articles of furniture purchased by that Society, at a cost of about £270. The marble statue, "The Seamstress," by Marshall Wood, was presented by Mr. Thomas Walker, of Concord; the "Achilles and Lycaon," by Mr. A. C. Garrick; the "Council of War," by the late Mr. Jas. H. Williams, Consul for the United States. Photograph of "The Capitol," Washington, by the late J. A. Fairfax, Esq. 2 photographs of scenery in Blue Mountains, New South Wales, by J. H. Newman, Esq. The collection of British war-medals, by J. R. Fairfax, Esq. Ivory brooch, by His Honor Judge Josephson. Gold Coronation medal, by A. H. McCulloch, junr.

Note.—Total number of visitors recorded during 688 days on which the Gallery has been open, between the 22nd September, 1880, and 31st December, 1882, 349,734.

### AUSTRALIAN MUSEUM.

\*No. 26.—RETURN of the Australian Museum, for the Year ending 31st December, 1882.

ſ ·	]					Expenditure.	
Hours between which it s open.	Number of Visitors during	Cost of Erection.		Receipts from Government.	Maint	enance.	Total.
	the Year.				Purchases, &c.	Salaries and Wages.	Total
Winter—10 a.m. to 5 p.m. Summer—10 a.m. to 6 p.m. (Except on Mondays.) Sundays—2 to 5 p.m.	Week-days— 81,596. Sundays— 52,445. Total— 134,041.	Cost of Old Building, £8,260 4s. 11d.; New Wing, £25,511 7s. 4d.; total, £33,771 12s. 3d.; and Dwarf Wall, £977 10s.	public—Technologi-		£ s. d. 4,587 17 7  2,954 15 5  7,542 13 0	£ s. d. 1,194 18 0  1,035 5 10  2,230 3 10	£ s. d. 5,782 15 7  3,990 1 3  9,772 16 10

### FREE PUBLIC LIBRARY.

No. 27.—RETURN of the FREE PUBLIC LIBRARY, for the Year ending 31st December, 1882.

:		Amount of Aid fr	om Government,			Private Co	ntributions.		<u> </u>		
Hours		exclusive of Salaries	and Maintenance.		Prior to 1882.			During 1882.		Number of Volumes, Pamphlets,	Number of Visits
between which it is open.	Cost of Purchase.	· Prior to 1882.	During 1882.	Number of Vols.	Number of Objects.		Number of Vols.	Number of Objects.	Estimated Value.	and Parts in Library.	during the year.
		11101 00 1882.	During 1802.	Donations.	Donations.	Estimated Value.	Donations.	Donations.	Estimated value.		
•				] .							
	£ s. d.	£ s. d.	£ в. d.			. £ s. d.			£ s. d.		
Reference Library:— 10 o'clock a.m. to 10 o'clock p.m. Sundays, 2 to 6 p.m.	5,570 12 5	25,847 10 3	1,890 13 6	3,227 Copyright 26	81	1,816 12 0 10 3 0	243 6		38 19 0 1 11 6	38,277	82,100
Lending Branch:— 10 o'clock to 9 o'clock p.m. Sundays, 2 to 6 p.m.		2,700 17 4	580 10 <sup>°</sup> 6	24		2 17 0	3		0 3 0	16,660	53,631
,	5,570 12 5	28,548: 7 7	2,471 4 0	3,277	81	1,829 12 0	252.		,40 13 6	54,937	135,731

#### SCHOOLS OF ART, PUBLIC LIBRARIES, &c.

No. 28.—RETURN of the Number of Schools of Art, Public Libraries, &c., in the Colony of New South Wales, showing the Date when first Opened, whether Freehold or Leasehold, Cost of Erection, the Amount received from Government and from Private Contributions, the Number of Volumes of Books, and the Number of Visits paid during the Year ending 31st December, 1882.

		Freehold	76 Po	Receipt	s during the Yea	r 1882.	Private Contributions	Total number of Volumes		Total number
Name of Institution.	Date when first opened.	or Leasehold.	If Freehold, cost of erection.	From Government.	From Private Contributions, &c.	Total.	of Books during the Year.	in the Institution.	Hours during which it is open.	paid during the Year.
		ĺ			2 1	1 ,	No. of Vols.			
Albury Mechanics' Institute	1869	Freehold	£ 1,160	£ s. d.	£ s. d.	£ s. d. 181 1 1	8 8	514	9 a.m. to 10 p.m. daily	7,072
Armidale Literary Institute		Freehold	300					2,000	10 a.m. to 9.30 p.m. (Sun. excepted)	1,456
Anvil Creek School of Arts	28 Aug., 1877	Freehold	132	13 5 0	21 15 0	35 0 0	10	280	9 a.m. to 10 p.m. daily	. 40
Balmain School of Arts		Freehold	3,000			110 0			Daily (Sun. excepted) 7 to 10 p.m.,	3,000
Balmain Working Men's Institute	1 June, 1865	Leasehold		34 5 11	82 0 9	116 6 8		550	Sat. 7 to 11 p.m.	3,000
Bathurst Mechanics' School of Arts	1859	Freehold	, 9,000	180 0 6	358 11 0	538 11 6	6	7,278	10 a.m. to 10 p.m	
Bega School of Arts	31 Aug., 1869	Freehold	2,200	71 14 10	195 15 6	267 11 4	6	1,940	Daily (Sun. excepted) 9 a.m. to 10 p.m	
Bellambi and Bulli School of Arts	1 Jan., 1869	Freehold	321	• • • • • • • • • • • • • • • • • • • •		•••••			Closed	• • • • • • • • • • • • • • • • • • • •
Bombala School of Arts and Mechanics' Institute	28 Nov., 1872	Freehold	2,118	•••••		**********	8	900	Daily (Sun. and holidays excepted) 8 a.m. to 10 p.m.	•••••
Botany Mechanics' Institute	7 Aug 186	Freehold	500	67 8 0	181 0 0	248 8 0		500	Mon., Tues., Thurs., and Sat., 7	
Botany Mechanics Institute				0, 0 0			''''''		to 9 p.m.	
Bourke Mechanics' Institute and School of Arts	3 July, 187	Freehold	1,400	74 19 10	179 8 9	254 8 7		860	Mon., Wed., and Sat., 8 to 10 p.m.	2,000
	305	1 1 1 1 1 1 1 1 1 1 1 1 1 1 1 1 1 1 1 1	0.051	<b>5</b> 5 0 0	183 8 11	258 8 11	,	3,103	(Sunday 2 to 5 p.m.) 8 a.m. to 10 p.m. daily	1
Braidwood Literary Institute Branxton Mechanics' Institute		Freehold	2,051 300	$\begin{array}{ccccc} 75 & 0 & 0 \\ 5 & 2 & 4 \end{array}$	20 1 2	25 3 6	$\frac{3}{2}$	3,103 400	3 hours on Wed. and Sat. evenings	
Cambewarra School of Arts		Freehold	391		8 19 6	8 19 6		105	7 to 10 p.m	
Camden School of Arts	26 Oct., 1866	Freehold	1,256	8 10 0	73 0 1	81 10 .1	2	949	9 a.m. to 10 p.m	
Clarence Town School of Arts	14 May, 1879	Freehold	370		30 12 9	30 12 9	30	460	Tues., Thurs, and Sat., 7 to 9 p.m.	
Casino School of Arts.	18 Sept., 1878	Freehold	800 100	$\begin{array}{cccccccccccccccccccccccccccccccccccc$	$129 14 6 \\ 5 1 0$	$\begin{array}{c ccccccccccccccccccccccccccccccccccc$	4	$809 \\ 124$	9 a.m. to 9.30 p.m	
Charlestown Literary Institute	15 Sept., 1877 + ———————————————————————————————————	Freehold	*1,350	17 17 4	115 7 3	133 4 7		378	2 to 4 p.m. and 7 to 9.30 p.m.	1,600
Cooma Mechanics, School of Alts	1	Treenout	1,000	1, 1, 1	110 , 0	. 100 1 <i> </i>		0,0	(Sun. excepted.)	
Coonabarabran Mechanics' Institute		Freehold	300	42 15 4	35 16 7	78 11 11	4	480	No stated hours	
Corowa Mechanics' Institute		Freehold	1,200	48 18 9	131 13 3	180 12 0	10	483 318	10 a.m. to 10 p.m.	
Deniliquin Mechanics' Institute and School of Arts		Freehold	600 457	28 9 11	63 1 10	91 11 9 41 10 0		1,000	10 to 1 p.m. and 6 to 10 p.m 8 a.m. to 10 p.m	
Denman School of Arts Dubbo Mechanics' Institute		Freehold	1,200	600 0 0	600 0 0	1,200 0 0		1,300	9 a.m. to 10 p.m. daily	
Dungog School of Arts		Freehold	420	17 18 1	140 8 2	158 6 3		473	8 a.m. to 9.30 p.m. daily (Sun.	
		<b></b>						0.050	excepted).	
East Maitland Mechanics' Institute	1859		2,000 Grant from	17 3 1 45 18 1	$\begin{array}{c ccccccccccccccccccccccccccccccccccc$	136 11 5 168 19 8		2,050 950	7 a.m. to 10 p.m	1,800
Forbes School of Arts	4 Feb., 1867	Freehold	Government.	45 18 1	123 1 /	100 19 0		950	9 30 a.m. 60 10 p.m.	1,000
Frederickton School of Arts	1 Oct., 1871	Freehold	275	8 15 0	6 17 0	15 12 0		210	9 a.m. to 6 p.m	••••••
Gladstone School of Arts			l				•			
Glebe Free Public Library	26 Oct., 1880	Portion of Town Hall				975 14 0	• • • • • • • • • • • • • • • • • • • •	1,200	8 to 11 a.m., 2 to 3 p.m., 7:30 to 9:30 p.m 11 a.m. to 2 p.m. and 7 to 9 p.m.	1,900 118
Goulburn Mechanics' Institute	1860	Freehold	6,500 2,000	$\begin{array}{cccccccccccccccccccccccccccccccccccc$	300 14 0 180 15 11	$\begin{vmatrix} 375 & 14 & 0 \\ 245 & 7 & 11 \end{vmatrix}$	1 1 3	$\frac{4,830}{2,329}$	9 a.m. to 10 p.m	90
Grafton School of Arts	3 July, 1858	Freehold		04 12 0	100 10 11	240 / 11		2,020		
Greta Mechanics' and Miners' Institute (closed)								**********		
Gundagai Literary Institute	25 Mar., 1873	Room at rear of		11 6 3	24 17 6	36 3 9		750	Wednesdays, 7 to 8 p.m., Satur-	
	1070.6 1080	Court-house.				ľ .		400	days, 3 to 4 p.m. and 7 to 8 p.m. 8 a.m. to 10 p.m	
Guntawang School of Arts	10 Feb., 1872	Freehold	80	•••••		***********		400	6 a.m. to to p.m	

The building destroyed by fire, 22nd June, 1882, together with the Library, containing 641 Books, in 1881. Temporary buildings now leased. \* Fittings, fencings, &c., £350 extra. † Present building completed and opened, June 29th, 1881.

1-							1000	Duimata			
		Date when first	77waahala	If Freehold,	Receip	ts during the Yes	ar 1882.	Private Contributions of Books	Total number of Volumes	Hours during which it is open.	Total number of Visits
	Name of Institution.	opened.	Freehold or Leasehold.	cost of erection.	From Government.	From Private Contributions, &c.	Total.	during the Year.	in the Institution.	Hours during which to is open.	paid during the Year.
π.	milton Mechanics' Institute	11 Tune 1979	Freehold	£ 300	£ s. d. 22 15 6	£ s. d. 37 10 0	£ s. d.	No. of Vols.	746	10 a.m. to 9 p.m.	
	nton School of Arts	- Sept., 1869		1	12 10 9	31 16 0	44 6 9		450	9 a.m. to 10 p.m	
	verell Public Library and Reading Room	2 Aug., 1875	Freehold		.,	10 19 6	10 19 6		750	9 a.m. to 9 p.m. (Sun. excepted)	
	ama Free Public Library	22 Sept., 1872	Freehold	150		10			1,250	12 noon to 2 p.m. daily 8 a.m. to 10 p.m	
	mbton Mechanics' and Miners' Institute	24 Dec., 1867 6 May, 1875			$\begin{array}{cccccccccccccccccccccccccccccccccccc$	105 8 10 54 12 0	139 9 2 81 18 0	4	$1,900 \\ 283$	7.30 to 11 p.m. Thurs. and Sat	
	rgs School of Arts	14  June, 1869		683	8 13 3	20 5 11	28 19 2		388	9 a.m. to 7 p.m. : Sun. 9 a.m. to 2 p.m.	
		•				:		]		3 nights in the week from 7 to 10 p.m.	1 1
Mi	lton School of Arts	16 Aug., 1872	Freehold	800	400 0 0	400 0 0	800 0 0		700	10 a.m. to 6 p.m. daily, and 2 nights in week to 10 p.m.	1,040
Ι <sub>M</sub>	olong School of Arts	1 July, 1878	Freehold	1,296	56 2 8	115 8 10	171 11 6	. 4	567	7 to 10 p.m. every evening	2,229
	orpeth School of Arts	24 Sept., 1863	Freehold	2,600	9 0 0	18 0 0	27 0 0	10	734	9 to 10 p.m	
Μı	idoee Mechanics Institute	12 May, 1857	Freehold	3,580	62 2 6	100 5 0	162 7 6		2,192	10 a.m. to 10 p.m	6,000
	arrurundi School of Arts and Mechanics' Institute			1,000	• • • • • • • • • • • • • • • • • • • •		,		************		
Mr	swellbrook School of Arts(School-room)	5 Mar., 1872 ————————————————————————————————————	Freehold	1,690	17 11 7	120 14 6	138 6 1		1,009	8 a.m. to 10 p.m	
Na	rrabri Mechanics' Institute	1 Jan., 1871		750						7:30 p.m. to 10 p.m	
	wcastle School of Arts	29 July, 1875		2,500	72 4 4	148 17 6	221 1 10	3	3,919	10 a.m. to 10 p.m	12,400 8,500
Or	ange School of Arts and Mechanics' Institute	1858 t— May, 1850		3,000	32 14 11	46 15 0	79 9 11		2,500	7 p.m. to 10 p.m	4,542
Par	rramatta School of Artstterson School of Arts	4- May, 1890 - Sept., 1867	Leasehold		10 10 10	28 4 2	38 15 0	52	448	8 to 10 p.m. Wed. and Sat	
	terson School of Artstersham Working Men's Institute				30 6 0	21 11 0	51 17 0		409	8 a.m. to 10 p.m	•••••
Qu	eanbeyan Literary Institute									8 to 10 30 p.m. Tues., Thurs., and Sat	******
	ymond Terrace Mechanics' School of Arts	24 Oct., 1871	Leeashold	\	10 5 4	57 0 0	67 5 4		430	Mon., Wed., Thurs., and Sat from	12,000
Re	dfern Free Library	1 Nov., 1877	Apartment in Council Chambers. Freehold			48 0 0	48 0 0	24	2,200	7:30 p.m. to 9 p.m.; Tues., Thurs., and Fri., from 10 a.m. to 12 noon.	12,000
	chmond School of Arts	27 Aug., 1866	Freehold	1,300	45 5 3	77 1 6	122 6 9		900 `	7 to 9 p.m. daily	1,500
m Rc	cky Mouth Mechanics' Institute	1 July, 1879	Freehold	254	2 17 6	34 16 0	37 13 6		263	9 a.m. to 6 p.m. 7 to 9 p.m.	1,260
St.	Leonards School of Arts		Freehold Freehold	2,000 900	15 8 6	38 1 0	53 9 6	17	1,385	8 to 10 p.m. every evening	
	one School of Arts			2,000	114 1 1	139 16 11	253 18 0		4,000	10 a.m. to 10 p.m	80
	uth Grafton School of Arts	13 Sept., 1877	Leasehold	2,000		85 16. 0	85 16 0		270	6.30 to 10 p.m	
Str	oud School of Arts	1 April, 1859	Freehold	400 ·	10 15 3	55 0 8	65 15 11		1,630	Daily (Sun. ex.) 9 a.m. to 9 p.m	1,035
1	dney Mechanics' School of Arts	22 Mar., 1833		10,000		3,109 10 9	1	15	†10,724 984	8 45 a.m. to 10 p.m. daily; reading room 2 to 6 p.m. on Sundays. 9 a.m. to 10 p.m.	•
Tar	mworth Mechanics' Institute	——— 1866 15 April, 1871		1,094 750	$\begin{array}{cccccccccccccccccccccccccccccccccccc$	$\begin{array}{c ccccccccccccccccccccccccccccccccccc$	$\begin{bmatrix} 1,094 & 0 & 0 \\ 94 & 2 & 6 \end{bmatrix}$	1	, 984 842	10 a.m. to 10 p.m. daily (Sun. ex.)	
1 e	nterfield School of Arts			750	12 0 3	50 15 6	72 15 9	İ	380	9 a.m. to 10 p.m	1,331
	alla Literary Institute									In abeyance; no room and no funds	••••••
W	agga Wagga Mechanics' Institute	1863	Freehold	1,800	.,,,,,,,,,		117 10 0			9 a.m. to 10 p.m.	• • • • • • • • • • • • • • • • • • • •
W	alcha School of Arts	21 Sept., 1875	Freehold	750	22 7 6	93 11 0	115 18 6	4	1,050	9 a.m. to 6 p.m., 7 to 9 p.m. in winter, 8 to 10 p.m. in summer, and Sat. 2 to 4 p.m.	• • • • • • • • • • • • • • • • • • • •
w	allsend School of Arts	— Sept., 1870	Freehold	4,500	150 0 0	303 0 0	453 0 0		800	8 a.m. to 10 p.m	*******
W	est Maitland School of Arts	1855	Freehold	2,600	15 6 7	222 0 9	237 7 4		5,609	9a.m. to 12noon, 3p.m. to 6p.m., 7 to 10p.m.	
· W:	indsor School of Arts		Freehold	1,500	22 1 8	75 9 0	97 10 8		860	7 to 10 p m. daily, 4 to 5 p.m. Wed. and Sat	2,400
	ingham School of Arts		Freehold	290 1,328	$\begin{array}{cccccccccccccccccccccccccccccccccccc$	49 18 3 11 17 6	60 0 10	5	350 1,320	7 to 10 p.m., Mon., Wed., Fri 2 to 10 p.m. daily	743
	ollongong School of Arts	9 Jan., 1860 — April, 1877	Freehold Freehold	200	5 0 0	30 0 0	35 0 0		442	8 p.m. to 10 p.m. Tuesday	120
	vrallah School of Arts	22 May, 1873	Leasehold	200	5 12 6	24 0 0	29 12 6		341	9 a.m. to 10 p.m. daily	52
Ya	ss Mechanics' Institute	1869	Freehold	2,800	24 1 1	157 10 0	181 11 1	4	3,000	9 a.m. to 10 p.m. daily	
	ung Mechanics' Institute	1 June, 1877	Freehold	5,015	•••••						
ļ		·		A (David Aire		) 	l			·	

GAOLS AND

No. 29.—RETURN of the several GAOLS, and the Number of PRISONERS

Prison, where sizasted.   Description   Prison is explained to Age of Prisons or a public to a public state of the control o				Number of	,		Nu	mber of l	risoners	received	
Case   Call   Mark   F.   Ma	Prison, where situated.	Respective Ages of Prisoners.	Prison is capable	Prison is capable of containing where more than one	1	tors.	For Tr	rial, &c.	In Tra	ansitu.	
Cacl. Darlinghurst, in the City of Sydneys			in separave cens.	one cell.	ľ	F.	M.	F.	M.		
Gaol, Darlinghurst, in the City of Sydney   346		10 to 20 years	)				110	18	ı		
City of Sydiegy   40 to 50 ,   346		20 to 30 "					340	62	23	•••	
Paramatta   Para	Gaol, Darlinghurst, in the	30 to 40 ,,	346	750 }			243	50	23	•••	
Unknown							_	· ·		•••	
Total 346 750 28 939 181 59					١.						
Under 10 years   10 to 20 years   10 t	. (	m I	J 246	750		<u> </u>				<del></del>	
Parramatta    10 to 20 years   20 to 30 ,   4	,	Total	340	750	20		939	101	59	•••	
Parramatta		Under 10 years		. (	·				***		
Parramatta				.			4	2	•••	r	
Gaol    Bathurst   Gaol    Bathurst   Gaol    Comparison of the first	Parramatta		   *78	180 {					•••		
Berrima   Total   To		A TANK AND							,	_	
Berrima		•		.					·	-	
Berrima {		50 years and upwards	J		•••				•••	. 3	
Berrima		Total	*78	180			64	4	•••	42	
Berrima			<del></del>								
Berrima					]		~***		•••		
Gaol   Gaol	Romino					•••		•••	•••	***	
Gaol   So years and upwards	Derrims		75	120					•••		
Total   75   120     8   .		_								ļ	
Bathurst		, –	75	120					-		
Bathurst { Under 10 years	Geol			,							
Bathurst { 20 to 30 ,,	(	Under 10 years	) )				ı				
Maitland							11				
Maitland  30 to 40 ,,	Dothumet	20 to 30 "					22	3	5	I	
Total   38   123     104   12   21   8	Danings \	30 to 40 ,,	38	123			25	2	- 5	1	
Maitland  Total 38 123 104 12 21 8  Under 10 years 10 to 20 years 20 to 30 ,, 30 to 40 ,, 110 182 182 10 5 years and upwards  In total 38 123 104 12 21 8  104 12 21 8  104 12 21 8  10 1 1		40 to 50 ,,					19	ż	3	2	
Maitland {  Under 10 years   10 to 20 years   20 to 30 ,,   30 to 40 ,,   40 to 50 ,,   50 years and upwards }  Under 10 years		50 years and upwards	J				26	3	6	2	
Maitland {  Under 10 years   10 to 20 years   20 to 30 ,,   30 to 40 ,,   40 to 50 ,,   50 years and upwards }  Under 10 years		Total	38	123		<u> </u>	104	12	21	8	
Maitland { Under 10 years   10 to 20 years   20 to 30 ,,   110									<u>.</u>		
Maitland 20 to 30 ",		Tinday to many	<b>\</b>	٠٠ ٢					·,		
Maitland 30 to 40 ,,		10 to 20 years				·	10	1	***		
30 to 40 ,,	Maitland		} 110	182		•	37	5	6'	İ	
50 years and upwards         3							40	5	2	2⋅	
					··· .			5	•••	2	
Total Tro	١٠ - ٧	50 years and upwards	)	, (	.,.		II		3	•••	]
		Total	110	182			108	16	11	. 5	

<sup>\*</sup> Exclusive of six punishments cells.

PRISONERS.

received therein during the Year 1882; also the Education of same.

during the	Year 188	2	•		-						-	Educat	ion.		
		Under Sent	ence to—			Miss. 1 N		Numbe	eatest r received t any	Nu	mber	Nu	mber	Nu	mber
Labo	ur.	Impriso	nment.	Sol Confin	itary ement.	Total	Tumber.	one	time.	who c and	an read write.	who o	an read	who re	cannot ad.
М.	F	M.	F.	М.	F.	M.	F.	M.	F.	M.	F.	M.	F.	м.	F.
56	25	250	104	l		417	147		ı	379	135	ı	2	37	10
. 364	91	1,421	716			2,148	869	16	6	1,967	822	11	10	170	37
170	85	1,237	r 887			1,673	1,022	11	9	1,521	881	9	33	143	108
106	96	911	725			1,156	855	12	5	1,027	728	8	26	121	101
114	48	778	473			1,011	- 538	11	ı	887	391	23	32	101	115
•••			•			28				28					•••
810	345	4,597	2,905			6,433	3,431	50	22	5,809	2,957	52	103	572	371
	,			·			•••			···	•••	•••	•••		
. 11	<b>!</b> ""	22				37	3	I		29	1			8	2
58	<b></b> .	59			···	<sup>1</sup> 35	. 13	6		107	1	10		18	12
63		93	ı.			179	19	8		150	11	9	7	20	1
. 24		74	3			106	. 12	3		93	8	5	4	8	
15	•••	115	5	•••	•••	141	8			90	5	23	2	28	I
171		363	9	•••		598	55	18		469	26	47	13	82	16
4		••••	· •••		٠	. 4	•••			3					
. 81		. 2				85		9 ,		72		ī		12	
43		5				51		2		. 44		. 2		5	·
10		3	1	·		14	İ		ı	10	Ţ	r		3	
- 8		4				. 14	•••			10 ·	•••	4			
146		14	·		•••	168	I	II .	·	139	I	8		21	
		2	3			,		I	I	· í	-			2	
11	4	4	2			3 28	.10	6	· 1	19			•••	9	3 4
51	5	8	5			86	14	7	3	75	8	2		9	5
50	9	20	19			100	31	10	5	82	27	·5		13	4
24	. 7	30	9	•••		76	20	6	3	54	10	11	5	11	5
18	5	45	9			95	19	5	3	55	. 11	11	5	29	3
154	30	109	47	٠		388	97	35	16	286 <sup>.</sup>	62	29	-11	73	24
		·			,										
23	 I	31	 I			67		•••							
23 89	6	64	14	3		67 196	3 26	2	I 2	52 164	3	6		14 26	
. 52	15	61	21	•••,		155	43		4	104	38	4	3	23	4
40	7	56	15			106	29		2	85	18	8	2	13	9
36	8	60	19			110	. 27 .		3	82	17	8	3	20	7
240	37	272	70	3		634	128	2	12	511	97	27	9	96	22
{	[			<b>v</b> 1		-			j J						

GAOLS AND

No. 29 (continued).—RETURN of GAOLS and PRISONERS received therein, &c.—continued.

	,	·	• .	Myrachae - 0			Num	nber of P	risoners 1	eceived
Priso	n, where situated.	Respective Ages of Prisoners.	Number of Prisoners the Prison is capable of containing in separate cells.	Number of Prisoners the Prison is capable of containing where more than one Prisoner sleeps in one cell.	Debte	ors.	For Tria	ıl, &c.	In Tran	nsitu.
-				one cell.	М.	F.	М.	F.	М.	F.
			,							
,		Under 10 years	)	. (		· · · ·			2	2
		10 to 20 ,,				•••	3	ı	9	3
	CQ11	20 to 30 ,, ·				•••	9		23	2
	Goulburn {	30 to 40 ,,	30	105		•••	11		. 19	2
		40 to 50 ,,					8	1	12	3
		50 years and upwards	j				2	•••	11	2
		Total	30	105			33	-2	 76	14
				<u> </u>						
	,	Under 10 years								•••
		10 to 20 ,,				•••	3		2	I
	Grafton {	20 to 30 ,,	13	39		•••	10		3	•••
		30 to 40 ,,			I		10	•••	I	•••
		40 to 50 ,,					2 I		•••	•••
-		50 years and upwards.	·	-					•••	
		Total	13 ,	39	I	:	26		6 .	I
•	1	Under 10 years	h						. І	•••
		10 to 20 ,,					2		r	•••
faol	Album.	20 to 30 "			i		.9	I		
aul	Albury	30 to 40 "	. 24	72 {			11		•••	
	,	40 to 50 ,,	.				. 8	ī		
		50 years and upwards.					7	ı	.9	ī
		Total	. 24	72			37	3	11	1
		Under 10 years	. )		·			ļ		2
		10 to 20 ,,					5	2	1	1
		20 to 30 ,,					6	,	2	
	Mudgee	30 to 40 ,,	} 24	72			4		2	ļ 
		40 to 50 ,,		,			. 3		I	ı
		50 years and upwards	}		l`		7	2	10	
		Total	24	72	ļ	ļ	25	4	16	4
		Under 10 years								
			11				1	2		
							13	1 I	2	
	. Tamworth	20 to 30 ,, 30 to 40 ,,	} 12	64 -			7	ı	4	
		40 to 50 ,,					111		2	
		50 years and upwards					3		I	
		Trata?		6.		-	-	<del>  .</del>		
	•	Total	. 12	. 64	***	• • • •	35	4	10	1

du	ring the Y	ear 1882.							Great	æst			Educa	tion.		
-		Un	der Sentend	e to—			Total Nu	ımber.	Number at a one t	ny	Num who cai	ber n read	Nun who ca	n read·l	Nun who c	unot
	Labou	r.	Imprison	nent.	Solita Confine	ment.			ļ		and w	rite.	onl	у.	rea	d. ·
	M.	F.	М.	F.	м.	F. 5	М.	F.	M.	F.	М.	F.	М.	F.	М.	F.
				}						•					,	
							2	2	2	2		•••••			2	2
	10	•••	4	•••	ı		27	4		1	.24	. 2	I	٠٠٠,	2.	2
	57	2	41	7			130	11	4		120	11	3	•••	7	•••
	36	3	21	7			87	12	5	•••	· 81	12	2	•••	4	•••
	20	4	13	10			53	18	I	•••	50	12	••••	I	3	5
	27	3	49	4	•••		89	9	5	•••	63	. 7	3	2	23	
-	150	12	128	28	I		388	56	17	3	338	44	9	3	41	9
			:		• • •	,						•••••				
	3		5	1			13	2			10	2			3	•••
	6		33		`		52	•••••	4		47	••••			5	•••
	10		31	2			53	2	2		50	I		I	3	•••
	5		17	2			24	2			16	•••••	3.	2	5	•••
	i	•••	. 4				6			'	5				1	
	25		90	5			148	6	6		128	3	3	3	17	
							ı	·····							I	
	3						6	*****	I		6				•	/
	19	•••	ΙÏ	4	.:.		39	5	I		39	5		•••		•••
	ıi		24	•••	•••		46	*****	2		40		4		2	•••
	10		13	. 3			31	4	ı		.24	3	6	•••	1	I
	. 8	2	. 14	7	•••		38	11	I		31	4	5	1	2	6
	51	-2	62	14			161	20	6		140	. 12	15	. I	6	7
:							•••	2			•••••					2
	3	ı.		I			9	5		1	8	4			1	I
	`22	7	5			•••	35	7	7	5	29	7	.3		3	
	10	4	5		·		21	4	2		20	. 3		ı	I	
	5	r	rı				20	2	1		19			`	I	2
	7	4	11	. 6		`	35	12	1		26	2	r	1	. 8	9
	47	17	32	7			120	32	11	6	102	16	4	2	14	14
	••••		<i></i>									<b></b>				
	5	1		2			8	5		ı	7	3		}	ı	2
	4		15	7		•••	· 34	8	ı		28	7	I	r	5	
	. 8	1	38	5	,		57	7	ı.		53	6	1		. 3	ı
	7	ī	39	9			59	11	ı	I	50	5	6	1	3	5
	8		35				47		ı		33		2	•••	12	
	32	3	128	23		·	205	31	4	2	171	,21	10	. 2	24	8

No. 29 (continued).—RETURN of GAOLS and PRISONERS received therein, &c.—continued.

				Number of			N	umber of	Prisone	rs receiv
Pri	ison, where situated.	Respective Ages of Prisoners.	Number of Prisoners the Prison is capable of containing in separate cells.	Prisoners the Prison is capable of containing where more than one Prisoner sleeps in	Del	otors.	For T	rial, &c.	In T	ransitu.
				one cell.	м.	<b>F.</b>	м.	F.	M.	F.
		Under 10 years	`			,				
	1	to to oo					'''		'''	
		ao to ao			•••	""	7	. 2	I	
	Wagga Wagga	00 to 10	} 11	33			28	I	2	
		16 40 40			•••	•••	19	3	2	
		50 years and upwards	}		****	•••	5	""	2	"
							7	···	3	
		Total	· II	33		•••	66	6	10	
	۲	Under 10 years		<u>ان</u> -						
				[]	***;			•••		•••
-	<u> </u>	20 to 20		!	, •••		5	I	6	I
	Hay	20 to 40	12	58 {	•••		27	2	19	2
		ا المحمد			•••		II	I	8	
j		50 years and upwards			•••		6	- I	8	1
			, 		•••		13		, °	
		Total	12	58		· ···	62	5	52	4
i	را	Under 10 years	)	. دا	•••					
		10 to 20 ,,					11			
		20 to 30 ,,		(0)	•••		42		1	•••
	Armidale $\left  A$	30 to 40 ,,	<b>24</b> .	68 - {			18		ļ	
	1	40 to 50 ,,			ı		. 16		,	!
i	Ų	50 years and upwards	] .	. [			5			
_		Total	24	68	I		92		2	<u> </u>
Gaol {	,				<del></del> -			<del></del> -		
	. []	Under 10 years	<b>)</b> .	$\mathcal{C}$		·				
		10 to 20 ,,		1			5	1	2	
	Yass	20 to 30 "	15	45			29	1	. 2	
.		30 to 40 ,,		.	Ι.		6	2	2	
	,	40 to 50 ,		·	1		9	. 1	1	
1	Ч	50 years and upwards	)	Ų		•••	11	· 2	2	
ļ		Total	15	45	2		60	7	9	
		Tindan sa mana								
.	[]	Under 10 years		[]	•••	•••			***	2
··	· [-]					•••	I		2	
	Deniliquin {	20 to 10	} 16	80	···	•••	5	'''	I	•••
İ	·	4-4	}		```	•••	5	. ***	I	•••
ļ	•	50 years and upwards		[]		•••	3	•••	2	
	C		<u></u>		····	<del></del>	I	•••	•••	
		Total	16	8o		•••	15	.,.	6	2
.		Under 10 years	,							
İ	· []	to to so		.,[.		•••		•••	•••	
	[1]	20 to 30 ,,	.	. !!				I	•••	•••
į	Young	30 to 40 ,	12	42			6		•••	•••
		40 to 50 ,,					7	·	п	•••
	. []	50 years and upwards		. []			9		I	
		Total	12	42						
•	-		· · ·	42			35	3	2	
				1	1		ı l		i i	

# PRISONERS—continued.

ring the	Year 1882	nder Senter		-		<u>ι</u> .		Grea Number	test received			Educatio	n. 1		— .
Labor	)	Imprison	_	Soli	tary ement.	Total N	umber.	ata	iny time.	Nun who ca and v	nber in read write.	Nun who ca onl	n read	· Nun who ca rea	annot
м.	F.	M.	F.	м.	F.	M.	F.	м.	F.	м.	F.	м.	F.	м.	P
								1							
•••••		;•		,	•••		•••••			·				•••	••
I		•••••	3	•••	•••	9	5			5	Ι.	3	I	1	;
6	•••	22		•••	•••	58	1			45	I	4	•••	9	••
I		26	10	•••	• •••	48`	13	2	I	41	7.	2	I	5	
3		26	17	•••	•••	. 36	17	2		27	12	1	. 3	.8	
2		45	17	•••	•••	. 57	17	I		48	10	3	3	6	
13		119	47			208	.53	5	1	166	31	13	8	29	1
•••••	•••			•••	••	•••••				····			•••	•••	•
I	•••	2	•••	•••	•••	14	2			9	••••		•••	5	
15	3	13		•••	•••	74	7 -	6	ı	59	7	9	•••	6	••
15	3	10	I	•••		44	5		•••	34	3	5	•••	5	
4 8		10	I	•••	•••	31	3	•••		22	1	2	2	6	•
<u> </u>	I .	8	3			37	4			30	3	I			
43	7	43	5			200	21	6	I	154	14	17	2	29	
		3	3	•••		3	3	ı	ı					3	
3		7	3			21	4	2	I	7	1	1	•••	13	
14		5	4			62	4	·		47	4	5		10	
5	I	6	2			29	. 3			25	1	1	2	3	
· 4		11	I		•••	33	I			31		1	I	I	
4		6	I	<b></b>		15	I	ļ		12	, 1		••• .	3	
30	r	38	14			163	16	3	2	122	7	8	3	33	
		, -	ļ												
*****	•••			•••	•••			···	\ 		······	'''	•••	2	:
9		4	2		•••	11	7	ı		9 43	4	2	3	10	
	4	15	1	•••	•••	55	8	1		25	4		1	6	
3 4		19 17	5	•••		31	l 6	1		24	3	5	2	3	
5		54	5			72	. 17	2		43	4	12	2	17	1
21		-	<u> </u>			201	<u></u>	5		144	16	19	8	38	
	. 5	109	27		•••		39	-						-30	-
•••••				•••		·	2		,		I		•••		
1	•••	-0				10				9		""		I	٠
7		18 8	I	•••	•••	31	Ι.	I		29	I	•••	•••	2	•
10	I	8	10	•••	•••	24	11	2		21	11	}	•••	3	
5	1 2	12	2			18	3 2	I		15	3 2	ı		6	
32	4		13			105	. 19	. 5		85	18		<del>,</del>	19	<u> </u>
			-3					-							-
				•••	•••,										٠.
5	2	2		•••		7	3	···	•••	3	2	I	•••	8	١.
14 11	3	5	7			,33	10	I		25 16	7	2	2	1	
6	7 2	5.	5	·		22	13		1	14	3	4	3	4	
15	1	9 17	3			23 42	1	ı		25		6.	1	5	
<u></u>	15	38	15			127	33	4	I	83	22	13	7	31	-
		···	-3			<del></del>		-	-						
2,016	478	6,194	3,230	4		10,247	4,038	188	67	8,847	3,347	275	175	1,125	51

GAOLS AND

No. 30,-RETURN of Police Gaols, and the Number of

		Number of			~		umber of Pris	soners receive
Prison, where situated.	Number of Prisoners the Prison is capable of containing in separate cells.	Prisoners the Prison is capable of containing where more than one Prisoner sleeps	Deb	tors.	For I	frial.	In Tra	nsitu.
		in one cell.	м.	F.	м.	F.	м.	F.
Bega	4	. 7	I	•••••	2			••••••
Bingera	. 4	. 20			2		. 2	ı
Bourke	. 12	36.	•••••	•••••	31	1	******	•••••
Braidwood	. 12	36	·	•••••	<b>I</b> .	•••••		
Campbelltown	. 13	23			13	1	7	
Casino	. 5	21	******	•••••	7	••••••	7	
Cooma	. 5	15	7	•••••	. 10	••••••••	3	. I
Coonabarabran	. 5	. 21			17	1	*******	
Coonamble	. 2	8	•••••	· •••••	8	******	,	
Dubbo	. 8	32		•••••	7.4	6.	69	. 10
Forbes	. 4	12	•••••	•••••	18	3	22	8
Glen Innes		20	•••		25	. 1	2	•••••
Grenfell	4	12		I	, [12	3	10	, I
Gundagai	. 6	24	,	•••••	15		9	
Gunnedah		18			7	ı	17	
Inverell	7	21	·		7			
Murrurundi	4	· 4		· · · · · · ·	- 7	r	5	
Muswellbrook	4	- 10		••••	5	. 2	19	. 4
Narrabri	. 6	36	2		6	2	••••	1
Orange	. 5	18			35	. 6	32	11
Port Macquarie	. 10	60			12	2	r	
Queanbeyan	. 6	24	,		16	••••••	, 10	1
Singleton	4	20	,		13	•••••	11	
Tenterfield	. 4	16			24	ı	· I	ı
Walgett	_	12	, г,	•••••	24	3	15	
Warialda	2	16			9	••••••	r	
Wellington	5	20			13	3	2	
Wentworth		42			4	******	 I2	
Wilcannia		21			9		14	
Windsor		36			9			
Wollongong	12	36			9		3	
			[ 				 	<u> </u>
Totals of Police Gaoi	.s 188	697	11	I	444	37	274	39
Totals of Gaols	840	2,033	33 ,		1,709	248 <sup>-</sup>	291	82
•								. <del></del>
GENERAL TOTAL	1,028	2,730	44	. т	2,153	285	565	121
					,			

PRISONERS—continued.

Prisoners received therein during the Year 1882; also the Education of same.

	Year 188					· 1		Gree Number	test received			Eauc	ation.	·	
Labo		Impriso		Soli	itary nement.	Total N	fumber.	at	iny time.	Num who can and w	n read	who c	mber an read ıly.	Num who ca rea	nnot
м.	F.	м.	F.	м.	F.	м.	F. *	м.	F.	М,	F.	M.	F.	M.	F.
					Ì										
2		. 29	ı			34	r	2		27				7 -	,
3		34	2			41	3	6		23	2	10		8 .	
46	11	95	5			172	17	5		148 .	9	2	- 1	22	
34	. 5	34	5			69	10	15	2	53	7	16	3	•••	
18		192	II		•	230	12	5	5	198	4	14	. 5	18 .	
10		7	ı			31	r	3		,21	·	2		8	
30	5 -	35	2			85	8	3	1	62	5	14	2 .	9.	ľ
14		3				34	ı	ı	I.	28	ı			. 6	
5		102	2			115	2	4		101	2	2		. 12	
77	16	115	. 19	ı		336	51	16	4	253	26	14	6	69	ı
6	1	64	7			110.	19	5	4	83	16	2	2	25	
25	. 3	35	ı			87	5	·		82	5			5	١.
. 4		4				30	5	ı	I	20	5	. 8		2	
	· 1	29	3			63	4	2		59	4	ı	·	3	
18		103	8			145	9	.4		117	7			28	
14	3	21	4			42	7	3		39	5			3	
I		16	ı			29	2	ı	ı	18	ı	I	ļ	10	}
		4	3		٠	28	9	2		19	5	6	4	3	٠.
26	ļ	232	4			266	7	12		, 228	3	15	ı	23	
20	4	32	10			119	31	6	3	104	20	4	· I	11	1
13	ı	ī	ĺ <b>.</b>		<b> </b>	27	3	2	I	17	ı	2		8	
5		12				43	ī	3	I	33		I		9	
5		15	ı			44	ı	4		.36	i			8	
4	i	11	ı	Ι.		41	4		2	25	3	7		- 9	
7		76	ı			123	4	3		90	2	11	1	22	
. 5		10	2			25	2	2	•••	21	ı			4	
31		29	12			75	15	9	•••	57	3 .	ı		17	1
16	ı	22		•••		54	ı	3	•••	42	ı	2		10	
, II	6	80	6	···		114	12	5	·,	99	9	2	3	13	١.
27		, 11 <u>0</u>	14	•••		146	14	13		107	9	ı		38	-
13	,16	58	10			83	26		•••	81	21	·		2	
						. 0	, ,								-
500 2,016	74 478	1,610 6,194	136 3,230	2 4		2,841	287 4,038	140	26 67	2,291 8,847	3,347	138 275	175	412	51
2,516	552	7,804	3,366	6		13,088	4,325	328	93	11,138	3,525	413	204	1,537	59
		} .				·		-							
•	[														

GAOLS AND

No. 31.—RETURN showing the BIRTH-PLACES and RELIGIONS of all Prisoners

-											Birt	h-plac	es.						•					. 1	-
GAOLS.	Au C	stralia olonie	an s.		nglan and Vales		Iı	eland		ĹSc	otlan	d.	E	Other British session	a	C	hina	ı.	Els	ewhe	ere.	<del></del>	Total.	_	
	м. (	F.	Total.	М.	F.	Total.	М.	F.	Total.	М.	<b>F</b> .	Total.	М.	F.	Total.	м.	F.	Total.	М.	F.	Total.	м.	F.	Total.	
GAOLS. Darlinghurst	2,054	1,283	3,337	1,773	472	2,245	1,417	1,398	2,815	524	224	748	130	29	159	29		29	478	. 25	503	6,405	3,431	9,836	
Parramatta	164	15	, 179 ,	182	9	191	146	26	172	49	3	52	6		6	4	• •	4	47	2	. 49	598	55	653	
Berrima	87	1	88	38	••	38	26		26	4		4	2	•••	2	2		2			9	168	1	169	
Bathurst	139	45	184	99	11	110	90	39	129	13	1	14	18	1	19	9	••	9	20		20	388	97	485	
Maitland	199	40	239	191	30	221	109	48	157	50	7	57	12	1	13	4		4	69			634	128	762	
Goulburn	149 70	. 3	178 73	108 34	7	115 35	69 27	15 2	84 29	32 12	5	37 12	2		2	5 1	•	5 1	23	••	23	388 148	56 6	444	
Grafton	48	4	52	50	3	58	32	11	43	9	1	10	6		 6	3		3	13		4 14	161	20	154 181	
Albury	44	16	60	30	2	. 32	30	14	44	10	-	10	2		2	2		2			2	120	32	152	
Tamworth	, 50	19	69	71	1	72	59	9	68	13	1	14	1		1	3		3				205	31	236	
Wagga Wagga *	73	12	85	52	9	61	40	28	68	17	4	21	3		3	5		5	18		18	208	53	261	
Hay	55	8	63	72	1	73	35	10	45	21	2	23	1		1	7		7	9		9	200	21	221	
Armidale	95	7	102	15	1	16	36	8	44	6		6				3	٠	3	8		8	163	16	179	
Yass	70	12	82	62	5	67	50	21	71	11	1	12	5	••,	5	١			3		3	201	39	240	
Deniliquin	38	4	42	21	9	30	23	6	29	6		. в	3		3	9		9	5		5	105	19	124	
Young	44	. 9	53	38	9	47	26	15	41	8		8	_ 1		1	3		3	7		7	127	33	160	
TOTAL, GAOLS	3,379	1,507	4,886	2,836	570	3,406	2,215	1,650	3,865	785	249	1,034	192	31	223	89		89	723	31	754	10,219	4,038	14,257	
POLICE GAOLS.						٠.																			
Bega	14		14	5		5	8	1	9			2	••		••			• •	5		5	34	1	35	
Bingera	19	2	21	11	1	12	7		7			1	••	••	• •		٠٠	٠.	3		3	41	3	44	
Bourke	50	3	54 27	48 18	1 3	49	46	8 2	54 13			17			٠.	3		3			12	172	17	189	
Braidwood	24 54	3	57	70	4	21 74	11 74	5	79	24		5 24	2		2		• • •	5	5 6		6	69	10	79	
Campbelltown Casino	7	. 8	7	9	*	9	13	1	14	1	٠	. 1			Z	٠	•••	•••	1	• • •	1	230 31	12 1	242 32	
Cooma	38	6	-	23		23	18	2	20	5		5			••	1		1				85	8	93	
Coonabarabran	25	. 1	26	l		. 4	2		2			2				1		1				34	1	35	
Coonamble	20	1	21	40		40	30	1	31	18		18		'		2		2			5	115	2	117	
Dubbo	118	21	139	98	5	103	81	19	100	. 13	5	18	4		4	4		4	18	1		336	51	387	
Forbes	36	11	47	28	3	31	33	4	37	8		8		1	1	2		2	3		3	110	19	129	
Glen Innes	32	1	33	24	1	25	22	2	24	3		3				2		2	4	1	5	87	5	- 92	
Grenfell	16	2	18	5		5	7	3	10	1		1							1		1	30	5	35	•
Gundagai	22	1	23	11	1	12	17	1	18	8	1	9	3		' 3	2	•	2				63	4	67	
Gunnedah	57	. 7	64	22		22	37	2	39	13		. 13	6		6	2		2	8		8	145	. 9	154	
Inverell	14	2	16	9	1	10	9	4	13	2		2			••	1		1	7		7	42	7	49	
Murrurundi	10		10		••	. 8	5	2	7				4		4	2	• • •	2				29	2	31	
Muswellbrook	7	6		<b>!</b> i		10	9	3				. 2	••	إ			•					28	9	37	
Narrabri	51	2	53	!			97	3	100			36	11		11		ŀ	1	1			266	7	273	
Orange	37	15	52 20		8		33	8	41	2		2	••		••	2	••	2	}		1	119	31	150	
Port Macquarie	18 22		23		1	3 9	3 12	•;	3 12	٠.		2	••		• • •				2	ĺ	2	27 43	3 1	30	
Singleton	26		26	'		8	6		7			••				[ [	• • •					43 44	1	44 45	
Tenterfield	23					7	3		3	1						4		4				41	4	45	
Walgett	Ī I			· ·		29	31		31	1		8	2		2		4	2			9	123	4	127	
Warialda	11	1	13	6		в	5		5			2				1		1				25		27	
Wellington	30	11	41	22		22	11	4	15	6	•	6				1		1	5		Б	75	15	90	,
Wentworth	21		21	11		11	10	1	11	' 5		5				1		i	6		6	54	1	55	
Wilcannia	27	7	34	34	1	35	33	3	36	11	1	12	5		5	2		2	2		2	114	12	126	
Windsor	64	δ	73	39		39	26	5	31	9		9	2		2			٨.	6		6	146	14	160	
Wollongong	29	12	41	20	2	22	20	. 8	28	6	2	8	4	2	6				4	,	4	83	26	109	i
Total, Police Gaols	965	137	1,102	743	35	778	719	93	812	208	14	222	45	3	48	41		41	120	5	125	2,841	287	3,128	i
GENERAL TOTAL		1,644			<u> </u>	ii	2,934		<b> </b>			1,256				130	-	!	843		·	13,060		17,385	i
<u> </u>		<u> </u>		1	(	l		١	1	l	ι .		l	<u>.                                    </u>	1	l	Į	l	1	ŧ	1				

PRISONERS—continued.

received into the several Gaols and Police Gaols during the Year 1882.

																	Reli	igions.								٠								
Ch E	urch nglan	of d.	Pres	byte	rians.	We	sleya	ıns.	Ine d	depe	n- 3.	Ва	ptis	ts.	Pı	other oter	st-	I Ca	Romai tholic	1	Je	ws.	Pa	gan	s.	Oth Pe suasi	r-	No ligi		Reli u kno	n-		Total.	,
м.	F.	Total.	М.	F.	Total.	м.	F.	Total.	М.	F.	Total.	М.	F.	Total.	М.	F.	Total.	М.	F.	Total.	мБ	Total	M.	F.	Total.	мF.	Total.	мБ	Total	мБ	Total.	М.	F.	Total.
2,728	1,135	3,863	437	133	570	76	10	86				8		8	49	1	50	3,000	2,135	5,135	34 1	6 5	0 39	2	32	41 1	42					6,405	3,431	9,836
285 83	13 1	· ·	47 9	1	48 9	18			l			2	ļ	2		ļ ;·		240 67	40	280 67		1	2 4	1 1	4		••	2.	2			598		
156	31		23		26	l	ĺ	11							1 11	1	12		60				1 1		1 13		.:					168 388		169 485
325 187	55 16	ľ		9	63 43						4			1			15	207	63	l		1	1 8	1 1	3			7	7			634	128	i
60	1	61	14	2	16		1	5						2	1		1	.142 62	35 2				1 1		5 1	2	2	5	5			388 148	56 6	l
62 45	6			1	10				[ .		••				7		7	76	12				. 8	1	3		٠.			2	2		20	181
83	14 21	59 104	12 13	1 1	13 14		•••	4				1		1				57 98	17 9	74 107			. 1 . 4		1 4	1		2	2	1		120 205	32 31	159 236
82	16	1 98	21	5	26	4	••	4.							6		Ġ		32			.  :	1 '		. 5							208	53	261
83 67	<b>4</b> 9	87 76	23 19		24 19	7 2		7 2		•••								'66 71	16 7	82 78			. 8		3			14 1	14			200 163	21 16	22: 179
80	8	88	6	1	7	2		2							1		1	107	30				. 1	1	1	4	4		·			201	39	
45 54	9	54 61	10 7	. 1 	11 7	1		1		••								39 57	9 26				. 5 1 3	1	3	1	1					105 127	19 33	160
4,425	1,346	5,771	7,43	163	906	161	16	177	4		4	16	:	16	97	3	100	4,554	2,493	7,047	46 1	6 69	2 87		87	49 1	50	35	35	2	2	10,219	4,038	14,20
16		16	2	٠	2							٠						· 14	1	15								2	2		<b></b>	34	1	. 3
23	2	25	. 2		2				٠		٠	٠.			1		1	13	1	14	·	.] .				2	2					41	3	4
68 29	3 4	71 33	20 2	1	21 3	3		3	••	••			••	1	2		2	74 24	13 5	87 29			. 6	1 1	8		·	1	1	1	1	172 69	17 10	18 7
87	7,	94	23	٠	23	3	• ••	3			••	, 1	٠.	1	6	1	7	108	4	112		. 1	1		1						••	230	12	24
. 12 . 43	3	12 46	1 5		1 5		•••				••		•			· · ·	••	16 36	1 5	17 41			1		1				··	 		31 85	1 8	9:
13		13	3		3		•••		•	••		•	••		٠		. • •	16	1	17	-		. 1		1			1	1			34	1	3
62 161	1 20	63 181	16 17	5	16 22	 4	· · ·	4					٠.		1 5	٠.	1 5	36 134	1 25	37 159			3		3			··  12 1	13	 		336	51	38
47	7	54	10	2	12	2	ļ. İ	2		•	••				1		1	40	10	50			1	ŀΪ	H	- 1		-	١.			110	19	12
31 13	3 3	34 16	11 1	.	. 11 . 1					· **							••	. 16	2						2			4				87 30	, 5 5	9
23 63	. 3	24			10		1	2	٠		••	•						27	2			.  .	1		2				,.			63	4	6
22	3	66 25	4		2						••				1		1	74 12	6 4	80 16	1		1		1	1	1	2	1			145 42	9	15 4
14 15		14	- 1		1		••	••	٠	٠.,				•	٠.,		••	12	2									2	. 2			29	2	3
104	4 4	19 108			1 30	18		18	• • •									12 110	5 3				1		1	2	2				٠٠,	28 266	9 7	3 27
60 8	12 1	72	5		6			3		••				٠.				47	18				ļ					4	l			119	31	15 3
19		9 19	- 1		3 4			. 1								٠. ند		12 19	1	13 20		1						3 1		 		27 43	3 1	. 4
19 17		19 17		·	. 1 . 1	.			1		. 1							21 17	. 3	22 20		1 .	l		- 1	1 1 1		1				44 41	1	4
44	3	47	l		4										3		3	63	1	.		1	ì			2		4		- <i>-</i> 		123	4	12
9 38	1 7	10 45	1 7		1 8						• •	٠				٠	•••	13 27		13	ı	1		1	- 1.	1	1					25 75	2 15	2°
25	'	45 25	4		4			1							4		4	16	7 1	34 17			1					4 :.				. 75 : 54	1	5
44 86	2 7	46	10		11			2							• •		••	54 49	9			.			ŀ			2				114	12 14	12 16
29	10	93	10 12	4	10 16	- 1		5 5							5	1	6	42 27	7 11		ı,				- [	5	5			• •   • •   • •   • •		146 83	14 26	
1,244	111	1,355	223	16	239	60		61	 1		 1	 4	<u></u> -	 4	31		33	1,169	153	1,322	2 .	- -;	2 35	1	36	16 1	17	55 2	57	1	1	2,841	287	3,1
5,669	1,457	7,126	966	179	1,145	221	17	238	5	•	5	20		20	128	5	133	5,723	2,646	8,369	48 1	6 6	122	1	123	65 2	67	90 2	92	3	3	13,060	4,325	17,38

GAOLS AND

No. 32.—RETURN of the several GAOLS, and the Number of

1			1	No	), 32	₹	RET	URI	N of	the	seve	ral (	YOI	s, a1	nd th	ie N	umb	er of
Prison,	where situated.	Respective			Coi	mmitt	ed befo	ore.				E	mploy	ed du	ring tl	he Yes	ır.	
		Ages of Prisoners.	Or	1ce.	Tw	ice.	orr	ree nore ies.	То	tal.		our the		our of the		her ploy- nts.	To	tal.
			M.	F.	м.	F.	м.	F.	м.	F.	м.	F.	м.	F.	м.	F.	м.	F.
	ſ	10 to 20 years	47	19	16	9	. 6	6	69	34	56	25			250	104	306	129
		20 to 30 "	175	49	71	28	79	72	325	149`	364	91			1421	716	1785	
Gaol, Da	arlinghurst, in y of Sydney	30 to 40 "	118	56	52	31	74	70	244	i 57	170	85			1237		1407	
		40 to 50 ,,	108	41	38	22	57	78	203	141	106	96			911	725	1017	
	. (	50 years and upwards	100	34	27	18	48	36	175	88	114	48			778	473	892	521
		Total	548	199	204	108	264	262	1016	56a	810	345		<del></del>	4507	2005	5407	2250
									,			343			4397	2903	5407	3250
	c								,									
		10 to 20 years	1/		1 ,	•••		•••	I	***	15	•••			2	•••	17	
	(Parramatta	20 to 30 ,,	14		7	···	6	6	24		132	•••	2	•••	30	•••	164	•••
·	L arramaua		16	3		1			31	10	132 89		I		13	•••	146	
,		50 years and upwards	}		5		23 41	3	44	5	87	•••	1		8	•••	100	•••
			-3				41	4	74	4	07			•••		•••	95	
,		Total	72	4	29	2	73	13	174	19.	455.		4		63	•••	522	
,					<u> </u>							<del></del>						
	. (	10 to 20 years							,		10		,				10	
		20 to 30 "	1		ı		<b> </b>		2		110		3	·	6		119	
	Berrima	30 to 40 ,,	1						1		48		3		8		59	
		40 to 50 ,,	]			, ·	ı		1		26	1			3		29	·1
:	l	50 years and upwards							١		14		1		1	•••	16	
		Total			I	<u> </u>		<u> </u>	4		208				18		233	
Gaol			<b>-</b>				_										-33	
	ſ	Under 10 years								•••	<b></b>		•••	•••		•••		
		10 to 20 ,,	2				1		.3		12	6	3	•••			15	б
	Bathurst	20 to 30 "	14	4	8	1	5		27.	5	56	10	3	•			59	10
	Bathurst	30 to 40 "	9	2	4	1	2	18	15	21	54	38	6				60	38
,	•	40 to 50 "	13	3	7	1	14	8	·34	1.2	.46	16	7				53	16
		50 years and upwards	2		4	2	13	9	19	11	62	14					62	14
		Total	40	9	23		35	35	98	49	230	84	<u> </u>				249	84
									· `									
	۲	10 to 20 years	3	I	1				4	1	17	2			10			
		20 to 30 "			7		8	6	- 26	7	96	10	3 32		65	I Q	30 193	3 18
	Maitland	30 to 40 ,,	9		4	2	16	10	29	12	49	22	3 <sup>2</sup> 28		30	16	- !	38
		40 to 50 ,,		2	4	ī	10	9.	22	12	32	6	15		46	11	93	30
,	٠ [	50 years and upwards			2		14	8	24	8	33	4	3		37	5	73	9
		Total	 39	3	18	4	48	33	105	40	i	44	81		188	41		85
						1				•			-			7-	13"	-0

PRISONERS—continued.

Prisoners in Confinement on 31st December, 1882, &c., &c.

			ishme		_								Jemi							onfi	nemei	nt o	n 31 D	ece	mber,	188	32			····				
	<b></b>	t	he Ye	ar.		6	ring the	.;			Felor	ıs.				Pet	ty La	rcen	y.				Assaul	ts.				Ot	her O	ffen	ces.			
	Solit Confi men	ne-	Other Punis ment	h-	Tot	al.	Deaths du	Year.	Trie	d.	Untri	ed.	Tota	- I.	Trie	d.	Untri	ed.	Tot	al.	Trie	d.	Untrie	ed.	Total		Trie	ed.	Ųntri	ed.	Tota	J.	Gene Tota	
	м.	F.	м.	F.	м.	F.	м.	F.	м.	F.	м.	F.	м.	F.	м.	F.	м.	F.	м.	F.	м.	F.	м.	у.	м.	F.	м.	F.	м.	F.	м.	F.	м.	F.
	96	6	62		158	. 6			9		. 1	I	10	I	6	1			6	1	1				I		3	14	1		4	14	21	16
	194	. 33	60	8	254	41	3	 	76		10		86		31	6	•••		31	6	25		. 2		27		79	61	2	1	81	62	225	68
	62	12	18	1	80	13			48		9	2	57	6	22	1	. 4		26	I	14	3	I		15	3	48	43	3		51	43	149	53
	. 29	. 11	7	ŀ	'		Ĭ		42 17	İ	5		47 18	1	7	2	. 2		9		. 2			•••	2	•••	41	27			44	27	102	١١
		9 		_	32					_		_		_					· 6					: <b>,</b>		_	20	19 			.21	19 	45	22
	423 ——	71 —-	150	11	573 —–	82	13 _	2 	192	7	26 	3	218	10	72 ——	11			78 —–	<u> </u>	42 	3	3	: 1	45	3	191	164	10	1	201	165	542 ——	189
	6				6				5		I		6		2				2	:	•••						1				I		9	
	56		1		57				72		•••·		72		5		<i></i>	ļ. <b>.</b> .	5		1				I		5	•••			5		83	
	27	•••	. 3		30				61		•••		61		•••		•••			•••	•••						4		•••		4		65	
	9 8	•••			9				25				. 25	•••	•••		•••			:	•••						3		•••		3	•	28	
					8		3				1		32	_		 		_		_		:				_	-6 				6		39	
	106		4		110		3		194 ——	-		::	196	_	. 8	 	···	 —	 		1				1	 	19		···		19		224	
	6				6				2				- 2			.					. 1				 	ļ								
	42		•••		42	•••			58	1			58																				58	
	17				17	•••			31		2		33							<b></b> .						٠							33	
	12				12				٠9				9							•••	•••								•••				9	
	1				1	•••			3				3				•••								•••		2		•••		2		5	
	78 ——				78 				103		2		105				•••	  _		:	:				,		2				2		107	
				ļ			1																											٠
	8		13		21				4			1	4	1	I	2	•••		I	2							1		I		. 2		7	3
	35	٠.	15				•••		25 -0				25				•••	1						.			3				3	•	33	4
	. 8			ĺ	17		т			1			18	٠.			•••	1		1			п				3	Ĭ			6 3	Ĭ	33 15	
	6		i						-				8							•••			.		1	ĺ	3	- 1			3	1	16	l l
	 66	2	39	4	105	6	.4	 I	— 64			 I	 65	_ 3	17	4		- 	17	_ 4	4	] :		-	5		16	14		-	17	14	104	21
							_			_		-						-				_	· 											
	18	4			1 1						•••				ı		:		1		r				1	- 1							2	
	48 19				19	10	2		25 20	1	İ		26 22	ļ	Ŭ							:					9		•••		9	- 1	45	
	8	l								2			11		İ				İ			· · · ·					7	I		1	4 7	1	30 23	
	1	5			1	5			7				7	·	2		•	ļ	2	;							4	2			4	2	15	
	94	20		 	94	20	2		63	4	3		 66	4	İI				12		13				13		24	 5	•••	1	24	6	115	11
_		1	[	<u>.</u>	1																						ا	.			!		.	

GAOLS AND

No. 32 (continued).—RETURN of GAOLS and PRISONERS in

			]												-			RS IN
	, where situated.	Respective Ages of Prisoners.			Co	mmit	ted bef	ore.	<i></i>			, ]	Emplo	yed du	iring t	he Ye	ar.	
	<b>1</b>	_	0	nce.	Tv	vice.	or	hree more nes.	Te	otal.	in	bour the ison.	out	oour of the son•	Em	ther ploy- ents.	T	otal.
			м.	F.	M.	F.	M.	F.	М.	F.	M.	F.	M.	F.	м.	F.	M.	F.
	•														·			
	ſ	Under 10 years											'					
		10 to 20 "	7	ı	2		I		10	1	10				2		12	
	Goulburn	20 to 30 ,,	22	3	15	I	22	5	59	9	53	2	4		35	5	92	7
		30 to 40 ,,	13	3	6	I	6	8	25	12	32	3	I		10	6	43	9
		40 to 50 ,,	9		4		10	10	23	10	16	2			10	7	26	9
		50 years and upwards	10	3	14		22	5	46	8	21	2			41	2	62	4
		Total	61 —	10	41	2	61	28	163	40	132	9	5		98	20	235	29
			,															
		10 to 20 years	5	I					5	I	8	• • • • • • • • • • • • • • • • • • • •	•••			•;•	8	
	<b>i</b>	20 to 30 "	5		1		3		9		33	2	6		8	•••	47	2
	Grafton	30 to 40 ,,	8		I		6		15		30	. 1	10		3		43	I
,		40 to 50 ,,	6		1	2	1		8	2	4		5				9	
	ا	50 years and upwards	I		1				2	<u></u>			···	•••		•••		
•		Total	25	I	4	2	10		39	3	75	3	21		11	•••	107	3
*													i			-		
		Under 10 years		•••														
		10 to 20 ,,			•••								•••		1		· I	
Gaol	Albury	20 to 30 ,,	2	I	•••				2	1	8	•••			4		12	
		30 to 40 ,,			•••			•••	•••		3	•			4		7	
		40 to 50 ,,		1						1					2		2	
	į	. 50 years and upwards	. 2	. 2	•••			•••	2	2		·			. 3		3	
•		Total	4	4	<u></u>				4	4	11				14		25	
			! !	-						1								
,		Under 10 years				•		•••										
		10 to 20 ,,	•••			I	ı		I	1	2	Ϊ.	2				4	ı
	Mudgee	20 to 30 ,,	7		•••	I	8	6	15	7	24	6	3	·	 		27	6
		30 to 40 ,,	3		3	•••	8	4	14	4	13	3	2			··· -	15	3
		40 to 50 ,,	•••		•••		4	I	4	I	12	. 1	3.			·	15	ı
	, :	50 years and upwards					3	10	5	го	14	8	2	···		:	16	8
	٠	Total	10		_5	2	24	21	39	23	65	19	12	···		•••	77	19
	,	-							,									
		Under 10 years			•••	···										·		
		10 to 20 ,,	1	•••	I				2		3	٠	2			3	5	3
	Tamworth	20 to 30 ,,	I			٠		1	1	ı	4		7		10		21	
		30 to 40 ,,	_			ı	3	2	6	3	4		4		7	2	15	2
		40 to 50 _ ,,	- 1		I	3	3	I	12	4	6		2		5	, <u> </u>	13	
	U	50 years and upwards			r			1	7	1	2	•••	4		r		7	·
	·	Total	17		3	4	8	5	28	. 9	19		19		23	5	61	5

PRISONERS—continued.

Confinement on 31st December, &c.—continued.

1	G	aol Pu	nishn	ent	s duri	ing.	e									]	Numb	er in	ı Conf	ine	mer	ıt o	n 31 I	Dece	mb	er,	1882.							
			the Y	ear.			ring th	ایر			Felor	ıs.				P	etty L	arce	ny.				Assau	Hs.	•	Ì		Otl	her O	fenc	es.			
	Solit Conf me	îne-	Oth Punis men	sh-	То	tal.	Deaths during the	Yea	Trie	d.	Untri	ed.	Tota	ıl.	Trie	d.	Untri	ied.	Tota	l.	Tri	ed.	Untr	ied.	Tot	tal.	Trie	d.	Untr	ied.	, Tota	al.	Gene Tot	eral al.
	м.	F.	M.	F.	м.	F.	м.	F.	м.	F.	м.	F.	м.	F.	м.	F.	м.	F.	м.	F.	м.	F.	м.	F.	м.	F.	м.	F.	M.	F.	м.	F.	w.	F.
																																_		
	•••	•••		 	•••				•••				•••		•••		•••		•••	•••			•••	 			•••	i	•••		•••		•••	
ļ	I				I				. 4				4		•••		•••		•••					ļ					•••		•••		4	
	41	•••	29		70		2		24				24		3		•••		3							•••	4		•••		4		31	
	15	•••	12		27				17		2		19		4		•••		4	•••	I		•••		I		2				2		26	
	4	I	2		6	I			8	• • •	•••	1	8	1			•••	•••	•••	•••		•••	•••		•••	•••	I	I	•••	•••	I	1	9	2
I	68	 r	2	-	9	ļ <u>.</u>	2	H	63			-	65	_ _	3				3						1		3	2	···	-	3	2	87	3
}			45	-			4	-				_		_	10		<del></del>		10	···	2			<u> </u>	2	-	10.	3		-	10	3		<u>5</u>
ł	1	•••		 	ı				2				2			.																	2	
}	2`	•••			2				4				4		•••	•••				• • • •	2				2		.,.		•••	.,.	п		. 7	
									2		2		4		I				ı				•••				2			1	2	ı	7	1
			<b></b> .:	•••			ļ							ļ							1				1		I		416		I		2	
		,•••					] }····		I				1																				ĭ	
	3				3		<u> </u>		9		2		11		I						3			_ 	3		4			1	4	1	19	I
												_	•	-		_				_				 										
			<b>.</b>				ļ	<u> </u>	•••		•••.		•••	ļ									•••					,	•••					
	***								•••						•••				•••				•••						·′				•••	
	I	•••		:	I		1		4				4		I		•••		I		Ţ		•••	ļ	1		•••				·		. 6	
	. I				I	] 			3		1		4		•••		I	<u>.</u>	1		1		•••		I		I		I		. 2		8	
	2	•••	I		3		I	I	2	•••	•••		2		1		•••		I	•••	1	•••	••••		I	•••	I		•••		I	٠	. 5	
					I		<u></u>	-								 —	•••							-					•••				3	
	. 5		i i		6	···							13	-	2			-	3	-	3			<u></u>	3					-		-	22	=
											•••		•••										•••								•••			
	9				9				2				2										•••									•••	2	
	24	•••			24				12	1			12	1					1								ı	I			1	I		2
	18	:			-0		ļ		4	,			4							•••		.,.	•				2	2	•		2	. 2		2
									3				3		I				ı		1	 		ļ	1		2				2		7	
		••••						<u> </u>	2	2	·		2	2	I				1				•••				I	2	•••		I	2	4	4
	51	•••		[	51				23	3	···	- :	23	3	3				3		1	::	•••	<u></u>	1	::	6	5	•••		6	5	33	8
		_ <b>-</b>							_					-		_																		
	•••	•••							•••	ļ			•••		•••	٠			•••	ļ. <b>.</b>			•••				•••		•••				•••	
	•••	I	•			I			2	I	•••		2	1	•••,			•••	•••	ļ			•••				1				I		3	1
	•••	•••	•••	•••		•••			. 3	:	r		4	•••	•••			•••	•••		1		I				2				,2			
	•••					••••			4	1		r		2			•••			ļ.	ì						••• -		I				5	2
	•••		•••									•••				 			•••		I	•••					3				3	[ ]		
								-	4		···		- <del>4</del> 16	-		-		-		-		 	• •				3	-	I	-	4			
	•••	1	l '''·			I	1		15	2	I	1		3	•••	J					3		I	ļ	4	•••	9	J	2		11	ļ	31	3

GAOLS AND

No. 32 (continued).—RETURN of GAOLS and PRISONERS in

		_		•	Cor	nmitte	ed befo	ore.		<del></del>		E	inploy	ed du	ring tl	ie Yea	ır.	
Priso	on, where situated.	Respective Ages of Prisoners.	Or	166.	Tw	ice.	or i	nree more	То	tal.	in	our the son.	Lab out c	of the	Ot Emp mer	her oloy- nts.	То	tal.
	- <u> </u>		м.	F.	м	F.	м	( F.	м.	F.	M.	F.	м.	F.	м.	F.	м.	F.
	٠	10 to 20 years							1		1						İ	<b></b>
		20 to 30 "	1		3		2		6		ı	1	ı		ı		3	ı
(	Wagga Wagga	30 to 40 "	3	ı	2	ı	<b></b>		5.	2	2		I				3	
		40 to 50 ,,	4		1	2	1	5	6	7			2				2	
ļ	. [	50 years and upwards	3		2		5	4	10	4								
		Total	12	ı	8	3	8	9	28	13	4	I	4		r	·	9	I
	٠ . (	10 to 20 years								,	325						325	
		20 to 30 ,,	3	1.	2	I	1	ı	6	3	1030	75	325				1455	75
	Hay	30 to 40 ,,	3	1			. 4		7	1	1092	125	530				1622	125
		40 to 50 ,,	r	. I.			ı		2	1	976	99	220				1196	99
	L	50 years and upwards	2	1		1	2		`4	2	402	120	200				602	120
		Total	9	4	2	2	8	I	19	7	3825	419	1275				5100	419
	٠ . ر	Under 10 years										···						
		10 to 20 ,,	1						ı		I		2				3	
		20 to 30 "	7	ı	1	1		1	8	3	12	I	7				19	I
	Armidale	30 to 40 "	5	ı	2				7	1	4	1	4				. 8	ı
		40 to 50 ,,	2	ı	I		3		6	1	6		2		]		8	
	- [	50 years and upwards	3		2		2		7	<b></b>	2	ļ,	2				4	
Gaol		Total	18	3	6	I	5	ī	29	5	25	2	17				42	2
		Under 10 years													`			
	-	10 to 20 "	1			•••			ı	•						I		ı
·	Yass	20 to 30 ,,	9	ı	2	1	2	ı	13	3	7	3	7	ļ	8	2	22	5
	Yass	30 to 40 "	7	2	3	1	ı	ı	11	4	3	2			7	1	10	3
	٠,	40 to 50 ,,	4	2	4	1	3	2	11	5	2	3	ı		6	1	9	4
	(	50 years and upwards	3	I	2	2	2	3	7	6	2	1	·	ļ	4		6	ı
		Total	24	6	11	5	8	7	43	18	14	9	8		25	5	47	14
	ſ	10 to 20 years									2		2				4	
	,	20 to 30 "					•••				5.		15		4		24	
	Deniliquin	30 to 40 ,,			1	ı	•••	2	ı	3	4		3		ı		8	
		40 to 50 ,,			1				ı		3		2		2	ı	7	ı
	١ - ر	50 years and upwards			2		r		3		4		`		3		7	·
		Total			4	1	I	2	5	3	18		22		10	I	50	I
	ſ	10 to 20 years													•	···.		
		20 to 30 "	2	ı	I		1	3	4	4	ı	2			3	ı	4	3
ļ	Young	30 to 40 "	3	2	I	I		2	4	5	I	ı			2	2	.3	3
	•	40 to 50 ,,	I		I		2	I	4	I	I	1			5	r	6	2
	Į	50 years and upwards		<u> </u>	2		6	I	8	1	3				4	3	7	3
		Total	6	3	5	I	9	7	20	11	6	4			14	-7	20	11
	TOTAL OF GA	ora	887	247	364	142	563	424	1814	813	6124	940	1494		5062	2984	12680	3924

 ${\tt PRISONERS--} continued.$ 

Confinement on 31st December, &c.—continued.

	G	aol Pu	nishm	ent	s durii	ng	the									N	uml	oer in	Confi	ieni	ent	on	31	Decer	nbe	r, 1	882.							
ļ			the Ye			5	ring th	֓֓֓֓֓֓֓֓֓֓֓֓֓֓֓֓֓֓֓֓֓֓֓֓֓֓֓֓֓֓֓֓֓֓֓֓֓			Felo	ons.				Pe	tty	Larcei	ıy.				Ass	aults.				Otl	her Of	fenc	es.			
	Solit Conf mer	ine-	Othe Puni ment	sh-	Tot	al.	Deaths during	x ea	Trie	ı.	Untr	ried.	Tota	ı.	Tried	ì.	Un	tried.	Tota	.l.	Tri	ed.	Un	tried.	То	tal.	Tri	ied.	Untr	ied.	To	tal.	Gene Tot	
	М.	F.	м.	F.	м.	F.	м	F.	м.	F.	м.	F.	M.	F.	M.	F.	м	F.	м.	F.	м	F.	м	F.	м	F.	м.	F.	м.	P.	м.	F.	м.	F.
					•••				2				2											••••			2			::	2	•••	4	
	2		;	٠	2	•••			I		2		. 3		•••	ļ					. 1			,	1							•••	4	
					•••	•••			1		• • •		I			ļ			·					•••			6	2			6	2	7	2
					•••	•••						•••													ļ. <b>.</b> .		2				2	•••	2	
													•••		•••	 		•••							<u> </u>		1				I	···		
-	2				2	···			4		2		6			<u>.</u>			•••		1	•••			1		11	2			11		18	2
	1		•••		1	···			2		1	•••	3		•••			•••	•••			•••		•••			•••	•••	•••			•••	3	
	. 3	1	•••		3	I		•••	7		` 2	•••	9					•••	•••		1			•••	1		1	1	•••		1	I	11	Í
	2		•••		2	•••		•••	3		1	•••	4		•••				•••					•••	ļ		•		•••			•••	4	
			•••					•	2				2		•••				•••		2		٠		2		1	1			1	1	5	I
						•••			4				4			 —			•••						 			I				1	4	1
	6 				6	I			18		4		22							 	3	•••		·:·	3	  —	2	3			2	3	27	_,3
			•••			•••						•••	•••		•••			•••	•••					•••					•••			•••		
			2		2	•••			2		•••	1	2	I				••••	•••					•••			1				I	٠	3	I
		•••	ΙO	I	10	I			3		2	•••	. 5		I				1				<sup> </sup>	•••			6	•••	•••		6	•••	12	
		•••	. 9		9	•••	I		2	•••	•••	•••	2		•••							•••		•••			4	1			4	1	6	1
	1	•••	10	٠	11	•••	I		2		•••	•••	2						•••		,	••		•			4		•••		4	•••	6	
			•••										• 1	::					•••	 				•••	<u></u>							<u></u>		
	1				32		2		10		2	I	12							 			 	•••		 	15	1			15	1	28	2
ļ	•••	•••	•••		•••	•••				• • •		•••			•••									•••										
•	•••	•••	•••			•••	ļ. <b>.</b> .	•••	•••		.,.	1		1	•••					٠,.			1	•••	I		•	•••		•••	•••	•••	1	1
	2	•••	•••		2	•••	٠٠.		I	• • •	2	•••	3		3	•••	1		4		٠	•••	2	•••	2		2	I	•••		2	1	11	I
	•••	•••				···.	I		I	1	I	•••	2	1	I			•…	1				ļ. <b>.</b> .	•••			2	I	•••		2	1	`5	2
	3	•••	2		5	•••			•••	• • •	•••		•••		•••			•••						•••			2	•••	•••		2		2	
	•••		3		3		2									···	  -			- ·		···	 		 —		_3				_3	I	3	
,	5		5		10		3	1 —	2	_ I	_3		5	_2 	4	 —	I		5	 		 	3	•••	3	 	_9	3			9	_3	22	_5
	5		•••			•••			2		•••	•••	2		•••														•••			•••	2	
	8	•••	•••		8	•••				• • •	•••		5		1				I		2			•••	2		I	•••	•••		I	•••	9	
}	5	•••	•••		5	•••	I	•••				••••	2		•••				•••					•••			2	3	1		3	3	5	3
	•••	•••				•••					1	•••	_		•••	····		•••	•••					. <b></b>			4				4	2	7	2
	4			-	4		-				<u></u> -						-					-		<u></u>		-	2				3		6	
			•••	<u> </u>	22		-	-	14 —-	-					_	-									2		_9	5			11	5		
	. I		•••			•••					•••			I					2	•••			1	•••					 		•••	•••	5	I
	. 9										2		1	ı																	I			2
	2					•••						•••				l						·	•••		1			I	•••		•••	1	7	r I
	3									2				2	`	1										l						•••	6	2
l I	3			-	3		-								<u> </u>	-		ŀ —			_	-	-		-	-			<del></del> -	-		<del> </del> -		
	18				18	<b> </b>	-	<u> -</u>	25 —-	_				4		1-	1-			1	3		I		-	-		<u> </u>		-	2	<u>`</u>		7
-	950	95	275	<u>.                                    </u>	25_		30	5	010	24	55	8	865	32	130	10	9		135	10	01	3	8		89	3	330	208	17	5	347	211	1436	202

GAOLS AND

 $\mathbf{No.~33.--}\mathbf{RETURN}$  of Police Gaols, and the Number of

						d befo				OTIC				ring th			-
Prison, where situated.		Oņ	ce.	Twi	ice.	Thi or m tim	ore	Tot	al.	Lab in t Pris	he	Lab out Pris	t of	Otł Emp mer	lov-	Tot	al.
		м.	F.	м.	F.	м.	F.	M.	′ F.	м.	F.	м.	F.	м.	F.	м.	F.
Bega	•••	2		1				3		2				32	I	34	. 1
Bingera		I		I				2									,
Bourke		7	4	3				10	4	24	1	10		13	3	47	4
Braidwood		8	2	15	I	32	2	55	5	19	3	38				57	3
Campbelltown		6	r	3		3		12	I								
Casino	•••	I				I		2		5		I				6	
Cooma		. 16	` 2	9		8		33	2	22	3	4	·			26	3
Coonabarabran	•••			1	•••	·		1		14						14	
Coonamble		١															
Dubbo		16	5	7	2	2	•••	25	7	75	16	2				77	16
Forbes	•••	18	3					18	3	5	2					5	2
Glen Innes		6	I	4	•••			10	r	25	3					25	3
Grenfell		4	•••			•••		4									
Gundagai				2		3		5	,	29	1				-	29	1
Gunnedah		1			•••	•••	•••	. T		6						6	
Inverell	•••	·		2	•••		1	2	. 1		•••					   •••	
Murrurundi				•••		•••	<i>;</i> ···		•••								
Muswellbrook	•••					2	4	2	. 4			,	 		·	•••	
Narrabri	•••	I		•••		I	•••	2	•••	11	•••	15				26	
Orange	•••	9		3	.1	. 5	4	17	5	13	4	.7				20	4
Port Macquarie	•••	3		1		I		5		17		3				20	
Queanbeyan	•••	• • • •		1		I		2		16						16	•••
Singleton Tenterfield	•••	I		3		6				1							•••
Wolast	•••					•••	•••	20		70						15	
Wonielde								20		7°		•••			•••	70	
Wellington				 6		4						        9				 27	2
Wentworth				2		2	ŀ	4		3	!	2	1			. 5	
Wilcannia								2			•••			84			
Windsor	•••			12		2	1	14	1	27					 	27	
Wollongong		1	1	4		10	17	15	18		·						
Tomats on Posses Comme							-										
Totals of Police Gaols Totals of Gaols		887	21	84 364			1	288 1814		413 6124		l		129		638	62 3924
	•••					J~3	+-4					-494				13080	3924 ——
GENERAL TOTAL		998	268	448	146	646	462	2102	874	6537	<b>97</b> 9	1590		5191	3007	13318	3986
		ļ															

 ${\tt PRISONERS--} continued.$ 

PRISONERS in Confinement on 31st December, 1882, &c., &c.

	Gaol I	Dun	ich		- d	mine	_	the		·							1	Numb	er i	n Cor	ıfin	ement	on	31 De	cem	iber, 1	882								
	Gaor	tl	he	Year		mm	5	uring t	call.	_	;	Felor	ıs.				Pet	ty Lai	rcer	ıy.				Assau	ılts.		)		Otl	her O	fen	ces.			_
	Solitar Confin	e-	Pu	ther nish ents.	1	otal		Deaths during	7	Tried	1.	Untrie	ed.	Tota	1.	Tried	1.	Untri	ed.	Tota	J.	Trie	d.	Untri	ed.	Tota	1.	Trie	ed.	Untri	ed.	Tota	J.	Gene Tota	
-	м.	F.	м	. F.	м	.	F.	м.	F.	M.	F.	м.	F.	м.	F.	м.	F.	м.	F.	м.	F.	м.	F.	м.	F.	м.	F.	м.	F.	м.	F.	м.	F.	м.	F.
																r				I								1	I			ı	I	2	1
						1																						I		•••		ı		ı	<b> </b>
	6			0 2			2			3		5		8		1				١,								8	4	·		8	4	17	4
	31				3	ı	•••			5	1			5	1	5		•••		. 5								8				8		18	. 1
																							<b></b>	•••			 	2		· I		3		3.	
												I	ļ	I						·	ļ			•••				I				ı		2	
	3		  -  -			3				2	   			2	ļ	I			ļ	ı	ļ							I				1		4	
						ı						I		ı		ı			ļ									•••		I		ı		3	
	I	•••					•••		•••	•••						•		•••						•••				1				ı		4	<u>I</u>
	I	•••				1	•••		•••	•••		3		3	•••			•••						•••		•••							•••		
	7	•••		•		7	•••	I	 	3		15	1	18	1	2		•••		2				•••		•••	•••	2	2	I		3	2	23	. 3
		•••					•••	· · · ·	•••	2		2		4		I				I				•••				4	2	•••		4	2	9	2
1	•••				.  •					I		,2		3	i							I				ı		•••	· I	I		1	I	5	1
	•	···			.  .					•••								•••		·					.,.			I		•••	ļ	I		I	
	r	•••				1	•••			•••		•••	:			3				3	ļ	r				1				I		1		.5	
	4	•••				4				1		2		3		1				1				***				•••	. 2	•••		•••	2	4	2
	2	•••		<b>1</b>		3	•••			•••		•••				3		•••		3				•••					1			I	I	. 4	r
		•••	•				•••			•••		•••						••••	١٠.٠					:	•••		•••		•••			4	• • • •		
	6					6						т		2	·	5			] I	5	1			2		2		2				2		II	1
	ı	•••		2		3				I		3		4			1	2		2								4	1	2		6	1	12	2
	ı					ı		ļ		•••		2	ļ	2				٠,	٠.,		ļ			•••					1	•••			1	2	1
			╢.							I				1		· <b></b>	ļ											•••.	•••	•••				1	
		•••			•					•••											<b></b> .							. 1	•••			I	•••	I	
	1	•••			-	ı	•••			•••					 	I	 			1	ļ				 					I		1	•••	2	;;;
		•••		 			• • •			•		2		2				·										5				5	•••	5	
				8		0		2						8		4	 			5		2				2		3				3	2		2
٠.	3					3		ŀ		2				2		ı		2			:					1		2		,	<b></b>	2		8	
	11	2	2	ı	.   1	12	2	I	1	2	ļ	2		4		I				ı				ı		I		7	2	I		8	2	14	2
	5		$\cdot$		-	5				2		•••		2.			1				1							2				2		4	I
				3	I	3	1					1		I		1				1		3				3		2	I			2	1	7	1
٠			+		- -	-		-	-		-		$\vdash$	<u> </u>	-		-	<u> </u>	-			0	-		-		-	66	20		-	76		200	25
	86				1	111		1	. 1				2	865	22	1	16	. 9		1	١.		3	8		89	3	ĺ	208		۲	347	ł	200 1446	'
	950	95	5 2	75 I	U 12		111	30	5	810	- -	55 		305	) 3 <sup>2</sup>	130	_	. 9 	-1	-45	_		3  -		_		3  -				-			TT"	
,	1036	92	7 3	00 1	9 1	336	116	40	6	844	   25	97	9	941	34	168	18	14	,	182	19	89	3	11		100	   3	396	228	27	5	423	231	1646	287
_	J.						-																												<u> </u>

No. 34.—RETURN showing the Number of Distinct Persons received into the several Gaols and Police Gaols

		Tota	l nu	mber				Ed	ucati	on.			`						.•	A	\ges	3.						
Gaols.	Offences.	of P P	Disti erso eive e yea	nct ns d in	Ca Re an Wr	ad d	Ca Re on	ad	Can: Rea			Total			ler ears.	10 to yea	20 rs.	20 to yea		30 to year		40 to year		50 ye and war	up-		Total	
		М.	F.	Total.	М.	F.	М.	F.	M.	F.	М.	F.	Total.	<u>.</u> М.	F.	М.	F.	М.	F.	М.	<b>F</b> .	M.	F.	м.	F.	М.	F.	Total.
GAOLS.  Darlinghurst	Drunkenness and vagrancy Other offences For trial	678	127	3767 805	585	104	11	7	82	16	2810 678 743	127	3767 805 858			209 52 80	15		37	- 1	37	85	21	<b>6</b> 8	17	678	957 127 115	3767 805
<b>'</b>	Total	4231	1199	5430	3725	956	<u>.</u> 52	55	454	 188	4231	1199	5430			341	94	1470	314	1110	330	719	265	591	196	4231	1199	5430
Parramatta	Drunkenness and vagrancy Other offences For trial	155 56		155		••	19 10 9	••	21		248 155 56		281 155 60		: : :	13 9 4		29 27 11	9	79 62 11	13	39 29 19	ا٠	88 28 11		248 155 56		281 155 60
	Total	459	37	496	344	24	38	10	77	3	459	37	496		:	26	3	67	10	152	14	87	6	127	4	459	37	496
Berrima	Drunkenness and vagrancy Other offences For trial	ll	1	1 153 8		1	 5		 21 		1 152 8	1	1 153 8			 4 	:	80 2		 47 3		11	 1	 10 2		1 152 8	1	1 153 8
	Total	161	1	162	134	1	6	··	21		161	1	162			4	· .	83		50		12	1	12		161	1	162
Bathurst	Drunkenness and vagrancy Other offences For trial	166		197	133		9	3	24		166		101 197 96	3		 9 12		48	4 5 3	9 56 20	9 8 1	13 27 18	8 8 2	37 26 19	6	166		101 197 96
	Total	316	78	394	234	49	27	10	55	19	316	78	394	3	3	21	. 9	67	12	85	18	58	18	82	18	316	78	394
Maitland	Drunkenness and vagrancy Other offences For trial	142 267 73	17	284	217	14	10	1	40	2		17	192 284 84			10 37 7		106	5	29 55 24	15 6 3	31 43 5	[	47 26 9	1		17	192 284 84
·	Total	482	78	560	397	57	20	8	75	13	482	78	560			54	3	159	13	108	24	79	25	82	13	482	78	560
Goulburn	Drunkenness and vagrancy Other offences For trial Total	236 31	22 2	258 33	220	19 2	5	1	11 9			22 .2	100 258 33 391		2	3 21 3 27	2 1	12 94 9 115	2 6 8	13 55 9	6 3	6 27 8 41	2 8 1 11	39 2	3		22	100 258 33 391
Grafton	Drunkenness and vagrancy Other offences	24 57 26	2		44	1 1		1	6 10 4		24 57 26	2	26 59 26			2 4 3		9 20 10		8 15 10	1	5 15 2	]	3	- 1	24 57 26	2 2	26 59 26
Albury	Total  Drunkenness and vagrancy Other offences	107 26 94	. 5		23 74	2 6	_	 · 2	20 1 9	1	1	5 8	31 102			3		39 1 26	1 2	9 27		22 8 14	2 2	8 23	2 4	107 26 94	5 8	31 102
	For trial	157	16		131	9	1 14		12	_		16	173			2 5		36	4	47		30	5	38	-7	37 157	16	173
Mudgee	Drunkenness and vagrancy Other offences For trial	33 63 17	20 6 2	53 69 19	23 58 14	9 3 1	2		9 3 2	3	33 63 17	20 6 2	53 69 19		2	4	2	3 26 6	3	2 13 4	4	10 10 2	1	18 10 1	7 2	33 63 17	20 6 · 2	53 69 19
	Total	113	28	141	95	13	4	3	14	12	113	28	141		2	8	4	35	7	19	4	22	2	29	9	113	28	141
Tamworth	Drunkenness and vagrancy Other offences For trial Total	63 61 25 149	9 4 3	72 65 28 165	21	5 3 2 10	1		12 7 3 22	1	63 61 25 149	9 4 3	72 65 28 165			7 1 8	2 1	5 12 8 - 25	3 1 1 5	13 19 6	2 1 3	22 10 7 39	4 1 	23 13 3		63 61 25 149	9 4 3	72 65 28 165

PRISONERS—continued.
during the Year 1882, together with the Degree of Instruction, Ages, Birth-Places, and Religious Persuasions.

						I	3irt	h-pl	aces																•			R	eligio	ns.											
Aus lia Colo	n	En lan an Wal	d	Irela	nd.	Scelat	ot- id.			Chi	ina.	Otł Cou tri	ın-	7	l'otal		Chu of En lan	f	Pres teria		We leya		pe	de- nd- its.	Bapt	ists.	Otl Pi testa	.0-	Ron Cath		Jew	Pa- gans		Persuasions	Ne Rei gio	li-	Religion	unknown.		Total	ı.
M.	F.	M.	F.	М.	F.	М	F.	M.	F.	M.	F.	м.	F.	м.	F.	Total.	м.	F.	М.	F.	М.	F.	M.	F.	M.	F.	M.	F.	M.	F.	мБ	м.		1	М.	F.	М.	F.	M.	F.	Total.
861 195 256	356 60 53 469	766 244 207 1217	23		35 27	40	6	22	2	10		67 78	4	2810 678 743 4231	127 115	3767 805 858 5430	347 351	45 51	39	8	10 9	2 1			3 .1 4		27 11 7 45		1753 263 312 2328	569 72 58 699	2.7.	. 12 .	. 27						2810 .678 743 4231	127 115	858
44 72 18	7 	73 37 16		78 21 20	 14  2	6	1	3		3		15 18	2	248 155 56	33	281 155 60			15		5 8 1				1 1			.:	106 62 24	17 	1.	3.				  			248 155 56	33	281 155 60
134	 9	126	9	119	16	40	1	3		4	 	33		459	37	496	206	17	39	- <del></del> -1	14	<u>-</u>		•••	2	•••			192	18	2.	. 4.	-						459	37	496
79	1	1 35 1		22	::	4		2		2		8		1. 152 8		1 153 8			2		3 			.;					61	: : :	1.	. 1.			2				1 152 8	1	1 153 8
82		37		26		4				2		8		161 		162	80	1 	9		3		:	··· —					64	·-	1.	. 1.			2	_			161	1 	162
31 41 43	12 21 6	40	5		22 4 	1		6 1	1			 13 3	:	63 166 87	38 31 9	101 197 96	30 60 38	12 2	9		2	:	:				8 · 1		17 82 46	20 15 7		. 5.		  					63 166 87	38 31 9	197
115	39 ——	81	11 	77	26 —-	12	1	8	_	7	···	16		316	78 —	394	128	30	19		8	2 		••			11 —	1	145	42 ·	-	. 5.	·				 	··  	316	78 ——	394
32 80 32 144	14 7 5 ——————————————————————————————————	77	5	32 35 10 77	24 4 4 32	24		9		1		9 41 8 	2	142 267 73 482	50 17 11 78	192 284 84 560	76 134 45 255	12 4	23		11 3 —		: : ]				15 1 1 17	·· ··	46 83 21 150	29 5 7	:	2 .			1 2	 			142 267 73 482	50 17 11 	284 84
22 101 9	1	69 6	1	6		14		2		1		3		81 236 31	2	33		1	16 6	··	2			·					10			. 1.							31	2	258 33
132	25 ——	97	6	65	7 	27	-5			4				348	43	391	172		33	^					<u> </u>		_		124		1.	. 4.			-3	_		.:  	348	43	391
. 15		20	1	13		5	1					4		26	2	59 26	17 14		2		.4	1							22 9		1.	. 1.			1			 	57 26	2	26 59 26
43	1 		· 1	22	1	10	1	 	···	 		4		107	4	111	37	1 	12		4						1		46 —	1	1 - -	.   1   . -     -	-	   -	5			·· 	107	4	111
5 29 12	1	31 11	<u>L</u> .	13	1	5	3	3		3		10		37	3	102 40	37 14	,1 1	1		2	1					6		13 40 21	5 2							1		37	8	31 102 40
46	3 	50	2	30	9				-		-	13		, 157	16	173		<u>-</u>		<u></u> -	2						7		74	10		. 3.	-	-			2		157		118
29 11 42	3	19 2	1	2	2	1		. 1				2		63 17	2	69	7	3	1		1				.:				30 8	11 3 			. 1		1				63 17	6 2	53 ,69 19
10 23 7	4	24 18 9	-	23 14 5	3	1 3	]	1		1 2	 	2 . 3		63 61	9 4	72 65 28	19 26 12	4 2	2 2 3	 1 		: :			1				39	4 		2.			1 1			  :.	63 61	9 4 3	72

# STATISTICS—1882.

## CANTS AND

No. 34 (continued) —RETURN showing the Number of Distinct Persons received

1				1					ucat	_			WIE 	8 -									_					
	·	of ?	Disti					.E.Q	ucat	ion.					<u>-</u>		1		1		Ages		-		ī		<del></del> .	<del>.</del>
Gaols.	Offences.	rec	erson eived e yea	lin	Ca Rea an Wri	ıd d	Ca Re onl	ad	Canı Rea		!	Fotal.			der ears.	10 to yea:	20 rs.	20 to year	30 rs.	30 to year	40 rs.	40 to year	וטט	50 ye: and u ward	1p-	Т	otal.	-
		M.	F.	Total.	М.	F.	M.	F.	м.	F.	М.	F.	Total.	М.	F.	М.	F.	м. [	F.	м.	F.	М.	F.	M.	F.	М.	F.	Total.
1	Drunkenness and vagrancy			92	63	11			4	7	69	23	92				2	12	••	12		19		26	6	69	23	92
1	Other offences	48 60	6	54 66	30 50	5	- 1	1	13 5		48 60	6	54 66			6	3	· 25	3	15 15	1	9 6		8	2	60	6	54 66
	{Total			212	143	19	12	7	22	9		35	212	:		 	5	48	3		10	34	9	45	8	177	35	212
I . 11	Drunkenness and vagrancy Other offences	1			16	5			5		21	5	26			1	1	4	٠٠	4	2	5		7	3	21	5	26
1 ' 11	For trial	40	11 5	132 45	99 31	5			12 5		121 40	11 5	132 45			3		44 16	5 2	. 30 		20 5		19		121 40	11 5	132 45
	Total	182	21	203	146	14	14	2	22	—- 5	182	21	203			12	2	64	7	42	3	30	5	34	4	182	21	203
	Drunkenness and vagrancy	15	3	18	12	1	2	2	1		<b>1</b> 5	3	18					5		2	3	4		4		15	. 3	18
1 il	Other offences	1 1	٠.,			3	İ	li	6		37	7	44	1	1	10		8	2	8		6	•	4	1	37	7	44
. 4	For trial	29	1	30	20	1	1				29	1	30			2	1	13		5		6		3		29	1	30
	. Total	_		92	_	5					81	11	92		1	12	3	26		15	_				_	81	11	92
No. mg	Drunkenness and vagrancy Other offences	{		63 63	37 41	6			12 10		52 54	11 9	63 63		••	 3	1	. 9	1	6 14	3	8 11		31 17	6	52	11	63
	For trial				32	3			7			6	47			3		21	1	3				3	1	54 41	. 6	· 63
	Total	147	26	173	110	13	 8		29	 6	147	26	173			6	2	37	-3	23	-8	30	2	51	11	.147	26	173
	Drunkenness and vagrancy	50	10	60	41	10	1		8		50	10	60			1		19		11	-5	11	3	8	2	50	10	60
Deniliquin	Other offences	25	3	28	20	2			5	1	25	3	28			7	2	4		2	1	6		6		25	3	28
	For trial	15		15	11				4	:	. 15	•••	15 ·			1		5	• •	· 5		3		1	•	. 15	••	15
	Total Drunkenness and vagrancy				72	12	_		17		90		103					_		18 		20			2		13	103
1 · . il	Other offences	1		41 57	22 30	9 5		3	7 12		29 47	12 10	41 57	••			1 2	3 Ω	3 1	13		7	5		1	29 47	12 10	41 57
	For trial		1	23	16		2	1 1	4		22	1	23					9		4	1	4		5		22	1	28
	Total	98	23	121	-68	14	7	-6	23	3	98	23	121						4	 21	-8	18	     7	32	 	98	- 00	121
	2000	_						_							-	_					_		<u> </u>	32	_			
	Totals of Gaols	7298	1629	8927	6153	1235	234	120	911	274	7298	1629	8927	7	8	556	139	2320	392	1880	441	1257	366	1278	283	7298	1629	8927
															-													
POLICE GAOLS.				,										-												,		
i. []-	Drunkenness and vagrancy Other offences	1 1		9			1		3	ı	23		9 24			٠٠,	•••							1 1				9
1 . 11	For trial	1	ĺ	2					1		23	li	2			1		5 1				8				23	l	24
	Total	34		 35	27				7		34	1	35		-	5		11	-	8	3	8	1	2		34	_	35
	Drunkenness and vagrancy	17	2	19	4		-	1	13		17		19	-	<del> </del>			_					1	13	_	17		19
I II	Other offences	15	1	16	7	1	3		5		15		16				1	5		3	3	3		4		15	1	10
1	For trial	2		2	2						2		. 2				ļ	2								2		5
	Total	34	3	37	13	]	3	1	18	1	34	. 3	37				1	7	j	5	5	5	1	17		34	3	3'
1	Drunkenness and vagrancy	1	İ	88	73	- {	1	1	• 7	1	81	7	88				-	8		29	2	22	3	22	2	81	7	88
1	Other offences			i		1	1		5			-				8	1	18					1	5				5
	For trial		_		_		<u> </u>					_					3	11	_	11	_		_			31	1	35
	Total		<u> </u>				<u> </u>	1		4				ļ			.	37		50	_	34	_					179
I il	Drunkenness and vagrancy Other offences		l			Ι.	-	1			26			1	.:		1	l		i	1	6		9		26		28
F 11	For trial	1		30	١.		3 6				27		30 2						2	1	B 1	1		6		27 2		- 30
	Total	55									55						<u> </u>		3		_		_			55	_	60
			<u> </u>					-																				

 ${\bf PRISONERS-} continued.$ 

into the several Gaols and Police Gaols, and other particulars—continued.

							]	Birt	h-pi	lace	s.		-		,							***					,		R	eligio	ns.					-							
Aus lia Colo	an		En; lan an Wal	d d	Irela	₃nd.		ot- nd.	Br. Po	her itisl sses ons.	ון ניין	nina	Ot: Cor tri	un-	,	<b>Fotal</b>		Chur oi En lan	g-	Pres teri		We leya		Inc per en		Bapt		Otl Pr testa		Ron Cath		Jev	ws g	Pa-	Other	ersuasions	N Re gio	li-	Religion	unknown.	ŗ	Total	l. . ,
М.	F.	- -	м.	F.	М.	F.	М.	F.	M	F.	М.	F.	М.	F.	м.	F.	Total.	м.	F.	М.	F.	м.	F.	M.	F.	М.	F.	М.	F.	М.	<b>F</b> .	М	F. M	ı. F	1	1	М.	F.		F.	м.	F.	Total.
14 15 31		2 2 6	19 14 10		18 10 10	2	ĺ	2	2 .		Ι.		6		69 48 -60	6	92	23 20 24	7 3	6	2 1 1	1						3		35 18 25				3							69 48 60	6	92 54
60	,	10	43	6	38	16	15		3 - 8	3 .			13		177	35	212	67	10	18	4	4						4		78	21	1		5			••			•	177	35	212
33 13	1	1 2 5	10 42 16	1	12	7	1	l I	1 . I :				8		21 121 40	5 11 5	26 132 45	9 52 17		15	1	3	٠.			 1 		2		10 39 13	10 2	1		1			1 8 2	: 1		:	21 121 40	5 11 5	132
50		8	68	1	31	10	19	9	2 :	i	-	5	8	- <del>`-</del>	182	21	203	78	4	20	1	-6				1		2		62	16	1	- -	1			11		-	-:	182	21	203
22 15	2	2 1	3 5 5	1	6	4	١.					 	1 2		15 37 29	7	18 44 30	5 15 14	3	ł		2				, 				10 14 11	3 4 			1			 1		• •	•••	15 37 29	3 7	44
41	-	3	13	1	19	7	£	3 .		-	-	i	4		81	11	92	34	4	8		2			···	 				35	7		_	1			1			•	81	11	92
21 22		2 3 5	21 12 9	- 2	1	4	]	١.					. 3		52 54 41	9		19 19 14	2	2	1	2								29 33 23	ļ			1	. 2		 			1 : : :	52 54 41	9	63
58	5	10	42	4	38	12		3		3 .			3	•	147	26	173	52	6	4	1	Į 2		·				1		85	19			1	. 2				•		147	26	173
17 10	:	2	11 5 3	1	l		1	1		1		5	1		50 25 15	3		23 14 4	1		1	2						2	1	21 3 6	1		 	3						_ <del>-</del>	50 25 15	3	
32		4	19	5	21	4	4		-	2 .	. 8	3	4		90	13	103	41	7	9	1	2			•••			3		30	5		- -	5		-	•			- <del>-</del>	90	13	103
19		5	14 12 5	1		4	2	2 .					3	1	29 47 22	10	41 57 23	17 19 11	4		•	1								10 21 10	9 6	1		1	. 1					- : :	29 47 22	12 10	
32	-	- -  -	31	<u>-</u> 5	22	11	5	5	[-	i -		   	6	 	98	23	121	47	7	-5	<u>-</u>	1			••			   	-	41	16	2	- -	1	. 1						98	23	121
2360	6	40 2	084	258	1531	611	547	78	5 149	2 10	6 75	j	559	29	7298	1629	8927	2786	601	536	<b>6</b> 8	119	15			16		92	2	3582	942	33	1 6	35	. 40		27		2		7298	1629	8927
9					6	1	1						1		23		2	13												8 2				<u> </u>			1				23 2		24
4		1	_ '	  1							.	<u>                                     </u>			34	1 2	35  19			_	_		 					···	···	14	1 		-	<u> </u> -				 		_	34		35
7 2		1	3												15		16 2 - 37	9		1	.:									5 2 11											15	. 1	16 2
13 19 17			26 11	1	28 9	 4 2	 6	2				 	8			7 5	88 52		2	9 8	1	1 2						1		40 18 10	5 1			3							*81 47 31	7	
49		_ _	43	1			13	l	_		3				159	13	172	63				4						2		68	10	_ _		3	_		-		 1		159	13	172
_	••	_		_						• • • • • • • • • • • • • • • • • • • •	1		3 1			3	30	]		1		2								11				2   - -			_			.		3	2
10		1	11	1	13	2	4	1	1		3		8		55	5	. 60	21	Z	<b>3</b>	1	3				1		1		19	2		' '	5 			1		1		55	5	60

## GAOLS AND

No. 34 (continued).—RETURN showing the Number of DISTINCT PERSONS received

Police Gaols.  Police Gaols.  Offences.  Police Gaols.—contd. Campbelltown	of Precipitation of Pre	Distierson of the property of	ns d in lar.	3 3 8 6	F.	4	F. 3	3	f. 4	M. 135 60 13			M.	F.	M.	F.	year	F. 2	30 to years  M. 1	F. 2	M. 1	3. -	50 yes	ip- ls.	м.	F. 10	Total.
Campbelltown Other offences For trial  Total	135	10 11 11 11 11 11 11 11 11 11 11 11 11 1	145 60 14 219 4 14 7	M.   118   53   11   182   3   8   6	F. 3 1 4	7 4 1 12	3	10 3 1	4	135	10	145 60					28	2	45	2	29	2	•	<u></u> 	135	1	
Campbelltown Other offences For trial  Total  Other offences For trial  Total  Total  Total  Total  Total  Total  Total  Total  Total  Total  Total  Total	. 60 13 208 . 208 . 13 . 7 . 24 . 24 . 20 . 17	11 11 11 11 11 11 11 11 11 11 11 11 11	145 60 14 219 4 14 7	3 3 8 6		1 12		3 1 ———————————————————————————————————		13		145 60									l .I	2	33	4		10	
Casino	208  208  39  4  13  7  24  29  30  17	11	219 4 14 7	3 8 6		12	3	14		<u></u> -	1	1.2		ا ۱۰۰	2		9	1	. ,		Ĭ,		,		13	٦,	60
Casino	24 29 30 20 17	1 1	7	6		2		1		208	11	219			5		67	3	61	2	37	2	. 38	4	208	11	219
Cooma	20 17	3	25					3	1	- 4 13 7	1	4 14 7	,		2		1 9 4		1 2 1		2 2	1			4 13 7	1	4 14 7
Cooma	. 20			17		2		5	1	24	1	25					14		4	 ::	4	1			24	1	25
Total	67		1	9	1	:		2 5 4	1	30 20 17	2	33 22 17	••		1 2 4	1	2 4 6		9 5 3	1	10 4 3	2	8 5 1		30 20 17	3 2 	33 22 17
/ Drunkenness and vagrand	y 9	-	72	_	3	14		11	<u></u>	67		72			7		12		17		17	2	14		67	5	72
Coonabarabran	9		9	8		1		1 2		9		9			1		5.		2		1	•••	1		9 9 12	1	9
Total	-	-		-	_	-		6	-	30	<u> </u>	31 			1		13	-	8		15		31		30	1	31
Coonamble	5	5 1 3	8	5		İ				5 8 79		6 8 					 2 11		3		2		2	1	5 8	1	6 8
Dubbo	2y 131	1 19	9 150	101	14	6	4	24	6	131 111	19 19	150 130			7 9	1 6	18 30	3 4		3	21 22	7 4	33 53 13	1		· 19	150 130 62
Total		_				10	L		L	300				1				_	<u> </u>					 7		42	
Forbes Other offences	39	9 1	5 44	31		6 1 5 1 3		7		32 39 18	5	44			 4 1		13	1			5	7 2 	[		32 39 18	11 5 3	43 44 21
Total	20 20	0 2	2 22	-		4 2 	3	27	2	20			_			4 	25		23		-	9	23	1  1		19	
Glen Innes	23	3 1	24	23		1		5		37 23 80	1	24			2 2		11 12 	1	.	···	4	:	13		23	2 1 5	24
Grenfell	8		9	7		1		1		6 9 12		7 9 15				1	 2 3		2 2 4		2	1	1 3 2		6 9 12	••	7 9 15
Total	y 15	5 2	2 17	15		2 2			_ <u>-</u>	27	2	17				1	2		8 5	 		2	 8	 	27 15		-:
Gundagai	15	5	15	15		2 1	 	3		28 15 58		30 15 ———————————————————————————————————			1	1	12 7 21		3 · 15		Li	2  	. 2		28 15 58		15

# STATISTICS—1882.

# ${\bf PRISONERS-} continued.$

into the several Gaols and Police Gaols, and other particulars.—continued.

								_	h-pl								ner					-							1	Religi	ons.								·			_
1	stra ian onie	.	Eng land and Wald	1	Irela	nd.	Sco	ot- nd.	Oti Bri Pos		Ch	ina.	Oth Cou	m-		rotal.	- 1	Chur of Eng	y_	Pres teria	by-	We:	no	Indo pen ent	d-	Bapti	ists.	Otl Pr testa	ner o- ints.	Ron Cath	nan olics	Jews	Pa- gans	Other	ersnasions	No Rel gio	li-	Religion	пикломи.	į	Tota	1.
М.	F		м.	F.	М.	F.	М.	F.	М.	F.	М.	F.	м.	F.	м.	F.	Total.	м.	F.	M.	- F.	м.	F.	M.	F.	м.	F.	м.	F.	М.			<u>м.</u>   F		F.	м.	F.	м.	_;	м.	F.	Total.
2			40 20 6	3	45 19	5	16		. 2				4		135 60 13	10 	145 60 14	24		15 4 2		2 1						6		56 31 4		1	1.		. .					135 60 13	10 	
5	0	2	66	4	65	5	21	-	. 2	-	-	-	4		208	11	219	84	6	21		3		 . · ·	•••	1		6	]	91	4	1	1.		-	- <del> </del>				208	11	219
1	1 . 5 .		3		1 4								1		4 13 7		4 14 7			1	 	1		:						1 6 4	1								::	13 7		4 14 7
_	6 .	·	7 	 	9	3	1			Ŀ	-	-	1		24	1		10		1 		1	··		·. 	1	••			11			.		- -	-				24	1	25 
1	2 8 3	2 2 . 4	7 7 3		10 4 1 15						Ι.			: : :	30 20 17 67	3 2 · .		12 7		6	 		: : : : : : : : : : : : : : : : : : : :			: : :: :				10 7 4 21			1.		.				: : : :	30 20 17 67	3 2	33 22 17 72
		1	2 1 1		1 1	ĺ		1.				1 .			9 12		9 13	3	٠.	2	·				··					4 6 4			1			1			::	9 9 12		9 9 13
2	21	1	4		2	_	. 2	2 .		·		1 .	<u> </u>		. 30	1	31	11		3		 			··-		•			14			1		-	1				30	1	31
	3 .	1	20 1 23		18 2 2 22						-	2 .	. 5		66 5 8 79		67 6 8 —————————————————————————————————	4								: : : :		1		28 3 4										66 5 8 79	1	67 6 8 81
	31	6 10 1	10		17		5 4	4 .		4 .		2 . 2	5		111	19	130 62	55 24	11	6		2				:				.	2		2.			<u>-</u>		  - <u>-</u>	.:	131 111 58 300	19 4	150 130 62 342
,	9 12 8	3	12 4 ——	2	14			. .				2 .			39 18	5 3	21	15 10	2	3		2								<u> _</u>		3				. 2				32 39 18	3	43 44 21
		-	 8 11		5		- 1 :	2 .	- -			2 .			20	2	22	9	1	2 5		-	_ <del>-</del> -		 					14	]		. 2						 	20	2 2	22
- 5	28	1	23		20	-	2 -	3 .	-	-	-	2 .		1	80	5	85	29	-	11									<del> </del>	35	9	2	. 2		- -	. 4		-		80	5	85
	2 3 . 9 . 14	1  2	3		2		1	1		- -		- -			12	3	15	5	2	_	 			1.		1				9	3	1								9	2 3	,9
	4 · · · · · · · · · · · · · · · · · · ·		5 2					4 .	1 .			1 . 1 .			28	2	30 15	5 7		5		1	 		 					15	7	1	. 1	- 1					1	00	3	2 17 2 30 15 4 62

# No. 34 (continued).—RETURN showing the Number of Distinct Persons received

		Tota	al nu	mber				E	duca			•									Age	ş.				-		
Police Gaols.	Offences.	of F red	Dist Perso ceive ie ye	inct ns d in	Re	an ead nd ite.	Ca Re on	ad	Cam Rea			Total	 l.		der ears.	10 to	o 20	20 to yea		30 to yea		40 to yea	וטט י	50 ye and war	up-		Total	l
	•	М.	F.	Total.	М.	F.	м.	F.	М.	F.	м.	F.	Total.	M.	F.	М.	F.	М.	F.	М.	F.	м.	F.	м.	F.	м.	F.	Total
POLICE GAOLS—contd.	Drunkenness and vagrancy Other offences	80 54		83	1	3			24		80 54		83			3	ł	11 23			•	22		22		80	3	83
	For trial	2		2	2				••		2		2			2										2		2
·	Total	136	6	142	105	4			31	2 	136	6 	142	1	2	8		34	2	39	2 —-	31		23		136	6	142
Inverell	Drunkenness and vagrancy Other offences For trial	14 25 1			21	4 2 			1 4 1		14 25 1		18 27 1	••		 5	1	1 8 1		8		2 1 	.1 .1 	9 3 	2	14 25 1	4 2 	18 27 1
•	Total	40	6	46	34	6			6		40	6	46			5	1	10		10	1	3	2	12	2	40	6	46
Murrurundi	Drunkenness and vagrancy Other offences For trial	11 10 7	1	11 11 8	5				2 5 3		11 10 7	1	11 11 8			 1		1 1	. 1	3 7 2		3		4 1		11 10 7		11 11 8
	Total	 28		30	17	1	 - 1		10	1	28	2	30			3	_	3	_	12		4		6	_	_	2	30
Muswellbrook	Drunkenness and vagrancy Other offences	9 10 5	3 2 2	12	9	1 2 1	1	1  1	;		9 10 5	, 2	12 12			 2 		1 3 2				1 1	••	7 2 2	1	9 10 5	3 2 2	12 12 7
•	Total	24	7	31	18	4	 3 		3		24	7	31	-:		2	1	6	2	2	 	3	 _3 	11	1	24	7	31
Narrabri	Orunkenness and vagrancy Other offences	10	3	12			6		33	2	210 10	2	213 12	••				80 2	1	100 3	3	20 3		8 2	'	210 10	3 2	213 12
	For trial	226	2 —		178		2 15	1  1	33	1 			233			2		87	_		  3	24	1  1	10		226	7	233
Orange	Drunkenness and vagrancy Other offences	37 35	 11 7	48 42		7		2 1	´ 2:		37 35	11 7	48 42	1	1		1 2	1			 2	9	2 2	15 6		37 35	1	48 42
. (	For trial	33 105							12	4 			39 ————————————————————————————————————	_ •_	1 2	9			_	_	_					33 105	6 	
Port Macquarie	Drunkenness and vagrancy Other offences	6 10		7					3		6 10		7 10					2		3	1	· 1	 	2		6 10	1	7
(	For trial	27	3				1 -2		8	_		3	30				_	3 ————————————————————————————————————	<u>-</u>	3 6				3		27		30
Queanbeyan	Drunkenness and vagrancy Other offences	10	:	6 10	в		1 1		1 3		6 10 12		6 10 12			4			l	1				5 4	•-	1 - 1		6 10 12
,	Total	 	- -	28	22	<del>-</del>	 2 		4 		_		28				 	6		5	_	 1	:  -:  -	9	 		-	28
Singleton	Drunkenness and vagrancy Other offences For trial	ì I		7 18 11	15				1 3 4		. 6 18 11		7 18 11			6 2	1	1 6 3		2 5 3		 2		2 1 1	,	6 18 11		7 18 11
	Total  Drunkenness and vagrancy	35 		36 9					8		35 	_	36		1			10		10		3			-			36
Tenterfield	Other offences	14 3 24	2		9	2	1		5 1		14 3 24	2	16 3 28			1		1 2 1	2	1		 4 .1 		3 5		7 14 3 24	2 2	16 3 28
					l		-	-	_			- [	- (	Ì	Į						_[		l			. {	[	

PRISONERS—continued.
into the several Gaols and Police Gaols, and other particulars—continued.

_								Birt	h-p	lac	es.										•			_						F	Religi	ons.		-										
Aus lia Colo	an	_	En lan an Wal	d	Irel	and.		eot- nd.	Br Po	the itis sses	h 3.	Chir	na.	Otl Cor tri	ın-		Tota	l.	Chu o: En lan	f g-	Pre teri	sby- ans.	Wo leya	es- ans.		de- nd- ts.	Bapt	ists.	Otl Pi testa	·0-	Ron Cath	nan olics	Jev	vs g	Pa-	Other	Persuasions	No Rel gio	li- 📗	Religion	unknown.		Tota	ıl.
М.	F.		м.	F.	М.	F.	M.	F.	M	. F	. 1	и.	F.	м.	F.	м.	F.	Total.	М.	F.	М.	F.	М.	F.	м.	F.	м.	F.	м.	F.	м.	F.	M I	F. M	F.	1 1	ιI	М.	F.	ī	F.,	М.	F.	Total.
17 30 2		2 3	19 2 		29 19		2	2		2 .		1		5		80 54 2	3	83 57 2	40 20 2		2		1								36		1	Ι.	2			1				80 54 2	l	83
49	_	5	21	···	41		10		_	4 ·	- -	2	•••	2 		136	6 ——	142	62	2	2	··	1 		 						67	4		••	3	.		1	••.		:	136	6	142
15		1	3 3 1		1							1		3		14 25 1	4 2 	18 27 1	4 16 1		l										5	1			1							14 25 1	2	
15		1	7	2	9	3	2		_			1		6 —-		40	6	. 46	21	3	4				·			-: -	1		12	3			1			1	•	•••	••	40	6	46
2 3 4			6 · 2 ·		3	1			1 2	ı		 1 1				11 10 7	 1	11 11 8	6 4 4												4 5 2	 1					•••	 1 1				11 10 7	 1	
9	••	_	8	··.	5		· · ·				1	2	·			28	2	30	14	··	1										11	2						2				28	2	30
1 2 3		2	3 4 1		5 2 1	2	l	 : 			ļ					9 10 5	3 2 2	12 12 7	4 4 4	1 1	1							•••		 	5 5	2 1 1										9 10 5	2	12
6	•	4	8		8	3	2									24	7	31	12	3	1						-				11	4				-						24	7	31
32			60 5	1 2	5		1			5 .		1				210 10 6	3 2 2	213 12 8			2		15							::	90	2		.	1	2						210 10 6		12 8
32		_ _	65		89	3	34			5 · 	-	1 				226 ——	7	233	82	4	27	 	15 —-			··					98		1		1	2						226	7	233
20 14 36	,	2 4 6 -2	17 6 13		4	1								1	•••	37 35 33 105	6		22	3	1 2	1		•••										_ _				1				37 35 33 105	6	42
5 6				1 	٠,		1					-				10	1  2	10	5		1 2		1								3			٠.		1						10		7 10 13
18		2	2	1	3	<del>-</del>	2		-	-	- -	-		 2		27		30	8	1	3		1			<del></del>		<del></del>		-	12	1		- -	- -	-		3	1			27	3	30
6			3		1			١٠								10		6 10 12	. 4				1						l		5			.					٠٠.	1		10		6 . 10 12
14			8		6								•••			28		28	13		1		1					··			13									:		28	· .	28
10 7		.	2		1									 4 1		18 11		18 11		•••	1										10			.								18	•••	7 18 11 36
6 2		1 1 2						ı				2		2 1		7 14 3		16 3	6												5				2		1				••	14		

No. 34 (continued).—RETURN showing the Number of DISTINCT PERSONS received

		11	υ. ε	<u> </u>		*	<i>ow</i> ,	_		_		.,,,,	how	5					. 01								-	—i
	,	of	Disti					E	lucat						•	1	1		— <sub>1</sub>		Age	s. 			—- <sub>1</sub>	1		
Police Gaols.	Offences.	rec	erson eived e yea	l in	Ca Res an Wr	ad id	Re:	ad	Can			<b>Fotal</b>	•	Un 10 y	der ears.	10 t yes	o 20 irs.	20 to yea	30 rs.	30 to yea	40 rs.	40 to yea	50 rs.	50 ye and war	ars up- ds.	•	Total.	
	<u> </u>	М.	F.	Total.	М.	F.	М.	F.	М.	F.	М.	F.	Total.	M.	F.	м.	F.	M.	F.	М.	F.	М.	F.	м.	F.	М.	F.	Total.
Police Gaols—contd.				ľ																								
	Drunkenness and vagrancy Other offences	-		53	35		5		13		53		53					10 7		11		13		19		53		53
Walgett	For trial	24 22			19 15	- 1			4 3		·24 22		25 25		1	8		7	••	8				3		24 22		25 25
·	•	_			_		,	-				_		-			_			_				_		_		_
,	Total	99	4	103	69	2	10	1	20	1	99	4	103		1	5		24		27	3	19		24	••	- 99	4	103
	D																			_		_						
Warialda	Drunkenness and vagrancy Other offences	12		14	10		•••		 2		4 12	2	4 14			··	1			1		1 1		2	1	12	2	14
·	For trial			9	7				2		9		9					5		1		2		1		9		Ð
	Total		_			_						_			_	<u> </u>									-		_	
	Total	25		27	21 —	1		···			25 ——		· 27		··-		1 	10		3		4	1 —-			25		27
	Drunkenness and vagrancy	20	7	27	12	2	1		7	5	20	7	27		2	2		2	3	8		. 2		6	. 2	20	7	27
Wellington	Other offences	34		35	28				6			1	35				1	10		10		5		9		34	1	35
. (	For trial	12	3	15	9				3	3	12	3	15				• •	7	1	3			1	2	1	12	3	15
	Total	66	11	77	49	. 2	1		16	9	66	11	——- 77		2	2	1	19	4	21	_ 	7	1	17	3	66	11	77
			_									_										_		_		_	<u>-</u>	
	Drunkenness and vagrancy	13		13	10				3		13		13			1		1		3		4		4		13		13
Wentworth	Other offences		1	30	25	1	Ż		-2		29		30			1		10	ļ l	7	1	8		3		29	1	30
	For trial	4		4	4	···		<u> </u>	···		. 4		4			···			· · ·			1			••	4		4
	Total	46	1	47	39	1	2		5		46	1	47			2		13		11	1	13		7		46	1	47
		-			-			-			  .	_				 		_										
·	Drunkenness and vagrancy		l			4				ļ	37		. '			1		4		8				i		37	6	43
Wilcannia	Other offences	1	6	74		5	1	1			68 9		74 9					25 2		19 3		12 1		11 3		68 9		74
			_	<u> </u>		_				_	_	_			_	<u> </u>								_			<del></del>	
·	Total	114	12	126	99	9	2	3	13	• • •	114	12	126	٠.		2		31	5	30	5	27	2	24	•	114	12	126
		7.0									7.0	_												_		-		
Windsor	Drunkenness and vagrancy Other offences		l	14 12	] :				3 2	l	13 12		14 12				· · ·	4	1	5 4	i I	1		3 1		13 12		14
(	For trial			4					1		4		4					2		2						4		4
,	Total	29	 1	30	22	. 1	_	 	6	 	20	- 1	30					10				   		_		29	1	30
										<u> </u>				<u></u>								<u> </u>						
(	Drunkenness and vagrancy	35	16	51	30	12			5	4	35	. 16	51			2		7	4	7	4	٠,3	8	16		35	16	
Wollongong	Other offences					3			1	٠	16					į		7		5	2	l i		l		16		19
	For trial	4	2	6	4	2			··-		4	2	6	••									1	•-	1	4	2	6
	Total	55	21	76	49	17			6	4	55	21	76			3		16	4	14	6	4	10	18	1	55	21	76
					_					-			<del>-</del>	_										_		_		
TOTAL POLICE GAOLS		2351	228	2579	1854	142	107	26	390	60	2351	228	2579	2	9	135	26	649	47	667	51	407	61	491	34	2351	228	2579
, GENERAL TOTAL		9649	1857	11506	8007	1377	341	146	1301	334	9649	1857	11506	9	17	691	165	 2969	439	 2547	 492	1664	427	1769	317	9649	1857	11506
-																				•								
					•																							
·	·	.																									$\cdot$	
<del></del>	·····						<u>' '</u>				, ,	. '							. 1		٠.,		1					

 ${\tt PRISONERS--'} continued.$ 

into the several Gaols and Police Gaols, and other particulars-continued.

						В	Birtl	ı-pla	ices																				Relig	ions.											
Aus lia Color	n	Eng lan and Wal	di i	Irela	nđ.	Sc lar	ot- id.	Bri Pos	her tish ses ns.	Oh	ina,	Co	her un- ies.		Total		Chu O En lan	f g-	Pre teri	sby- ans.	W leya	es- ans.	In per		Bapt	ists.	Otl Pr testa	o-	Ror Cath	nan olics	Jev	vs g	Pa-' ans.	Other	larensasioni	No Re- igio	n.	Kelignon unknown.		Tota	l.
М.	F.	м.	F.	М.	F.	М.	F.	М.	F.	М.	F.	M.	F.	м.	F.	Total.	М.	F.	М.	F.	М.	F.	М.	F.	м.	F.	М.	F.	м.	F.	м	F. M	r. F.	M.	F. I	и.   Е	г. М	. F	М.	F,	Total.
17 9 7	1	10 5 7	1	16 6 5	•••	2 3 1	l			1	l	7 1		53 24 22	1	53 25 25	10	1	l				:				1		30 11 9				1	1					. 24	1	
33	3	22	1	27	·	6		1		2		8		99	4	103	37	3	4		1	:					i		50	]			2	1		3			. 99	4	103
7	2	3 2		1 3		2				1				12 9	2	4 14 9	4	1											6 6	,			2 1						. 12	2	4 14 9
11	2	6	••	5	• • •	2				1			٠	25	2	27	-8	1	1		••					··			13				2 1				.		. 25	2	27
5 11 7	5 1 2	7 12 2		4 5	2 1	4				1		2 2 1		20 34 12	7	27 35 15	17	1			 1								6 10 5				1	1					. 34	. 1	35
23	8	21		10	3	6		 		1	 	5		66	-11	77	35	4	7	1	1			:.			ļ		21	6		  -	1	1			.	-	66	11	77
3 10 2		7	: : :	3 2		4				1		2		13 29 4		13 30 4	17		3		 1						1 2		6	1									. 29	1	13 30 4
15	··	. 11		8	1	5	 	ļ		1		6	 	46		47	24	 	4		1						4		12	1						1		.	46	1	47
2 24 1	5 2	9 22 3	1	17 15 1	1 2 			3 2		١.	1	١,		37 68 9		43 74 9	28	1		1	2			 ::	2				21 30 3	4	1		1			1			68	6	
27	7	34	1	33	3	11	1	5		2		2		114	12	126	44	2	10	1 	2				2				54				1			1		.	114	12	126
9		2		1 2		1			٠.			1		13 12 4		14 12 4	5	1	1										6	Į									. 12		14 12 4
18	1	4		4		2						1	 •	29	1	30	17	1	2										9			.   .				1			. 29	1	30
10 5 2		6	3	7 3 		1	٠.	1	3	٠.		2	ĺ	16		19	4		2		1	1							9			.		.					16	3	19
17	8	21	3	10	6	3	3	2	]		ļ.,	2	 •	55	21	76	18	7	7	5	5						3		21	8	    	.   .	 - -	1					. 55	21	76
777	102	617	37	603	73	175	10	28	2	37		114	4	2351	228	2579	1008	87	196	13	49	2	1	·	3	••	25	1	979	122	2	a	32 1	5	1	50	1	1	2351	228	2579
3137	742	2701	295	2134	684	722	85	170	18	3 112		673	33	9649	1857	11506	3794	688	732	81	168	17	1		19		117	3	4561	1064	35	1 9	97 1	45	1	77	1 :	3	9649	1857	11506

# SUPREME AND CIRCUIT COURT CASES.

No. 35.—RETURN showing the Number of Supreme and Circuit Court Cases during the Year 1882.

<del></del>				ı			ſ			1	-		.1			1			1			1			1			1			1															_
	Cri	entra mini ourt.	al		Albur	r <b>y.</b> .	4	Armi	dale.	, 1	Bathı	ırst.	D.	enili	quin.		Dul	bbo.		Goult	urn.		.Graf	ton.		Maitl	and.	I	Iudg	ee.	Та	mwoi	th.	Wag	ga Wa	agga.		Yass.	,	. 3	(oun	g.	Ge	neral	l Tou	al.
OFFENCES.	Committals.	Convictions.	Acquittals.	Committals.	Trials.	Convictions.	Committals.	Trials.	Convictions.	Acquittals.	Trials.	Convictions.	Committals	Trials.	Convictions.	Committals.	Trials.	Convictions.	Acquittals.	Trials.	Convictions.	Acquittals.	Trials.	Convictions.	Acquittals.	Trials.	Convictions.	Committals.	Trials.	Convictions. Acquittals.	Committals.	Trials.	Acquittals.	Committals.	Trials.	Acquittals.	Committals.	Trials.	Acquittals.	Committals.	Convictions	Acquittals.	Committals.	Trials.	Convictions.	Acquittals.
Felonies.		1					1.		Ì																				1			Ì	1			Ì	Ì	] ,		Ì	1	1				
Shooting with intent to murder Rape	4   4 1   1 1   1 2   2 5   5 1   1	1 1 2	1 1 3 1				: 1 : 2 : : :	i 2	i :	i			. 1 	1  i	1	. 1  i .	1	1	i	i	i	ii	i	i :-	i	i	i	1 1 1	1 1 1	1 i		i	i	i	i i								7 5 1 8 6 3	7 5 1 8 6 3	6 3 1 4 2	1 2  4 4 3
years of age	$\begin{array}{c cccc} 1 & 1 \\ 3 & 3 \\ 5 & 5 \end{array}$	2	1 1	i	i	i	i	i	i	3	3	ž i		::		1 2	1 2	ż.	i i	i	i				. 1		1							::			i	i i		i :	i i		5	5	iö 4	3
Stealing from the person Burglary	3 3 1 1 6 6		i				2 2	2	2	1 2 6	2 6	3 3	i	::		i i	1	i i i .	:   : :   i	i	i	i i	1	i	2		i i				2	1 2 2	. 1	i	i	i				::	i i		6	1 10 14 1 6 10	.: 8 .: 4 8	1 5 6 1 2
Bigamy	5 5 14 14		i	i	i	:: :	. 3	1 3	3	6 1 1 1	6 1 1 1 1 4	3   3 1   . 1   . 1   . 3   1	1 . i	1 1	i	7	7 1 2 2	6 1 1	1   1  1   1 2   .	1	1	. i	1	i	3	3	4 1 2	1	i		6	6 4	2		1 3 2 1 4 3	1 1 1	1	i 1 1	i	1 : i :	i i i i	. 1	38 1 23 3 15 8	10 38 1 23 3 15 8	29 1 19 3 12 4	9 4 3 4
Assault with intent to rob	i i	1								1 2	1 2	i 2	:  ::			i	i	i	i	i	i	i									i.	i i	i	i	i   .	1							1 5 1	1 1 5 1	1 1 1	4
-	54 54	-	15	2	2	1 1	18	18	13	5 29	29	17 12	6	6	4 2	2 19	19	14	5 7	7	5 2	2 5	5	3 2	14	14 1	0 4	4	4	3	11 1	1 6	5	13 15	3 8	5	3	3 2	1	5 (	5 4	1	190		<u></u>  -	68
Misdemeanors.		1				_	-		_	-		_ _							_	-							_		_ -	<u> </u>				_			- -	_		_	_					
Assault	i	:  ::	i	::			. 4	4	3	1 1 1	1 1	1				. 1	1	I 	::  i	i	i :	2	2	1 1	. 2	1	1   1 ∷   i					i i					i	i i					6 4 6	6 4 6	4 3	3
12 years of age Inflicting grievous bodily harm Indecent assault Prison breach Obtaining money or goods under										8	3					1	1 1	1				i	i	1	i i	i	i'   :					iii								i	i i		3 2 3 1	3 2 3 1	2 2 2 1	1 
false pretences Forcible entry and detainer. Concealing birth Unlawfully using cattle Unlawfully wounding Perjury	1 1 2 2 2 2 2		1 2 2 2	1	1 1		. 1 . 1	::	1 1	2 3 		2 3 	. 1	1		. 1	1	1							4 1	4 1	4 . 1				i	2 2 1 1 1 1 1 1					1	i i					9 3 4 4 5 3	9 3 4 4 5 3	8 4 4 3 1	1   2 2
Attempt at arson	$\begin{bmatrix} 1 & 1 \\ 1 & 1 \\ 2 & 2 \end{bmatrix}$	1	i																:: :																								1 1 2	3 1 1 2	1	i
Total number of Misdemeanors		-	7	1	1	1 .	. 6	6	5 :	1 13	13	12 1	1	1	1	. 4	4	4	1	1	1	. 3	3	1 2	9	9	7 2		-		6	6 6					2	2 2	<del>                                     </del>	1	1	-	-	1-	44	
Total number of cases	34 64	42	22	2	3 5	2 1	24	24	18 (	ß 42	42 5	29 13	7	7	5 . 5	92	93	18	5 8	8	6 2		1			92 1	7 6	4	4		17 1	7 19		13 18	8 8		5	<u> </u>		8 6	3 5	1	947 5	247	171	76

# STATISTICS—1882.

# QUARTER SESSIONS CASES.

No. 36.—RETURN showing the Number of Quarter Sessions Cases within the Metropolitan and Hunter District during the Year 1882.

		Sydne	Эу.		Camp	belltov	vn.		Parra	matta.			Mait	land.			Single	eton.		λ	fuswe	llbroo	k.		Win	dsor.			То	otal	
OFFENCES.	Committals.	Trials.	Convictions.	Acquicals.	Trials.	Convictions.	Acquittals.	Committals.	Trials.	Convictions.	Acquittals.	Committals.	Trials.	Convictions.	Acquittals.	Committals.	Trials.	Convictions.	Acquittals.	Committals.	Trials.	Convictions	Acquittals.	Committals.	Trials.	Convictions.	Acquittals.	Committals.	Trials.	Convictions.	Acquittals.
Felonies.																														*	
Robbery with violence	21 :	20	9 1	ı	2 2	2 1	1							l				٠										23	22	10	12
Shooting with intent to do grievous bodily harm	3	3 .		3 .		.					l												:					3	3	<b></b>	3
Arson	1 _ 1	1	- 1	- !		.		l	,		l									٠					•••			ı	1	r	·
Stealing from the person	66	64	40 2	≥4 .		.						3	3		3					3								72	67	40	27
Burglary	11	8	7	ı .		.						2	2	1	ı	2	2	1	ı									15	12	9	
House-breaking	.30	27	19	8 .		.					·	r	1	ı										·	I	1		32	29	21	8
Stealing in a dwelling-house	26	25	17	8 .		.		2	2	2		ď	1.		ı											,	·	29	28	19	1.9
Larceny	119 1	115	75	ţo	5 :	3 3	2	5	3	2	ı	9	9	9						2	2	ı	1	1	1		ı	141	135	90	4
Bigany	4	3	2	r .		.									<i></i>	1	1	1										5	4	3	ŀ
Receiving stolen property	21	20	16	4	r :	t   1		1	1	r																		23	22	18	
Forgery and uttering	42	29	23	6 .		.		2	2	2		4	· I	1						1	1	1		1	I	· I		50	34	28	'
Embezzlement	31	28	21	7	1 :	т   т		1	ı		1	3	3	2	1					1	1	1	•••	1	I		1	38	35	25	r
Horse-stealing	10	r		1	r :	1 1		1	1	1		5	5	4	1													17	8	6	1
Cattle-stealing			.	.		.						2	2		2	2	1	1						5	3	2	1	9	6	. 3	
Sheep-stealing			.	.		.														1	I	1						1	1	ī	
Assault with intent to rob	3	3	2	r	r   :	t	I						•••										ا ا					4	4	2	-:
Feloniously wounding	21	20	9	α.		.					ļ ,	1	1	I														.22	21	10	1
Feloniously wounding cattle	1	I		ı .		.						٠																1	1		
Escape	1	r	•••	r .		.																		1	1	1		2	2	1	:
Robbery in company	1	1	Ι,	.		.														:								I	1	I	
Stealing letters sent by post	1	r	Ι.	.		.								·		`				]								ı	1	1	
Breaking and entering a store and stealing therein	l I		.	.	. <b>.</b>	.						1	1		r												···•	ı	1		
Forging a hawker's license with intent to use same as a genuine document	1 }	·	`   .			.						ı	1	I								٠			٠			1	I	ı	
Total Number of Felonies	413 3	371 2	43 1	28 1	1 1	7	4	12	10	.8	2	33	30	20	10	5	4	3		8	5	4	1	10	8	5	3	492	439	290	14

# QUARTER SESSIONS CASES—continued.

No. 36 (continued).—RETURN showing the Number of Quarter Sessions Cases within the Metropolitan and Hunter District during the Year 1882—continued.

		Syd	ney.		C	ampbe	lltow	1.		Parra	matta.			Mait	land.	]		Single	eton.		. 1	luswel	llbroo	k	.,	Win	dsor.			Tot	tal.	
OFFENCES.	Committals.	Trials.	Convictions.	Acquittals.	Committals.	Trials.	Convictions.	Acquittals.	Committals.	Trials.	Convictions.	Acquittals.	Committals.	Trials	Convictions.	Acquittals.	Committals.	Trials.	Convictions.	Acquittals.	Committals.	Trials.	Convictions.	Acquittals.	Committals.	Trials.	Convictions.	Acquittals.	Committals.	Trials.	Convictions.	Acquittals.
Misdemeanours.		·	·																		,				•					] 		
Assault Attempting to commit suicide Assault with intent to commit a rape Child desertion Assault on female children under 12 years of age Inflicting grievous bodily harm Uttering counterfeit coin Indecent assault Illegally pawning Keeping a bawdy-house Attempt to commit felony. Obtaining money or goods under false pretences Forcible entry and detainer Concealing birth Unlawfully wounding Perjury False statement to Registrar of Births Being found by night with housebreaking implements. Conspiracy Disturbing a congregation. Illegally using a horse Opening a letter sent by post Assault occasioning actual bodily harm	21 10 2  6 37 4 7 7 7 7 12 11 4 61 10 2 2 2 1 9 9 2 1 1 1 1 1 1 1 1 1 1 1 1 1	8 10 2 6 33 4 6 7 11 13 5 5 2 6 2 1 5 5 1 1	8 9 : 5 9 4 5 6 9 8 6 : 11 2 4 1 5 1	.: 1 2 2 .: 1 2 4 .:: 10 5 5 .: 2 2 .: .: 1	I I I	      	i	      	3 I I 4 I I I	I I I I I I I I	I I I	 I  I    	1 3 2 1 2 1 1 1 1 1 1 1 5 1	1 3 2 1 2 1 1 1 1	1 3 1 2 I I I	2 I I I	I I I I I I I I	1 1									       		27 15 4 2 6 37 8 8 8 8 13 17 .67 11 3 28 12 1 10 2 1 10 2 1 10 10 10 10 10 10 10 10 10 10 10 10 1	12 15 4 2 6 33 8 7 8 7 8 12 16 56  12 9 1 7 2 1 1 3 3	12 14  1 5 9 7 6 6 7 9 10 39  1 17 2 1 5 5  1 5  1 7  1 1 7 1 7	1 4 1 24 1 1 3 6 17 11 7 2 2 3
Furiously driving a stage-coach, thereby endangering lives of passengers	I I I	 I I	I  I 	 I 			 																						I I I	 1 1	I	 I 
Wilfully and maliciously throwing stones at a railway carriage				 					2 I 	2 I 	2 		  3		 		 		••••	 :			···			 			2 1 3	2 I 	2 	 I 
Total Number of Misdemeanours	247	200	125	75	3	3	2	1	16	ıı	8	3	24	20	14	6	7	7	. 4	3					3	3	3		300	244	156	88
Total Number of Cases	660	571	368	203	14	14	9	5	28	21	16	5	57	50	34	16	12	11	7	4	. 8	5	4	I	13	11	8	3	792	683	446	237

STATISTICS—1882.

No. 36 (continued).—RETURN showing the Number of Quarter Sessions Cases within the Southern District during the Year 1882.

			Goul	burn.			Ya	ass.			Wollo	ngong.	<del></del>		Be	ga.			Braidy	vood.			Coc	ma.	-		Queant	beyan.			Tot	tal.	
25—H	OFFENCES.	Committals.	Trials.	Convictions.	Acquittals.	Committals.	Trials.	Convictions.	Acquittals.	Committals.	Trials.	Convictions.	Acquittals.	Committals.	Trials.	Convictions.	Acquittals.	Comnittals.	Trials.	Convictions.	Acquittals.	Committals.	Trials.	Convictions.	Acquittals.	Committals.	Trials.	Convictions.	Acquittals.	Committals.	Trials.	Convictions.	Acquittals.
	Felonies.									-								-															
	Robbery with violence Arson Robbery Stealing from the person Burglary Stealing in a dwelling-house Larceny Bigamy Receiving stolen property Embezzlement Horse-stealing Cattle-stealing Feloniously wounding Stealing letter sent by post Sending letter threatening to murder Larceny as a servant Breaking and entering a dwelling-house and stealing therein	3 1 1 1	 1 3 2 5 2 2 3 1 1 1	 1 1  3  2 2 	2 2	5	5	3	1	     4 	      	     		I	T	;;;;;;;;;;;;;;;;;;;;;;;;;;;;;;;;;;;;;;			      	    			 1 2  8 2 1	 1 2  6  1		2 2 2 1 1	2 2 I			52 1 32 57 1 46 4 15 7 31 1 1 2	5  3  5 14 4 4  11 6 2 1	3	2
	Total Number of Felonies	24	21			18	15	 9	6	7		 		 		 I		5	 2			20	14		4	 8		5	 	83	 6o	39	21
	Misdemeanours.													<u> </u>							<del>.      </del>			<u> </u>				<u> </u>					
	Assault Attempting to commit suicide Indecent assault Abduction Escape Attempt to commit felony Obtaining money or goods under false pretences Unlawfully using cattle Unlawfully wounding Perjury False statement to Registrar of Births	1 -	1 3  1 2  1	3  1  1	   	2  I  2 	2 2	2   I 	   I	I 2 I	 I   I 	:: :: :: ::		 I  I  I	 I  	 I  I 	I I I I	I I 2	I	I	   I	    I 2 	   I '2	   I 2	: : : : : : : : : : : : : : : : : : : :	 I 	 I   I	 I   I		4 6 1 2 1 9 2 3 3	4 6 1 1 8 2 2 2	4 6  1  5 2 2 1	
	Total Number of Misdemeanours	. 10.	10	8	2	5	4	3	r	4	2	2		5	5	2	3	4	3	2	_ r	3	3	3		2	2	2		33	29	22	7
	Total Number of Cases	34	ЗI	19	12	23	19	12	7	II	4	4		6	6	3	3	9	5	3	2	23	17	13	4	10	7	7		116	89	61	28

## QUARTER SESSIONS CASES—continued.

No. 36 (continued).—RETURN showing the Number of Quarter Sessions Cases within the Western District during the Year 1882.

				Bathur	st.	<u> </u>	Mud	lgee			Du	bbo.			Wellin	oton		,	Ore	nge.			For	hes			Tot	tal.	
-					,			-,,00.		<u> </u>	, , , , u	<del>~~~</del>			., 011111	,					,		7		1			<del></del>	
OFFENCES.		•	Committals.	Trials.	Convictions. Acquittals.	Committals.	Trials.	Convictions.	Acquittals.	Committals.	Trials.	Convictions.	Acquittals.	Committals.	Trials.	Convictions.	Acquittals.	Committals.	Trials.	Convictions.	Acquittals.	Committals.	Trials.	Convictions.	Acquittals.	Committals.	Trials.	Convictions.	Acquittals.
FELONIES.				i	1	Ī	1	ı 1		1	·		1				1	1			[	١.		Ì	l.	7	1		
Robbery with violence	1			.						1	1	I								• • •			٠., '			1	1	1	
Robbery being armed	•••			.						1	I		ı													I	1		I
Arson	• • • • • • • • • • • • • • • • • • • •	•. •••		-				1		1	•••		•••	I	I		1			•••		4	4	4 -		6	5	4	I
Robbery	•••			)						I	I		• • •		•••					•••			• • • •	•••		I	ı	I	• • •
Stealing from the person		• • • • • • • • • • • • • • • • • • • •	I	•••		ı	I		I	I		1	• • •		•••		•••	3	2	2				•••	• • • •	6	3.	2	I.
Burglary with intent to steal	•••									2	I	1	•••			•••		•••	••••	•••		•••	•••	•••	ļ ···	2	I	I	•••
Stealing in a dwelling-house		•		- 1		1	1	I				6		4	4	3	1	3	6	2 6		6	I	I	• • • •	9	8	7	I
Larceny	•••		3		2 I	3	I	I	I	13	9	- 1	3	I				- 1	- 1	٥		٥	4	I	3.	32	22	13	9.
Receiving stolen property Forgery and uttering	•••	• •••	I		- 1	2	ı	2	••••					•••			• • •			•••						4	4	6	•••
75 . 1	•••	•	ı		I	2		2		3	· 3	· ·	:::	:::							···	*	1	ı		7	4	2	
Home steeling			ī		I	7	7	7		7	5	4						3	3	3		7	6	 6		25	22	20	2
Cattle-stealing				-   -		1												3						l		23 I		, ~	-
Sheep-stealing			1	- 1	1	1	I		1									2	1	I		5	4	3	1	9	7	4	3
Assault with intent to rob				i								. 1						ī	ī	I					l	1	ľ	I	
Feloniously wounding	•••					1	I	I												1					l l		ī	ī	
Feloniously wounding cattle			2		I I			,	]													I	I	I		3	3	2	1
Killing cattle with intent to steal skins			. 1		ı					. 1	r	r										<b></b>				2	2	2	
Robbery in company			2	2	2															•••						2	2	2	
Breaking and entering a dwelling-house and stealing therei	n		1	I	ı	3-	2	1	I	3	. 3	3														7	6	5	I
Attempting to destroy machinery by explosives				.		ı	1	I										,								I	1	ī	
Manslaughter				.						1										• • •				•••		1			
Total Number of Felonies			15	13	7 6	21	17	13	4	38	28	23	5	6	5	3	2	2 I	17	16	I	25	2 I	.17	4	126	101	79	22
Misdemeanours.			-	<u> </u>	<u> </u>	-	- <u>-</u> -	- <u>~</u> - -				<u></u> -			-									<u> </u>	i <del></del>	!	<u> </u>	- ا	
Assault			2	2	<u>,</u>		l															l		<b></b>		2	2	12	
Attempting to commit suicide								·		2	2	2		1	r	1										3	3	3	
Assault with intent to commit a rape				t						3	1	1														3	ĭ	ī	
Assault on female children under 12 years of age			1	1	I	1	1	1						1	1		1									3	3	2	r
Inflicting grievous bodily harm			:							1	1	I.							]			1	1	r		2	2	2	
Uttering counterfeit coin				.														1	1	I						I	I	I.	
Indecent assault		• •••				1	1	I	• • •	3	3	3						2	2	1	I					6	6	5	I
Escape		•	I	1	I				•••											•••		1	I	I		2	2	2	• • •
Keeping a bawdy-house	•••				••   •••								•••	2	2	2	••••	•••	•••	••••		•••		•••		2	2	2	•••
Obtaining money or goods under false pretences	•••	• . •••	2	2	1 1	.1				1	•••		••• ]					3	3	••••	3.	I	r	I		7	6	2	4
Forcible entry and detainer		• •••		1		2	1	1	•••		•••			•••						•••	•••	···		•••	• • • •	2	**:	**:	•••
Unlawfully using cattle Unlawfully wounding				t t		2	2	2		2				•••			•••			т і	•••	1	r	I		3	3	3	•••
	•••	• • • • • • • • • • • • • • • • • • • •	• • • •	ſ			1	:::		7	1							- 1			···.		•••		•••	4	4	3	I
	•••	• , • · · ·			· · · · · · · · · · · · · · · · · · ·		1	1				1				1						,		•••	•••	ı	r		1
Personating at an election Secreting mail-bags sent by post	,						···	. 1																···		1	• ;	ī	•••
Attempting to persuade a witness to give false evidence					:   :::	1	l			" I				:::	:::											I	1 1	.	ш
Fraudulent insolvency				1		:::		1 1							''I	1										ī	1	ı	
Disturbing a congregation								1 1						2	2	2										2	2	2	•••
Being found by night in a dwelling-house with intent to co	mmit a fe					1																I	I	I			ī	ī	
Total Number of Misdemeanours					6 I		6	5		14	11	. 9	2	7	7	6	ı	7	7		4	5	5			48	43	l	
	•••	• •••	7	<u> </u>	<u> </u>		·I——							<u> </u>						_3		_		_5_				34	9
Total Number of Cases	•••	• ••••	22	20 1	3 7	29	23	18	5	52	39	42	7	13	12	9	3	28	24	19	5	30	26	22	4	174	144	113	31
•			ı <u>l</u>		1	1	1	1		ı <u> </u>			l	l		1	J	}	!		<u> </u>	1	l I	l	l i	, ,	( J	, (	

QUARTER SESSIONS CASES—continued.

No. 36 (continued).—RETURN showing the Number of Quarter Sessions Cases within the South-Western District during the Year 1882.

		Gund	agai.			Alb	ury.			Denil	iquin.			Ha	ıy.	,	W	agga \	Vagga			You	ng.			Gren	fell.			Tot	al.	
OFFENCES.	Committals.	Trials.	- Convictions.	Acquittals.	Committals.	Trials.	Convictions.	Acquittals.	Committals.	Trials.	Convictions.	Acquittals.	Committals.	Trials.	Convictions.	Acquittals.	Committals.	Trials.	Convictions.	Acquittals.	Committals.	Trials.	Convictions.	Acquittals.	Committals.	Trials.	Convictions.	Acquitta <sup>ls</sup> .	Committals.	Trials.	Convictions,	Acquittals.
Felonies.														·										,	• •							
Robbery with violence Shooting with intent to do grievous bodily harm Arson Stealing from the person Burglary House-breaking Stealing in a dwelling-house Larceny Receiving stolen property Forgery and uttering Embezzlement Horse-stealing Cattle-stealing Sheep-stealing Breaking prison Stealing letter sent by post	2 1 1 4 	 2 1 3   4 	 2 1 1   4 		1 2 9 1 2 1 1	1 2 9 1 1 2 1	I I 3 I 2	 I 6 I	   4  3  	  4  3 	   2  3  	   2  	:: 1 1 :: 2 5 :: 3 1 6 :: 1	1 2 5 2 1 3 1		I I 2 I I 2 I I	3 : : 1 3 2 3 5 : 5 3 7 4 2 : :	2	1	1	3 1 3 1 1 1 1 2 1 1	1 1 1 1 8 2 1 1 1	r 6 2 r 1	1 1 	 3  1 2 4 5	    3  5 	 1  3  4 	     	6 18 5 5 3 8 0 1 6 4 6 6 5 : 1	3 1 2 5 4 3 8 4 2 1 3 4 1 8 3 5 1	1 1 4 3 2 6 24 1 12 2 16 3 1 1	2 1 1 1 1 2 18  1 2 2  4 
Total Number of Felonies	14	II	9	2	17	17	8	9	7	7	5	2	20	16	10	6	48	. 36	25	1:1	24	16	12	4	15	10	8	2	145	113	77	36
Misdemeanours.				,																								٠	المارية	,		
Attempting to commit suicide Inflicting grievous bodily harm Uttering counterfeit coin Indecent assault Abduction Escape Keeping a bawdy-house Attempt to commit felony Obtaining money or goods under false pretences Concealing birth Unlawfully using cattle Unlawfully wounding Perjury False statement to Registrar of Births Assault occasioning actual bodily harm		I I I	 I   I 	      	      	  I    2	      		    I  2	       	I		 I    4 2 	I 2 4 2	   2  4 	I 2	4 2  1  1 10  2 1 	2 2 I II IO I	I 2 I IO 2 I	::::::::::::::::::::::::::::::::::::::	I I 2 2 I	I I 2 I	I 2	 I  I 	I I I I	     	     	I	5 3 1 1 2 3 4 20 2 1 5 6 2 3	2 3 1 1 2 2 3 19 2 1 5 6 2 3	1 3 1 2 2 1 18 1 4 3 2 2	I I 2 I
Total Number of Misdemeanours		6	2	4	5	5	5		3	3	3		10	· 9	6	3	22	20	18	2		6	3	3	_5	4	3		59	53		13
Total Number of Cases	. 21	17	ıı	6	22	22	13	9	10	10	. 8	2	30	25	16	9	70	56	43	13	31	22	15	7	20	14	II	3	204	166	110	49

## QUARTER SESSIONS CASES—continued.

No. 36 (continued).—RETURN showing the Number of Quarter Sessions Cases within the Northern District during the Year 1882.

	Ťan	nworth.		Ar	midale	.	G.	len In	nes.		Cas	sino.		G	rafton			Binge	era.		Wa	rialda			Inverel	1	Po	rt Ma	cqua	rie.		Total	l.
offences.	Committals.	Convictions.	Acquittals.	Committals.	Convictions.	Acquittals.	Committals.	Trials.	Convictions.	Committals.	Trials.	Convictions.	Acquittals.	Committals.	Convictions.	Acquittals.	Committals.	Trials.	Convictions.	Acquittals.	Committais.	Convictions.	Acquittals.	Committals.	Trials.	Acquittals.	Committals.	Trials.	Convictions.	Acquittals.	Committals.	Trials.	Convictions. Acquittals.
Stealing with intent to do grievous bodily harm Arson Stealing from the person	3	2 1		I 2 I .	1 1 2 2 1	.	2 4 2 8	3 2	3	3 3 1	3 3 3	I	I	1 7 2	I		<u></u> -	3 	    3	-	1	33	33	 2  I		2 I	4 1	1 1 1 1 1 1 1 1 1 1 1 1 1 1 1 1 1 1 1	 1 1 1 	1 1 2 1 1	9693421	2 1 3 1 1 5 2 2 9 4 8 3 3 2 1 3 1	I 2 2 1 1 I 1 4 5 7 7 2 4 7 1 1 1 1 1 1 1 1 1 1 1 1 1 1 1 1 1 1
Assault with intent to commit a rape Inflicting grievous bodily harm Aiding prisoners to escape Attempt to commit felony Obtaining money or goods under false pretences Concealing birth Rescue Unlawfully using cattle Unlawfully wounding Perjury Tampering with letters sent by post Attempt to escape Attempting to bribe a constable.	ı	I I I 2 2 2		5	5 5		2 I 2	2 1 2	2 I 2	3	11 11 11 11 11 12 12 12 12 12 12 12 12 1		I	1 1  4  1		1					3	1	I		2	2		33 33	3	3	8 4 3 4 1	8 4 2 4 1 2	5 3
Watal Number of Cons	 5	5 5	1	13	6 6		- 5	,5	5	1, 12	2 8	·!	3	18	8 1	8	7	5	5		4	3 2	-	5	5		6 2		_6 	-	52 4	-	36 9 74 3

No. 36 (continued).—RETURN showing the Number of Quarter Sessions Cases within the North-Western District during the Year 1882.

	Murru	urundi	. Gı	ınneda	ıh.	Narı	abri.		Wa	lgett.			Coona	mble.	Ì	C	oonab	ırabra	ın.		Bou	rke.			Wilca	nnia.			Went	worth.			Tota	al.	
offences.	Committals.	Convictions.	Committals.	Trials.	Acquittals.	Committals.	Convictions.	Committals.	Trials.	Convictions.	Acquittals.	Committals	Trials.	Convictions.	Acquittals.	Committals.	Trials.	Convictions.	Acquittals.	Committals.	Trials.	Convictions.	Acquittals.	Committals.	Trials.	Convictions.	Aequittals.	Committals.	Trials.	Convictions.	Acquittals.	Committals.	Trials.	Convictions.	Acquitals.
Felonies.																															-				
Robbery with violence Shooting with intent to do grievous bodil harm			2 1	2	2	. <b>.</b> .	 	. I	ı	···	ı													2	2	2						6 4 1	3 1	3	 1
Robbery Stealing from the person House-breaking	1 1	•-  -	 I	1 1				3	I		I		 	•••						 12 	 II	 5 	6	 I 				 2 I 2	 2 I 2	 I  2	I I	18 2	14 2	6	8 2 2
Stealing in a dwelling-house Larceny			I	4 4	I			3	3 1	3 1		2 I	2 I	 I	2 					11 	7 	4	3 	11	11	9	2	 	 	3 	2 	37 4 3	32 4 3	<sup>2</sup> 3 4 2	9 
Horse-stealing	2	2 I I	2 2		2	1 1 1 1	1	I I				 I				6	2  3		 3	14 2 7	9  6	9  3	 3	4  2	4  2	 	 2	2  I	2  I	 I		3 <sup>2</sup> 3 16	1 1 14	15  6	7 1 8
Feloniously wounding Feloniously wounding cattle				2	2															4	 4		 4						:::	 		2 _5 	2 4		2 4
Total Number of Felonies	. 3	3 1	2 18	14	8	3 3	3 1	2 11	. 8	6	_ 2	6	5	2	3	9	5_		4	52	39	21	18	24	22	18	4	13	13	8	5	139	112	64	48
MISDEMEANOURS.			2	2	1			. 3	3	3										I	I	I		I	r		1					7	7	5	2
Assault Attempting to commit suicide Assault with intent to commit a rape Assault on female children under 12 years	of		1	.	.					_													 	2	 2		2					1 3	3		 3
age			1	I	. 1	ı	1 1.	I	 I			3	3	· I	 2 			 		 I	 I	 	 I									1 6 1	6 1	3 	 3 1
Escape Attempt to commit felony			  :	I		1	I I	 												3 2 3	2 I I	2 	 I		  I		  I					4 3 5	3 2 3	3	 2 2
Obtaining money or goods under false pretend Unlawfully using cattle Unlawfully wounding Perjury	es			I I				. I	1	1	:::									3 2	 2 2	2	2	 	 		 I					5 3	4 3	3 	 3
Libel Being found by night with housebreaki implements	ng																				ı			п								r	 I		
1 0										.	.					···								I 2								I 2			
Total Number of Misdemeanours				6 6	1 .	2	2 2		7 7	. 6	j , 1	4	4	2	2	_ I	I		r ,	18	13	8	5	9	5		_ 5_	·	<u> </u>		<u> </u>	47	38	19	19
Total Number of Cases	3	3 1	2 2	4 20	7 13	5	5 3	2 18	15	5 12	3	10	9	4	5	10	6	I	5	70	52	29	23	13	27	18	9	13	13	8	5	186	150	83	67

## QUARTER SESSIONS CASES.

No. 36 (continued).—RETURN of QUARTER SESSIONS CASES—continued.

			- · · ·		SU	MMA	RY.			1	
·.	Dis	tricts.				•		Committals.	Trials.	Convictions.	Acquittals
Metropolitan and Hunter Southern District Western District South-western District	Distric	et 	•••					792 116 174 204	683 89 144 166	446 61 113 117	<sup>2</sup> 37 28 31 49
Northern District North-western District	•••	•••		•••	•••	•••		127	107	74 83	33 67
Genera	l Total	•••	•••	•••	•••	•••		1,599	1,339	894	445

# CONVICTIONS.

No. 37.—DECENNIAL RETURN of the Number of Convictions in the Supreme and Circuit Courts and Courts of Quarter Sessions.

		Felonies.			Misdemeanours.	• ,	
Year.	Supreme and Circuit Courts.	Courts of Quarter Sessions.	Total.	Supreme and Circuit Courts.	Courts of Quarter Sessions.	Total.	Total Number of Convictions.
1873	151	303	454	52	141	193	647
1874	127	360	487	65	148	213	700
1875	116	385	501	40	166	206	707
1876	163	439	602	. 58	150	208	810
1877	133	-418	551	51	215	266	817
1878	188	465	653	88	245	. 333	986
1879	176	572	748	66	276	342	1,090
1880	142	674	816	58	278	336 .	1,152
1881	116	618	734	66	266	332	1,066
1882	. 127	587	714	44	307	351 -	1,065

## EXECUTIONS.

No. 38.—RETURN of the Number of CRIMINALS EXECUTED during the Year, commencing 1st January and ending 31st December, 1882.

Where Executed.	Religion.	Age.	Offence.	Where Born,	Number.
Armidale Goulburn Deniliquin	Roman Catholic Do Wesleyan	38 29 30	Murder Wounding with intent to kill and murder.	Adelaide, S.A	I

No. 39.—DECENNIAL RETURN of the Number of CRIMINALS EXECUTED.

Year.	Number.	Year.	Number.				
1873	4	1878	ı				
1874	3	1879	1 .				
1874 1875 1876	<b>2</b> .	1880	4				
1876	. 4	1881	2				
1877	2	1882	3				

# OFFENCES REPORTED TO THE POLICE.

No. 40.—RETURN showing the number of Offences reported to the Police during the Years 1876 to 1882 inclusive.

	Year.									Total Number of Offences reported.	Offences against the Person.	Offences against Property.	Other Offences (excluding Drunkards).
1876	•••				,		- 19,111	No 3,863	No. 7,294	No. 7,954			
1877	•••	•••		•••			21,604	4,405 -	7,629	9,570			
1878		•••			·:.	<i>,</i>	24,649	4,407	8,740	11,502			
1879	•••	•••					23,479	3,759	7,452	12,268			
1880	•••			-;-			26,127	3,864	8,046	14,217			
1881					••••		28,806	4,355	8,374	16,077			
1882		•••	•••	•••	•••		29,125	4,157	9,018	15,950			

## APPREHENSIONS AND SUMMONSES.

No. 41.—RETURN showing the number of persons (including cases heard ex parte) brought before the Magistrates' Courts by Arrest, Warrant, or Summons, not including Civil Cases, and how their cases were disposed of in the Magistrates' Courts, in the Colony of New South Wales, in the Year 1882.

	Total number	Number of Persons.							
Nature of Offences	of Persons brought before the Magistrates' Courts.	Discharged for want of prosecution, or for want of Evidence.	Whose cases were dismissed on the merits.	Summarily convicted.	Committed for Trial.				
Offences against the Person	9,244	2,282	1,186	5,350	426				
Offences against Property	7;446	1,223	1,106	4,014	1,103				
Other cases (Not including cases brought up for Lunacy.)	49,246	5,067	3,222	40,76 <b>2</b>	195				
Total number of persons summoned or apprehended	65,936	8,572	5,514	50,126	1,724				

## SUMMARY CONVICTIONS.

No. 42.—RETURN showing the number of Summary Convictions for various classes of Offences, and the kind of Punishments inflicted by the Benches of Magistrates in the Colony of New South Wales, in the Year 1882.

Punishments.	Total Number of Offences.	Offences against the Person.	Offences against Property.	Other Offences.
				;
Fine '	30,109	3,607	2,065	24,437
Fine with Imprisonment	52	10	16	26
Imprisonment, in lieu of Fine or Surety	15,118	1,042	645	13,431
Peremptory Imprisonment	2,981	340	1,122	1,519
Whipping	2		2	
Imprisonment with Whipping	2	. 2	•••••	
Bound over with or without Sureties	381	202	41	138
Other Punishments	1,481	147	123	1,211
Total	50,126	5,350	4,014	40,762

# INDICTMENTS AND INFORMATIONS IN THE SUPERIOR COURTS.

No. 43.—RETURN of Indictments and Informations in the Supreme and Circuit Courts and Courts of Quarter Sessions of the Colony, in the Year 1882.

	<del>.,,- · -</del> -,	pu			The Returns below include the Indictments for Attempts and Conspiracies to commit the several offences.											
How the cases tried in the Superior Courts ended.	Total.	Murder other than Wife and Child Murder.	Manslaughter.	Attempt at Murder.	Wife-murder.	Child-murder.	Concealment of Birth.	Abortion.	Rape.	Unnatural Crimes.	Other Offences against the Person.	Malicious injuries to Property.	Robbery with violence.	Other Offences against Property.	Miscellaneous Offences.	
Supreme and Circuit Courts—																
Judgment for the Crown		170	6	10	7			2		9	2	15	7	4		108
Judgment for the Prisoner		77	1	3	3					11	7	4	7	2	2	37
Cases fell through for want of prosecution		5	1		•,••		·					ı				3
Prisoner found insane	<b></b> .	2			•••	•••							<sub>.</sub>			2
		254	8	13	10			2		20	9	20	14	6	2	150
Courts of Quarter Sessions—										Atten	ptsat		•			
Judgment for the Crown		895		I				2		$\sim$	$\sim$	132		18	560	180
Judgment for the Prisoner	•••	444		5				2		8		82	ı	19	262	65
Cases fell through for want of prosecution	<b></b> .	256		2				2		3		26		4	156	63
Prisoner found insane	•••	4			•••						•••				4	
		1,599		8				6		13		240	ı	41	982	308
					,					Rape and attempts at						
Summary :—										atte						
Judgment for the Crown	•••	1,065	6	11	7	•••		4		τι	2	147	7	22	560	288
Judgment for the Prisoner	•••	521	1	8	3			2		19	7	86	8	21	264	102
Cases fell through for want of prosecution	•••	261	1	2	•••			2		3		27		4	156	66
Prisoner found insane		6		•••	•••										4	2
General Total		1,853	8	21	10			8		33	9	260	15	47	984	458

Note.—Where two or more prisoners have been committed for the same offence, they have been entered as separate cases.

N.B.—In the Supreme and Circuit Courts, 3 charged together, and 6 together, with Manslaughter, and 3 charged together with assault.

# OFFENCES, APPREHENSIONS, CONVICTIONS, &c.

No. 44.—RETURN showing the number of Offences, Apprehensions, Convictions, and Acquittals, in the Years 1876 to 1882 inclusive.

		1876.	1877.	1878.	1879.	1880.	1881.	1882.
		Number.	Number.	Number.	Numbe <sup>r.</sup>	Number.	Number.	Number.
The number of Offences reported to the Police		19,111	21,604	24,649	23,479	26,127	28,806	29,125
The number of persons apprehended by the Police, or su moned before the Magistrates	m-	45,105	47,739	53,325	53,870	57,784	66,600	65,936
(1. For Offences against the Person		3,931	4,567	5,014	4,885	5,151	5,239	5,350
The number of Summary Convictions 2. For Offences against Property		2,694	2,788	3,087	3,217	3,286	3,453	4,014
3. For other Offences		23,779	25,648	29,823	30,726	33,768	42,438	40,762
(1. For Offences against the Person	]	184	228	188	210	204	. 164	188
The number of Convictions in the Su-		430	448	<b>5</b> 55	651	772	669	589
perior Courts (3. For other Offences		208	153	216	229	172	225	288
The number of per. 1. In the Inferior Courts	٠	5,575	5,431	5,178	5,688	5,223	5,569	5,514
sons Acquitted 2. In the Superior Courts	•	377	369	549	418	404	400	. 521

	•	. sr	- "		-	Degre	ee of .	Educatio	on.	_	1				·	Ages	5.						Но	w disp	osed	of.				Bi	rth-pl	aces.				ns.
25-I	OFFENCES.	tal Apprehensions.	Sex.		Neither read nor write.	Road only	The date	Read and write.		Superior Education.	Under 15	years	15 to 20 years	06 04 06		30 to 40 years		40 to 50 years	50 to 60 years	·	Over 60 years	_ _	Discharged.	Summarily		Committed for Trial	TOL ALIMA	Other Australian	Colonies. England.	Ireland.		Possessions.	France. Germany.	China.	her Foreign ountries.	Additional cases in which proceeding taken by Summon
		Total	м.	F.   1	и.   Г.	М.	F.	м.   1	г.   м	t.   F.	M.	F. ]	м. ] F.	М.	F. ]	м. }	F.   M	[. ] F.	М.	F. ]	м.   F	.   м	·   F.	M.	F.	м.	F.	0E	Ä	Ire	Sec	34  £	:   B	S.	00	Ad
	Offences against the Person.																		Ì					,												
٠	Murder Attempt to Murder Manslaughter Shooting at, stabbing or wounding, with intent to do bodily harm Sodomy and bestiality, and assaults with intent to commit Rape. Assault with intent to commit rape Carnally abusing girls under the age of 10 years Attempt at. Carnally abusing girls between the ages of 10 and 12 years Indecent assault Assault with intent to ravish and abuse Bigamy	167 14 19 37 6 1 20 3 12	22 156 14 19 37 6		36 	1 1 1 1 1 2 1	5	19 111 13 17 25 4 ·1	2	2	4			1 10 1 52 5 10 19 2	2	3 3 10 2		1 3 5 28 2 3 1 1 2 4 2	14  1		1	4	1 3 7 1 3	10		16 30 5 1 3 14	7	11 · 47 3 8 21 3 1 · 7 · 2 · 8 8 · • 8	6 33 2	2 2	3 6 2 1 1	2	3 1	4 7	1 7 21 1 2 2 1	6 1
	Concealing the birth of infants Assaults—aggravated Assaults—common Assaulting, resisting, or obstructing police Attempt to commit suicide  Offences against Property with violence.	6 145 694 916 53	1 131 628 882 40	14 66 34	19 76 1	9 95		110 530 777 38	2 13 51 32 13	7 8 	5		7 46 51 .	3 2 45 4 282 2 384 1 10	 4 33 14	43 160 202 9	1 . 3 17 11 1	26 5 90 10 43 6 8 2	1 6	1 1 1	3 13 28 6		0	58 449 816 8	44 32	1 38 12 4 29		3 51 52 51 11 18	3 8 31 49 145 51 226 3 17	158 206	8 32 51		3 5 1 11 1		5 9 4 29 5 32 2 1	1 27 1430 67 7
	Robbery by persons armed  Assault and robbery and garrotting  Assault with intent to commit robbery  Burglary and attempts  Breaking into a dwelling and attempts with intent to steal  Breaking into a shop, warehouse, store, office, and attempts at, with intent to steal	82	18	6	1 7 9	1	1 1 	86 17 29	13 . 5 .	: ::	1	::	3	1 56 9 18 2 25	 1	5		3 1 1 1 6 4	1 1		2	1 1	6 4 9 3	2 4 11	2	46	1	8 12	3 14 3 4 4 10 3 15	3	1	:	1	1		  1
	Cattle-stealing Horse-stealing Sheep-stealing Feloniously killing or wounding cattle or horses Having possession of stolen animal, or any part thereof Having possession of stolen animal, or any part thereof Larceny—simple Larceny from a shop, dwelling, or other building Larceny from the person Larceny by a bailee or servant Embezzlement Fraud by agents, &c.	28 58	241 50 20 25 58 1294 552 236 50 77	3 171 1	5 42 21 6 4 58 2 71 1; 20 4 3	10 3  1 3 4 50 3 17 7 6	1 5	26 14 18 44 1080 1 458 210 44	1 40 03 63 5		  1 198 54	16 10 1	2 31 1 1 152 2 79 1 25 1 3 7	122 15 8 38 369 3 205 0 106 2 15 37	1	58 14 7 7 10 288 89 45 22 21	1 1  38 1 23 18	5 10 9 3 6 1 3 19 26 54 25 55 11 2 1	4 5 1 3  81 52 10 2	13 10 5 1	3 57 19 10 1	7 10 7 355 5 90 88 22 2	5 5 2 64 0 31 5 37 1 2	6 1 20 39 803 324 .43 16 15	3 91 57	162 40 15 3 139 138 108 13 41	16 6 30 2 24 1	8 .	2 2 2 2 2 2 2 2 2 2 2 2 2 2 2 2 2 2 2	4 8 261 107 45 7 15	2 1 64 43 13 7 4	1	1	1	5 1	9 8 5 7 5 49 165 11 5 4 11

No. 45 (continued).—RETURN showing the number of Persons of Both Sexes taken into Custody and Summarily Dealt with, &c.—continued.

<u></u>					·		-		<del></del>	_			1								1		<u></u>			,								<del></del>	
	ons.					ree of	Educat	ion.		<u> </u>		w			Ages.		va ·	tr		90	.	How	dispos	sed of	•	- _			Bir	rth-pl	aces.				ni Sgc Sino
Offences.	Total Apprehensions	Sex		Neither read nor write.	·	Read only.	Read and		Superior Education.	Under 15		- 15 to 20 year	20 to 30 years		- 30 to 40 years		40 to 50 year:	- 50 to 60 year		Over 60 years	Discharged		Summarily Convicted.		Committed for Trial.	New South Wales.	Other Australian Colonies.	England.	Ireland.	Scotland.	Possessions.	Germany.	China.	Other Foreign Countries.	lditional cases which proceedir
	12	М.	F.	М.   Б	.   M.	F.	м.	F.   1	1. F.	М.	F.   A	ſ. F.	M. ]	F.   1	M., F	. M.	F	М.	F.   A	ı.   F	М.	F.	М.	F. A	I. F.	Re	ŏ	E	1	<u> </u>	5학 분	: B	15	30	Y Y
Obtaining goods or money by false pretences Illegal disposal of and possession of goods Having house-breaking implements in possession Being unlawfully on premises Being in a public place with intent to steal Accessory to felony Arson, or attempts to commit, or setting fire to crops Careless use of fire Wilful or malicious damage to property Receiving stolen property Breach of Customs laws.	212 89 5 183 43 13 46 6 6 428 77 3	5 177 42 12 42 5 344	1 4 1 84	17	3 7 1 3	2 4 2 	174 71 56 42 10 34 3, 293 47 2	3 1 1 1 75 18	9			3	20 7 17 1 1 138 3 13	1 29	73 13 1 . 46 9 . 4 . 9 . 3 . 90 14	27 5 4 1	2 1 S .2 1 4 5 16	3 4 1 24 6	 1  2  6 7	7 1 5 2 6	60 21 2 1 70 7 8 17  2 63 18 3	1 2 11 5	33, 55, 2 102, 34, 2, 4, 5, 279, 34,	5 3 1 1 73 14	108 4 1 1 5 2 2 2 1 2 4	7 61 33 1 588 17 5 1 23 1 151 2 29 1	16 4 3 2 1 21 1	11 2 9 3 102 19	2 8 1 101 19	12 2 2 16 2  26 2			2 2 2 2 2 2 1 7 3 3 2	4 4 2 5	23 55  17 7 7 208 11 6
FORGERY AND OFFENCES AGAINST THE CURRENCY.  Forgery or uttering forged instruments Coining, uttering, having, or putting off counterfeit coin OFFENCES AGAINST GOOD ORDER.	117 17	1 1		2 3	- 1	1	101 13	- 1	6	1		9 5			27 .	.	8	1		4	9		21		80	6 44			_	8		3	2	5	
Furious or negligent driving or riding Drunkenness Drunkenness, habitual Drunkenness, with disorderly conduct Riotous or indecent behaviour Lunacy Using obscene, threatening, or abusive language Indecently exposing the person Being an idle and disorderly person Keeping a common brothel or disorderly house Breach of Sunday Observance laws Cruelty to animals Gambling Wife and child desertion Vagrancy, and persons taken charge of for protection Industrial Schools Act Deserting from lawful service Illegally pawning Other offences against Police Acts Transit By-laws	64 16422 100 4871 1108 881 4584 587 120 10 10 182 226 264 1890 197 435 12 473	13454 65 4055 948 7255 3578 542 9 181 226 255 1261 136 429 8	156 1006 45 83 10 1 1  9 629 61 6	80 376 55 8 	79 10 5 26 6 3	1 35 0 2 2 1 7 8 1 8 22 8 2	635	121 891 40 75 7 1 1  7 490 35. 5 4 45	1 18 4 12	1 8 5 1 6 5 74 129 21 14	1 2 1	4 159 39 115 38 20 6 155 73 1 5 1 5 1 5 1 1 1 1 1 1 1 1 1 1 1 1 1	1230 3 432 3 165 3 1051 2 97 1 2 84 84 1 73 1 11 3 195 5 141	233 1 57 40 309 10 19 .6  4 108	088 2 196 240 967 2 155 12 1	44 88 83 11 44 17 60 71 13 21 3 1 2 3 5 16 21 2	9 187 1 20 8 36 9 235 0 14 6 25  2 1 2 7 7 7 2 124 	456. 42 71 416 90 3  14 4 12 206  22	78 2 7 19 75 8 5 1	1 2	5 461 85 85 9 386 4 201 26 4 8  8	44 10 60 34 2 6 1  6 276 17	863 333	34 772 150 95 972 43 77 3 1 1 2 352 44	2	17 1231 450 1 190 1251 127 47 6 7 5 107 92 1 967 1 427 179 123 1	388 4 198 61 41 202 17 5 3  7 4 14 54 6 33	26 1134 227 253 1121 153 17 2 1 22 20 83 564 8 95	45 1540 214 262 1402 181 39 1 32 11 46 567 1 28 4	7 367 71 61 327 64 7  3 14 142 2 29	7 13 37 5	41 8 9 1 7 1 36 5 7 3	1 9 4 8 8 6 11 19 9 3 1 1 2 2 1 1 2 5 18 1 4	216 47 27 138 21 1  6 4 6 67 1 82	116 7 20 225 307 113 453 227
OFFENCES NOT INCLUDED IN THE PRECEDING.  Municipal By-laws Pawnbrokers Act . Abattoir Disobeying summons Tramway By-laws Breach Publicans Act Do. Merchant Shipping Act Personating an elector Dog-stealing	5  143 37 71 32 1 3 3	37 66 32 1		6 1 5 7	.	1	3 105 36 60 25 1	28  4 		2		8 6 3 2	39 15 29 16		21	:	0 6 5 2 2 1	6 1 5 2	1	3	1   83 6 10 4 1		28	11 . 2	1	53 14 14 6	2	1  34 14 22 4 	4 20 12	 3 3 2	1	:   ::	1 1 3	2 1 5 5	1180 1 1 1 1729

STATISTICS—188

	ns.		].		Deg	ree of	Educa	tion.	<u>.                                    </u>	_ _			 		ges.					-	Ho	w disp	osed o	of	_	•		Bir	th-pla	ces.				ij
Offences.	Total Apprehensions.	Sex		Neither read nor write.	F. M.	Fead only.	. Read and	<del> </del>	W. Superior		Under 15	";	 .W 20 to 30 years.	F. M.	.4 30 to 40 years.	W 40 to 50 ) ears.	-	.4 50 to 60 years.	. Over 60 years.	M.	Discharged.	. Summarily		Committed for Trial.	. I New South Wales.	Other Australian Colonies.	England.	Ireland.	Scotland. Other British	Possessions. France.	Germany.	China.	Other Foreign Countries.	Additional cases in
rjury mspiring to defraud rrendered by bail each Gaol Regulations susing to pay fare seconding from bail each of Dog Registration Act yof Master and Servants, of Master and Servants, of Gurpowder yof Impounding yof Crown Lands yof Crown Lands yof Crown Lands yof Diseases in Sheep yof Stock Protection yof Landlord and Tenants Act yof Bakers yof Landlord and Tenants Act yof Bakers yof Lotteries yof Lotteries yof Lotteries yof Notetries yof Notetries yof Notetries yof Notetries yof Notetries yof Notetries yof Notetries yof Notetries yof Palakers yof Lotteries yof Railway Act yof Railway Act yof Reictoral Act yof Railway Act yof Railway Act yof Railway Act yof Railway Act yof Travelling Stock Act awking goods without a license scaping from custody—prison breaking isinterring dead bodies yoney lawful commands bduction reach of Fisherics Act legal detention of property nlawfully discharging firearms respass on enclosed ands ight weights ureties of the Peace filliation attle straying in streets reach of Friendly Societies Act yof Gas Company yontempt of Court astardy atme Act yold-fields Regulations young lower with the young young plot ax	3	6 6 1 1 1 1 42 1 1 1 1 1 1 1 1 1 1 1 1 1 1	3 1	33			77 76 6 1 1 1 399 1 1 2 2 2 1 1 1 3 3 3 3 3 3 3 3 3 3 3 3 3 3 3		::			3 3 3 3 3 3 3 3 3 3 3 3 3 3 3 3 3 3 3	111		1	1					5 1	1 1 1 30 1 1 1 1 1 1 30 1 1 1 1 1 1 1 1		6 5		2 3 3	11	10	7 7	2	1 3	3	5	

#### APPREHENSIONS, &c .- continued.

No. 45 (continued).—RETURN showing the Religions of the persons apprehended by the New South Wales
Police in the year 1882.

	:	,		ear			· · · · · · · ·	<del></del>		,			
Offences.	Church of England.	Presbyterians.	Wesleyans.	Independents.	Baptists.	Other Protestants.	Roman Catholics.	VS.	Pagans.	Other Persuasions.	No Religion.	Religion unknown.	al.
	- - - - - - - - - - - - - - - - - - -	Pre	We	Ind	Baj	Į Ž	A B	Jews.	Pag	Per	No	E E	Total.
OFFENCES AGAINST THE PERSON.	,												
Murder	5	1					13				1		. 19
Attempt to murder	3 8	3		• •			4 12		2		<sub>1</sub>	::	10 24
Shooting at, stabbing or wounding, with intent to do bodily harm	1. 73	8	3			. 4	61		7	. 3	8		167
Sodomy and beastiality, and assaults with intent to commit	5	1		!	1		6	'	1		:		14
Rape	8 18	3 1				1	6 15			2	1	::	19 37
Carnally abusing girls under the age of 10 years	1		:: ::		•••		2		::		-::	::	6 1
Carnally abusing girls between the ages of 10 and 12 years	2 9	3	1			1			1				3
Assault with intent to ravish and abuse Bigamy	2 9	i				,	6		:				20
Concealing the birth of infants Assaults—aggravated	4 55	10		 	••	  5	2 56	 <sub>1</sub> ,	·· ··6	 <sub>2</sub>	7		12 6 145
Assaults—common Assaulting, resisting, or obstructing Police	290 374	42 60	13 13	1 2	 4 3	1 4	313 434	1 2	15 4	2 4	9 13		694 916
Attempt to commit suicide	32	2	ĭ			6	17		. 1				53
OFFENCES AGAINST PROPERTY WITH VIOLENCE.													
Robbery by persons armed Assault and robbery, and garrotting	5 46	$\frac{1}{6}$	1			1	1 57	,	:: ::	::			8 112
Assault with intent to commit robbery Burglary, and attempts	. 15	ı i	2		••	. î	9 14		:: ::	::	::	•••	18 29
Breaking into a dwelling, and attempts with intent to steal	47	2			••	,	32						82
Breaking into a shop, warehouse, store, office, and attempts at, with intent to steal	15						6				2		23
OFFENCES AGAINST PROPERTY WITHOUT VIOLENCE.											-		
Cattle-stealing	26	3			. 2		16						47
Sneep-stealing	103 16	17 7	3		1	8 1	. 108 22		3		3	· ::	242 51
Feloniously killing or wounding cattle or horses Having possession of stolen animal, or any	11		1		••	1	7	• ••					20
part thereof  Illegally using cattle or horses	13 25	3 2	,	••		"1	12 29					:: 1	28 58
Larceny—simple Larceny from a shop, dwelling, or other building	626 309	77 34	33 16	••	11 4	18 18	655 267	12 1	11 11	11 5	8 5		1,465 670
Larceny from the person  Larceny by bailee or servant	132 24	13 7	11				133 18	5 3		::	5 2	2	308 55
Embezzlement Fraud by agents, &c.	34	7	3				27			4		::	78 5
Obtaining goods or money by false pretences Illegal disposal of and possession of goods	115 45 2	18 2	3 2	••			55 35	2	$\frac{1}{2}$	1	3		212 89
Having housebreaking implements in possession Being unlawfully on premises	84 21	14 , 3	 1 1	••		3	75		2	::	2 3	1	183
Accessory to felony Arson, or attempts to commit, or setting fire to	3	ə, •••••	1			1	18 8	::		::	::		43 13
crops. Careless use of fire	23 4	1		1			20		}		]	2	46
Wilful or malicious damage to property  Receiving stolen property	177 30	27 4	9			8 2	186 35	 2 2	2	7 2	10	::	428 77
Breach of Customs laws	ĩ			::			î	"	1				77
				ļ			:			. [			
FORGERY AND OFFENCES AGAINST THE CURRENCY.	E0.	0					40					.	445
Forgery or uttering forged instruments Coining, uttering, having, or putting off coun- terfeit coin	58	9	2	1	••		40	4	••		3		117
	11	•••••	••		••	. 1	. 5	••	••	••	**		17
Offences against Good Order.													
Furious or negligent driving or riding	25	7	1				. 27.	2	. 1		1	ا ي.	64
Drunkenness	6,373 38	1,644 4	176 1 57	27	31	292	7,524 54	47	32	51	196	29	16,422
Riotous or indecent behaviour  Lunacy	1,789 451 347	371 72 82	26 17	10 18 3	18 5 1	86 15 14	2,412 498	16 1	14 4 8	40 3	49 7	9 8	4,871 1,108
Using obscene, threatening, or abusive language Indecently exposing the person	1,778 239	82 318 63	58 6	3 7 4	3 1	46 9	380 2,275 245	 3 4	19 1	2 15 2	22 45 12	5 17 1	881 4,584
Being an idle and disorderly person Keeping a common brothel or disorderly house	30 4	6	3	2	 	3	75 8		: ::		1		587 · 120 12
Breach of Sunday Observance laws	. 5 72	ii	. 4	1	::		3 83	1	· 2		, <sub>1</sub>	1	10 182
Gambling Wife and child desertion	72 134	4 19	3 4	1	 2	2	51 95	4	8 <u>1</u>	11 2	3	1	226 264
Vagrancy, and persons taken charge of for pro- tection	· 789	150	24	1	10	16	851	. 7	21	7	9	5	1,890
Industrial Schools Act Deserting from lawful service	84 201	7 37	3 9	4	6	2 47	94 118	1	 .1	7	3	3	197 435
Illegally pawning Other offences against Police Acts	6 197	34	1 5	· i	1		207	2	3	"1	14	2	12 473
Municipal By-laws Disobeying summons Beeach of Tramway By-laws	55 10	5	2	••		1	3 78		1	::	1	::	5 143
,, of Publicaus Act. ,, of Merchant Shipping Act	19 29 14	3 6 2	 1 1	::	 <sub>1</sub>	1 2	14 31 13		::	2			· 37
Personating an elector Dog-stealing	1 3		1	••		·· ··	13	::   ::	٠. بو	 	. 1	::	$\begin{array}{c} 32 \\ 1 \\ 3 \end{array}$
Total	15,687	3,238	529	88	108	647	17,988	127	262	191	459	93	39,417
									[		-		• • • •

#### APPREHENSIONS, &c.—continued.

No. 45 (continued).—Return showing the Religions of the persons apprehended by the New South Wales Police in the year 1882.

Offences.	Church of England.	Presbyterians.	Wesleyans.	Independents.	Baptists.	Other Protestants.	Rôman. Catholics.	Jews.	Pagans.	Other Persuasions.	No Religion.	Religion unknown.	Total.
Perjury Conspiring to defraud Surrendered by bail Breach of Gaol Regulations Refusing to pay fare Absconding from bail Breach of Masters and Servants Act Crown Lands Act Unwilling witnesses Postal Act Breach of Railway Act , of Electoral Act , of Travelling Stock Act Hawking goods without liense Escaping from custody—Prison breaking Disinterring dead bodies Disobeying lawful commands Abduction Contempt of Court Evading poll-tax Deserting from H. M. Service Absent without leave from ship Wilful disobedience on board ship Breach of Passenger Act	8 1 1 3 13 1 2 2 1 53 225	1 5 1 4 4 5 10 1				1	5 3 1 1 17 2 1 5 1 3 5 40 26 4	2					11 6 1 1 44 1 1 1 4 4 1 1 1 2 2 3 3 3 3 4 4 1 1 4 1 1 4 1 1 1 4 1 1 1 4 1 1 1 4 1 1 1 1 4 1
GENERAL TOTAL	15,829	3,265	529	88	110	668	18,105	140	266	201	464	93	39,758

# PART III.

# TRADE AND COMMERCE.

## CONTENTS.

Number of Return.		Page.
	-	•
46	Total Value in Sterling of the Imports and Exports of the Colony, from and to each	
	Country	72
47	General Imports—Quantities and Values	73
48	General Exports—Quantities and Values	104
49	*Decennal Return of the Quantities and Values of Articles Imported	142
50	*Decennal Return of the Quantities and Values of Articles Exported	151
51	Decennal Return of the Total Value of Imports into the Colony distinguishing the	
	Countries from whence Imported	167
<b>52</b>	Decennial Return of the Total Value of Exports from the Colony, distinguishing the	
<b>F</b> 0	Countries to which Exported	168
53	Decennial Return of the Total Value of Articles Exported, the produce or manufacture of	
.,	i ale Colony, we	169
<b>54</b>	Decennial Return of Live Stock Imported into the Colony, Seaward and Overland—Number	
	and value	169
55	Decennial Return of Live Stock Exported, Seaward and Overland—the Produce of the	:
50	Colony—Number and Value	170
56	Decennial Return of the Quantity and Value of Wool Exported, Seaward and Overland—the	
57	Produce of the Colony  Decennial Return of the Quantity and Value of Tallow Exported, Seaward and Overland—	170
97	Decennial Return of the Quantity and Value of Tallow Exported, Seaward and Overland—	
	the Produce of the Colony	170
58	Viceda Tamanda distinguishing G	
90	Vessels Inwards, distinguishing Steam from Sailing Vessels, and the Countries from whence	
59	arrived	171
60 ·	D-utt -1:1 / 1	173
61	", Ports at which entered	173
62	, Decenvial Return	173
02	Vessels Outwards, distinguishing Steam from Sailing Vessels, and the Countries to which departed	
63	nationality of	174
	Ports from which depend a	177
	,, Ports from which departed	177
64	. December Deciro	
64 65	Vessels Built and Positional Description with N 1 1	178
64 65 66	Vessels Built and Registered—Description; with Number and Tonnage	178
64 65 66 67	Vessels Built and Registered—Description; with Number and Tonnage	178 178
64 65 66	Vessels Built and Registered—Description; with Number and Tonnage	178

<sup>\*</sup> Exclusive of the Overland Trade from 1873 to 1876 inclusive.

### IMPORTS AND EXPORTS.

No. 46.—RETURN showing the Total Value in Sterling of the Imports and Exports of the Colony of of New South Wales, from and to each Country, in the Year 1882.

of New South Wales,			Exports thereto.		1	
• Countries.	Total Imports therefrom.	Produce and Manufactures of the Colony.	British, Foreign, and other Colonial Produce and Manufacture.	Total.	Excess of Imports.	Excess of Exports.
United Kingdom ,	£ 11,155,917	£ 6,262,916	£ 1,046,775	£, 7,309,691	£ 3,849,226	£
Victoria Seaward Overland	1,553,125 1,217,120	676,416 2,837,753	237,195 30,057	913,611 2,867,810	639,514	 1,650,690
Seaward	2,770,245	3,514,169	267,252	3,781,421		1,011,176
South Australia Overland	605,122 412,563	93,890 920,376	69,877	163,767 921,427	441,355	508,864
Queensland Seaward	1,017,685	407,782	70,928	1,085,194	60,666	67,509
Queensiand Overland	95,957	198,871	47,143	246,014		150,057
Tasmania Seaward	1,962,997	30,661	1,445,735	2,052,388	529,250	89,391
New Zealand ,, Western Australia ,,	737,204	292,870 3,587	161,983 2,393	454,853 5,980	282,351	5,980
Point de Galle ,,	1,606	149,813		178,114	1,606	•••••
Mauritius ,,	209,470 211,366	21,327	28,301 495	21,822	31,356 189,544	
Madras ,,		14,780	91	14,871	 70	14,871
Gibraltar ,, Calcutta ,,	574	190,846	159	191,005	574	191,005
Ceylon ,, Bassein ,,	12,186	3,919 1,658	479	4,398 1,667	7,788	1,667
Bombay ,,		136,822	52	136,874	******	136,874
Singapore ,,	29,886	2,288 11,413	11	2,299 11,525	18,361	<b>2,</b> 299
Tuticorin ,, Port Natal ,,	••••••	260 	3 16	263 <sub>.</sub> 16	••••••	263 16
Fiji Islands ,, Norfolk Island ,,	57,424 59	27,519	143,139 65	170,658 65	*******	113,234 6
British Columbia ,, ,,	67,781	125	189	314	67,467 9	
Cape Town ,,		5				5
Burmah (Rangoon) ,,	72,739 144,500	965	26	991	72,739	********
Total Seaward	13,755 6,198,839	2,006,946	2,098,199	4,165,145	2,033,694	
Total British Colonies	7,925,640	3,957,000 6,023,946	2,176,450	$-\frac{4,035,251}{8,200,396}$		2,309,611 275,917
	112 7:119		, , -, +3, -			-/359+/
France	98,176	9,720	24	9,744	88,432	
Germany	180,951 39,951	•••••		•••••	180,951 39,951	
Norway	20,323	630,249	42,047	·······	20,323	. ,
United States Portland	886,171	3,712	13	676,598	209,573	
China	358,783	26,637	577 2,321	28,958	329,825	
Java	227,818 273,370	23,061 56,202	984 172,078	24,045 228,280	203,773 45,090	
South Sea Islands	49,185	10,786 64,173	42,932 19,549	53,718 83,722		4,533 8 <b>3</b> ,349
Siam	150	12 8,221	274	8,495	••••••	8,345
Petropaulovski	29,004		10	10		10
Chili	•••••	17,379	130	17,509	29,004	17,509
Venice	24,754	11,447 837	256 1,013	11,703	13,051	1,850
Antwerp	••••••	918 21,626	33	918 21,659		918 21,659
Mexico	11,710	862	4	866	11,710	'866 
Rotterdam		20,757	141	20,898	15	20,898
Brindisi			10	10		10
New Guinea		647	5 454	652 679	•••••	652 679
Guam	••••••	2,580 2,195	12 100	2,592 2,295	••••••	2,592 2,295
Hamburg	2,200,734	9,351 921,597	285,277	11,661	993,860	11,661
Total Seaward	19,555,490	9,251,459	3,430,251	12,681,710	6,873,780	
GENERAL TOTAL	1,725,640	3,957,000	78,251 3,508,502	4,035,251	4,564,169	2,309,611
	21,201,130	-3,200,439	3,500,502	. 10,710,901	4,504,109	

#### IMPORTS.

No. 47.—GENERAL IMPORTS into the Colony, in the Year 1882.

		Countries	Importation	s.	The desired line	Dı	ıty.
	Articles.	whence Imported.	Quantities.	Value.	Entered for Home Consumption.	Gross Amount received.	Rate, and when imposed
. ,		Great Britain		£	•	£ s. d.	34 Vic. No. 21
Acid	ls {	Victoria South Australia Queensland	1,505 cases 620 ,, 189 ,, 2 ,,	13,441 1,530 437 7			
			2,316 cases	15,415	-		Free.
ot	ated Waters and ther Summer { everages.	Great Britain Victoria South Australia Queensland New Zealand Fiji South Sea Islands New Caledonia	9,092 pkgs. 6,632 ,, 985 ,, 87 ,, 5 ,, 1 ,, 10 ,,	9,438 2,665 1,007 84 8 1 40 40			
	Ĺ	France Germany	83 ,,	130			
		Chant Puitain	16,907 pkgs.	13,433	-	······································	Free.
Agri m	icultural Imple-	Great Britain Victoria Queensland South Australia New Zealand United States	2,888 pkgs. 2,442 " 23 " 301 " 105 " 1,941 "	35,170 24,581 161 4,955 853 7,557			
,			7,700 pkgs.	73,277	-	•	Free.
Anc	hors {	Great Britain Victoria Queensland South Sea Islands	980 No. 7 " 11 " 2 "	1,248 37 10 4			
	, ,		1,000 No.	1,299	-	•·····································	Free.
		Great Britain Victoria South Australia Queensland Tasmania New Zooland	6,126 pkgs. 8,666 ,, 344 ,, 386 ,,	247,135 92,177 7,493 2,406 342		·	-
App	arel, Wearing $\langle$	New Zealand Hong Kong Singapore Fiji United States	271 ,, 43 ,, 3 ,, 14 ,, 36 ,,	2,313 968 200 104 489			
-		South Sea Islands China New Caledonia India France	I ,, 2I ,, 23 ,, 2 ,, I ,,	152 15 15		·	
		Germany Belgium	89 ,, 4 ,, 16,074 pkgs.	3,017 60	-	-	Free.
		Great Britain Victoria South Australia	700 cases	23,164 3,690 282			
`	Guns {	Queensland Tasmania Fiji United States	27 ,, 13 ,, 1 ,, 1 ,, 40 ,,	129 80 2 960	-		
mition.		South Sea Islands New Caledonia Germany Belgium	10 ,, 2 ,, 50 ,,	64 23 646 223			-
Ammı			1,084 cases	29,263	-	***************************************	Free.
Arms and Ammunition.	. Gun caps	Great Britain Victoria South Australia United States Germany	140 cases 12 ,, 17 ,, 4 ,,	3,750 268 58 23			
	l l	Belgium	238 ,, I ,, 412 cases	2,408 6 6,513			Free.

### STATISTICS—1882.

	÷	G	Importations	ş.		Du	ty.
	Articles.	Countries whence Imported.	Quantities.	Value.	Entered for Home Consumption.	Gross Amount received.	Rate, and when imposed.
	,		·	£	-	£ s. d.	34 Vic. No. 21.
-contd.	$\left\{ \begin{array}{c} { m Cartridges}   \left\{ $	Great Britain Victoria South Australia Queensland United States Germany	640 cases 82 ,, 52 ,, 2 ,, 9 ,, 62 ,,	7,267 381 243 5 86 672			
Arms and Ammunition—contd.	Shot {	Great Britain Victoria South Australia Queensland South Sea Islands	847 cases  8,630 cwt.  433 " 130 " 3 " 3 "	9,643 889 227 13	······································		Free.
	Swords	Victoria Queensland South Australia Germany	9,199 cwt.  I case I ,, I ,, I ,,	10,776 4 5 1	9,156 cwt.	2,289 o `o	5s. per cwt. 17 Mar., 1871.
Aŗrc	owroot {	Great Britain Victoria South Australia Queensland Fiji Hong Kong China South Sca Islands	4 cases  22 cwt.  53 " 13 " 1,912 "  57 " 41 " 76 "	24 48 104 43 3,641 5 74 41 284			Free.
Bage	s and Sacks {	Great Britain Victoria South Australia Queensland New Zcaland India Honolulu	2,176 cwt.  21,637½ doz. 37,220 " 1,285¼ " 147 " 3 " 59,464 " 208 "	4,240 10,020 17,241 662 85 1 26,224 62	,,,,,,,,,,,,,,,,,,,,,,,,,,,,,,,,,,,,,,,		Free.
Bag	s, Gunny {	Great Britain Victoria South Australia	4 ",  119,968\frac{3}{4} doz.  992\frac{1}{2} doz.  2,600 ", 8\frac{1}{4} ",	54,297 346 778 3	85,540 doz.	4,277 0 0	18. per doz. 17 Mar., 1871.
	(	Queensland India Victoria	17 ,, 10,919 ,, 14,536\frac{3}{4} doz.	2,605 3,736 5,897	4,720 doz.	118 0 0	6d. per dozen. 17 Mar., 1871.
Barl	k {	South Australia Queensland Tasmania Fiji New Caledonia	30 ,, 3,374 ,, 14 ,, 1 ,,	20 350 28,876 25 12			Free
	kets and Basket- are	Great Britain	4,157 <sup>1</sup> / <sub>4</sub> tons  307 pkgs. 506 ,, 73 ,, 1 ,, 1,328 ,, 20,095 ,, 4,865 ,, 190 ,,	2,516 968 175 1 536 1,783 2,063			Free.
Bec	$_{ m he-dc-mer}$ $\left\{  ight.$	New Zealand Fiji South Sea Islands New Caledonia	27,375 pkgs.  13/4 tons 71/2 54 13	99 500 2,604 783			Free.
	• .		76 tons	3,977	-		Free.

IMPORTS—continued.

	Countries		S.	Entered for	Du	ty.
Articles.	whence Imported.	Quantities.	Value.	Entered for Home Consumption.	Gross Amount received.	Rate, and when imposed
Beer in Bottle {	Great Britain Victoria South Australia Queensland Tasmania New Zealand United States New Caledonia Germany Belgium	3,207 ", 790 ", 893 ", 4,434 " 197 ", 24,297 ",	£ 169,064 18,853 126 562 183 253 1,023 43 5,293		£ s. d.	34 Vic. No. 21.
		926,075 gallons	195,440	842,286 gallons	31,606 o o	9d. per gallon.
Beer in Wood $\dots$	Great Britain Victoria South Australia Queensland Tasmania New Zealand New Caledonia Germany	26,045 " 520 " 703 " 36 ", 54 "	38,110 3,642 2,262 65 100 7 7		•	9 Mar., 1871.
	•	397,275 gallons	44,508	398,720 ,,	9,968 0 0	6d. per gallon. 9 Mar., 1871.
Biscuits {	Great Britain Victoria South Australia Queensland New Zealand United States Germany	399,995 " 19,955 " 1,605 " 2,604 " 28 ",	336 10,576 602 48 68 1			
·	-	431,972 lbs.	11,644	438,000 lbs.	1,825 0 0	ıd. per lb. 17 Mar., 1871.
Blacking $\ldots$	Great Britain Victoria South Australia Tasmania New Zealand Hong Kong United States Germany	767 " 20 " 19 " 10 " 61 " 1,125 "	7,554 1,264 29 40 11 250 3,280 399		:	· · · · · · · · · · · · · · · · · · ·
. :	•	4,573 pkgs.	12,827	••••••	••••••	Free.
Blue {	Great Britain Victoria South Australia Queensland Germany	4,789 ,,	9,777 1,212 - 180 8		·· .	
	Great Britain Victoria	E .	11,180	403,680 lbs.	1,682 0 0	1d. per lb. 17 Mar., 1871.
Boats {	South Australia Queensland New Zealand	9 "	326 140 55 . 37			
	Winter-in	47 No.	2,083			Free.
Building {	Victoria Queensland	116,375 No. 2,000 ,,	224 8			
Bricks	Great Britain	118,375 ,, 669,034 No.	232			Free.
Fire {	Victoria South Australia Queensland Tasmania	3,212 ,, 5,200 ,, 100 ,,	3,526 17 55 2 19		·	·• ·
•		685,546 No.	3,619			Free.
Brushware {	Great Britain Victoria South Australia Queensland Hong Kong China United States New Caledonia Germany	876 ,, 151 ,, 1 ,, 29 ,, 14 ,, 817 ,, 1 ,,	23,287 2,844 526 28 223 111 8,591 1			
,	Germany	24 ,, 2,993 pkgs.	, 530 36,141	ļ		Free.

						1
	Countries -	Importations		Entered for	. Du	ity.
Articles.	whence Imported.	Quantities.	Value.	Home Consumption.	Gross Amount received.	Rate, and when imposed.
			£	•	£ s. d.	34 Vic. No. 21.
	Great Britain Victoria	167 cwt.	1,161			51
	South Australia	6,777 ,, 310 ,,	41,921 2,323			
Butter	Queensland Tasmania	209 ,, 870 ,,	1,128 5,610			
	New Zealand Fiji	6,348 ,,	37,743 95			
,	New Caledonia United States	60 "	391		,	
C	- Sitteed States	10 ,, 14,768 cwt.	50			Free.
	Great Britain	2,750,250 lbs.	90,422 71,057	-	)	
	Victoria	156,981 ,,	4,583			
	South Australia Queensland	49,343 » 6,889 »	1,708 302			
Candles	Fiji Hong Kong	43 " . 913 "	2 74			
	China United States	187 .,	13			
. (	Germany	59,500 ,,	2,057	-		
		3,024,256 lbs.	79,806	2,796,720 lbs.	11,653 0 0	id. per lb. 17 Mar., 1871.
	Great Britain	58 No.	5,987			17 11.
	Victoria South Australia	87 ,, 17 ,,	3,324 805			
Carriages	Queensland Tasmania	7 "	3 <sup>2</sup> 7 20			
.	New Zealand United States	3 " 33° "	275 · 14,601		•	
		503 No.	25,339		***************************************	Free.
· ·	Great Britain	28 pkgs.	779	-		
Carriage-makers'	Victoria South Australia	2,316 ,,	2,638		,	
Materials.	Queensland United States	0 ,, 10 ,, 2,414 ,,	24 45 15,346			
: [		4,774 pkgs.	18,832			Free.
^	Great Britain	41 No.	450		,	
	Victoria	117 ,,	2,602	]		
Carts and Waggons	Queensland	6 ,,	505			
-	New Zealand Tasmania	2 ,, 2 ,,	75 - 80			
	South Sea Islands United States	10 " 87 "	35 2,970			
		285 No.	6,835	• • • • • • • • • • • • • • • • • • • •		Free.
٠ ،	Great Britain	136,010 barrels	105,181	1		
İ	Victoria South Australia	4,785 ,, 666 ,,	5,201 549			·
Coment	Queensland	8 "	8			*
Cement }	New Caledonia Norway	74 » 3,060 »,	73 3,000		·	
	France Germany	760 ,, 10,771 ,,	600 9,769			
	Belgium	10 ,,	8		-	
	Gt P. Valia	156,144 barrels	124,389	157,920 barrels	15,792 0 0	2s. per barrel. 17 Mar., 1871.
Chain Cables {	Great Britain Victoria	238 tons 8 ,,	3,553 173	, ,		
	. [	246 tons	3,726			Free.
r	Great Britain	51,004 lbs. 62,139 ,,	2,528 2,432		·	
	South Australia	13,472 ,,	68o			
Cheese	Queensland Tasmania	548 ,, 17,729 ,,	32 634			
	New Zealand United States	180,419 ,, 4,966 ,,	5,848 180			
	Germany	1,667 ,,	94			
		331,944 lbs.	12,428	287,520 lbs.	2,396 0 0	2d. per lb. 17 Mar., 1871.
	1	·	l .	<u> </u>	l	l

## STATISTICS—1882.

		Importations			. Du	ty.
Articles.	Countries whence Imported.	Quantities.	Value.	Entered for Home Consumption.	Gross Amount received.	Rate, and when imposed.
Chicory {	Great Britain Victoria New Zealand Germany	145,352 lbs. 1,010 ,, 5,980 ,, 16,589 ,,	£ 1,766 18 87 226		£ s. d.	34 Vic. No. 21.
	T.	168,931 lbs.	2,097	279,280 lbs.	3,491 0 0	3d. per lb. 9 March, 1871.
Chinese Goods {	Victoria South Australia	300 pkgs. 16 " 316 pkgs.	439 52 491			Free.
Chocolate and Cocoa	Great Britain Victoria South Australia Queensland Java Belgium Germany	338,406 lbs. 25,695 ,, 8,608 ,, 222 ,, 60 ,, 1,150 ,, 1,289 ,,	19,365 1,604 557 22 3 110 71			
		375,430 lbs.	21,732	365,440 lbs.	4,568 o o	3d. per lb.
Chromite Ore	New Caledonia	3,466 tons	17,490			17 Mar., 1871. Free.
Cobalt Ore	New Caledonia	326 tons	4,611	-		Free.
Cccoa nuts {	Victoria Queensland New Zealand Fiji India South Sea Islands New Caledonia	144 No. 350 ,, 11,700 ,, 449,594 ,, 600 ,, 9,500 ,, 19,035 ,,	3 2 67 2,058 10 60 43			
		490,923 No.	2,243	-		Free.
Coffee	Great Britain Victoria South Australia Queensland Tasmania Fiji Hong Kong Singapore Ceylon Aden United States South Sea Islands New Caledonia Java	Tons cwt. qrs. lbs.  24 0 3 7 68 14 1 14 15 11 2 16 88 9 2 23 0 0 0 21 5 7 3 11 12 15 1 9 1 13 3 4 82 4 2 24 0 14 1 4 0 10 0 0 12 4 0 6 2 0 3 24 0 4 2 12 0 1 0 14	2,177 7,409 2,028 8,817 1 573 669 53 7,191 70 40 773 216 24 6			
		314 13 1 21	30,047	588,720 lbs.	7,359 0 0	3d. per lb. 9 Mar., 1871.
Gold	Victoria South Australia Queensland New Zealand	25 boxes 8 ,, 2 ,, 6 ,,	109,800 3,750 302 35,000			
,		41 boxes	148,852	-	•••••	Free.
Coin Silver	Great Britain Victoria South Australia Queensland New Caledonia	50 ,,	44,000 1,700 660 2,499 14,168	. ,		
	Great Britain Queensland	200 boxes	63,027 2,000 I	-	•••••••	Free.
Confectionery $\left\{  ight.$	Great Britain Victoria South Australia Queensland New Caledonia	1,337 ,,	2,001 8,080 6,900 1,306 89 24	-		Free.
Copper, Refined	Queensland	1 ton	. 72	429,280 lbs.	2,683 0 0	1½d. per lb. 17 March, 1871. Free.

	Countries	Importation	ns.	Enternal C	Du	nty.
-Articles.	whence Imported.	Quantities.	Value.	Entered for Home Consumption.	Gross Amount received.	Rate, and when imposed.
Copper Ore	Queensland South Australia New Zealand New Caledonia	3 tons 23,215 ,, 48 ,, 3,341 ,,	£ 80 162,895 214 31,740		£ s. d.	34 Vic. No. 21.
Copra {	Fiji South Sea Islands New Caledonia	26,607 tons 50 tons 2,244 ,, 1,630 ,,	687 27,222 19,822	•••••	•••••••••••••••••••••••••••••••••••••••	Free.
	Great Britain Victoria South Australia	3,924 tons  10,041 <sup>3</sup> / <sub>4</sub> cwt.  4,077 ,, 582 <sup>1</sup> / <sub>4</sub> ,,	47,73 <sup>1</sup> 35,5 <sup>8</sup> 2 13,4 <sup>1</sup> 7 2,155			Free.
Cordage and Rope	Queensland  New Zealand  Tasmania  Hong Kong  Point de Galle  India  South Sea Islands  United States	29½ ,, 309 ,, 2 ,, 1 ,, 600 ,, 422 ,, 20 ,,	65 529 4 2 1,060 727 54			
	New Caledonia Germany	12½ ,, 21 ,, 28¼ ,, 16,146 cwt.	53,787	9,260 cwt.	927 O O	2s. per cwt. 17 Mar., 1871.
Corks and Bungs }	Victoria South Australia	268 ,, 35 ,, 1,995 bales	2,564 444 20,123	••••••		Free.
Cotton (Raw) {	Victoria Queensland Fiji New Zealand South Sea Islands New Caledonia	29 bales 31 ,, 403 ,, 102 ,, 752 ,, 1 ,,	58 410 6 732 1,000 8,789	. •		
	Great Britain	1,318 bales	16,990	•••••	**********	Free.
Cutlery {	Victoria Victoria South Australia Queensland New Zealand Hong Kong United States Germany	1,062 cases 78	55,121 864 726 128 17 24 3 427 293			
	G	1,242 cases	57,603			Free.
Dates {	Great Britain Victoria South Australia Queensland Hong Kong Singapore China	143,153 lbs. 7,727 " 536 " 284 " 22,464 ", 111,257 " 5,608 ",	1,718 153 14 11 423 1,519		•	
		291,029 lbs.	4,015	247,680 lbs.	1,032 0 0	ıd. per lb. 17 Mar., 1871.
Doors {	Great Britain Victoria South Australia Queensland New Zealand United States	1 No. 1,681 ,, 169 ,, 3 ,, 6,943 ,, 39,453 ,,	5 1,404 199 12 4,835 22,942			,,,
	Great Britain Victoria South Australia Queensland Tasmania	48,250 No.  85,418 pkgs. 15,097 " 1,248 ", 377 " 62 ",	29,397 3,638,182 348,606 41,876 11,531 1,596	47,840 No.	2,392 0 0	1s. each. 17 Mar., 1871.
Drapery	New Zealand Fiji Hong Kong  Carried forward	109 ,, 12 ,, 381 ,,	5,596 160 12,086 4,059,633			

_	Countries	mportation	18.	Tendama d San	Г	uty.
Articles.	Countries whence Imported.	Quantities.	Value.	Entered for Home Consumption.	Gross Amount received.	Rate, and when imposed.
Drapery—contd.	Brought forward China United States South Sea Islands	102,704 pkgs. 87 ,, 240 ,,	£ 4,059,633 1,772 4,463 723		£ s. d.	34 Vic. No. 21.
	New Caledonia France Belgium Germany	32 ,, 4 ,, 121 ,, 283 ,, 103,493 pkgs.	713 320 5,652 13,896 4,087,172	•	·	Free.
	Great Britain Victoria South Australia Queensland Tasmania	28,059 pkgs. 4,923 ,, 681 ,, 284 ,,	147,577 24,310 5,035 1,096	-		1100
Drugs & Medicines	New Zealand            Fiji            Hong Kong            China            United States	105 ,, 114 ,, 8 ,, 408 ,, 142 ,, 2,662 ,,	254 447 64 1,829 676 14,082			
,	South Sea Islands New Caledonia Belgium Germany	7 ,,, 26 ,, 1,406 ,, 215 ,,	25 42 2,368 2,640			Free.
Earthenware and {	Great Britain Victoria South Australia Queensland Tasmania New Zealand	15,646 pkgs. 3,714 ,, 480 ,, 19 ,, 367 ,, 42 ,,	119,387 9,051 1,453 128 25 475			-
China.	Hong Kong China United States New Caledonia Germany	171 ,, 101 ,, 8 ,, 1 ,, 45 ,,	658 560 111 1 639			Free.
Felt {	Great Britain Victoria South Australia Germany	774 bales 89 ,, 7 ,, 600 ,,	1,802 264 42 245			•
Fibre {	Great Britain Victoria New Zealand Fiji New Caledonia	1,470 bales  49 bales  139 ,,  50 ,,  3,411 ,,  970 ,;	2,353 264 87 166 2,356 940		•••••	Free.
	Mauritius	4,621 bales	3,823			Free.
Fireworks {	Great Britain Hong Kong China	107 pkgs. 2,331 ,, 460 ,, 2,898 pkgs.	884 3,958 7°5 5,547			Free.
	Great Britain Victoria South Australia Queensland Tasmania	2,189,360 lbs. 186,044 ,, 104,145 ,, 14,136 ,, 3,690 ,,	76,246 7,069 3,869 385 80			
Fish—Dried, Salt, and Preserved.	New Zealand British Columbia India Hong Kong United States South Sea Islands New Caledonia	4,280 ,, 1,551 ,, 40 ,, 54,671 ,, 22,792 ,, 2,315,715 ,, 146 ,, 100 ,,	138 48 6 2,656 1,253 63,535 6			1
	France Germany	19,976 ,, 5,050 ,, 4,921,696 lbs.	1,692 170 157,159	4,446,000 lbs.	18,525 0 0	ıd. per, lb. 17 Mar., 1871.

			Importations	ı.		Di	it <b>y.</b>
Ar ı	ticles.	Countries whence Imported.	Quantities.	Value.	Entered for Home Consumption.	Gross Amount received.	Rate, and when imposed
Flax and	Hemp {	Great Britain Victoria Hong Kong New Caledonia Manila	39 bales 870 ,, 250 ,, 311 ,, 4,500 ,,	£ 569 4,526 460 260 24,406		£ s. d.	34 Vic. No. 21
		•	5,970 bales	30,221	••••••	**************	Free.
Floor-clot	th and Oil-	Great Britain Victoria South Australia United States China	1,266 pkgs. 163 ,, 17 ,, 23 ,, 23 ,,	19,660 1,271 128 230 304	·		
:			1,492 pkgs.	21,593	******		Free.
Flour		Great Britain Victoria South Australia Queensland Tasmania New Zealand United States South Sea Islands	10 tons 14,443 ,, 24,412 ,, 151 ,, 253 ,, 7,500 ,, 2,215 ,,	142 194,823 321,127 2,187 3,155 92,401 29,684 32			
			48,986 tons	643,551	,	•••••	Free.
i. -	Bottled	Great Britain Victoria South Australia Queensland United States	8,524 doz. 393 " 941 ", 7 " 34 "	3,998 257 677. 5			
			9,899 doz.	4,965	8,500 doz.	850 o <b>o</b>	2s. per doz. qts.
Fruit <	Dried	Great Britain Victoria South Australia Queensland Fiji Gibraltar Hong Kong China United States Ceylon South Sea Islands France	Tons. cwt. qrs. lbs.  2,039 0 1 27 360 1 3 24 112 13 2 19 13 12 2 25 0 0 1 14 1 3 0 12 0 6 2 8 0 11 0 6 281 9 3 13 2 12 0 6 0 0 0 24 2 2 3 12	81,120 15,030 6,467 945 2 79 22 54 12,017 111 1			17 Mar., 1871.
		,	2,813 14 3 22	116,187	6,182,640 lbs.	51,522 0 0	2d. per lb.
	Green {	Victoria South Australia Queensland Tasmania New Zealand Fiji United States South Sea Islands New Caledonia	21,898 pkgs.  1,157 " 6,038 ",  101,830 " 370 " 77,928 " 7,171 " 10 " 8,782 "	9,569 661 4,460 52,806 213 14,540 4,258 6 2,254			17 Mar., 1871.
-			225,184 pkgs.	88,767			Free.
Fungus	{	New Zealand Fiji Hong Kong China South Sea Islands New Caledonia	1,723 bales 3 " 47 " 7 " 499 " 516 ",	8,659 5 164 31 709 1,546			
•		,	2,795 bales	11,114	, , , , , , , , , , , , , , , , , , , ,	••••	Free.
Furnitur	e {	Great Britain Victoria South Australia Queensland Tasmania New Zealand Hong Kong China United States New Caledonia Belgium Gramany	8,232 pkgs. 4,743 " 4,232 " 274 " 21 " 44 " 582 " 47 " 13,897 " 64 "	147,644 22,912 3,279 743 48 436 612 133 26,341 41 835			
 	C	Germany	2,151 ,,	21,446			Free.
	• ,	•, ,	34,290 pkgs.	224,470	******************	<u> </u>	Free.

·	Importa		s.		Du	ity.
Articles.	Countries whence Imported.	Quantities.	, Value.	Entered for Home Consumption.	Gross Amount received.	Rate, and when imposed
Fuze {	Great Britain Victoria South Australia Germany	859 casks 14 ,, 5 ,, 11 ,,	£ 8,279 64 37 81		£ s. d.	34 Vic. No. 21.
Gas-fittings }	Great Britain Victoria United States	889 casks 1,485 pkgs.	20,856 533		* *************************************	Free.
	United States	1,527 pkgs.	27,416		4*****	Free.
Ginger (Dried)	Great Britain Victoria South Australia Queensland Hong Kong China	139,830 lbs. 28,895, ,, 5,928 ,, 756 ,, 2,750 ,, 72 ,,	3,339 854 278 36 85 2	i		
٠	,	178,231 lbs.	4,594	298,800 lbs.	1,245 0 0	1d. per lb. 17 Mar., 1871.
Looking	Great Britain Victoria South Australia Queensland New Caledonia Belgium	575 cases 41 ,, 8 ,, 1 ,, 1 ,,	10,376 297 14 7 5			•
, ,		627 cases	10,719	•••••		Frce.
$\left\{ \begin{array}{ccc} & & & \\ & & & \\ & & & \\ & & & \\ & & & \\ & & & \\ & & & \\ & & & \\ & & & \\ & & & \\ & & & \\ & & & \\ & & & \\ & & & \\ & & & \\ \end{array} \right\}$	Great Britain Victoria Germany Belgium	544 cases 23 ,, 26 ,, 38 ,,	16,041 719 980 1,515			
		631 cases	19,255		••••••	Free.
Window	Great Britain Victoria South Australia New Zealand Belgium Germany	17,997 boxes 375 " 100 " 3 " 6,133 " 18 "	28,642 1,146 157 160 5,191 125			
	,	24,626 boxes	35,421	••••••••		Free.
Glassware	Great Britain Victoria  South Australia Queensland  New Zealand  Hong Kong  United States  New Caledonia Germany  Belgium	15,975 pkgs.  1,565	63,633 6,505 1,619 172 5 48 54 3.398 1,044			
	_	19,426 pkgs.	77,294		••••••	Free.
Glue {	Great Britain Victoria South Australia United States	226 pkgs. 29 ,, 4 ,, 9 ,,	1,347 195 14 84		<b>'•</b>	
Gold {	Victoria Queensland New Zealand Hong Kong	268 pkgs.  17 ozs.  216,046 ,,  37,781 ,,  140 ,,	1,640 56 829,770 148,586 490		······································	Free.
Gold-leaf {	Great Britain Victoria United States Germany	253,984 ozs. 41 cases 3 ,, 1 ,,	978,902 2,436 . 90 8			Free.
		46 cases.	2,734		•••••	Free.

## STATISTICS—1882.

			Importation	S.		Di	ıty.
	Articles.	Countries whence Imported.	Quantities.	Value.	Entered for Home Consumption.	Gross Amount received.	Rate, and when imposed.
		Victoria South Australia Queensland Tasmania New Zealand	14,771 bushels 1,251 ,, 4 ,, 12,981 ,, 20,191 ,,	£ 3,393 318 1 2,785 4,115		£ s. d.	34 Vic. No. 21.
			49,198 bushels	10,612	••••••	***********	Free.
	Beans {	Victoria New Zcaland Tasmania New Caledonia	1,429 bushels 1,519 ,, 958 ,,	369 352 247 2		*	
			3,914 bushels	970	***************************************	************	Free.
	Bran {	Victoria South Australia Queensland Tasmania New Zealand United States	87,707 ,, 22,177 ,, 3,005 ,, 38,676 ,, 311,262 ,, 61,999 ,,	6,312 1,197 193 2,870 22,253 4,580			
			524,826 bushels	37,405	***************************************	••••••	Free.
	Maize	Victoria South Australia Queensland New Zealand Fiji United States New Caledonia	823 bushels 199 ,, 4,962 ,, 3,869 ,, 200 ,, 1,019 ,, 30,021 ,,	218 64 1;774 876 38 280 7,444			
			41,093 bushels	10,694	***************************************	•••••	Free.
Grain and Pulse	Oats {	Victoria South Australia Queensland Tasmania New Zealand	162,312 bushels 17,162 ,, 150 ,, 176,253 ,, 498,106 ,,	29,848 3,311 40 31,139 86,568			
2 111100			853,983 bushels	150,906		,	Free.
	Pease (Split and Dried)	Great Britain Victoria South Australia Tasmania New Zealand	810 kegs 50 ,, 166 ,, 470 ,, 31 ,,	786 115 295 329 31			
	l 	Great Britain	717 kegs	1,556		••••••	Free.
	Pearl Barley	Victoria South Australia New Zealand New Caledonia	538 ;; 58 ;; 56 ;; 10 ;;	747 544 88 66 8		,	
		Victoria	1,379 kegs	1,453		***************************************	Free.
	Pollard	South Australia Queensland Tasmania New Zealand	21,064 bushels 8,632 ,, 180 ,, 3,843 ,, 35,561 ,,	1,341 633 11 285 2,428			,
		Victoria	69,280 bushels 780 bushels	4,698	••••••	••••••	Free.
	Sharps	Tasmania New Zealand	4,170 ,, 20,032 ,,	52 412 1,397			
		Vietovie	24,982 bushels	1,861	•••••		Free.
	Wheat	Victoria South Australia Tasmania New Zealand United States	96,695 bushels 203,313 ,, 70,689 ,, 136,125 ,, 191,696 ,,	23,680 62,117 20,666 31,723 54,337		<u>.</u>	
	ار	Great Britsin	698,518 bushels	192,523		•	Free.
Grease	·	Great Britain Victoria South Australia United States	101½ tons 12 ,, 34 ,, 1024 ,,	1,772 343 21 1,811			
	,		216½ tons	3,947			Free.

		Importations			Du	ty.
Articles.	Countries whence Imported.	Quantities.	Value.	Entered for Home Consumption.	Gross Amount received.	Rate, and when imposed.
<b>G</b> rindery {	Great Britain Victoria South Australia Queensland Tasmania New Zealand United States France	1,813 pkgs. 346 ,, 8 ,, 5 ,, 1 ,, 765 ,, 6 ,, 2,946 pkgs.	£ 31,396 2,817 36 22 22 70 1,802 98 36,263		£ s. d.	34 Vic. No. 21.
Guano {	Great Britain Victoria New Caledonia	110 tons 4 <sup>1</sup> / <sub>4</sub> ,, 10 <sup>1</sup> / <sub>2</sub> ,,	1,600 38 55	. ~		Free.
Gum {	Great Britian Victoria Queensland New Zealand Singapore India New Caledonia	355 pkgs. 237 " 3 " 47 " 3 " 11 " 167 ",	3,190 2,197 8 185 15 60 405			. Trees
Hardware	Great Britain Victoria South Australia Queensland Tasmania New Zealand Fiji Hong Kong United States	823 pkgs.  89,064 pkgs. 21,771 " 2,944 " 541 " 55 " 112 " 37 " 39 " 10 " 18,429 "	6,060 555,524 74,285 12,603 2,232 - 282 - 733 138 183 51 87,224			Free.
	South Sea Islands New Caledonia Belgium Germany	28 ,, 57 ,, 23 ,, 958 ,, 134,068 pkgs.	48 264 135 4,138 737,840			Free.
Hay {	Victoria South Australia Queensland Tasmania New Zealand	21,221 tons 2,011 ,, 24 ,, 1,178 ,, 165 ,, 24,599 tons	132,760 13,411 189 6,275 1,154			Free.
Hoofs and Bones $\Bigg\{$	Queensland Tasmania New Zealand New Caledonia	933 cwt. 24 ", 12 ", 18 ",	605 29 10 12			
Hops {	Great Britain Victoria South Australia Queensland Tasmania New Zealand United States Germany	987 cwt.  326,432 lbs.  195,314 " 16,811 " 9,627 " 131,997 " 40,137 " 140,780 " 7,901 "	656 25,878 22,815 2,343 696 11,680 5,675 7,495 315			Free.
Horns {	Queensland Tasmania New Zealand Fiji New Caledonia	868;999 lbs.  76,443 No. 5,500 " 12,800 " 70 " 1,700 "	76,897 891 68 138 1	785,360 lbs.	9,817 0 0	3d. per lb. 17 March, 1871
India-rubber Goods	Great Britain Victoria South Australia Queensland United States Germany	4 ,, 67 ,,	1,114 10,520 577 48 63 845 147	-		Free.
		540 pkgs.	12,200			Free.

		Countries	Importation	s. ·	Entered for	Dı	ity.
	Articles.	whence Imported.	Quantities.	Value.	Home Consumption.	Gross Amount received.	Rate, and when imposed
				£		£ s. d.	34 Vic. No. 21
	Musical	Great Britain Victoria South Australia Queensland Tasmania Fiji Hong Kong United States South Sea Islands	3,354 cases 637 " 41 " 17 " 3 " 1 " 460 ",	1,12,047 20,595 1,364 566 125 30 49 7,319			
		New Caledonia Germany Belgium	644 ,, 7 ,,	20 21,394 320			
			5,167 cases	163,849	••••••	************	Free.
nts.	Optical	Great Britain Victoria South Australia United States South Sea Islands Germany	73 cases 18 ,, 1 ,, 2 ,, 1 ,,	3,176 163 4 46 30 28		•	-
Instruments.			96 cases	3,447	••••••	•••••	Free.
In	Scientific {	Great Britain Victoria South Australia Queensland New Zealand Fiji United States Germany	195 cases 97 " 7 " 18 " 5 " 2 " 4 " 6 "	8,534 2,720 98 480 100 19 67			-
			334 cases	12,118		••••••	Free.
	Surgical	Great Britain Victoria South Australia Queensland United States Germany	174 cases 23 " 1 " 2 " 7 " 2 "	4,974 223 13 47 127 284			-
	Castings	Great Britain Victoria South Australia Queensland United States	209 cases  3,3814 tons 1202 ,, 132 ,, 24 ,, 85 ,,	5,668 45,272 2,738 148 24 2,127		••••••	Free.
	Galvanized {	Great Britain Victoria South Australia Queensland Germany	3,602½ tons  15,306 tons  803½ ,,  470¼ ,,  23½ ,,  5 ,,  16,608¼ tons	50,309 322,452 19,231 12,784 682 123	15,798 tons		Free.
	Galvanized Manu- factures	Great Britain Victoria South Australia Queensland New Zealand United States Germany	650 tons 105 ,, 314 ,, 14 ,, 24 ,, 3 ,, 3 ,, 17 ,, 11 ,,	21,547 5,188 1,704 86 17 45 270		31,596 o o	40s. per ton. 17 Mar., 1871.
Iron -	Old {	Great Britain Victoria South Australia Queensland Tasmania New Zealand New Caledonia United States Hong Kong	801 tons  96 tons 18 ,, 398 ,, 254 ,, 19 ,, 378 ,, 5 ,, 21 ,,	28,857 358 56 1,140 887 54 1,354 15 8	21,140 cwts.	3,171 O O	3s. per cwt. 17 Mar., 1871.
	` [		1,191 tons	3,972	***************************************		Free.

l			Importations	<del></del> ,		Du	ity.
	Articles.	Countries. whence Imported.	Quantities.	Value.	Entered for Home Consumption.	Gross Amount received.	Rate, and when imposed.
	Pipes {	Great Britain Victoria South Australia Queensland New Zealand Germany	8,780 tons 257½ " 32½ " 14 " 2 " 78 "	£ 64,890 5,979 699 95 15 585		£ s. d.	34 Vic. No. 21.
		-	9,164 tons	72,263		············	Free.
	$egin{array}{cccccccccccccccccccccccccccccccccccc$	Great Britain Victoria South Australia Queensland Tasmania	804 No. 267 ,, 372 ,, 477 ,, 1 ,,	3,081 1,281 1,412 1,956 4			
Iron cont.	,		1,921 No.	7,734			Free.
	Wire, Plain	Great Britain Victoria South Australia Queensland New Zealand United States Germany Belgium	14,233 tons 2,908 " 2,4564 ", 324 " 13 " 15 " 597 " 434 "	178,746 48,098 44,895 420 30 57 7,967 6,158			
	·.		20,663 tons	286,371	17,948 tons	17,948 0 0	20s. per ton. 17 Mar., 1871.
	$\left\{egin{array}{l}  ext{Wire,} \  ext{Galvanized} \end{array} ight. ight.$	Great Britain Victoria South Australia United States	273 tons 19 ,, 24½ ,, 2 ,,	4,865 388 519 93			
	•		318½ tons	5,865	Included in gal- vanized-iron.		
Iron	and Steel	Great Britain Victoria South Australia Queensland Tasmania New Zealand Belgium Gernnany	29,672 tons 706 ,, 187 ,, 59 ,, 4 ,, 2 ,, 37 ,, 95 ,,	247,327 9,195 3,814 558 3 10 366 742			
	•	Ţ	30,758½ tons	262,015			Free.
Jams	and Jellies $\ldots \Bigg \{$	Great Britain Victoria South Australia Queensland Tasmania New Zealand India Hong Kong United States Germany	1,193,219 lbs. 291,527 " 776,183 " 10,883 " 2,389,051 " 291 " 191 " 62 " 3,000 " 48 "	28,827 8,139 21,486 70,830 8 14 2 95			
ŀ		, , , ,	4,664,455 lbs.	130,176	4,288,560 lbs.	17,869 0 0	rd. per lb.
Jewel	lery {	Great Britain Victoria South Australia Queensland Tasmania New Zealand Hong Kong United States Germany	657 pkgs. 204 " 17 " 2 " 2 " 8 " 2 " 3 " 6 "	117,757 36,705 4,695 38 120 812 55 2,374 3,664			17 Mar., 1871.
Lamp	ware {	Great Britain Victoria South Australia Queensland Tasmania New Zealand Fiji United States South Sea Islands New Caledonia Germany	921 pkgs.  1,605 pkgs. 123 " 35 " 5 " 1 " 1 " 1,135 " 4 " 2 " 12 "	166,220 16,844 1,007 156 13 2 2 2 5,347 30 4 147			Free.
			2,924 pkgs.	23,554	-	**********	Free.

		Importation	ış.		Dı	ıty.
Articles.	Countries whence Imported.	Quantities.	Value.	Entered for Home Consumption.	Gross Amount	Rate.
	<del>-  </del>	Anwings.	value.		received.	Rate, and when imposed
Rolls .	Great Britain Victoria South Australia Queensland Belgium	37,669 cwt 2,724 ,, 95 ,, 20 ,, 330 ,, 40,838 cwt.	£ 34,248 2,749 133 22 325 37,477	,	£ s. d.	34 Vic. No. 21 Free.
Piping.	Great Britain Victoria South Australia Belgium	1,382 cwt 217 ,, 23 ,, 350 ,,	1,460 240 28 362		-	
·		1,972 cwt.	2,090	***************************************	•••••••••••	Free.
Unmanu facture		885 pkgs 957 " 95 " 229 " 101 " 21 " 1 " 268 " 1 "	46,316 13,413 1,189 1,837 4,518 945 15 9,934 30			
		2,558 pkgs.	78,197		******	Free.
Leather {	Great Britain Victoria South Australia Queensland Tasmania New Zealand	44,666 pkgs 3,335 ,, 344 ,, 120 ,, 10 ,, 17 ,,	578,006 44,319 7,520 1,524 171 322			ī .
Boots & Shoes		2 ;; 60 ; 24 ;; 13 ;; 4 ;; 11 ;; 122 ;; 5 ;;	745 353 176 25 97 2,218 307			
		48,733 pkgs.	635,796			Free.
Lime-juice	Great Britain Victoria South Australia New Zealand South Sea Islands Honolulu	5,155 gallons 3,596 ,, 2,870 ,, 13,576 ,, 3,792 ,, 24 ,,	664 726 1,048 1,194 20 3			
•		29,013 gallons	3,655		•••••	Free.
Lithographic Materials	. { Great Britain Victoria	55 pkgs 5 ,,	3 <sup>8</sup> 5	_		
Cattle	Great Britain Victoria South Australia Queensland New Zealand	60 pkgs 2 No 3,584 ,, 17 ,, 1,922 ,, 5 ,,	60° 34,591 141 15,097 90		······································	Free.
	Great Britain	5,530 No. 23 No.	49,979		••••••	Free.
Dogs Live Stock	Victoria Queensland Tasmania New Zealand	55 » 4 » 10 » 2 »	491 280 11 72 6		, .•	
		, 94 No.	860		• • • • • • • • • • • • • • • • • • • •	Free.
Goats	,	2 No.	20		*** ,	Free.
Horșe	New Zealand	37 No 1,676 ,, 19 ,, 45 ,, 76 ,, 162 ,,	12,205 38,236 1,018 1,135 2,125 2,185			
	United States New Caledonia	7 ,, 1 ,,	5,945 250			
		2,023 No.	63,099		************	Free.

		Countries	Importation	s.		. Di	ıty.
Art	icles.	whence Imported.	Quantities.	Value.	Entered for Home Consumption.	Gross Amount received.	Rate, and when imposed.
ntd.	Sheep	Victoria South Australia Queensland Tasmania New Zealand United States	193,926 No. 7,588 ,, 4,515 ,, 1,429 ,, 40 ,,	£ 153,360 5,890 5,910 23,880 690 450		£ s. d.	34 Vic. No. 21.
00-	-		207,538 No.	190,180		•••••	Free.
Live Stock—contd.	Pigs {	Great Britain Victoria	3 No. 970 ,,	24 922		•	Free.
Live		-	973 No.	946	, ,	••••••	Free.
	Poultry {	Great Britain Victoria South Australia Queensland Tasmania New Zealand	15 coops 70 ,, 3 ,, 3 ,, 14 ,, 4 ,,	148 214 5 12 . 31 30		·	•
			100 coops	440			Free.
Machinery		Great Britain Victoria South Australia Queensland Tasmania New Zealand Fiji United States New Caledonia	15,954 pkgs. 10,299 ,, 915 ,, 438 ,, 101 ,, 54 ,, 12 ,, 1,754 ,,	260,822 72,419 10,083 4,130 450 699 91 36,829			•
		Belgium Germany	98 " 64 "	1,626 1,607		• •	
			29,690 pkgs.	388,761	***************************************	******	Free.
Machines {	Sewing	Great Britain Victoria South Australia Queensland Tasmania New Zealand Fiji United States Germany Belgium	8,851 pkgs. 2,547 " 62 " 60 " 49 " 366 " 2,850 " 1,645 "	37,761 14,438 332 429 170 946 6 19,470 13,046 9,537			
		ļ	17,337 pkgs.	96,135			Free.
	Weighing {	Great Britain Victoria South Australia Queensland United States	1,698 pkgs. 36 ,, 28 ,, 1 ,, 329 ,,	· 5,010 193 141 12 1,314			
Maizena	{	Great Britain Victoria South Australia Queensland United States	2,092 pkgs.  54,264 lbs. 28,049 ,, 12,632 ,, 458 ,, 94,432 ,,	1,413 742 414 16 1,785			Free.
:		ŀ	189,835 lbs.	4,370	153,600 lbs.	640 o o	1d. per lb. 17 Mar., 1871.
Malt		Great Britain Victoria South Australia Queensland Tasmania New Zealand	228,844 bushels 96,669 ,, 4,039 ,, 366 ,, 21,071 ,, 17,140 ,,	89,674 29,719 1,526 150 6,497 5,186			-/ ===== , 10/11
:		_	368,129 bushels	132,752	364,880 bushels	9,122 0 0	6d. per bushel. 17 Mar., 1871.
Marble .		Great Britain Victoria South Australia New Zealand United States Belgium	2,890 pkgs. 239 " 10 " 9 " 24 " 30 "	21,682 1,387 63 45 187			-
	. •	ļ	3,202 pkgs.	23,549	·	**********************	Free.

. ,	Countries	Importation	S.		Du	ity.
Articles.	whence Imported.	Quantities.	Value.	Entered for Home Consumption.	Gross Amount received.	Rate, and when imposed.
•			£		£ s. d.	34 Vic. No. 21.
Matches {	Great Britain Victoria South Australia Queensland Hong Kong New Caledonia Germany Belgium	18,292 pkgs. 2,689 ", 448 ", 101 ", 302 ", 16 ", 97 ", 30 ",	44,975 5,976 1,965 434 847 68 360 130			
		21,975 pkgs.	54,755		******	Free.
Mats and Matting	Great Britain Victoria South Australia Queensland New Zealand Fiji Hong Kong China South Sea Islands Mauritius	235 pkgs. 1,735 ,, 16 ,, 4 ,, 3 ,, 2 ,, 11,640 ,, 1,206 ,, 1 ,, 4,485 ,,	2,952 1,460 120 7 15 3 11,770 1,404 1 3,856			
		19,327 pkgs.	21,588		•••••	Free.
Metal (Old) {	Victoria South Australia Queensland Tasmania New Zealand Fiji South Sea Islands New Caledonia	\$\frac{1}{4} \text{ tons}\$  2	245 35 565 129 210			
		50 tons	1,442		**********	Free.
Military and Naval Stores	Great Britain Victoria	. 14,529 pkgs. 131 ,,	61,480 130	-	•	
Mustard	Great Britain Victoria South Australia Queensland Fiji	14,660 pkgs.  359,237 lbs. 29,415 ,, 10,684 ,, 326 ,, 72 ,,	61,610 19,330 1,705 765 17		,,,,,,,,,,,,,,,,,,,,,,,,,,,,,,,,,,,,,,,	Free.
	New Caledonia	7 <sup>2</sup> ,, 399,806 lbs.	21,825	347,040 lbs.	1,446 <b>o</b> o	1d. per lb. 17 Mar., 1871.
Nails	Great Britain Victoria South Australia Queensland New Zealand Fiji United States New Caledonia Belgium Germany	63,927 cwt. 2,531 ,, 807 ,, 52 ,, 72 ,, 2 ,, 831 ,, 1 ,, 1,110 ,, 1,641 ,,	58,752 3,556 932 75 74 6 2,087 2 913 2,036			
	Great Britain	70,974 cwt.	68,433	68,620 cwt.	6,863 o o	40s. per ton. 17 Mar., 1871.
Naphtha {	Victoria	970 gans. 140 ,,	30			
(Ingot	N. G.	1,110 galls.	252	-	,	Free.
$\begin{array}{c} \text{Nickel} & \dots \\ \text{Ore} & \dots \end{array}$	New Caledonia	797½ tons 55½ tons	154,800	-		Free.
Nuts {	Great Britain Victoria South Australia Queensland Tasmania New Zealand Hong Kong	229,284 lbs. 16,038 ,, 20,460 ,, 97 ,, 63 ,, 1,354 ,, 15,854 ,,	5,484 548 643 5 7 22 473 86		-	21004
	China United States	2,916 · ,, 36,523 · ,,	- 86 724			
	·	322,589 lbs.	7,992	317,040 lbs.	1,321 0 0	1d. per lb. 17 Mar., 1871.

IMPORTS—continued.

•		Countries	Importations	5.	Turkeyed for	Du	ty.
	Articles.	Countries whence Imported.	Quantities.	Value.	Entered for Home Consumption.	Gross Amount received.	Rate, and when imposed
Oakun	a{	Great Britain Victoria South Australia	1,370 bales 80 ,, 19 ,,	£ 1,179 68 18		£ s. d.	34 Vic. No. 21.
		`	1,469 bales	1,265		,	Free.
Oars	{	Great Britain Vietoria South Australia United States	. 127 ,,	90 24 44 1,214	:		
			5,457 No.	1,372	•••••	••••••••••	Free.
Oatme	$\qquad \qquad {\rm al}  \qquad \left\{ \right.$	Great Britain Victoria South Australia Queensland Tasmania New Zealand New Caledonia	224 ,, 57 ,, 5,652 ,,	332 14,920 294 61 5,876 7,324			
,			27,447 cwt.	28,821	**************	***********	Free.
,	$\left\{ egin{array}{ll} { m Black} & \dots \end{array}  ight.  ight.$	New Zealand New Caledonia United States	1	1,395 350 2,731	, •	,	
		•	145½ tuns	4,476	••••••••••••		Free.
-		Great Britain Victoria South Australia Queensland	. "	5,551 15,677 489 8	,	•	. ,
*	Castor	India Hong Kong United States New Caledonia	5,086 ,, 200 ,,	17,738 620 25,		-	
		· .	265,028 galls.	40,118	Included in oil—		6d. per gallon.
,	$\begin{array}{ c c c c c c c c c c c c c c c c c c c$	Victoria Queensland Hong Kong China New Caledonia	00,, 0 ,,	144 320 4,556 <sup>22</sup> 7 54	all other.		17 Mar., 1871
			37,449 galls.	5,301	Included in oil—	***************************************	6d. per gallon
Oil	Cocoa-nut {	Great Britain Victoria New Zealand India South Sea Islands New Caledonia Mauritius	28½ ,, 2 ,, 4 ,, 14¾ ,, 11 ,,	55 885 70 240 362 322 240	an other.		17 Mar., 1871
			67½ tuns	2,174	-	************	Free.
	Colza $\left\{ \right.$	Great Britain Victoria South Australia	430 ,,	5,054 79 11			,
			33,078 galls.	5,144	Included in oil— all other.	••••••••••••••••••••••••••••••••••••••	6d. per gallon 17 Mar., 1871.
·	Kerosene	Victoria South Australia Queensland United States New Caledonia	33,373 " 438,720 ",	7,114 2,939 1,968 26,474			
			629,992 galls.	39,516	468,120 gallons	11,703 0 0	6d. per gallon. 17 Mar., 1871.
	Linseed $\left\{ \right.$	Great Britain Victoria South Australia Queensland	6,132 ,, 7,55 <sup>2</sup> ,,	. 26,660 1,257 1,490 23			27 22000, 10/10
		,	191,123 galls.	29,430	Included in oil—all other.	•••	6d. per gallon. 17 Mar., 1871.
,	Olive {	Great Britain Victoria South Australia France	l -i- ''	1,796 41 15 90			
			6,767 galls.	1,942	Included in oil—all other.		6d. per gallon. 17 Mar., 1871.

-		<del></del>	1 IIII OIVIS			· · · · · · · · · · · · · · · · · · ·	
		Countries	Importations	3. 	Entared for	Du	ty.
	Articles.	whence Imported.	Quantities.	Value.	Entered for Home Consumption.	Gross Amount received.	Rate, and when imposed.
	Palm {	Great Britain Victoria	7,769 galls. 304 ,,	£ 1,291 70		£` s. d.	34 Vic. No. 21.
,			8,073 galls.	1,361	Included in oil—	••••••	6d. per gallon. 17 Mar., 1871.
-	Salad	Great Britain Victoria South Australia	22,530 galls. 878 ,, 920 ,,	11,186 3 <sup>8</sup> 7 489		·	
Oil —		Queensland United States	13 "	6 4			
contd.	<b>,</b>		24,346 galls.	12,072	Included in oil—all other.	••• ••••	6d. per gallon. 17 Mar., 1871.
	Sperm {	Victoria New Zealand United States	1	30 150 149		-	
		•	7 tuns.	. 329		••••••	Free.
		Great Britain Victoria South Australia	2.700	7,449 4,265 424		,	•
	All other	Queensland Tasmania New Zealand British Columbia	. 110 ,, 260 ,, . 1,446 ,, 1.296 ;,	24 28 242 350			
		Hong Kong China United States Germany	4,584 ,,	1,658 700 4,819 108			
			114,914 galls.	20,067	587,680 gallons	14,692 0 0	6d. per gallon. 17 Mar., 1871.
Oil-cal	ke	Great Britain	ı cask	3		-	17 mar., 1071.
Oilmo	n's Stores {	Great Britain Victoria South Australia Queensland	2,394 ,, 297 ,,	14,469 6,246 1,327			
·	n's Stores	United States France Belgium	3.364 ,,	4,^49 75 100			
	•		10,077 cases	26,668	······································	********	Free.
		Great Britain Victoria South Australia	· · · · · ·	24,738 7,229 3			
Opium	1 {	Queensland Ceylon Hong Kong China	1,846 ,,	939 3,800 20,325 12,140			
			33,144 lbs.	69,174	25,922 lbs.	12,961 <b>0</b> 0	10s. per lb.
Oyster	rs (Fresh) $\dots \bigg\{$	Victoria Queensland New Zealand	5,426 ,,	232 5,534 2,885			
		· .	7,783 bags	8,651		***************	Free.
		Great Britain Victoria South Australia Queensland	1,565 ,, 565 ,,	74,157 3,465 1,042 60			
Paint		Tasmania New Zealand Hong Kong China	160 ,, 15 ,,	1 150 - 36 100			
	·	United States Belgium Germany	1,331 ,, 405 ,,	4,7°3 589 479	,		,
			54,374½ cwt.	84,782	2,563 tons	5,126 0 0	40s. per ton. 17 Mar., 1871
Paints	ers' Materials	Great Britain Victoria Queensland	3,446 pkgs; 31 ,,	3,664 110 1			,
Tainte	THE INTEGRAL OF	New Zealand United States Belgium	Ι "	1 125 207			
			3,739 pkgs.	4,108		***************************************	Free.
<del></del>	<del></del>			·	<del>;</del>	<del></del>	

	1	Importations			Dı	ıty.
Articles.	Countries whence Imported.		_	Entered for Home Consumption.		1
	whence imported.	Quantities.	Value.	Tronic Consumption.	Gross Amount received.	Rate, and when imposed.
			£		£ s. d.	34 Vic. No. 21.
	Great Britain	2,746 bales	22,739			'
	Victoria	385 ,,	2,424			,
Paper-hangings	South Australia Queensland	11 ,,	108	. !		·
	Tasmania	2 ,, . I ,,	2 I		•,	
	Germany	ı ,,	2 .	ļ ·		ļ
		3,146 bales	25,276	,	***************************************	Free.
ſ	Queensland	350 tons	47,183			
Pearl-shell	Fiji Hong Kong	$6\frac{1}{4}$ ,,	390 120			*
2 0,222 0,202	China	$2\frac{1}{4}$ ,,	300			
ļ	South Sea Islands	61 "	5,340	,		1
		420½ tons	53,333			Free.
. [	Great Britain	105,014 lbs.	5,103			
	Victoria South Australia	88,636 ,, 18,916 ,,	4,701 1,168		-	.
	Queensland	1,411 ,,	1,108			.
]_	New Zealand Hong Kong	372 ,,	100			ļ -
Pepper and Spices	Singapore	37,521 ,, 151,841 ,,	1,208 5,567			-
	India	930 "	91			
	China United States	3.001 ,, 4,104 ,,	81 112	.		
	South Sea Islands	113 ,,	112			ļ
	Germany	200 ,,	23	_		
		412,059 lbs.	18,247	380,040 lbs.	3,167 0 0	2d. per lb. 17 Mar., 1871.
Phormium	New Zealand	3,833 bales	9,781		**************	Free.
(	Great Britain	498 pkgs.	6,650		٠.	
Photographic	Victoria Queensland	10б	2,049		•	] '
Materials	Tasmania	2 ,, 4 ,,	7 22	]		
. 1	New Zealand	2 ,,	10			<b> .</b>
<b> </b>	United States Germany	234 ,,	2,048			] .
	. *.	937 pkgs.	10,999	-		Frce.
	Grant Date:	· 0 . 7			. /	
<b> </b>	Great Britain Victoria	´ 149,836 doz. 7,226     ,	55,937 3,532		-	
	South Australia	8,995 ,,	4,306	·		
Pickles and Sauces	Queensland New Zealand	960 ,, 246 ,,	469 101	· :		
Sunday	India	240 ,, 144 ,,	101			
.	Hong Kong China	3,111 ,,	1,774			'
	United States	1,077 ,,	699 107			
		171,747 doz.	67,115	174,360 doz.	.4,359 0, 0	1s. per doz. qts. 6d. per doz. pts:
	Great Britain	. 61			•	17 Mar., 1871.
, ;	Victoria	1,617 pkgs. 321 ,,	39,470 8,369	:		1
, <u>,                                   </u>	South Australia	13 "	119			
1	Queensland Tasmania	13 ,, 4 ,,	107 27			'
Pictures & Paintings	New Zealand	. 33 "	406			
	Hong Kong China	3 <sup>1</sup> "	573 136			
	United States	4 ,, 104 ,,	2,963	, .		
	New Caledonia France	4 "	80			
	Germany	133 ,,	1,601			-
	-	2,278 pkgs.	53,869			Free.
1	C			-		
	Great Britain Victoria	4,431 pkgs. 175 ,,	22,953 997			
	South Australia	121 "	997			
Pipes (Tobacco)	Queensland Hong Kong	2 ,,	13			
	South Sea Islands	10 ,,	49		-	
	Belgium Germany	63 ,, 8 ,,	77 705			
		4,811 pkgs.	25,718	-	,	Free.
					[	
T		the state of the s		<del></del>		Andrew Commence and the Commence of the Commen

# STATISTICS—1882.

	Countries	Importations		Entered for	D	ıty.
Articles.	whence Imported.	Quantitiës.	Value.	Home Consumption.	Gross Amount received.	Rate, and when imposed.
Pitch, Tar, and Resin	Great Britain Victoria South Australia Queensland New Zealand	7,727 barrels 2,075 ,, 1,545 ,, 2 ,,	£ 6,579 1,944 819 4 186		£ s. d.	34 Vic. No. 21.
\\\\\\\\\\\\\\\\\\\\\\\\\\\\\\\\\\\\\\	United States	209 ,, 3,481 ,, 	4,518			Free.
,	Great Britain					
	Victoria South Australia Queensland Tasmania	256 pkgs. 2,099 ", 46 ", 105 ", 540 ",	3,986 5,479 112 303 607			
Plants and Seeds }	Fiji Singapore China	1,028 ,, 80 ,, 276 ,, 2 ,, 94 ,,	1,739 181 426 10 187		,	
	South Sea Islands New Caledonia Germany	192 ,, 5 ,, 77 ,, 5 ,,	732 10 270 17		•	
,		4,805 pkgs.	14,059		••••••••••	Free.
Potatoes '	Victoria South Australia Queensland Tasmania New Zealand	19,503 tons 1,758 ,, 142 ,, 6,700 ,, 17,635 ,,	7,751 794 30,840 72,744		,	·
,		45.738 tons	213.578		••••••	Free.
(Blasting {	Great Britain Victoria South Australia Queensland Tasmania New Zealand Germany	2,134,570 lbs.  81,093 ,,  8,870 ,,  8,120 ,,  616 ,,  10,000 ,,  44,832 ,,	57,905 5,243 779 614 47 840 2,428			÷
Powder {		2,288,101 lbs.	67,856	1,572,720 lbs.	6,553 o o	1d. per lb. 17 Mar., 1871.
Sporting	Great Britain Victoria South Australia Queensland Tasmania Germany	222,247 lbs. 7,165 ., 2,873 ., 86 ., 50 ., 1,566 .,	17,467 1,127 499 11 3			
	•	233,987 lbs.	19,313	114,720 lbs.	1,434 0 0	3d. per lb. 17 Mar., 1871.
Preserves	Great Britain Victoria South Australia Queensland Taşmania New Zealand Fiji	162,712 lbs. 38,008 ,, 84,932 ,, 1,332 ,, 2,860 ,, 759 ,, 84 ,,	5,514 1,464 2,539 65 55 36			
	India Hong Kong China United States Java	308 ,, 152,594 ,, 28,809 ,, 647,633 ,, 24 ,, 40 ,,	31 5,481 985 19,461 1			. : .
:		1,120,095 lbs.	35,636	889,920 lbs.	3,708 o o	1d. per lb. 17 Mar., 1871.
Printing Materials	Great Britain  Victoria  South Australia Queensland  New Zealand  New Caledonia United States  Germany	1,199 pkgs.  560 ,,  2 ,,  15 ,,  2 ,,  1 ,,  592 ,,  127 ,,	20,297 5,114 40 37 15 10 4,212 651	-		, mai., 10/1•
		2,498 pkgs.	30,376		•••••	Free.

<u> </u>	,	Qhim	Importations	•		Du	ity.
	Articles.	Countries whence Imported.	Quantities.	Value.	Entered for Home Consumption.	Gross Amount received.	Rate, and when imposed.
		Great Britain Victoria South Australia Queensland	371,343 lbs. 78,570 " 26,352 ", 12,065 ",	£ 17,995 3,518 1,276 624		£ s, d.	34 Vic. No. 21.
	Bacon and Hams	Tasmania New Zealand New Caledonia China United States Germany	250 ,, 80,536 ,, 2,187 ,, 165 ,, 10,675 ,, 5,563 ,,	6 3,196 77 20 500 278			
			587,706 lbs.	27,490	566,640 lbs.	4,722 0 0	2d. per lb. 17 March, 1871.
	Beef {	Great Britain Victoria Queensland New Zealand New Caledonia	40 cwt. 242 · ,, 1,055 · ,, 297 · ,, 35 · ,,	70 431 1,554 390 38			
	Chinese {	Hong Kong China	1,669 cwt. 118 pkgs. 458 ,,	1,450 670	-	_	Free.
	Pork	Great Britain Victoria Queensland New Zealand Hong Kong	576 pkgs.  86 cwt. 588 ,, 116 ,, 133 ,, 2 ,,	2,120 200 1,871 244 208 8		•••••••••••••	Free.
		Honolulu	937 cwt.	2,561	-		Free.
Provisions.	Preserved	Great Britain Victoria South Australia Queensland New Zealand Hong Kong United States China New Caledonia Germany	31,260 pkgs. 774 '' 1 '', 34 '' 447 '' 468 '', 84 '', 140 '', 17 '', 770 '',	40,435 1,193 7 73 550 677 325 222 22 880			,
	ſ	Great Britain	33,995 pkgs.	44,384 2,984	-		Free.
	Preserved Meats	Victoria South Australia Queensland New Zealand Hong Kong United States South Sea Islands Germany	401 ,, 110 ,, 27,432 ,, 543 ,, 26 ,, 9 ,, 3 ,, 9 ,,	1,176 508 44,154 755 75 98 10			
	(	Great Britain	29,427 cases 2,597 pkgs.	49,793	- - -	*********	Free.
	Vegetables (Preserved)	Victoria South Australia Queensland Tasmania New Zealand Hong Kong China	99 " 506 ", 7 " 9 " 16 ", 1,277 ", 508 ",	187 1,220 14 14 6 1,485 430			
,		United States New Caledonia France	2 ,,	355 6 241 9,422	-		Fines
	Vegetables (Green)	Victoria South Australia Queensland Tasmania New Zealand Fiji Hong Kong China United States	62,208 pkgs. 886 ,, 593 ,, 5,661 ,, 1,482 ,, 1 ,, 1,482 ,, 492 ,,	23,437 412 423 3,900 820 1 1,288 501 682	-		Free.
		New Caledonia		5 31,469	- - 	•••••	Free.

## STATISTICS—1882.

		Countries	Importation	8.	Entered for	D	uty.
ļ 	Articles.	whence Imported.	Quantities.	. Value.	Home Consumption.	Gross Amount received.	Rate, and when imposed
١.	,		,	£		£ s. d.	34 Vic. No. 21.
Pro- risions-	Game {	Victoria Tasmania	697 pkgs.	884		-	
Pr visio	(Aame 5	New Zealand	·1 ,, 2 ,,	. 6			
,	3		700 pkgs.	891		******	Free.
	(	Great Britain Victoria	· 31 bottles	485		••	
Qui	cksilver }	South Australia United States	. 2 ,, 8 ,,	78			
		Omicu States	1,190 ,, 1,231 bottles	8,886 			Free.
	(Buffers	- Great Britain	1,644 No.	1,666			Free.
	Cranks & Axles	Great Britain	. I2 cases	1,508	-		Free.
	Crossings	Great Britain	655 No.	9,915		•••••	Free.
	Fastenings	Great Britain	2,736 cases	6,343			Free.
	Fish Plates	Great Britain	7,699 boxes		-		Free.
lant.	Locomotive Engines	C D	25 No.	62,523	-	***************************************	Free.
Railway Plant.	Rails	Great Britain	148,369 No.	217,031	-	***************************************	Free.
ailw	Springs	Great Britain	1,959 cases	8,417		***************************************	Free.
#	Switches	Great Britain	300 No.	3,273			Free.
	Turntables	Great Britain	19 No.	4,020	-	***************************************	Free.
	Tyres	Great Britain	1,216 No.	5,729	-		Free.
	Waggons	Great Britain	125 No.	4,400	-	**********	Free.
	Wheels & Axles	Great Britain	1,453 No. prs.	23,043		**********	Free.
Rice	, <del>}</del>	Great Britain Victoria South Australia Queensland Tasmania New Zealand Hong Kong Singapore India	Tons ewt. qrs. lbs. 41 17 3 10 739 15 2 18 86 6 1 0 84 6 0 8 0 2 0 0 174 2 0 8 3,608 7 3 24 1,029 13 0 0 306 18 3 18	726 13,883 1,814 1,864 2 2,585 54,578 14,765 3,630			
		China Java Honolulu Mauritus South Sea Islands	397 4 0 8 0 .6 0 0 11 2 1 20 0 0 1 14 0 10 0 0	7,295 6 278 1 7	5,074 tons.	15,224 0 0	£3 per ton.
Saddl	ery and Harness {	Great Britain Victoria South Australia Queensland New Zealand United States New Caledonia Germany	1,660 pkgs. 1,765 ,, 155 ,, 37 ,, 5 ,, 134 ,, 11 ,,	55,355 19,115 3,043 364 24 4,412 11 307	. 5,9/4 10116.	15,224 0 0	17 Mar., 1871.
	,	}	3,768 pkgs.	82,631		•	Free.
Sado	dlers' Ware {	Great Britain Victoria South Australia Queensland United States Germany	1,082 pkgs. 38 ,, 8 ,, 4 ,, 20 ,, 13 ,,	26,500 1,102 128 101 245 504			Free.
Sago	,	Great Britain Victoria South Australia Queensiand Hongkong	2,809 lbs. 19,603 ,, 56 ,, 764 ,, 12,370 ,,	20,580 27 321 3 21 136		-	rd. per lb.
İ			35,602 lbs.	508	37,680 lbs.	157 0 0	17 Mar., 1871.

#### ${\bf IMPORTS-} continued.$

	. ~	Importations	•	Turken d for	Dut	y.
Articles.	Countries — whence Imported.	Quantities.	Value.	Entered for Home Consumption.	Gross Amount received.	Rate, and when imposed.
Salt (in Bags)	Great Britain Victoria South Australia Queensland	13,177 tons 603 ,, 619 ,,	£ 34,263 2,527 2,321 526		£ s. d.	34 Vic. No. 21.
	France Germany	104 ,, 534 ,, 11 ,,	1,966 29			
		15,048 tons	41,632	16,992 tons.	16,992 o o	20s. per ton. 17 Mar., 1871.
Salt (Rock) {	Great Britain Victoria France	1,976 tons 281 ,, 22 ,,	3,973 1,035 80		· · ·	
(	Germany	2,289 tons	25 5,077	Included in Salt.	•	
	Great Britain	730 cwt.	1,011	•	-	
Saltpetre }	Victoria South Australia United States	24I ,, IO ,, 2 ,,	291 16 4			
	-	983 cwt.	1,322	Included in Salt.	,	,
Sarsaparilla $\left\{ \right.$	Great Britain Victoria South Australia Queensland United States	246 galls. 316 ,, 493 ,, 95 ,, 4,342 ,,	395 364 479 175 3,653			
<b>~</b> .	-	5,492 galls.	5,066	4,515 galls.	903 0 0	4s. per gal.on. 1 Jan., 1874.
Sashes	Great Britain Victoria South Australia Queensland New Zealand United States	500 No. 4,442 ,,, 241 ,, 10 ,, 2,952 ,, 780 ,,	283 1,282 217 8 1,218 288	· · · .		
	-	8,925 No.	3,296	9,780 No.	489 0 -0	1s. each. 17 Mar., 1871.
Shutters {	Great Britain Victoria New Zealand United States	3 No. 126 ,, 22 ,, 20 -,,	51 38 10			
	Great Britain	171 No.	109	100 No.	5 0 0	1s. each. 17 Mar., 1871.
Ship Chandlery {	Victoria Queensland Tasmania New Zealand Hong Kong United States Germany	641 pkgs. 30 ,, 9 ,, 1 ,, 148 ,, 13 ,,	6,694 235 78 10 10 59 278 225			,
		856 pkgs.	7,589	-		Free.
Shooks and Staves	Great Britain Victoria South Australia Queensland Tasmania Fiji United States	2,216 bundles 11,622 ,, 42 ,, 747 ,, 4,137 ,, 159 ,,	780 4,374 43 249 1,379 53		•	
	New Caledonia	596 ,, 5,742 ,, 25,261 bundles	1,855 8,955	-		Free.
Silver Plate and Plated Ware.	Great Britain Victoria South Australia Queensland New Zealand Fiji	1,276 pkgs. 156 ,, 39 ,, 12 ,, 2 ,, 1 ,,	79,836 5,920 453 307 100	-		
	United States Germany	537 ,,	9,824 80			Free.
Silver	Victoria	2,025 pkgs. 400 oz.	. 96,530 68	-		Free.
Silver Ore	Queensland	34 pkgs.	44	••••••	••••••	Free.

		Gu at ta	Importation	15.	7	Du	ıty.
-	Articles.	Countries whence Imported.	Quantities.	Value.	Entered for Home Consumption.	Gross Amount received.	Rate, and when imposed.
	$igg( ext{Horned Cattle}igg($	Victoria South Australia Queensland New Zealand Fiji South Sea Islands New Caledonia	2,079 No. 376 " 91,886 ", 149 " 33 " 12 " 5,140 ",	£ 1,817 364 89,001 130 33 12 4,709		£ s. d.	34 Vic. No. 21.
	Horse {	Queensland New Caledonia	99,675 No. 115 No. 4 "	96,066 42 I	-		Free.
Skins.		Victoria	119 No.	43		······································	Free.
	Kangaroo {	Queensland Tasmania	58 ,, 4 ,, 63 pkgs.	229 405		•••••	Free.
	Sheep {	Victoria South Australia Queensland Fiji New Caledonia	143 bales.  4 " 1,176 ", 2 " 196 ",	706 32 10,525 20 1,399			Free.
Slates.	Unmanu- factured	Great Britain Victoria South Australia United States	2,001,580 No. 4,558 250 2,576,813 4,583,201 No.	22,910 46 6 23,154 46,116			Free.
S C	Slabs	Great Britain Victoria South Australia United States	352 No. 248 ,, 138 ,, 275 ,,	290 184 112 200 786	,		Free.
Soap		Great Britain Victoria South Australia Queensland New Zealand Hong Kong United States New Caledonia Germany	2,348 cwt. 7,632 ", 1,826 ", 369 ", 445 ", 60 ", 131 ", 4 ", 52 ",	8,305 8,223 2,245 303 360 52 523 5			
		a m ::	12,867 cwt.	20,208			Free.
Soda	(Crystals)	Great Britain Victoria South Australia Queensland Hong Kong Belgium	1,104 tons 36 ,, 25½ ,, 3 , ,, 4 ,, 20¼ ,,	4,730 376 245 21 3 154			
		Great Britain Victoria South Australia	1,189 tons 57 pkgs. 34 .,,	5,529 1,110 119 50	1,101 tons	1,101 0 0	20s. per ton. 17 March, 1871.
	mens of atural History	Queensland Tasmania New Zealand Fiji Hong Kong United States South Sea Islands Mauritius	122	2,076 . 6 8 20 100 220 100 53			
		New Caledonia	7 ,, 284 pkgs.	3,908		***************************************	Free.

			Importations			Du	ity.
	Articles.	Countries whence Imported.	Quantities.	Value.	Entered for Home Consumption.	Gross Amount, received.	Rate, and when imposed.
	Brandy	Great Britain Victoria South Australia Queensland New Zealand Hong Kong United States New Caledonia France Germany	238,912 galls. 34,137 ,, 16,416 ,, 868 ,, 1,471 ,, 193 ,, 2 ,, 171 ,, 182,591 ,, 177 ,,	£ 132,644 18,128 13,797 543 861 94 3 132 82,195		£ s. d.	43 Vic. No. 16.
·			474,938 galls.	248,485	373,583 galls.	224,150 <b>0</b> 0	128. \$\Proof gall 11 Dec., 1879.
	Rum	Great Britain Victoria South Australia Queensland New Caledonia France	266,678 galls. 6,014 ,, 3,050 ,, 26,370 ,, 6 ,, 432 ,,	61,216 1,596 2,454 4,711 3 245			
		a	302,550 galls.	70,225	346,978 galls.	208,186 0 0	128. \$\Proof gall 11 Dec., 1879.
	Geneva	Great Britain Victoria South Australia Queensland New Zealand China Germany	193,279 galls. 9,145 ,, 2,837 ,, 439 ,, 1,496 ,, 38 ,, 32,643 ,,	35,178 4,258 1,957 167 800 20 16,880			11.1
			239,877 galls.	59,260	148,265 galls.	88,958 o o	12s. \$\Proof gall 11 Dec., 1879.
	Gin {	Great Britain Victoria South Australia Queensland Germany	13,818 galls. 371 ,, 656 ,, 8 ,, 316 ,,	4,808 217 477 3 100			
		a	15,169 galls.	5,605	13,846 galls.	8,307 0 0.	128. # proof gall 11 Dec., 1879.
Spirits.	Whiskey	Great Britain Victoria South Australia Queensland New Zealand United States New Caledonia Belgium	304,670 galls. 33,534 ,, 14,817 ,, 2,825 ,, 1,104 ,, 611 ,, 136 ,, 160 ,,	114,004 12,858 11,658 928 355 218 63 85			
			357,857 galls.	140,169	226,624 galls.	135,974 0 0	128. \$\Proof gall 11 Dec., 1879.
	Liqueurs {	Great Britain Victoria South Australia Qucensland New Zealand Hong Kong United States China New Caledonia France Germany Italy	2,105 galls. 670 ,, 1,697 ,, 49 ,, 41 ,, 2,659 ,, 1,101 ,, 1,723 ,, 15 ,, 774 ,, 280 ,, 37 ,,	2,080 759 1,342 33 44 1,121 940 717 17 543 198			
			11,151 galls.	7,809	7,622 galls.	4,573 0 0	128. \$\P\$ proof gall 11 Dec., 1879.
	Perfumed {	Great Britain Victoria South Australia Queensland New Zealand Ceylon United States New Caledonia Germany	4,804 galls.  314 " 38 " 2 " 92 " 44 " 1,651 " 14 " 33 "	13,137 894 149 6 157 112 2,105 22			
	Mothylated	Great Britain Victoria	6,992 galls. 15,400 galls. 1,340 ,,	3,245 354	5,420 galls.	3,252 0 0	128. \$\Proof gall 11 Dec., 1879.
	Methylated {	South Australia Tasmania United States	5 " 800 ", 40 ",	220 40		-	
			17,585 galls.	3,863	16,730 galls.	1,673 0 0	34 Vic. No. 21. 2s. \$\pop gall. 9 Mar., 1871.

ĺ		Countries	Importation	ons.	Entered for	. Д	uty.
	Articles.	hwhence Imported.	Quantities.	Value.	Home Consumption.	Gross Amount received.	Rate, and when imposed
		·		£		£ s. d.	34 Vic. No. 21
Spirits—contd.	All other	Great Britain Victoria South Australia Queensland United States Germany	2,313 ,, 169 ,, 701 ,, 3,616 ,,	2,002 2,000 3 <sup>1</sup> 4 1,3 <sup>1</sup> 5 1,885 890		•	`
			22,185 galls.	8,406	32,382 galls.	19,429 0 0	43 Vic. No. 16.
Star	rch {	Great Britain Victoria Queensland South Australia Hong Kong China United States New Caledonia Germany	29,374 ,, 3,087 ,, 9,542 ,, 240 ,, 400 ,, 3,996 ,,	11,303 532 59 210 5 18 67 25 256			11 Dec., 1879.
		G . T . H .	806,423 lbs.	12,475	839,040 lbs.	3,496 <b>o</b> o	1d. per lb.
٠	Paper, Printing	Great Britain Victoria South Australia Queensland New Zealand United States Germany	12,912 bales. 158 ,, 15 ,, 1 , ,, 10 ,, 16 ,,	140,934 1,571 186 25 305 158 188			
			13,130 bales.	143,367			Free.
-	Paper, Brown and Wrapping	Great Britain Victoria South Australia Queensland New Zealand Hong Kong Germany	13,723 cwt. 1,647 ,, 205 ,, 16 ,, 101 ',, 25 ,, 19 ,,	18,609 3,789 454 26 150 63		·	
			15,736 cwt.	23,129	17,226 cwt.	2,871 o o	38. 4d. per cwt. 17 Mar., 1871.
iery.	Paper, writing and Fancy	Great Britain Victoria South Australia Queensland New Zealand Hong Kong United States	295,295 lbs. 17,282 ,, 783 ,, 40 ,, 468 ,, 556 ,, 158 ,,	1,2,906 1,207 60 4 23 31			
Stationery.	·		314,582 lbs.	14,241	325,920 lbs.	1,358 o o	1d. per lb. 17 Mar., 1871.
<b>σα</b>	Books and Periodicals	Great Britain Victoria South Australia Queensland Tasmania New Zealand Fiji Hong Kong China United States France Belgium Germany	5,418 pkgs. 1,830 43 82 4 27 3 66 23 241 2 1 19	146,242 30,076 348 588 46 631 9 282 112 10,239 60 5 441			7, mar., 10/1.
, !		Great Britain	7,759 pkgs.	189,079		••••••	Free.
	Sundries	Victoria South Australia Queensland Tasmania New Zealand Fiji Hong Kong China United States New Caledonia France Germany Belgium	13,193 pkgs. 4,209 " 146 " 50 " 4 " 87 " 1 " 234 " 51 " 1,222 " 4 " 5 " 80 "	150,804 21,782 1,251 596 6 702 1 485 136 4,407 75 6 1,565 77			
		ļ-	<del></del>				I

#### ${\tt IMPORTS-} continued.$

			Countries	Importation	i.	Entered for	D	uty.
	Articles.		whence imported.	Quantities.	Value	Home Consumption.	Gross Amount received.	Rate and when imposed.
	Ballast	{	Victoria Queensland	206 tons 466 ,,	£ 55 236		£ s. d.	34 Vic. No. 21.
			·	672 tons	291	.,	***********	Free.
	Building	{	Victoria South Australia New Zealand	1,874 blocks. 19 ,, 19 ,,	2,700 27 155		•	
	ļ			1,912 blocks.	2,882			Free.
	Flag	{	Great Britain Victoria	1,581 No. 12,707 ,,	525 6,677			,
Stones.	Į			14,288 No.	7,202			Free.
Sto	Grind		Great Britain Victoria South Australia Queensland	5,588 No. 4 <sup>1</sup> 5 ,, 276 ,, 5 ,,	882 155 137 3			
			New Zealand United States	418 "·	10 149			
				6,703 No.	1,336	***************		Free.
	Мій	{	Great Britain Victoria	25 No.	281 20			
				27 No.	301	•••••	•••••	Free.
	Paving	•••	Victoria	13,119 tons	15,210		************	Free.
Sulp	ohur	{	Great Britain Victoria South Australia India Belgium	11,619 cwt. 615 ,, 10 ,, 232 ,, 2 ,,	3,952 408 14 146 8			
				12,549 cwt.	4,528	•••••••	**********	Free.
Suno	dries		Great Britain Victoria South Australia Queensland Tasmania New Zealand Hong Kong Singapore India Point de Galle British Columbia Norfolk Island China United States South Sea Islands New Caledonia Mauritius Java Japan Manilla France Germany Belgium	28,687 pkgs.  13,475 " 7,002 " 6,054 " 852 " 3,925 " 592 " 2,112 " 568 " 414 " 146 " 1 " 21 " 31,581 " 17,714 " 192 " 1,156 " 1 " 9 " 50 " 7 " 993 " 1,713 " 1 "	176,111 38,016 2,417 7,104 1,648 6,086 502 6,840 200 2,165 541 29 1,173 26,858 893 1,160 3 500 150 25 697 2,220			
Sug	Raw	:	Great Britain Victoria Queensland South Australia Tasmania New Zealand Fiji Hong Kong Ceylon British Burmah China United States South Sea Islands Java Mauritius Philippine Islands Germany	25 0 3 0 898 9 3 25 44 12 1 26 0 7 3 16 6,429 19 3 7 4 19 0 6 57 1 1 19 0 3 2 0 9,720 18 0 8 6,992 11 3 23 1,344 17 1 9 9 11 3 24	275,405  1,289 40,028 102,697 57,002 1,739 972 26,982 1,269 12 144,500 133 1,690 223,550 207,203 29,000 183	29-26-4	45.5%	Free.
		•		32,491 4 1 0	838,256	182,356 cwt.	45,589 0 0	5s. per cwt. 9 March, 1871

		Countries	Importation	S.	Entered for	D	uty.
·A1	ticles.	whence Imported.	Quantities.	Value.	Home consumption.	Gross Amount received.	Rate, and when imposed.
Sugar	Refined {	Great Britain Victoria South Australia Hong Kong United States France China	51 1 3 1 19 17 3 0 0 9 0 6 0 1 1 0 21 3 6 9	£ 1,786 1,913 775 27 6 762 16		. & s. d.	34 Vic. No. 21.
	Molasses {	Great Britain Victoria South Australia Queensland United States Germany New Caledonia	2 16 1 0 20 6 0 5 0 8 3 20 3 4 1 11 0 3 0 0	5,285 10,977 10,982 147 242 15 61	2,166 cwt.	722 0 0	6s. 8d. per cwt. 9 March, 1871.
rallow		Victoria Queensland Tasmania New Zealand New Caledonia	46,230 ,, 156 ,, 380 ,,	36,759 67,068 349 570 409	17,538 cwt.	2,923 0 0	3s. 4d. per cwt. 9 March, 1871.
Tapioca		Great Britain Victoria South Australia Hong Kong Singapore China	15,000 lbs. 187,921 ,, 3,266 ,, 93,866 ,, 500,151 ,,	230 1,911 66 602 4,354 228			
(Tag		Great Britain Victoria South Australia Queensland New Zealand	. 1,150,209 ,, 216,393 ,, 43,901 ,,	7,391 2,513 74,849 14,116 2,426			Free.
Tea		Tasmania Hong Kong	. 684,598 ,, 58,651 ,, 9,031 ,, 5,380,564 ,,	3 45,128 4,353 733 3 <sup>20</sup> ,543 3	7,026,320 lbs.	9n 9aa a a	ad non lh
. Țelegrapl Ma	nic terials {	Great Britain Victoria South Australia	2 "	4,043 4,597 220	7,020,320 108.	87,829 o o	3d. per lb. 9 Mar., 1871.
	(Dressed	Great Britain Victoria South Australia Queensland Tasmania New Zealand British Columbia United States Norway Sweden	0 ,00 ,,	8,860 16,056 12,029 2,755 190 16 51,461 37.455 38,720 17,180 8,000			Free.
Timber {	Un- dressed	Great Britain Victoria South Australia Queensland Tasmania New Zealand Hong Kong British Columbia New Brunswick Point de Galle United States China Norway Sweden Germany	14,739,853 feet  5,565,817 feet 2,209,490 ", 223,271 ", 1,601,002 ", 554,274 ", 6,797,707 ", 9,112 ", 4,226,779 ", 2,453,818 ", 314 ", 6,249,246 ", 200 ", 21,389 ", 450,000 ", 30,500 ",	183,862 45,826 17,737 2,922 15,672 3,643 42,062 180 28,713 13,525 56,867 2 143 3,650 250	13,677,000 feet.	13,677 o o	28. per 100 ft. superficial. 17 Mar., 1871.
···	.		30,392,919 feet	231,197	32,072,000 feet.	16,036 0 0	1s. per 100 ft. superficial. 17 Mar., 1871.

				Importations	3.		Du	ty.
<u> </u>	- Ari	ticles.	Countries whence Imported.	Quantities.	Value.	Entered for Home Consumption.	Gross Amount received.	Rate, and when imposed.
Timber—	nuea.	Shingles {	Victoria British Columbia United States	5,950 No. 106,000 ,, 640,025 ,,	£ 19 250 2,054		£ s. d.	34 Vic. No. 21.
Tim	contr			751,975 No.	2,323	***************************************	******	Free.
		Palings {	Great Britain Victoria South Australia Queensland Tasmania New Zealand British Columbia New Brunswick United States Sweden	9,000 No. 69,490 ,, 32,466 ,, 1,200 ,, 514,706 ,, 23,080 ,, 36,800 ,, 35,000 ,, 113,940 ,, 7,720 ,,	50 617 241 6 3,433 195 529 230 588 60		,	
			,	843,402 No.	5,949	••••••	••••••	Free.
,		Laths	Great Britain Victoria South Australia New Zealand British Columbia United States	4,369 ,,	40 85 29 60 407 884			·
	,			13,674 bdles.	1,505	*************	*************	Free.
		All other	Victoria	12,697 pieces	260	•••••••••••••••••••••••••••••••••••••••	••••••	Free.
	(Ing	ots {	Victoria Queensland Tasmania		200 62,539 276,333			
				3,437½ tons	339,072	*******************************	***********	Free.
Tin-	∤ Pla	tes {	Great Britain Victoria United States Belgium	ı "	45,441 766 20 2	-		
	Ore	··{	Victoria Queensland Tasmania	38,685 boxes  29½ tons 4,028½ ,, 16 ,,	240 213,835 900	-	••••••	Free.
		•		4,073\frac{3}{4} tons	214,975	***************************************		Free.
Tinv	vare		Great Britain Victoria South Australia Queensland Tasmania New Zealand United States	900 pkgs. 1,389 ,, 123 ,, 13 ,, 11,411 ,, 8 ,, 75 ,,	10,680 3,042 714 33 2,808 46 379			
				13,919 pkgs.	17,702		*************	Free.
	( Mai	nufactured {	Great Britain Victoria South Australia Queensland Tasmania New Zealand Fiji	182,387 lbs. 238,719 ,, 36,334 ,, 3,448 ,, 31 ,, 4,332 ,, 1,864 ,,	13,532 16,236 4,729 302 2 285 140			
			Hong Kong China United States South Sea Islands New Caledonia Java Germany	4,979 ", 2,525 ", 447,483 ", 2,072 ", 3,350 ", 18 ", 610 ",	350 202 28,524 147 305 2 35			
Tobacco.				928,152 lbs.	64,791	311,130 lbs.	31,113 0 0	28. per lb. 9 Mar., 1871.
Tob	   Lea	f {	Great Britain Victoria United States	251,586 lbs. 136,890 ,, 834,118 ,,	9,751 6,354 29,744		•	,,
	,			1,222,594 lbs.	45,849	1,055,240 lbs.	52,762 0 0	1s. per lb. 9 Mar., 1871.

#### IMPORTS—continued.

		Countries	Importation	s.	Enternal Serv	Dı	ity.
	Articles.	whence Imported,	Quantities.	Value.	Entered for Home Consumption.	Gross Amount received.	Rate, and when imposed.
	•			£		£ s. d.	34 Vic. No. 21.
ż.		Great Britain Victoria South Australia Queensland	53,085 lbs. 22,654 ,, 6,320 ,,	15,460 7,697 3,061 580			
Tobacco - contd.		Tasmania New Zealand Fiji Ceylon	2,634 ,, 125 ,, 320 ,, 108 ,, 401 ,,	35 170 55 227			
Tob	Cigars {	India Hong Kong Singapore China United States New Caledonia Manilla	239 ,, 48,536 ,, 5,102 ,, 7,186 ,, 14,598 ,, 192 ,, 1,600 ,,	39 11,715 1,140 1,710 4,295 59 323		١	
	. (	Phillipine Islands Germany Belgium	8 ,, 56,477 ,, 1,038 ,,	13,784 160			
		-	220,623 lbs.	60,514	179,128 lbs.	44,782 0 0	5s. per lb. 9 March, 1871.
	Snuff {	Great Britain Victoria United States	140 lbs. 124 ,, 480 ,,	20 50 30			
		-	744 lbs.	100	Included in Manufactured Tobacco.		
	Sheepwash	Victoria Fiji	301 lbs.	280	320 lbs.	400	3d. per lb. 9 March, 1871.
Tort	oise-shell {	South Sea Islands New Caledonia	1,663 ,, 475 ,,	962 118	· :		
		Great Britain Victoria	2,640 lbs. 5,771 pkgs. 1,074 ,,	1,360 123,186 13,795	••••••		Free.
		South Australia Queensland Tasmania New Zealand	278 ,, 74 ,, 3 ,, 28 ,,	4,565 986 12 758			
Toys G	and Fancy	Fiji	7 " 261 " 71 " 384 " 2 " 2 " 242 "	28 2,191 848 5,327 8 10 5,479			•.
	, i	Belgium	8,237 pkgs.	157,912	••••••	*************	Free.
Tur	pentine {	Great Britain Victoria South Australia Queensland United States	9,728 galls. 2,615 ,, 3,385 ,, 19 ,, 51,640 ,,	2,175 684 979 5 9,365			
		-	67,387 galls.	13,208	60,860 galls.	3,043 0 0	1s. per gall. 17 Mar., 1871.
	nery and Wood-	Great Britain Victoria South Australia Queensland New Zealand Hong Kong	324 pkgs. 3,884 ", 741 ", 218 ", 18 ", 101 ",	8,955 5,387 1,105 99 71 281			•
		United States New Caledonia Germany	15,940 ,, I ,, 91 ,,	19,395 6 1,435			Ti-sa
Uph	olstery {	Great Britain Victoria South Australia Queensland Fiji United States Java	21,318 pkgs.  560 pkgs. 3,720 ,, 370 ,, 114 ,, 12 ,, 8 ,, 1,620 ,,	36,734 10,588 10,759 1,124 364 92 152 3,750			Free.
	·		6,404 pkgs.	26;829	•••••••		Free.

# IMPORTS—continued.

		Importation	ns.	D 4 14	D	uty.
Articles.	Countries whence Imported.	Quantities.	Value.	Entered for Home Consumption,	Gross Amount received.	Rate, and when imposed
<b>V</b> arnish {	Great Britain Victoria South Australia Queensland New Zealand United States Germany	. 5,848 ,, . 56 ,, . 498 ,, . 622 ,, . 2,118 ,,	£ 11,622 3,309 49 216 274 1,397 42		£ s. d.	34 Vic. No. 21.
Vermicelli and Macaroni	Great Britain Victoria South Australia Hong Kong China France	14 ,, 180 ,, 81 ,,	2,322 247 59 282 157 215	28,010 galls.	2,801 0 0	2s. per gall. 17 Mar., 1871.
Vinegar {	Great Britain Victoria South Australia Queensland Tasmania New Zealand	1,162 pkgs.  167,626 galls. 15,515 ,, 7,587 ,, 1,494 ,, 6 ,,	3,282 16,640 1,501 1,369 165			Free.
	German <b>y</b>	4,486 ,, 196,734 galls.	20,118	162,000 galls.	4,050 Q Q	6d. per gall. 17 Mar., 1871.
Watches and Clocks {	Great Britain Victoria South Australia Queensland New Zealand Fiji United States Germany	2,771 ,,	61,508 9,899 2,428 267 1,090 7 14,062 82			
Whiting and Chalk	Great Britain Victoria South Australia United States	0.0 "	2,113 383 223 289			Free.
$\left\{ \operatorname{Sparkling} \right\}$	Great Britain Victoria Queensland New Zealand Fiji Germany France	6,509 casks  10,361 galls. 126 ,, 40 ,, 135 ,, 10 ,, 51 ,,	3,008 17,468 197 60 87 15 62			Free.
Wine	Great Britain Victoria	80 ,, 10,803 galls. 174,000 galls. 16,348 ,,	191 18,080 5,5,863 7,522	20,618 galls.	10,309 0 0	43 Vic. No. 16. 108. per gall. 11 Dec., 1879.
Still	Queensland  Queensland  Tasmania  New Zealand  Fiji  Cape Colony  Gibraltar  Hong Kong  United States  New Caledonia  France  Germany  Belgium	33.875 " 499 " 25 " 45 " 6 " 275 " 2 " 98 " 609 " 8.550 " 1,119 " 46 "	12,834 155 3 14 23 9 495 2 65 266 7,400 480 10			
Washed	Victoria Queensland New Caledonia	235,499 galls.  300 lbs. 812,200 ,, 350 ,,	85,141 28 48,851 20	165,388 galls.	41,347 <b>o</b> o	5s. per gall. 11 Dec., 1879.
Wool	,	812,850 lbs.	48,899	••• •••••		Free.

#### STATISTICS-1882.

#### ${\bf IMPORTS-} continued.$

	<u> </u>		Q	. Importation	S.	To the state of th	Dı	ıty.
, A	Articles.		Countries whence Imported.	Quantities.	Value.	Entered for Home Consumption.	Gross Amount received.	Rate, and when imposed.
Wool contd.	Greasy		Victoria South Australia Queensland New Zealand South Sca Islands New Caledonia	810,680 lbs.  1,000 ,, 6,659,671 ,, 7,800 ,, 2,921 ,, 900 ,, 20,292 ,,	.£ 40,527 50 298,862 315 118 45 990		<b>£</b> s. d.	43 Vic. No. 16.
Woolpa	ncks		Great Britain Victoria South Australia Queensland India	7,503,264 lbs.  39,324 No. 278,905 ,, 80,150 ,, 750 ,, 93,000 ,,	5,894 41,604 12,876 116 13,949			Free.
Yellow	(Sheets)		Great Britain Victoria Queensland India New Caledonia	492,129 No.  1,179 cases 52 " 6 " 24 " 1 "	74,439 18,712 1,170 93 506 7	485,040 No.	6,063 <b>0</b> 0	3d. each. 17 Mar., 1871.
Metal	(Nails)	{	Great Britain Victoria	1,262 cases 1,221 pkgs. 46 ,, 1,267 pkgs.	3,845 95	-		Frec.
Zinc	•••	{	Great Britain Victoria South Australia Queensland New Calcdonia Belgium	4,555 cwt. 160 ,, 64 ,, 98 ,,	3,940 5,668 225 140 72 21 644			
	-		TOTAL VALUE OF	5,541 cwt. IMPORTS £	6,770	-		Free.

EXPORTS.

No. 48.—GENERAL EXPORTS from the Colony of New South Wales in the Year 1882.

		\	Quantities.	*******		Value.	
Articles.	Countries to which Exported.	Produce and Manufacture of the Colony.	British, Foreign, and other Colonial Produce and Manufacture.	Total.	Produce and Manufacture of the Colony.	British, Foreign, and other Colonial Produce and Manufacture.	Total.
Acids {	Victoria  New Zealand  Queensland  South Sea Islands  New Caledonia  Fiji Islands  New Guinea	193 ,, 894 ,, I case	30 cases 7 " 170 " 35 cases 10 " 1 "	36 cases 200 ;; 1,064 ;; 1 ;; 35 ;; 11 ;; 1 ;;	£ 20 373 1,322 2 2	£ 255 11 506  126 52 1	£ 275 384 1,828 2 126 54
Aerated Waters <	Victoria South Australia Tasmania New Zealand Queensland South Sea Islands New Caledonia Fiji Islands	159 ,, 2 ,, 206 ,, 433 ,, 26 ,, 86 ,,	253 cases  219 pkgs. 283 ,, 104 ,, 12 ,, 1,282 ,, 22 ,, 105 ,, 21 ,, 2,048 pkgs.	401 pkgs. 442 " 106 " 218 " 1,715 " 48 " 191 " 56 "  3,177 pkgs.	302 253 8 267 643 21 75 53	384 431 184 31 1,734 46 86 49	2,670 686 684 192 298 2,377 67 161 102 4,567

#### ${\tt EXPORTS---} continued.$

					( .		•••
•			Quantities.	•		Value.	
Articles.	Countries to which Exported.	Produce and Manufacture of the Colony.	British, Foreign, and other Colonial Produce and Manufacture.	Total.	Produce and Manufacture of the Colony.	British, Foreign, and other Colonial Produce and Manufacture.	Total.
Agricultural Imple-	Great Britain Victoria South Australia Tasmania	5 pkgs.	4 pkgs. 165 ,, 8 ,, 131 ,,	4 pkgs. 170 ,, 8 ,, 131 ,,	31 	£ 80 1,366 47 785	£ 80 1,397 47 785
ments {	New Zealand Queensland South Sea Islands New Caledonia	31 pkgs. 43 "	53 " 969 ", 1 ", 58 ",	84 ,, 1,012 ,, 1 ,, 67 ,,	307	491 4,674 2	542 4,981 2
. {	Fiji Islands	9 pkgs.	5° ,, 78 ,,	80 ,,	55 3	173 356	228 359
• •		90 pkgs.	1,467 pkgs.	1,557 pkgs.	447	7,974	8,421
Anchors {	South Australia Tasmania New Zealand Queensland South Sea Islands		1 No. 2 ,, 32 ,, 195 ,,	1 No. 2 ,, 32 ,, 195 ,,		5 17 15 515 16	5 17 15 515 16
	New Caledonia Fiji Islands	••••	59 " 28 ",	,59 ,, 28 ,,	••••••	88 58	88 58
Antimony Ore {	Great Britain Victoria	20,745 cwt.	336 No. 636 cwt.	336 No.  21,381 cwt. 169 ,,	15,403	512	714 15,915 160
	,	20,914 cwt.	636 cwt.	21,550 cwt.	15,563	512	16,075
Antimony Metal	Great Britain	464 cwt.	••••	464 cwt.	1,169		1,169
	Great Britain Victoria South Australia Tasmania	74 pkgs. 8 "	65 pkgs. 1,501 ,, 33 ,, 26 ,,	65 pkgs.  1,575 ,, 41 ,,	333	750 7,390 156	750 7,723 176
Apparel	New Zealand Queensland South Sea Islands New Caledonia	4 ,, 290 pkgs. 1 pkg.	63 ,, 502 ,, 24 ,,	30 ,, 63 ,, 792 ,, 24 ,, 71 ,,	11,159	300 1,047 8,559 277 1,569	325 1,047 19,718 277
	Fiji Islands San Francisco Hong Kong Honolulu	2 ,,	70 ,, 53 ,, 8 ,, 9 ,, 3 ,,	55 » 8 » 9 »	7	713 71 147 47	1,573 720 71 147 47
(	Hamburg		3 "	.3 "		15	15
	Great Britain Victoria	379 pkgs.	2,360 pkgs. 3 cases 39 "	2,739 pkgs. 3 cases 39 "	11,548	120	32,589 120 496
Guns	South Australia Tasmania New Zealand Queensland South Sea Islands		3 " 2 " 7 " 311 " 48 "	3 ", 2 ", 7 ", 311 ", 48 ",	•••••	42 13 126 4,609 428	42 13 126 4,609 428
	New Caledonia Fiji Islands Western Australia New Guinea Hamburg		13 ,, 109 ,, 1 ',, 1 ,, ~	13 ,, 109 ,, 1 ,, 1 ,, 8 ,,		161 1,154 3 9	161 `1,154 3 9 174
		***************************************	545 cases	545 cases		7,335	7,335
Arms and Ammuni	Victoria South Australia Tasmania New Zealand Queensland	••••••	92 cases 5 " 2 " 9 " 149 "	92 cases 5 " 2 " 9 " 149 "		1,077 11 16 54 1,672	1,077 11 16 54 1,672
tion. Caps {	South Sea Islands New Caledonia Fiji Islands New Guinea Java		5 » 13 » 17 » 1 »	5 " 13 " 17 " 1 ", 3 "		12 152 150 9 85	12 152 150 9 85
			296 cases	296 cases		3,238	3,238
Cart-	Victoria South Australia Tasmania New Zealand		II cases 37 " I "	II cases 37 ", I ",		37 152 3	37 152 3 16
i cart-	Qucensland		2 ,,	2 ,, 242 ,,		16 1,492 10	10 1,492 10
ridges	South Sea Islands New Caledonia Fiji Islands		3 " 21 " 35 "	3 ,, 21 ,, 35 ,,		97 218	97 218

#### ${\tt EXPORTS--} continued.$

		-	,	Quantities.		,	Value.	
Arti	icles.	Countries to which Exported.	Produce and Manufacture of the Colony.	British, Foreign, and other Colonial Produce and Manufacture.	Total.	Produce and Manufacture of the Colony.	British, Foreign, and other Colonial Produce and Manufacture.	Total
Arms and Ammunition-contd.	Litho- fracteur & Dyna- mite	South Australia Queensland Western Australia New Caledonia Fiji Islands Java		750 lbs. 47,394 ., 200 ., 10,752 ., 3,050 ., 9,400 .,	750 lbs. 47,394 ,, 200 ,, 10,752 ,, 3,050 ,, 9,400 ,,	£	£ 52 3,814 18 809 281 717	£ 52 3,814 18 809 281 717
			·	71,546 lbs.	71,546 lbs		5,691	5,691
	Powder (Blasting)	Victoria South Australia New Zealand Queensland South Sea Islands New Caledonia Fiji Islands		25 lbs. 9,320 ,, 10,000 ,, 76,657 ,, 648 ,, 8,000 ,, 9,526 ,,	25 lbs. 9,320 ,, 10,000 ,, 76,657 ,, 648 ,, 8,000 ,, 9.526 ,,		1 345 500 1,879 16 400 202	1 345 500 1,879 16 400 202
	Í			114,176 lbs.	114,176 lbs.		3,343	3,343
	Powder (Sporting)	South Australia Queensland South Sea Islands. New Caledonia Fiji Islands Western Australia. New Guinea		144 lbs. 46,540 ,, 3,114 ,, 1,540 ,, 6,906 ,, 240 ,, 40 ,,	144 lbs. 46,540 ,, 3,114 ,, 1,540 ,, 6,906 ,, 240 ,, 40 ,,		10 4,276 286 158 491 35 4	10 4,276 286 158 491 35,
-	-	-		58,524 lbs.	58,524 lbs.		5,260	5,260
	Shot	Victoria		3 cwt. 13 ,, 512 ,, 149 ,, 55 ,, 107 ,,	3 cwt. 13 ,, 512 ,, 149 ,, 55 ,, 107 ,, 2 ,, 841 cwt.		5 21 892 237 84 178	5 21 892 237 84 178
Arrowroot		Great Britain Victoria Tasmania New Zealand Queensland New Caledonia	2,000 lbs. 336 ,, 1,600 ,,	841 cwt.  4,192 lbs. 21,886 ,, 80 ,, 8,988 ,, 112 ,, 154 ,,	4,192 lbs. 23,886 ., 416 ., 9,688 ., 112 ., 154 .,	22 5 27	1,421 67 296 2 168 2 4	1,421 67 318 7 195 2 4
4.7		Wi tonia	3,936 lbs.	34,512 lbs.	38,448 lbs.	54	539	593
Asbestos  Bags and S	acks {	Victoria  Victoria  South Australia  Tasmania  New Zesland  Queensland  South Sea Islands  New Caledonia  Fiji Islands  Guam	5 bales 3 " 2 bales 7 bales	168 bales  1 ,,  4 ,,  14 ,,  271 ,,  85 ,,  523 ,,  213 ,,	150 cwt.  173 bales  4 " 4 " 14 " 273 " 85 " 530 " 213 " 3 "	75 51 24  35  52	1,052 39 30 100 2,906 702 5,583 2,247 29	75 1,103 63 30 100 2,941 702 5,635 -2,247
,			17 bales	3 ", 1,282 bales	1,299 bales	162	12,688	12,850
Bags (Gun	 ny)	Fiji Islands		75 bales	75 bales		623	623
Bark	{ Chopped)	Great Britain Victoria Tasmania New Zealand Queensland Madras China	15,784 cwt. 570 ,, 2,341 ,, 3,660 ,,	2,290 cwt. 380 ,, 670 cwt. 6,160 ,, 100 ,, 4,000 ,,	2,290 cwt. 16,164 ,, 570 ,, 3,011 ,, 9,820 ,, 100 ,, 4,000 ,,	5,323 143 997 861	1,104 143  250 2,744 50 1,600	1,104 5,466 143 1,247 3,605 50 1,600
	į	Hong Kong	22,355 cwt.	5,580 ,, 19,180 cwt.	5,580 ,, 41,535 cwt.	7,324	8,123	15,447
Baskets & ]	Basketware {	Victoria South Australia Tasmania New Zealand Qucensland South Sea Islands New Caledonia	65 pkgs. 211 4 " 101 ",	2,144 pkgs. 157 " 89 " 707 " 88 " 18 pkgs.	2,144 pkgs. 157 " 89 ", 772 ", 299 ", 4 ", 119 ",	27 309 3 37	666 50 17 327 108	354 417 3 56
	Į	Fiji Islands	20 ,,	324 ,,	344 ,,	28	16	44
<u></u>	· · · · · · · · · · · · · · · · · · ·		401 pkgs.	3.527 pkgs.	3,928 pkgs.	404	1,203	1,607

#### ${\bf EXPORTS-} continued.$

J			1		Quantities.			Value.	
. A1	rticles.	`	Countries to which Exported.	Produce and Manufacture of the Colony.	British, Foreign, and other Colonial Produce and Manufacture.	Total. /	Produce and Manufacture of the Colony.	British, Foreign, and other Colonial Produce and Manufacture.	Total.
		.					£	£	£
Beche-de-	mer	{	Victoria Hong Kong	······································	2 cwt. 1,679 cwt.	2 cwt. 1,679 ,,		5 4,252	5 4,252
	•				1,681 cwt.	1,681 cwt.		4,257	4,257
•			Great Britain		5,754 galls.			-	1,793
			Victoria South Australia Tasmania	16 galls.	4,667 ,, 4,621 ,, 1,361 ,,	5,754 galls. 4,683 ,, 4,621 ,, 1,361 ,,	4	1,793 1,155 1,214 366	1,159 1,214 366
			New Zealand Queensland	87 galls.	2,361 ,, 42,631 ,,	2,361 ,, 42,718 ,,	16	. 631 10,561	631 10,577
	•		South Sea Islands New Caledonia	239 galls.	1,442 ,,	1,442 ,,	46	380 4,382	380 4,428
\ \big  Ir	ı bottle	{	Fiji Islands	104 ,,	6,702 ,,	6,806 ,,	21	1,684	1,705
!	• .		San Francisco Hong Kong	************	625 ,,	82 ,,   625 ,,		23 165	23 165
		-	China Java		31 ,,	100 ,, 31 ,,		· 29	· 29
		i	Honolulu New Guinea	••••	8 "	8 ,,		2 2	2 2
Beer {		· [	Singapore	**********	7 "	7 "		4	4
				446 galls.	87,007 galls.	87,453 galls.	87	22,399	22,486
			Victoria	336 galls.	32,850 galls.	33,186 galls.	• 33	3,680	3,713
	• .		South Australia New Zealand	486 ,,	880 galls.	486 " 880 "	35	103	35 103
[I	a wood	{	Queensland South Sea Islands	882 galls.	42,701 ,, 50 ,,	43,583 ,,	103	4,885 6	4,988
	•	L	New Caledonia Fiji Islands	12,362 ,,		12,362 ,,	950 837		950 837
				24,679 galls.	76,481 galls.	101,160 galls.	1,962	8,674	10,636
	*		Great Britain Victoria	18,642 lbs. 7,840 ,,		18,642 lbs. 7,840 ,,	86o 294		860 294
Beeswax		{	New Zealand	120 "		120 ,,	5		5
			Fiij Islands Hong Kong	50 ,, 4,436 ,,		50 ,, 4,436 ,,	203		2 203
				31,088 lbs.		31,088 lbs.	1,364		1,364
	•	ſ	Great Britain		224 lbs.	224 lbs.		2	2
			Victoria South Australia	2,386 lbs.	20 ,,	20 ,,	51	I	1 51
-		-	Tasmania New Zealand	120 ,, 300 ,,	***************************************	120 ., 300 ,,	3 8		8
Biscuits	•••	}`	Queensland	11,030 ,,	3.190 lbs.	14,220 ,,	208	109	317
			South Sea Islands New Caledonia	65,622 ,, 66,844 ,,	3,596 ,,	67,195 ,, 70,440 ,,	7 <sup>6</sup> 5 799	118	777 .917
			Fiji Islands Hong Kong	23,588 ,, 81 ,,	1,927 ,,	25,515 ,, 84 ,,	398	61	459 2
			China		2,240 lbs.	2,240 ,,		25	25 25
		C	New Guinea	1,500 lbs.	12,770 lbs.	1,500 ,, 184,244 lbs.	2,269	328	35 2,597
Bismuth			Great Britain	54 cwt.	12,770 108.	54 cwt.	162		162
2,000,000		۰۰۰	Victoria	JT 2	6 pkgs.	6 pkgs.		95	95
	. •	İ	South Australia	1 '	7 "	7 ,,		18 25	18 25
		}	Tasmania New Zealand		9 " 25 ",	9 » 25 »		48	48
Blacking	•••	{	Queensland South Sea Islands	I .	164 ,, I ,,	164 ,,	,	499	499 2
		ĺ	New Caledonia		12 ,,	12 ,,		45	45
		l	Fiji Islands Western Australia		I ,,	I ,,		3 3	3
					226 pkgs.	225 pkgs.		738	738
1		. ſ	Great Britain		5,810 lbs.	5.810 lbs.		195	195
			Victoria South Australia	I .	1,120 ,,	1,120 ,,	*******	40 7	40
Rlug		j	Tasmania	. •	768 "	768 ,,		26 87	26 87
Blue		]	Queensland	,	2,176 ,, 15,196 ,,	15,196 ,,		502	502
			South Sea Islands New Caledonia	1	636 ,,	636 ,,		105	105
		l	Fiji Islands	i	1,992 ,,	1,992 ,,		68	68
					31,074 lbs.	31,074 lbs.		1,051	1,051
			<u> </u>					1	1

				Quantities.			Value.	
Articles.		Countries to which Exported.	Produce and Manufacture of the Colony.	British, Foreign, and other Colonial Produce and Manufacture.	Total.	Produce and Manufacture of the Colony.	British, Foreign, and other Colonial Produce and Manufacture.	Total.
						£	£	 £
		South Australia Tasmania	ı No.	• • • • • • • • • • • • • • • • • • • •	ı No.	20	······	. 20
		New Zealand	I ,,		, I ,,	50 40		50 40
Boats	{	Queensland South Sea I-lands	28 ,,	3 No.	31° "	2,058	109	2,167
		New Caledonia	ı No.	I ,,	I ,,	25	75	75 25
,	Ų	Fiji Islands	3 ,,		3 ,,	115		115
	}		35 No.	4 No.	39 No.	2,308	184	2,492
		Victoria Tasmania	84 tons		84 tons	354		354
Bone-dust	{	New Zealand	254 ,, 2,146 ,,	83 tons.	254 ,,	1,305	467	1,305 11,806
	[]	Queensland Mauritius	3 ., .		3 ,,	16		16
		mauritus	2,493 tons	83 tons.	6 ,, 2,576 tons	13,044	467	30
		TT:					407	13,511
~D:13:	$\langle  $	Victoria Queensland	55,450 No. 1,250 ,,	**************	55,450 No.	348 6		348 6
Building	···	South Sea Islands	3,000 ,,		3,000 ,,	10	,	ΙO
D. J.		Fiji Islands	7,000 ,,	11,323 No.	18,323 ,,	2I	66	87
Bricks			66,700 No.	11,323 No.	78,023 No.	385	66	451
	(	Tasmania	7,500 No.	73,000 No.	80,500 No.	37	868	905
Fire	}[	Queensland Fiji Islands	3,500 No.	44,678 ,,	41,678 ,, 6,000 ,,	24	267 20	267
		riji isimius						44
•			11,000 No.	120,178 No.	131,178 No.	19	1,155	1,216
	ŗ	Victoria	••••	29 pkgs.	29 pkgs.		80	80
		South Australia Tasmania	11 pkgs.	7 ,,	ı,, 18 ,,	24	13	2 37
D 1	j. 	New Zealand	2 ,,	•	2 ,,	41		37 41
Brushware	[	Queensland South Sea Islands	83 ,,	1,757 pkgs. 3 ,,	1,840 ,, 5 ,,	203 3	3,227	3,430
	il	New Caledonia	20 ,,	42 "	62 ,,	35	276	311
		Fiji Islands Hong Kong	***************************************	29 ,, I ,,	<sup>29</sup> ,,		58 14	58 14
•			118 pkgs.	1,869 pkgs.	1,987 pkgs.	306 .	3,673	3,979
		Victoria	550 pkgs.	292 pkgs.	842 pkgs.	431	396	827
		South Australia	3 . "	4 "	7 ,,	9	6	15
Building Material	] ]	New Zealand Queensland	589 pkgs.	29 ,, 50 ,,	29 ,, 639 ,,	485	270 131	270 616
		South Sea Islands	43 ,,	•••••	43 "	96		96
		New Caledonia Fiji Islands	<sup>27</sup> ,, 540 ,,	55 pkgs. 219 ,,	82 ,, 759 ,,	71 - 196	89 253	160 449
			1,752 pkgs.	649 pkgs.	2,401 pkgs.	1,288		
•		<b>.</b>				<del></del>	1,145	2,433
•	[]	Victoria South Australia	11,837 lbs. 38,238 ,,	70,941 lbs. 13,956 ,,	82,778 lbs. 52,194 ,,	649 · 1,947	4,544 605	5,193 2,552
		New Zealand	1,722 ,,		1,722 ,,	85		85
		Queensland South Sea Islands	208,090 ,, 3,425 ,,	32,990 lbs.	241,080 ,, 3,425 ,,\	11,755 251	2,543	14,298 251
Butter	{	New Caledonia Fiji Islands	30,812 ,,	1,318 lbs.	32,130 ,,	2,064	95	2,159
		Honolulu	13,893 ,,	900 ,,	9,372 ,, 13,893 ,,	691 542	75	766 542
•	[]	Hong Kong Java	282 ,, 880 ,,	************	282 ,,	21		. 21
•		New Guinea	100 ,,		100 ,,	30 6		30 6
			317,751 lbs.	120,105 lbs.	437,856 lbs.	18,041	7,862	25,903
-Candle-nuts		Great Britain		15 cwt.	15 cwt.		-	
	~: <sub>_</sub>					********	15	
		Great Britain Victoria		1,450 lbs. 15,525 ,,	1,450 lbs. 15,525 ,,		52 465	52 465
		South Australia		10,300 ,,	10,300 ,,	•••••	353 286	353 286
-		New Zealand		10,250 ,, 30,150 ,,	10,250 ,, 30,150 ,,	••••••	280 882	280 882
Candles		Queensland South Sea Islands	1,765 lbs.	115,230 ,,	116,995 ,,	39	3,636 46	3,675
	]	New Caledonia		. 50,178 ,,	50,178 ,,		1,850	46 1,850
		Fiji Islands New Guinea	***********	4,970 ,, 50 ,,	4,970 ,, 50 ,,		167	167 2
	11	Mauritius		5,025 ,,	5,025 ,,	********	161	161
	ļ ļ							
		Manilla China		125 ,,	125 ,,		5 4	5 4
		Manilla	1,765 lbs.	125 ,, 100 ,, 244,453 lbs.	125 ,, 100 ,, 246,218 lbs.	39	7,909	7,948

			Quantities.			Value.	
Articles.	Countries to which Exported.	Produce and Manufacture of the Colony.	British, Foreign, and other Colonial Produce and Manufacture.	Total.	Produce and Manufacture of the Colony.	British, Foreign, and other Colonial Produce and Manufacture.	Total.
Canvas {	Victoria South Australia Tasmania New Zealand Queensland South Sea Islands New Caledonia Fiji Islands		33 bales  2 ,, .  30 ,,  40 ,,  124 ,,  1 ,,  28 ,,  40 ,,  298 bales	33 bales  2 ,,  30 ,,  40 ,,  124 ,,  1 ,,  28 ,,  40 ,,	£	£ 1,033 25 1,227 1,694 2,293 12 508 1,108	£ 1,033 25 1,227 1,694 2,293 12 508 1,108
Carriages	Victoria South Australia Tasmauia New Zealand Queensland New Caledonia Fiji Islands Hamburg	15 No.  2 ,,  9 ,,  1 ,,  139 ,,  10 ,,  1 ,,	5 No.	20 No. 2 ,, 9 ,, 1 ,, 170 ,, 12 ,, 1 ,,	682 119 874 80 8,496 561 54 80	180  1,533 110	862 119 874 80 10,029 671 54
Carriage and Cart Makers' Materials	Victoria South Australia Tasmania New Zealand Queensland South Sea Islands New Caledonia Fiji Islands	178 No.  55,637 pkgs. 28,749 " 25 " 129,370 " 820 " 6 " 88 " 92 "  214,787 pkgs.	38 No.  611 pkgs. 418 ., 31 ., 34 ., 4,951 ., 7 ., 405 ., 15 ., 6,472 pkgs.	216 No.  56,248 pkgs. 29,167 ,, 56 ,, 129,404 ,, 5,771 ,, 13 ,, 493 ,, 107 ,,  221,259 pkgs.	979 408 150 3,003 386 20 164 90	, 1,823 191 93 304 76 3,328 42 232 9	12,769 1,170 501 454 3,079 3,714 62 396 99
Carts and Waggons	Victoria South Australia New Zealand Queensland South Sea Islands New Caledonia Fiji Islands	1 No. 2 " 66 " 110 " 10 " 44 " 20 "	1 No. 11 No. 6 No. 44 "	2 No. 2 No. 2 No. 66 ,, 121 ,, 10 ,, 50 ,, 64 ,, 315 No.	5,200 10 68 728 2,532 152 835 224 4,549	4,275 40  269  123 585	50 68 728 2,801 152 958 809
Cement {	Victoria South Australia Tasmania New Zealand Queensland South Sea Islands New Caledonia Fiji Islands Hong Kong		26 casks 280- ,, 2 ,, 6 ,, 4,170 ,, 3 ,, 340 ,, 413 ,, 14 ,,	26 casks 280 ,, 6 ,, 6 ,, 4,170 ,, 3 ,, 340 ,, 413 ,, 14 ,,		21 222 2 5 3,557 2 279 344 11	21 222 2 5 3,557 2 279 344 11
$ \text{Chain Cables} \qquad \Bigg\{$	Victoria Tasmania		. 56 ewt. 19 ., 15 ., 728 ., 16 ., 145 ., 94 .,	56 cwt. 19 ,, 15 ,, 728 ,, 16 ,, 145 ,, 94 ,,		65 21 12 780 16 148 96	65 21 12 780 16 148 96
Charcoal	Victoria	200 tons	1,073 cwt.	1,073 cwt.	565		1,138 565
Cheese {	Great Britain Victoria South Australia New Zealand Queensland South Sea Islands New Caledonia Fiji Islands Calcutta	222 lbs. 502 ,, 76,772 ,, 396 ,, 24,813 ,, 996 ,, 123 ,,	2,654 lbs 14,295 ,, 2,320 ,, 2,169 ,, 24,878 ,, 13,128 ,,	2,654 lbs. 14,517 ,, 2,822 ,, 2,225 ,, 101,650 ,, 450 ,, 37,941 ,, 996 ,, 123 ,,	24 22,900 11 951 43	137 515 71 58 941 .3 547	137 5 <sup>2</sup> 3 95 60 3,841 14 1,498 43
		103,880 lbs.	59,498 lbs.	163,378 lbs.	3,944	2,272	6,216

			Quantities.	<u> </u>	,	Value.	
Articles.	Countries to which Exported.	Produce and Manufacture of the Colony.	British, Foreign, and other Colonial Produce and Manufacture.	Total.	'Produce and Manufacture of the Colony.	British, Foreign, and other Colonial Produce and Manufacture.	Total.
Chicory {	Victoria Queensland New Caledonia Fiji Islands		4,144 lbs. 7,616 ,, 224 ,, 448 ,,	4,144 lbs. 7,616 ,, 224 ,, 448 ,,	£	£ 53 102 3	£ 53 102 • 3 6
,			12,432 lbs. ·	12,432 lbs.		164	164
Chinese Goods $\ldots \left\{ \cdot \right\}$	South Australia Tasmania New Zealand Queensland South Sea Islands New Caledonia Fiji Islands		2 pkgs. 17 " 2 " 93 " 1 " 4 " 5 "	2 pkgs. 17 ", 2 ", 93 ", 1 ", 4 ", 5 ",		58 55 147 5 13	58 5 147 5 13 10
	•		124 pkgs.	124 pkgs.		239	239
Chocolate and Cocoa	Great Britain Victoria Tasmania New Zealand Queensland South Sea Islands New Caledonia Fiji Islands		2,734 lbs. 2,237 " 1,170 " 1,130 " 19,938 " 420 " 740 " 1,240 "	2,734 lbs. 2,237 " 1,170 " 1,130 " 19,938 " 420 " 740 " 1,240 " 29,609 lbs.		163 147 58 92 2,151 26 44 85	163 147 58 92 2,151 26 44 85
Chrome Ore	Great Britain		3,267 tons	3,267 tons		16,360	16,360
Coal	Victoria South Australia Tasmania New Zealand Queensland South Sea Islands New Caledonia Fiji Islands Western Australia Mauritius Manilla Honolulu Singapore Bombay Guam Hong Kong Calcutta San Francisco China Sumatra Japan Portland (U.S.) Nagapatam Java Mexico Ceylon Tuticorin Rangoon Madras Bassein Chili British Columbia Peru	414,027 tons 136,715 " 29,707 " 153,346 " 21,266 " 3,265 " 7,430 " 6,755 " 5,165 " 22,753 " 22,344 " 14,174 " 13,361 " 4,030 " 4,165 " 63,188 " 5,874 " 172,958 " 42,545 " 1,258 " 16,514 " 6,113 " 4,318 " 34,935 " 1,724 " 7,501 " 7,501 " 503 " 1,650 " 6,325 " 2,877 " 29,639 " 250 " 4,870 "  1,261,545 tons		414,027 tons 136,715 ,, 29,707 ,, 153,346 ,, 21,266 ,, 3,265 ,, 7,430 ,, 6,755 ,, 5,165 ,, 22,753 ,, 22,344 ,, 14,174 ,, 13,361 ,, 4,030 ,, 4,165 ,, 63,188 ,, 5,874 ,, 172,958 ,, 42,545 ,, 1,258 ,, 16,514 ,, 6,113 ,, 4,318 ,, 34,935 ,, 1,724 ,, 7,501 ,, 503 ,, 1,650 ,, 1,650 ,, 6,325 ,, 1,650 ,, 6,325 ,, 2,877 ,, 29,639 ,, 2,877 ,, 29,639 ,, 2,877 ,, 29,639 ,, 1,261,545 tons	198,725 67;331 14,614 78,173 10,741 1,858 3,732 3,385 2,750 11,867 11,432 7,468 6,696 2,115 2,195 32,785 3,885 96,496 26,503 644 8,196 3,712 2,288 18,432 862 3,885 965 3,296 1,658 17,379 125 2,580 647,033		198,725 67,331 14,614 78,173 10,741 1,858 3,732 3,385 2,750 11,867 11,432 7,468 6,696 2,115 2,195 32,785 3,885 96,496 26,503 644 8,196 3,712 2,288 18,432 862 3,885 965 3,296 1,658 17,379 125 2,580 647,033
Cobalt	Great Britain	1,201,545 tons	3,530 cwt.	3,530 cwt.	647,033	1,665	647,033 1,665
Cocoa-nuts	Victoria South Australia Tasmania New Zealand Queensland		128,200 No. 31,152 ,, 17,850 ,, 21,712 ,, 31,184 ,,	128,200 No. 31,152 ,, 17,850 ,, 21,712 ,, 31,184 ,,		725 178 107 121 228	725 178 107 121 228
,	,		230,098 No.	230,098 No.		. 1,359	1,359

				Quantities.	<del></del>		Value.	,
Articles.		Countries to which Exported.	- Produce and Manufacture of the Colony.	British, Foreign, and other Colonial Produce and Manufacture.	Total.	Produce and Manufacture of the Colony.	British, Foreign, and other Colonial Produce and Manufacture.	Total.
						£	£	£
Coffee (Raw a Ground)	ad	Great Britain Victoria South Australia Tasmania New Zealand Queensland South Sea Islands New Caledonia Fiji Islands Western Australia Hong Kong China Singapore Chili Petropaulovski Honolulu San Francisco Rotterdam Hamburg New Guinea Guam British Columbia Java Manilla Mauritius		3,572 lbs. 18,767 " 1,674 " 2,866 " 46,399 " 21,672 " 2,348 " 55,090 " 3,520 " 63 " 672 " 843 " 140 " 284 " 370 " 150 " 150 " 48 " 96 " 96 " 96 " 28 " 168 " 396 "	3,572 lbs. 18,767 ", 1,674 ", 2,866 ", 46,399 ", 21,672 ", 2,348 ", 55,090 ", 63 "- 672 ", 843 ", 140 ", 284 ", 370 ", 516 ", 150 ", 48 ", 96 ", 96 ", 96 ", 28 ", 168 ", 396 ",		184 986 105 103 2,022 1,088 117 2,054 193 4 35 45 8 20 8 14,18 26 8 3 4 4 4 2	184 986 105 103 2,022 1,088 117 2,054 193 4 35 45 8 20 8 14 18 26 8 3 4
			***************************************	160,310 lbs.	160,310 lbs.	********	7,079	• 7,079
Gold		Great Britain Victoria South Australia New Zealand Queensland South Sea Islands Fiji Islands Calcutta Bombay Madras Hong Kong San Francisco Honolulu Singapore	148 boxes 6 ,, 1 ,, 17 ,, 39 ,, 1 ,, 2 ,, 2 ,, 17 ,, 2 ,, 17 ,, 2 ,, 17 ,, 2 ,, 381 ,, 59 ,, 11 ,, 2 ,, 388 boxes	3 boxes	148 boxes 6 " 1 " 17 " 39 " 1 " 2 " 2 " 17 " 2 " 81 " 59 " 14 " 2 " 391 boxes	655,240 30,000 5,000 85,000 156,190 500 6,000 10,000 10,000 113,244 314,973 55,000 4,000	15,000	655,240 30,000 5,000 85,000 156,190 500 6,000 10,000 85,000 113,244 314,973 70,000 4,000
Coins Silve	r {	Great Britain South Australia New Zealand Queensland Fiji Islands		61 boxes 2 ,, 15 ,, 33 ,, 16 ,,	61 boxes 2 " 15 " 33 " 16 "		17,529 500 5,000 9,440 5,800	17,529 500 5,000 9,440 5,800
Сорр	ner	Queensland		31 boxes	31 boxes		485	485
Coke		Victoria Tasmania New Zealand Queensland New Caledonia	168 tons 27 ;; 65 ;; 31 ;; 3,310 ;; 3,601 tons		168 tons  27 " 65 " 31 " 3,310 " 3,601 tons	317 68 121 52 4,933		317 68 121 52 4,933
Confectionery	{	Great Britain Victoria South Australia Tasmania New Zealand Queensland South Sea Islands New Caledonia Fiji Islands	224 lbs.  500 lbs. 3,370 ,, 780 ,, 5,696 ,, 985 ,,	476 lbs. 433 " 1,352 " 1,412 " 560 " 19,590 " 774 " 1,218 " 120 "	476 lbs. 657 ,, 1,352 ,, 1,412 ,, 1,060 ,, 22,960 ,, 1,554 ,, 6,914 ,, 1,105 ,,	9 20 122 21 196 41	24 25 58 51 20 734 35 54 3	24 34 58 51 40 856 56 250 44
			11,555 lts.	25,935 lbs.	37,490,1bs.	409	1,004	1,413

### STATISTICS—1882.

		].		Quantities.			Value.	· · · · ·
. A	Articles.	Countries to which Exported.	Produce and Manufacture of the Colony.	British, Foreign, and other Colonial Produce and Manufacture.	Total.	Produce and Manufacture of the Colony.	British, Foreign, and other Colonial Produce and Manufacture.	Total.
		Great Britain Victoria South Australia	53,512 cwt. 1,874 ,, 22 ,,	15,962 cwt.	69,474 cwt. 1,874 ,, 22 ,,	£ 175,856 6,166	£ 52,594	£ 228,450 6,166 70
	Raw	New Zealand Queensland New Caledonia Hong Kong Bombay	485 ,, 241 ,, 11 cwt. 2,910 ,,	40 cwt. 5 ",	485 ,, 281 ,, 5 ,, 11 ,, 2,910 ,,	1,637 792  40 9,718	137 16	1,637 929 16 40 9.718
	. (	Calcutta Madras Hamburg	37,791 ,, 441 ,, 20 ,,		37,794 ,, 444 ,, 20 ,,	.126,094 1,446 68		126,094 1,446 68
Copper -	}	Victoria	97,303 cwt.	16,007 ewt.	113,320 cwt.	321,887	52,747	374,634
	Sheets }	Queensland New Caledonia Fiji Islands		42 ,, II ,, 6 ,,	4 <sup>2</sup> ,, 1r ,, 6 ,,		445 385 58 24	445 385 58 24
	·			72 cases	72 cases	••••	912	912
<b> </b> .	Regulus	Great Britain	1,861 cwt.		1,861 cwt.	2,840		2,840
Copra	{	Great Britain South Sea Islands		60,613 ewt. 15,539 ,,	60,613 cwt.		32,391 8,472	32,391 8,472
				76,152 cwt.	76,152 cwt.	•••••	40,863	40,863
		Great Britain Victoria South Australia	15 cwt.	3 cwt. 402 ,, 10 ,,	3 cwt. 402 ,, 25 ,,	37	10 1,349 16	10 . 1,349 . 53,
		Tasmania  New Zealand Queensland South Sea Islands New Caledonia	18 ,, 1,017 ,, 201 ,, 75 ,,	46 ,, 88 ,, 1,621 ,, .	64 ,, 1,105 ,, 1,822 ,, 129 ,, 581 ,,	40 2,282 481 159	301 3,667 110	161 2,583 4,148 269
Cordage	and Rope {	Fiji Islands Western Australia Hong Kong Honolulu	164 ,, 96 ,, 4 ,, 60 cwt.	417 ,, - 215 ,, 42 cwt.	501 ,, 311 ,, 4 ,, 42 ,, 60 ,,	384 223 10	1,046 451  100	1,430 674 10 100 120
		China Singapore British Columbia Port Natal Chili		2 cwt. 8 ,, 24 ,, 6 ,, 5 ,,	2 ,, 8 ,, 24 ,, 6 ,, 5 ,,		6 13 102 16 12	6 13 102 16
			1,650 cwt.	2,943 cwt.	4,593 cwt.	3,736	7,320	11,056
Corks and	d Bungs {	Victoria South Australia New Zealand Queensland		36 bales 1 ,, 4 ,,	36 bales 1 ,, 4 ,,		411 15 28	411 15 28
		South Sea Islands Fiji Islands	••••••••••	244 ,, 5 ,, 2 ,, 292 bales	244 ,, 5 ,, 2 ,, 292 bales		1,057 16 14	1,057
, Cotton (1	Row)	Great Britain	•••••••	1,301 bales	1,301 bales		21,234	21,234
COMOR (1	······································	Victoria	3 bales	1,301 bales	3 ", 1,304 bales	15		
1	ſ	Victoria	3 bales	1,301 bales	1,304 bates	15	21,234	21,249
Cutlery		South Australia Tasmania New Zealand Queensland South Sea Islands New Caledonia Fiji Islands		1 ,, 6 ,, 67 ,, 12 ,, 15 ,,	1 ,, 1 ,, 6 ,, 67 ,, 12 ,, 15 .,, 60 ,,		6 60 170 1,350 232 210 1,582	6 60 170 1,350 232 210
			•••••	176 cases	176 cases	••••••	3,819	3,819
Dates		Great Britain Victoria South Australia Tasmania Queensland South Sea Islands		196 lbs. 24,731 ,, 150 ,, 1,178 ,, 27,676 ,,	196 lbs. 24,731 ,, 150 ,, 1,178 ,, 27,676 ,, 120 ,,		5 570 4 20 502 3 28	5 570 4 20 502 3 28
<i>.</i> .	(	New Caledonia	************	1,242 ,, 55,293 lbs.	55,293 lbs.		1,132	1,132
]	·			JUN-40 100.	JJ1-73 100.		1,132,	1,132

			Quantities.			Value.	
Articles.	Countries to which Exported.	Produce and Manufacture' of he Colony.	British, Foreign, and other Colonial Produce and Manufacture.	Total.	Produce and Manufacture of the Colony.	British, Foreign, and other Colonial Produce and Manufacture.	Total.
Doors and Sashes {	Victoria South Australia Queensland South Sea Islands New Caledonia Fiji Islands	3 No. 45 " 230 " 51 " 6 " 22 "	3 No. 14 ", 218 ", 6 ", 12 ", 84 ",	6 No. 59 " 448 " 57 " 18 " 106 "	£ 1 48 177 77 4 19	£ 2 177 1233 3 5 5 112	£ 3 65 300 80 9 131
Drapery (General)	Great Britain Victoria South Australia Tasmania New Zealand Queensland South Sea Islands New Caledonia Fiji Islands Western Australia Hong Kong Ceylon Calcutta Norfolk Island New Guinea San Francisco Honolulu	357 No.  16 pkgs.  19 pkgs.	337 No.  75 pkgs.  1,132 " 191 " 196 " 633 " 9,853 " 333 " 1,511 " 1,645 " 4 " 8 " 1 " 1 " 3 " 2 " 5 " 38 "	75 pkgs. 1,132 ". 191 ". 196 ". 633 ". 9,869 ". 333 ". 1,530 ". 1,645 ". 4 ". 8 ". 1 ". 1 ". 3 ". 2 ". 38 ".	326	3,911 16,666 6,780 5,632 21,055 297,557 9,120 41,398 45,560 68 200 30 125 34 36 165	588  3,911 16,666 6,780 5,632 21,055 298,003 9,120 42,368 45,560 68 200 30 125 34 36 165 1,249
j	Hamburg	35 pkgs.	1 ,, 15,632 pkgs.	1 ,, 15,667 pkgs.	1,416	449,636	451,052
Drugs, Medicines, and Apothecaries' Ware	Great Britain Victoria South Australia Tasmania New Zealand Queensland South Sea Islands. New Caledonia Fiji Islands Western Australia New Guinea Hong Kong Honolulu San Francisco	35 pkgs. 111 ", 53 ", 45 ", 96 ", 5 pkgs. 1 ",	55 pkgs. 344 " 22 " 355 " 864 " 1,740 " 42 " 433 " 169 " 1 " 1 " 20 " 3 " 3 "	90 pkgs. 455 " 75 " 356 ", 909 ", 1,836 ", 42 ", 438 ", 170 ", 1 ", 20 ", 3 ", 3 ",	416 425 237 2 190 641  8	522 3,176 306 2,277 - 4,548 9,375 270 1,299 1,374 3 7 108	938 3,601 543 2,279 4,738 10,016 270 1,307 1,377 3 7 108 75
Earthenware and Chinaware	Great Britain Victoria South Australia Tasmania New Zealand Queensland South Sea Islands New Caledonia Fiji Islands Western Australia Honolulu	347 pkgs.  15 pkgs.  1 pkgs.  3 "	4,052 pkgs.  6 pkgs.  81 " 38 " 11 " 51 " 1,521 " 26 " 63 " 133 " 3 " 5 "	4,399 pkgs. 6 pkgs. 81 " 38 " 11 " 51 " 1,536 " 26 " 64 " 136 ", 3 " 5 "	1,922	23,356 24 747 392 198 694 18,173 146 533 1,116 40 60	25,278 24 747 392 198 694 18,192 146 535 1,129 40 60
Eggs {	Victoria Queensland New Caledonia Fiji Islands	19 pkgs.  55 pkgs.  1 " 9 " 16 "	1,938 pkgs.	1,957 pkgs.  55 pkgs.  1 ,, 9 ,, 16 ,,	34 191 2 19 77	22,123	22,157 191 2 19 77
Felt	Victoria Tasmania New Zealand Queensland New Caledonia Fiji Islands Honolulu	81 pkgs.  49 pkgs.  2 " 4 "	25 pkgs. 	81 pkgs.  74 pkgs.  2 " 4 " 47 " 3 " 2 " 4 "	289 . 153 8 . 11	120  177 12 7 3	289 273 8 11 177 12 7 3
Fibre {	Victoria South Australia Tasmania Queensland	55 pkgs.	81 pkgs. 110 pkgs. 60 ,, 5 ,, 1,107 ,, 1,282 pkgs.	136 pkgs.  110 pkgs. 60 ,, 5 ,, 1,107 ,, 1,282 pkgs.	172	319 112 70 6 850 1,038	491 112 70 6 850 1,038

			Quantities.			Value.	
Articles.	Countries to which Exported.	Produce and Manufacture of the Colony.	British, Foreign, and other Colonial Produce and Manufacture.	Total.	Produce and Manufacture of the Colony.	British, Foreign, and other Colonial Produce and Manufacture.	Total.
Fireclay {	Tasmania Queensland New Caledonia	24 cwt. 546 ,,	20 cwt. 120 ,, 1,252 ,,	44 cwt. 666 ,, 1,252 ,,	£ 3 79	£ 5 42 250	£ 8 121 250
		570 cwt.	1,392 cwt.	1,962 cwt.	82	297	379
Fireworks	Victoria Tasmania Queensland New Caledonia		50 pkgs. 7 ,, 8 ,, 4 ,,	50 pkgs. 7 " 8 " 4 "		20 64 19 16	20 64 19 16
			69 pkgs.	69 pkgs.		119	119
Firewood	Victoria	5,414 tons		5,414 tons	1,732		1,732
Fish* (Fresh) {	Victoria New Zealand New Caledonia	1,710 pkgs. 4 " 19 ",		1,710 pkgs. 4 ", 19 ",	2,158 4 24		2,158 4 24
		1,733 pkgs.		1,733 pkgs.	2,186		2,186
	Great Britain Victoria South Australia Tasmania New Zealand Queensland South Sca Islands New Caledonia	4,144 lbs. 4,468 lbs.	5,130 lbs. 273,296 ,, 58,407 ,, 37,560 ,, 11,714 ,, 338,410 ,, 14,403 ,, 74,960 ,,	5,130 lbs. 277,440 ,, 58,407 ,, 37,560 ,, 11,714 ,, 342,878 ,, 14,403 ,, 74,960 ,,	61	169 7,540 1,713 1,247 440 10,559 576 2,406	169 7,601 1,713 1,247 440 10,595 576 2,406
Fish (Salt, Dried, and ) Preserved)	Fiji Islands Western Australia Hong Kong China New Guinea Mauritius Nagapatam Chili British Columbia Japan	502 lbs.	33,365 ,, 112 ,, 624 ,, 629 ,, 98 ,, 392 ,, 112 ,, 172 ,, 208 ,, 30 ,,	33,365 ,, 112 ,, 1,126 ,, 629 ,, 98 ,, 392 ,, 112 ,, 172 ,, 208 ,, 30 ,,	15	1,211 3 19 20 4 13 3 4 7	1,211 3 34 20 4 13 3 4 7
	•	9,114 lbs.	849,622 lbs.	858,736 lbs.	112	25,935	26,047
Flax and Hemp $\ldots igg\{$	Victoria New Zealand Queensland		944 bales. 500 ,, 716 ,,	944 bales. 500 ,, 716 ,,		2,625 1,050 3,099	2,625 1,050 3,099
			2,160 bales	2,160 bales		6,774	6,774
Floor-cloth and Oil- cloth	Victoria New Zealand Queensland New Caledonia Fiji Islands		2 pkgs. 1 ,, 65 ,, 14 ,, 5 ,,	2 pkgs. 1 ,, 65 ,, 14 ,, 5 ,,		4 12 396 106 43	4 12 396 106 43
٠.			87 pkgs.	87 pkgs.		561	561
Flour	Great Britain Victoria South Australia New Zealand Queensland South Sea Islands New Caledonia Fiji Islands Hong Kong New Guinea China	22,470 cwt. 160 ,, 9 ,, 50 ,, 13,864 ,, 563 ,, 4,769 ,, 2,374 ,, 100 ,, 100 ,,	600 cwt. 4 ", 181 ",  912 cwt. 265,666 ", 503 ", 15,991 ", 5,034 ",	600 cwt.  22,474 ,, 341 ,, 9 ,, 962 ,, 279,530 ,, 1,066 ,, 20,760 ,, 7,408 ,, 100 ,, 100 ,,	14,649 119 6 34 10,414 394 3,174 1,702 75 20	240 3 131 	14,652 250 6 6 608 194,502 742 14,125 5,313 75 20
		44,489 cwt.	288,891 cwt.	333,380 cwt.	30,659	199,946	230,605
Flour (Corn) {	Victoria South Australia New Zealand Queensland South Sea Islands New Caledonia Fiji Islands Ceylon Calcutta Mauritius	40 lbs. 22,000 ,, 44,490 ,, 46,100 ,, 120 ,, 200 ,, 982 ,, 400 ,, 1,600 ,, 4,000 ,,	1,040 lbs.  760 lbs.  17,487 ,,  1,287 lbs. 1,576 ,,	1,0% lbs. 22,000 ,, 45,250 ,, 63,587 ,, 120 ,, 1,487 ,, 2,558 ,, 400 ,, 1,600 ,, 4,000 ,,	1 436 824 1,018 3 5 27 7 30 75	26	27 436 843 1,456 3 38 62 7 30 75
		119,932 lbs.	22,150 lbs.	142,082 lbs.	2,426	551	2,977
			wns included			, ,,	211

<sup>\*</sup> Prawns included.

		-	Quantities.			Value.	
Articles.	Countries to which Exported.	Produce and Manufacture of the Colony.	British, Foreign, and other Colonial Produce and Manufacture.	Total.	Produce and Manufacture of the Colony.	British, Foreign, and other Colonial Produce and Manufacture.	Total.
Bottled {	Great Britain Victoria South Australia Tasmania New Zealand Queensland South Sea Islands New Caledonia Fiji Islands Hong Kong China Honolulu New Guinea Rotterdam British Columbia		71 cases 4 " 13 " 20 " 15 " 462 " 17 " 12 " 63 " 11 " 8 " 7 " 2 " 2 "	71 cases 4 " 13 " 20 " 15 " 462 " 17 " 12 " 63 " 11 " 8 " 2 " 7 " 2 " 2 "	£	69 4 17 26 22 638 25 13 94 14 12 3 12 2	£ 69 4 17 26 22 638 25 13 94 14 12 3 12 2
			709 cases	709 cases		954	954
Fruit Dried	Great Britain Victoria South Australia Tasmania New Zealand Queensland South Sea Islands New Caledonia Fiji Islands Western Australia Hong Kong San Francisco China New Guinea Mauritius Guam Manila Mexico Rotterdam British Columbia Honolulu		5,833 lbs. 225,355 " 6,540 " 16,328 " 38,620 " 350,155 " 4,645 " 11,678 " 8,821 " 266 " 1,129 " 231 " 1,558 " 461 " 689 " 245 " 84 " 114 " 198 " 431 " 412 " 673,793 lbs.	5,833 lbs. 225,355 " 6,540 " 16,328 " 38,620 " 350,155 " 4,645 " 11,678 " 8,821 " 266 " 1,129 " 231 " 1,558 " 461 " 689 " 245 " 84 " 114 " 198 " 431 " 412 "		214 4,274 168 302 773 8,251 120 269 229 9 32 7 46 11 19 7 2 4 8 9 14	214 4,274 168 302 773 8,251 120 269 229 9 32 7 46 11 19 7 2 4 8 9
Green {	Great Britain Victoria South Australia Tasmania New Zealand Queensland New Caledonia Fiji Islands Western Australia Hong Kong	32 cases 112,327 " 1,018 ", 4,985 ", 40,052 ", 54,693 ", 1,263 ", 368 ", 30 ", 5 ",	1,182 cases  139 cases 28 ,, 12,742 ,, 114 ,, 82 ,,	32 cases 113,509 ,, 1,018 ,, 5,124 ,, 40,080 ,, 67,435 ,, 1,377 ,, 450 ,, 30 ,, 5 ,, 229,060 cases	32 41,991 427 2,618. 17,305 24,892 730 185 15 3	790 104 14 6,515 76 54	32 42,781 427 2,722 17,319 31,407 806 239 15 3
Fungus $\left\{  ight.$	Victoria South Australia Queensland Hong Kong San Francisco		15 pkgs. 2 ,, 8 ,, 1,746 ,, 20 ,,	15 pkgs. 2 " 8 " 1,746 ", 20 ",		7,333 45 1 14 8,571 100	45 14 8,571 100
			1,791 pkgs.	1,791 pkgs.		8,731	8,731
Furniture	Great Britain Victoria South Australia Tasmania New Zealand Queensland South Sea Islands New Caledonia Fiji Islands Hong Kong New Guinea Venice San Francisco	30 ,, 60 ,, 62 ,, 436 ,, 19 ,, 92 ,, 18 ,,	26 pkgs. 851 ", 49 ", 76 ", 233 ", 2,496 ", 49 ", 393 ", 1 ",	26 pkgs. 912 ", 79 ", 136 ", 295 ", 2,932 ", 68 ", 485 ", 218 ", 1 ", 1 ", 2 ",	336 159 250 806 4,180 82 290 123	483 3,807 733 907 2,276 22,957 282 2,200 1,368 10	483 4,143 892 1,157 3,082 27,137 364 2,490 1,491 10 80 300 19
		792 pkgs.	4,377 pkgs.	5,169 pkgs.	6,306	35,342	41,648

			Quantities.			Value.	
Articles.	Countries to which Exported.	Produce and Manufacture of the Colony.	British, Foreigu, and other Colonial Produce and Manufacture.	Total.	Produce and Manufacture of the Colony.	British, Foreign, and other Colonial Produce and Manufacture.	Total.
·					£	£	£
Fuse {	Victoria South Australia Queensland New Caledonia Fiji Islands		1 pkgs. 2 ,, 184 ,, 40 ,, 3 ,,	1 pkgs. 2 ,, 184 ,, 40 ,, 3 ,,		1 19 1,978 388	1 19 1,978 388 20
			230 pkgs.	230 pkgs.		2,406	2,406
Ginger (Dried) $\left\{ egin{array}{ccccc} & & & & & & & & & & & & & & & & &$	Great Britain Victoria South Australia Tasmania New Zealand Queeusland New Caledonia Fiji Islands		264 lbs. 2,889 ,, 4,107 ,, 1,668 ,, 168 ,, 168 ,, 104 ,, 586 ,,	264 lbs. 2,889 ,, 4,107 ,, 1,668 ,, 168 ,, 164 ,, 586 ,,		10 115 147 80 7 237 3 24	10 115 147 80 7 237 3
			16,104 lbs.	16,104 lbs.		623	623
Looking	Victoria New Zealand Queensland South Sea Islands New Caledonia Fiji Islands		7 pkgs. 10 ", 40 ", 2 ", 9 ", 4 ", 72 pkgs.	7 pkgs. 10 ,, 40 ,, 2 ,, 9 ,, 4 ,, 72 pkgs.		119 100 527 20 50 39 855	119 100 527 20 50 39 855
	Victoria South Australia	***************************************	2 pkgs.	2 pkgs.	******	I -0	I .ºº
Glass   Window	Tasmania New Zcaland Queensland South Sea Islands		13 ,, 28 ,, 2 ,, 444 ,,	13 ,, 28 ,, 2 ,, 444 .,,		38 29 6 649	38 29 6 649
	New Caledonia Fiji Islands		129 , 9 ,,	2 ,, 129 ,, 9 ,, '	*********	187 20	6 187 20
			629 pkgs.	629 pkgs.		936	936
Plate {	Victoria New Zealand Queensland		3 pkgs. 4 " 36 ",	3 pkgs. 4 " 36 ",		54 30 690	54 30 690
	-		43 pkgs.	43 pkgs.	,	774	774
Glassware }	Great Britain Victoria South Australia Tasmania New Zealand Queensland South Sea Islands New Caledonia Fiji Islands Western Australia Honolulu Antwerp	78 pkgs.  39 pkgs.  144 " 4 " 5 "	31 pkgs. 514 " 21 " 99 " 125 " 1,442 " 2 " 112 " 88 " 4 " 8 " 2 "	31 pkgs. 592 " 21 " 99 " 164 " 1,586 " 6 " 126 " 93 " 4 " 8 "	138 	42 1,762 133 298 1,107 15,024 11 578 498 60 100	42 1,900 133 298 1,216 15,348 23 629 . 517 60 100 11
	- -	284 pkgs.	2,448 pkgs.	2 ,, 2,732 pkgs.	653	19,624	20,277
Glue	Great Britain Victoria South Australia New Zealand Queensland New Caledonia Fiji Islands	1,645 pkgs. 12 ,, 9 ,, 16 ,, 9 ,, 2 ,,	4 pkgs. 8 ,, 3 ,,	1,645 pkgs. 12 " 9 " 20 " 17 " 5 " 3 "	3,610 28 31 74 49 7	28 38 8 4	3,610 28 31 102 87 15 4
		1,693 pkgs.	18 pkgs.	1,711 pkgs.	3,799	78	3,877
Bars {	Great Britain Victoria San Francisco Calcutta Bombay	ozs. dwts. grs. 1,742		ozs. dwts. grs. 1,742 3 15 91 0 0 16,832 8 5 8,115 6 4 9,381 9 0	7,374 354 67,374 34,331 39,690		7,374 354 67,374 34,331 39,690
Gold		36,162 7 0		36,162 7 0	149,123		149,123
$\left\{egin{array}{l}  ext{Qiartz} &  ext{and} \  ext{Tailings} \end{array} ight\}$	Great Britain Victoria Hamburg	825 pkgs.	256 pkgs.	825 pkgs. 24 ,, 256 ,,	1,907 1,424	190	1,907 1,424 190
		849 pkgs.	📜 256 pkgs.	1,105 pkgs.	3,331	190	3,521

	,			Quantities.		<u> </u>	Value.	
	Articles.	Countries. to which Exported.	Produce and Manufacture of the Colony.	British, Foreign, and other Colonial Produce and Manufacture.	Total.	Produce and Manufacture of the Colony.	British, Foreign, and other Colonial Produce and Manufacture.	Total.
:	Barley {	Victoria Queensland New Caledonia	90 bushels 661 ,, 19 ,, 770 bushels	150 bushels 2,207 ,, 42 ,,	240 bushels 2,868 ,, 61 ,,	£ 20 140 3	£ 32 475 9 516	£ 52 615 12
	$egin{array}{c} \mathbf{Bran\ and} \\ \mathbf{Pollard} \end{array} egin{array}{c} egin{array}{c} \mathbf{Pollard} \end{array}$	Victoria South Australia Queensland New Caledonia Fiji Islands Hong Kong	17,552 bushels 13,878 ,, 34,213 ,, 7,241 ,, 129 ,, 60 ,,	10,575 bushels 1,507 ,, 55,083 ,, 6,729 ,,	28,127 bushels 15,385 ,, 89,296 ,, 13,970 ,, 129 ,, 60 ,,	1,257 971 2,535 526 11	638 123 4,079 467	1,895 1,094 6,614 993 11 4
	Maize {	Victoria South Australia Tasmania New Zealand Queensland South Sea Islands New Caledonia Fiji Islands	73,073 bushels  103,451 bushels 5,245 ,, 247 ,, 47 ,, 67,508 ,, 4 ,, 156 ,, 4 ,, 176,662 bushels	73,894 bushels 92 bushels 2,535 bushels 2,627 bushels	103,543 bushels 5,245 " 247 " 47 " 70,043 " 4 " 156 "	1,546 62 12 18,042 1 37	5,307 23 	27,192 1,546 62 12 18,661 1 37 1
Grain and Pulse	Oats {	Victoria South Australia Queensland New Caledonia Fiji Islands Bombay	1,700 bushels 112 ,, 9,113 ,, 494 ,, 23 ,, 289 ,, 11,731 bushels		17,142 bushels 527 ,, 43,786 ,, 2,500 ,, 23 ,, 289 ,, 64,267 bushels	206 23 1,799 100 5 50	2,732 89 6,344 402 	2,938 112 8,134 502 5 50
	Pease (Dried and Split)	Great Britain Victoria South Australia Queensland South Sea Islands New Caledonia Fiji Islands		25 kegs 3 tanks 15 kegs 304 ", 1 ", 96 ",	25 kegs 3 tanks 15 kegs 304 ", 1 ", 96 ", 173 ",		30 59 22 37 <sup>2</sup> 1 135 185	30 59 22 37 <sup>2</sup> 1 135 185
	Pearl Barley {	South Australia Queensland New Caledonia Fiji Islands		617 kegs & tanks  1 keg 224 pkgs. 25 ,, 6 kegs	1 keg 224 pkgs. 25 ,, 6 kegs		804 I 272 21 6	804 I 272 21 6
		Great Britain Victoria South Australia Queensland New Caledonia		2,464 bushels	2,464 bushels 51,840 ,, 8 ,, 14,359 ,, 6 ,,	9,409	610 3,3°5 3 3,9°8 2	610 12,714 3 4,105
			42,115 bushels	26,562 bushels	68,677 bushels	9,606	7,828	17,434
Grind	ery{	Great Britain Victoria South Australia Tasmania New Zealand Queensland New Caledonia Fiji Islands	1 ,, 5 ,, 22 ,,	2 pkgs.  25 20 53 30 663 8 I	2 pkgs. 25 " 21 " 54 " 35 " 685 " 9 " 1 "	16 10 224 217 15	85 388 203 194 109 4,811 29 16	85 388 219 204 333 5,028 44 16
Guano	·{	Tasmania New Zealand Queensland Hamburg	************	802 pkgs.  40 cwt.  1,600 ,,  260 ,,  20 ,,	832 pkgs.  40 cwt. 1,600 ,, 260 ,, 20 ,,	482	5,835 24 600 157 12	6,317 24 600 157
				1,920 cwt.	į,920 cwt.		793	793

			Quantities.			Value.	
Articles.	Countries to which Exported.	Produce and Manufacture of the Colony.	British, Foreign, and other Colonial Produce and Manufacture.	Total.	Produce and Manufacture of the Colony.	British, Foreign, and other Colonial Produce and Manufacture.	Total.
Gum	Great Britain Victoria New Zealand Queensland s South Sea Islands New Caledonia Hamburg	530 pkgs. 18 pkgs.	206 pkgs. 20 ,, 7 ,, 1 ,, 2 ,, 46 ,,	736 pkgs. 38 " 7 " 7 " 1 " 2 " 46 "	£ 1,194 10	£ 650 44 10 13 12 3	£ 1,844 54 10 13 12 3 215
	Ŭ	548 pkgs.	289 pkgs.	837 pkgs.	1,204	947	2,151
Hardware	Great Britain Victoria South Australia Tasmania New Zealand Queensland South Sea Islands New Caledonia Fiji Islands Western Australia New Guinea Hong Kong San Francisco Honolulu		89 pkgs. 395 " 478 " 119 ", 480 ", 16,585 ", 565 ", 2,865 ", 3,006 ", 17 ", 19 ", 33 ", 53- ", 23 ",	89 pkgs. 417 " 636 " 120 " 480 " 18,095 " 578 " 3,065 " 3,184 " 17 " 19 " 33 " 53 " 23 "	76 234 20 2,484 18 453 394	757 2,708 2,384 708 2,693 83,312 4,012 11,436 13,886 134 49 74 161 507	757 2,784 2,618 728 2,693 85,796 4,030 11,889 14,280 134 49 74 161 507
		2,082 pkgs.	24,727 pkgs.	26,809 pkgs.	3,679	122,821	126,500
Hay	Victoria South Australia Queensland New Caledonia Fiji Islands Hong Kong	2,041 cwt. 193 ,, 9,068 ,, 2,126 ,, 203 ,, 320 ,,	360 cwti 6,466 ,,	2,041 cwt. 553 " 15,534 " 2,216 " 203 " 320 "	506 80 2,599 623 78 106	136 2,132 30	506 216 4,731 653 78 106
		13,951 cwt.	6,916 cwt.	20,867 cwt.	3,992	2,298	6,290
Hair (Horse & Cow).	Great Britain Victoria South Australia New Zealand Queensland New Caledonia Fiji Islands	26,289 lbs. 26,655 ,, 112 ,, 100 ,, 2,166 ,, 570 ,, 50 ,,	1,490 ,, 379 ,,	26,929 lbs. 26,655 ,, 232 ,, 100 ,, 3,656 ,, 949 ,,	1,313 1,305 6 3 120 22 2	45 8 71 8	1,358 1,305 14 3 191 30 2
		55,942 lbs.	2,629 lbs.	58,571 lbs.	2,771	132	2,903
Honey {	Great Britian Victoria South Australia Queensland New Caledonia Fiji Islands San Francisco	128 lbs.	480 lbs, 48 ,, 22,402 ,, 70 ,, 192 ,, 192 ,,	128 lbs. 480 ,, 48 ,, 24,282 ,, 70 ,, 192 ,, 192 ,,	3 	20 I 586 3 4	3 20 1 . 622 . 3 4
•	•	2,008 lbs.	23,384 lbs.	25,392 lbs.	39	620	659
Hoofs and Bones $\dots \Big\{$	Great Britain Victoria	10,781 cwt. 1,643 ,, 12,424 cwt.	403 cwt.	11,184 cwt. 1,643 ,, 12,827 cwt.	4,278 172 4,450	142 142	4,420 172 4,592
Hops	Great Britain Victoria South Australia New Zealand Queensland New Caledonia Fiji Islands San Francisco		7,814 lbs. 51,582 31,950 3,100 66,119 590 150 162,807 lbs.	7,814 lbs. 51,582 ,, 31,950 ,, 3,100 ,, 66,119 ,, 590 ,, 150 ,, 162,807 lbs.		408 4,733 3,201 158 5,957 55 39 8	408 4,733 3,201 158 5,957 55 39 8
Horns {	Great Britain Victoria	504,850 No. 5,499 ,,	14,000 No.	518,850 No. 5,499 ,,	5,984 32	210	6,194
India-rubber Goods	Great Britain Victoria Queensland New Caledonia Fiji Islands	510,349 No.	2 pkgs. 8 ,, 26 ,, 2 ,, 1 ,,	2 pkgs. 8 ,, 26 ,, 2 ,, 1 ,,	6,016	160 133 337 24 8	160 133 337 24 8
,			39 pkgs.	39 pkgs.		662	662

	,		<del></del>	Quantities.			Value.	
	Articles.	Countries to which Exported.	Produce and Manufacture of the Colony.	British, Foreign, and other Colonial Produce and Manufacture.	. Total.	Produce and Manufacture of the Colony.	British, Foreign, and other Colonial Produce and Manufacture.	Total.
			,			£	£	£
		Great Britain Victoria South Australia Tesmania		27 cases 124 ,, 15 ,, 14 ,,	27 cases 124 ,, 15 ,, 14 ,,		1,055 3,898 495 516	1,055 3,898 495 516
nts.	Musical	New Zealand Queensland South Sea Islands New Caledonia Fiji Islands		65 ,,	65 ,, 410 ,, 2 ,, 17 ,,		2,474 12,743 59 616 596	2,474 12,743 59 616 596
Instruments.	:	riji istands		689 cases	689 cases		22,452	22,452
Ins		Great Britain Victoria Tasmania New Zealand		12 cases 22 ,, 2 ,,	12 cases 22 ,, 2 ,,		434 839	434 839 17
<u>}</u>	Scientific {	Queensland South Sea Islands New Caledonia		2 ,, II2 ,, 7 ,, IO ,,	2 ,, 112 ,, 7 ,, 10 ,,		2,432 85 298	9 2,432 85 298
		Fiji Islands		171 cases	171 cases		4,137	4,137
	Galvanized	Victoria South Australia Tasmania New Zealand Queensland Queensland south Sea Islands New Caledonia Fiji Islands		569 cwt.  1,317 ,,  79 ,,  1,150 ,,  18,975 ,,  759 ,,  3,732 ,,  2,448 ,,	569 ewt.  1,317 ,,  79 ,,  1,150 ,,  18,975 ,,  759 ,,  3,732 ,,  2,448 ,,		607 1,640 106 1,362 22,809 905 4,279 2,836	607 1,640 106 1,362 22,809 905 4,279 2,836
.				29,029 cwt.	2,448 ,, 29,029 cwt.		34,544	34,544
	Galvanized manufactures	Victoria South Australia New Zealand Queensland South Sea Islands New Caledonia Fiji Islands	73 cwt.	127 cwt. 1 ,, 68 ,, 1,894 ,, 42 ,, 120 ,, 69 ,,	127 cwt.  1 ,, 68 ,, 1,967 ,, 42 ,, 120 ,, 69 ,,	157	213 2 110 3,045 85 335 134	213 2 110 3,202 85 335 134
		Norfolk Island		2 ,,	2 ,,		3	3
	Old	Hong-Kong	73 cwt.	2,323 cwt. 2,855 cwt.	2,396 cwt.	157	3,927 695	4,084 695
Iron.	Pipes {	Victoria South Australia Tasmania New Zealand Queensland South Sea Islands New Caledonia Fiji Islands		436 No. 6 ,, 28 ,, 1,184 ,, 8,193 ,, 10 ,, 309 ,, 734 ,,	436 No. 6 ,, 28 ,, 1,184 ,, 8,193 ,, 10 ,, 309 ,, 734 ,,		368 5 30 1,004 4,413 7 151 328	368 5 30 1,004 4,413 7 151 328
	:			10,900 No.	10,900 No.		6,306	6,306
	Tanks	Victoria South Australia Tasmania New Zealand Queensland South Sea Islands New Caledonia Fiji Islands New Guinea	1 No.	114 No. 5 " 1 " 8 " 186 " 15 " 16 " 46 "	,114 No. 5 " 1 "; 8 ; 187 ; 16 ; 46 ; 4 ;	3	415 24 4 28 689 58 63 179	415 24 4 28 692 58 63 179
	-		ı No.	395 No.	396 No.	3	1,473	1,476
	Wire, Black {	Victoria South Australia New Zealand Queensland South Sea Islands New Caledonia Fiji Islands	•••••	14,601 cwt.  920 ,,  2,005 ,,  32,365 ,,  100 ,,  721 ,,  163 ,,	14,601 cwt. 920 ,, 2,005 ,, 32,365 ,, 100 ,, 721 ,, 163 ,,		10,842 672 1,433 24,161 75 568 130	10,842 672 1,433 24,161 75 568
			-	50,875 cwt.	50,875 ewt.		37,881	37,881

			Quantities.	,		Value.	
Articles.	Countries to which Exported.	Produce and Manufacture of the Colony.	British, Foreign, and other Colonial Produce and Manufacture.	Total.	Produce and Manufacture of the Colony.	British, Foreign, and other Colonial Produce and Manufacture.	Total.
Wire, Galvanized	Victoria South Australia New Zealand	••••••	495 cwt. 280 ,, 25 ,,	495 cwt. 280 ,, 25 ,,	£	£ 516 316 30	£ 516 , 316 30
	Queensland New Caledonia Fiji Islands		1,793 ,, 66 ,, 129 ,,	1,793 ,, 66 ,, 129 ,,	********	2,006 89 144	2,006 89 144
			2,788 cwt.	2,788 cwt.		3,101	3,101
Iron and Steel	Great Britain Victoria South Australia Tasmania New Zealand Queensland South Sea Islands New Caledonia Fiji Islands New Guinea	100 cwt. 84 ,, 2,493 ,, 120 cwt.	65 cwt.  4,593 " 339 " 243 " 6,927 " 62,118 " 88 " 3,405 " 2,509 " 75 "	65 cwt.  4,593 " 339 " 343 " 7,011 " 64,611 " 88 " 3,525 " 2,521 " 75 "	50 42 1,217 64	38 2,543 270 149 4,483 33,7.85 57 1,933 1,753 41	38 2,543 270 199 4,525 35,002 57 1,997 1,758 41
		2,809 cwt.	80,362 cwt.	83,171 cwt.	1,378	45,052	46,430
Iron, Oxide of {	Victoria South Australia New Zealand	2,597 cwt. 520 ,, 572 ,,		2,597 cwt. 520 ,, 572 ,,	451 80 103		. 451 80 103
		3,689 cwt.	•••••••••••••••••••••••••••••••••••••••	3,689 cwt.	634		· 634
	Great Britain Victoria South Australia Tasmania New Zealand Queensland South Sea Islands	275 lbs. 716 lbs. 30 ,, 12,560 ,,	5,719 lbs. 56,507 ,, 2,110 ,, 342 ,, 4,003 ,, 158,611 ,, 4,765 ,,	5,719 lbs. 56,782 ,, 2,110 ,, 1,058 ,, 4,933 ,, 171,171 ,, 4,765 ,,	20 I 299	184 1,596 77 13 122 4.717	184 1,607 77 . 33 123 5,016
Jams and Jellics	New Caledonia Fiji Islands Hong Kong Western Australia China Honolulu	1,018 lbs. 96 ,,	18,639 ,, 17,948 ,, 632 ,, 60 ,, 462 ,,	19,657 ,, 18,044 ,, 632 ,, 60 ,, 462 ,,	32 3 	533 530 20 2 16	565 533 20 2 16
,	Mouritius Mauritius Manila Nagapatam Rotterdam Chili Briti-h Columbia		72 ,, 114 ,, 5,427 ,, 119 ,, 108 ,, 568 ,,	72 " 114 " 5,427 " 119 " 108 " 568 " 144 "		2 4 136 4 3 21 4	2 4 136 4 3 21 4
		14,695 lbs.	54 ", 276,404 lbs.	54 » 291,099 lbs.	366	8,130	8,496
Jewellery	Great Britain Victoria South Australia Tasmania New Zealand Queensland New Caledonia		21 cases 58 ,, 6 ,, 12 ,, 22 ,, 116 ,,	21 cases 58 " 6 " 12 " 116 " 3 "		7,326 6,850 847 1,270 9,721 10,062 673	7,326 6,850 847 1,270 9,721 10,062 673
	Fiji Islands Western Australia Hong Kong San Francisco Honolulu Hamburg Venice		1 " 1 " 1 " 1 " 1 " 1 " 1 " 1 " 1 " 1 "	I ", I ", I ", I ", I ", I ", I ", I ",		100 800 150 7 350 300 365	100 800 150 7 350 300
			248 cases	248 cases		38,821	38,821
Lampware {	Great Britain Victoria Victoria South Australia Tasmania New Zealand Queensland South Sea Islands New Caledonia Fiji Islands Honolulu Hamburg	10 pkgs. 5 " 14 pkgs.	I pkgs.  19 " 7 " 6 " 12 " 137 " 8 " 22 " 68 " 10 " I "	I pkgs.  19 ", 7 ", 6 ", 22 ", 142 ", 8 ", 22 ", 10 ", I ",	65 23	20 85 67 30 116 979 34 231 711 100	20 85 67 30 181 1,002 34 231 731 100
		29 pkgs.	291 pkgs.	320 pkgs.	108	2,388	2,496

#### ${\tt EXPORTS-} continued.$

Articles:   Countries   Produce of the Color)   Prod	Ė				, Quantities.			Value.	i
Lard	-	Articles.		and Manufacture	and other Colonial Produce and	Total.	and Manufacture of the	Foreign, and other Colonial Produce and	Total.
Victoria   South Australia   South See Islands   Victoria   South Australia   Sout	Lard	{	Queensland New Caledonia	343 cwt.	3 "	3 ,, 543 ,,	10  1,140	510 9 712	520 9 1,852
Hong Kong	Lead	···· ··· ··· {	South Australia Tasmania New Zealand Queensland New Caledonia	351 cwt.	402 cwt. 71 ,, 6 ,, 111 ,, 3,292 ,, 96 ,,	402 cwt. 71 ,, 6 ,, 111 ,, 3.292 ,, 96 ,,		354 71 6 98 3,095	354 71 6 98 3,095
Ummantania		. (	Höng Kong	£ 82£ pkgs	1,505 ,, 5,670 cwt.	5,670 cwt.		5,283	5,283
Boots and Shoes   Great Britain   3 pkgs.   24 pkgs.   27 pkgs.   41   244   285   15,105   17,790   17,803   1,444   1,565   15,105   17,790   17,970   1,257   1,576   1,5	er.		Victoria  South Australia  Tasmania  New Zealand  Queensland  South Sea Islands  New Caledonia  Fiji Islands  Western Australia  Mauritius  Java  China	58 ", 34 ", 20 ", 148 ", 151 ", 4 ", 89 ", 11 ", 11 ", 15 ", 42 ", 1 ",	17 ", 10 ", 12 ", 67 ", 138 ", 18 pkgs. 3 ",	75 " 44 " 32 " 215 " 289 " 4 " 107 " 14 " 11 " 15 " 42 "	1,200 / 476 388 4,266 2,725 57 1,142 59 440 346 1,450	888 200 534 4,333 5,888  314 41	2,088 676 922 8,599 8,613 57 1,456 100 440 346 1,450 30
Boots and Shoes     Tasmania   182     \$1.8	Leath		Great Britain Victoria	6,416 pkgs. 3 pkgs. 161 ,,	273 pkgs.  24 pkgs. 1,283 ,,	6,689 pkgs. 27 pkgs. 1,444 ,,	142,473 41 2,685	12,498 244 15,105	285 17,790
Lime-juice   Cattle		Boots and Shoes {	Tasmania  New Zealand Queensland South Sea Islands New Caledonia Fiji Islands Western Australia	182 ", 78 ", 1,471 ", 18 ", 142 ", 88 ", 18 ",	818 ,, 147 ,, 4,904 ,, 43 ,, 149 ,, 168 ,, 56 ,,	1,000 ,, 225 ,, 6,375 ,, 61 ,, 291 ,, 256 ,,	2,704 1,227 32,756 186 2,021 1,336 304	9,468 2,197 72,112 568 3,507 2,145 771	12,172 3,424 104,868 754 5,528 3,481
Cattle   South Australia   166   166   122   21   21   21   21		٠.	•	2,383 pkgs.	8,947 pkgs.	11,330 pkgs.	48,578	125,149	173,727
Cattle { Victoria 45,121 No. 946 No. 46,067 No. 232,463 7,232 239,695 6,825 6,825 700 ,, 4,180 4,180 4,180 4,180 4,180 4,180 4,180 4,180 4,180 4,180 4,180 5,460 ,, 2 No. 5,462 ,, 38,503 50 38,553 53	Lim	2-juice {	South Australia New Zealand Queensland South Sea Islands New Caledonia		169 ,, 122 ,, 6,014 ,, 30 ,,	169 ,, 122 ,, 6,014 ,, 30 ,, 33 ,,		703 4 6	19 21 703 4 6
Cattle Ca					6,474 galls.	6,474 galls.		765	765
Dogs		Cattle	South Australia Tasmania New Zealand Queensland	853 ,, 700 ,, I ,, 5,460 ,,		853 ,, 700 ,, I ,, 5,462 ,,	6,825 4,180 53 38,503	50	6,825 4,180 53 38,553
South Australia   I			1	52,137 No.	948 No.	53,085 No.	282,044	7,282	289,326
	Live Stock.	Dogs {	South Australia Tasmania New Zealand Queensland New Caledonia	I ,, I ,, 2 ,, IO ,, I ,, 2 ,,	1 No.	I ,,, I ,,, 2 ,,, IO ,,, 2 ,,, 2 ,,,	7 10 50 5 10	2	10 7 10 50 7 10
		Goats	Victoria		6 No.	<u> </u>	ļ <u>-</u>		

				Quantities.	· · · · · · · · · · · · · · · · · · ·		Value.	
,	Articles.	Countries to which Exported.	Produce and Manufacture of the Colony.	British, Foreign, and other Colonial Produce and Manufacture.	Total.	Produce and Manufacture of the Colony.	British, Foreign, and other Colonial Produce and Manufacture.	Total
	Horses {	Victoria South Australia Tasmania Queensland New Caledonia Fiji Islands Singapore	1,439 No. 20 " 1 " 1,216 ", 122 " 133 " 6 "	14 No. 116 No. 1 ,,	1,453 No. 20 ,, 1 ,, 1,332 ,, 123 ,, 113 ,, 6 ,,	£ 30,793 450 30 27,276 3,036 3,057 376	£ 208	£ 31,001 - 450 30 31,010 3,086 3,057 376
	`		2,917 No.	131 No.	3,048 No.	65,018	3,992	69,010
	Mules and Asses	Queensland	3 No.		3 No.	50		. 50
Live Stock—contd.	Sheep {	Victoria South Australia Tasmania Queensland South Sea Islands New Caledonia Fiji Islands Singapore	693,228 No. 19,656 ,, 4 ,, 137,252 ,, 45 ,, 5,633 ,, 272 ,, 100 ,,	3 No.	693,231 No. 19,656 ,, 4 ,, 137,291 ,, 45 ,, 5,633 ,, 272 ,, 100 ,,	320,469 11,445 170 53,940 32 3,526 189 80	388	320,619 11,445 170 54,328 32 3,526 189 80
ij	٠		856,190 No.	42 No.	856,232 No.	389,851	538	390,389
	Pigs {	Victoria South Australia New Zealand Queensland New Caledonia	3,127 No. 9 ", 7 ", 32 ", 1 ",		3,127 No. 9 " 7 " 32 " 1 "	6,409 28 75 246		6,409 28 75 246
			3,176 No.	`	3,176 No.	6,763		6,763
-	Poultry {	Victoria South Australia Queensland Fiji Islands Hong Kong	9 coops 1 ;; 18 ;; 6 ;; 1 ;;		9 coops 1 " 18 " 6 " 1 "	21 4 70 30 - 5		21 4 70 30 5
	Birds {	Victoria Tasmania Queensland Fiji Islands Hong Kong San Francisco	35 coops  167 pkgs.  1	ı pkg.	35 coops  167 pkgs.  1 " 13 " 3 " 3 " 18 "	512 2 65 10 12 126	5	130 512 2 70 10 12 126
		•	204 pkgs.	ı pkg.	205 pkgs.	727	5	732
Macl	- ninery {	Great Britain Victoria South Australia Tasmania New Zealand Queensland South Sea Islands New Caledonia Fiji Islands San Francisco	5 pkgs. 14 ,, 5 ,, 431 ,, 395 pkgs. 35 ,,	79 pkgs. 265 ", 62 ", 87 ", 463 ", 4,880 ", 2 ", 159 ", 783 ", 5 "	79 pkgs. 270 ,, 76 ,, 92 ,, 485 ,, 5,311 ,, 2 ,, 554 ,, 818 ,, 5 ,,	15 115 20 245 2,517 831	2,858 5,852 1,179 2,270 4.337 42,763 100 1,318 14,154 85	2,858 5,867 1,294 2,290 4,582 45,280 100 2,149 14,335
			907 pkgs.	6,785 pkgs.	7,692 pkgs.	3,924	74,916	78,840
Machines.	Sewing {	Great Britain Victoria South Australia Tasmania New Zealand Queensland South Sea Islands New Caledonia Fiji Islands Norfolk Island		27 pkgs. 191 " 15 ", 42 " 447 ", 2,480 ", 18 ", 48 ", 38 ", 5 "	27 pkgs. 191 " 15 " 42 " 447 " 2,480 " 18 " 48 " 38 " 5 "		317 884 129 351 4,150 14,518 125 324 393 27	317 - 884 129 351 4,150 14,518 - 125 324 393 27
Mac				3,311 pkgs.	3,311 pkgs.		21,218	21,218
	Weighing	Victoria New Zealand Queensland South Sea Islands New Caledonia Fiji Islands		3 pkgs. 2 " 143 " 6 " 3 " 24 "	3 pkgs.  2 " 143 " 6 " 3 " 24 "		27 62 758 60 38 132	27 62 758 60 38 132
		• •		181 pkgs.	181 pkgs.		1,077	1,077

### STATISTICS-1882.

### 

			· · · · · · · · · · · · · · · · · · ·	Quantities.			Value.	
Articles.		Countries to which Exported.	Produce and Manufacture of the Colony.	British, Foreign, and other Colonial Produce and Manufacture.	Total.	Produce and Manufacture of the Colony.	British, Foreign, and other Colonial Produce and Manufacture.	Total.
Malt	{	Queensland Fiji Islands		15,368 bshls. 30 ,,	15,368 bshls.	£	£ 5,933	£ 5,933 10
				15,398 bshls.	15,398 bshls.		5,943	5,943
Manganese .	{	Great Britain Victoria	20 cwt.′ 26 "	200 cwt.	220 cwt.	3 6.	40	43 6
		-	46 cwt.	200 cwt.	246 cwt.	9	40	49
Manure	{	New Zealand Queensland Mauritius Rotterdam	200 cwt. 436 ,, 6,880 ,, 1,200 ,,		200 cwt. 436 ;; 6,880 ;; 1,200 ;;	65 184 5.314 380		65 184 5,314 380
	_	<b>37</b>	8,716 cwt.		8,716 cwt.	5,943		5,943
Marble		Victoria		14 pkgs. 20 ,, 90 ,, 62 ,, 1 ,, 1 ,, 2 ,, 3 ,, 193 pkgs.	14 pkgs. 20 ,, 90 ,, 62 ,, 1 ,, 2 ,, 3 ,, 193 pkgs.		128 61 265 326 12 8 60 18	128 61 265 326 12 8 60 18
	,	Victorio		<del>-</del> ,		-	-	658
Matches	•••	Victoria South Australia Tasmania New Zealand Queensland South Sea Islands New Caledonia Fiji Islands	<u> </u>	160 pkgs. 45 " 28 " 565 " 1,236 " 86 ", 217 " 169 " 2,506 pkgs.	160 pkgs.  45 " 28 " 565 " 1,236 " 86 " 217 " 169 " 2,506 pkgs.		658 303 103 1,711 5,553 318 1,200 669	303 103 1,711 5,553 318 1,200 669
		Victoria		460 pkgs.	460 pkgs.		566	566
Mats and Matti	ng {	South Australia Tasmania New Zealand Queensland South Sea Islands New Caledonia Fiji Islands Honolulu	1 pkg. 11 ,, 1 ,, 2 pkg.	2 ;; 40 ;; 565 ;; 220 ;; 2 ;; 69 ;; 6 ;;	2 " 40 " 566 " 231 " 3 " 25 " 71 " 6 "	8 39 2	6 80 630 590 -4 50 133	6 80 638 629 6 50 141 85
			15 pkgs.	1,389 pkgs.	1,404 pkgs.	57	2,144	2,201
Metal (Old)	,	Hong Kong		3,359 ćwt.	3,359 cwt.		7,087	7,087
*Minerals	•••	Great Britain	94 cwt.		94 cwt.	970		970
Mohair	{	Great Britain Victoria	2,894 lbs. 900 "		2,894 lbs. 900 ,,	201 45		201 45
			3,794 lbs.	************	3,794 lbs.	246		246
Molasses and Tr	reacle {	Great Britain Victoria South Australia Tasmania New Zealand Queensland South Sea Islands New Caledonia Fiji Islands	17,737 cwt. 132 ,, 9 ,, 512 ,, 566 ,, 11 ,, 7 ,, 6 ,,	3 cwt. 1 ,, 84 ,, 3	3 cwt. 17,738 ,, 132 ,, 9 ,, 512 ,, 650 ,, 14 ,, 7 ,, 6 ,,	9,355 150 10 367 744 12 8	115 2	9,356 150 10 367 859 14 8
			18,980 cwt.	91 cwt.	19,071 cwt.	10,653	120	10,773
I		Great Britain Victoria South Australia		48 lbs. 11,472 ,, 288 ,,	48 lbs. 11,472 ,, 288 ,, 1,128 ,,		516 17 62	516 17 62
Mustard	}	Tasmania  New Zealand Queensland South Sea Islands  New Caledonia  Fiji Islands		1,128 ,, 86 ,, 20,295 ,, 324 ,, 4,956 ,, 1,564 ,,	86 ,, 20,295 ,, 324 ,, 4,956 ,, 1,564 ,,		5 1,277 14 239 90	5 1,277 14 239 90

\* Not classified.

### STATISTICS—1882.

				Quantities.			Value.	
Articles.		Countries to which Exported.	Produce `and Manufacture of the Colony.	British, Foreign, and other Colonial Produce and Manufacture.	Total.	Produce and Manufacture of the Colony.	British, Foreign, and other Colonial Produce and Manufacture.	Total
Nails		Victoria South Australia Tasmania New Zealand Queensland South Sea Islands New Caledonia Fiji Islands Norfolk Island Hong Kong Honolulu		482 cwt.  114 ,, 63 ,, 323 ,, 4,070 ,, 94 ,, 789 ,, 632 ,, 1 ,, 6 ,, 2 ,, 6,576 cwt.	482 cwt.  114 ,, 63 ,, 323 ,, 4,070 ,, 94 ,, 789 ,, 632 ,, 1 ,, 6 ,, 2 ,, 6,576 cwt.	£	£ 531 124 66 456 4,422 97 873 724 1 8 3 7,305	£ 531 124 66 456 4,422 97 873 724 1 8 3 7,305
Naphtha	{	Victoria Queensland		50 galls.	50 galls.		10,	10
			•••••	119 galls.	119 galls.		22	22
(Metal		Great Britain		15,736 cwt.	15,736 cwt.		157,360	157,360
Nickel Ore	{	Great Britain Hamburg		752 cwt. 950 ,,	752 cwt. 950 ,,		783 675	783 675
				1,702 cwt.	1,702 cwt.		1,458	1,458
Nuts		Great Britain Victoria Tasmania New Zealand Queensland South Sea Islands New Caledonia Fiji Islands San Francisco		736 lbs. 1,008 ,, 1,348 ,, 317 ,, 15,219 ,, 350 ,, 9,236 ,, 448 ,, 707 ,,	736 lbs. 1,008 ,, 1,348 ,, 317 ,, 55,219 ,, 350 ,, 9,236 ,, 448 ,, 707 ,,		20 106 51 12 379 12 302 11	20 106 51 12 379 12 302 11
Oakum		South Australia New Zealand Queensland South Sea Islands New Caledonia Fiji Islands Honolulu		29,369 lbs.  2 bales 10 " 263 " 3 " 45 " 19 " 24 " 366 bales	29,369 lbs.  2 bales 10 ,, 263 ,, 3 ,, 45 ,, 19 ,, 24 ,, 366 bales		907 18 314 2 46 25 16 423	907 2 18 314 2 46 25 16 423
Oars	:	Victoria Tasmania New Zealand Queensland South Sea Islands New Caledonia Fiji Islands New Guinea	4 No. 16 ,, 14 ,, 58 ,, 5 ,, 6 No.	83 No. 1,069 ,, 239 ,, 642 ,, 902 ,, 24 ,, 2,959 No.	4 No. 16 ,, 97 ,, 1,127 ,, 244 ,, 642 ,, 908 ,, 24 ,, 3,062 No.	4 13 7 44 2 3 73	31 524 110 271 346 8	4 13 38 568 112 271 349 8 1,363
Oatmeal	::{	Victoria South Australia Queensland New Caledonia Fiji Islands	12 cwt. 4 cwt. 16 cwt.	2 cwt. 44 " 3,855 " 22 " 17 " 3,940 cwt.	2 cwt. 44 " 3,867 ", 22 ", 21 ", 3,956 cwt.	12 3	2 45 3,995 18 22 4,082	2 45 4,007 18 25 4,097
(Black	{	Victoria Queensland		20½ tuns 6½ ,, 26¾ tuns	20¼ tuns 6½ ,, 26¾ tuns		690 239 929	690 239 929
Oil Castor		Great Britain Victoria South Australia Tasmania New Zealand Queensland South Sea Islands New Caledonia Fiji Islands Hong Kong Singapore China		734 galls. 3,123 ,, 40 ,, 483 ,, 2,487 ,, 21,490 ,, 4,188 ,, 1,682 ,, 2,854 ,, 87 ,, 540 ,,	734 galls. 3,123 ,, 40 ,, 483 ,, 2,487 ,, 21,490 ,, 4,188 ,, 1,682 ,, 2,854 ,, 87 ,, 540 ,,		129 546 10 77 487 4,064 1 720 301 764 11	129 546 10 77 487 4,064 1 720 301 764 11
	•			37,710 galls.	37,710 galls.	•••••••	7,212	7,212

				Quantities.			Value,	
	Articles.	Countries to which Exported.	Produce and Manufacture of the Colony.	British, Foreign, and other • Colonial Produce and Manufacture.	Total.	Produce and Manufacture of the Colony.	British, Foreign, and other Colonial Produce and Manufacture.	Total.
					<del></del>	£	£	£
		Great Britain		500 galls.	500 galls.	•••••	96	96 504
		Victoria South Australia	***********	2,570 ,, 40 ,,	2,570 ,, 40 ,,		504	5 <b>04</b> 8
		Tasmania		1,130 ,,	1,130 ,,		221	221
·		New Zealand	***************************************	830 "	830 "		160	160
	China	Queensland		10,025 ,,	10,025 ,,	*******	1,921	1,921 26
		South Sea Islands New Caledonia	************	130 ,, 1,740 ,,	130 ,, 1,740 ,,		339	339
		Fiji Islands		1,010 ,,	1,010 ,,		195	195
		Hong Kong	••••	1,058 ,,	1,058 ,,	•••••	198	198
		Mauritius China		20 ,, 60 ,,	20 ,, 60 ,,	*********	4	4 11
				19,113 galls.	19,113 galls.		3,683	3,683
		Victoria		19,113 Editor	19,1-13 gazza		9	9 .
	. (	Victoria Queensland	***************************************	3 "	3 ,,		99	99
	Cocoa-nut	New Caledonia	•••••	$6\frac{3}{4}$ ,,	6 <del>3</del> "		220	220
	(	Fiji I-lands	•••••	34 "	34 ,,		108	108
				13½ tuns	134 tuns		436	436
	٢	Great Britain ·		500 galls.	500 galls.		43	43
	. [	Victoria	••••••	2,024 ,,	2,024 ,, 2,024 ,,		165 158	165 158
j		South Australia Tasmania		2,024 ,, 72 ,,	2,024 ,, 72 ,,		7	7
Oil—		New Zealand		448 "	448 "		41	41
contd.		Queensland South Sea Islands		14,244 ,,	14,244 ,, 6,680 ,,		1,210 512	1,210 512
		New Caledonia	80 galls.	32,694 ,,	3 <sup>2</sup> ,774 ,,	7	2,471	2,478
		Fiji Islands		12,976 ,,	12,976 .,		975	975
	77	Hong Kong China		864 ,, 256 ,,	864 ,, 256 ,,		67	67 23
	Kerosene {	Java		250 ,, 120 ,,	250 ,, 120 ,,		11	11
	ĺ	Calcutta	•	56 ,,	.56 <b>"</b>		_5_	5. 16
	]	Mauritius Honolulu		184 ,,	184 " 32 "		16	10 2
		San Francisco		3 <sup>2</sup> ,, 176 ,,	32 ,, 176 ,,		16	16
	[	New Guinca		64 ,,	64 "		. 5	5
		Chili Manilla		80 ,,	80 ,, 40 ,,		7 3	7 3
	·	British Columbia	**************	32 ,,	3 <sup>2</sup> ,,	*******	3	3
	ļ	Rotterdam	• • • • • • • • • • • • • • • • • • • •	24 ,,	24 ,,		2	2
		·	80 galls.	73,590 galls.	73,670 galls.	. 7	5,742	5,749
	ر ا	Great Britain		4 galls.	4 galls.		2	2
•		Victoria   South Australia	•••••	238 ,,	238 ,, 23 ,,		107	107
	Salad	New Zealand		23 ", 256 ",	<sup>2</sup> 3 ,, <sub>25</sub> 6 ,,		87	87
	Sa.au j	Queensland		1,036 "	1,036 ,,	•••••	489	489 11
		South Sca Islands   New Caledonia		20 ,,	20 ,, 112 ,,		54	54 ·
		Fiji Islands		152 ,,	152 ,,	••••••	69	69
	]			1,841 galls.	1,841 galls.		832	832
	Sperm {	Great Britain	,	2 tuns	2 tuns		140 <sup>7</sup> 260	140 260
	• • • • • • • • • • • • • • • • • • •	Victoria		4 "	4 "		.	
	_			6 tuns	6 tuns	60-	400	400
	[	Great Britain	5,361 galls.	830 galls.	6,191 galls. 12,281 ,,	685 629	167 922	852 1,551
	}	South Australia		546 "	606 ,,	14	106	120
	1 . 1	Tasmania	i	216 ,,	5,008 ,,		987	41 987
		New Zealand Queensland	11-	5,008 ,,	13,870 ,,	224	2,446	2,670
	. !	South Sea Islands		892 ,,	892 "		179 609	179 609
1	1	New Caledonia Fiji Islands	i .	2,845 ,, 3,663 ,,	2,845 ,, 3,663 ,,		868	868
	All other {	Hong Kong	1	1,014 ,,	1,014 ,,		175	175
1	!	China San Francisco	ł	331 ,,	331 " 414 "		56 81	56 ' 81
		Honolulu	t .	4 <sup>14</sup> ,,	61 ,,		, II	11
ļ		Mauritius		25 ,,	25 "		5	5
1		Japan Chili	• • • • • • • • • • • • • • • • • • • •	90 ,, 45 ,,	90 ,,		20 9	20 9
i ·	}	Java		45 ,,	10 ,,		2	2
1		British Columbia		60 ,,	60 "		12	12
	(	Rotterdam		20 ,,	20 ,,		4	4
1				33,794 galls.	47,642 galls.		6,700	8,252

			Quantities.		)	Value.	
Articles.	Countries to which Exported.	Produce and Manufacture of the Colony.	British, Foreign, and other Colonial Produce and Manufacture.	Total.	Produce and Manufacture of the Colony.	British, Foreign, and other Colonial Produce and Manufacture.	Total.
Oilmen's Stores {	Great Britain Victoria South Australia Tasmania New Zealand Queensland South Sea Islands New Caledonia Fiji Islands Venice	15 pkgs. 3 " 81 ", 326 pkgs. 25 ", 38 ",	95 pkgs. 160 ,, 34 ,, 34 ,, 2,611 ,, 52 ,, 484 ,, 438 ,, 2 ,,	15 pkgs. 98 " 241 ", 34 " 34 " 2,937 " 77 " 522 ", 519 "	£ 29 6 159 528 43 78 173	£	£ 29 185 471 75 62 5,698 190 1,332 1,303 45
Onions {	Victoria South Australia New Zealand Queensland South Sea Islands New Caledonia Fiji Islands	569 pkgs.  5 cwt. 102 ,,  2,395 cwt. 25 ,, 1,647 ,, 88 ,,	3,910 pkgs.  225 cwt. 82 ,, 140 ,, 7,671 ,, 1,059 cwt. 73 ,,	4,479 pkgs.  230 cwt. 184 ", 140 ", 10,066 ", 25 ", 2,706 ", 161 ",	710 6 518	8,374 86 27 36 1,891  311 25	9,390 88 56 36 2,601 6 829 56
Opium {	South Australia New Zealand Queensland South Sea Islands Fiji Islands	4,262 cwt.	9,250 cwt.  436 lbs. 1,302 ,, 4,228 ,, 16 ,, 46 ',	13.512 cwt.  436 lbs. 1,302 ,, 4,228 ,, 16 ,, 46 ,,	1,296	2,376 910 2,810 9,310 35 103	. 3,672 910 2,810 9,310 35 103
Oysters (Fresb)	Victoria South Australia Tasmania Queensland New Caledonia	7,884 bags 22 ", 316 ", 529 ", 4 ",	6,028 lbs.	6,028 lbs.  9,550 bags 22 ,,,,,,,,,,,,,,,,,,,,,,,,,,,,,,,,,,,	9,359 31 443 529 6	13,168 1,896 	13,168 11,255 31 443 529 6
Paint	Great Britain Victoria South Australia Tasmania New Zealand Queensland South Sea Islands New Caledonia Fiji Islands Hong Kong China	8,755 bags	1,666 bags  42 cwt.  1,232 ,, 77 ,, 19 ,, 456 ,, 2,797 ,, 124 ,, 363 ,, 344 ,, 121 ,,	10,421 bags  42 cwt.  1,232 " 77 " 19 " 456 " 2,797 " 124 " 363 " 344 " 121 "	10,368	1,896 75 1,921 156 39 856 4,526 200 652 633 158	12,264 75 1,921 156 39 856 4,526 200 652 633 158
Painters' Materials	San Francisco  Queensland  Great Britain		7 ", 199 ", 5,781 cwt. 4 pkgs.	7 " 199 ", 5,781 cwt. 4 pkgs.		9,546 35 2	9,546 35 2
Paper-hangings	Victoria South Australia New Zealand Queensland South Sea Islands		1 pkgs. 59 " 1 " 81 " 13 " 1 " 156 pkgs.	1 pkgs. 59 " 1 " 81 " 13 " 1 " 156 pkgs.		355 3 245 79 2	355 3 245 79 2
Paraffine Wax	Great Britain Great Britain New York Hamburg	500 cwt.	888,830 lbs. 9,184 ,, 5,040 ,,	'500 cwt.  888,830 lbs. 9,184 ,, 5,040 ,,	600	53,413 577 309	53,413 577 309
Pepper and Spices	Victoria South Australia Tasmania New Zealand Queensland South Sea Islands New Caledonia Fiji Islands		903,054 lbs.  12,449 lbs. 1,387 " 3,371 " 27,251 " 6,295 " 72 " 10,317 " 1,192 "  62,334 lbs.	903,054 lbs.  12,449 lbs. 1,387 ,, 3,371 ,, 27,251 ,, 6,295 ,, 72 ,, 10,317 ,, 1,192 ,, 62,334 lbs.		329 257 180 1,255 399 4 364 61	54,299 329 257 180 1,255 399 4 364 61

EXPORTS—continued.

Pitch, Tar, and Resin   South Australia   South Australia   Tasmania   13   13   13     23   22   22   22			· · · · · · · · · · · · · · · · · · ·	Quantities.			Value.	-
Photographic Materials	Articles.		and Manufacture	and other Colonial Produce and	Total.	and Manufacture of	Foreign, and other Colonial Produce and	Total,
Photographic Materials	Phormium Tenax	Queensland		327 bales	327 bales			
Photographic Materials    New Zealand			,				1 1	,
Photographic Materials		NT /2 1 3	•••••	ا تَـا		1	1	
New Calcolonia   13	Photographic Materials	Queensland		141 ,,	141 ,,	······	1,041	1,041
Western Australis   2			************			Į.		_
Great Britain				. "				-
Victoria		7,000011 22001119					·	
South Australia   131   131   241   241   241   23   23   23   23   23   241	. (				34 cases			
Tasmania		1	*************		.,	ł.	1 1	
Pickles and Sauces		Tasmania		14 ,,	14 ,,		23	23
Pickles and Sauces   South Sea Islands   So   So   157   1			****************			1		
Fiji Islands	Pickles and Sauces	South Sea Islands		89 "	89 "		157	157
China								
Mauritius		01.		1 6 1	-			
Great Britain		Mauritius		ا د " ا	6 "		6	. 6
Creat Britain   4 pkgs   19 pkgs   23 pkgs   421   2,152   2,573	. (	France	************	4 ,,	4 ,,	•••••	. 6	6
Victoria				4,160 cases	4,160 cases		7,243	7,243
South Australia	ſ							
New Zealand   Queensland   Qu		South Australia					197	236
Pictures and Paintings   Queensland   3			T nkgg			,	1	
Fiji Islands	Pictures and Paintings	Queensland	l .	1 !	220 "		2,881	2,896
Hong Kong				l 2 ''	2	********		
Brindisi		Hong Kong	0	•••••	Ι ",			6
Pipes (Tobacco)			1 "		_			
Pipes (Tobacco)   Victoria			29 pkgs.	491 pkgs.	520 pkgs.	647	11,920	12,567
Pipes (Tobacco)   South Australia   Tasmania   Tisman	. (							_
Pipes (Tobacco)   New Zealand   Queensland   South Sea Islands   New Caledonia   South Sea Islands   Sou		South Australia						
Queensland   South Sea Islands   166   166   134   1	Pines (Tobacco)			5.	7			
New Caledonia   Fiji Islands   Sij	Tipes (Tobacco)	Queensland		925 "	925 "		1,311	. 1,311
Fiji Islands		1 ~						
Pitch, Tar, and Resin   Great Britain   37 pkgs.   37 pkgs.   98   30   54   84   84   85   85   85   85   85		Fiji Islands		97 "	97 ,,		-	
Pitch, Tar, and Resin	[	Greet Britain		1,548 pkgs.			-2,258	
Pitch, Tar, and Resin   Tasmania   13 ",   13 ",   23   23   23   23   23   23   23   2		Victoria		1 ^	93 "	30		- 84
Pitch, Tar, and Resin		l .		, ,,	l " .	5	1 1	6 22
South Sea Islands   2   11   13   13   1   5   6     New Caledonia   40   85   125   45   96   141     Fiji Islands   94   46   140   140   75   35   110     419 pkgs   930 pkgs   1,349 pkgs   416   746   1,162     Creat Britain   453 pkgs   62 pkgs   515 pkgs   3,177   299   3,476     Victoria   707   205   912   2,437   660   3,097     South Australia   33   2   35   170   143   313     Tasmania   28   10   38   78   20   98     New Zealand   659   25   684   1,401   878   2,279     Queensland   870   34   904   3,173   285   3,458     South Sea Islands   14   14   34     34     New Caledonia   73   26 pkgs   99   279   135   414     Fiji Islands   62   5   67   147   16   163     Western Australia   8   8   29     29     Madras   3   3   3   3   3   13     13     Calcutta   1   1   1   1   1   2     2	Pitch, Tar, and Resin	New Zealand	h ~ -		17 ,,	23		23 672
Fiji Islands	}	South Sea Islands		ΙΙ "		I	5	6
Great Britain				1 .>			1 - 1	141
Victoria   707   205   912   2,437   660   3,097     South Australia   33   2   35   170   143   313     Tasmania   28   10   38   78   20   98     New Zealand   659   25   684   1,401   878   2,279     Queensland   870   34   904   3,173   285   3,458     South Sea Islands   14   14   34     34       Plants and Seeds   New Caledonia   73   26 pkgs   99   279   135   414     Fiji Islands   62   5   67   147   16   163     Western Australia   8     8   29     29     Madras   3   3   3   3   13     13     Calcutta   1   1     1   1   2     2		-						1,162
South Australia   33 ,,   2 ,,   35 ,,   170   143   313     Tasmania   28 ,,   10 ,,   38 ,,   78   20   98     New Zealand   659 ,,   25 ,,   684 ,,   1,401   878   2,279     Queensland   870 ,,   34 ,,   904 ,,   3,173   285   3,458     South Sea Islands   14 ,,     14 ,,   34     34     Plants and Seeds   New Caledonia   73 ,,   26 pkgs   99 ,,   279   135   414     Fiji Islands   62 ,,   5 ,,   67 ,,   147   16   163     Western Australia   8 ,,     8 ,,   29     29     Madras   3 ,,   3 ,,   3 ,,   3 ,,   3 ,,   3 ,   13 ,,   3 ,     Calcutta   1 ,,     1 ,,   2     2	<u> </u>	I .						3,476 3,007
Tasmania   28 ,   10 ,   38 ,   78   20   98     New Zealand   659 ,   25 ,   684 ,   1,401   878   2,279     Queensland   870 ,   34 ,   904 ,   3,173   285   3,458     Plants and Seeds   New Caledonia   73 ,   26 pkgs   99 ,   279   135   414     Fiji Islands   62 ,   5 ,   67 ,   147   16   163     Western Australia   8 ,     8 ,   29       Madras   3 ,     3 ,   13     13     Calcutta   1 ,     1 ,   2     2	]	South Australia		1 7		170	143	313
Queensland   870   34   904   3,173   285   3,458     Plants and Seeds   New Caledonia   73   26 pkgs.   99   279   135   414     Fiji Islands   62   5   67   147   16   163     Western Australia   8   8   29     29     Madras   3   3   3   13     13     Calcutta   1   1   1   1   2   22			28 ,,					2,279
Plants and Seeds   New Caledonia   73		Queensland	870 ,,		904 ,,	3,173	285	3,458
Fiji Islands 62 ,, 5 ,, 67 ,, 147   16   163	Plants and Seeds			26 pkgs.			135	414
Madras 3 ,, 3 ,, 13 13   Calcutta 1 ,, 2 2		Fiji Islands	62 ,,		67 ,,	147	16	163
		Madras	3 "		3 "	13	1 '1	13
Ceylon 3 ,,   3 ,,   13   13		C 1			.,	1.3		2 13
San Francisco 18 ,, 5 pkgs. 23 ,, 58 7 65		San Francisco	. 18 ,,		23 .,,	58	. 7	65 30
		TOUGHTH		<u> </u>		-		
2,933 pkgs. 374 pkgs. 3,307 pkgs. 11,041 2,443 13,484		· · · · · · · · · · · · · · · · · · ·	2,933 Pkgs.	!	Į.		2,443	13,484

# STATISTICS—1882.

				Quantities.			Value.	
	Articles.	Countries to which Exported.	Produce and Manufacture of the Colony.	British, Foreign, and other Colonial Produce and Manufacture.	Total.	Produce and Manufacture of the Colony.	British, Foreign, and other Colonial Produce and Manufacture.	Total.
Potatoe	25. <b></b>	Victoria South Australia Queensland South Sea Islands New Caledonia Fiji Islands	364 cwt. 165 ,, 19,141 ,, 80 ,, 7,465 ,, 435 ,,	3,086 cwt. 301 ,, 80,898 cwt. 12,352 cwt. 170 ,,	3.450 cwt. 466 " 100,039 " 80 " 19,817 " 605 "	£ 97 47 5,013 25 1,993	£ 995 81 18,384 3,087 51	£ 1,092 128 23,397 25 5,080 178
<u> </u>  -			27,650 cwt.	96,807 cwt.	124,457 cwt.	7,302	22,598	29,900
Preserv	res	Great Britain Victoria South Australia Tasmania New Zealand Queensland South Sea Islands New Caledonia Fiji Islands Hong Kong Calcutta Rotterdam	1	4,416 lbs. 3,072 ,, 2,506 ,, 370 ,, 240 ,, 75,326 ,, 1,612 ,, 4,106 ,, 4,468 ,, 348 ,, 96 ,, 48 ,,	4,416 lbs. 3,072 ,, 2,506 ,, 370 ,, 240 ,, 75,326 ,, 1,612 ,, 4,106 ,, 4,468 ,, 348 ,, 96 ,, 48 ,,		158 120 91 12 9 2,755 57 151 157 12 3	158 120 91 12 9 2,755 57 151 157 12
				96,608 lbs.	96,608 lbs.		3,526	3,526
Printin	g Materials	Great Britain Victoria South Australia Tasmania New Zealand Queensland South Sea Islands New Caledonia Fiji Islands Honolulu San Francisco	5 pkgs. 2 ,, 2 pkgs. 17 ,, 1 pkg.	4 pkgs. 279 " 4 " 3 " 100 " 578 " 4 " 13 " 1 " 9 "	4 pkgs. 284 " 6 " 3 " 102 " 595 " 4 " 13 " 2 " 9 " 1 "	8 134	25 2,386 23 37 1,413 5,963 20 58 10 96	25 2,408 63 37 1,421 6,097 20 58 12 96
			27 pkgs.	996 pkgs.	1,023 pkgs.	206	10,041	10,247
	Bacon and Hams.	Victoria South Australia Queensland South Sea Islands New Caledonia Fiji Islands Hong Kong New Guinea China Java France	1,163 lbs. 1,957 " 51,772 " 420 " 16,288 " 3,319 " 224 " 112 "	1,332 lbs. 2,140 ,, 23,593 ,, 1,865 ,, 11,981 ,, 25,546 ,, 782 ,, 120 ,, 120 ,, 120 ,, 112 ,,	2,495 lbs. 4,097 " 75,365 " 2,285 " 28,269 " 5,865 " 1,006 " 232 " 120 " 290 " 112 "	47 70 1,867 15 614 122 9 3	63 103 1,187 85 603 137 39 5 5	110 173 3,054 100 1,217 259 48 8 5
			75,255 lbs.	44,881 lbs.	120,136 lbs.	2,747	2,248	4,995
Provisions.	Beef	Great Britain Victoria Queensland South Sea Islands New Caledonia Fiji Islands Mauritius Ceylon New Guinea	3 cwt.  87 "  1,789 "  910 "  1,175 "  245 "  540 "  5 "  2 "	119 cwt.	3 cwt. 87 " 1,789 " 910 " 1,294 " 540 " 5 " 2 ";	5 137 2,233 1,160 1,510 327 672 8	146	5 137 2,233 1,160 1,656 327 672 8
<b>.</b> .		·	4,756 cwt.	119 cwt.	4,875 cwt.	6,055	146	6,201
	Chinese	South Australia Queensland South Sea Islands		9 pkgs. 131 " 5 " 13 "	9 pkgs. 131 " 5 " 13 "		10 123 10 19	10 123 10 19
				158 pkgs.	158 pkgs.		162	162
	Pork	Victoria South Australia Queensland South Sea Islands New Caledonia Fiji Islands	8 cwt. 39 " 4 " 74 " 3 "	30 cwt.	30 ewt. 8 ,, 44 ,, 4 ,, 74 ,, 3 ,,	16 82 10 171 6	10	80 ,16 ,92 ,10 ,171 ,6
ł	•		128 cwt.	35 cvt.	163 cwt.	285	90	375

#### 

			Quantities.		<del></del>	Value.	
Articles.	Countries to which Exported.	Produce and Manufacture of the Colony.	British, Foreign, and other Colonial Produce and Manufacture.	Total.	Produce and Manufacture of the Colony.	British, Foreign, and other Colonial Produce and Manufacture.	Total.
Preserved Meats and Extracts	Great Britain Victoria South Australia Tasmania New Zealand Queensland South Sea Islands New Caledonia Fiji Islands Hong Kong	73,975 cases 34 ", 60 ", 9 ", 95 ", 429 ", 548 ", 2,593 ", 1,200 ", 1,153 ",	36,884 cases 8 ,, II ,, 3 cases 4 ,, 7 cases 12 ,,	110,859 cases 42 ,, 71 ,, 9 ,, 98 ,, 433 ,, 548 ,, 2,600 ,, 1,212 ,,	£ 130,039 45 99 34 203 974 1,298 3,845 2,277	£ 63,306 ' 14 27	£ 193,345 59 126 34 209 1,000 1,298 3,865 2,309
	Calcutta Mauritius New Guinea Singapore Java Venice	3 " 43 " 3 " 125 " 1,212 ",		1,153 " 3 " 43 " 125 " 1,212 " 5 "	2,042 5 83 4 246 2,399 8		2,042 
Meat, Fresh (Frozen)	Great Britain Victoria	10,231 cwt. 3,551 ,,	36,929 cases	10,231 cwt. 3,551 ,,	143,601 18,282 4,628	63,431	207,032 
	Victoria	13.782 cwt.	107 pkgs.	13,782 cwt.	22,910	157	22,910
Vegetables (Preserved)	South Australia New Zealand Queensland South Sea Islands New Caledonia Fiji Islands	18 pkgs.	96 ,, 3 ,, 798 ,, 1 ,, 116 ,, 118 ,,	96 ,, 3 ,, 816 ,, 1 ,, 116 ,, 118 ,,	20	157 3 1,252 2 214 148	157 3 1,272 2 214 148
	Victoria South Australia New Zealand	18 pkgs.	1,239 pkgs. 5 pkgs.	1,257 pkgs.  222 pkgs.  5 " 3 "	78 6	1,933  7	78 78 7
Vegetables (Green)	Queensland South Sca Islands. New Calcdonia Fiji Islands New Guinea	101 ,, 19 ,, 240 ,, 93 ,, 1 ,, 679 pkgs.	136 pkgs.  56 pkgs.  8 ".  205 pkgs.	3 ", 237 ", 19 ", 296 ", 101 ", 1 ", 884 pkgs.	157 23 344 69 ——————————————————————————————————	75 14 243	304 23 419 83 2
Pulu {	Queensland New Caledonia		3 bales 2 ,,	3 bales		11 9	9
Pyrites {	Great Britain Victoria Hamburg	396 cwt. 108 ,, 100 ,, 604 cwt.	5 bales	5 bales  396 cwt. 108 ,, 100 ,, 604 cwt.		835 60 170 1,065	835 60 170 1,065
Quicksilver {	Victoria Tasmania Queensland		338 bottles 12 ,, 439 ,, 789 bottles	338 bottles 12 ,, 439 ,, 789 bottles		2,508 105 3,310 5,923	2,508 105 3,310 5,923
	Great Britain Victoria South Australia Tasmania New Zealand Queensland South Sea Islands New Caledonia Fiji Islands		77 cwt. 3,666 ,, 39 ,, 241 ,, 1,972 ,, 9,870 ,, 955 ,, 12,131 ,, 4,084 ,,	77 cwt. 3,666 ,, 39 ,, 241 ,, 1,972 ,, 9,870 ,, 955 ,, 12,131 ,, 4,084 ,,		75 2,509 34 169 1,591 8,291 854 9,175 3,305	75 2,509 34 169 1,591 8,291 854 9,175 3,305
Rice	Hong Kong Mauritius China Singapore New Guinea Honolulu Rotterdam Rangoon Chili		163 ,, 4 ,, 58 ,, 11 ,, 22 ,, 8 ,, 5 ,, 8 ,,	163 ", 4 ", 58 ", 11 ", 22 ", 8 ", 5 ", 8 ",		154 4 57 10 22 7 5 5	154 4 57 10 22 7 5 5
	France San Francisco		33,333 ewt.	33,333 ewt.		26,288	26,288

### STATISTICS—1882.

#### ${\tt EXPORTS--} continued.$

,			Quantities.	- Company of the Comp		Value.	
Articles.	Countries, to which Exported.	Produce and Manufacture of the Colony.	British, Foreign, and other Colonial Produce and Manufacture.	Total.	Produce and Manufacture of the Colony.	British, Foreign, and other Colonial Produce and Manufacture.	Total.
	Great Britain Victoria South Australia Tasmania	1 pkgs. 14 ,, 27 ,,	4 pkgs. 21 ,, 26 ,, 9 ,,	5 pkgs. 35 " 53 "	£ 2 257 559 289	£ 134 176 310	£ 136 433 869 432
Suddlery and Harness	New Zealand Queensland South Sea Islands New Caledonia Fiji Islands	43 " 496 " 14 " 69 "	10 ,, 409 .,, 10 ,, 70 ,, 18 ,,	53 » 905 » 24 » 139 »	451 10,783 124 987 427	154 5,141 169 - 765 298	605 15,924 293 1,752
, .	Honolulu San Francisco Western Australia Hong Kong	23 ,, I ,, I ,,	I ,,	24 ,, 2 ,, I ,,	955 15 20 10	16	971 25 20 10
,		739 pkgs.	579 pkgs.	1,318 pkgs.	14,879	7,316	22,195
Sago	Tasmania  New Zealand  Queensland  South Se 1 Islands  Fiji Islands		3,360 lbs. 560 ,, 4,311 ,, 112 ,, 526 ,,	3,360 lbs. 560 ,, 4,311 ,, 112 ,, 526 ,,		42 9 74 2 8	42 9 74 2 8
	2.30 2000100 ,		8,869 lbs.	8,869 lbs.		135	135
· .	Great Britain Victoria		1,108 cwt.	1,108 cwt.		200	200
Salt	South Australia Tasmania New Zealand Queensland South Sea Islands		129 ,, 16 ,, 67 ,, 2,579 ,, 179 ,,	129 ,, 16 ,, 67 ,, 2,579 ,,		33 3 16 723 45	33 3 16 723 45
	New Caledonia Fiji Islands		3,492 ,, 651 ,,	3,492 ,, 651 ,,		667 163	667 163
,			8,271 cwt.	8,271 cwt:		1,865	1,865
Salt (Rock)	South Australia New Zealand Queensland Fiji Islands		70 cwt. 100 ,, 130 ,, 10 ,,	70 cwt. 100 ,, 130 ,, 10 ,,		11 15 19 2	11 15 19 2
			310 cwt.	310 cwt.		47	47
Saltpetre	Victoria New Zeoland Queensland New Caledonia		100 cwt. 20 ,, 20 ,, 9 ,,	100 cwt. 20 ,, 20 ,, 9 ,,		151 31 26 13	151 31 26 13
			149 cwt.	149 cwt.		221	221
Sarsaparilla {	Victoria South Australia Tasmania Queensland South Sea Islands	4 galls.	91 galls 56 ,, 90 ,, 569 ,,	91 galls. 56 ,, 90 ,, 573 ,,	2	75 62 88 537	75 62 88 539
l	New Caledonia Fiji Islands		82 ,, 35 ,,	82 " 35 »		77 30	77 30
		4 galls.	925 galls.	929 galls.	2	871	873
Shale (Kerosene)	Great Britain Victoria Tasmania New Zenland Queensland Java	11,542 tons 4,457 " 255 " 404 " 84 " 300 "	•	11,542 tons 4,457 " 255 " 404 " 84 " 300 "	25,559 10,961 413 878 207 750		25,559 10,961 413 878 207 750
	San Francisco Hamburgh Rotterdam Buenos Ayres	8,742 ,, 452 ,, 9,334 ,, 408 ,,		8,742 ,, 452 ,, 9,334 ,, 408 ,,	18,792 960 20,277 918		18,792 960 20,277 918
Ship Chandlery	Victoria South Australia Tasmania New Zealand Queensland South Sea Labards	2 pkgs. 1 ,,, 4 pkgs.	22 pkgs. 2 ,, 6 ,, 2 ,, 322 ,,	35,978 tons  24 pkgs.  3 " 6 " 2 " 326 "	79,715	120 ·6 19 45 2,244	79,715 141 16 19 45 2,337
	South Sea Islands New Caledonia Fiji Islands Manilla	3 þkgs.	1 ,, 23 ,, 52 ,, 25 ,,	23 ,, 55 ,, 25 ,,	31	12 162 384 150	162 162 415 150
		10 pkgs.	455 pkgs.	465 pkgs.	155	3,142	3,297

				Quantities.	······································	]	Value.	· · · · · · ·
	Articles	Countries to which Exported.	Produce and Manufacture of the Colony.	British, Foreign, and other Colonial Produce and Manufacture.	. Total.	Produce and Manufacture of the Colony.	British, Foreign, and other Colonial Produce and Manufacture.	. Total.
Shoo	oks and Staves $\ldots igg\{$	Victoria Queensland South Sea Islands New Caledonia	30 pkgs. 2,010′,, 59′,	. 457 pkgs. 359 	487 pkgs. 2,369 ,, 59 ,, 12 ,,	£ 15 1,641 35	£ 413 254	£ 428 1,895 35 13
		•	2,099 pkgs.	828 pkgs.	2,927 pkgs.	· 1,691	680	2,371
Silve	er {	Great Britain Victoria	ozs. dwts. 26,462 o 12,156 5	ozs. dwts. 9,106 o	ozs. dws. 35,568 o 12,156 5	. 6,300 2,724	2,000	8,300 2,724
			38,618 5	9,106 0	47,724 5	9,024	2,000	11,024
Silv	er Lead Ore	Great Britain	239 cwt.	348 cwt.	587 cwt.	• 360	670	1,030
	er-plate & Plated- are	Great Britain Victoria South Australia Tasmania New Zéaland Queensland New Caledonia Fiji Islands Ceylon	r pkg.	13 pkgs. 81 ,, 5 ,, 3 ,, 25 ,, 90 ,, 2 ,, 6 ,, 2 ,,	13 pkgs. 81 ", 5 ", 3 ", 26 ", 91 ", 6 ", 2 ",	30 6	960 5,080 167 38 1,309 2,515 16 159 400	960 5,080 167 38 1,339 2,521 16 159 400
			2 pkgs.	227 pkgs.	.229 pkgs.	36	10,644	10,680
	Horned Cattle {	Great Britain Victoria South Australia Tasmania New Zealand Queensland San Francisco Hamburg Antwerp	157,717 No. 58,978 ,, 2,481 ,, 787 ,, 252 ,, 2,295 ,, 698 ,, 504 ,,	2,920 No. 975 503 No. 24 No.	160,637 No. 59,953 ,, 2,481 ,, 1,290 ,, 252 ,, 2,319 ,, 26,264 ,, 698 ,, 504 ,, 254,398 No.	139,919 50,033 1,268 705 225 1,206 28,120 720 530	2,920 840  483  12	142,839 50,873 1,268 1,188 225 1,218 28,120 720 530
	Horses	Great Britain	238 No.		238 No.	76		· 76
as.	Kangaroo {	Great Britain Victoria South Australia Tasmania San Francisco	54 bndls. 37° ,, 8 ,, 4 ,, 20 ,, 456 bndls.		54 bndIs. 370 ,, 8 ,, 4 ,, 20 ,,	687 2,611 25 30 216		687 2,611 25 30 216
Skins.	Sheep {	Great Britain Victoria South Australia Queensland New Caledonia Venice Hamburg	1,557 bndls. 7,201 ,, 965 ,, 6 ,, 2 ,, 2 ,,	ı bndl.	1.557 bnd's. 7,201 ,, 965 ,, 6 ,, 2 ,, 1 ,, 9,734 bndls.	18,881 13,998 1,272 54 10 30 		18,881 13,998 1,272 54 10 30 15
			31/33 311013.	1 Shui.	71/34 511418.	-		
	All other	Great Britain Victoria South Australia Tasmania New Zealand Queensland San Francisco Venice Hong Kong	3 " 1 " 1 " 2 " 10 " 4 "	8 bndls. 3 "	240 bndls. 360 ,, 3 ,, 1 ,, 2 ,, 10 ,, 4 ,, 1 ,,	2,588 465 9 · 5 2 13 111 43 4	30	2,758 495 9 5 2 13 111 43
			611 bndls.	II bndls.	622 budls.	3,240	200	3,440
Slat	ses {	Victoria Queensland New Zealand		133,800 No. 10,000 ,, 5,000 ,,	133,800 No. 10.000 ,, 5,000 ,,		1 250 1 20 60	1,250 120 60
1	•			148,800 No.	148,800 No.		1,430	1,430

Great Britain   Spin				Quantities.			Value.	
Great Britain   339 c wt.   330 c wt.   440   44   1   1   1   1   1   1   1   1	Articles.		and Manufacture	Colonial Produce and	Total.	and Manufacture of	Foreign, and other Colonial Produce and	Total.
Soup					l	440		440
Soap   Queenshand   139   171 cmt   310   157   228   38   38   New Collections   1,150   1,145   1,145   1,145   1,145   1,150   1,		South Australia	25 "		25 "	29	- }	2 29
South Sea Islands		Queensland	· ,		l "			2 385
Fiji Islands	Soap $\cdots$		1,445 ,,		1,445 ,,	1,594	l I	1,594
Mauritate		Fiji Islands			206		l I	. 223
New Guinies		TMT					l I	996 2.760
Soda Crystals	Ų	New Guinea					l I	7
South Australia   27			7,550 ewt.	185 cwt.	7.735 cwt.	7,344	245	7,589
Now Zealand				•	•	•••••		3
South September   South Search   South Search   South Search   South Search   South Search   South Search   South Search   South Search   South Search   South Australia   South Search Australia   South Search		N. 7. 1. 1	******************	,				. 9 117
New Colledonia	Soda Crystals {		•••••	590 "	590 ,,	1	225	225
Piji Islands	•	New Caledonia		"	"			3 156
Specimens of Natural History   Specimens of Natural History   Specimens of Natural History   Specimens of Natural History   Specimens of Natural History   Specimens of Natural History   Specimens	· \	Fiji Islands						24
Specimens of Natural History   Specimens of Natural History   Specimens of Natural History   Specimens of Natural History   Specimens of Natural History   Specimens of Natural History   Specimens of Natural History   Specimens of Natural History   Specimens of Natural History   Specimens of Natural History   Specimens   Specim			***************************************	1,363 cwt.	1,363 cwt.		537	537
Specimens of Natural   History   Calcusta   1 pkg	·		,					386
History   Madras	. []	South Australia		************	"		-	75 50
Calcutta		36 1	ı pkg.	ı pkg.			_	5 15
Venice	nistory	O TO 1	Ι,,		2 ,,	10		15
Honolulu		77			_ "		ŀ	25 10
Great Britain		Honolulu			I ,,		10	10
Victoria   9.975   9.975   4.631   4.632   4.631   4.632   4.631   4.632   4		Guest Buitain						. 591
South Australia	. []					ŀ		45 4,631
New Zealand   S,527	<u> </u>	m ·		3,430 ,,	3,430 ,,		2,829	2,829
Brandy   Queensland   South Sea Islands   South Sea Islands   South Sea Islands   South Sea Islands   South Sea Islands   I,504   I,504   I,1001   I,000   I	.	New Zealand	******************					900 5,675
Brandy	. !!			64,927 ,,			40,280	40,280
Brandy   Hong Kong   58		New Caledonia		668 ,,	660			465
Brandy   China	'		••••	-o I	_ ~ o		1 1	1,001
San Francisco	Brandy	China		28 ,,	28 "		19	19
September   Sept		C Fi						<sup>2</sup> 37
Tuticorin		Java		6 ,,	6 "			7
Western Australia	.							· 7
Singapore		Nr:11.		6 "	6 "			3 6
Manritius			· ·	, " 1		ŀ		15 4
Geneva and Schnapps   Geneva and Geneva an		Mauritius		36 "	36 ,,	*******	19	, 19.
Great Britain							<del></del>  -	· 4
Victoria		Great Britain				<u>_</u>		
South Australia		Victoria		2,860 ,,	2,860 ,,		1,346	23 1,346
New Zealand			************	02-	02		156	156
South Sea Islands   1,536   1,536   311		New Zealand		1,866 ,,	r,866 "		502	502
New Caledonia								5,405 311
Hong Kong   Hong Kong Kong Kong Kong Kong Kong Kong K		New Caledonia	***************************************	4,099 ,,	4,099 ,,		804	804
Geneva and   Western Australia   19		Hong Kong						403 14
Guam	Geneva and		•••••	19 "	19 ,,	!	4	4 .
Guam	E Sommethy	Calcutta	•••••	. 12 ,,	12 "		3	3 3
Chili     21 ,,     21 ,,     6     6       Singapore     4 ,,     4 ,,     1       British Columbia     7 ,,     7 ,,     2       Java     19 ,,     19 ,,     19 ,,       Rotterdam     12 ,,     12 ,,     12 ,,       San Francisco     126 ,,     126 ,,     43 ,       Honolulu     69 ,,     69 ,,     20 ,       China     62 ,,     62 ,,     16 ,	"	Α .	•••••	0 1	-0	l.	11	11
British Columbia   7 ,, 7 ,,		Chili		21 ,,	21 ,,		6	6
Java				, ,,				1 2
San Francisco   126 ,, 126 ,,   43   44   45   45   45   45   45   45		Java		19 "	19 .,,		4	4
Honolulu 69 ,, 69 ,, 20 20 China 62 ,, 62 ,, 16 10		San Francisco			6			3 43
		Honolulu	*** *********	69 "	69 "		20	20
	. (				<del></del>		I——— I	0.468
				-21-7- Parro.	-21-7. Harro.		9,400	31400

			·	Quantities.			Value.	
	Articles.	Countries to which Exported.	Produce and Manufacture of the Colony.	British, Foreign, and other Colonial Produce and Manufacture.	Total.	Produce and Manufacture of the Colony.	British, Foreign, and other Colonial Produce and Manufacture.	Total.
	· (	Great Britain		15 galls.	15 galls.	£	£ 6	£. 6
	Gin }	Victoria South Australia New Zealand Queensland South Sea Islands New Caledonia Fiji Islands		746 ,, 746 ,, 51 ,, 54 ,,	62 ,, 26 ,, 52 ,, 746 ,, 4 ,, 51 ,, 54 ,,		27 11 21 291 2 18 18	27 11 21 291 2 18
 	į	Honolulu		233 "	233 "	····	76	76
	. (	   Great Britain		1,243 galls.	8 galls.		470	470
	Liqueurs	Victoria South Australia Tasmania New Zealand Queensland South Sea Islands New Caledonia Fiji Islands San Francisco		52 ", 64 ", 50 ", 65 ", 938 ", 6 ", 162 ", 72 ",	52 " 64 ", 50 ", 65 ", 938 ", 162 ", 79 ",		88 66 29 -75 1,067 5 120 73 50	7 88 66 29 75 1,067 5 120 73 50
				1,476 galls.	1,476 galls.		1,580	1,580
	Methylated $\dots \left\{ \right.$	Victoria Tasmania New Zcaland Queensland		1,411 galls.  29 ,, 332 ,, 30 ,,	1,411 galls.  29 ,, 332 ,, 30 ,,		381 6 64 8	3 <sup>8</sup> 1 6 64 8
				1,802 galls.	1,802 galls.		459	459
Spirits—continued.	Perfumed'	Great Britain Victoria South Australia Tasmania New Zealand Queensland South Sea Islands New Caledonia Fiji Islands Honolulu Hong Kong		6 galls. 48 ", 14 ", 21 ", 29 ", 296 ", 11 ", 24 ", 24 ", 2 ", 2 ",	6 galls. 48 ", 14 ", 21 ", 29 ", 296 ", 11 ", 24 ", 24 ", 25 ",		7 58 36 28 21 551 37 21 85 48	7 58 36 28 21 551 37 21 85 48
Spi		Long Hong		491 galls.	491 galls.	*********	894	
	Rum	Great Britain Victoria South Australia Tasmania New Zealand Queensland South Sea Islands New Caledonia Fiji Islands Hong Kong Manilla Honolulu San Francisco Java Japan Rotterdam Western Australia		425 galls. 5,710 " 373 " 1,686 " 3,201 ", 7,966 ", 490 " 636 ", 459 " 14 ", 10 " 88 ", 10 ", 55 " 39 " 39 " 10 ",	425 galls. 5,710 ,, 373 ,, 1,686 ,, 3,201 ,, 7,966 ,, 490 ,, 636 ,, 459 ,, 14 ,, 10 ,, 88 ,, 10 ,, 55 ,, 39 ,, 39 ,, 10 ,,		87 1,237 93 359 641 2,180 94 112 120 5 3 27 2 14	87 1,237 93 359 641 2,180 94 112 120 5 3 27 2 14 11
				21,211 galls.	21,211 galls.	•	4,996	4,996
	Whiskey	Great Britain Victoria South Australia Tasmania New Zealand Queensland South Sea Islands New Culedonia Fiji Islands Hong Kong Western Australia Calcutta Singapore Bombay		414 galls. 13,108 ,, 3.745 ,, 1,084 ,, 4,628 ,, 24,724 ,, 113 ,, 752 ,, 1,465 ,, 126 ,, 10 ,, 6 ,, 8 ,,	414 " 13,108 ", 3,745 " 1,084 ", 4628 ", 24,724 " 113 ", 752 " 1,465 ", 126 ", 10 ", 6 ", 8 ",		169 4,755 1,940 437 1,940 11,211 75 346 675 73 2 6	169 4,755 1,940 437 1,940 11,211 75 346 675 73 2 6
	·	Carried forward		50,185 galls.	50,185 galls.		21,637	21,637

### STATISTICS—1882.

# ${\tt EXPORTS-} continued.$

	•			Quantities.			Value.	
	Articles	Countries to which Exported.	Produce aud Manufacture of the Colony.	British, Foreign, and other Colonial Produce and Manufacture.	Total.	Produce and Manufacture of the Colony.	British, Foreign, and other Colonial Produce and Manufacture	Total.
	Whiskey—cond. {	Brought forward Mauritius Ceylon Nagapatam	- 	50,185 galls.  17 ,,  4 ,,  4 ,,	50,185 galls.  17 ,,- 4 ,, 4 ,,	£	£ 21,637 10 3 2	£ 21,637 10 3
rakan		Japan Java China Honolulu Manilla San Francisco		2 ,, 30 ,, 43 ,, 66 ,, 4 ,,	2 ,, 30 ,, 43 ,, 66 ,, 4 ,, 1,089 ,,		2 23 26 20 3 378	2 23 26 20 3 378
Spirits—continued.		Chili Guam France		22 ,, 5 ,, 9 ,, 51,480 galls.	22 ,, 5 ,, 9 ,, 51,480 galls.		13 4 4	13 4 4
its—c		Great Britain		5 gall.	5 gall.		22,125	. 5
Spir	All other	Victoria South Australia Tasmania New Zealand Queensland New Caledonia Fiji Islands New Guinea		$ \begin{array}{cccccccccccccccccccccccccccccccccccc$	15 ", 1½ ", 5½ ", 210 ", 1,650 ", 1,101 ", 2 ", 24 ",		60 4 9 112 880 212 4 6	60 4 9 112 880 212 4 6
				3,014 galls.	3,014 galls.		1,292	1,292
. ,	Distilled in the Colony	Victoria New Zealand New Caledonia	26,144 galls. 4,276 ,, 57,585 ,,		26,144 galls. 4,276 ,, 57,5 <sup>8</sup> 5 ,,	2,978 523 6,735	••••••	2,978 5 <sup>2</sup> 3 6,735
] 		T	88,005 galls.		88,005 galls.	10,236		10,236
Star	ch	Victoria South Australia Tasmania New Zealand Queensland South Sea Islands New Caledonia Fiji Islands San Francisco	56 lbs.	11,256 lbs. 112 " 5,600 " 2,800 " 69,315 " 112 " 13,895 " 4,704 " 22,752 "	11,312 lbs.  112 ,, 5,600 ,, 3,920 ,, 69,315 ,, 112 ,, 13,895 ,, 4,704 ,, 22,752 ,,	20	164 2 92 46 1,174 2 255 84 308	165 2 92 66 1,174 2 255 84 308
			1,176 lbs.	130,546 lbs.	131,722 lbs.	21	2,127	2,148
	(Paper (Printing)	Great Britain Victoria South Australia Tasmania New Zealand Queensland New Caledonia Fiji Islands Western Australia.	63 bales 4 ,, 8 ,, 178 ,, 27 ,, 2 ,,	3 bales 58 " 1 ", 7 ", 213 ", 245 ", 65 ", 34 ", 3 ",	3 bales 121 " 5 " 15 " 391 " 67 " 34 " 3 "	650 53 85 2,064 263 14	38 631 15 60 2,826 2,870 441 272 50	38 1,281 68 145 4,890 3,133 455 272 50
			282 bales	629 bales	911 bales	3,129	7,203	10,332
-	Paper (Brown & Wrapping)	Victoria South Australia Tasmania New Zealand Queensland New Caledonia Fiji Islands	56 cwt. 267 ,, 237 ,, 41 ,, 5 ,,	22 cwt. 10 ,, 767 cwt. 1,088 ,, 281 ,, 28 ,,	22 cwt.  10 ,, 56 ,, 1,034 ,, 1,325 ,, 322 ,, 33 ,,		49 19  1,194 1,868 501 5 <sup>2</sup>	49 19 69 1,554 2,263 585 60
:			606 cwt.	2,196 cwt.	2,802 cwt.	916	3,683	4,599
ery.	Paper (Writing and Fancy)	Victoria New Zealand Queensland		4 lbs. 1,980 ,, 6,394 ,,	4 lbs. 1,980 ,, 6,394 ,,	•••••	1 69 · 231	1 69 231
Stationery	(	Great Britain Victoria	31 pkgs.	8,378 lbs. 66 pkgs. 422 ,,	97 pkgs. 474 "	884	2,234 10,721	301 3,118 11,731
	Books and Periodicals	South Australia Tasmania New Zealand Queensland	13 ,, 6 ,, 26 ,, 25 ,,	32 ,, 62 ,, 395 ,, 1,173 ,,	474 " 45 " 68 ", 421 ", 1,198 ",	1,010 173 60 155 181	10,721 1,349 921 6,610 20,838	1,731 1,522 981 6,765 21,019
<u> </u>		Carried forward	153 pkgs.	2,150 pkgs.	2,303 pkgs.	2,463	42,673	45,136

EXPORTS—continued.

			<u> </u>	Quantities.		,	Value.	<del></del>
	Articles.	Countries to which Exported.	Produce and Manufacture of the Colony.	British, Foreign, and other Colonial Produce and Manufacture.	Total.	Produce and Manufacture of the Colony.	British, Foreign, and other Colonial Produce and Manufacture.	Total.
Stationery—continued.	Books and Periodicals— contd.	Brought forward South Sea Islands New Caledonia Fiji Islands Western Australia Hong Kong Calcutta Singapore Japan New Guinea San Francisco Venice Hamburg Ceylon Antwerp	153 pkgs.  8 pkgs. 9 " 4 "  1 pkgs. 1 " 10 " 2 "  1 pkg.	2,150 pkgs. 106 ,, 28 ,, 34 ,, 3 ,, 1 ,, 1 pkgs. 2 ,, 1 pkgs.	2,303 pkgs. 106 " 36 " 43 " 7 " 1 " 1 " 1 " 1 " 1 " 1 " 1 " 1 " 1 " 1	£ 2,463	£ 42,673 677 326 378 57 5	£ 45,136 677 346 426 76 5 15 25 65 42 30 66
ŀ			190 pkgs.	2,326 pkgs.	2,516 pkgs.	2,718	44,188	46,906
	Stationery	Great Britain Victoria South Australia Tasmania New Zealand Queensland Queensland New Caledonia Fiji Islands Honolulu Ceylon	4 pkgs.  16 pkgs. 5 "  1 pkgs. 6 "	2 pkgs.  259 " 10 " 103 " 846 " 1,523 " 13 " 99 " 170 " 4 " 2 "	2 pkgs. 263 " 10 " 103 " 862 " 1,528 " 100 " 176 " 4 " 2 "	201 119 	35 2,102 213 1,210 10,754 22,951 39 994 1,731 102 25	35 2,112 213 1,210 10,955 23,070 39 996 1,801 102 25
			32 pkgs.	3,031 pkgs.	3,063 pkgs.	402	40,156	40,558
	Building	Great Britain Victoria South Australia New Zealand Queensland Fiji Islands Rotterdam	100 blocks 451 ,, 818 ,, 59 ,, 359 ,, 11 ,, 45 ,,		100 blocks 451 ,, 818 ,, 59 ,, 359 ,, 11 ,, 45 ,,	210 803 732 22 140 10		210 803 732 22 140 10
			r,843 blocks	·	1,843 blocks	2,017		2,017
	Grind	South Australia Queensland South Sea Islands New Caledonia Fiji Islands		2 No. 810 ,, 5 ,, 110 ,, 112 ,,	2 No. 810 ,, 5 ,, 110 ,,		3 <sup>8</sup> 3 4 43 68	383 4 43 68
Stone	es {			1,039 No.	1,039 No.		499	499
	Grave {	Victoria South Australia New Zealand Queensland South Sea Islands New Caledonia Fiji Islands	2 pkgs. 4 " 8 " 18 " 2 "	2 pkgs. 2 ,, 19 ,, 11 ,, 17 ,,	2 pkgs. 2 ", 21 ", 15 ", 8 ", 19 ",		82 12 172 - 151  15 195	82 12 184 210 78 128 208
	• .		34 pkgs.	52 pkgs.	86 pkgs.	275	627	902
	[Mill	Victoria		3 No.	3 No.		3	3
		Great Britain Victoria South Australia Tasmania New Zealand Queensland South Sea Islands New Caledonia	85 cwt. 37 cwt. 167 ,,	307 cwt. 4,089 ,, 158 ,, 1,016 ,, 1,251 ,, 2,291 ,, 565 ,, 5,635 ,,	307 cwt. 4,174 " 158 " 1,616 " 1,288 " 2,458 " 575 " 5,635 "	118  55 343 16	448 5,537 230 2,491 1,874 3,877 834 8,257	448 5,655 230 2,491 1,929 4,220 850 8,257
d	(Raw	Fiji Islands Hong Kong Western Australia Mauritius Ceylon Japan	14 cwt.	72 ,, 116 ,, 7 ,, 13 ,, 6 ,,	86 ,, 116 ,, 7 ,, 13 ,, 6 ,,	20	112 181 13 23 9 4	132 181 13 23
Suga	r	China San Francisco Honolulu New Guinea	••••••	68 ,, 17 ,, 17 ,, 10 ,,	3 " 68 ", 17 ", 17 ",		25 17	4 103 26 25 17
į		Carried forward	313 cwt.	16,241 cwt.	16,554 cwt.	552	24,061	24,393

			-	Quantities.			Value.	
	Articles.	Countries to which Exported.	Produce and Manufacture of the Colony.	British, Foreign, and other Colonial Produce and Manufacture.	Total.	Produce and Manufacture of the Colony.	British, Foreign, and other Colonial Produce and Manufacture.	Total.
Sugar <i>—continued,</i>	Raw-contd.	Brought forward Guam Peru British Columbia Rotterdam Manilla	313 cwt.	16,241 cwt. 14 ,, 5 ,, 10 ,, 12 ,, 6 ,,	16,554 cwt. 14 ,, 5 ,, 10 ,, 12 ,, 6 ,,	£ 552	£ 24,061 20 8 15 18 11	£ 24,613 20 8 15 18 11
Sugar	Refined	Great Britain Victoria Tasmania New Zealand Queensland South Sea Islands New Caledonia Fiji Islands Hong Kong	313 cwt.  4,282 cwt. 10 ,, 40,489 ,, 1,517 ,, 46 ,, 762 ,, 70 ,, 5 ,,	16,288 cwt.  18 cwt.  931 ,,  4 cwt.  45 ,,  324 cwt.  8 ,,	18 cwt. 5,213 ,, 10 ,, 40,493 ,, 1,562 ,, 46 ,, 1,086 ,, 78 ,, 5 ,,	552 	24,133 41 1,861 	24,685 41 8,629 16 63,494 2,537 72 1,920 130 8
	:	San Francisco	47,441 cwt.	1,330 cwt.	48,771 cwt.	74,504	2,754	77,258
Sundr	ies {	Great Britain Victoria South Australia Tasmania New Zealand Queensland South Sea Islands New Caledonia Fiji Islands Hong Kong	287 pkgs. 2,065 " 77 " 25 " 54 " 1,214 " 22 " 680 " 395 " 80 "	383 pkgs. 873 " 233 " 176 " 132 " 3397 " 157 " 347 " 403 " 892 "	670 pkgs. 2,938 ,, 310 ,, 201 ,, 186 , 4,611 ,, 179 ,, 1,027 ,, 798 ,, 972 ,,	1,817 3,864 60 140 196 1,984 124 - 325 373 82	4,003 4,040 1,332 958 984 14,400 871 1,025 930 777	5,820 7,904 1,392 1,098 1,180 16,384 995 1,350 1,350 1,303
		Bombay Japan Honolulu San Francisco Hamburg Antwerp	2 pkgs. 18 ,, 4,920 pkgs.	4 " 1 " 3 " 16 ", 16 ", 20 ", 2 ", 7,039 pkgs.	5 " 1 " 5 " 34 " 20 " 2 "  11,959 pkgs.	5 137 	41 60 25 85 230 16	44 60 30 222 230 16
Tallov	· {	Great Britain Victoria South Australia Queensland New Caledonia Fiji Islands Hong Kong San Francisco Hamburg	129,224 cwt. 18,921 ,, 1,082 ,, 54 ,, 10 ,, 27 ,, 61 ,, 652 ,, 346 ,,	10,728 cwt. 1,158 ,, 5 cwt.	139,952 cwt. 20,079 ,, 1,082 ,, 59 ,, 10 ,, 27 ,, 61 ,, 652 ,, 346 ,,	203,446 29,801 1,166 77 16 47 96 1,112	19,034 1,747  8	222,480 31,548 1,166 85 16 47 96 1,112 510
:			150,377 cwt.	11,891 cwt.	162,268 cwt.	236,271	20,789	257,060
		Great Britain Victoria South Australia Tasmania New Zealand Queensland South Sea Islands New Caledonia Fiji Islands	***************************************	1,373 lbs. 131,683 ,, 41,984 ,, 67,318 ,, 113,872 ,, 362,098 ,, 6,685 ,, 28,004 ,, 14,630 ,,	1,373 lbs. 131,683 ,, 41,984 ,, 67,318 ,, 113,872 ,, 362,098 ,, 6,685 ,, 28,004 ,, 14,630 ,,		103 9,427 3,187 4,409 7,859 25,760 551 1,927 1,973	103 9,427 3,187 4,409 7,859 25,760 551 1,927 1,073
		Western Australia Hong Kong Mauritius		536 ,, 546 ,, 131 ,,	536 ,, 546 ,,	•••••	38 8	51 38 8
Тев		Singapore New Guinea Rangoon Japan British Columbia Manilla Java Honolulu China San Francisco Guam Chili Nagapatam Rotterdam		66	66 ,, 192 ,, 36 ,, 160 ,, 102 ,, 51 ,, 51 ,, 301 ,, 707 ,, 252 ,, 91 ,, 39 ,, 92 ,,		5 18 2 .8 7 4 4 10 23 53 21 6 3 8	5 18 2 8 7 4 4 10 23 53 21 6 3 8
	l	Sumatra		30 ,, 771,164 lbs.	771,164 lbs.		2	2
<u> </u>				7/1,104 IDS.	771,104 108.		54,567	51,567

Articles.		Countries to which Exported.	Quantities.			· Value.		
			Produce and Manufacture of the Colony.	British, Foreign, and other Colonial Produce and Manufacture.	Total.	Produce and Manufacture of the Colony.	British, Foreign, and other Colonial Produce and Manufacture.	Total.
Telegraphic Material { Victoria South Australia Queensland		South Australia		3 pkgs. 1 ,, 262 ,,	3 pkgs.	£	£ 130 25 987	£ 130 25 987
				266 pkgs.	266 pkgs.		1,142	1,142
	$egin{cases} eg$	Victoria South Australia New Zealand Queensland South Sea Islands New Caledonia	1,152 feet 1,240 ,, 98,287 ,, 26,213 ,, 1,502 ,, 4,500 ,,	1,694 feet 3,810 ,, 11,604 feet 3,851 ,, 4,576 ,,	2,846 feet 5,050 ,, 98,287 ,, 37,817 ,, 5,353 ,, 9,076 ,,	15 15 2,005 381 30	21 52  191 48 96	36 67 2,005 572 78 215
			132,894 feet	25,535 feet	158,429 feet	2,565	408	2,973
ñ	Undressed	South Australia Tasmania New Zealand Queensland South Sea Islands New Caledonia Fiji Islands China Honolulu	155,000 feet 3,770,500 " 185,058 " 10,055 " 679,136 " 456,108 " 105,805 " 49,987 " 288,329 " 1,218 " 672 "	361,724 feet 144,383 ,, 1,064 feet 34,032 ,, 4,017 feet 9,450 ,,	155,000 feet 4,132,224 ,; 329,441 ,, 10,055 ,, 680,200 ,, 490,140 ,, 105,805 ,, 54,004 ,, 297,779 ,, 1,218 ,, 672 ,,	3,050 18,006 2,712 111 7,576 3,164 884 537 2,105 12	2,834 2,036  473  51 74	3,050 20,840 4,748 111 7,587 3,637 884 588 2,179 12
Timber.	Sandalwood	Hong Hong	5,701,868 feet	554,670 feet 9 cwt.	6,256,538 feet	38,165	5,479	43,644
	Shingles $\left\{ \begin{array}{cccc} & & & & \\ & & & \\ & & & \end{array} \right.$	Victoria South Sea Islands Fiji Islands	32,600 No. 30,000 ,,	28,800 No.	28,800 No. 32,600 ,, 30,000 ,,	56	75	75 56 60
			62,600 No.	28,800 No.	91,400 No.	116	75	191
	Palings {	Queensland New Caledonia Fiji Islands	350 No. 3,000 "	26,300 No. 6,060 No.	26,300 No. 350 ,, 9,060 ,,	3 24	200	200 3 67
			3,350 No.	32,360 No.	35,710 No.	27	243 .	270
	Laths	Victoria		2,194 bndls.	2,194 bndls.		422	422
	Posts, Rails, and Spars	Victoria Queensland South Sea Islands Fiji Islands	88 No. 759 " - 956 "	4,179 No. 14 ,,	4,179 No. 102 ,, 759 ,, 956 ,,		652	652 490 228 234
		,	1,803 No.	4,193 No.	5,996 No.	841	763	1,604
	Ingots {	Great Britain Victoria South Australia New Zealand Queensland Hong Kong New Caledonia Fiji Islands Calcutta Mauritius San Francisco Honolulu	131,596 cwt.  237 " 387 " 217 " 12,864 " 5 " 3 " 3,000 " 40 " 12,815 "	51,851 cwt. 40 ,, 760 cwt.	183,447 cwt.  277 " 387 " 217 " 12,864 " 5 " 3 " 3,000 " 40 " 13,575 "	656,661 1,153 1,999 1,094 58,782 24 23 16 15,000 180 65,597	256,940 200  3,629	913,601 1,353 1,999 1,094 58,782 24 23 16 15,000 180 69,223
			161,179 cwt.	52,651 cwt.	213,830 cwt.	45 800,571	260,769	45 1,061,340
Tin {	Plates {	Victoria South Australia Tasmania New Zealand Queensland South Sea Islands New Caledonia		4,736 boxes 102 ,, 2,840 ,, 1,959 ,, 3,561 ,, 2 ,, 6 ,,	4,736 boxes 102 ,, 2,840 ,, 1,959 ,, 3,561 ,, 2 ,, 6 ,,		5,177 129 3,113 2,496 4,774 3	5,177 129 3,113 2,496 4,774 3
				13,206 boxes	13,206 boxes		15,701	15,701
	Ore {	Great Britain Victoria New Zealand	400 cwt. 250 ,, 20 ,,	330 cwt.	730 cwt. 250 ,,	1,000 360 60	900	1,900 360 60
	(1	Queensland	11,549 ,,	108 cŵt.	11,657 ,,	31,470	330	31,800

Tinvare				Quantities.			Value.	
Titware Color and the colo	Articles.	Countries to which Exported.	and Manufacture	and other Colonial Produce and	Total.	and Manufacture of	Foreign, and other Colonial Produce and	Total.
Tirware   South Australia						£	£	£
Tinware		South Australia	111111111111111111111111111111111111111					16 87
New Caledonia   5	Tinware {	Queensland	1	92 ,,	212 ,,		546	24 1,236
Tage   Tage		New Caledonia	5 "	4 ,,	9 .,,	50	14	8 64 24
Victoria   29,371   29,371   2,260   2,560	-			<del></del>		·	697	1,459
South Australia				1				222
Tasmania	.] 1		*************		0	1	1	2,560 705
Queensland				12,093 ,,	12,093 ,,	1	1,214	1,214
South Sea Islanda.   73,112   74,114					-60.000			1,521
New Caledonia								5,485
Manufactured		New Caledonia	*************	96,204 ,,	96,204 ,,			6,829
Mauritius				22,830 "	22,872 ,,	1	1,746	1,751
Madras		3.5	1					7
Manufactured	1	3.5 3						29 12
Manufactured	•	Calcutta					i 1	9
Manufactured   Rangoon   219   219   19   19   19   19   19				30 ,,				3
Hong Kong   S25		Ceylon					1 1	10
San Francisco	Manufactured {	Hong Kong	***************************************			1		19 40
Chila			,	7,708 ,,	7,708 ,,			450
Peru	'				6.4.		P	34
Section   Sect		I D	******			•••••	- 1	31
Honolulu				1				4
Honolulu		Ι τ				1		25 32
Massin	l l i	Honolulu						30
Guam								- 9 26
New Guinea   2,166   3, 2,166   10, 2,166   10, 2,166   10, 2,166   10, 2,166   10, 2,166   10, 2,166   10, 2,166   10, 2,167   10, 2,167   10, 2,167   10, 2,167   10, 2,167   10, 2,167   11, 2,16		l ~	•••••				1	
Petropaulovski   31	1   i				''	i	1 - 1	10 162
Portland (U.S.)			•••••	1 ' ''	1		1	2
Rotterdam   356 ", 356 ", 24   24   24   24   24   24   24   24				194 "			1	11
Leaf   Victoria   31,588   bs.   32   34,938   34,97			•••••			1		7
Leaf		100tteruain		350 ,,	350 ,,		24	24
Leaf   South Australia   48,842   48,842   2,459   2,445   3,4568   30,456			216 lbs.		443,213 lbs.	32	34,938	34,970
Fiji Islands				31,588 lbs.			1,471	1,471
Fiji Islands	Leaf	L On Shareton A	• · · · · · · · · · · · · · · · · · · ·	1 0 404	48,842 ,,	1		2,459
Fiji Islands		1 37. (1.1.1.1.1.1.1.1.1.1.1.1.1.1.1.1.1.1.1		6.0-				303 347
Cigars		TOUGHT TAIL AND A	i	4,568 ,,				347 213
Cigars				<del></del>		<del></del>		. 4,793
Victoria							·  <del></del>	529
South Australia   558   1,018   1,018   249   22   187   2,1	1 1	Victoria	.,	14,471 ,,		1	4,491	4,491
New Zealand		m		1	658 ,,		216	· 216
Queensland		New Zealand	1	1				249 2,187
South Sea Islands   712   712   712   715   71		Queensland		1 6	13,813			4,079
Fiji Islands		NT (111 '		712 ,,	712 ,,		185	185
Cigars   Western Australia   15								1,489
Hong Kong		Western Australia						524 6
Cigars   Calcutta		Hong Kong	1	44 ,			1. '	19
Ceylon		0.1	1	34 "	34 ,,	E .	. 12	12
Singapore	Cigars \	O1	i .	1	1 . "			3 2
China	, ,,	Singapore	1	l é ''	i		1 1	
Manila		TT11		24 ,,	24 "		1 1	3 6
Gaum       8 , 8 , 8 , 3 , 3 , 3 , 3 , 3 , 3 , 3 ,		M		66	I 66	i	1 1	11
Portland (U.S.)		Gaum		o "	l' o "	1	i I	20 3
British Columbia	1 .	Portland (U.S.)		8 ,,	8 "	1		3 2
Sumatra		T	•••••	8 ,,	8 "	t	2	2
Chili		l a ,	1	-6	-6	4		7
Rotterdam		Chair		A- "				3
San Francisco 207 ,, 207 ,, 76	·	Rotterdam		>		1		9 4
	, , ,	San Francisco		l	:			76
47,130 lbs. 47,130 lbs 14,137 14,13				47,130 lbs.	47,130 lbs.		14,137	14,137

·	,		Quantities.			Value.	
Articles.	Countries to which Exported.	Produce and Manufacture of the Colony.	British, Foreign, and other Colonial Produce and Manufacture.	Total.	Produce and Manufacture of the Colony.	British, Foreign, and other Colonial Produce and Manufacture.	Total.
Tortoise-shell $\left\{  ight.$	Great Britain Victoria San Francisco Japan Java		1,229 lbs. 60 ,, 135 ,, 160 ,, 70 ,,	1,229 lbs. 60 ,, 135 ,, 160 ,,	£	£ 824 27 100 136 60	£ 824 27 100 136 60
			1,654 lbs.	1,654 lbs.		1,147	1,147
Toys and Fancy Goods	Great Britain Victoria South Australia Tasmania New Zealand Queensland South Sea Islands. New Caledonia Fiji Islands Western Australia. Singapore Madras Honolulu	12 pkgs. 1 ;, 3 pkgs. 31 ,, 3 pkgs. 1 ,,	25 pkgs. 341 ", 24 ", 45 ", 243 ", 1,935 ", 82 ", 199 ", 250 ", 1 ", 1 ",	25 pkgs. 353 " 25 ", 45 ", 246 ", 1,966 ", 82 ", 202 ", 251 ", 1 ",	378 50 30 844 	1,211 4,367 773 1,186 4,836 49,836 49,836 5,638 5,638 5,041 225 30	1,211 4,745 823 1,186 4,866 50,680 768 5,656 5,044 225 30
· (	Venice		<sup>2</sup> 5 ,,	<sup>25</sup> ,,		928 45	928 45
		51 pkgs.	3,178 pkgs.	3.229 pkgs.	1,323	74,896	76,219
Turpentine {	Great Britain Victoria South Australia Tasmania New Zealand Queensland South Sea Islands New Caledonia Fiji Islands Hong Kong Singapore		5 galls. 3,244 " 104 " 56 " 128 " 1,188 " 7 " 739 " 342 " 135 " 10 "	5 galls. 3,244 " 104 " 56 " 128 " 1,188 " 7 " 739 " 342 " 135 " 10 "		1 613 19 10 29 259 1 173 69 29	1 613 19 10 29 259 1 173 69 29
	T		5,958 galls.	5,958 galls.		1,205	1,205
Turnery & Woodware	Victoria South Australia Tasmania New Zealand Qucensland South Sea Islands New Caledonia Fiji Islands Hong Kong San Francisco	32 pkgs. 8 " 199 pkgs. 54 " 160 " 53 " 506 pkgs.	1,636 pkgs. 67 " 17 " 1,188 " 53 " 131 " 88 " 5 " 1 " 3,203 pkgs.	1,668 pkgs. 75 " 17 " 1,387 " 107 " 291 " 141 " 5 " 1,3709 pkgs.	12 86  193 104 251 89 	567 212 159 100 2,040 137 248 350 2 4 3,819	579 298 159 100 2,233 241 499 439 2 4
Upholstery {	Great Britain Victoria South Australia Tasmania New Zealand Queensland South Sea Islands New Caledonia Fiji Islands Hong Kong	29 pkgs.  3 pkgs.  40 pkgs. 6 ,, 24 ,, 12 ,,	1 pkgs.  24 ",  8 ",  28 ",  171 ",  204 ",  19 pkgs.  15 ",  4 ",	30 pkgs. 24 ,, 11 ., 28 ,, 171 ,, 244 ,, 6 ,, 43 ,, 27 ,, 4 ,,	175  12  188 9 54 50	10 238 53 136 786 1,079  120 94 30	185 238 65 136 786 1,267 9 174 144 30
Varnish {	Great Britain Victoria New Zealand Queensland New Caledonia Fiji Islands Singapore	114 pkgs.	474 pkgs 372 galls. 54 ", 132 ", 438 ", 28 ", 204 ",	588 pkgs.  372 galls. 54 " 132 " 438 " 28 " 204 " 25 "	488	2,546 340 23 82 399 18 129 13	3,034 : 340 23 82 399 18 129
Vermicelli, Macaroni, and Tapioca	British Columbia  Victoria South Australia Tasmania New Zealand Queensland New Caledonia		25 " 10 ", 1,263 galls.  201 pkgs. 3 " 20 " 228 " 147 ", 2 "	201 pkgs.  201 ykgs.  3 " 200 " 228 " 147 " 2 "		13 12 1,016 181 3 10 116 289	13. 12. 1,016 181 3 10 116 289
	Fiji Islands	•••••	8 ,, 609 pkgs.	.8 ,, 609 pkgs.		614	614
		,	A Page	ood hyge		014	014

. ,			Quantities. ·			Value.	
Articles.	Countries to which Exported.	Produce and Manufacture of the Colony.	British, Foreign, and other Colonial Produce and Manufacture.	Total.	Produce and Manufacture of the Colony.	British, Foreign, and other Colonial Produce and Manufacture.	Total.
-	}				£	£	£
Vinegar	Great Britain Victoria South Australia Tasmania New Zealand Queensland South Sea Islands New Caledonia Fiji Islands San Francisco China Honolulu	50 galls. 2,139 ,,	25 galls. 447 " 444 " 58 " 592 " 2,694 " 268 " 1,194 " 328 " 72 " 24 "	25 galls. 447 ". 444 ". 58 ". 642 ". 4,833 ". 268 ". 1,194 ". 328 ". 72 ". 24 ".	4 166	2 57 40 6 64 488 40 91 65 3 7	2 57 40 68 654 40 91 65 3 7
		2,189 galls.	6,170 galls.	8,359 galls.	170	865	1,035
Watches and Clocks.	Great Britain Victoria South Australia Tasmania New Zealand Queensland New Caledonia Fiji Islands San Francisco		7 pkgs. 32 ", 5 ", 38 ", 21 ", 314 ", 29 ", 25 ", I ",	7 pkgs. 32 ", 58 ", 38 ", 21 ", 314 ", 29 ", 25 ", I ",		554 1,551 233 424 771 3,322 182 167	554 1,551 233 424 771 3,322 182 167 5
			472 pkgs.	472 pkgs.		7,209	7,209
Whale-bone	Great Britain		19 cwt.	19 cwt.		30	30
Whiting and Chalk	South Australia New Zealand Queensland New Caledonia Fiji Islands		3 casks 139 ,, 61 ,, 50 ,, 10 ,,	3 casks 139 ,, 61 ,, 50 ,, 10 ,,		2 74 51 47 9	74 51 47 9
			263 casks	263 casks	· · · · · · · · · · · · · · · · · · ·	183	183
(Still Wine	Great Britain Victoria South Australia Tasmania New Zealand Queensland South Sea Islands New Caledonia Fiji Islands Hong Kong Madras Bombay Calcutta Singapore Siam China San Francisco Manila Cape Town Hamburg Sumatra Antwerp Venice Rotterdam British Columbia	484 ", 12 ", 494 ", 3,133 ", 1,913 ", 162 ", 931 ", 506 ", 16 ", 20 ", 232 ", 28 ",	1,477 galls. 13,509 ,, 1,044 ,, 2,028 ,, 3,512 ,, 18,504 ,, 435 ,, 1,483 ,, 1,278 ,, 12 ,, 2 ,, 4 galls. 14 galls. 6 ,, 2 ,, 2 galls. 4 ,, 44,169 galls.	15,794 galls. 14,074 " 1,056 ", 3,122 ", 6,645 ", 20,417 ", 597 ", 2,414 ", 1,784 ", 188 ", 32 ", 234 ", 18 ", 66 ", 6 ", 6 ", 6 ", 6 ", 6 ", 6 ",	3,619 257 7 264 1,338 1,061 57 238 158 11 10 59 13 12 15 5 5 3 8 26 7,166	521 5.458 508 901 1,540 9,809 193 784 754 89 10 3	4,140 5,715 515 1,165 2,878 10,870 250 1,022 912 100 20 62 13 2 12 8 5 16 5 5 3 8 26 2
	C C T		. ,			<del></del>	
Sparkling	Great Britain Victoria South Australia Tasmania New Zealand Queensland South Sea Islands. New Caledonia Fiji Islands Hong Kong China		236 galls. 1,900 ,, 211 ,, 158 ,, 578 ,, 2,879 ,, 40 ,, 385 ,, 84 ,, 16 ,, 3 ,,	236 galls.  1,900 ,,  211 ,,  158 ,,  578 ,,  2,879 ,,  40 ,,  385 ,,  84 ,,  16 ,,  3 ,,		326- 3,430 364 315 912 5,012 49 540 119 25	326 3 430 364 315 912 5,012 49 540 119 25
:			6,490 galls.	6,490 galls.		11,096	11,096

			Quantities.	-		Value.	
Articles.	Countries to which Exported.	Produce and Manufacture of the Colony.	British, Foreign, and other Colonial Produce and Manufacture.	Total.	Produce and Manufacture of the Colony.	British, Foreign, and other Colonial Produce and Manufacture.	Total.
					£	£	£
(Washed	Great Britain Victoria South Australia Queensland Calcutta Antwerp Hamburg Venice France	5,882,787 ,, 123,506 ,,	1,480,742 lbs.	23,689,920 lbs. 7,147,090 ,, 5,882,787 ,, 123,506 ,, 10,142 ,, 41,715 ,, 7,386 ,, 960 ,, 4,958 ,,	1,548,138 530,610 446,436 11,387 804 3,460 469 	99,901	1,648,039 530,610 446,436 11,387 804 3,460 469 68 280
Wool {		35,426,762 lbs.	1,481,702 lbs.	36,908,464 lbs.	2,541,584	99,969	2,641,553
Greasy	Great Britain Victoria South Australia Queensland San Francisco Calcutta Bombay Hamburg Antwerp Venice France	364,652 ,, 769,654 ,, 7,224 ,, 4,928 ,, 148,540 ,,	4,758,275 lbs. 32,800 ,, 851,789 lbs. 1,996 lbs.	62,218,502 lbs. 40,142,603 ,, 11,256,941 ,, 364,652 ,, 1,621,443 ,, 7,224 ,, 4,928 ,, 150,536 ,, 409,855 ,, 20,700 ,, 245,496 ,,	2,485,395 1,864,378 452,179 18,388 36,501 322 187 6,369 17,628 720 9,440	203,389 1,540  35,489  66	2,688,784 1,865,918 452,179 18,388 71,990 322 187 6,435 17,628 880 9,440
		110,794,420 lbs.	5,648,460 lbs.	116,442,880 lbs.	4,891,507	240,644	5,132,151
Woolpacks {	Victoria New Zealand Queensland New Caledonia Fiji Islands		3 bales 13 ", 487 ", 6 ", 15 ",	3 bales 13 ", 487 ", 6 ", 15 ",		15 143 3,795 50	15 143 3,795 50 127
	· .		·524 bales	524 bales		4,130	4,130
Sheets	Victoria South Australia Tasmania New Zealand Queensland South Sea Islands New Caledonia Fiji Islands Honolulu		13 cases 5 " 14 " 17 " 177 " 1 " 39 " 24 "	13 cases 5 " 14 " 17 " 177 " 1 " 39 " 24 " 22 "		250 200 185 281 2,171 8 601 362 180	250 200 185 281 2,171 8 601 362 180
Yellow   Metal			312 cases	312 cases		4,238	4,238
Nails	Victoria New Zenland Queensland New Calcdonia Fiji Islands		12 pkgs. 2 ,, 16 ,, 9 ,, 3 ,,	12 pkgs. 2 ,, 16 ,, 9 ,, 3 ,,		50 9 76 36	50 9 76 36
. ·	,		42 pkgs.	42 pkgs.		184	184
Zinc	Victoria South Australia New Zealand Queensland New Caledonia Fiji Islands		364 cwt. 203 ,, 20 ,, 623 ,, 146 ,, 30 ,,	364 cwt. 203 ,, 20 ,, 623 ,, 146 ,, 30 ,, 1,386 cwt.		406 244 25 750 192 35	406 244 25 750 192 35
Spelter	Great Britain Calcutta			919 cwts. 524 ,,	702 330		702 330
		1,443 cwts.		1;443 cwts.	1,032	******	1,032
	TOTAL VALUE	e of Exports		£	13,208,459	3,508,502	16,716,961

IMPORTS.

No. 49.—DECENNIAL RETURN of IMPORTS into the Colony.

î :				<u> </u>	-		·	1	<u> </u>	1	
Articles	Quantity and Value	1873.	1874.	1875.	1876.	1877.	1878.	1879.	1880.	1881.	1882.
	Cases	**£	262	_	-					· · ·	<u> </u>
Acids	£	1367 7591	863	33	615 3450		2156 10634	2601 11093	1511 8460	2157 14670	
Agricultural Implements $\dots \Big\{$	Packages £	1129 11270	1034 13163		1638 16737	4109	4872	5112	2948	5065	7700
\ \ \ \ \ \ \ \ \ \ \ \ \ \ \ \ \ \ \	Galls.	2042	259	III2	833	60		45435	32061	45438	73277
Aerated Waters {	Cases & pkgs. £	803 1655	3054 1805	6963 5668	4251 2768		6727 7253	9344 8430		13570	
Anchors	No.	563	626	879	300	183	873	837		9997 948	13433 1000
Antimony Ore {	£ Tons	1169	1885	3125 21	745 1	425 118	1111	1130		930	1295
}	£ Packages	 8200		378	60		1105	308	329	••••	
Apparel and Slops {	£	352195	. 7991 336014	9911 405365	12776 514389		18793 643287	15039 460272	10807 272608	15053 319584	
Arrowroot (and Sago )	Packages Cwt.	3551	 2159	1733	 1156	   1519	 i841	1479	2341		2176
from 1870 to 1875 inclusive.) ( Arms and Ammunition—	£	5411	3789	3119	2532	3155	3452	2673	4242	1970 3350	
Guns {	Cases	235	333	450	382	644	908	1396	1045	952	1084
}	£ No.	6974	9693	11926	11564	16530	22005	24263	16431	18099	29263
Battery Guns	£	22 10650		,			•••••				
Powder (Sporting and Blasting)	lbs. £	878290 32805	295925 8300	732312				·			
Powder (Blasting)	lbs. £		8850	16300	565383	627576			1542922		
Doubles (Survetion)	lbs.	•••••	57 <sup>6</sup>	2105	16805 136443	48097 51628	3473 <sup>I</sup> 220487	16371 94607	39966 146649	- 44757 215057	67856 233987
}	£ Cases	••••		 764	7703	5458	11515	7854	11177	17016	19313
Cartridges }	£	773 8074	501 5850	5394	502 2690	6637	2353 7838	673 4616	559 4788	848 5877	847 8654
Shot {	Cwt. £	1771 3763	1864 2587	2634 3547	4406 6024	4499 5389	7778 9874	5837 6778	5299 6709	8064 9108	9199 10776
Shot for Cannon	No. £	450		•••••							
Swords	Cases	970				2	6	2		ı	4
Ι,	£ Cases		10		217	67	.151	10	139	11	24
Bullets }	£						•••••		•••••		
Caps {	Cases £	80 1902	29 511	45 1055	37 824	69 1234	60 1134	80 1856	119 2902	140 2638	412 6513
Shells	No. £	12550	. 8 <sub>25</sub>	•••••			•••••				
	Doz.	9195	400	•••••			 57936	72888	 35248	 87265	 119968 <del>1</del>
Bags and Sacks	Bales £	4069 46932	12838 49134	13941 26590	1777	18170					
Bags (Gunny) {	Doz.		••••		14158	13330	23596 2789	27201 953 <sup>8</sup>	16676 12579	37545 11579	54297 14536
Pags (Gunny) {	$egin{array}{c} \mathbf{Bales} \ \mathbf{\pounds} \end{array}$				54 196	1010	927	2519	3482	3090	 373€
Bark {	$_{\pounds}^{\mathrm{Tons}}$	2468	2523	2587	4251	13061	4491	2892	5733	6371	41574
Poulsete and Parket	Bundles	8926 1012	1158	18666 834	30007 696	25904 755	30961 	18009	38696 	42204	35180
Baskets and Basketware }	$\mathcal{E}$	159 2473	227 2146	129 1574	89 1558	557 2412	2588 3785	8398 3308	19742 4264	57297	27375 8212
Beche-de-mer {	Tons £	378	607	632	128	636	284	151	111	5752 124	76
Beer—		26015	39655	27937	8412	12315	19181	8491	5023	6362	3977
In wood {	$\mathcal{L}$	1246284 174716		718371 91050	973614 126242	893085 1.09381	453730 55640	631225	585655 68433	510384	397275
In bottle $\left. \begin{array}{cccccccccccccccccccccccccccccccccccc$	Galls.	536825	517467	630784	. 351011	549542	649784	79491 762031	678172	62447 562958	44508 926075
Biscuits {	£ lbs.	113536	227310	133069 253102	73335	122196 519428	146571 562536	166174 389338	113481	123054 447780	19544c 431972
Placking (	£ Packages	4486 1531	6103	6898 2476	8564	14839	14916	10935	12715	11296	11644
Blacking }	£	3624	3038	5705	1539 4735	1787 4695	36 <u>18</u>	3194 7094	2244 5826	3721 9503	4573 12827
Blue {	lbs. £			.,	259442 7810	184887 5984	249964 6798	391138	314408 8963	320899 8804	406879 11180
Boats {	No. £	13 249	13 481	10	12	33	33	60	34	35	47
Bone Dust	Tons		·	332	722		737	1857	847	2941	2083 
P ()	£ Bushels	14828	39997	196550	257203	257270	 246406	115544	393183	304176	 524826
Bricks	£	870	3160	12478	17924	16619	17121	5780	20918	15681	37405
Fire {	No.	595294	164515	707417	698432	314089	647952	311953	264625	421701	685546
Building	£ No.	4153 6000	964 303937	3902	3974 1770	1776 101750	2728 47071	2917 144600	1736 336150	2761 138822	3619 118375
<u> </u>	£ Packages	. 10	1864		17	299	201	235	930	553	232
Brushware	£	834 155 <u>5</u> 9	904 12704	18083	1245 19700	2124	2527 25045	3º53 24745	2574 22370	3286 33895	2993 36141
Butter and Cheese $\left\{\right\}$	Cwt. £	2285 9569	1586 7789	2898 15288		l					
Butter	Cwt.			••••	6500	6373	4035	938	2037	5894	 14768
Condia	£ lbs.	1741318	 3558139	2410392	44014	39809 3194512	21379 1788882	3919 2296316	7063 1303082	30741	90422
G	£ Cwt.	61775	126870	60421	58313	112952	72624	74820	37678	80031	79806
Candle-nuts $\left\{ \right.$	£			•••••		******					
	Nore - m	10 V00 mr =0	70 to 19-6	omo orreitare		Overland-		. {	Į.		

Note.—The years 1872 to 1876 are exclusive of the Overland trade

· Articles.	Quantity and Value.	1873.	1874.	1875.	1876.	1877.	1878.	1879.	1880.	1881.	1882.
	No.	65	114	100	190	980	522	362	205	238	502
Carriages	£	7225	. 8608	8601	14002	31474	533 26971	23406	15678	14545	25339
Carriage and Cart Makers' ( Materials )	Packages £	852 4915	1588 12461	1410 8295	1301 17135	9919 39686	3580 13280	· 6573 21964	2500 7945	4205 15275	
Carts, Drays, and Waggons	Ño. £	60	27 800	18 542	193 6682		286			118 4007	285 6835
Cement	Barrels	21723	19014	23769	41464	43565	5373 39642	66274	49196	142874	156144
Chain Cable {	£ Tons	16913 368	14348 198	18154 271	34793 260		128236 485	57548		118083 200	124389 246
}	£ lbs.	4276	40 <u>5</u> 8	5753	3716 386623	2508	4345 541919	1804 246139	2105	2987	3726 331944
Cheese }	£				18018	29519	20112	8240	4462	5687	12428
Chicory {	lbs. £	443450 5033	370296 4327	297670 3403	2627	5461	313010 3807	277272 4027	6211	4264	2097
Chocolate and Cocoa	lbs. Cases	1572		1709	153876	292803	268526	274815	206093	349807	375430
. (	£ Packages	9074	6379	9987	9015	18436	15961 128	16402	13723	23745	
Chinese Goods {	£̃		•••••	******			3 <sup>2</sup> 5	213 307		126 214	491
Chromite Ore {	Tons			******	 			90 845		1384 6580	3466 17490
Coal and Coke {	Tons £										
Cobalt Ore	Tons				^		146	5	179	6	326
Cocoanuts {	£ No.	139159	223254	 87670				317652	249124		490923
}	£ Tons	556 207	643 218	394 263	665	1270		1388	1139	1596	
Coffee {	£ Cases	18089	24376	22215 89012	25155	37106	27462	21317	33386	28396	
Confections and Preserves	£	34148 63045	31173 60435	64651		••••					
Confectionery {	lbs. £		* *****		330479 12914		233067 12428			351586 12916	448260 16399
Coin—	Boxes	16	13	28			27	.86			41
Gold	£	76384	60008	114360	111130	106291	118533	195356	28240	وحود	148852
Silver {	Boxes ∙ £	161 14997	148 57835	410		168 67622	38 8739	469 133165	65477	93 31164	63027
Copper {	Boxes £	1070	290	250 5000		265 1505	50 1000	60	I	61 574	201 2001
Copper Ore	Tons £	28207 226794	23602 196144	24778	26179	26669	24875 186645	17641	17426	21177	26607
Copper (refined) }	Tons	2090	1755	227819 1327	1673	1708	425	461	2892	31	194929 I
61 17	£ Bales	162545 1188	147106	105459 767	129972 1136	116206 1549	24213 1518	33813 1461	20944 1107	1540 1504	
Corks and Bungs {	£ Tons	8378	7695 948	5593 1339	9798 2139	12086	12583 4216		9569 5052		20123
Copra }	Bags	10647									
(	Bales		8984 	15989 	29504 	39366 	51527 	56389	68553 	42659 	47731
Cordage and Rope	Packages Cwt.	9517	 8432	12290	 11661	 17487	15904	 12607	10416	 14181	16146
	Bales	30765 5297	25250 3644	38506 2841	32825 743	32670 1121	45960 259			45354	
Cotton (raw) {	£ Cases	108800	54690	38199	11089	13713	3691 940	11157	15503	1032 24896 1067	16990
Cutlery }	£	39593	434 21915	549 33411	36897		39080	32964	29703		57603
Dolomite {	Tons £			*****							
Drapery, general (including {	Bales Packages	2086 37294	2544 32667	2561 42991	1738 38651	2185 50432	 65349	60708	 66740	01020	103493
Woollens) (		1927484 2041	1877156	2226351	1969287	2504149	2717028	2515048	2602451	3410676	4087172
Drugs and Medicines }	Packages	17591	1546	1474 20439		14289	23856			39094	39040
Earthenware and China {	Packages	107644 8707	94226 5162	5386	8517	9660	11359	11914	124707 14643	19467	200445 20594
<b>i</b>	£ Packages	75494	52671	56842	84973	67308 21		88106	80524	94543	132488
Eggs	£ Bales	246		305		37				1427	
Felt }	£	2801	2044	2686	1451	1931	1139	1416	. 1702	2402	2353
Fireworks {	Cases £	762 1089	826 1520	809 930	1770			2030	3369		
Floorcloth and Oilcloth $\ldots \Big\{$	Packages £	510 8830	714 12982	795 14532			1034 14842		1055	1413	1492
Fuse	Casks £	585 5653	174 1339	208 1654				376	429		889
Flax and Hemp {	Bales	3167	2990	2360	2539	1562	4344	5520	. 2520	5184	5979
Fibre	£ Bales	14794	13423 .4885	9951 6020	9598 3628	8512	15661 6572	4229	10483	4958	4621
Fish	£	2195	2886	3174	4286	2428	3249	3513	8173	5164	3823
(Salt, Dried, and Preserved)	lbs. Packages	17590	4707	7210	2333819	4207394	4063890	3427626	2145503		4921696
(5000) 22100, 0110 110501100)	£ £	29874	4797 9808	16118	77320	161970	133334	92992		143974	157159
Flour and Bread {	Tons	17108	, 0, ,	25902	23993			28165	37150	33047	48986
	£	228910	242709	313141	301774	339149	411007	311907	392029	388451	043551
								<del></del>			

Articles.	Quantity and Value.	TX=~									
	varue.	1872.	1874.	1875.	1876.	1877.	1878.	1879.	1880.	1881.	1882.
Fruits—											
Dates	Tons.			•••••	98 3366	107 3308	2,13 6111	182 5570	83 3975	19½ 621	130 4015
Deied	Tons Packages	1708	1386	2019	1621	2640	2201	1874	19162	3616	
Dried	£	60105	45 <sup>8</sup> 59	71208	62814	98454	74063	5379 <sup>8</sup>	67802		116187
Bottled	Doz. Cases	2476	3383	353 <sup>1</sup>	 35°5	5067	5436	9937	3860	4932	9899
9	£	2511 51695	4262 78383	3391 88283	3052 107873	4816 93283	2997 132695	5327 142376	2035 174541	2252 174080	4965 225184
Green	£ Cases	27213	33497	33989		51705	55810	55878	65461	71048 	
Preserved	£ Packages	 10060	12697	9023	13894	13801	24620	15328	10414	23229	•
Furniture	£ Packages	56285	63347	71211	81652	105435	144303	108178	78700	145452	
Fungus	Bags		1302	·	2688	12509					
(	Bales £	2624 3604	4569	1815 8299	 9428	6468	<sup>2</sup> 755 5896	2212 4806	11128	3646 14937	2795 11114
Gasfittings	Packages £	1203 5570	9035	827 9657	8227 12935	1579 17308	4907 14704	2348 20318	1447 12430	3525 23499	1527 21416
Ginger (Dried)	lbs. £						127232 3911	120590 3137	94142 2691	84300 2556	178231 4594
Glass—	Boxes	5848	10073	10491	10331	9094	9426	13500	10010	19306	24626
Window (	£ Cases	14910 403	11506 212	18026 226	16056 364	16650	13659	17056 488	16000	27345 886	35421 627
Looking {	£ Cases	6476	4306	4064 56	6715	394 6351 261	553 9655	77.00	544 7367	11826	10719
Plate	£	4595 5845	8176 5026	3215	9161 9161	5249	279 8233	237 8656	270 9437	267 8680	19255
Glassware	£	33630	5926 32290	5171 32657	8873 42841	54358	51407	17045 60682	9278 48143	70734	19426 77294
Glue	Packages £	56 346	92 325	388	35 551	113 1359	160 740	149 751	136 960	257 1141	268 1640
Gold— Dust	Ozs.	234545	341458	347068	303565	314564	273999	271790	283118	313539	253984
· · · · · · · · · · · · · · · · · · ·	£ Cases	886129	1303529	1347932 21	1175373 15	1098592 26	50	1067015 30	1120994 31	1198518 28	978902 46
Leaf	£	916	776	1273	540	1042	1788	1676	1566	1368	2734
Grain and Pulse— Wheat	Bushels	818845	740010	1083773	918005	823526	78o6o4	442849	422473	260118	608£18
D1	£ Bushels	179486 192	214851 35273	239841 17393	225052	271218 20840	213835	109245	94345 62248	58642	192523
	£ Bushels	51	8237	4045	20899	3127	35104 7210	132564 26376	13684	5601	49198
Oats	£ Bushels	1459 263	50283 10749	85017 16369		43835	110736 22921	168363 28140	29142	339020 47223	150906
Maize	£ lbs.	1500	567 142	4380 1031	51839 8953	49747 12443	33862 7920	78337 13078	15966 2493	3841	41093 10694
Maize Flour, or Maizena	Cases	2316	676	855	112241	157859	117832	90131	132790	149796	189835
Rice	£ Tons	2238 4982	930 4879	629 3744	2583 2578	3836 3576	3025 6080	2205 4710	2984 4619	3731 6801 <del>3</del>	4370 6480 <u>1</u>
-, ' · · · · · · · · · · · · · · · · · ·	£ Packages	98305	89825	64019	42055 48	69465 104	90036 	77306 			101434
Beans	Bushels Bags	192	175	3		`	1490	1181	5487	1775	3914
	£ Packages	66	234		107 1345	181 1589	334	182	336	295	970
Pease (Dried and Split)	Bags Brls. & kegs		438	1089	•••••		1855				
Polland	£ Bushels	1051	494	976	1153 37088	1511	2491	1982	1163 1195	1498	
Pollard	£ Bushels	741	53 <sup>2</sup> 7 397	39752 , 2176	2367	5 <sup>2</sup> 7	3137	17993	55151 2865	24839 1369	4698
Sharps	Tons £				•••••	5	31	11409 893	12820	12442	
, , , , , , , , , , , , , , , , , , ,	Packages	77.47				48	215	•••••	886	839	1
Grindery	£	14494	14012		14919	25124	1034 21227	1300 25846	28017	1962 32765	
Guano	Tons £	13112	3 <sup>1</sup> 7	166 2278	200	13 70	100 572	2727	1680	1 2	
Gum	Packages	694 1105	929	<sup>2</sup> 35 734	183 1631	176 1999	372 2871	340 3141	1267 6097		823
Grease	Tons £	10 144	26 346	35	34 504	41 593	105 1043	39 856	72 1293	87	216
Hardware	No. Packages	1265 30899	344 30944	175	183	292	 93488	 81728	62011		134068
naruware	) Casks £	159 251217	15 246861	46			 462198	475399	372761		737840
Hay and Chaff	Tons	311	217	3668	13358	8531	4628 23364	475399 3791 18088	14578 58700	14792	24599
Hoofs and Bones	Cwt. £				616	2112	1765	. 546	1656	1132	
Hoofs, Horns, and Bones	Tons	141	462 830	46				399		749	
Horns	No. £	1480	829		16620		43810		10319		
	, at			•••••	183	496	442	667	1157	576	

Articles.	Quantity and Value.	1873.	1874.	1875.	1876.	1877.	1878.	1879.	1880.	1881.	1882.
	Value.	10/3.	10/4.		10/01	10//-	10,01				
	lbs.	340544	283008	308573	570088	575364	698686	474906	559364	802200	868999
Hops	£ £	16931	17056	26465	36864	37535	36012	26136	45879	51993	
Instruments— Musical {	Cases	1320	1498	1710	1978	3459	2858	2181	2067	3691	5167
. 5	£ Cases	38366 46	43468 55	51306 74	63398 82	112	117430 125	77627 119	72764 135	118242 161	209
Surgical {	£ Cases	825	1366 197	2501 138	2034 130	3780 645	3933 272	3441 338	4404 269	4397 303	5668 334
Scientific {	£ Cases	4456 37	6493	4286 20	6327 42	17138	8629 61	11960 180	7012 61	10217 91	12118
Optical {	£	2327 647	940 747	1303 1114	2855 395	1209 368	2676 537	6499 337	2975 672	4485 762	3447 540
India-rubber Goods {	£ Tons	21121	18424 18780	25551 40568	14422	8287 30999	12453 23953	5983 18522	8022 16619	10925	
Iron and Steel {	£	164981	265065	488538	119851	304530	192004	151498	141717		262015
Iron— Castings {	Tons				353	1678	2574	2346	1438 20860	2705	
Tanks	£ No.	985	 998	 429	5608 233	19086 649	30380 1368	27392 1219	1348	1178	
. (	£, Tons	4247	4444 841	1759 1054	1016 1016	2527 2577	4778 2378	4193 4139	4035 2870	4175 4279	9164
Pipes	No. £	9220	 15838	: 14662	12401	 22601	 20176	31457	 25260	37467	72263
Galvanized Manufactures	Cwt. £				4185 7699	8308 35861	9600 19207	7240 14393	7000 13994	12965 22560	
Bridges {	No. £									•••••	
Galvanized	Tons £		*****		4488	7725 227934	8649 214235	7477		276266	
Old , }	Tons £	947 4506	994	719 3620	582	1389 5054	1165 4368	i 294 3354	867 2867	1376 5180	1191 3972
Wire (Galvanized) }	Tons				20 20 462	259 7410	701	355	437 8024	6784	3181
Jewellery {	Cases	291	309	424 135268	508	1466		491	500	690	
Jams and Jellies {	lbs.	115552	92439 	•••••	1753585	2654422 77686	2738561	2507385 69243		3156769	
Lamps {	£. 'Packages	218	213	******	48832	•••••	******				• • • • • • • • • • • • • • • • • • • •
Lampware	Packages	2685 1441	2897 873	1560	1536	2234	2531	1884	1482	2857	
Lead—	£	9122	5755	13682			. ,	15210	10311	16769	
Rolls	Cwt. No.	 47 <sup>8</sup>	9992	12621	12199			24541	15091	36032	40838
D''	£ Cwt.	4113 834	12966 1080	16119 1506	14636 2121	25463 1555	23680 991	2071	20564 1238	1794	37477 1972
Piping {	£ Bags	1056 	1579	2114	3012	2131	1243	2450	1408	1917	2090
Ore	£	******		• • • • • • • • • • • • • • • • • • •					******	******	
Unmanufactured $\left\{\right.$	Packages £	626 24457	670 31416		743 29718	2027 47874	1866 45438	45664	1779 43070		78197
Boots and Shoes }	Packages £	13311 206362	15141 233222	16176	16760 255770		21213	28128		33449 439409	48733 635796
Chamois {	Packages £					6 316					
Lime-juice {	Galls. £	3534 689	7876 1801		16987	22608	19544		26144 2724	22743 2360	
Lime	Barrels									\	
Lithographic Materials	Packages				103 757		97 424	269	152	73	
Live Stock—	No.	187	_	İ		1563	, .	1522	1034		
Horses {	£ No.	24696 10		19211	24587	28951 8	29922	28326 30	26862	40071	63099
Goats }	E No:	90. 403	191	31	38 209	146	34	150	104	_69	
Cattle {	No.	31064	55 <sup>6</sup> 7	6949				1 .0.00			
Deer {	£	 2652	40						•		207538
Sheep	No. £	3653 15625	8273	15405	26258		254143	97016			190180
Camel {	No. £	40						82		·····	
Dogs	No. £	34 259		95	621	850	188	661	606	873	860
Poultry {	, a	12 27	5	35	35	317	. 347	216	, 263	283	440
Mules : {	No. £					10					
Turtles $\cdots$	No. £										
Pigs	No. £	17 34	6	5	20	80	, -	921	480	263	946
Matches	Packages £	8998 37914	7657		1 ~ ^	12515 43391					
		] 3/9-4		33331	"	1 .007-	<u> </u>	1 7,0	<u> </u>	<u> </u>	

· · · · · · · · · · · · · · · · · · ·	·····	1	. 1	1	) ·		)	, 1		1		1
Articles:		Quantity and Value.	1873.	1874.	1875.	1876.	1877.	1878.	1879.	1880.	1881.	1882.
Machinery	5	Packages	2982	8214	5058	8365	20572	14742	22141	13398	28473	29690
, i	}	£ Cases	72455 297	124893 313	140050 546	138688	266097 1248	191352	228860	164223 624	279472	388761
Machines for weighing	{	£	1757	1814	2771	353 2010	4649	3879	905 3598	2560	1536 3847	6670
Sewing	{	Cases £	3791 35617	3692 38745	3984 39491	4376 39560	3704 36752	4669 38354	5503 41258	8736 51745	14742 87120	. 17337 96135
Malt	{	Bushels £	87544 35800	109611 50703	138039 61891	176241 75819	235324 100818	227270 102057	282475 124686	262795	262795	
Marble	}	Cases £	240	214	226 1622	352 2831	856	1216	1486	1455	2254	3202
Mats, Matting, and Rug	(s }	Pkgs. & bales	1505 4008	1720 8748	8491	14068	6334 3395	9171 17967	6570 7953	6287 11194	12950 24829	19327
Manganese	` }	£ Tons	6397	9757	10595 180	18571 990	7900 278	20776 . 60	12838 16	11172	26471 10	21588
Metal	{	£			1800	3630	1390	250	80	•••••	100	
Galvanized	}	, Tons Cases	2292	2229	4899		38 		•••••			
Old	}	£ Cwt.	70370 1600	65915 620	132086 980	 540	190 2200	 7460	2080	 4120	 68o	1000
	··· {	£ Packages	629 4035	1158 6306	1899 2712	1081 916	793 2660	3099 10421	2509 4529		865 11969	1442
Military and Naval Stor	'es {	£	11252	27123	22433	14190	5459	40394	15866	32158	31030	61610
Mustard	{	lbs. £				228405 10630	302005 14202	285729 14020	333195 16887	244908 13119	22471	21825
Nails	(	Packages		13921	31154	29835 	42440	38929 	33889	36712	67276	70974
Nails	(	Kegs £	36196 50929	 . 33 <sup>86</sup> 1	 4300б	40983	53800	45347	36552	37068	68144	
Nickel—ingot	}	Tons						45347		_ 121	623	797½
Nickel Ore	(	£ Tons		<sub>3</sub> 8	 597	2183	643	 527	62	24200 92	114100	154800 55 <sup>1</sup> 2
	{	£ lbs.		347	8769 	92674 196736	26005 249128	19970	3000 160487	18200 143972	4330	1345 322589
Nuts	{	£ Bundles				4488	5914	5296	4134	4509	8578	7992
Oakum	}	Bales	1299	906		 79 <sup>8</sup>	2186	2092	1085	1130	2616	 1469
Oars	<b>(</b>	£ No.	4791	783 5483	2265 9440	761 1542	1886 2265	1719 9176	854 6628	930 3161	2194 8220	1265 5457
Uars	{	£ Cases	1116	1249	2501	330	945	2482	1378	1147	1559	1372
Oatmeal	j	Cwt.	7510	9184	11641	13504	13873	16185	17128	18878	24362	27447
Oatment	]	Casks Bags								•••••		******
ţ	(	E Cwt.	10114 2427	14168 1070	16046 1187	14064 1337	16990 591	21640	21178	17950	20646	28821
Pearl Barley	}	Kegs £	2519	1144	 1457		610	1134	2362 2641	1630 1697	1524	1379
Oil—	,					1399		1307	·		1571	1453
Black	{	Tuns £	218 6143	122 4731	212 7900	99 3666	142 5130	158 4928	208 6152	142 4384	299 <del>1</del> 9758	145½ 4476
Castor	{	Galls.	42766	58749 14936	20143	83276 17433	122287 29304	207930 49751	192649 38949	151068	249132 44377	265028
Linseed	{	Galls. £	40469 8298	106612 17596	125081	83857	139283	157496 24995	107242		203928 32512	191123
Sperm	5	Tuns Galls.	174	42	13	. 11	52	7	6	134	5	7
Sperm	{	£	11250	3229	1040	931	4028	 269	322	123	221	329
Cocoanut	{	Tuns £	535 14896	587 15334	506 13036		76 3022	37 1210	30 866	19½ 806	19½ 782	67½ 2174
Olive	{	Galls.	29397 10024	16193 6245		45 <sup>2</sup> 5 974	7337 1997	14124 3665	7255 1733	7448 2003	6592 1809	6767
Colza	}	Galls.	10585 2368	6713 1280	29532	14010	17290	12432	22983	25798	24632	33078
China	{	Galls.	11694	19615	53745	12865	3995 26761	3082 64390	3854 28988	4130 60865	3807 63563	
Dalm.	,	£ Galls.	2089 3580	3829 4777	3861	2356 6497	5803 11339	11089 12656	5139 16161	10645 14435	10022 20413	5301
1 .	··· {	£ Galls.	630 300	818 530	642		2163 140	2293 905	2558 1185	<sup>22</sup> 73 482	3333 1735	1361
Naphtha	{	£	44 373021	128 372359		355860	37	198	260 482669	98	419	252
Kerosene	{	£	35179	45202	13785	29616	45716	47963	35001	32094	493527 30737	39516
Salad	{	Galls. £		******	•••••	25784 12806	13334	23146 11384	24187 11674		31127 15209	12072
All other	{	Galls. £	25343 8918	20943 5862	50073 9433	21514 7022	135323	29416 .8486	51085 9887	122775 18098		114914
Oilmen's Stores	}	Cases	26735 55906	36357 75636	69831 132491	11559 18247		3920	41°02 10608	3305	4179	10077
Oil Cake	}	Casks Packages	122	75030	392	337	14	10410 3	26	9099 44 	14758 143	26668 I
O (F (1)	<b>(</b>	£ Bags	198 2533	945 4750	415 6507	359 4198	9 4048	5 2802	15 4082	46 2753	67 3047	3 77 <sup>8</sup> 3
Opium	{	£ lbs.	1379 20312	2890 16760	4782 19394	3160 23416	3728 22426	2143 19098	3442 24234	2348 375 <sup>8</sup> 9	2815 26652	8651 33144
1	}	£ Cwt.	40953 11409	36296 10613	42495 13907	52556	52784 26660	46691 34881	56954 29274	82791 -27957	58185 43664 <del>4</del>	69174 54374
•	{	£ Packages	16249 389	17815	25018 10134	.37439 871	43196 1149		48471	50389	65074	84782
Painters' Materials	ī {	£	1700	5054	68695	1953		3161	3285	1791 2731	2736 3477	3739 4108
			<u> </u>									

## ${\bf IMPORTS-DECENNIAL\ RETURN-} \textbf{\it continued.}$

A.4517	Quantity and		-0-1	-0	-0-6	-0	-0-0	-0-0	1880.	1881.	1882.
Artičles.	Value.	1873.	1874.	1875.	1876.	1877.	1878.	1879.	1880.	1881.	1002.
] , , , (	Balès		896	1462		···			1653	2338	3146
Paper Hangings }	Packages £	-768 6860	 8166	 14260	1704 15402	1464 12592	1446 13282	1298 11810	 14659	19338	25276
Pearl Shell $\left\{ \right.$	Tons £	10082	126 21705	349 60606	515 57707	1200 33194	565 75054	444 547 <sup>8</sup> 4	398½ 47942	406 49226	
Pepper and Spices	lbs. Packages	 3 <sup>2</sup> 55	2694	 1553	346106	553586	305647	155834		418601	412059
(	£ Doz.	13419	11187	6895	14124	9900	1 3939 89650	7557 114136	14883 108920	22815 183112	18247 171747
Pickes and Sauces }	Cases £	30014 35997	9341 12773	19991 28439	36757 47882	37 <sup>2</sup> 74 45118	37085	45059	42325	 68959	 67115
Pictures and Paintings $\left\{ \right.$	Cases £	426 6118	413 31517	295 6667	, 446 10174	927 1 <u>9</u> 982	1229	1795 375 <sup>8</sup> 4	897 12516	1780 43270	2278
Pitch, Tar, and Resin $\left. \left\{ \right. \right. \right.$	Barrels £	5243 6926	4561 7874	6153 6508	4697 5144	5654	9188 8773	5304 5355	8848 10430	9427 10677	15039
Phormium	Bales £	5942 8790	375 <sup>1</sup> 74 <sup>1</sup> 5	3125 6141	3030 7269	3417 6926	2488 4778	2187 4393	2315 5918	2784 6730	3833 - 9781
Pipes (Tobacco) {	Cases £	1982 13331	35 <sup>2</sup> 7 15851	4231 15629	7048 12659	5309 26037	3647 28784	3957 25862	5773 20720	6345 30747	4811 25718
Plants and Seeds $\left. \begin{array}{cccccccccccccccccccccccccccccccccccc$	Packages £	1844 5016	2630 8618	1992 9640	2014 8810	8118 21483	3339 12416	3294 11867	3536 9320	3714 10735	4805 14059
Plate (Silver) and Plated Ware $\left. \left. \left. \right. \right. \right. \right\}$	Packages	377 22702	419 22071	466 27111	710 38416	700	1163 45555	1331	983 44306	1579 73712	2025 96530
Potatoes	Tons	13301	13996 61581	17433 77877	26456 118411	41900	26018 127274	16997 81948	33207 102506	30913 110660	45738
Preserves $\dots$ $\dots$	lbs. £	311/1			861504 25410		371672	429471 12634	300175	614145	1120095 35636
Printing Materials	Pkgs. or cases	849 6430	1273 9998	1145 9605	1487 14475	2755 33803	2277 26789	2678 34726	2188	3017 25009	2498
Photographic Materials $\left. \begin{array}{c} \\ \end{array} \right.$	Pkgs. or cases	130 1882	140 2006	72 1182	142	118	261 4664	457 5074	620 6852	768 9374	937 10999
Provisions—   Beef }	Cwt.	345	464	8172	99	425	1166 1768	613 788	700	899 1321	1669 2483
Pork	Cwt.	526 254 466	1047 281	12305 208 361	214 266	845 772	1080 2249	776 1289	743 543	188 363	937
Bacon and Hams	Čwt. £	1795	725 1419	2280	735 1776	1975 4472	4072	4262 20109	972 263 <b>7</b>	2641	5247 27490
Game	Packages	9244 	7926	12831	9755 		20520 268	295	13677 471 568	13757 816 906	700
Chinasa	Packages	990	1501	3929	2015	623	689 1624	363 548	787	1515	576
Chinese	Cwt.	762	 8 <sub>54</sub>	3822	2018		1045	780	1025	1911	2120
Extract of Meat }	Cases £										
$\begin{array}{cccccccccccccccccccccccccccccccccccc$	Packages £	2714 2617	6142	977 1875	3933 8079	6218 11287	9394 13550	15925	20996	27929 37357	33995 44384
Tongues	Cases Casks	*****			•••••				,		•••••
(	Cwt. £										
Preserved Meats {	Pkgs. or cases	15638 34421	18149 44522	16666 26837	36599 82473	43750	3892 6772	4687 9788		8033 14094	49793
Vegetables (Preserved) }	Packages £	1282 3598	3220 4530	3605 8788	1941 3474	3354	33 <sup>6</sup> 7 4791	5435 8574	1942 2701	2788 3245	9422
Vegetables (Green) (Including Onions.)	Packages Tons	1476	, 2368 452	2789	5702 2141	3514	24390	28816	4788o	37517	73953
Pulu {	£ Bales	7543	8137 903	16597 2339	21214 1449		17987 1874	16438 1361	19636 374	· 20825 660	31469
Quicksilver {	Bottles	261	· 1708 48	5512 396	2753 903	1097	5066 584	3327 893	793 963	1605 1173	1231
Rattans and Canes {	£ Bundles	3676 3386	922 28204	5658 43136	7700 914	3890	5116 21157	7423 	7406 	9260	
Railway Plant— Buffers	X No.	1259	4464	2351	300		4572 			•••••	1644 1666
Fish-plates {	£ Boxes		•••••	· · · · · · · ·			 4706	1256		7125	1666 7699
Locomotive Engines {	No.			•••••	•••••		5825 20	. 1455	33	9722 22	13735
Railway Chairs	£ No.						53000	15207	72195	52620 3738	
Carriages {	£ No.		 	•••••				14			
Waggons	£ No.							14713 36	 50		125
Rails	£ No.		******	•••••			67776	2760 46960	80426		148369
Locomotive Boiler {	No.			*****		•••••	87919	68562 		1	217031
· (	£ No.						1625	•••••		810	
Springs	Cases £		•••••		•••••		1096		294 2233	79 1195	8417
Switches	No. £	•••••					225 3516		9160	180 999	3273
Fastenings	Cases							1446 3835	8218	5792 14244	6343
Turntables	No. £							1384 1384		•••••	4020
l	1 ,	<u> </u>	<u> </u>	1	j	l		<u> </u>	l		ι

Articles:	Quantity and Value.	1873.	1874.	1875.	1876.	1877.	1878.	1879.	1880.	1881.	1882.
Railway Plant—continued.	1			<u> </u>	<u> </u>	<u> </u>	· <del></del>	<u> </u>			<u> </u>
Buffers {	No.										1644
Wheels and Axles	£ No. of pairs				•••••		1717	1362	 833	651	1666 1453
Crank Axles $\left\{\right.$	£ Cases						31974 	20946	14246 6	10 10000	12
Crossings {	£ No.		•••••		.······			•••••	750 443		1508 655
Tyres {	£ No.			,	******		·		6688 112	 712	9915 1216
Saddlery and Harness {	£ Packages	 1527	 1826	 2467	2096		 2639	 2770	532 2798	5510 3252	3768
Saddlers' Ware {	£ Packages	54374	59590	75579 	62866	69147	53289 866	56122 678	53697 802	б2113 885.	82631 1165
Sago {	£ Ibs.		•••••		 168790	227513	21651 96170	18427 53743	14661 62647	22086 31784	28580 35602
Salt (In Bags) $\left\{\right.$	£ Tons	`12049	6397	 10585	2390 9123		2133 10228	760 8460		538 18549	508 15048
Salt and Saltpetre {	£ Tons	3º547	17007	36548 	28840	 1б124	28035 29	24642 	46837 	49803	41632
Salt (Rock) }	£ Tons	 3483	• • • • • •	 3468	 1699	34975 2459	842 1310	 1733	 3404½	 5758	 2289
Saltpetre {	£ Cwt.	6209 591	2965 141	10200	4892 730	5035	2899 575	5429 368	8889 1866	11763 1278	5º77 983
}	£ Bales	957 1291	189 768	 933	`392 934	1217	842	504 	2298 	1786 	1322
Ship Chandlery {	Packages £	413 51329	1206 41939	1514 46146	1098 34673	1 309 39468	1191 19243	422 6602	295 6288	392 7298	856 75 <sup>8</sup> 9
Silk (Grain) {	Packages £		17 330		·						
Silver Ore $\left\{ \right.$	Pkgs. £					 8	`	337 2835	449 5680	1697 3013	34 44
Shooks and Staves {	Bundles No.	 51193	 68869	 64127	 73201	 99800	10834	17536	16220 	18456	25261
	£ Galls.	1542	2196 9281	2480 2064	3047 6529	3169 9280	3798 6952	6500 6294	6297 4 <sup>8</sup> 57	7133 4050	8955 5492
Silver	£ Ozs. £		6892 	1614 	4395 	7313	5114	4329 2175 433	4204 14268 3332	3725 6002 1365	5066 400 68
Skins— Horned Cattle {	No.	34264	49573	53315	54026	72080	55202	63545	85561	104970	99675
	£ Bales	29939 	48078 	52699 2094	54020 	72080	50902 3195	58339 2745	78214	100730 1490	96066 1521
Sheep	Bundles £	3737 23744	.3270 19073	 16885	2796 22541	3492 36934	 28798	23699	1439		 12682
Horse {	No. £	601 527	1128 858	1290 692	454 274	516 231	<sup>2</sup> 54 96	90 57	75 36	286 80	119 43
Kangaroo $\left\{ \right.$	Packages £	413 1367	187 1589	54 436	31 551	152	65 484	124 1381	112 946	82 760	63 405
Calf	No. Bundles	*****	······································			24					
\ \ \ \ \ \ \ \ \ \ \ \ \ \ \ \ \ \ \	Cases £	118				46					
Opossum	Bundles Case	25 									
Chamois {	£ Cases	12 24	 9	9				,			
Mayaaa'a	£ Cases	957 	314	373				······· ·····			
Slates—	£		168	,			•••••		,	•••••	•••••
Unmanufactured $\left\{ \right.$	£	1088109 8795	282705 2907	1187333 12966	683241 9375	2499165 27229	2040174 23072	1017081 11801	2117984 24841	2751845 29482	4583201 46116
Slabs {	No. £	53 98	1250 591	378 291	127 193	280 398	52614 1833	796 778	768 614	678 869	1013 786
Soap {	Cwt.	3 <sup>6</sup> 74 7434	4223 7603	3206 5519	2068 3594	7935 14306	13023 17684	10067 14345	12101 15983	11229	12867 20208
Soda (Crystals) {	Tons £				653 4093	1291 8299	881 5314	1351 6658	1298 6904	2047 10320	1189 5529
Specimens of Natural History {	Packages £	ვიკ 788	87 359	8o 345	68 488	80 576	183 183	329 6841	206 797	508 2779	284 3908
Starch (1870 to 1875 includes   Blue)   Spirits—	Cases £	13192 12544	10836 9792	19942 19206	988357 15222	1085064 9445	906563 15450	967703 17054	1336457 23267	1422128 21549	80б423 12475
Brandy $\left\{ \right.$	$egin{aligned} & \mathbf{Galls.} \ & \mathbf{\pounds} \end{aligned}$	456637 164122	542374 218200		544944 239255	579116 299622	502007 252343	515212 270215	508162 243617	546735 266081	
Rum	Galls. £	183665 28705			233044 41658	318110	251044 49160	245466 46510		267139	
Geneva {	Galls. £	198795 51864	207605 47901	284798 61381	190681	301860 66686	176422 44096	267559 63948	226883 51657	220318	
Gin	Galls. £	13318	4714 1468	15502 5620	14928 5689	13702	10774	15143 5491	9114		15169 5605
Whiskey {	Galls. £	63996 21842	43º75 15385	61258 19713	72112 25866	122572 48276	156667 65872	202717	193980 73779	358735 140950	357 <sup>8</sup> 57
Liqueurs $\left. \left. \left. \left. \left. \left. \left. \left. \left. \left. \left. \left. \left. \left$	$egin{array}{c}  ext{Galls.} \  ext{\pounds} \end{array}$	5760 3904	4512 3622	4448 3134	6205 4207	7363 5616	7432 5700	6944 4813	5827 3939	7454 4988	
Perfumed	Galls. £	3758 . 8827	3339 7027	4659 11421	6804 14758	3337 6320	5635 12811	5398 12162	3939 6262 11330	7819 15720	
<u>                                     </u>									. 30	Ŭ.	

Articles.		Quantity and Value,	1873.	1874.	1875.	1876.	1877.	1878.	1879.	1880.	1881.	1882.
Spirits—continued.		]										
Methylated	{	Galls. £	195 62	110	291	478 101	876 360	1739	8522	8505 1614	8849 1928	17585 3863
All other	{	Galis.	21368	35 25068	70 23760	19774	28193	785 31922	1515 24701	23262	37005	22185
Stationery—	(	£	7515	9146	8775	6437	8743	11158	10010			
Paper (Printing)	{	Bales £	******			6700 84508	3888 49 <b>0</b> 21	61 19 64626	9838 <sup>l</sup> 116591	9922; 107955;	125342	13130 143367
Books and Periodicals	{	Cases or plags.	6001 116554	5115 111706	4989 123277	6387 169776	8146 163359	7891 180155	7499    174847	7400 143484	6750 159516	7759 189079
Paper (Brown and Wra	ipping) }	Cwt.				14313 21224	11831 37794	14049 22697	17275	13948 19649		15736
Paper	}	Packages	7918	6264	10167	*1****						
	(	No.	88570		115705	•••••	71266		******	0-0-		
Sundries ,.,	{	Packages £	389 1326	1521 20868	2715 41932		4506 69667	5951 62949	7341 9 <u>5</u> 640	8289 99077	166987	
Paper (writing and fa	псу) {	l ibs. L				191534 8920	418445 27897	323517 15883	238113	205749 9912,	286218 12991	314582 1424 <i>1</i>
Stones-		No.	24	41	10		,	64	186]	18	29	27
Mill	{	£ Blocks	328 206	537	92	283	111111	618 1660		262 2678	324 2127	301 1912
Building	}	Tons						[]			2778	2882
Grinding	{	£ No.	1934	60 1960	2157	1366	1725 2811	2146 2976	4336 4288	2179 3758	5844	6703
Stoneware	{	£ Packages	427 150	338 177	370 .9	472 174	1072 261	924 1457	876 	642	1007	1336
Ctore bellevi	{ {	£ Tons	1386 365	395 122	So	1046	859 410	3487 744	1511	1825	6130	672
	{	£ No.	134 885	103 711	 388	1336	323 905	320 1218	636 5405	10804	3710	291 14288
Stone-fings	{	£ Tous	<b>3</b> 93	269	127	913		1704	6233 3624	7239 4577	6616 4197	7202 13119
Paving	}	£	,						4864	4629	3591	15210
Sulphur	{	Cwt. £	6139 2497	2015 862		33 25	3347  2450	5990 2016	4287 1358	3074	9422 3884	12549 4528
Sugar— Raw	{	Tons	24107	20950	20054	21254		27458	3510S	19765	27164	32491‡
TO 0 1		£ Tons	704657 59	585542 81	505178 61	175	570818 317	697234' 215	834916 233	539953 157	655722 295	1421
	{	£ Tons	2521 3	3132 223	2592 1	6356 4:	12277 64	7457 57	8422 197	5435 602	11948 835	5285 7861
Molassos	{	£ Bundles	53	301	14	87	918	1360		17195	21938	
Sugar-cane	{	£ Bales				380			,		*****	,,,,,,
Sundries	\	Casks	422 304	270 90				*****		*****	*****	
	ζ	Packages £	5490 28855	29558	7423 33806	1527 <sup>21</sup> 58508	146362	91457	159623	48946 167338	204833	
Tallow	{	Cwt.	12905 20512	23772 31708	23580 31230	28817] 43885]	27855 57236	24680 50581	45447 81537	92330 148068	134334	
Tapioca	{	lbs. £						329312 4430	215219 2963			853964 7391
Telegraph Materials	}	Packages £	35 591	5359 15171	285 6498	1506 16343	321 3794	1828 15744	4535 15645	380 2288	12363 22681	
Tea	}	lbs. £		5168207	5215455	4999599	6088326	5370406	7680000l	7469541 479680		
Timber— Dressed	}	Feet £					•••••	4891272 65478		5565006	6847336	
Undressed	· }	Feet		,.,,				12747926	20933969	14529055	17140040	30392919
Thursd 3 77 3	, (	No.	6023	16625	1461 1461	205	140	106144	146049	106301		231197
Dressed and Undresse	id {	Feet £	42964	54342	43166		104211			******		41
Shingles	{	No.	506000 453	,	203700	14	356	806	499825 735	1130335 1335	280	2323
Laths	{	Bundles No.	4587			880		10599	12207	4808	4081	13674
	Ć	£ Bundles	365			55		969	1456	6 <u>5</u> 6	719	1505
Battens	·}	No.	32000 66									
Shutters	}	No.			,-	******		180 88	1414	205	92	171
Doors	}	No.		*****	10000	.,,		<b>2204</b> 6		395 27027	38765	48250
Palings	,	No.	804415	849995		734665	709852	14522 932538	750419	837317	766522	843402
N3-13	ì	Tops	4468	32	51			6079 80	,.	6025		5949
	· ··· {	£ No.	381			969 11454	16			******	*****	******
·Sashes and Doors	}	Pairs £	.,,			7697		,,,,,,	,			
Pieces	}	No.		141111	******	121111				21283	29490	1 -
	,						.,			-33		
		<u>.                                    </u>	<u>!</u>		<u>!</u>	·	L		<u> </u>	,		<u> </u>

### STATISTICS—1882.

Articles.	Quantity and Value.	1873.	1874.	1875.	1876.	1877.	1878.	1879.	188o.	1881.	1882.
Timber—continued.							,				
All other {	Feet		3131754	672687	:   563279	1473464	103062	31332	21283	29490	12697
South-n	£   No.	5875	26822	5204	5232	18396	778 5499	485 5333		861 5939	260 8925
	£ Boxes	******	*****				2094	1964		2253	3296
ι	£ Tons	111111	*****								3
Tin Ore }	£	*****			*		4334 178352	2753 103719		3174 119240	4073 <del>1</del> 214975
Tin Ore & Ingots & Spelter }	Tons £	3155 197617		4285 200027	3994 171101	7456 289442		******		*****	******
Tinware $\left\{\right.$	Packages £	563 8418	365. 5581	247 4328	7353	1460 9404	1616 10637	2540 13252		6644 19270	· · · /
Tin-plates {	Boxes £	16711 39838	12553 27518	16342 30991	21934 31406	16705	15143 18660	17370 22242	24721	55706 66479	38685
Tin Ingots	Tons £						773 39608	710 44354	31501	3341	34374 339072
Tobacco— Manufactured	lbs.	673393		418016	١		1030063				928152
	£ lbs.	37480	48465	27711	31209	47331	81088	51594	34629	45909	64791
Unmanufactured }	£ lbs.	30777	2115628 92038	715720 36410	20571	73292	92645	202589 7617	17368	1035243 37350	45849
Cigars }	£	92199 29339	78331 25746	54886' 18116	45685	38950	184149 52501	334ŏ8	31450	67365	
Snuff {	lbs. £	1216 164	*****	483' 123,	768 152	42 33	502 74	1227 132	9°3 221	299 64	744 100
Shcop-wash {	lbs. £		*****			191 4			2244 120	8ò 3	301 3
Tortoise-shell {	lbs. £	5265 2297	4274 1833	4229 2709	6565. 1726		3100 2355	3792 2182		4053 2356	2640 1360
Toys and Fancy Goods $\dots \left\{ ig   ight.$	Pkgs.&cases £	5313 99300	4685 88652	9319 165817	9262	6400	7096 128763	5312 119768	5725	7161 126462	8237 157912
Turnery and Woodware {	Pkgs. or cases £	7433 11569	11922 15934	9841	8883	11462	14063 23088	10402	10398	27389	21318
Turpentine	Galls. £ -				24718	35606	28605	22238 34412	30071	30492 38291	67387
Turpentine and Varnish	Galls. £	42289	17570	3955 <sup>2</sup>	3793 	5991	4341	4556	*****	6801	13208
Varnish	Galls.	10793	7460 	12449	12550	15941	19737	21635	19515	19758	29392
Vermicelli, Maccaroni, and	£ Pkgs.	 810	1004	1365	6632 1290	9174 2235	11976	13710	12270	10100	16909
Tapioca \	Bales	1749 1565	1604) 902	2141 1158	1669 739	3570 1858				******	*****
Upholstery	Pkgs. £	398 29552	307 33090	33334	419 28332	478 37358	2099 24464	2286 14975	2302 12035	5572 24029	6404 26829
Vinegar {	Galls. £	101568 9832	52362 5322	70218 6421	79601 8627	96434 9941	101790 12880	86033 11022	128073 11501		196734
Vermicelli and Maccaroni {	Pkgs. £						1256	1079	542	1089 3088	1162
Watches and Clocks }	Pkgs. or cases £	1664	2142	2196	2023	<sup>2</sup> 751	2423 2446	2073 2764	1863	2903	4496
Whiting and Chalk {	Casks	30234 4749	44395 1481	39327 2710	36131 5381	43427 2946	56244 3977	65976 10421	7920	66860 8276	6509
32711-1	£ ewt.	1969 105	498 <sub>]</sub> 8]	1618 104	2506 54,		1872	3804	4201	4855 	3008
Whalebone	Pkgs.	1700	175	1728							
Wine (Sparkling) {	$egin{array}{c} G_{ m alls.} \ & \pounds \end{array}$			,	13965 22786	19618	18928 29012	17127 26561	10442 17792	19092 28972	10803
Wine (Still) $\left\{ \left[ \right. \right] \right\}$	Galls. £	*****			199669 69162	282987	246763 83072	184520 69110	167961		235499
Wine	Galls. £	325709 105484								73039	
Wire	Tons Bundles	19998	37511	42222	5149	12285	10728	6701	8189	15994₺	20663
(	£	41795	82607	77013	81079 6767001	216028	149823	91277	116431	210662	
Wool {   Wool→	£	504394	7823899 431644	0357279 441856				******			*****
Washed and Scoured {	lbs.		*****		*****		1827996	1498671	2216716	807834	
Greasy	£ lbs.	******	******				134971 3621586	100918	145310 8729220	53454 7288307	48899
· · · · · · · · · · · · · · · · · · ·	£ Dozen		******		******		150422 30918		374298	302172	340907 492129
Woolpacks and Bagging	Bales £	3602 38070	· 3078	2834 22668	2587 22260	4616	51819	56691		68560	*****
Yams	Pkgs. £			. ,,			21019			,	******
Yellow—	Cases	1404	1520	\	938			_	111111	*****	
Mctal (Sheets) }	£ Pkgs.	23591	33816	1479 29131	16356	13367	902 16706	965 13579	20595	18451	20488
Nails }	Kegs.	354	494	937 2066	313	144	550	353	*******	1009	
Zing	cwt.	4737 947	4334 2431	5966 3429	1554		3088 -5133	1958 3180		4305 5952	
Zinc	Cases £	·2258	4065	 4796	 2507	*****	 5632	3689	3336	7481	6770
				_			_ <u></u>				

No. 50.—DECENNIAL RETURN showing the Quantities and Values of Articles Exported, distinguishing the Produce and Manufactures of the Colony from British, Foreign, and other Colonial Produce and Manufactures.

	Quantity	187	.3∙	187	<b>74</b> -	187	75-	187	76.	187	77-	18	78.	81	79.	18	38o.	18	881.	. 18	82.
Articles.	and Value	Produce of the Colony.	Other Produce.	Produce of the Colony.	Other Produce.	Produce of the Colony.	Other Produce.	Produce of the Colony,	Other Produce.	Produce of the Colony.	Other Produce.	Produce of the Colony.	Other Produce.	Produce of the Colony.	Other Produce.	Produce of the Colony	Other Produce.	Produce of the Colony.	Other Produce.	Produce of the Colony.	Other
Acids {	Pkgs.	278	181	212	196	232	224	804	152	917	117	913	150	702	169	665	19	559	194	1095	253
( )	£	561	772	319	616	3 <sup>2</sup> 5	634	907	370	1204	530	1111	150 662	839	88 <u>9</u>	978	1130	559 878	619	1719	95
Aerated Waters	Gallons		28	,,				*****			_33	••••							******		
and other Summer Beverages	Pkgs.	18	755	440	1101 922	54	805	492 634	919	2178 1838	688 596	1969 2021	802	1584	1028	1168 1643	1057	1495	1103	1129	2048
Agricultural Impl- (	Pkgs.	33 6	774	575 8	140	<sup>1</sup> 54 8	732 41	71	265	1030	291	2021	904 224	1935			519	78	979	90	2945
ments	£	51	936	46	1276	77	547	222	1487	71	2650	149	7439	63	532 3581	13 78	4253	522	5609	447	7974
Anchors {	No.		253		276		300		302		246		251		324	<b>.</b>	329		527		330
Anchors	£	****	615	,,,	639		1013		1031		674		509		747		461		882		714
Antimony Orc {	Cwt.	452			245	• • • • • • • • • • • • • • • • • • • •		132	}	1119	200	468	40	1389	610	1746		6053		20914	636
	Cwt.	210			122	*****		53		581	100	249 821	26	746	344	1132		5028 47314		15563	513
Antimony Metal }	£		******							273 553		1715		300		253 520	******	12318		1160	
A	Pkgs.	8	286	10	550	6	905	30	1064	25	1608		2124	21	1573	16	2169	139	1655	379	2360
Apparel and Slops $\{$	£'	33	6424	68	17581	69	26997	451	27862	384	41520	50 67 <b>0</b>	64046	203	42116	117	19350	5402	14362	11548	21041
Arms and Ammunition							ا م		}	-	-	-			İ	· ·		}	1	İ	-
Guns (Small Arms)	Pkgs.		188	,,,	390	******	226		224	******	415		450	}	471		524		474		545
ا ﴿ اُ	Pkgs.		2364 44	,	5079 70	*****	3252		5501		7324		7446		6469		8274		6172	******	7335
Cartridges }	£	*****	248		467		235 1126		739		256 1375		367 1290		174	******	1181	*****	350		352
Lithofracteur and	fbs.		174		7453		11230		7775		14280		29360		31754		37160		54182	]	71546
Dynamite {	£	****	17		1106	******	1757		1116		1979	,,	3700		3385		3550	,	4076		569:
Percussion Caps {	Pkgs.	*****	60		81	*****	66	*****	75		69		117		119		156		178	] <b>.</b>	296
Z Ground out out of	£	*****	179		295	*****	419		304		411		658		722		995	******	1619		3238
Cannons $\{$	No. £	******		*****		*****		*****			******					•••••		******		]	
<u>}</u>	Pkgs.	******				*****									-,						
Shot }	Cwt.	******	297		449		333	,,,,,,	787		749		572		7721		946		8234		84
(1	£	*****	430		718	*****	563		1336		1405		1044		1374		1684		1417		142
Swords {	Pkgs.		2		I		1		5					*****	.,					ł	
2		,	39		7	*****	2		150									•			;
Gunpowder }	ibs. £			******		******	******	*****	18689	******	22078		35753		36006		36152		51303		58524
	ibs.			,	,	*****	******	.,,,,,	80256	111.44	1987 321561		142298	******	2967 432869		3179 143368	******	4620 88972		5260
Powder (Blasting) $\left\{ \right.$	£	,,,,,,,		******		*****			1801	,,,,,,	7990		3866	*****	9485		3442		2248		3343
Powder (Gun and }	ths.	*****	100680	1,,,,,	130341	******	198385								,,,,,,					******	334.
Blasting) 👌	£		3224		3782		5470					····_								.,	
Arrowroot* {	fbs.	112	22062	719	60718	1971	17543	280	8376	112	31088	13848	36419	4679	19295	3248	26814	8904	21148	3936	3451
}	£ Cwt.	4	567	18	746	38	315	5	196	3	635	182	501	65	354	41	371	123	331	54	539
Asbestos }	£.			*****									••			248		•••••		150	
D	Balcs	40	757	58	446	8o	495		1080	110	1184	5	683	6	432	323 28	709	25	598	75	128:
Bags and Sacks {	£	320	7244	755	3747	1143	4649	178	8241	1353	12079	119	6636	60	4667	389	6391	201	6761	162	12688
Č	Pkgs.												1445								,
Bags (Gunny) }	No.	,	94513	••••	226064	*****	341292	,,,,,,			****						ł				
· · · · · · · · · · · · · · · · · · ·	Bales	******	593	******	15.4.4	*****			232		485	•••••					••••		27		7:
· ·	£	*****	1995	*****	4044	******	5020	l	1413	*****	759	*****	1756				******		525		62

Articles. Value Volum Produce of the Colony,	1882.	881.	18	380.	18	79-	18	378.	18	7 <b>7</b> .	18	76.	18	75-	187	74-	18	73.	18	Quantity	
Baskets and Basket   Rades	her of the Colony.	Other Produce.	of the		of the		of the		of the		of the		of the		of the		of the		of the		Articles.
State   Stat	845 7324 8123	11845	767	16476	1 389	8668	894	7806	1615		1074	15814	2879							£	Bark {
Becho-de-mer   Pkgs	587 401 3527 692 404 1203	1587 692	161	1523 707	127 136	1640 500	299 238	5408 1806	265 316	260 596	278 266	686 556	185 249	137 203	3 <sup>2</sup> 2 245	1265 671	135 253	135 241	86 89	No.&pgs.	
Beer	178 4257	5178		3899		6712	,.,.	15294	******	10663	*****	11232	******	23766		51406	*****	21311	10011	Pkgs.	Beche-de-mer
In bottle	K i			1					1	1		1	1			1					
Biscuits and Bread   Cwt.   2611   109   2856   148   3430   83   2362   70	339 87 22399	30339	69	22539	80	19351	130	21825	326	34941	423	24851	91	21288	231	25595	577	26691	30	£	In botile {
Biscuits (Fanoy and   Bushels   Same and Pollard	037 1962 8674	2037	1839	5906	• • • • • • • • • • • • • • • • • • • •	5193	2331	б131 	2831	6074	3075	6471	1243 2362	5680 83	699 3430	11833 148	536 2856	8941 109	130 2611	£	<u> </u>
Blacking   Blacking	455 2269 328 54	455	1805	570	2691	25940 484	205222 2435	1071	4723	37226 750	192690		******		,,,,,,				•••••	£	Navy) {
Boats {	129 226 454 738	129 454		1 139		155 443		87		92   275 .		33		35	*****	32		53		Pkgs.	1 5
Bone Dust	597 1051 1 35 4	1597 1	26	2129		816	21	682 5		1374			34	3	 43	Į.	 36		 55	£ No.	Postu
Bran and Pollard { Sushels	67 *2493 83 306 13044 467	67 306	2972# 14645	605 206	43225	******	41600 12579	580 190	33220		35430 10754	` ì	31585 9337		28112 8411		25216 7236		30927 8933	Cwt.	l }
Bricks—   Fine and Position   No.   47818   105440   16350   23824   9680   3300   38743   41012   2898   55035   60107   8765   38982   750   28170   18138   114129   7382   7	 596   73073   73894	47596		4599 <sup>1</sup>	62589	31990	62215	32239	55 <sup>8</sup> 97	66396	72602	34825	49991	241	2491	76	3071	6	2730 	£	1 <u></u> }
I fire and Building ( 1 200 ) 4/42 [ 2044 ] 2004 ] 3004 [ 30740 ] 400 ]				İ					_	İ						!	_			No.	
Brushware \ \frac{1}{2} \begin{pmatrix} \mathbb{L} & 156 & 906 & 51 & 207 & 47 & 42 & 167 & 305 & 27 & 368 & 59 & 84 & 51 & 51 & 105 & 415 & 71 \\  \mathbb{Brushware} & \mathbb{Brushware} & \mathbb{Mgs.} & 436 & 223 & 164 & 139 & 111 & 134 & 83 & 209 & 172 & 524 & 67 & 317 & 923 & 480 & 2010 & 387 & 826 & 934 \\  \mathbb{Brushware} & \mathbb{Mgs.} & \mathbb{Goz} & \mathbb{Goz} & \mathbb{Goz} & \mathbb{I} & \mathbb{Goz} & \mathbb{I} & \mathbb{Goz} & \mathbb{I} & \mathbb{Goz} & \mathbb{I} & \mathbb{Goz} & \ma	71 446 1221 934 118 1869	71 934	415 826	165 387	51 2010	51 480	84   923	59 317	368 67	367   524	27 172	305 209	167 83	42 134	47	207 139	51 164	906 223	156 436	£ Pkgs.	·
Building Materials { Pkgs. 461 17 920 67 458 795 524 11 327 121 171 114 220 101 65 280 110 240 867 176 1241 153 909 724 545 200 443 211 332 255 366 129 141 493 307 368 870 176 1241 177 177 178 178 178 178 178 178 178 17	368 1288 1145	368	307	493	141	129	366	255	332	311	443	1	5 <sup>2</sup> 4 545	724	909	67 153 295	1241	17 176	867	£	1 }
Butter £ 30949 1552 36382 1396 46755 1058	527   317751  120105 002   18041   7862	21527	740870	4450	1		1098522	376	5578	1056 4900	5349	. 245 1700	2842		46755 	1396	36382	1552	30949	Cut.	Rutton }
Candle Nut { Cwt 515 1433 2889 1328 810 17 250	15 385 1765 244453	266385	5668	429765		142 302658	2246	12 231365	440	677 329628	150	211769		260 308671	******	104 366708		181 355319		£ ibs.	Candles

153

$\begin{bmatrix} \text{Canvas} & & \end{bmatrix} \begin{bmatrix} \text{Bal} \\ \text{Pk} \end{bmatrix}$	gs	53     9	1 120	5	161	}	156 {	210	245	242	
Carriages, Gigs, and Sicycles		ب ایده ا	8 146 20	157 17	158 19 8401 976	6951 1	5572 36 64 1576 3580	7371 97 722 5411	6838 41 99 1612 4905	6203 13 17 542 1094	78 38 16 1823
Carriage and Cart { Pk Makers' Materials { £ Carts, Drays, and } No.	gs. 870 16 1070 10	71 1216 147 90 1023 73	74 1003 193° 34 1975 105°	3135 1889 7 1602 1104	3466 2026 1777 1430 354	7206 3 2093 1 381	3798   384655 1162   4714   8   212	2757   173589 1124   3107 2   130	2505   123773   1614   3251   116	5553 21478 2554 520	00 4275
Waggons \ Casi	6291	10-1	6097 12	4979	4783		<sup>225</sup>   <sup>2555</sup>   407	20 1814 718½	2670 2795	2215	1017 5254
Cement Pkg	22	06 25	30 94	5 1579	2969 216		339	677 814	2517 772	2025 1497	4443
Chain Cables { Pk	gs	91 22 235	80		271		646	7 <sup>8</sup> 9 6	819	1710 20	
Charcoai Ba	gs 8 4					1344	294	24	1971	56 22461 10388	55
Cheese the				. 1467 1477 3 67028	1428 1929 38180	1744	9245   122698   1289   3648   2556	18440   155578 686   4308 43510	18251   123372 774   3669 4032	912 394 15456	12432
Chicory { If the content of	gs 15	98 30 64 18 86 55	138	3 878	1224	5 2	413 665 2892	551 539 1974	54 396 1282	219 286 524	. 124 239
Chocolate and Cocoa { ib	s.     112 5     5	92 6	78 2002 31 115	3 12080 8 681		1	1974 1384 998049	23117 1636 753356	43454	21950 2056 126152	. 2766
Coal }	526089 684	632247 6630	671483 64 2303	. 625211 54216	648977 65724	708406 153	694707 33 <sup>6</sup> 7	425299 53968	95540 417530 95540	64703 149528	230098
Cobalt {	ns	91 68			716 51 1010		1454 55 824	79½ 757	123	28	176½ 1665
Coffee (Raw and the Ground)	s.   20156   566	573 21110 8958 399 1129 47				152	2620 8206	8148	8428	7808	7079
Gold {	2146716 44	10 397 52 1719888	2082591	. 1575876	415 3 1814491 2004	1	690040 69	18 247 5263 829515 352	1 424 1000 1632928	4 38 530 153014 38	7 15000
Silver $\left\{\begin{array}{c} Bo \\ f \\ Bo \end{array}\right\}$	ces 115	13 116:	20     1102	8772	26430	18	8136	88544	245 <sup>8</sup> 3	9709	. 3í
Coke {	ns 950	1163 2514		. 1836	1344	1313	5 911 1736	1333 2313	3435 6075	360	)I
Confectionery { the confectionery and } Pk	gs. 246 36	566 213 37.		. 846 1589 6	531 1059	545	2174   14077   919   629   	22317 19062 944 798 	27043 11056 1113 392	27143 1155 1083 40	09 1004
Preserves \ Copper— Raw \ C	vt. 55918 354		79 70394 4944	2 55829 42146		99664 19	9856 82135 7675 256437	36667 105250 116973 359260	18965 107220 67646 350087	28032½ 9739 92025 32188	3 16007
Sheet { Pk	gs			74	24 186		23 191	45	49 458	84 · 670 ·	. 72 . 912
Ore { Ca	3 710 11	55 140 1	50 341 193 50 890 313 16 1	5 210 925		850 7	6640 7°55	7482 340½ 4549 642	20 20 22 25		·
Manufactured {	vt 249	360 1 935 96	93 13 24 3056	3 38261		60	6624 1417	62164 48787	101344 71749	80398 43140	. 76152
			<u> </u>	<u> </u>	* In tons.		<u> </u>				

25

	Quantity	187	'3∙	187	74.	187	75.	18	76.	187	77-	18	78.	.18	79.	18	80.	18	881.	181	82.
Articles.	and Value.	Produce of the Colony.	Other Produce.	Produce of the Colony.	Other Produce.	Produce of the Colony.	Other Produce.	Produce of the Colony.	Other Produce.	Produce of the Colony.	Other Produce.	Produce of the Colony.	Other Produce.	Produce of the Colony.	Other Produce.	Produce of the Colony.	Other Produce.	Produce of the Colony.	Other Produce.	Produce of the Colony.	Other
	Ī., Ī	<del></del>	- <i>:</i>	]	<del>}</del>	1	i		1	[			<u> </u>	ĺ	1		<u>`</u>	1	1	<u> </u>	
Corks and Bungs	Bales Pkgs.	*****	134 1041		152 902		52 288		170		56  359		102  517		100 ± 699		128		262  2168		292 1541
Cordage and Rope, ( and Twine and { Thread	Cwt. Pkgs.	 869 2139	1277	 1425 3634	1452 4603	1304	1529 4268	2525 	1720 42 4486	1328	1584  4035	1851  4288	1670	 1656} 3852	1885 <del>}</del> 4738	1623 	1472  4094	1508	1952	1650  3736	2943  7320
Cotton—	Bales		3599 4398	• • •			2103	4~4/	774	20,71.	841		215		518	3775	902	3531	4557 1046	3/30	1301
Raw {	£ Bales		88140		3745 70943		40343		11462		15179		5068		9982		19975		27751	15	21234
Gun $\left\{ \right.$	£		•••••								160										
Cutlery $\left\{\right.$	Pkgs. or cs.		72 2147		94 2006		98 2130	7	65 1667	 	93 2175		3019		3991 180		168 4011		3761		3819
Drain-pipes $\left\{ \right.$	No. £	3064 163	• • • • • •	12978 979		22		· 185	••••	210 32	i		599 304			10	• • • • • • • • • • • • • • • • • • • •				
_ ' _ {	Bales		111		67	3	40	• • • • • •	134		50									•••••	
Drapery (General) {	Pkgs.	21 910	4079 128929	18 574	5804 178866	19 403	6009 174376	35 830	6662 195706	606	9082 268391	13 380	337353	20 490	357 <sup>8</sup> 95	6 66	13605 400885	24 461	14460 425094	35 1416	15632 449636
Drugs & Medicines ( and Apothecaries'	Cwt. Pkgs.	 188	42 5296	 270	27 2768	 296	125 3975	 414	715 1383	116 523	1681	 281	2316	310	2644	 423	4076	285	3067	 347	4052
Ware (	l £ĭ ∣	391	18561	769	16212	1116	23640	1453	13088	2027	14031	1327	19284	1114	22937	1531	26619	1957	20663	1922	23356
Earthenware and {	Pkgs. Crates	I	1152	31	1203		1213		1313		1657	*****	1850	29	1334		1462	14	2103		1938
China }	£	20	9187	9	12725		16242		17058		21113		19830	16.	15879		17959	. 60	22052	34 81	22123
Eggs {	Pkgs.	108 327		241 771		115 407		34 133		· 204 926		106 473		<sup>1</sup> 37 595		. 106 304		217 786		289	
Exhibits {	Pkgs.	76	132		····••	103	2	590		145		556									
{	Bales	615	387	•••••		551	50 	5865	33	454	24	7475	31				27		29	55	81
Felt }	Pkgs.		15 87		18 98	•••••	21	•••••			185		 120			•••••				*****	
}	Bales						77		145 1594	•••••		}	- 1956	<i>{</i>	38 1929	•••••	139	37	133	172	319 1282
Fibre }	Pkgs.		552 322		4733 1263		1467	• • • • • •	 G12		6188 1590	}	1930	······	1032	*****	4476 1156		3458 995		1038
	Pkgs.			21																	
Fire-clay }	Tons £	3	38 174	 50 }	,	6 16	35	13 46	2 10	. 27	5 25	14 47	2 6	14 46	4 16	4 <del>2</del> . 14	10 <del>3</del>	8 <del>3</del>	10 70	28½ 82	69 297
Fire-tiles }	No. £					401 5	240														
Firewood	Tons						4	•••••					•••••	•••••		•••••		1611	•••••	5414	
Fireworks	Pkgs.		135		104		75		92		156		90	•••••	153		125	517	40	1732	69
(1	£ Bales & Pkgs		287	•••••	246	•••••	156	•	143		361		210		280	•••••	230		217	· · · · · · ·	119
Flax and Hemp }	Pkgs.		*****	152			576	•••••	320				935		1771	•••••	632		1353		2160
Fish (Salt, Fresh, (	£ lbs.			804			2300	6452	1360   455053	 40691	933937	20249	2160 582905	 47222	3929 1197674	 39644	2136 85807.2	35929	4904 1054494	 9114	6774 849622
Dried, and Pre- }	Pkgs.	14971	798	58r	1405	560	1446		455~55			59		39		573		846			
served (	£ Pkgs.	8461	1551	672	3893	690	3339	176	15709	567	34998	3 <sup>8</sup> 3	19926	513	32762	884	25799	1381	33363	112 1733	25935
Fish (Fresh) {	£			::::: [·					,							•••••				2186	

Flour (Corn)  Floor and Oil	$\cdots \left\{ \begin{array}{c} \cdots \\ \cdots \\ \end{array} \right\}$	Cwt. £ lbs. Pkgs. £ Pkgs.	10301 7348  3128 2946	74798 52526  802 944 33 354	18392 13330  2544 2450 	67023 50052  460 549 34	10745 7013  1132 1157	91947 57767  195 228 24 210	9235 5776 62120  1549	61236 39920 20194  509 24 149	23461 18713 20624  472 	86890 72669 33330  835 31 232	20853 13661 44906  1091	70067 47443 21088  519 48 418	17298 10766 48576 	43319 28042 18962  449 48 295	15881 9080 69189  1350	85585 48442 19646  477 92 739	25106 17220 136292  2646	328378 197531 24830  596 83 783	44489 30659 119932 2426	288891 199946 22150 551  87 561
Fruit— Bottled	{	Cases								530		858 1062	•••••	598 815	•••••	814 1134		753 1060		579 788		709 954
Dates	{	lbs. £							*****	9650 171	******	6809 147	•••••	23958 435		15532 260	•••••	37602 616		2105 55		55293 1132
Dried Fruits Green Fruit		Cwt. £ Pkgs.	2 5 168569	6355 15738 2100	 173125	4725 10597 1978	 160907	5984 14318 3114	 94159	3401 9900 10904	 194061	5631 15534 14394	 174253	4495 10976 8886	223920	5768 12258 4998	237041	4845 10914 6296	309247	604424 14131 11195	lbs.	673793 14768 14287
Fungus	{	£ Tons Pkgs.	51965. 	1145 19 1876	54171	1030 	51451	1325	43319	554 <sup>2</sup>  2228	64486	7358	71189	4808  2292	8666 <sub>7</sub>	2416  1630	90381	3167  3808	106185	55 <sup>1</sup> 5  3160	88198 	7553
Furniture	{	£ Pkgs. £	 304 2166	2729 1681	 415	4866 2140	 552	8142 1952	477	6030 1664	407	5970 2578	265	4912 2773	 234	4993 1784	283	13204 2806	435	15827 2763	 792	8731 4377
Fuse	}	Pkgs. £		6677 133 1077	2574 	95 705	5354	12407 63 530	2606 	8693 76 686	2738 	16290 89 884	1608 	20054 77 727	1587 	13549 94 879		17716 121 1294	4317	20120 228 2384	6306 	35342 230, 2406
Ginger	{	lbs. £					•••••					•••••			•••••	17836 560		16935 616		14031 626	******	16104 623
Glass— Looking	{	Pkgs. £ Tons		23 304		23 261		25 311		17 223		31 331	•••••	38 443		20 20I		20 187		38 247	•••••	72 855
Broken	}	Pkgs. £		204 341		215	•••••	176 273	•••••		•••••					•••••						
Window	{	Pkgs. £ Pkgs.					•••••				•••••	464 610 23	•••••	154 463 24		165 229 10		249 432 33		396 592 32	•••••	629 936 43
Plate Window & P	{   Plate	Pkgs. £ Pkgs. £	• •••••	309		318		307		227		299 		428 ]		211		542 	,	767 	•••••	774
Glassware	{	Pkgs.		1012 1494 8847		802 1127 7848	•••••	553 811 6941		454 1047 9245	 5 30	1393	4 25	1334 8775		1088 8171	•••••	1380 14646	1c 98	1846 14852	284 653	2448 19624
Glue	{	Pkgs. £ Cwt.	410 985	5 12	503 2321	8 26	397 1016	68 	478 1892	6 24	575 1400 1616		555 2520	52 208	692 2789	4 9	3555	6 20 	1016 2414	41 115	1693 3799	18 78
Glue (Pieces)	· ··· {	£			*****	·					1618							•••••		•••••	ozs. dwts.	
Gold Bars	{	Ozs. £ Ozs.	111086 431794 3267	85392 328539 390	37075 142896 3296	17002 64045 859	1372 5595 1731		1930 7765 1081	16169 65113	1353 5520 1164	10179 42243	10851 41613 1154	23854 91868 201	848 <u>1</u> 3461 740 <u>1</u>	3849 16000 1514	 81	2100 7600	oz. dts. gs. 71522 17 7 281224 54	oz. dts. gs. 8458 17 11 32983	36162 7 149123	
Dust Tailings	} }	£ Pkgs. £	11635 133 1613	1471	12053 562 2045	3200	6319 26 700		3966 15		4177		4429 158 80	710	2826 27	553	394 185	•••••	193 149 678	······	849	256 190
Quartz	}	Pkgs.	26 140		16 2700		38 775		350 17 2250	· · · · · · · · ·	110 2520	•••••	122	·····	476 		957 			•••••	3331	
Sweepings	}	Pkgs. Cwt. £					•••••	•••••										•••••		•••••	•••••	
Grain and Pu Barley	nlse {	Bushels £	6262 1067	462 77	4719 1087	1400 300	5 <sup>8</sup> 55 1163	4026 716	26 5	53311 10329	5764 888	4004 744	6215 1265	40613 8836	3457 582	112621 2153	383 64	20503 3053	523 107	344 55	770 163	2399 516

EXPORTS-	-DECENNIAL	RETHRN.	-continued
TIAL OTULO		TOTAL O TOTAL	-00161 611 10011

	Quantity	187	73.	187	74.	187	75-	187	6.	187	77.	18	78.	18	79•	. 18	380.	18	81.	381,	32.
Articles.	and Value.	Produce of the Colony.	Other Produce.	Produce of the Colony.	Other Produce.	Produce of the Colony.	Other Produce.	Produce of the Colony.	Other Produce.	Produce of the Colony.	Other Produce.	Produce of the Colony.	Other Produce.	Produce of the Colony.	Other Produce.	Produce of the Colony.	Other Produce.	Produce of the Colony.	Other Produce.	Produce of the Colony.	Other Produce.
Grain and Pulse-																					
continued.— Beans and Pease	Cwt.		316																•••••		
(Green, Dried, and	Bushels Pkgs.&kgs	138·	•••••	105	562	1636	483		154	•••••	403		600		 552		387		396		617
Split) (	£	41	366	48	163	574	331		176		744		894		552		491		525		804
Oats {	Bushels £	11452 2004	2246	23789 4601	48023 9546	23851 4602	28550 5608	7125 1349	16542 2893	5552 1026	12902 1996	14888 2941	28616 5959	11822	18186 3572	2230 256	2277	4167 709	23616 3684	2174	52536 9567
Maize }	Bags Bushels	1204122		1025182		611360		594303		834107		722632		834873	824	757104		675641	130	176662	2627
į,	£	179082	•••••	211593		119738		89244		136583		142968		114160	126 50662	85257		102540	23	46870	642
Rice {	Cwt.	•••••	43824 36164		27755 24081		27764 24591	•••••	26434 22229		27220 24837		37336 32939		40257		31599 26488		24727 19671		33333 26288
Sharps {	Tons	43	3	63	9	66	16	128	12	26	20		,								
Snarps }	£ Bushels	346	27	619	88	582	163	1103	101	239	188				•••••						
Rye {	£						·														
Wheat {	Bushels £	. 3088 898	73881 18930	687	27214 7176	120 30	230559 57314	. 16	48705 13258	22594 5461	103959 31078	21829 5025	44287 11389	37684 . 11209	14647 3520	21102	19798	21153	11897 2847	9606	26562 7828
Pollard {	Bushels	2247		2318 169		3947 242		•••••						•••••	******			•••••			
. (	Kegs	,.									,		117		. 232		145		282		256
Pearl Barley }	Cwt.				•	•••••			94 109		247 271		141	******	296	•••••	192		350		300
C	Packages	69	96	69	70	39	47	51	90	43	239	34	242	22	279	43	286	36	210	30	802
Grindery {	£	1040	1079	1166	582	824	373	583	713	898	1690	533	2153	375	3205	508	4143 162	357	3708	482	5835
Guano {	Tons £	· · · · · · · · ·	1409 9648		841 7587		35 513	•••••	53 709		143 644		811		44 612		236		1097 704		96 793
C	Packages									20	*****		. 13	25	. 2	26	983	6	400.	548	289
Gum }	Cwt. £	25	198	26	1487	. 4	416 603	178 290	••••	 48		• • • • • • • • • • • • • • • • • • • •	25		 7	120	2182	5	1641	1204	947
(	Cwt.	37	292	31	1344			390			•••••		35	55							
Grease {	Packages			•••••				• • • • • • • •	••••			.;		•••••					·····		
	£ Cwt.	26385	701	14135		8878	146	383 9663	677	25974	35 <sup>8</sup> 3	34840	5115	11641	500	11468	104	21899	7261	13951	6916
Hay and Chaff $\ldots \left\{ \mid$	£	3446	122	3299		3108	55	3341	286	6604	846	7725	1314	2291	157	2544	33	4299	1705	3992	2298
Hardware	No. Packages	4	. 91	10	175	3	102	13 688	130 16147	3 996	140 17857	. 560	14542	 742	14590	1110	15762	1655	22020	2082	24727
maraware {	£	378	12471 55935	754 1894	14487 62735	754 1715	14199 72521	<sup>1</sup> 595	76086	2057	77092	979	61723	1442	65063	1905	85686	3052	96070	3679	122821
Honey }	lbs.	8705	688	4584		3082		4810	• • • • • • • • • • • • • • • • • • • •	2144	200	5956	1852	12199	9645	12040	14818	7689	16664	2008	23384
	£ Cwt.	209 7103	15 70	113		88 8150		9218	•••••	77 9426	7	166 8032	55	259 7364	262 	223 12925	369 621	151	450 860	12424	620 403
Hoofs and Bones	£	3294	30	4732		3784	·	4023		4746	7	3120		3084		5418	292	4017	366	4450	142
Hone	lbs. Packages		50377.	•••••	20395		14356		74167		99151		127006		72870		50744		69624		161807
Hops {	£		2701		1046		1009		4167		6022	•••••	5986		2960		3579	·	4498		14559
Horns {	No.	229045		276826		292970		327472	•••••	243592		354823		349743		491471	39217	359872	32800	510349	14000
}	£ lbs.	2934 72387		3744   96812	 780	3792 101831	780	3627 77557	3137	3742 86478	2444	5869 51629	994	5089 41050	3307	6393 56660	420 1270	73859	9154	55942	210 2629
Hair }	£.	5625	69	7589	46	8267	51	5317	243	4809	168	2525	61	1726	162	2676	87	3916	339	2771	132

Houses (Wooden)	No.	6   785		14		17 2498		1 150		3 421		2 307		I 200		I 120		2 . 220			
Ice } Pas	ckages	14 50		16 65										•••••			•••••				
India-rubber Goods { Pa	ckages		71		23 852		32	<i>.</i>	28		37 1027	,	19 578		· 49 468		29 827		40 559		39 662
Instruments—	ickages		150		164		393 162		555 248		359		603		385		312		438	•••••	689
Musical {	£ \		4026		4886	. 20	5556	•••••	7345		13716		20472 86		13668		10752 116		15424 158		22452 171
Scientific { Pa	ckages £		35 712		36 843		72 1952		76 1445		212 3446		1757		91 1962		2330		2889		4137
	No.				8188	543	287		702	1562	50	407	22218	920	 26424	6246	38252	2149	 51478	2809	 80362
(includes Rails.)	Cwt. £	812 472	15230	872 485	26046 41206	797 940	13973	482 3436	7 <sup>8</sup> 5	862	20131	427 258	12116	378	14198	2494	20636	1077	27426	1378	45052
	Cwt.							• • • • • •	8860		11602		11332		9491		201991		19711		29029
Galvanized 3	Pkgs.	•••••	639 9810		607 10032	·	743* 11703		13494		17360		15949		12568		26357		24496		34544
Galvanized Manu-	Cwt.					,		••••••	204	••••	226		415	<u>.</u>	469	•••••	5414	4 <sup>1</sup> / <sub>4</sub> 8	844	73	2323
factures	£			•••••		•••••			316		329		700		991		977		1775	157	3927
Pig-iron {	Cwt. £							·	¥						•••••						
	Cwt.	•••••	1547	`	2922		1364	• • • • • •	2845	•••••	2694	••••	1510		1093		6749 1623	• • • • • • • • • • • • • • • • • • • •	10947	•••••	2855 695
<b>)</b>	£ Cwt.		489	700	813		513		792		740				323				1902		
Ore {	£			175				······································													,
Pipes {	No. £	2420 240	632 470	77 84	1464 749	6 25	676 480	•••••	65 42	******	1277 953		1423	•••••	2226 1377		4214 2089		4405 1994		10900 6306
1.	No.		234		265		152		25		203		554		303		147	1	III	I	395
Tanks {	£		1002	•••••	1125		629	•••••	99		772		2003	72	1020	16	476	7 Cwt. 4024	447	3 3689	<sup>1</sup> 473
Iron (Oxide of)	tons.							•••••						180		41		421		634	
Ivory Nuts }	Cwt.			•••••				•••••	`	•••••			231		•••••	•••••		•••••		•••••	
1 '	£ Pkgs.	 134	8	 87		5													,		
	Casks	-34						•••••							•••••			•••••	•••••	•••••	
	£ lbs.	113		76		55			205137	84	244716	1116	227805	3280	179875	18640	183633	7920	176950	14695	276404
Jams and Jellies {	£								6478	3	8181	31	7186	69	5576	366	53 <sup>8</sup> 5	196	5516	366	8130
Jewellery {	Pkgs.		28	••••	56	•••••	98 14892	• • • • • • •	13399		125 16834		230 35055	. 200	198 45873		196 44659		252 37541	•••••	248 38821
} -	Pkgs.		3504 261	•••••	5740		213		250		241		207		244	1	256		245	29	201
Lampware {	£	•••••	1510	•••••	1416		1506	······	1991		1523		1524	••••	1560	20	2386		1692	. 108	2388
Lamps }	Pkgs.   £		20 157	•••••	175	Ì	119		•••••									•••••			
	Cwt.	385		432		527	í	402		284		. 403		681		704	•••••	850	11	351	543
· }	£ Cwt.	930	2786	1240	2117	1672 118	2058	1420 366	1845	1068 257	1464	1221	1619	1830	2036	1741	2154	2153	30 2922 <del>3</del>	1159	1231 5670
Lead {	£	•••••	3022		2393	140	2365	433	2207	345	1706		1703		1980	24	2145		2505		5283
Lead Ore : }	Cwt. £	15 5				•••••				;	•••••										
Leather—	Pkgs.			3890		4465	124	4183	120	4378	212	4186	125	3202	96	4930		6068	217	6416	273
Unmanufactured {	£ £	4379 102323	43 813	94938	44 967	108347	2593	93305	3535	91466	7848	90133	4953	62870	4773	102437	173 6548	134895	10803	142473	12498
Boots and Shoes	Pkgs.	1663	1409	1665	1632	1592	2172	1959	2072	2083	2369	1875	3273	2106	3983	2205 48097	4777 69026	2192	5890 81039	2383 48578	8947 125149
<b>!</b>	£ Galls.	36917	24015	47621	24117 3947	48252	34881 5102	59404	29157 8850	58258	32934 5011	46763	44192 6003	47759	55447 5634	40097	14650	45150	8141		6474
Lime-juice [	£	•••••	30		648		686		1068		<b>5</b> 80	••••	841	`	802		1605		1037	•••••	765
Live Stock— Rabbits	Pkgs.	5	·	•••••				••••		······									;	:.	
Raddits {	£	16	••••••	• •••••		•••••	••••	•••••		*****			•••••		••••••	•••••	***	•••••		•••••	•••••
						<del>`</del>	}	<del></del>	,		·		<u> </u>			·	<b>.</b>	<u> </u>			

	Quantity	183	73∙	187	74•	187	75·	18	76.	18	77.	18	78.	18	79.	18	8o <b>.</b>	18	81.	18	82.
Articles.	and Value	Produce of the Colony.	Other Produce.	Produce of the Colony.	Other Produce.	Produce of the Colony.	Other Produce.	Produce of the Colony.	Other Produce.	Produce of the Colony.	Other Produce.	Produce of the Colony.	Other Produce.	Produce of the Colony.	Other Produce.	Produce of the Colony.	Other Produce.	Produce of the Colony.	Other Produce.	Produce of the Colony.	Othe Produ
,		,	]													].	<u></u>	Ì	1	<u> </u>	
ve Stock—continued	1			- 4										:			_				
Horned Cattle $\dots$	No. £	3589 33435	9 345	2491 33580	1390	<sup>2975</sup> 37 <sup>1</sup> 37	1210	2518 37016	560	62875 427294	5114 35841	51155 395220	3871 26452	58050 405051	Ţ 50	86127	630	55540		52137 282044	7,2
Calves }	No.	34	f	9		37-37				4-7-94	,					450344	4410	256929		202044	/,2
	£ No.	108	г	16 7	6	96 12	6	 69											••••		
ogs {	£	14	5	59	33	44	15	177	1 20	43		22 96	5	19	3 25	34	2 25	14 88		21 127	ŀ
ear {	No.		I												·						
\ 	£ No.	6	7	*8o		†39		3		····· <sub>A</sub>				90	<b>2</b> 7	,					
oats {	£	12		250		69		, 9		14				280	130	103 58	55 308	5 5	20.	10 4	::
orses {	No. £	1249	5	2298	10	1998	20	1454	15	5147	157	3679	42	2236		3952	98	3498	3	2917	] ;
.sses {	No.	35507	1440	49808	538	47651 	3720	38230	3850	84339	1778	66441	420	33449		61191	1470	56868 20	1200	65018	39
	£																	235			:::
igs {	No. , £	5450 8662		4032 6695	• • • • • • • • • • • • • • • • • • • •	3381	I	2546	:	1213		903		5952	••••	11212		5647	2	3176	7
. (	Coops	95		99		5704 122	ī	4790 93	,	1997 98		1258	· · · · · · ·	10526		14705 54		8410 68	300	6763 35	::
oultry }	Pkgs.									••••	`									130	
., (	No.	341		296 9	•••••	447	3	407 7		320	•••••	151		159		279		243	•••••		
[ules }	£	10		170		, 10		102								14				3 50	
neep {	No. £	4562	108	7011	67	8285	399	8128	30	751412	304	578457	. 30	978537	7	1147552		1068362	16	856190	
ama . }	No.	2912	1070	4878 68	525	5952 44	1110	6559	400	380489	2032	272060	250	466582	1660	452756		452867	1100	389851	5
$ams$ $\left\{ \right.$	£	1220	250	1116		270	285	*****						•••••							
irds {	No. Pkgs.	16		250							••••					••••					
{	l ££!	87		113	2 12	7 28	10	15 38		2 II		16		19 82		61		49 182		204 .727	
chinery {	Pkgs.	1900	1266	1995	1907	1028	848	<ul><li>930</li></ul>	1380	370	1471	425	1266	204	1746	110	2218	181	7672	907	67
, γ [	£	13033	12567	10837	16088	5726	8666	4085	18233	2299	14328	5413	22223	2085	17967	791	27229	1812	60530	3924	749
chines—		-					į		ĺ		1				1						
wing }	Pkgs.		419		582		490		588		521		726		406		1534		2781		33
. [	Pkgs.		3 <sup>6</sup> 33		5198		4178   53		5538 77		4806 71		7883		3789		218		23711 189		212
eighing $\}$	No.																				
٠. را	£ Bushels		209 1902		594		376 5002		619	;	478		140		418		1952		1659		IC
lt	£		852		753 289		1874		352		437		5462 2380		7647 2854		9217   3213		12947 4374	•••••	153 59
$_{\text{nganese}}$ $\{ $	Tons £								530		250		542		30			10	i	21/4	
, · }	Pkgs.		2		ı				2741	•••••	1000		2377		150			20	4	9	١,
:ble {	£		15		5		4		102		200	; ioi	219		364		305 1168		278 1130		8
ches {	Pkgs.	.;	1163	••••	968		1812		2647		2756		2314		2577		2660		2455		25
. }	Bales	,	6468		5437		9190	. 12	354	26	14457 987		12294		12326		12341		11896		105
ts and Matting }	Pkgs.	29	915	5	2076		1657					20	1894	12	1277	10	433	3	1115	15	138
(1	£	76	1135	34	3079 l	l	2147	47	635	67	1504	52	2928	59	2094	36	1148	24	1820	57	21

	1	1	· •		I	l l	1		1		1	1									ı
China {	£				a*a a a*a a	••••	•••••	•••••		•••••		•••••		:	2769	,	2691		4311	•••••	368
	£ Gallons	136	3308		3487	107	5051	129	7939	186	6118	498	6994	447	4281 13820	496	4623 13616	782	6092 22430	1552	191
Gasoline ( All other $\left\{\right.$	Gallons	830	17662	, 34 217	16534	465	24220	549	34534	<sup>2</sup> 73 755 186	28227	3 <sup>2</sup> 5 2695	34114	5663	21742	4770	235411	6595	29782	1 3848	3379
Naphtha and } Gasoline {	Gallons	957 86	••••	432	8	208	34	904 68		‡3506		‡3б02		1070		1511	244 56	3212	2956 476		1
alad $\left\{ \right.$	Gallons £										1083 602		1147 608		1328		1556½ 882		1805 923		18.
$\operatorname{astor} \ \dots \ \left\{ \right.$	£		•••••								2762	••••	2970		5399		4291		7042	•••••	72
inseed {	£ Gallons							•						••••	25806		20566		 37270½		377
	£ Gallons	1841	6925	3199	4633	1220	5735		8424	2656	15367	1348	9608		9186		10643	57	8325		57
$X_{\text{erosene}} \dots $	Gallons	24488	5550	42504	3117 44472	15972	60312	2060	80496	35040	142540	17936	119096	440	115776	464	139720	780	108423	80	735
perm }	Tuns £		79		38		13 1176		8 690		28 2380				, r 80						
$\operatorname{folza} \dots \left\{$	Gallons £							·····•,	,												
ocoa-nut $\left. \begin{array}{ccc} & & & & \\ & & & \\ & & & \\ \end{array} \right.$	£		14768		I 3555		12241		3827		1499		1563		1026		56		147	•••••	، ا
}	£ Tuns		6175 528		478 480		1350 403		508 133		1934 37		266 52		2043 301		286 13		304 4½		2
l— dack {	Tuns		207		13		35		13		52		8	·	67		'8 <u>3</u>	}	83		
and Pearl Barley	£		1000	·······	1403		1804		1422		1773		2138	117	2897	147	2727	66	3025	15	4
$\begin{array}{cccccccccccccccccccccccccccccccccccc$	£ Cwt.	244	203 837	209	580 1097	165	880 1431		832	9	820 1550	26	924 1656	13 134	1140 2150	8   174	1073 2668	81 69	916 3041	. 73 16	3
. (	No.	742	78 576	479	185 1277	 423	183 2282	•••••	285		1851	 76	168 2051	26	168 2751		336 2950	201	33 <sup>8</sup>   2237	103	2
kum }	Pkgs.		103	•••••	148		218	<b>}</b>	311	{					175						
cept Cocoa-nuts)	£ Bales			•••••		••••			621	,	898		2516		1092		621 341		35734 881 277	•••••	
ts (of all kinds, )	£ lbs.								 18598		27246		 106491		9150 52500		38150 21143		128720 35734		157 29
kel Metal {	Cwt.	•••••			400		14858				33753	•••••			1830		3814		128771		15
ekel Ore $\dots$	Cwt. £		····· ;		400		12195		39026 81862	••••	17389		7964 14128		1500				3120 3110	······ 、	ı
uils {	Pkgs.		2752 3290		2535 3639		3367 4134		4032		3185		4627		4963		6647		10003		7
{	Cwt.			•••••					819 - 3605		2592		3894		1574 4270		6829½		8763	• • • • • •	6
ustard $\left \right\}$	lbs. £			•••••					19197	••••	30260		25170 1112		30225		37134 2092		28813 1680		40
olasses & Treacle $\left\{  ight.$	Cwt.	31456 31447	9	36767 22318	157 70	25889 12243	161 80	13257 6577	17 9	13728 7396	280 140	15927 10617	, 236 198	27933 15132	1026 591	25381 12976	2.57\$ 267	15272 8898	236 <del>3</del> 292	18980 10653	
ohair $\left \right. \left. \left\{ \right. \right. \right.$	£		.,							110		360 40		230		2355 140		292	40	246	::
illet {	£ lbs.	53								1224				1984		·		 5286	 800	 3794	
	£ Cwt.	 40		308		60 		20		2525		1591	105	5841		3974		2181		5943	::
nure {	Cwt.	400		1020		200	•••••	 48		8701		4830	360	18700		6180		4343	;	8716	::
neral Wax {	Cwt.	220														•••••				•••••	::
inerals (not classi- { fied) {	Tons £					•••••				231 7725		1032		500 525		21 795	100	152	2 170	94 970	
Stores }	Pkgs.		•••••		130		- ······		888 1667		342 831	•••••	265 1321		281 997	•••••	10 43 8				
ilitary and Naval (																					1

	Quantity	187	73.	187	74.	187	·5•	1/87	76.	187	77.	18	78.	18	79•	18	80 <b>.</b>	18	81.	188	32.
Articles.	and Value.	Produce of the Colony.	Other Produce.	Produce of the Colony.	Other Produce.	Produce of the Colony.	Other Produce.	Produce of the Colony.	Other Produce.	Produce of the Colony.	Other Produce.	Produce of the Colony.	Other Produce.	Produce of the Colony.	Other Produce.	Produce of the Colony,	Other Produce.	Produce of the Colony.	Other Produce.	Produce of the Colony.	Other Produce.
	Dless	' 148	70705		11086	476	13056	252	6744	358	3 <sup>8</sup> 59		3088	283	2787	299	3163	510	2205	569	3910
Oilmen's Stores	Pkgs. £	332	10195 17760	370 925	23727	1094	26403	352 917	15204	809	10835	279 584	7822	750	6609	668	7253	786	. 3 <sup>2</sup> 95 6746	1016	8374
Oil-cake {	Pkgs. £							•••••		38				I	100		20 17	•••••	25 23	•••••	
Onions }	Cwt.	5300	1857	333I	437	5546	1600 967	5144	3060	4390	5683 2698	4162	3055	3261	4189	5º74 1570	6770	3659 1 1755	7955 3972	4262 1296	9250 2376
O	£ fbs.	1819	400 4920	3133	368 4050	3422	8180	2185	2961	2479 	2842	3143	2333 3134	1713	6190		6675		6084		6028
-	£ Cwt.		11845		10654		16696		7466	•••••	6674		8147		15112		15858	•••••	13773	•••••	13168
Ore (Gold & Silver)	£		750							•••••		• • • • • • • • • • • • • • • • • • • •			٠		2060		 786½	••••	3267
Ore (Chrome) $\left\{ \right.$	Cwt. £	•••••							835		******						500		3945		16360
Oysters	Bags Pkgs.			12518	40	 13060	154	14513	291	16585	8	14457		13119	85 80	11043	114	8787	1474	8 <sub>755</sub>	1666
Oysters	£ĕ	• • • • • • • • • • • • • • • • • • • •		8070	23	10187	126	12589	275	15126	9	12566		·		9355	77.	8136	1458	10368	1896 5781
Paint {	Cwt. £	•••••	1289		780 1216	23 44	764 1356	4 8	1769		1362 2524	37 102	1593 2724	•••••	1657 2990		2750½ 4685	5	32234 5268	*****	9546
Painters' Materials	Pkgs.	•••••	101 263		67	18	42 124					100 50		4 18	20 91		39 126			•••••	35
Paper-hangings {	Pkgs.	•••••	45		30		43		91	•••••	54		68		21		32		36		156 686
'	æ Pkgs.		341 243		203		325 208		898 162		385 407	6	425 771	3	117 781	29	<sup>255</sup> 7 <sup>23</sup>	396	163 1057	 27	996
Printing Materials	£ ibs.		1735		1499		1821		1397 43925		4951 65956	69	9211 21725	21	8353 24646	329	8312 40450	302	7159 33950	206	10041 62334
Pepper and Spices	Pkgs.		281	•••••	162		400											••••			2,849
Danul ab all	£ lbs.	•••••	1276 186137		666 241058		1643 533472		1932 952492		2630 693980		895 1080788		1027		2044 867777		1789 924770		903054
Pearl-shell, {	£ Cwt.	•••••	13590		19755		44086		61872		38931 174		64627 151		58521		51809		53541		54299
Pea-nut {	£	•••••									156		141		•••••		•••••				
Paraffine Wax {	Cwt. £									355 300		212 170		318 281		720 850		660 900		500 600	
Photographic Materials	Pkgs. £	•••••	. 48		80 466	·	76 569		51 431		53 440		64 540		61 453		305		505 2771		288 2583
(	Bales	•••••	232			•••••		•••••	93	•••••	664		407		287		487		402		3 <sup>2</sup> 7
Phormium Tenax	Pkgs. £		236 558		34 90				216		1289		795		484		1085		1033	•••••	706
Pickles and Sauces	Cases £	•••••		٠ '		•••••					3871 6626		3799 6481		3977 7020		3933 7054		399 <u>5</u> 7208	******	7243
Pictures and	Pkgs.	9	42	32	37	 5	38	34	88	22	99	15	i44	16	146	28	195	52	222	29	491
Paintings {	£ Pkgs.	59	490 527	361 	657		626 873	3 <sup>6</sup> 3	1149	350	1467 1561	233	2345 830	74	3050		4203	1300	5554 1393	647	11920
Pipes (Tobacco) {	£		588	•••••	819	 518	1075	•••••	973 504	 391	1725 576	 890	1505 364	1136	1866 1174	 800	1530 866	684	2555 1090	 419	930
Pitch, Tar, & Resin	Pkgs. £	328 249	433 559	433 334	456 498	345	372 380	405 246	629	249	822	643	414	75 <sup>1</sup>	1561.	425	1285	423	1079	416	746
Plants and Seeds {	Pkgs. £	1834 4410	1106 2253	1906 5054	267 1523	2067 5470	503 2832	1552 4813	251 1613	3062 8924	1293 3833	3477 9802	480 2424	2709 8045	1182 3458	2628 7590	672 1372	2680 8454	1294 1287	293 <b>3</b> 11041	374 2443
Plate— Silver	Pkgs.				•••••					'	579									*****	

Silver and Plated	Pkgs.		)	•••••		*****		•••••	)				92		128		166	1 3	. 163	2	227.
Ware }	£	•••••		•••••	•••••	•••••	•••••	• • • • • •		••••	••••		3645		6069	•••••	8857	61	7141	36	.10644
Plated-ware }	Pkgs.	•••••	35 1014	•••••	30	•••••	42	• • • • • •	53	•••••	71		•••••	•••••	•••••	******	•••••	•••••	•••••	•••••	
l	Cwt.	3573 <sup>I</sup>	11819	36652	1391	49032	1327 · 25254	1441	1511	23448	2109 51298	32490	64563	24273	50789	25278	59801	22275	77.047	27650	96807
Potatoes }	£	7950	2742	9270	3758	12344	5837	7194	7073	6600	13085	11400	18144	7326	14199	5200	11250	<sup>22</sup> 375 • 4980	71947 14034	7302	22598
7	lbs.	******			3/3-		3-37	1-27	63081	2406	97821	11712	95735	16540	67829	6583	73539		68657	7302	96608
Preserves ?	£						,		2359	70	4654	210	4340	354	2816	98	2999		2694	••••	3526
Bacon	Cwt.	922	167	1238	115	1520	194	896	159 881	774	190		j			•••••					
	£	2784	875	4186	601	5765	1090	. 3771	}	3163	1039						••••		••••		•••••
Beef }	Cwt.	7879 9093		7020 8652	•••••	8121 10160	2	6581 9605		7410 9802		8129		10730 11846	108	8525 8223	300	7760	•••••	4756	119 146
35 (55 )	Cwt.	9093					3			9002		10591		520			250	8247	•••••	6055 3551	
Meat (Fresh) {	£			*****										520						4628	
Beef (Fresh) {	Qrs.			••••									·	313							·
Deer (Fresh)	£									•••••				541	*****		••••			•••••	
Chinese }	Pkgs.		814	,	599		313	••••	89	•••••	266		252		172	. •••••	235		163	• • • • • •	158
	lbs.	•••••	1014	•••••	749	•••••	619	•••••	162	•••••	373	-6	364	0	205		265		154		162
Bacon and Hams	£ 10s.	•••••		•••••	•••••	•••••	•••••	•••••	•••••	•••••	•••••	76454 2822	80764 4022	158723	112360	249619	111840	224344	116151	75 <sup>2</sup> 55	44881 2248
<b> </b>	Cwt.		309	 53	398	52	394	47	367		417		4022	477 <sup>I</sup>	5547	6539	5453	6157	3366	2747	
Hams $\left\{ \right.$	£	47	1832	214	2372	268	2441	236	2448	77	2658										
(	Carcas.							,		·	. <b>.</b>			•••••		•••••			•••••		
Mutton · }	Cwt.	2		36		10		·		•••••			· · · · · ·	••••							
	.  £.	6	•••••	46		15	•••••	•••••	•••••	•••••	•••••		•••••		•••••		<i>:</i>				
Pork }	Cwt. £	436 758	,	698 1298	•••••	467	•	332	• •••••	313		550	•••••	688		276		5254	114	128	35
Preserved Meats	Cwt.	114		25		1031	•••••	733 30		72 I 20		1246		1506		493		917	244	285	90
and Extracts, in-	Pkgs.& cas.	54217	14125	49817.	17520	25540	20413	33308	32471	64479	20426	21524	876	64076	1651	78626	26288	91961	 4904	81487	36929
cluding Tongues (	£	107534	32003	92939	36055	56473	35100	83954	62760	126382	40546	42581	1863	134010	2603	171162	42722	176721	7358	143601	63431
Meat (Frozen) {	Cwt.						· · · · · ·	*****										9980		10231	
micus (xxonen)	£	•••••		*****		• • • • •	•••••	•••••		•••••			•••••	•••••		·····	• • • • • •	8554		18282	•
Marrow	Pkgs.	427 1215		171 1270		232	•••••	309		72 226	•••••	415		•••••	•••••	•••••	•••••		•••••		•••••
Vegetables (Pre-	Pkgs.		878		1216	740	1069	901	539		996	1569	 898		1044		866		 1356		1239
served)	£		1546		3214		3219		1273		1778		1587		1881				2407	20	1933
Vegetables (Green)	Pkgs.	·56		250	i i	232		287	19	245		438	34	.325	.89	577	1550 87	724	278	679	205
vegetables (Green)	£	34		196	2	166	• • • • • •	232	7	224		643	70	414	128	601	120	715	259	679 .	243
T (	Bales	••••		• • • • • • • • • • • • • • • • • • • •	•••••	• • • • •		••••	,235	•••••	205		147		197		376		90	•••••	5
Pulu }	Pkgs.	•••••		•••••		•••••	480	•••••		•••••		•••••		•••••	604		616		•••••	•••••	
	Cwt.	 8o		180		541	837	•••••	334	222	496	194	426	1543	604	2513		1211	293	604	20
Pyrites (Gold) {	£	500		1390		3009		*****		332 1980		478		4103		5945		3918		1065	
Quicksilver {	Bottles		173		121		355	•••••	524		767		539		1000		584		670		789
Quicksilver	£	*****	2359		1818	•••••	5256	•••••	6901		7260		4436		7468		4314		5033		5923
Regulus (Copper) }	Cwt. £	255		2660		••••	•••••	2285		7207		4004	•••••	727	,,	2298	•••••	2636	•••••	1861	
Saddlery and Har-	Pkgs.	980 669	340	4296 512	296	 630	245	5451	240	17045 687	184	6899 805	242	915 622	· ·····	4157	250	4950 642	276	2840	570
ness	£	10509	6016	12263	5689	12155	345 5789	597 14074	249 5229	13830	3279	20260	4073	15849	2317	725 14066	250 4703	12202	316 5497	739 14879	579 7316
ì	lbs.								24514		21931		32562		29483		17426		16084		7316 8869
Sago {	£	•••••		•••••				•••••	401	*****	357		453		461	•••••	264		231		
Silver, Lead Ore	Cwt.							171		400		102		373	.,	531	1218	1054	1255	239	135 348
(Galena) )	£ Cwt.	•••••			6-06	•••••		516		. 310		258		535		866 .	2900	1625	2151	360	670
Salt }	£	•••••	40135 6021	•••••	6106		13958		9899 1986	• • • • • • • • • • • • • • • • • • • •	43062	••••	10719		11630	•••••	16640		116771		8271 1865
1 7 7 7 7	Cwt.		2200		1141 3239		2532 315		1980		6751 2694		1835	i	2320 121		3690 . 426₹		2504 2142		310
Salt (Rock) {	£	*****	331	•••••	558		50		32		409		315		28		93		385		47
1			"	•	"						'		"				,,,		3 3		.,
			l		1		ļ ,		[	· ,	l				<u> </u>			· · · · · · · · · · · · · · · · · · ·	<u> </u>		
	,																				

25

	Quantity	187	3.	187	4.	187	5-	187	6.	187	77-	18	78.	18	79•	18	80.	18	81.	188	82.
Articles.	and Value.	Produce of the Colony.	Other Produce.	Produce of the Colony.	Other Produce.	Produce of the Colony.	Other Produce.	Produce of the Colony.	Other Produce.	Produce of the Colony.	Other Produce.	Produce of the Colony.	Other Produce.	Produce of the Colony.	Other Produce.	Produce of the Colony.	Other Produce.	Produce of the Colony.	Other Produce.	Produce of the Colony.	Other Produce
				]	1	]			1		1			,			}				
Saltpetre {	Cwt.		72		. 12		27		63		27		55 65		29		94		50 86		149
	$\mathfrak{L}$ Gallons	200	93 87	217	1148	88	40 810	112	94 1396		2138		1483	24	,1443	46	147 8603		12804	4	925
Sarsaparilla {	£ Tons	200	72	137 3690	889	72	711	91 8154	1367	4667	2265	12202	1328	19 11436	1270	10880	719	17846	1216	2 35978	871
Shale (Kerosene) {	£	3295 10253	••••••	11584		3527 10383		21314		14163		34063		29275		24189		38231		79715	
Shells {	Tons £		46 2760																		
Ship Chandlery	Pkgs.		163	••••••	177		412	•	317		455 3806		282 2246		238		260 1665		423 2531	155	455 3142
	No.	1683	1172 1032	1460	1917	100	2892	1103	1449	1244	739										
Shooks and Staves (and Casks)	Tons Pkgs.	183 520	151 491	502 853	 589	1099	937 220	270	170 539	2121	205	1538	1489	1484	1274	2458	861	3294	1992	2099	828
(222 222) (	£° ¦	1877	806	33 <sup>2</sup> 7	628	2961	607	860	1244	1575	600	759	1110	1014	1161	1697	660	2044	1236	1691	680
Silk Cocoons {	Pkgs.									25					,		y	ozs. dwts.		ozs.	
Silver	Ozs. £	66998 16278	•••••	78027 18880		52553 12794		69179 15456	130 32	31409 6673		13291		83164		91419	13608 2893	57254 14 13026	52050 11617	38618 <del>1</del>	9106
Skins-		,		ļ					•		j			1		,		1			
Horned Cattle $\dots$	No. £	35235 36328	2290 2588	42185 46540	356 381	54259 61387	3759 4081	76411 76251	967   967	104783 97315	5586 5600	75724 62665	905	140917	1025 867	179887 160888	8946 8626	191283	10531	249976 222726	4422 4255
Horse }	No. £							2558 1068		2629 1044		103		12 5		299		347		238 76	
<u> </u>	Bundles							403	187	9326	44	3124	127	2306	69	2146	119	3657	45	9733	I
Sheep }	Pkgs.	212 2698	93 1047	132 2009	57 881	151	63 700	3371	1865	34100	660	24080	1102	15676	869	15194	1364	18304	445	34245	15
	Bundles							4		1570	5	396	11			657		892		456	
Kangaroo }	Pkgs. £	13   79				5 15	·	123		1761	61	914	160	352 901		2786		4273		3569	· · · · · ·
Pelts {	Cwt. £	79 487 677		8		244 355															
{	Bundles			· · · · • •				6		6	I			******							
Opossum }	Pkgs. £	33		3 18		2 15		45		24	5										
	Bundles No.				•••••		•••••	·····				28		34	61	1665		1083	23		
All other {	Pkgs.	1731	306	3807	I	2755	I	₹ 570		540	4										
a	£ No.	991	270 31050	1562	16 7000	1025	17 2400	295	2500	405	135	196	10000	183	180 3500	3933	3500	7694	176 16000	3240	148800
Slates {	£	,	28i		70		44		43		206		131		49 6		45		160		1430
Slates (Slabs) }	Pkgs. No.						•••••										22				
<u> </u>	£ Cwt.	2192	369	3024	 173	4368	 68	 3410		473 <sup>8</sup>	4	6408		4735	50 27	7124	57 <del>1</del> 57 <del>1</del> 84	9127	211	7550	185
Soap {	£	2658	514	3652	195	5140	106	4110		5610	14	7231	22	5264	34 1632	8033	84 2769	9574	292 1591	7344	245 1363
Soda (Crystals) {	Cwt. £							•••••	1452 676	•••••	1005		1034 402		636		1152		689	*****	537 16
Specimens of Natural History	Pkgs.	34 189	43	42 154	57 335	28 205	12 97	59 617	25 498	55 335	18 223	117 554	101	151	186	79 708	47 324	, 90 8 <b>92</b>	24 223	318	16 273

,																					, ,
Spirits—		l.	1 : 1	1		١.				1	1			]			١.				1
Brandy	Gallons £		150168 63697		132196 69366		110303 59874	135057 72055			117863 68940		62038		96435 55231		89509 53452		86209 52197	•••••	91760 56528
Rum	Gallons		29286	·	29546		18996	•••••	27567		13638		12546	` <b></b>	1 3069		17951		19512		21211
Geneva and	{		4349 50652		4822 38352		3659 34155		4430 46185		3381 49985		3022 41486		2432 33687		3392		3883 27635	•••••	4996 29151
Schnapps	£ Gallons	<b>.</b>	I 3474		11445		11532		14703		15105	•••••	12700		10864	•••••	9035	•••••	8154	•••••	9468
Gin	£		3340 1078	·	5495 2090	•••••	1305 493		2135 827		<sup>1</sup> 535 559		925 333		1803 659		1897		1479 587		1243 470
Liqueurs	Gallons £	41 46	2692 1797		1716 1361		1489		1289		2930 2284		333 878 825		1041	•••••	1364		1546 <del>1</del> 1455		1476 1580
Methylated	Gallons					*****		•••••	15		92		408			•••••	234	• • • • • • • • • • • • • • • • • • • •	1095	•••••	1802
	£ Gallons		234		260		 161		169		334		70 166		309½		55 250		251 211		459 491
Perfumed	(  £		443		594		364		534	• ••••	655	•••••	433 15288		460		489		544		894
Whiskey	$\mathcal{E}$		10399 3078		9248 3070		10096 3614	******	9700 3712		14876 6079		15288 6536		21686 9839		33147 15546		44602 19973	•••••	51480 22125
Distilled in the Colony	Gallons £			28203		78616 10854		118346		109421	,	87171 9842		113939		113265 12665		59250 6662		88005 10236	
All other	Gallons		1364	3831	1923	10054	1507	14978 	2055	13329	1413		1184		 573		2008		 3242½		3014
	£ No.		527 	2	712	2	676 	3	989	•••••	925		599		483		1044		1359		1292
Steam Launches	£	400		618				1050									!				
Starch {	lbs. £			•••••						•••••	58238 1089		142504 2483	1600 20	108784	1680 24	140198 2389	1256 20	76852 1363	1176 21	130546 2127
Starch and Blue	lbs.			•••					82244			•••••				٠		•••		•••••	
Starch and blue	Pkgs. £		1564 1424	•••••	1361 <sub>,</sub> 1566		2445 3701		2071									•••••	•••••		
Stationery—	Bales								359	293	364	458	611	384	623	197	700	412	623	282	629
Paper (Printing)	£							•••••	3713	4003	4049	6472	7414	4488	7620	2433	8987	4486	7366	3129	7203
Paper (Brown and Wrapping)	Cwt. £			•••••				3990 4313	740 1327	962 <del>1</del> 1373	1901½ 3459	635 <del>1</del> 900	1694 <del>3</del> 3016	370 520	1816 3571	524 675	2061 <del>1</del> 3894	864 1124	2573 <del>2</del> 4857	606 916	2196 3683
Paper (Writing)	lbs. £			••••					850		3065		1102	•••••	4694 <del>1</del>		6601		4857 6286		3683 8378
and Fancy) Paper and Docu-	Pkgs.	45	534	 48	472	105	520		30		144		43				250	•••••	272		301
ments Stationery, Books,	£ Pkgs.	299 27	4147 979	363	3989 717	918 40	4321 895	 48	1304		1874	 88	2295	 157	 2470		2222		2324		 2326
and remodels	(  £	192	11580	. 44 249	10937	213	15385	647	26205	71 688	38309	705	48749	2062	44834	1341	35861	2214	33397	2718	44188
Stationery and Sundries	Pkgs.				605 7029	101	635 7219	7 95	886 12259	25 212	1267	13 90	1627 24880	4 36	1541 24310	10 55	1823 27417	37 297	2672 34621	32 402	3031 40156
1	`  "			••••	79		,		39		,	9-	-4	3-		55	-/4-/	-51	34	4	43-
Stones— Ballast	Tons									60				,		**,***			Ì		
	£ No.&Pk.			 27			······			. 200						•••••					
Stones	(  £			240	34 219	•••••															•••••
Building	Blocks Tons			 35		324		 489		1237		2748		4201		5665		4918		1843	
1	£	199	<b></b>	50		819		979		1343		3211		4256		12552		8224		2017	
Grinding	( No. €	79 50	309 198	~ 44 13	407 236		491 2 <b>5</b> 6		588 256		612 297	•••••	426 -261		536 319	·····	810 509	•••••	945 515		1039 499
Tomb	No. Pkgs.	} 86	,	66	·····	85		43		51		{ 5 <sup>8</sup>	}	68 .		57	12	16	8	34	52
Tomb	£	671		654		380		272	•••••	324		501		947		401	162	133	110	275	627
Mill	No. £	3			4 11		2 11	•••••		•••••			1 2		2 2I			.,	120		. 3
													_								١

	Quantity	18	73•	18	74.	187	75.	187	76.	182	77.	18	378.	18	79-	18	80.	, 18	81.	18	382.
Articles.	and Value.	Produce of the Colony.	Other Produce.	Produce of the Colony.	Other Produce.	Produce of the Colony.	Other Produce.	Produce of the Colony.	Other Produce.	Produce of the Colony.	Other Produce.	Produce of the Colony.	Other Produce.	Produce of the Colony.	Other Produce.	Produce of the Colony.	Other Produce.	Produce of the Colony.	Other Produce.	Produce of the Colony.	Other Produce.
Stones—continued.	1					,												,		}	
Stoves {	Pkgs. No.	35	68	••••		31	68					'								••••	
<u> </u>	£	202	417			318	399				•••••										
Statuary {	Pkgs.		,	*****		*****									•••••						
Sugar—	Cwt.		- 40-61	• *	2694		<b>*</b> 04.00				000=1								68		-6.00
Raw {	£		14016½ 22678	******	9684		18408 27210	700 900	7000	34	9037± 14006		15608		3043I 42309	43	39439* 57565	96 204	13632	552	16288
Refined $\left\{\right\}$	Cwt.	18843 33671	3183	21143	29I	49761 80181	305 783	1042551	3974	801242	12633	840721	454½ 1185	105278 169819	345½ 810	105204	763	72936 <del>1</del>	146 <del>1</del> 388	4744I	1330
5	Bales		771	34037	777			168147	1083	137234	3 <sup>2</sup> 35	135138				171210	195	116556		74504	2754
Sundries }	Pkgs.	2226 7829	2698	3183	4466	3001	4037	3082	4965	2062	5675	3402 19284	.5694	5301	9543	5148	5339 28488	4892 12821	8895	4920	7039
Tallow	Cwt.	66504	12237	9361 63349	18850 8036	7957 65641	3357	7527 73525	24817	9450 90169	10221	60035	25940 1291	15708 148849	23600 6979	14195 2528263	32076	195318	28535 31758	150377	29777
	£ lbs.	106138	21150	99649	14040	106285	5316	119388	17564	147790	16771	96076	1942	215854	11098	350587	46329	267177	45282	236271	20789
Tea {	£ .		77564		735269 51688		544948 40385	•••••	927321 69070		717819 56156		881307 69389		1073888 76246		1104781 80916		606897 44946	<u> </u>	771164 54567
	Pkgs.												131		97		132		103		266
Telegraphic Materials	£							•••••					540		322		675		439		1142
Tiles (Roofing) {	No. £	•••••		•••••		•••••		. 200 5		269 20				′	•••••						••••
Timber—							******	J							.,,,,,						
Dressed	No. Feet	 б223940	124010	 5361788	 127956	 6871900	196873	3515200	27737	3102020	 164345	 4096802	408181	4880437	47765	2015180	145020	 4125896	302196	132894	25535
ξ	£	44753	673	39314	1288	48656	1561	22960	<sup>2</sup> //3/ <sup>2</sup> 57	25664	1511	35033	4107	32002	515	19223	1355	23569	2854	2565	. 4,08
Undressed {	Feet £															•••••				5701868 38165	554670 5479
Spokes and Felloes	No.	202498		384652		271953		213295		156621	800	740431	202								
	£ No.	2197		5349		3305		2156		2189	14	4 <sup>8</sup> 77	5		•••••	 52		 610	5	1803	4193
Posts and Rails }	£									•••••		•••••				14		82	55	841	763
Sleepers, Girders, and Poles	No. £	53 24		22I I5				907 2049	•••••	403 1172				•••••	•••••		•••••	•••••	*****	•••••	
Spars, Poles, &c	No.											30	•••••	1866		•••••	•••••	•••••			
}	£ No.	17700		 38481		16170		2250		23000		84 14656		1790 18490	•••••	500c	•••••	•••••		•••••	
Treenails {	£	80		166		91		3250 16		97		68	•••••	105	•••••	23	*****				
Palings {	No. £	34530	197360	54950 390	80600 580	54440 414	61960 401	7500 52	102150 718	19000	52675 359	18533	16030 121	6700 48	70350 438	5600	55380 420	4200 32	12200 89	3350	32360 243
Girders	No.					715		94		•••••				·		47					
Doors, Sashes, and	£ No.					1990		190	227		741		 96		174	72	 88	114	122	257	227
Shutters {	£								61	13	470	15	73	62	139	73 48	84	97	85	357 326	337 262
. \	No. & pks Bdls.	1650				•••••			•••••		•••••		••••		••••	*****		·····	 660	•••••	0
Laths	No.			61500	212700		107100					•••••	876	<sup>18</sup> 57	718		*****			•••••	2194
Cl	£	99 ]	J	73	202		бо		ا	1	1	١١	ا 173	180	66	13	l l		42	}	422

Fig.   Logs   Fig.   Logs   Fig.   Logs   Fig.   Fig.   Logs   Fig.   Fig.   Logs   Fig.	Sandalwood {	Tons.		51	l	16		471		11		54 )				4		81		Cwt. 39		9	
Sharpian   \$\begin{array}{c c c c c c c c c c c c c c c c c c c	i , ( )	**		1		~		1		1			1			-					1		ł
Shing   Shin		£	5342		6760		12042	1		1 1		1			1	1					*****	•	
Stocks and Naves.   Fair   1.15   1.25   1	Shingles			-				1	_														
Stock and Assert   E   599	, , , , , , , , , , , , , , , , , , ,	£	897		86		125			1 1		1		1	_					i			1
Tingola   Cat. 18125   2370   82024   29808   110725   10430   104908   8007   144604   9339   131700   11354   102445   3939   10926   55077   28659   55079	Stocks and Naves {			1	2317 688					1 1					1 1			1	1			•	
Tomboon   Cont	Tin—	-		ļ	. 1										-	_		_		1	,		
Stone   Ston	Ingots {													11354 353 <sup>8</sup> 9						57986 256849	800571		,
Stone   \$\frac{\phi}{\phi}\$   \$\frac{\phi}	Slag $\left\{ \right.$								•••••			i i		•••••			•	_					
Core   Core	Stone {		-	1								1 !			1	'				i			l
Timplate   Piggs   S   121   21   65   51   50   136   57   37   30   57   32   33   19   55   55   74   128   131   131   25   231   340   555   76   697   697   75   75   75   75   75   75   75	Ore }		48195	30105			401		175					21						45 88			
Boxes   Bale	Tinware }		8	121	21	65	51	50	16	57	37	30	57	32	33	19	52	33	55	74	128	131	
Topaco—    Figs.   476	. (				1	••••		•••••	•••••			3382		271		1470		4581		7565	•••••	13206	
Toheso	Tinplate $\left. \begin{array}{cccccccccccccccccccccccccccccccccccc$	Pkgs.		476		1162		3164			····· ′				, l				•••••				
Leaf	Tobacco	at		1015	******	3034		7458	•••••	10020	•••••	'		455	· ·····			, ,	•••••		••••	15701	Ì
Leaf	Manufactured $\left\{ \right.$											444264 30342											
Cigars   18	Leaf $\left. \begin{array}{cccccccccccccccccccccccccccccccccccc$		•••••	3072	•,••••	4608		47390		212870		64281		17920		67360	1949	31249	196	165057	••••	100671	
Shuff	Cigars }	fbs.	•••••	11946		19216	. 13	10368	78	21535		35501		36761		24960	•••••	29608.	15	26477 <del>1</del>	•••••	47130	l.
Tortoiseshell	Snuff {	lbs.		99		142	`					392		•••••			•••••		•••••		••••	•••••	ľ
Toys, Fancy Goods, and Perfumery, an	$Tortoiseshell \dots$	tbs.		2405		5594		4028	••••	5984		3494		3326		5695	i	4124	•••••	3768	•••••	1654	ı
Turpentine {	Toys, Fancy Goods,		3	1851		1972	ł .	1961	'	2272		2524	•••••	2925	10	2478	8	2322	31	2884	51	3178	
Turnery and Wood- ware	٢ * ١	Gallons				1	1	-				58340 1981	1		1 .					6918		5958	
Ware *	1 - (									496		474				559				1306			l
Turpentine and Varnish		£	666	1619		1438																	1
Upholstery {     Bales			l			2841				1		1			1			i	!				1
Upholstery	variusi			. 390		011	•••••	309						•••••		•••••		••••					1
Varnish {	Upholstery {					ľ	l .					i								302	114		
Varnish	, , , , , , , , , , , , , , , , , , , ,	£	371	671	450	714	401	476	327	1116	374	505	, 191	254	, .		320	312	722	18 <b>5</b> 8	•	2546	ĺ
Vermicelli, Maca- roni, and Tapioca of Tapioca with the properties of t	$Varnish$ {				ì	ì	į.	i		1 -			1						5 3			. 1010	
$ \begin{array}{c ccccccccccccccccccccccccccccccccccc$		Pkgs.			l	l				100						315		572	ľ				
$ \begin{array}{cccccccccccccccccccccccccccccccccccc$	_ ` ` ` ` `					7796	···· <b>··</b>	7729	326	11131	688	12048	2615	11214	. 524	10236	406	12536	395	8380 <del>1</del>	2189	6170	
Whatebore   \$\frac{\psi}{\psi}\$   1682   402   1596   1450   218   270   5   206     30   \ \ \ \ \ \ \ \ \ \ \ \ \ \ \ \ \ \																,	_	,				_	
Watches and Clocks \{ \begin{array}{c c c c c c c c c c c c c c c c c c c	Whalebone $\left\{ \right.$	£			l		1	1596				218	1 '	270		5		206				30	
	Watches and Clocks $\Big\{$	Pkgs.		479 2008 -	l .		١.								i i	•					*		
						- 752				3				000		33.3			7	44.42.13.15.15.1			1

	Quantity	187	3.	187	74.	187	75•	182	76.	182	77•	18	78.	18	79.	188	Во.	18	8r.	188	32.
Articles.	and Value:	Produce of the Colony.	Other Produce.	Produce of the Colony.	Other Produce.	Produce of the Colony.	Other Produce.	Produce of the Colony.	Other Produce.	Produce of the Colony.	Other Produce.	Produce of the Colony.	Other Produce.	Produce of the Colony.	Other Produce.	Produce of the Colony.	Other Produce.	Produce of the Colony.	Other Produce.	Produce of the Colony.	Other Produce.
Whiting and Chalk	Casks Pkgs.		 161 110	******	 251 150		 86 69	* *****	190		107	*****	99	•••••	547		262 		164		263
Wine Wine—	Gallons £	6405 3082	65195 25379	5 <sup>8</sup> 99 2963	53908 23196	5961	51999 23463	688 <sub>2</sub> 3240	130 50757 24294	10591 4502	47080 23076	9969 4910		17519 6965	351 26995 14630	275 <sup>8</sup> 4 7359	40590 23852	22377 7233	42630 25535	22425 7166	
Still	Gallons £		•••••	•••••		•••••			<b></b>	•••••				•••••						22425 · 7166	20590
Sparkling	£ Bundles Tons		3881	•••••	4089	•••••	3917	•••••		•••••		•••••		*****					•••••		6490 11096
Wire (Black)	Bales Pkgs.	•••••		•••••		•••••		•••••	418		654	•••••	508	•••••	597 <del>2</del> 8765 				2095		2543 <b>2</b>
Wire (Galvanized)	æ Cwt. £	• • • • • •	8574		11036		7209 		8535 		11088 882 1175	•••••	8127 1520 2247		888 1243		21541 343 446	······	33210 1280½ 1532		37881 2788 3101
Wire (Rope)	Pkgs. Tons.		3 240	•••••	10 506		43 98											•••••	······		······
Woolpacks and Bagging	Bales. Pkgs.		5 <sup>2</sup> 5 544 <sup>2</sup>		478 5190		269 2729		165 		584 21 5010		89  746		156  1173		192  1519	•••••	403  3734		524  4130
Wool (Washed and Scoured) (Greasy)	£ fbs.	9749289	434828 3307918	1759664 13438843	382667 3264639 1	23230425 1869960 16418722	368792 3323883	1656880 5292527	299623 4019603	<sup>28</sup> 574793 2095676 73575453	259378 2449045	42467319 2851367 69365698	140208	36546765 2642228 87163685	2166473 146377 3246650	38420884 2764006 116450948	2927572 195400 4686918	31626937 2234052 107974569	2117079 151441 5465102	35426762 2541584 110794420	1481702 99969 5648460
Wool	£ fbs. £	490837	156730	650763	152629	791142	163426	1153423	189812	3160362		2871949	96682	3848970	131719	5276619	201509.	4915735	229564	4891507 	240644 
Yellow Metal (Sheets) Yellow Metal	Pkgs.& Cases £ Pkgs.		2866 43	•••••	84 1218 19		170 1776 32		117 1519 26		63 923 34		93 1373 15		181 2547 67		310 4544 46		190 2182 50	•••••	312 4238 42
(Nails) } Zinc }	Pkgs.		92	* * * * * * * *	80		165 82		 365	******	278  260	•••••	80  260	******	303  429	******	272  422	******	226  427	•••••	184  1386
(Spelter) }	Tons. £ Pkgs.	 300	625	220	460 	 18 380	649	49 728	601 	5	444 20 260	 9 117	437 1 30	7½ 84	656 15 220	 17 343	626 8 134		581 	72 1032	1652 
Oxide {	Tons.					*****			******	•••••		******					******	*****	* *,*,* *,*		
									,									. '			
												-:									

## IMPORTS AND EXPORTS. IMPORTS.

No. 51.—DECENNIAL RETURN of the Total Value of Imports into the Colony, distinguishing the Countries from whence Imported.

						From Brit	ish Colonies.				From		From		Total	
	Year.	From Great Britain.	Victoria.	South. Australia.	Tasmania.	New Zealand.	Queensland.	Other British Possessions.	Total.	Total British Colonies.	South Sea Islands.	From Fisheries.	United States of America.	From Foreign States.	Seaward and Overland,	General Total.
		£	£	£	£	£	£	£	£	£	£	£	£	£	£	£
	(Seaward	5,137,139	624,365	566,357	128,770	198,368	1,861,896	846,865	4,226,621	}*	145,124	15,377	181,250	757,612	10,463,123	<b>}</b> *10,471,483
1873	Overland*						8,360		8,360	\{\}4,234,981\{\}	•	••••••			*8,360	5 10,471,403
	(Seaward	4,888,725	896,976	574,421	145,865	233,981	2,213,575	901,623	4,966,441	2 , 400 060 }	114,188	2,897	233,845	630,824	10,836,920	\
1874	Overland†		452,086				4,733	• • • • • • • • • • • • • • • • • • • •	456,819	5,423,260	······································				456,819	} †11,293,739
	(Seaward	6,062,226	1,121,107	721,701	167,870	135,480	2,272,065	867,252	5,285,475	) ( vor one )	56,600	5,317	203,539	661,448	12,274,605	}
1875	· Overland	•••••	945,049	‡266,232			4,314		1,215,595	\$6,501,070		······································		********	1,215,595	3,490,200
	(Seaward	5,763,533	1,139,897	748,285	207,075	258,441	1,981,996	949,875	5,285,569	) 6 arr 46a S	32,808	4,400	277,540	637,032	12,000,882	2 20 600 006
1876	Overland		1,246,880	417,421	*********		7,593	,	1,671,894	\{\}6,957,463\{\}	<b></b>				1,671,894	3,672,776
	(Seaward	6,471,780	1,171,278	557,454	374,393	223,482	2,218,334	733,379	5,278,320	}	23,305	2,550	481,565	723,442	12,980,962	7,4606,504
1877	· Overland	3 .	1,360,171	253,838			11,623		1,625,632	\$ 6,903,952				••••	1,625,632	} 14,606,594
	(Seaward	6,658,628	1,539,788	502,486	286,343	245,907	1,803,843	567,278	4,945,645	} <sub>6,700,484</sub> {	58,127	•••••	622,261	729,373	13,016,034	} 14,768,873
1878	Overland		1,357,715	387,205			9,919		1,754,839	30,700,404 {	••••••				1,754,839	14,700,073
	(Seaward	6,749,519	1,300,382	431,882	188,064	285,083	1,893,976	648,622	4,748,009.	} (	43,373	······	546,630	880,874	12,968,405	} 14,198,847
1879	· Overland		933,999	289,304	<b>:</b>		7,139		1,230,442	\$ 5,97 <sup>8,45</sup> 1 }		••••••	*******	<b></b>	1,230,442	14,190,047
	(Seaward	6,536,661	1,223,499	447,033	383,106	460,735	1,993,260	539,334	5,046,967	26000 1015	42,789	••••••	387,056	724,435	12,737,908	} of0 off
1880	Overland		963,620	243,374			5,173		1,212,167	\$ 6,259,134 <b>{</b>			•••••		1,212,167	3,950,075
	(Seaward	8,986,838	1,203,659	457,012	481,529	471,911	1,907,157	580,877	5,102,145	<b>}</b> 6622.505	44,498		587,865	1,157,018	15,878,364	} 17 400 226
1881	Overland		1,210,931	235,769			84,262		1,530,962	6,633,107	•••••	•••••		•••••	1,530,962	17,409,326
	(Seaward	11,155,917	1,553,125	605,122	614,923	737,204	1,867,040	821,425	6,198,839	2 (	49,185	********	886,171	1,265,378	19,555,490	} 21,281,130
1882	Overland	•	1,217,120	412,563	•••••		95,957		1,725,640	§7,924,479 {	••••			•••••	1,725,640	[ ] 21,201,130

<sup>\*</sup> No returns of the Overland Trade with Victoria and South Australia. † Some of the returns of the Overland Trade with Victoria and South Australia are for broken periods, viz. via Albury, from r February, via Corowa, Moama, Swan Hill, and Wentworth, from r September. † The values of 95 packages drapery, 1,497 cases of hardware and ironmongery, 2,465 packages oilmen's stores, and 2,451 packages sundries, are not given in the return.

#### IMPORTS AND EXPORTS—continued. EXPORTS.

No. 52.—DECENNIAL RETURN of the Total Value of Exports from the Colony, distinguishing the Countries to which Exported.

	1		То				To Britis	h Colonies.								}	
	Year.		Great Britain.	Victoria.	South Australia.	Tasmania.	New Zealand.	Queensland.	Other British Colonies.	Total.	Total British Colonies.	To South Sea Islands.	To Fisheries.	To United States of America.	To Foreign States.	Total Seaward and Overland.	General Total.
			£	£	£	£	· £	£	£	£	£	£	£	£	£	£	£
1873	Seaward		6,657,559	608,847	174,340	36,044	279,153	807,451	325,940	2,231,775	) * (	88,458		74,799	262,566	9,315,157	)
20/3	Overland*							72,716	••••••	72,716	\\\\\\\\\\\\\\\\\\\\\\\\\\\\\\\\\\\\\\	,			• •	72,716	<b>*9,387,873</b>
1874	Seaward		5,737,066	801,979	157,724	52,127	273,910	1,010,255	413,997	2,709,992	) t	85,067		165,093	260,154	8,957,372	).
10/4	Overland†			2,812,477	500,044			75,710	•	3,388,231	6,098,223				********	3,388,231	\{\frac{12,345,603}{}}
1875	Seaward .		6,374,503	723,096	80,844	44,274	362,764	1,014,559	395,306	2,620,843	7	43,249		148,125	266,948	9,453,668	)
10/3	Overland			3,546,674	573,388			97,850	·	4,217,912	6,838,755	•••••	••••••			4,217,912	} 13,671,580
1876	Seaward .	:	5,918,187	748,871	92,171	53,484	480,241	1,036,602	267,669	2,679,038	7.6	45,145	•••••	148,116	255,475	9,045,961	)
1870	Overland			3,294,795	577,967			85,218	•••••	3,957,980	6,637,018				•••••	3,957,980	3,003,941
1877	Seaward .		6,018,926	1,028,184	142,411	57,168	489,856	1,435,707	352,458	3,505,784	7.600.65	48,059		108,273	301,997	9,983,039	)
1877	/ ^			2,869,945	210,414	********		62,421	•	3,142,780	6,648,564					3,142,780	13,125,819
1878	3		5,516,437	1,032,795	98,888	75,453	588,419	1,160,892	332,176	3,288,623	7 (	52,166	• • • • • • • • • • • • • • • • • • • •	128,805	302,726	9,288,757	)
1070	Overland .			2,661,639	954,754			60,729	•••••	3,677,122	\\ \begin{cases} 6,965,745 \\ \\ \\ \\ \\ \\ \\ \\ \\ \\ \\ \\ \\	٠٠٠٠٠٠	, <b></b>			3,677,122	12,963,879
, 0.	(Seaward .		5,148,609	783,107	137,440	82,842.	639,051	1,326,657	306,351	3,275,448	)	44,521		211,206	303,100	8,982,884	)
1879	Oranland			3,394,764	636,171			7.3,000		4,103,935	7,379,383	•••••				4,103,935	13,086,819
00.	(Seaward .		7,525,637	754,557	131,675	81,484	525,174	1,116,611	306,634	2,916,135	)	52,657	*********	172,648	247,183	10,914,260	)
1880	Organiand			3,824,310	698,581			87,987		4,610,878	7,527,013				*******	4,610,878	15,525,138
	(Seaward .		7,561,114	823,030	156,760	83,949	427,295	1,465,132	469,219	3,425,385	)	59,001		866,962	372,882	12,285,344	)
1881	Overland .			3,229,664	298,004	•••••		236,491	*******	3,764,159	7,189,544					3,764,159	16,049,503
	(Seaward .		7,309,691	913,611	163,767	85,673	454,853	1,806,374	740,867	4,165,145	) (	53,718		676,598	476,558	12,681,710	)
1882	Overland .			2,867,810	921,427		•••••	246,014		4,035,251	8,200,396		•••••			4,035,251	16,716,961

<sup>\*</sup> No returns of the Overland Trade with Victoria and South Australia.
† Some of the returns of the Overland Trade with Victoria and South Australia are for broken periods, viz., via Albury from 1 February, and via Corowa and Moama from 1 September.

## IMPORTS AND EXPORTS—continued.

#### EXPORTS.

No. 53.—DECENNIAL RETURN of the Total Value of Articles Exported, the Produce or Manufacture of New South Wales, &c., &c.

	Year.				e Produce or New South Wales.	Articles the Manufacture of		Te	otal.	General Total.
				Seaward.	Overland.	Seaward.	Overland.	Seaward.	Overland.	General Total.
				£	£.	£	£	£	£	£
1873		•••		6,870,433	* 72,716	2,444,724	*	9,315,157	* 72,716	* 9,387,873
1874	• •••			6,784,941	† 3,384,502	2,172,431	† 3,729	8,957,372	† 3,388,231	† 12,345,603
1875	•••	<i></i>		7,258,022	4,213,874	-2,195,646	4,038	9,453,668	4,217,912	13,671,580
1876 -	•••	•••	٠ ,	6,753,485	3,938,468	2,292,476	19,512	9,045,961	3.957,980	13,003,941
1877	•••	•••		7,629,476	3,075,282	2,353,563	67,498	9,983,039	3,142,780	13,125,819
1878		···:		7,099,099	3,617,412	2,189,658	59,710	9,288,757	3,677,122	12,965,879
1879	•••		•••	6,704,733	4,070,911	2,278,151	33,024	8,982,884	4,103,935	13,086,819
1880	·		•••	8,1,16,784	4,562,998	2,797,476	47,880	10,914,260	4,610,878	15,525,138
1881	•••	•••		9,191,890	3,703,603	3,093,454	60,556	12,285,344	3,764,159	16,049,503
1882				9,251,459	3,957,000	3,430,251	78,251	12,681,710	4,035,251	16,716,961

\* No returns of the Overland Trade with Victoria and South Australia.
† Some of the returns of the Overland Trade with Victoria and South Australia are for broken periods, viz.:—Via Albury from 1 February, and via Corowa and Moama from 1 September.

#### IMPORT OF LIVE STOCK.

No. 54.—DECENNIAL RETURN of Live Stock Imported into the Colony.

Year.				Descrip	tion of Sto	ck,					То	tal.	
	Но	orses.	Horne	d Cattle.	Sh	еср.	Go	ats.	P	igs.	Number.	Value.	General Total.
	No.	£	No.	£	No.	£	No.	£	No.	£		£	£
	.187	24,696 	403 	31,064	3,653	15,625		90 	17	34	4,270 	71,509	}
1874 { Scaward Overland	308 339	19,397 2,742	238 1,495	5,567 8,714	3,037 	8,273	63 	191	2	6	3,648 1,834	33,434 11,456	} 44,890
$1875 \dots \begin{cases} Seaward \dots \\ Overland \dots \end{cases}$	224 551	19,211 7,636	241 2,078	6,949 23,381	2,643 24,745			31	ı	5	3,146 27,374	41,601 45,071	86,672
1876 { Seaward Overland	251 417	24,587 5,172	20 <sup>9</sup> 5,711	14,272 32,712	18,155 37,672	26,258 31,211		38	2 4	20	18,622 43,804	65,175 69,100	} 134,275
$_{1877}$ $ \begin{cases} \text{Seaward} & \dots \\ \text{Overland} & \dots \end{cases} $	717 846	16,573 12,378	207 3.356	4,828 10,591	1,102 328,960	4,634 157,993		146	22 6	68 12	2,056 333,168	26,249 180,974	207,223
$1878 \dots \begin{cases} Seaward \dots & \dots \\ Overland \dots & \dots \end{cases}$	237 555	17,929	183 5,270	6,079 51,200	787 495,081	4,421 249,722		34	49 54	3 <sup>6</sup> 7 5 <sup>6</sup>	1,263 500,960	28,830 312,971	}
$1879 \dots \begin{cases} Seaward \dots & \dots \\ Overland \dots & \dots \end{cases}$	239 1,283	12,989 15,337	67 7,136	.9,021 39,663	641 159,482				701 164	777 144	1,678 168,065	27,548 147,549	} 175,097
1880 { Seaward Overland	262 772	14,594 12,268	92 3,161	1,954 12,581	518 81,224	7,342 98,010	52 	104		250 230	989 85,358	24,244 123,089	} 147,333
$1881 \dots \begin{cases} \text{Seaward} \dots & \dots \\ \text{Overland} \dots & \dots \end{cases}$	230 1,655	13,537 26,534	46 9,556	2,749 60,790	978 197,351	30,645 165,766		69 		56 207	1,272 208,824	47,056 253,297	300,353
1882 { Seaward Overland	614 1,409	32,433 30,666	319 5,211	13,555 36,424	2,279 205,259	- 29,780 160,400	2 	20	643 330	699 247	3,857 212,209	76,487 227,737	304,224
			ريجوي منتك										•

## IMPORTS AND EXPORTS—continued. EXPORT OF LIVE STOCK.

No. 55.—DECENNIAL RETURN of LIVE STOCK Exported—the produce of the Colony.

Year.				. De	scription of	Stock.					Tot	al.	
rear.	H	orses.	Horned	l Cattle.	She	ep.	Mu and A		Pig	ŗs.	Number.	Value.	General Total
	No.	£	No.	£	No.	£	No.	£	No.	£		£	£
1873   Seaward	1,249	35,507	3,623	33,543	4,780	4,132	1	10	5,450	8,662	15,103	81,854	}
1874 Seaward	2,298 8,183	49,808	2,500 49,064	33,596 369,025				170	4,032 10,164	6,695 702	15,918 588,459	96,263 676,297	
1875 Seaward	1,998	47,651	3,006 61,667	37,233	1 0 2 7	6,222	I	10	3,381 1,446	5,704	16,715 1,084,740	96,820	1
1876 Seaward	1,454	38,230	2,518 67,371	37,016	8,128 1,076,048	6,559	7	102	2,546	4,790 1,292	14,653	86,697	3
1877 Seaward		41,827	2,851 60,024	34,352 392,942	5,037	3,249			981	1,738	10,277	81,166	804 770
1878 Seaward	1,256	34,056	2,205 1 48,950	41,540 353,680	5,923	3,723			563 340	834	994 624,247	80,153 654,826	774.070
1879 Seaward	557	20,092	2,145	19,186 385,865	8,070	7,615	†50	180	5,796	424 10,320 206	16,618	57,393	2 000
1880 Seaward	780	27,374	55,905 2,232 83,895	19,468	7,724	3,975	†40 ‡20	62	156 9,977	13,304	20,733	858,495 64,183	070.068
1881 Seaward	",077	33,817	1,916	16.582		5,397	20	235	1,235 4,737	7,289	1,228,215	914,885 62,844	775 214
Seaward	1,409 1,508	23,527 38,043 26,975	53,624 1,563 50,574	240,347 26,653 255,391	6,929	5,040	†5 3 §10	5 50 4	910 2,891 285	1,121 6,311 452	1,117,225 12,795 901,638	7.12,470 76,097 667,633	742.72

\* No returns. † Angora Goats. † 18 Angora Goats included. § Goats included. Note.—Previous to 1876 the export overland includes a small portion of Live Stock belonging to the adjacent Colonies, but the numbers are unknown.

#### EXPORT OF WOOL.

No. 56.—DECENNIAL RETURN of the Quantity and Value of Wool Exported—the produce of the Colony.

Year.	Seaward.		Overl	and.	Tota	il.
	Quantity.	Value.	Quantity.	Value.	Quantity.	Value.
1873	Washed & lbs. scoured 21,731,877 Greasy 9,749,289	£ 1,701,347 490,837	lbs. *125,680	£ * 9,426	lbs. 31,606,846	£ . 2,201,910
1874	Washed & 22,038,120 scoured Greasy 13.438,843	1,759,664 }	39,679,961	2,599,698	75,156,924	5,010,125
1875 {	Washed 23,230,425 Greasy 16,418,722	1,869,960	47,885,133	2,990,541	87,534,280	5,651,643
1876	Washed 21,711,823 Greasy 25,292,527	1,656,880 1,153,423	11,259,224 42,472,756	794,090 }	100,736,330	5,565,173
1877 {	Washed 22,655,077 Greasy 32,081,037	1,686,434	5,919,716 41,494,416	409,242 1,732,328	102,150,246	5,256,038
1878 {	Washed 21,083,426 Greasy 34,984,358	1,471,408 1,482,253	21,383,893 34,381,340	1,379,959 1,389,696	111,833,017	5,723,316
1879 {	Washed 23,202,686 Greasy 44,409,933	1,578,944	13,344,079 42,753,752	1,063,284 }	123,710,450	6,491,198
1880 {	Washed 22,776,347 Greasy 67,705,821	1,557,890	15,644,537 48,745,127	1,206,116	154,871,832	8,040,625
1881 {	Washed 22,257,341 Gressy 64,401,172	1,526,074 2,800,628	9,369,596 43,573,397	707,978	139,601,506	7,149,787
1882 {	Washed 22,878,417 Greasy 63,396,005	1,583,090 2,745,333	12,548,345 47,398,415	958,494 2,146,174	146,221,182	7,433,091

<sup>\*</sup> Exported into Queensland by drays. No returns have been prepared of the traffic across and via the river Murray. 1879.—Exported also, in addition to the above, 7,614,490 lbs. of Foreign Wool, of the value of £396,909.

#### EXPORT OF TALLOW.

No. 57.—DECENNIAL RETURN of the Quantity and Value of Tallow Exported—the produce of the Colony.

Year	Seav	vard.	-Overl	and.	Tot	al.
1 Gar.	Quantity.	Value.	Quantity.	Value.	Quantity.	Value.
1873 1874 1875 1876 1877 1878 1879 1880 1881	cwt. 66,504 63,348½ 65,641 73,525 87,158¼ 53,043 142,390 245,900 184,083 145,256	£ 106,138 99,649 106,285 119,388 143,084 86,949 207,170 340,844 252,808 229,922	cwt. *100 †3,705 3,917½ 4,014 3,010¾ 6,992 6,459 6,926½ 11,235 5,121	£ *150 †4,502 5,787 5,446 4,706 9,127 8,684 9,743 14,369 6,349	cwt. 66,604 67,053½ 69,558½ 77,539 90,169 60,035 148,849 252,826½	£ 106,288 104,151 112,072 124,834 147,790 96,076 215,854 359,587 267,177 236,271

\*No returns of the Overland trade with Victoria and South Australia. † Some of the returns of the Overland Trade with Victoria and South Australia are for broken periods, viz. :—Via Albury, from 1st February, and via Corowa and Moama, from 1st September.

# SHIPPING. VESSELS INWARDS.

No. 58.—RETURN showing the Number, Tonnage, and Crews of Vessels Entered at Ports in the Colony, from each Country, in the Year 1882.

·	-					British	n.								Foreign	1,								Total.		-		,
Countries	Description	W	Vith Carg	oes.		In Ballas	st.		Total.		v	Vith Carg	oes.		In Balla	st.		Total.		w	ith Cargo	oes.		In Ballast			Total.	
whence arrived.	of Vessels.	Vessels.	Tons.	Crews.	Vessels.	Tons.	Crews.	Vessels.	Tons.	. Crews.	Vessels.	Tons.	Crews.	Vessels.	Tons.	Crews.	Vessels.	Tons.	Crews.	Vessels.	Tons.	Crews.	Vessels.	Tons.	Crews.	Vessels.	Tons.	Crews.
Africa	Sailing	1	306	9	4	2513	52	5	2819	бг				2	931	19	2	931	19	1	306	9	6	3444	71	7	3750	80
America {	Steam	20		310 697				20	15527	310 697	28 6	22699 18111	379 632				28 '6	22699 18111	379 632	48	38226 30108	689 1329				48.	38226 30108	689 1329
Belgium	Total Sailing	27 I	27524 822	1007	<u>:</u>				27524 822	22	34	40810	1011				<u>34</u> 	40810		61	68334 822	2018	 			61	68334 822	2018
British Columbia Ceylon	Steam	7	. 5025	105				7	5025	105	4 1	3718	58 <sup>.</sup>				4	3718 816	<u>58</u> 93	<u> 11</u>	8743 816	163 93				- II	8743 816	163 93
China $\left\{ \right.$	Sailing Steam	4 5	2759 6042	7.3		-::- -::-		4 5	2759 6042	73	2	2248	58		•		2	2248	58 	6 5	5007 6042	131				6 5.	5007 6042	131 251
Denmark	Total Sailing	9	8801	324				9 	8801	324		2248 541	58					2248 541	58	11	11049 541	382			···	II	11049 541	382
{	Steam	3 16	699 12783	23 640	,4 	1184	36	7 16	1883 12783	59 640			•••			•••				16 16	699 12783	23 640	4 	1184	 	7 16	1883 12783	59 640
Fisheries	Total Sailing	19	13482	663	4	1184	<u>36</u>	23 	14666 	699	<u></u>	315	29		<del></del>		 I	_ <del></del>	29	<u>19</u>	13482 315	663 	4	1184	36	23 I	14666 315	699 29
France }	Steam							·			5	3129 2392	7 <sup>2</sup> 65		·	·	. 5	3129 2392	72 65	5 2	3129 2392	. 72 65				5 2	3129 2392	72 65
· · · · · · · · · · · · · · · · · · ·	Total Sailing	···	636					····		 15	7	5521 6036	137			<del></del>	7	5521 6036	137	7	5521 6672	137				7	5521	137 156
Germany {	Steam								636		5 16	6762  12798	139 280				5 16	6762  12798	139 280	5 17	6762 	139 295					13434	295
Great Britain {	Total Sailing Steam	175 76	636 210454 156242	45 <sup>2</sup> 9 7997	 I	812	24	175 77	210454 157054	4529 8021	1 4	567 6224	12		• • • • • • • • • • • • • • • • • • • •		1 4	567 6224	12	176	211021 162466	454I 8194		812	24	176 81	211021	4541 8218
T T	Total Steam	251 28	366696 32063	12526		812	24	252	367508 32063	12550 1336		6791. 2076	209		517	25	<u>5</u> 3	6791 2593	209	256 30	3734 <sup>8</sup> 7 34 <sup>1</sup> 39	12735	I	812 5 <sup>1</sup> 7	24	<sup>257</sup>	374299 34656	12759
Hong Kong	Steam								1975	49	<u> </u>					<del>,</del>			·		1975	 49		·		I	1975	49
$egin{array}{lll}  ext{Honolulu} & \dots & \dots \end{array} egin{array}{lll}  ext{India} & \dots & \dots \end{array} egin{array}{lll}  ext{India} & \dots & \dots \end{array} egin{array}{lll}  ext{India} & \dots & \dots \end{array} egin{array}{lll}  ext{India} & \dots & \dots \end{array} egin{array}{lll}  ext{India} & \dots & \dots & \dots \end{array}$	Sailing	2	1975	31 31				2	1244	31		407	15				1	407	15		1651 3381	46 175				3 2	1651 3381	46 175
(	Steam Total	2	3381 4625	206		·			3381 4625	206		407	15				п	407	15		5032	221				5	5032	221
Java	Sailing	6	2644	72		· · · ·		f	2644	72	10	6073	121			·	10	6073		16	8717	193	,			16	8717	193
Mauritius	,	12	4896	144				12	4896	144	2	924	28				2	924	28	14	5820	172			•••	14	5820	172

#### SHIPPING—continued.

#### VESSELS INWARDS -continued.

No. 58 (continued).—RETURN showing the NUMBER, TONNAGE, and CREWS of VESSELS Entered at Ports in the Colony, from each Country, in the Year 1882—continued.

						. Britis	h.								Foreign	n								Total.				
Countries	Description of	v	Vith Care	goes.		In Balla	st.		Total.		,	With Care	goes.		In Balla	st.		Total.		w	ith Cargo	oes.		In Ballast			Total.	
whence arrived.	Vessels.	Vessels.	Tons.	Crews.	Vessels.	Tons.	Crews.	Vessels.	Tons.	Crews.	Vessels.	Tons.	Crews.	Vessels.	Tons.	Crews.	Vessels.	Tons.	Crews.	Vessels.	Tons.	Crews.	Vessels.	Tons.	Crews.	Vessels.	Tons.	Crews.
Monte Video	Sailing													ı	1173	18	ı	1173	18				ı	1173	18	r	1173	18
New Caledonia {	,, Steam	38	, ,	93	19	6397	172	30 38		265 1303	2 2	417 2312	15	4	2405	66	6 2	2822	81 60	13	3631	108	23	8802	238	36	12433	346
	Total	49		1396		·	172	68			4	2729	75	4	2405	66	$\frac{2}{8}$	2312 5134	141	53	27786 31417	1363	23	8802	238	76	27786 40219	1363
New Guinea	Sailing	1	186	16				1	186					· · · ·		<b> </b>	\		ļ <del>:</del> -	r	186		J			1	186	16
New Zealand $\dots$	;, Steam	188 47			57		593 40	<sup>2</sup> 45 48			13	6747	158 50	6	3298	61	19	10045	219 50	201 49	62152 42021	1861	63	26356 851	654 40	264 50	88508 42872	2515
	Total	235	95124	3728	58	23909	633	293	119033	4361	15	9049	208	6	3298	61	2 I	-	269	250	104173	ļ	64	27207	694	314	131380	4630
Norway	Sailing	2	1284	31				2	1284	31	5	3150	67	 		·	5	3150	67	7	4434	98	<u>  </u>	· · · · ·		7	4434	98
Philippine Islands	<b>,,</b>	3	988	28				3	988	28	I	734	12	 			I	734	12	4	1722	40				4	1722	40
Queensland {	", ···	41	7784 132280	315	63		676	104	36540	. 991	1	180	14	9	4546	91	10	4726	105	42	7964	329	72	33302	767	114	41266	1096
(	Steam Total		140064	8487	23 86		548	324 428	146231	9035 10026		180			45.6		1	1706		301	132280		23	13951	548	324	146231	9035
Rio de Janeiro	Sailing				1	1570		1 1	1570		<u>                                     </u>		<u> </u>	9	4546 987	91	10	4726 987	105	343	140244		95	47253 2557	39	438	187497 2557	10131
Singapore	,,	2	1292	53				. 2	1292	53				<u> </u> 						2	1292	53				2	1292	53
South Australia {	,, Steam	78 46	34915 40323	922 1499	5 <sup>2</sup>	30423 6092	685 189	130	65338 46415	1607 1688	13	8459	160	5	3869	81	18	12328	241	91 46	43374 40323	1082 1499	57	34292 6092	766 189	148	77666 46415	1848 1688
	Total	124		2421	59	36515	874	183		3295	13	8459	160	 5	3869		18	12328	241		83697	2581	64	40384			124081	3536
South Sea Islands	Sailing	26	4229	225	, 1	454	12	27	4683	237	5	469	40	<u>&gt;</u>			5	469	40	31	4698	265	1	454	955	201	5152	277
Sweden	,, '	T	1257	24				1	1257	24			`							T	1257	24		*****		T	1257	24
Tasmania {	,, Steam	64 88	13133 49397	484 2445	4	1305	39	68 88	14438 49397	5 <sup>2</sup> 3 2445	4 	1042		1	366 	9	5	1408	42	68 88	14175 49397	517 2445	5	1671	48	73 88	15846 49397	565 2445
	Total	152	62530	2929	4	1305	39	156		2968	4	1042	33	· I	366	9	5	1408	42	156	63572	2962	5	1671	48	161	65243	3010
Victoria $\left\{  ight.$	Sailing Steam	66 441	341787	667 14338	85 96	81608	1358 2523	151 537	97355 428405	2025 16861	9	4341 979	91 28	25 8	21426 9154	368 222		25767	459 250	75	29149 342766	758 14366	110	93973 95772	1726 2745	185 -	123122 438538	2484 17111
Western Australia	Total Sailing	<u>507</u> 	366 <u>595</u> 	15005	181	159165 277	3881	688	525760 277	18886	10	5320	119	33	30580	590	43	35900	709		371915	15124	214 I	189745	4471	73I I	561660 277	19595
Total {	Sailing	715	 393507	9894	291	168484 108324	3654	1006	561991	13548	119	 72196	1514	54	39001	730		111197	2244	834	465703	11408	345	207485	4384	1179	673188	15792
General Total			853463 1246970						961787			41974  114170	2842	9 63	9671 48672	247 977	207	51645 162842			1361140		482	325480	357 <sup>1</sup> 7955	1258 2437	1686620	46141 61933

#### ${\tt SHIPPING--} continued.$

#### VESSELS INWARDS—NATIONALITY.

No. 59.—RETURN showing the Number, Tonnage, and Crews of Vessels of each Nation entered at Ports in the Colony, in the Year 1882.

•		٠				)		•		Entered.				
Natio	nality o	of Ves	sels.		Description of	-	With Cargoes			In Ballast.			Total.	
					Vessels.	Vessels.	Tons.	Crews.	Vessels.	Tons.	Crews.	Vessels.	Tons.	Crews.
British				{	Sailing Steam	240 234	251,831 279,123	5,520 13,464	115 38	101,812 36,224	1,993 1,197	355 272	353,643 315,347	7,513 14,661
						474	530,954	18,984	153	138,036	3,190	627	668,990	22,174
British Pos	ssession	s		{	Sailing Steam	475 862	141,676 574,340	4,374 27,778	176 90	66,672 72,100	1,661 2,127	651 952	208,348 646,440	6,035 29,905
				• ,		, 1,337	716,016	32,152	266	138,772	3,788	1,603	854,788	35,940
American		••	74	{	Sailing Steam	40 6	32,654 18,111	529 632	26	22,418	343	66 6	55,072 18,111	872 632
						46	50,765	1,161	26	22,418	. 343	72	73,183	1,504
French	••			{	Sailing Steam	15 5	6,644 5,520	175 218	6	3,594	101	21 5	10,238 5,520	276 218
						20	12,164	393	6	3,594	101	26	15,758	494
German	••	••		{.	Sailing Steam	40 11	20,049 15,234	520 399	13 9	6,802 9,671	151 247	53 20	26,851 24,904	671 646
_						51	35,283	919	22	16,473	398	73	51,756	1,31,7
Dutch	••	••	••	••	Sailing				2	1,359	42	2	1,359	42
Swedish					,,	6	2,418	61	2	1,764	31	8	4,182	92
Danish	••	••		{	Steam	. 3	1,151 3,109	24 79	····			1 3	1,151 3,109	24 79
NT					~	4	4,260	103				4	4,260	103
Norwegian Austrian Peruvian Spanish		::		•••	Sailing	12 2 2 1	6,524 1,678 396 682	142 27 18 18	4	2,437 627	49 13	16 3 2 1	8,961 2,305 396 682	191 40 18 18
~Panion	••	••	••	• •	,,				••••		••••			
	Total		••	{	Steam	. 834 1,121	465,703 895,437	11,408 42,570	345 137	207,485 117,995	4,384 3,571	1,179 1,258	673,188 1,013,432	15,792 46,141
Gener	ral Tota	1				1,955	1,361,140	53,978	482	325,480	7,955	2,437	1,686,620	61,933

#### VESSELS INWARDS.—PORTS AT WHICH ENTERED.

No. 60.—RETURN showing the Total Number, Tonnage, and Crews of Vessels entered at each Port in the Colony, in the Year 1882.

	·					Britis	sh								Fore	ign								Total		-		
Names of	iptio	N	ith Ca	rgoes.		In Ball	ast.	Ι.	Tota	1.	-	Wit Cargo		Iı	Ball	ast.		Total.		Wi	ith Car	goes.	I	n Balla	st.		Total	· .
Ports.	Description of Vessels.	Vessels.	Tons.	Crews.	Voccole	Tons.	Crews.	Vessels.	Tons	Crews.	Vessels.	Toms.	Crews.	Vessels.	Tons.	Crews.	Vessels.	Tons.	Crews.	Vessels.	Tons.	Crews.	Vessels.	Tons.	Crews.	Vessels.	Tons.	Crews.
	Sailing Steam		311741 634424					543 851	311741 684424			61557 40995		4	2522 517	51 25	104 25	64079 41512			373298 725419		4 1	2522 517	51 25	647 876	375820 725936	926 3598
		1394	996165	42565	Ŀ		<u></u>	1394	996165	42565	124	102552	2607	5	3039	76	129	105591	2683	1518	1098717	45172	5	3039	76	1523	1101756	4524
	Sailing Steam		81583 146476			167070 106848		456 305	248653 253324		19 1	10639 979	207 28		36479 9154		69 9	47118 10133	886 250	189 182	92222 147455		336 132	$203549 \\ 116002$	4289 3476	525 314	295771 263457	
•		351	228059	7338	410	273918	6864	761	501977	14202	20	11618	235	58	15633	901	78	57251	1136	371	239677	7573	468	319551	7765	839	559228	1533
Grafton	,,	. 1	199	14				-1	199	14	Ĩ					_ <u>-</u>	·:.			1	199	14				1	199	1
Tweed River	,,	33	4169	325				33	4169	325		••		$\lceil \rceil$						33	4169	325			••	33	4169	32
	Sailing Steam	1 30	42 18195	6 882		::	::	30	42 18195	6 882	::	::	:. ::			·		::		1 30	42 18195		::	••	::	1 30	42 18195	
		31	18237	888				31	18237	888						•				31	18237	888	••			31	18237	88
	Sailing Steam	1	141		5 4	1414 1476	44 70	6 4	1555 1476	50 70	••		···		 -:-				::		141	6	5 4	1414 1476	44 70	6 4	1555 1476	
		1	141	-6	9	2890	114	10	3031	120								-:		1	141	6	9	2890	114	10	3031	120
	Sailing Steam		393507 853463	9894 41242	291 128	168484 108324	3654 3324	1006 1224	561991 961787	13548 44566	119 25	72196 11974	1514 1328	54 9	9671	730 247	173 34	111197 51645	2244 1575	834 1121	465703 895437	11408 42570	345 137	207485 117995	4384 3571	1179 1258	673188 1013432	1579 4614
General Total		1811	1216970	51136	419	276808	3978	2230	1523778	58114	144	114170	2842	63	8672	977	207	162842	3819	1955	1361140	53978	482	325480	7955	2437	1686620	6193

#### $\pmb{\nabla} \textbf{ESSE LS INWARDS}.$

No. 61.—DECENNIAL RETURN of the Number and Tonnage of Vessels Entered Inwards.

	From						Fron	n Bri	tish Colo	nies.						F	rom	773			rom nited	F	rom		
Year.	Great Britain.	Victo	oria.		uth tralia.	Tası	nania.		New aland.		estern stralia.	Que	ensland.	Br	ther itish essions	Isl	th Sea ands.		rom ieries.		ates of erica.		reign ates.	T	otal.
1873 1874 1875 1876 1877 1878 1879 1880 1881 1882	No. Tons. 101 101056 89 86380 141 150071 120 128523 151 170349 145 173708 143 183590 148 211372 207 299220 257 374299	758 32 897 42 836 40 811 39 891 44 903 48 843 46 743 46 794 53	Cons. 24761 29204 05219 94545 43076 86985 36985 36983 30851 30278 31660	175 178 194 228 168 179 182 171 169 1	Tons. 64240 73372 79690 84612 70116 88219 80657 85702 124081	72 84 105 118 135 116 124	21554 27347 32944 31736 37104	No. 333 395 466 397 361 428 289 269 314	180240 187132 166462 150194 176334	No. 7 2 1 1 1	Tons. 5602 1699 1320 89 181 277	No. 331 332 402 404 428 407 385 376 370 438	138015 134667 139198 142327 141568 144623	No. 58 52 56 79 37 55 60 67 56 87	33075 25816 21233 42234 20984	35 26 40 42 31 43 40 65	Tons. 6600 5792 6980 9760 11844 9349 8039 6894 18911 5152	No. 10 1 2 1 1	Tons. 2959 219 591 411 286 315	No. 14 22 36 27 35 46 43 31 36 61	Tons. 8136 22050 36845 41781 43701 58479 52366 41673 49364 68334	142 132 100 129 122 148 118		2217 2376 2313 2361 2469 2391 2108	Tons. 874804 1016369 1109086 1074425 1136206 1267374 1268377 1242458 1456239 1686620

### VESSELS OUTWARDS

No. 62.—RETURN showing the Total Number, Tonnage, and Crews of Vessels Cleared at each Port in the Colony, in the Year 1882.

						British.								F	oreign									Total.				
Countries	Description of	V	Vith Cargo	es.	1	n Ballast			Total.		v	Vith Carg	oes.	In	Ballas	st.		Total.		.,1	With Cargoe	es.	]	In Ballas	t.		Total.	
to which departed.	of Vessels.	Vessels.	Tons.	Crews.	Vessels.	Tons.	Crews.	Vessels.	Tons.	Crews.	Vessels.	Tons.	Crews.	Vessels.	Tons.	Crews.	Vessels.	Tons.	Crews.	Vessels.	Tons.	Crews.	Vessels.	Tons.	Crews.	Vessels.	Tons.	Crews.
America (U.S.) {	Sailing Steam	96 6	125467 10283	2312 603	I	1174	21	97 6	126641	<sup>2</sup> 333 603	10	9768 21129	168 714		•••	•	10 7	9768 21129	168 714	106	135235 31412	2480	 I	1174	21	107	136409 31412	2501 1317
	Total	103	135750	2915	r 	1174	2 I	103	136924	2936	17	30897	882	•••			17	30897	882	119	166647	3797	т	1174	21	.120	167821	3818
British Columbia	Sailing		799	18	···			1	799	18					1745	22	I	1745	22	I	799	18	1	1745	22	2	2544	40
Buenos Ayres	,,		328	9	···			1	328	. 9						<u>  ···</u>					328	9'	<u> </u>		<u>  ···</u>	I	328	9
	,, Steam	5 2	5127 2765	95 161				5 2	5127 2765	95 161				••• ••• .					•••	5 2	5127 2765	95 161		j		5 2	5127 2765	95 161
	Total	7	7892	256	·			7	7892	256			·	;						7	7892	256				7	7892	256
Chili	Sailing	21	16417	345	I	1168	28	22	17585	373	6	4693	93				6	4693	93	27	21110	438	1	1168	28	28	22278	466
China {	,, Steam	21 10	10854	239 464				21 10	10854	239 464	11	5903 1097	37	•••	•••		II	5903 1097	117 37	32 11	16757 13818	356 501				32 11	16757 13818	356 501
•	Total	31	23575	703				31	23575	703	12	7000	154				12	7000	154	43	3°575	857				43	30575	857
Denmark	Sailing	1	1053	21,	•			ı	1053	2 [										1;	1053	21			···	I	1053	21
Fiji {	,, Steam	12 15,	4º73 11939	110 594			·	12 15	4073 11939	110 594	5	2392	55				5	2392	55 	17 15	6465 11939	165 594				17 15	6465 11939	165 594
	Total	27	16012	704				27	16012	704	5	2392	55	•••	.:.		5	2392	55	32	18404	759		`		32	18404	759
France	Steam	•••	•								I	1005	36				1	1005	36	I	1005	36			<u></u>	1	1005	36
Great Britain $\left\{\right.$	Sailing Steam	49 55	60482 129148	1438 6882				49 55	60482 129148	1438 6882	4	 .5452	 135					 5452	135	49 59	60482 134600	1438 7017				49 59	60482 134600	1438 7017
	Total	104	189630	8320				104	189630	8320	4	5452	135				4	545 <sup>2</sup>	135	108	195082	8455				108	195082	84/55
Guam {	Sailing Steam	5 1	2128	47 38	•••			5 1	2128	47 38		410					I	410 	8	6 1	2538 1039	55 38				6	2538 1039	55 38
	Total	6	3167	85				6	. 3167	85	I	410	8				I.	410	8	7	3577	93				7	3577	93

#### VESSELS OUTWARDS — continued.

No. 62 (continued)—RETURN showing the Total Number, Tonnage, and Crews of Vessels Cleared at each Port in the Colony, in the Year 1881—continued.

						British.								F	oreign.					)				Total.				,
Countries to which departed.	Description of	, v	With Cargo	es.	1	n Ballast	i.		Total.		v	Vith Carg	oes.	In	Ballas	st.		Total.			With Cargoe	es.		In Ballas	t.		Total.	<del></del>
which departed.	Vessels.	Vessels.	Tons.	Crews.	Vesgels.	Tons.	Crews.	Vessels.	Tons.	Crews.	Vessels.	Tons.	Crews.	Vessels.	Tons.	Crews.	Vessels.	Tons.	Crews.	Vessels.	Tons.	Crews.	Vessels.	Tons.	Crews.	Vessels.	Tons.	Crews.
Holland	Sailing	4	2802	72			,	4	2802	72	6	4710	81				6	4710	81	10	7512	153				10	7512	153
Hong Kong	{   " Steam	6 32	6735 , 38432	135 1495		 876	34	6 33	6735 39308	135 1529	18 4	12967 4206	229 108	 I	 979	27	18 5	12967 5185	229 135	24 36	19702 42638	364 1603	2	1855	 61	24 38	19702 44493	364 1664
	Total	38	45167	1630	I	876	34	39	46043	1664	22	17173	337	I	979	27	23	18152	364	60	62340	1967	2	1855	61v	62	64195	2028
Honolulu	Sailing	3	2387	47				3	2387	47	12	7744	140				12	7744	140	15	10131	187	·			15	10131	187
India	{	17	20996 1891	3 <sup>8</sup> 5 139	3	3765 1257	78 22	20 2	24761 3148	463 161	I	860 1931	16 32	ı	697	13	2 I	1557	29 32	18	21856	401 171	.4 1	4462 1257	9I 22	22 3	26318 5079	492 193
	Total	18	22887	.524	4	5022	100	22	27999	624	2	2791	48	ı	697	13	3	3488	бі	20	25678	572	5	5719	113	25	31397	685
Japan	Sailing	6	4331	8r				6	4331	81	11	7248	137				11	7248	137	17	11579	218		•••		17	11579	218
Java	{	9 7	7432 9413	148 304		1590	31	9 8	7432 11003	. 148 335	14	7678 1478	166 26	2	 2923	 59	14	7678 4401	166 85	23 8	15110	, 330 , 314		4513	 90	23 11	15110	314 420
	Total	16	16845	452	i	1590	31	17	18435	483	15	9156	192	2	2923	59	17	12079	251	.31	2600 i	644	3	4513	90	34	30514	734
Manila	Sailing	II	9005	190			<u></u>	II	9005	190	9	7468	128				9	7468	128	20	16473	318				20	16473	318.
Mauritius	,,	28	15120	354				28	15120	354	2	934	27				2	934	27	30	16054	381				30	16054	381
Mexico	,,					••••					3	1271	32	I	410	_ 7	4	1681	39	3	1271	32	I	410	7	4	1681	39
New Caledonia	{	31 37	9421 24873	267 1251		248 	7	3 <sup>2</sup> 37	9669 24873	274 1251	3	2052 1005	5 <sup>2</sup> 35				3	2052 1005	52 35	34 38	11473 25878	319 1286		248	7	35 38	11721 25878	326 1286
	Total	68	34294	1518	I	248	7	69	34542	1525	4	3057	87	•••			4	3057	87	72	37351	1605	I	248	7	73	37599	1612
New Guinea	Sailing			•••	I	33	5	I	33	5	<u></u>								•••				τ	33	5	1	33	5
New Zealand	{	<sup>2</sup> 35 54	96432 49906	2432 2330	6	1676 	45 	241 54	98108 49906 	<sup>2</sup> 477 - <sup>2</sup> 330	6 4	3200 4936	79 . 125				6 4	3200 4936	79 125	241 58	99632 54842	2511 2455	6	1676	45	<sup>2</sup> 47 58	101308 54842.	2556 2455
1	Total	289	146338	4,762	6	1676	45	295	147014	4807	10	8136	204	•••			10	8136	204	299.	<sup>1</sup> 54474	4966	6	1676	45	305	156150	5011
Peru	Sailing	4	3198	60		•••	•••.	4	3198	60	ً			•••						4.	3198	60	•••	•••	•••	4	3198	60

#### VESSELS OUTWARDS - continued.

No. 62 (continued)—RETURN showing the Total Number, Tonnage, and Crews of Vessels Cleared at each Port in the Colony, in the Year 1882—continued.

						British.								F	oreign.	,								Total.				•
Countries	Description	W	Vith Cargo	es.	r	n Ballast	,. ¦		Total.		v	Vith Carg	oes.	Iı	n Balla	st.		Total.			With Cargo	oes.	] 1	In Ballas	t.		Total.	
to which departed.	of Vessels.	Vessels.	Tons.	Crews.	Vessels.	Tons.	Crews.	Vessels.	Tons.	Crews.	Vessels.	Tons.	Crews.	Vessels.	Tons.	Crews.	Vesse's.	Tons.	Crews.	Vessels.	Tons.	Crews.	Vessels.	Tons.	Crews.	Vessels.	Tons.	Crews.
Petropaulovski	Sailing				ļ 					,	I	333	7				ı	333	7	ı	333					r	333	7
Queensland {	Steam	81 323	12941	5 <sup>2</sup> 7 9 <sup>2</sup> 03	10 5	397 559	42 46	91 328	13338	569 9249	6	4064	74 	 			6	4064	74	87 323	17005 143452	601 9203	10	397 559	42 46	97 328	17402	643 9249
	Total	404	156393	9730	15	956	88	419	157349	9818	6	4064	74				6	4060	74	410	160457	9804	15	956	88	425	161413	9892
Singapore $\dots$ $\dots$ {	Sailing Steam		 5024	 136					 5024	 136		34°5					5	3405 	55 	5 4	3405 5024	55 136				5 4	34°5 5°24	55 136
	Total	4	5024	136				4	5024	136	5_	3405	55				5	3405	55	9	8429	191				9	8429	191
Soùth Australia {	Sailing Steam :	128 51	51204 45162	1382 1538	r 	1277	26 	129 51	52481 45162	1408 1538	6 2	3242 2076	69 59				6 2	3242 2076		134 53	54446 47238	1451 1597	ı 	1277 	26 	135 53	55723 47238	1477 1597
	Total	179	96366	2920	ı	1277	26	180	97643	2946	8	5318	128				8	5318	128	187	101684	3048	1	1277	26	188	102961	3074
South Sea Islands	Sailing	32	5594	258	ļ			32	5594	258	9	3496	85		<u> </u>		9	3496	85	41	, .9090	343			<u> </u>	41	9090	343
Sumatra	Sailing		•••			÷	<u></u>				1	. 881	6			•••	r	881	6	1	881	6	•••			1	. 881	6
Tasmania {	Sailing Steam	49 89	10900 50251		10	1871	74 	59 89	12771 50251	492 2556			5						 	50 89	11022 50251	423 2556		187 <b>1</b>	74	60 89	12893 50251	497 2556
	Total	138	61151	2974	10	1871	74	148	63022	3048	ı	122	5		<u> </u>		1	122	5	139	61273	2979	10	1871	74	149	63144	3053
Victoria {	Sailing Steam	74 480	28578 384276	726 14967	4	693	25 	78 480	29271 384276	751 14967	 9	10157	228	• • • • • • • • • • • • • • • • • • • •				10157	 228	74 489	28578 394433	726 15195	4	693	25 	78 489	29271 394433	751 15195
	Total	554	412854	15693	4	693	25	558	413547	15718	9	10157	228				9	10157	228	563	423011	15921	4	693	25	567	423704	15946
Western Australia	Sailing	9	3015	87		•••		9	3015	87			•••							9	3015	87				9	3015	87
. Total {	,, Steam	939 1167	516819 920575	12203 42661	38 8	12302	351 133	977 1175	529122 924857	12554 42794	147 35	94841 54472	1829 1535	3	2852 3902	42 86	150 38	97693 58374	1871 1621	1086 1202	611660 975047	14032 44196	41 11	15154 8184		1127		14425 444 <sup>1</sup> 5
General Total		2106	1437494	54864	46	16584	484	2152	1453978	55348	182	149313	3364	6	6754	128	188	r 56067	3492	2288	1586707	58228	52	23338	612	2340	1610045	58840
																									<u> -</u>			

#### VESSELS OUTWARDS,—Nationality.

No. 63.—RETURN showing the Number, Tonnage, and Crews of Vessels of Each Nation Cleared at Ports in the Colony, in the Year 1882.

-										, , , , ,	Cleared.			•	
Natio	nality o	f Ves	sels.		Description of Vessels		,	With Cargoes			In Ballast.			Total.	
							Vessels.	Tons.	Crews.	Vessels.	Tons.	Crews.	Vessels.	Tons.	Crews.
British				{	Sailing Steam	••	340 243	325,832 296,000	6,710 13,523	6 8	6,243 4,282	137 133	346 251	332,075 300,282	6,847 13,656
							583	621,832	20,233	14	10,525	270	597	632,357	20,503
British Pos	sessions	•••	٠	{	Sailing Steam		599 924	190,987 624,575	5,493 29,138	32	6,059	214	631 924	197,046 624,575	5,707 29,138
							1,523	815,562	34,631	32	6,059	214	1,555	821,621	34,845
American		••		{	Sailing Steam	::	59 7	47,167 21,129	758 714	1	1,745	22	. 60	48,912 21,129	780 - 714
l .							66	68,296	1,472	1	1,745	22	67	70,041	1,494
French			• • • •	. {	Sailing Steam	::	19 · 3	9,878 3,397	262 103				19 3	9,878 3,397	262 103
		•					22	13,275	365				22	13,275	365
German		•		{	Sailing Steam	::	41 22	21,610 27,009	469 634	2 2	1,107 2,923	20 59	43 24	22,717 29,932	489 693
							63	48,619	1,103	4	4,030	79	. 67	52,649	1,182
Dutch	••	••			Sailing	••	3	2,029	56	• • • •		••••	3	2,029	56
Swedish	•••	••	••		Sailing	•••	6	3,053	64				6	3,053	64
Danish	••	••		{	Sailing Steam	::	3	350 · 2,937	10 84	1	979	27	1 4	350 3,916	10 111
ĺ							4	3,287	94	1	979	27	5	4,266	121
Norwegian	••	. • •	. ••	••	Sailing		14	7,460	151				14	7,460	151
Austrian	••	••	. ••	••	,,		3	2,269	40				3	2,269	40
Russian		• •	••	••	,,		1	1,025	19			••••	1	1,025	19
	Total		•••	{	Sailing Steam	::	1,086 1,202	611,660 975,047	14,032 44,196	41 11	15,154 ,8,184	393 219	1,127 1,213	626,814 983,231	14,425 44,415
	Gei	neral	Total	••		.	2,288	1,586,707	58,228	52	23,338	612	2,340	1,610,045	58,840

### VESSELS OUTWARDS.—Cleared at Ports.

No. 64.—RETURN showing the Total Number, Tonnage, and Crews of Vessels Cleared at each Port in the Colony, in the Year 1882.

						Britis	ı.			<i>J</i> ,	1	UIIC						-		<del></del>	<u>.</u>							
				_	1	Drivis	<u>-</u>				-			r	oreig	ζ11.			—					Tota	rl.		-	
Names of Ports.	Des- cription	Wit	th Car	goes.	In	Balla	st.	·	Total		Wi	th Car	goes.	In	Ball	ast.		Total		Wi	th Car	goes.	1	n Balla	ıst.		Total	l <b>.</b>
	of Vessels.	Vessels.	Tons.	Crews.	Vessels.	Tons.	Crews.	Vessels.	Tons.	Crews.	Vessels.	Tons.	Crews.	Vessels.	Tons.	Crews.	Vessels	Tons.	Crews.	Vessels.	Tons.	Crews.	Vessels.	Tons.	Crews.	Vessels.	Tons.	Crews.
Sydney {	Sailing Steam.		175872 575678	4294 30234	37 1	12010 1257	344 22	303 722	187882 576935	4638 30256	56 20	35833 37273	721 1127	3	2852 3902	42 86	59 23	38685 41175	763 1213	322 741	211705 612951	5015 31361	40	14862 5159				
		987	751550	34528	38	13267	366 	1025	764817	34894	76	73106	1848	6	6754	128	82	79860	1976	1063	824656	36376	44	20021	494	1107	844677	36870
Newcastle {	Sailing Steam.		335698 323109			292 2466	7 65	648 388	335990 3255 <b>7</b> 5	7727 11296	91 15	59008 17199	1108 408					59008 17199			394706 340308			292 2466	7 65	739 403		
		1033	658807	18951	3	2758	72	1036	661565	19023	106	76207	1516		••		106	76207	1516	1139	735014	20467	3	2758	72	1142	737772	20539
Grafton	Sailing Steam.		111	7	i	i99	i.	1	111 199	7 14	::	::									111 		i	;i <sub>99</sub>	 14	1 1	111 199	7 14
		1	111	7	1	199	14	2	310	21	::			_	<u></u>	-:		••		1	111	7	1	199	14	2	310	21
Tweed River	Steam.	28	3610	280	4	360	32	32	3970	312		<u> </u>								28	3610	280	4	360	32	32	3970	312
Eden {	Sailing Steam.	1 27	42 16131	6 806		 		1 27	42 16131	6 806					::					1 27	42 16131	6 806		::	::	1 27	42 16131	
		28	16173	812		<u></u>	<u> </u>	28	16173	812	·:	··-			••		-:			28	16173	812				28	. 16173	812
Wollongong {	Sailing Steam.	24 5	5096 2047					24 · 5	5096 2047	176 110			·		::	::		::		24 5	5096 2047	176 110				24 5	5096 2047	176 110
		29	7143	286			··	29	7143	286	<u></u>		<u> </u>			$\overline{\cdot \cdot \cdot}$	_:	<u></u>	<u></u>	29	7143	286			••	29	7143	286
Total {	Sailing Steam.	939 1167	516819 920575	12203 42661	38 8	12302 4282	351 133	977 1175	529121 924857	12554 42794	147 35	94841 54472	1829 1535	3	2852 3902	42 86	150 38	97693 58374	1871 1621	1086 1202	611660 975047	14032 44196	41 11	15154 8184		1127 1213	626814 983231	14425 44415
General Total	••••	2106	1437494	54864	46	16584	484	2152	1453978	55348	182	149313	3364	6	3754	128	188	156067	3492	2288	1586707	58228	52	23338	612	2340	1610045	58840

VESSELS OUTWARDS.

No. 65.—DECENNIAL RETURN of the Number and Tonnage of Vessels Entered Outwards.

		[		7	o British Col	onies.					To		
Year.	To Great Britain.	Victoria.	South Australia.	Tasmania.	New Zealand.	Western Australia.	Queens- land.	Other British Possessions.	To South Sea Islands.	To Fisheries.	United States of America.	To Foreign States.	Total.
1873 1874 1875 1876 1877 1878 1879 1880 1881 1882	42 44428 40 44588 46 56503 45 54389 50 63214 47 70738 68 99276 98 154091 94 160658	691 276013 692 290017 678 303376 734 328238 733 348076 711 371772 625 365348	No. Tons. 188 70730 174 64388 221 85104 218 81586 185 62862 188 70171 200 75177 187 87114 150 81325 188 102961	71 21005 85 22895 115 33003 113 32826 141 43485 144 49497 117 48603 125 49826	310 105622 324 119868 357 126084 375 142595 357 149028 405 163176 387 157575 287 127105 284 127003	4 1469 1 316 1 372 2 784 2 462 1 783 5 1277 6 1881	No. Tons. 326 90203 305 98994 323 106461 329 113195 361 118677 348 113018 333 123011 319 125620 356 136014 425 161413	96 56930 86 49409 197 113445 141 106275 174 124781 121 100980 129 77968 123 118905	No. Tons. 40 8141 39 6735 27 .5505 47 33288 51 13671 57 17900 58 15103 49 9760 72 23546 41 9090	No. Tons. 9 2525 1 286 1 286 2 350	No. Tons. 76, 72912 122 125171 102 116832 112;115485 86[107103 103 127235 101 121076 64 84961 116[145813 120]167821	146 61868 219 119069 190 112767 268 157603 162 107870 191 114443	2212 887674

VESSELS BUILT AND REGISTERED.

No. 66.—RETURN showing the Number of Vessels Built and Registered in the Colony, in the Year 1882.

			, 1	/essel	s Buil	<b>5.</b>	•		Ves	ssels	Registered.		
	Des	cripti	on.				Number.	Tons.	Description.		Number.	Tons.	Men.
Schooners Barque Sloops Ketches Cutters Luggers Steamers							13 1 · 2 5 3 . 17 · 24	779 76 105 191 88 219 3,276	Registered—Ships Barques Schooners Brigantines Brigs Ketches Luggers Barquentine Lighter Steamers New Vessels—Schooners Barque Ketches Luggers Barque Ketches Cutters Luggers Steamers Sloops Total.		5 6 9 7 3 3 11 1 17 187 1 5 3 17 24 2	5,246 3,965 1,040 1,027 831 164 145 195 185 4,488 779 76 191 88 219 3,276 105	86 95 67 56 34 14 11 6 3 321 66 3 19 11 34 188 6

VESSELS BUILT AND REGISTERED.

No. 67.—DECENNIAL RETURN showing the Number of Vessels Built and Registered in the Colony.

Year.	Ves	ssels Built.	Vessel	s Registered.	Year.	Vess	sels Built.	Vesse	ls Registered.
1873 1874 1875 1876 1877	No. 43 52 91 60 61	Tons. 2,181 3,413 6,440 3,465 4,510	No. 94 92 130 95 103	Tons. 12,908 12,876 16,100 12,520 11,595	1878 1879 1880 1881 1882	No. 49 50 41 31 65	Tons. 3,442 2,335 2,799 1,507 4,734	No. 96 90 74 74 128	Tons. 12,503 9,431 9,162 13,013 22,010

STOCKS IN BONDED WAREHOUSES.

No. 68.—RETURN of STOCKS in BONDED WAREHOUSES at the end of the Year 1882.

10, 00,		1	WAREHOUSES at the end of the	1
Articles.		Quantities.	Articles.	Quantities.
Acetic Acid		1,638 gallons	Opium	2,293 lbs.
Bacon		5,422 lbs.	Paints	114 tons 19 cwt. 1 gr. 2 lbs.
Bags and Sacks		43,754 dozens	Banen ( Writing and Fancy	7,805 lbs.
Beer { In wood		6,643 gallons	Paper { Writing and Fancy Brown and Wrapping	145,297 ,,
In bottle		89,562 ,,	Pepper and Spices	27,712 ,,
Biscuits		1,280 lbs.	Pickles and Sances	-6644 da
Blue		53,684 ,,	Powder Sharting	606 060 The
Candles		285,247 ,,	Powder Sporting	0 - 20 -
Cement		5,279 barrels	Preserves	70E = / -
Cheese	. <i>.</i>	3,143 lbs.	Pyrolignoine	
Chicory		48,421 ,,		1,591 tons 1 cwt. 3 qrs. 7 lbs.
Chocolate		3,979 "	Sago	226 11-
Cigars		89,941 ,,	l (Tan ha aa	1,243 tons 5 cwt. 3 qrs. 24 lbs.
Cocoa		24,928 ,,	Salt Rock	Lagrations 6 and - an
Coffee		90,238 ,,	Saltnotus	a a ta lha
Confectionery		32,499 ,,	Samananilla	1,437 gallons
Cordage and Rope		14 tons 7 cwt. 1 qr. 13 lbs.	Shot	2 tons 16 cwt.
Cornflour and Maizen	a	53,262 lbs.	Starch	
Dynamite		49,033 ,,	Sugar	- 640 tong o omt - m - 1L
Fish—Dried, &c		284,606 ,,	Rrandy	ara ara milana
Fruits—Bottled		786 dozens	Geneva	TAO ##0
Fruits—Dried		565,104 lbs.	Gin	F. T.O.4
Ginger		32,826 ,,	Spirite Tienenna	2844
Hams		2,641 ,,	Rum	0
Hops		74,074 ,,	Whiskor	0.46.000
Iron—Galvanized		70 tons 19 cwt. o grs. 8 lbs.	All other	1 - 4
Iron Wire-Plain		1,241 ,, 11 ,, 3 ,, 26 ,,	Soda Carretale	9,410 ,, 89 tons
Iron Wire-Galvanize	ed	345 ,, 8 ,, 2 ,, 0 ,,	Teo	3,369,517 lbs.
Jams and Jellies		77,294 lbs.	/ M	0,0 7,0 7
Lithofracteur		5,480 ,,	Tobacco ( T.o.f	6.6 - 1
Mustard	•	77,940 ,,	Tumontino	
Molasses		//> /// //	Varnich	0.000
Nails		198 tons 2 cwt. 3 qrs. 24 lbs.	Vinegan	26.22
Nuts		25,621 lbs.	W:	156,229 ,,
( T		83,037 gallons	Woolnooke	150,229 ,, 1,119½ dozens
Oil All other	_	' I	WOOTpacks	1,119§ dozens
Ç===		57,350 ,,	<u> </u>	

STATISTICS—1882.

No. 69.—RETURN of Revenue collected by the Department of Customs, from the 1st January to the 31st December, 1877 to 1882 inclusive.

CUSTOMS REVENUE.

1877.

1878.

1879.

1880.

1881.

Amount On the 1st January to the 31st December, 1877 to 1882 inclusive.

Paris de la Companya	D. C. C. D. C.	18'	77.	187	78.	18'	79.	188	80.	188	31.	18	82.
Particulars of Receipt.	Rate of Duty.	Quantity.	Amount collected.	Quantity.	Amount collected.	Quantity.	Amount collected.	Quantity.	Amount collected	Quantity.	Amount collected.	Quantity.	Amount collected.
Spirits  Wine—Still  Wine—Sparkling  Ale and Beer in wood  Ale and Beer in bottle  Tobacco—Manufactured  Tobacco in leaf Cigars Tea  Coffee Chicory Sugar—Refined Sugar—Refined Sugar—Rew Molasses Methylated Spirits Opium Rice Dried Fruits Nuts Malt Hops Sarsaparilla Gold Specific Duties Bonded Warehouse License Fees Rent of Goods in Queen's Warehouse Pilotage Harbour and Lights Rates Removal Dues Deck—Cargo Dues Shipping Fees—Engaging and Dis charging Seamen. Crown's Share of Seizures and Penalties Surplus Proceeds, Sale of Overtime Goods. Surcharges Tonnage and Wharfage Rates Tax on Chinese Fisheries Royalty Sundries	3d. galls. 176,734 ,, 13,349 ,, 656,367 ,, 513,506 ,, 232,513 lbs. 1,149,651 ,, 87,191 5,889,625 ,, 452,404 ,, 317,045 ,, 6,164 cwt. 208,035 , 452,404 galls. 18,345 lbs. 3,246 tons. 5,208,314 lbs. 207,922 ,, 232,719 bshls. 484,246 lbs. 6,792 galls. 1,164 ozs.	# 8. d. 506,403 0 4 35,346 15 11 4,004 16 11 16,409 3 6 19,256 10 1 23,251 7 7 57,482 17 0 21,797 18 1 67,370 6 5 1 3,963 1 3 2,054 14 0 52,008 16 5 75 9 5 804 2 5 9,172 11 2 9,738 9 5 43,402 12 5 804 2 5 9,172 11 9 6,053 1 6 1,358 8 6 1,358 8 6 1,358 8 17 4 5,579 19 7 368 17 2 15,387 11 8 9,072 13 10 2,845 2, 4 7 3 579 17 2 51 15 0 4 14 2	1,089,191 galls.  184,360 ,,,  13,863 ,,  473,225 ,,  587,546 ,,  261,142 lbs.  1,164,225 ,,  98,408 ,,  3,573 cwt.  265,178  ,,  1,573  ,,  1,573  ,,  1,573 cwt.  265,178  lbs.  3,775 tons.  4,559,187 lbs.  267,546  ,,  236,652 bshls.  623,510 lbs.  5,360 galls.  10,407 ozs.	£ S. d. 544,595 11 4  36,872 0 1  4,008 19 1  11,380 12 7  22,083 0 1  26,114 5 3  58,211 5 5  24,602 3 11 68,259 0 0 5,548 7 2 3,806 16 6 1,191 1 4 66,294 13 11 262 3 10 1,150 8 2 9,348 11 6 11,325 3 11 37,992 16 2 1,114 15 5 5,916 6 4 7,793 17 8 1,070 0 6 780 10 11 174,742 2 10 5,907 6 6 499 11 7 17,776 7 6 10,351 13 0 3,023 15 8  5 19 9 115 4 4 225 1 2 9 6 9	979,210 galls. 522,779 144,813 9,726 10,4466 700 521,710 13,604 7599,402 34,254 ,75,6803 ,753,158 110,389 ,76,708,466 ,110,389 ,4197 6,708,466 ,281,264 ,4197 6,708,466 ,281,264 ,4197 6,708,466 ,281,264 ,4197 6,708,466 ,281,264 ,4197 8,596 ,110,389 galls. 21,028 1bs. 4,528 tons. 3,885,838 1bs. 147,190 ,286,104 bshls. 490,269 1bs. 4,524 galls. 740 02s.	£ S. d. 489,605 2 9 31,667 14 9 28,962 12 11 2,431 12 11 3,40 2 11 3,40 2 15 7 510 3 6 22,481 6 6 1,712 14 6 26,385 8 10 550 8 3 37,657 18 0 667 16 3 27,597 7 11 83,793 6 7 5,5520 16 1 3,515 16 0 1,399 4 11 67,328 1 9 599 7 7 1,038 1 1 10,514 8 1 11,514 8 1 11,514 8 1 11,514 8 1 11,514 8 1 11,514 8 1 11,514 8 1 11,514 8 1 11,514 8 1 11,514 8 1 11,514 8 1 11,514 8 1 11,514 8 1 13,585 7 32,381 19 8 613 7 4 6,128 7 4 6,128 7 4 6,128 7 4 6,128 7 10,514 8 1 11,514 8 1 13,585 7 55 10 8 613 7 60,246 14 6 493 11 4 18,005 3 2 9,959 16 6 2,907 5 0 5 8 6 75 8 9 25 1 6 33 4 5	999,744 galls.  143,433 ,,  10,757 ,, 340,815 ,, 8,533 ,, 573,162 ,, 24,650 ,, 241,965 lbs. 5,016 ,, 16,067 ,, 16,067 ,, 5,923,336 ,, 116,067 ,, 5,923,336 ,, 117,701 ,, 11,701 ,, 11,701 ,, 11,701 ,, 11,701 ,, 11,701 ,, 11,701 ,, 11,701 ,, 11,432 galls.	£ s. d.  599,847 17 0  35,858 6 6  5,378 15 6  320 1 0  21,493 11 5  1,232 10 0  24,196 10 2  627 1 3  42,586 0 10  968 18 9  29,016 17 5  74,041 14 0  6,913 5 6  4,069 9 6  1,1062 8 5  57,042 17 7  1,950 31 1  1,102 1 1  10,940 0 2  10,300 0 7  37,027 5 5  660 0 0  6,913 5 6  6,913 5 6  4,069 9 6  1,062 8 5  57,042 17 7  1,950 31  1,102 1 1  10,940 0 2  10,300 0 7  37,027 5 5  660 0 3  6,338 13 6  7,051 12 4  282 7 0   176,161 10 9  6,097 4 0  243 83  14,462 9 2  8,197 0 8  2,022 5 0   1 18 0  310 0 1  41 13 7  7 14 5  6,973 18 3   24 4 10	1,103,101 galls.  157,441 ,,  15,405 ,,  445,013 ,,  625,447 ,,  306,724 lbs.  1,125,398 ,,  159,548 ,,  577,027 ,,  271,900 ,,  5,250 cwt.  187,551 ,,  13,410 ,,  26,138 lbs.  5,023 tons.  6,942,927 lbs.  313,783 ,,  262,224 bshls.  735,754 lbs.  4,545 galls.	£ s. d.  661,861 0 0  7,702 0 0  11,125 0 0  11,125 0 0  39,886 0 0  86,212 0 0  39,886 0 0  86,212 0 0  1,1750 0 0  46,887 0 0  2,122 0 0  1,1750 0 0  46,887 0 0  2,312 0 0  13,068 0 0  13,068 0 0  13,068 0 0  2,312 0 0  2,312 0 0  2,312 0 0  2,312 0 0  2,312 0 0  2,312 0 0  2,312 0 0  2,557 0 0  9,196 0 0  6,557 0 0  9,196 0 0  2,698 0 0  2,698 0 0  2,698 0 0  1,1930 0 0  2,698 0 0  1,199 9  14,177 9 8  900 0 0  405 0 0  41 11 6	1,154,720 galls. 165,388 ,, 20,618 ,, 398,720 ,, 842,826 ,, 311,130 lbs. 1,055,240 ,, 179,128 ,, 25,922 lbs. 5,074 tons. 6,182,640 lbs. 317,040 ,, 364,830 bshls. 785,360 lbs. 4,515 galls.	£ s. d.  692,832 0 0  41,347 7 9  10,303 18 3  9,967 17 9  31,606 5 1  31,113 10 0  52,761 11 3  44,782 7 5  87,828 12 17  7,359 7 3  3,491 1 9  722 1 0  45,588 15 4  2,922 17 5  1,672 16 1  12,960 15 11  15,224 6 8  51,521 19 3  1,321 8 6  903 6 3  280,015 4 7  6,350 5 7  282 0 9  284,644 14 10  13,552 14 10  4,033 13 6  40 12 7  174 12 5  52 17 3  8,908 19 4  8,520 0 0  552 9 0  6,529 6 0  169 17 7	
	Total	£	1,093,903 2 0	;	1,156,791 11 0		1,127,249 13 3		1,203,916 4 0		1,424,165 3 0		1,514,262 16 11

#### STATISTICAL REGISTER-1882.

ERRATA.

PART IV.—Return No.	78, pa	ge 189.			
For Total Manufactories, Country Districts	***	1*1	•••	***	2,07 read 2,02

PART V.—Return No. 105, page 248.

For Total Packets ... ... ... ... ... 1,242,800
read
1,262,800

# PART IV.

# MILLS AND MANUFACTURES.

# CONTENTS.

Number of Roturn.		Page.
		;
70	Mills for Grinding and Dressing Grain, in each Electoral District	182
71	" " (Decennial Return)	183
72	Manufactories, Works, &c., &c., in each Electoral District	184
73	" Abstract Return distinguishing Manufactories, Works, &c., in the Electoral Districts comprising the Metropolitan Police Districts from the Country Electorates, together with the	
	number of hands employed	188
74	" " (Decennial Return)	190
75	Woollens manufactured (Decennial Return)	192
76	Soap and Candles manufactured (Decennial Return)	192
77	Tobacco manufactured (Decennial Return)	192
78	Sugar Manufactories (Decennial Return)	193
79	Refined Sugar manufactured in the Colony (Decennial Return)	193
80	Tallow and Lard produced (Decennial Return)	194
81.	Colonial Distilled Spirits—(Decennial Return)	194

MILLS.

No. 70.—RETURN showing the Number of Mills for Grinding and Dressing Grain in each Electoral District of the Colony, in the Year 1882.

Electoral Distri	cts.	St	eam,	Wa	iter.	w	ind.	Ho	этэе.	To	tal.	No. of pairs of		umber o s employ	
		No.	Horse- power.	No.	Horse- power.	No.	Horse- power.	No.	Horse- power.	No.	Horse- power,	stones in oper- tion.	Males.	Female	s Tota
Albury		4	52					ļ 		4	52	12	15		۱,,
Argyle		5	69			,				5	69	13	14	717	15
Balmain Balranald		/	141		1+1							,			
Bathurst		4	108			!			***				***		
The Bogan		ī	18			i				4	108	14	27 6		27
Boorowa		2	70							2	70	4	10		10
Bourke Braidwood		··  ·· <u>:</u>							<b></b>			.,,			
Camden		*3	44 66	• • • • • • • • • • • • • • • • • • • •		ļ <u>.</u>	1 :::			3	44	7	5		5
Canterbury		4	20			I	10			5	76	9	3		3
Carcoar		5	109							5	100	16	4 15		15
The Clarence	, ,	ັ													1
Central Cumberland Durham		}						*							
Eden		*4	70 56							3	70	7	18	б	24
Forbes		4	42			.,,		141		4	56	5 8	4	***	4
The Globe								•••		3	42		13		13
Glen Innes	141 .	3	61					• • • •	1	3	61	12	14	•••	14
Gloucester Goulburn		I	18	•••	٠ ا			•••		ı	18	2	6		6
Grafton		. 3	93		'''					3	93	17	49	141	49
Grenfell			16								16	2		***	
Gundagai	-	3	67	1	8	*1*				4	75	12	4	***	12
Gunnedah		š	34				2			3	34	5	7		7
The Gwydir			( ]								`		'		
Hartley The Hastings and M	fanning .							• • • •		***					]
The Hawkesbury	_	3	10		14		•••	***	'''		···.	6		• • •	
The Hume		3	82	141 .			'''			4 4	24 82	10	3	•••	3
The Hunter		I	14							4 I	14	3	17 3	•••	17 3
The Upper Hunter		8	100	4						8	109	13	22	•••	22
Illawarra Inverell				***		•••		***		•••				141	
Kiama		+1	77 8	***		•		•	[ ··· ]	3	77	8	14	***	14
The Macleay	•••	1 '	°	***		• • • •				I	8			***	
East Macquarie		2	18						:::	2		"4	3		3
West Macquarie		3	23					***		3	23	6	5		5
East Maitland West Maitland						•••				•••			"	•••	<b></b>
Molong	***	t t	50	•••	•••	•••			141	2	50	6	9		9
Monaro		•	36	3	30			***		3 6	51 66	11	12	***	12
Morpeth		1 -					:::		.,.				19	•••	19
Mudgee		7	114	••						7	114	18	33		33
The Murray The Murrumbidgee		∤ 3	60	***						3	60	9	15	,.,	15
The Namoi	•••	1 -	36 30	141	141	141		•••	•••	3	36	12	13	***	13
The Nepean			25				'''	***		2 1	30	5	6	***	
Newcastle							:	111			25 	1			
New England			143			111			]		143	19	22		22
Newtown Northumberland						***	] [								
Orange		- i	64	•••		•••			[		٠				
Paddington		1 .					•••			4	64	10	17	•••	17
Parramatta	100 4	1								I					
Patrick's Plains		4	44			***				4	44	10	21		21
Queanbeyan Redfern	***	l l	32	•••		•••		141		2	32	4	4		4
The Richmond	·i	1				***			1				`		
Shoalhaven		1 .	'''4	***	111	•••					,				
St. Leonards			] <sup>+</sup>			•••				2   		4			
East Sydney		. 2	90							2	90	8	11		11
South Sydney West Sydney	••	۰ ا	24					I	12	3 8	<u>3</u> 6	5	8		8
rvest sydney Famworth		4	379 83	***			•••	•••			379	32	108		III
Tenterfield		_	41					111		3	83	6	17	1+1	17
Cumut			16	2	20					3	41 36	6	9 7		9
Vellington		1	46					,		3	46	6	12		12
Wentworth Wollombi	•••	I .				141					,		***		
Zass Plains		1 -	24 82		}			I	2 \	3	26	3	7		1 7
Coung		1 -	101	Ì			***		}	6	82	9	18		18
Total			2,929	7	72	1		2	14	166	3,025	403	604		22 703
				´		,		-	-4	200	3,~23	403	204	y	,,,,
					<del></del> -								) 	ا ا	·

\* Two not working.

f Not working.

STATISTICS—1882.

MILLS.

No. 71.—DECENNIAL RETURN of the Number of Mills for Grinding and Dressing Grain.

	,			Ste	eam.	Wa	ter.	Wi	nd.	Но	rse.	т	otal.	Number		of Hands en	aployed.
		ear.		No.	Horse-power.	No.	Horse-power.	No.	Horse-power.	No.	Horse-power.	No.	Horse-power.	of pairs of Stones in operation.	Males.	Females.	Total.
	1873	•••	•••	154		. 1,5		6		7		182		,			
	1874		•••	142		12		. 5		13		172				•••••	
	1875	····		147	2,289	. 11	· 95	, 2	20	ĭ	2	161	2,406	355			
	1876	·	•••	, 150	2,481	8	77	<b>2</b>	20	4	12	164	2,590	355		•••••	
•	1877			151 /	2,529	8	80	<b></b>	10	, 3.	4	163	2,623	382	623		623
	1878	•••		152	2,577	10	. 88	r	10	2	2	165 .	2,677	395	657	7	664
	1879		•••	147	2,580	9	84	I	io	4	; . 10	161	2,684	371	544	2	546
	1880			140 -	2,551	7 ,	88	I	10	. <b>2</b>	10	150 .	2,659	347	566	•••••• 	566
	1881		•••	148	2,806	9	95	ī	10	1	2	159	2,913	472½	685	, 10	695
	1882			156	2,929	7	72	· ı	. 10	2	14	166	3,025	403	604	9	7°3

## MANUFACTORIES,

No. 72.—RETURN showing the number of Manufactories,

·				<del>, ,</del>		,				. 72		1012	110	TUL	цан	OWI	пg	one	, щ	иш	Jer.	OI	IVI.	ANU	JFA	.CT(	ORI	ES
Manufactories, Works, &c.— Description.		Albury.	Argyle.	Balmain.	Balranald.	The Bogan.	Boorowa,	Bourke.	Braidwood.	Camden.	Canterbury.	Carcoar.	The Clarence.	Central Cumberland.	Durham.	Eden.	Forbes.	The Glebe.	Glen Innes.	Gloucester.	Goulburn.	Grafton,	Grenfell.	Gundagai.	Gunnedah.	The Gwydir.	narue).	The Hastings and Manning.
Connected with or dependent Agriculture, viz. :—	t upon																											$\overline{\mid}$
Agricultural Implement Manufa	ctories	3			:	r		<b></b>		1				1					•	2					.		1	.0
Tobacco Manufactories Cigar Manufactories			• • •	-		·  ··	·· ···		•••		•••				5 1	•••	•••			•••		•			.	·-  ·	∙	
Snuff Manufactory														:::		•••									::: :	::  :		
Bakeries (Steam) Reaping Machines						٠. ا٠	: :-:						•••							• • • •					].		]	
Threshing Machines		63 2	33		8		4 I 5 2 I 5		18 7	16 25		112 16		2	12	2 5	66		17	 5	3		6	44	… ∙	··  ·	··· ··	
Hay-cutting Machines (Steam)							I			-3		2		I					3				5		[			:: -
Hay-making Machines Hay-pressing Machines	•••		 16				.		•••	I		4	•••			• • •		• • •	•						.	·		
Hay-pressing Machines Horse-raking Machines		2	25		7		2 2 6 1 1		28	95 64	••••	9 37	•••	7	19 14	3	6	•••	 II	12 13	4	3		 16	…∤∙	⋅	··· ··	•
Chaff-cutters		38	70	1	35	10	7 2 1			245	15	130	46	153	12	89	33		22	10	9	58			:			::
Bone-manure Manufactories Wine-presses			•••		•• ••	1	,			:::	2		•••							•••					.	ł		
Cotton-gins	•••	47	• • • •				4 2 			14	•••			13	31					3		9		II	•••	<u> </u> .		
Sugar Manufactories		اٍ		.			.						47									2				11		6
Mowing Machines Corn-crushers		26 2	48 5		5		2 16 5 1		20		I	48 18	 76	17 26	4	11	55 8	•••	12	13		I			.	·		
Corn-shellers			19			1.			9 6	37 86	4	62	421	15	19 82	19 155	1		4 21	10 001	2 I	56 215		9	:	-  :		··
Turnip-cutters			•••	··· ·		·  ··				4		I	٠										- 1			- 1		
Maizena and Starch Manufactor, Harrows (Steam)	103		•••					···						:::	I 	I				•••	••••	•••			••• •	·-  ·		
Ploughs (Steam)																1										: :		
Winnowing Machines Jam Manufactories	•••	69	36		3 :-	,	7 30		7	28		27	7	1	8	7	43		3	5				69		- 1		
Oil-cake Crushers								[]	• • • •	2		• • • •			:::				,		•••				··· ·			٠-
•						] ''				-	•				""					•••				•••		.   .		"
Working on Raw Materials the F of the Pastoral Interest, viz	roduction		,				1											- 1			İ							
Cheese-presses			13					l	1	20		4		1	13	75										1	1.	
Soap and Candle Manufactories					1	: 1	2	2									1	- 1			1					- 1		
Woollen Cloth Manufactories Tanneries, &c		···	2										•••	3			•••	··:		•••	•••	- 1					ı	- 1
Fellmongers, &c		1			4				3	4	4			10 3		5	···	I	I		2 I	2	•••					
Salting and Meat-preserving Estab	olishments		1		]	:	.							I								I			.			
Boiling-down Establishments Wool-washing Establishments		•••	I		5 1			6			20 2	•••	••••					•••		•••		1		•••				
Wool-washing Machines (Steam)				1			3 · · · 4 · · ·	2			1			4 8			J		2 I		I		I				::	
Wool-pressing Machines (Steam) Glue Manufactories		•••			3				]	•••	1	• • • •	•••	7					I							.   .		
Sheep-washing Machines	•••				1	'' ''				•••	•••		•••	2				- 1		- 1					•••]•	··  •		
Manufacture of Food of which Material is not the produce o	f Agricul-											,,,	•••						•••	•••		•••					•	
ture, and of Articles of Drink	s, viz. :—			- 1					-	ľ	ı	ļ			1													
Distilleries Sugar Refineries	•••			··· :			1 1		2	٠,	•••		I		•;•				•••			•••						- 1
Rectifying and Compounding											•••							L.										- 1
Breweries Confectionery Manufactories		3		- 1	2 1		≥ ···	٦,				2	1	•••		I	1		1		1	•••	[	2	1.	`	Ι	
Coffee, Chocolate, and Spice Wo	 rks			::: :	2		: :::									I	4				- 1	•••	- 1			··  ·		•
Ginger-beer, Aerated Waters, Cordial, Vinegar, Ink, and Manufactories	Liqueurs.	3	1	2	3 5	5	5										ı		3		İ							
Building Materials and Plastic factures, viz.:—	1	3							3			. 3					3		3		3	3	3	4	2	3	3	
Brickyards		6	4	9	7 6		4	6	3	17	90	6	2		4	6	5	2	10	ı	10	5	2	7	1	ı	3 :	2
Drain-pipe Manufactories Limekilns		I	- 1	-			I		<i>;</i>	•••				1			•••	I,	•••	• • •	…	•••[					I	
Potteries, &c			27	1	·   · · ·		1				1	2	:::	3	:::	ı			:::	:::	- 1		I	2	1		2 I	
Tile Works		2		- 1				]						5				1 .									ı	
Saw-mills, &c. {Steam Water		I		5	. I			4	3	16	1	2	4	II		-	10		5	12		4	2	•••	3	3	5 1	
Horse									2	1	1			1				- 1	3									
Machine Manufactories, Brass, I	Less Seet																							ľ	7			
Iron Works, viz.:-	Leau, and		1																									
Iron and Tin Works					. 1						- 1							1			6	.		.				
Iron, Brass, and Copper Foundrie Lead Works	- 1			7	1	•••		,			- 1	- 1		•••	- 1			- 1	- 1		- 1	••• •		.				•
Machinists, Engineers, &c		- 1		4		•••						- 1		- 1			1					2		::: :			:: :: :: ::	i
M M 1			- 1	•-	~		1 1		- 1		- 1	- 1	- 1		- 1				1.					:				
									e-tin					_ ]							_1	-		_				]

<sup>\*</sup> Kerosene-tin Works

WORKS, &c., &c.

Wones, &c., in each Electoral District of the Colony, in the Year 1882.

	: : ω : : `: : 5		: ω н : : »		386444444444444444444444444444444444444	The Hawkesbury.
	-ν::ω::	<u> </u>	<u> </u>	: : : : : : : : : : : : : : : : : : :	1 1 2 2 2 2 2 2 2 2 2 2 2 2 2 2 2 2 2 2	The Hume.
\ <del></del>	ω : : : : : : : : : : : : : : : : : : :	<del></del>	<u> </u>	: : : : : : : : : : : : : : : : : : :		The Hunter.
	: : : : : : : : : : : : : : : : : : :			<u> </u>		The Upper Hunter.
		н			4	Illawarra.
1				·····		Inverell.
R : : : : :	:: ю:: н: ю	ω		о: ны но но	33:::::0010 32:::::0010	
<u>,                                    </u>		N		<u>                                  </u>	27 8 287 8 3 3 3 5 8 3 3 3 3 5 8 3 5 8 5 8 5 8 5	Kiama.
<u> </u>	4::::0:::	N			3 5 5 5 5 5 5 5 5 5 5 5 5 5 5 5 5 5 5 5	The Macleay.
		:	1 1 1 1 1 1	: : : : : : : ω : : :	1 8 8 1 1 1 7 27 3 1 1 1 1 3 3 5 5 1 1 4 2 1 1 1 1 1 1 1 1 1 1 1 1 1 1 1 1	East Macquarie.
1 1 1 1	: : : : : : : : : : : : : : : : : : :	:				West Macquarie.
: N : : :	: : н : н : : съ	;		i' i i i i i i i i i i i i	: : : : : : : : : : : : : : : : : : :	East Maitland.
: 0: HC	: : N : : : : :	3	: a + : : :			West Maitland.
:::::	: ἐν: : : : ω	ယ			1588 11 1588 1 1 1 1 1 1 1 1 1 1 1 1 1 1	Molong.
	: NO: : N: O	N N	11111	1111	:: 10::::::::::::::::::::::::::::::::::	Monaro.
:::::	::::::::	н	11111		:: 9:::::::::::::::::::::::::::::::::::	Morpeth.
N :		6	В н : : :	∞: нн : но: н : .		Mudgee.
					I I	The Murray.
1 1 1 1		4	: ω : : :	ωн ы		The Murray.  The Murrumbidgee.
			4	н і і і і і і і і і і і	45 38 716 2 41	The Namoi.
		6			: i ω : i : i : i : i : i : i : i : i :	The Namor.
		:	: : : : : : : : : : : : : : : : : : :	L i i i i i i i i i i i i i i i i i i i	::::::::::::::::::::::::::::::::::::::	
<u>4 ω:</u>		ω	<u> </u>	<u> </u>		Newcastle.
		-4-	<u> </u>	н і і и 4 і і ю і і і н	10: 18: 11: 63: 11: 11: 63: 11: 11: 11: 12: 12: 12: 12: 12: 12: 12	New England.
		<u> </u>	<u> </u>	<u>                                  </u>	н і і і і бі і і і і і і і і і і і і і і	Newtown.
<u>: ω : ν</u>		<del></del> _	<u> </u>	<u> </u>	iiiiiiiiiiiiiiiiiiiiiiiiiiiiiiiiiiiii	Northumberland.
: : : н	: : : : : : : : : : : : : : : : : : :	N_	::_N::::	: : : : : : : : : : : : : : : : : : :	11111111111111111111111111111111111111	Orange.
::::		:	: : N : : :	i i di i i i i i i i i i i i i i i i i		Paddington.
	: : or : : H : or	N_	: ы н : : :	,	ω : : : : : : : : : : : : : : : : : : :	Parramatta.
: N : :		ю	: N : : : :		:: 6:::: 8 4 8:: 7: 55 55 51:: 8:::: H:	Patrick's Plains.
		н —	: : : : : :	: : ω : : ν ν : : :	:: 3::::::::::::::::::::::::::::::::::	Queanbeyan
		N	H! H! H!	: 2 + 3 9 0 : 7 0 : 3 :	_ i hi i i i i i hi i i i k li i i i i i i i i i i i i i i	Redfern.
1 1 1 1		4	: ω: : : :	11111111111	:: H::::::::::::::::::::::::::::::::::	The Richmond.
		<del></del>	<u> </u>	4		Shoalhaven.
		:	11111	: H : : : : : : : : : : : : : : : : : :		St. Leonards.
ļ		<del>-</del>				East Sydney.
<u></u> 4 : ω		4	2 H	:: 2:::::::::::::::::::::::::::::::::::		
4 H		11	0,0;;;;	<u> </u>	на н	South Sydney.
25		0	нн ш 4 н	н н н н н н н н н н н н н н н н н н н	н ши	West Sydney.
	4:0::0::		<u> </u>	ы ы	· · · · · · · · · · · · · · · · · · ·	Tamworth.
		_, н	<u> </u>	н н і і д і і 4	7 1 2 2 2 2 4 4 9 1 2 8 2 2 2 4 4 4 4 4 4 4 4 4 4 4 4 4 4 4	Tenterfield.
<u> </u>		н_	<u> </u>		::: 12::::: 32 10::: ω:: ω:: ω:: ω:: ω:: ω:: ω:: ω:: ω::	Tumut.
		N		<u> </u>	36::::48775:::::::::::::::::::::::::::::::	Wellington.
		4	: : N : : :	ні воні і ні	111114111111111111111111111111111111111	Wentworth.
· <u>: : : : : : : : : : : : : : : : : : :</u>	<del></del>	<u>:</u>	<u> </u>	<u> </u>	1 1 2 1 1 1 1 4 6 1 1 1 2 1 2 1 3 1 1 1 7 1 1 1 1 1 1	Wollombi.
: : : :	: : : : : ω : ω	ယ	:: H::	i i i i i i i i i i i i i i i i i i i	:: 18::::: 13 6::: 2 4: 11 12::::::::::::::::::::::::::::::	Yass Plains.
1 1 1 1	: : ω : : ω : ω	4	i i e i i i	I m I f I I I I I m I m I	101 101 101 101 101 101 101 101 101 101	Young.
					11 14 509 4 509 5 1056	
72:54	478 10 9i 17 11 313 313	176	0 0 1 2 2 2 4 0 0 1 1 2 2 4	1140 36 38 38 14 40 70 70 70	41. : 7700 4 7 7 7 7 1 : 22 2 2 2 2 2 2 2 2 2 2 2 2 2 2 2 2	Total.

MANUFACTORIES,

No. 72 (continued).—RETURN of MANUFACTORIES, WORKS, &c.,

						N	··		(5	07000	nac	ω).	- 1		01	OT.	O.	17.1.	<u> </u>	J.F.A.	UT	<u></u> .	e»,	• •	O.B.	KS,	αc	··,
:						-								ld.												-	Monning	and Manning.
Manufactories, Works, &c														Central Cumberland.				ļ									1	nga T
Description.												•	eg	mbe		•											1 8	20
Description.			n.	ğ	St.	gan	.je		ood	٠	ury		ren	Cm	a			pe.	nes	ter.	Ė	١.	_	ai.	ap Pi-	yd:	.   :	Stri
	ury.	yle.	nai	gua	PE P	Bo	row	rke	idw	ıder	terk	coar	ដ្ឋ	trail	han	ei l	oes.	G]	II	1008	Įą.	ton	lell	dag	ned	∯   4	}   p	TIS.
	Albury.	Argyle.	Balmain.	Balranald	Bathurst.	The Bogan.	Boorowa.	Bourke.	Braidwood.	Camden.	Canterbury.	Carcoar.	The Clarence.	Gen	Durham.	Eden.	Forbes.	The Glebe.	Glen Innes	Gloucester.	Goulburn.	Grafton.	Grenfell.	Gundagai.	Gunnedah.	The Gwydir.	F	The Hastings
	<u></u>	<u> </u>	1	1			1		<u> </u>	1	 I	-	1	1	1		1	1	_	<u> </u>	<u>                                     </u>		<u>                                     </u>	_		1	1	
Miscellaneous Works and Manufactories, viz.:-			İ																			i						
Air-engines for working Machinery Account-book, &c., Manufactories	1	•••			•••	•••				6		•••			٠.,							• • • •		•••		··  ·	·	
Bag and Sack Manufactories	1							•••			•••					•••	•••		•••	•••					-		- 1	
Baking-powder Manufactories						•••									,		,		٠		1	•••					- 1	• • • •
Bark-cutting Machines Bark-pressing Machines	•••	I				•••			3	3	I			5		8				٠	1	2		[	.		·-  •	
Basket Manufactories				:::	:::							:						•••						•••		:  ::		
Bedding Manufactories	1			1												1		2	r		I	2			[		.   .	
Bone-charcoal Manufactories Boot Manufactories (employing not less	٠								•••				¦	Ţ	•••										-	··  ··	·	•••
Boot Manufactories (employing not less than six hands)	١				_						1		!								2	2			•			١
Brush Manufactories												•••									٠٨.					::  ::		
Cabinet Works (Steam) Chemical Works		•••	···		I	•••														;	1				٠:.		•	$\cdot \cdot  $
Clothing Manufactories		;;;		:::	3	•••		[:::			,	•••										• • • •				: :		ا:
Coach and Waggon Manufactories	3	1	2	1	3	2	2	3	2	2	2	2		1	2	2	2		3	3	3	4						ı
Comb Manufactories Crinoline Manufactories				[…]		•••				•••	•••																- !	
Dairy Implement Manufactories					:::		:::	:::																-:-	··· ·	··  ··	1 "	
Dry Docks and Floating Docks			3																							]	Ì	
Dye Establishments Engines for other purposes						•••				21	•••	•••					•••								.	٠٠	·-  ·-	
Fire-engines			3													•••		1		•••	2					:: ::		
Firework Manufactories																												
Gas Works			I.	···  	I	•••					I	• • •		• • • •	•••	•••		• • •	•••	•••	1	•••				··  ··	1	
Glass Manufactories			1							•••	•••							• • •		•••				•••				::]
Glass-silvering Works	•…				• • •					,															.			[
Hat Manufactories	•••		• • •	:::		• • •			•••	•••	•••	•••	•••		•••	•••		• • •						•••	-	··[ ··	1	{
Indian Condiment Manufactories																• • • •							:::	}	:	::  ::	ł	
Iron Bedstead Manufactories Kerosene Oil Manufactories																									.		1	
Kerosene Oil Manufactories   Ladder and Barrow Manufactories										1							•••						···;	•••	-			
Mast and Block Manufactories							ļ																		:		- 1	
Marble Works Mill-belt Manufactories		•••	ļ										ج		•••	'									.		.  ••	}
Organ-builders														ı				···		•••	•••	••••	•••	••••		: :	- 1	
Ornamental Plaster Manufactories													•••		.:.									•••	.			
Packing-case Manufactories Paper-box Manufactories		} ···	I	<u>}··· </u>		•••			•••	1	•••	•••	•••			•••	•••	•••	•••	• • • •			•••	•••	··· ·	··  ··	1	••
Paper Mills														2		•••												
Patent Slips Perambulator Manufactories			I	1 1		•••				;												1			.		.	••
Pianoforte Manufactories							•••				•••		:			•••	• • •	I	•••				•••	•••	[.		- 1	-
Picture-frame Makers				···																							- 1	
Printing Establishments (Steam) Ditto (Gas)				 	I	2			•…	'	•••		•••		•••	•••	•••	•••	•••		2		•••	•••	-	··  ··	- 1	- 1
Ditto (Hand)		:			3					: 3						•••				•	:::		•••				- 1	2
Portmanteau Manufactories Railway-carriage Works	•••						• • • •																	•••	.		- 1	}
Rice Mills				···	•••									I		•••	• • • •	1					•••	• • •	-	··  ··	- 1	
Rope Manufactories	Į.		ļ				ļ <sub>.</sub>	[;			2		<b></b>			•••									:	::  ::	1	
Saddle and Harness Manufactories Sail-makers	3		1		5	5		3	6	6	2	4	.1	2	3	6	6	:		5	6	4		- 4	-		1	4
Salt Works				[:::	:::	• • • • • • • • • • • • • • • • • • • •													ı	:	:::	:::				: :	1	
Scale-makers						•••	1									·									[:			
Ship and Boat Builders Shirt Manufactories			4		···	•••										3	•••	1	,	2		I			···[·	··  ··		9
Smelting Works (Iron)				J						Ι																	1	
$egin{array}{llll} { m Ditto} & & & & { m (Copper)} & \dots & \dots & \dots & \dots \\ { m Ditto} & & & & { m (Tin)} & \dots & \dots & \dots & \dots \\ \end{array}$	• • • •	•••		4				1			•••	6					•••		•••								ı .	$\cdot \cdot  $
Ditto (Antimony)		:::	:::	::				:::			, ;								I	•••					<u> </u>		··  •	
Soap-powder Manufactories	1							ļ			;									:::						::  ::	ı	
Steam Joinery Steam-vessels						I					I	•••		 6				2		<u>.</u>	2				••• •	··  ··		••
Steam-washing Machines							ļ				2			1				:::				:::		:::	:::	::  ::		- 1
Stone-crushing Machines Stone-dressing Works (Steam)				1		I	.2			1	I				2	1									[.		ı	
Stone-dressing Works (Steam) Surgical Instrument Manufactories						•••	<u> </u>				•••									•••					-			- 1
Turners in Wood and Ivory	į		ļ	[					2		•						:::		2			r			::: :		- 1	
Water Works Window-blind Manufactories				I			ļ			1				3		,			٠						.		•	
Wire Works						•••												2				• • • •	•••			.   .	1	
Workers in Hair Jewellery	1			[]			]							į											:		- 1	- 1
General Total	270	244	6-		_	201	-	_	770	800	760	111	600			445							-		-		-	
General Total	279	344	77	ויין	54	<b>-</b> 94	128	ر ا	170	005	100	147	1009	373	<sup>2</sup> 37	443	200	30	131	198	72	3°5	21	202	ŏ	7 2	9 4	+7
			_			_												_			, ,		_ 1					

WORKS, &c., &c.—continued.

in each Electoral District of the Colony, in the Year 1882—contin

794		The Hawkesbury.
38		The Hume.
383		The Hunter.
		The Upper Hunter.
		Illawarra.
353		Inverell.
		Kiama.
425		The Macleay.
5/311	:	East Macquarie.
10		West Macquarie.
93		East Maitland.
88	H:	West Maitland.
		Molong.
144		Monaro.
118	<u>                                      </u>	Morpeth.
469	H: H: ::::::::::::::::::::::::::::::::	Mudgee.
202		The Murray.
325		The Murrumbidgee.
4		The Namoi.
441		The Nepean.
4		Newcastle.
252		New England.
75		Newtown.
45.0	р::::н::::::::::::::::::::::::::::::::	Northumberland.
603	:::::::::::::::::::::::::::::::::::::	Orange.
38		Paddington.
<u> 9</u>		Parramatta.
355		Patrick's Plains.
192 176		Queanbeyan.  Redfern.
6 476		The Richmond.
6136		Shoalhaven.
42		St. Leonards
384		East Sydney.
4 133		South Sydney.
3422	H	West Sydney.
229	- H   H   H   D   D   D   D   D   D   D	Tamworth.
9154		Tenterfield.
- **		Tumut.
5 \$		Wellington.
736		Wentworth.
280		Wollombi.
- 0119		Yass Plains
9417		Young.
17353	1 1 2 1 2 2 2 2 2 2 2 2 2 2 2 2 2 2 2 2	Total.

### ${\bf MANUFACTORIES,\ WORKS,\ \&c.--} {\it continued.}$

No. 73.—RETURN showing the number of Manufactories, Works, &c., in the Colony, in the Year 1882, distinguishing those in the Electoral Districts comprising the Metropolitan Police District, from the other Electorates, together with the number of Hands of both Sexes employed.

Manufacturing	Metro (Se	politan P e foot-note	olice Dis	trict.	Co	ountry El	ectorates			General	l Total.	
Manufactories, Works, &c.—  Description.	No. of Manu-	No. of	Hands en	nployed.	No. of Manu-	No. of	Hands er	nployed.	No. of Manu-	Hai	nds emplo	yed.
	factories, &c.	Males.	Females	Total.	factories, &c.	Males.	Females	Total.	factories, &c.	Males.	Females	Total.
Connected with or dependent upon Agriculture, viz.:—				-	,			,				,
Agricultural Implement Manufactories	5 4  5 4 	6 526 13  107 14 	85 9  16 	6 611 22  123 14  	48 12 1  2 3 89 2	222 41 1  49 8 2,183 28	 10 	222 42 1  59 8 2,183 38	49 17 5  7 7 89 2	228 567 14  156 22 2,183 28 34	 86 9  26 	228 653 23  182 22 2,183 38 42
,	21	700	118	818	157	2,532	21	2,553	178	3,232	139	3,371
Working on Raw Materials the production of the Pastoral Interest, viz. :—												
Soap and Candle Manufactories Woollen Cloth Manufactories Tanneries, &c Fellmongers, &c Salting and Meat-preserving Estab-	12 1 22 7	111 170° 484 178	90 45	260 529 178	24 7 96 31	88 96 474 144	· 29  I	88 125 474 145	36 8 118 38	199 266 958 322	 119 45	385 1,003 3 <sup>2</sup> 3
lishments Boiling-down Establishments Wool-washing Establishments Glue Manufactories	31 11 3	29 96 230 25		29 96 230 25	4 9 59 · 4	292 · 52 734 12		292 52 734 12	14 40 70 7	321 148 964 37		321 148 964 37
	97	1,323	. 135	1,458	234	1,892	30	1,922	331	3,215	165	3,380
Manufacture of Food of which the Raw Material is not the produce of Agriculture, and of Articles of Drink, &c., viz.:—									-			
Distilleries Sugar Refineries	2 9 28 4	235 403 265 17	 33	 235 404 298 18	20  47 30	31  293 65 	 2 I	31  295 66 	20 2 50 58 4	31 235 696 330 .17	 3 34 1	31 <sup>2</sup> 235 699 364 18
Liqueurs, Cordial, Vinegar, Ink, and Blacking Manufactories	26	405	8	4x3	150	471	6	477	176	876	14	890
•	69	1,325	43	r,368	247	860	9	869	316	2,185	52	2,237
Building Materials and Plastic Manufactures, viz. :—					,	-	·					
Brickyards	151 5 8 9 3 42 	1,641 45 20 130 11 776 		1,641 45 20 130 111 776  3	3 <sup>2</sup> 7 5 83 8 8 8 271 14 6	1,464 39 259 41 22 2,167 49 18		1,465 39 259 41 22 2,167 49 18	478 10 91 17 11 313 14	3,105 84 279 171 33 2,943 49 21	  	3,106 84 279 171 33 2,943 49 21
	219	2,626		2,626	722	4,059	1	4,060	941	6,685	1	6,686
Machine Manufactories, Brass, Lead, and Iron Works, viz.:—												
Iron and Tin Works Iron, Brass, and Copper Foundries Machinists, Engineers, &c Type Foundry	57 42 46 1	726 776 1,237	  	726 776 1,237	20 12 26	93 141 167 		93 141 167 	77 54 72 1	819 - 917 1,404 2		819 917 1,404 2
	146	2,741		2,741	58	401		401	204	3,142		3,142

#### MANUFACTORIES, WORKS, &c.—continued.

No. 73 (continued).—RETURN of MANUFACTORIES, WORKS, &c., in the Colony—continued.

	Metro	olitan Pe	olice Dist	rict.	, c	ountry D	istricts.			General	Total.	
Manufactories, Works, &c.— Description.	No. of Manu-	No. of 1	Hands en	ployed.	No. of Manu-	No. of	Hands en	ployed.	No. of Manu-	Han	ds emplo	yed.
	factories, &c.	Males.	Females	Total.	factories, &c.	Males.	Females	Total.	factories, &c.	Males.	Females	Total.
				-		Ì						
Miscellaneous Works and Manufactories, viz.:—												
Air-engines for working Machinery Account-book, &c., Manufactories			83	 286	7	9	·	9	7	9	 83	. 286
Bag and Sack Manufactory	13	203		5		:::			13 .1	203		5
Baking-powder Manufactory Basket Manufactories				•••	1	11		11	I	11.		11 60
Basket Manufactories Bedding Manufactories	13	43	88	51 139	10	30	5	35	21 26	52 131	43	174
Bone-charcoal Manufactory Boot Manufactories (employing not			262		1	4 460		4	1 62	4 1,695		4
less than 6 hands).	31	1,235	202	1,497	31	400	79	539	02	1,095	341	2,036
Brush Manufactories Cabinet Works (Steam)	2	36		36					2	36		36
Chemical Works (Steam)	5 1	77		77 30	5	37	I	38	10 1	30		30
Clothing Manufactories	39	644	977	1,621	12	48	17	65	51	692	994	1,686
Coach and Waggon Manufactories Comb Manufactories	47 1	690	I	691	135	848		848	182	1,538	I	1,539
Dairy Implement Manufactories	. 1	15		15	2	3	<b></b>	3	3	18		18
Dry Docks and Floating Docks Dye Establishments	4 8	49	14	49 40	I I	1		I . I	5 9	50 27		· 50
Engines for other purposes	•••		'		21	26		26	21	26		26
Firework Manufactory Gas Works	4	3 349		349				 59	1 17	408		408
Glass-stainers	2	20		20					2	20		20
Glass Manufactories Glass-silvering Works	3	78 I		78 °					4 3	78		78 11
Hat Manufactories	15	53	23	76					15	53	23	76
Ice Manufactories Indian Condiment Manufactories	I	42 26		42	2	5		5	3	47 26		47
Iron Bedstead Manufactory	4 1	34	7	33		• •••			4	34	7	33 34
Kerosene Oil Manufactories Ladder and Barrow Manufactories	1 6	9 28		'9	1	14		14	2 6	23		23
Mast and Block Manufactories	4	21		28		•••			4	28	··· ,	28 21
Marble Works	8	81		81	r	2		2	9	83		83
Mill-belt Manufactories Organ-bùilders	3 2	15		15 5	I				3	. 6		15
Ornamental-plaster Manufactorics	6	59		59					· 3	59	`	59
Packing-case Manufactories Paper-box Manufactories	6	35	4	35 7	1			2	7 .	37	4	37
Paper Mills					2	62	26	88	2	62	26	88 88
Patent Slips Perambulator Manufactories	3 2	43	r	43 14	2	61		61	5 2	104		104
Pianoforte Manufactory	1	1		I					I	I		ī
Picture-frame Makers Printing Establishments (Steam)	9 15	963		963	4	21		21	13 28	1,175		40 1,175
Ditto (Gas)	14	379		379	5	46		46	19	-425		425
Ditto (Hand) Portmanteau Manufactories	2	3		3	7	37	I	38	7 2	37		38
Railway-carriage Works	3	328		328	4	230		230	7	558		558
Rope Manufactories Saddle and Harness Manufactories	6 38	34	,	34 324	193	672		673	6 231	34 995	2	34 997
Sail-makers	11	58	. 2	60	Ī		1		12	58	2	60
Salt Works Scale-makers	2	3		3	I			10	1 2	3		10
Ship and Boat Builders	25	293		293	45	229		229	70	522		522
Shirt Manufactories Smelting Works (Iron)	4	I	96	97	•	187		 187	4	187	96 	97 187
Ditto (Copper)				ļ	3 14	1,167		1,167	14	1,167	•••	1,167
Ditto (Tin) Ditto (Antimony)	I	40		40	I 2	42°		42 8	2 2	82		8 <sub>2</sub> 8
Soap-powder Manufactories	3	21	27	48	i		12	15	4	24	39	63
Steam Joinery Steam-washing Establishment	33 1	537	4	541	6 1	36 1		36 2	39 2	573	48	577
Stone-crushing Works	8	29	47	57	32	185		185	40	214		59 214
Stone-dressing Works (Steam) Surgical Instrument Manufactories	3 2	25.	<sub>1</sub>	25		,			3	25		25
Turners in Wood and Ivory	12	61	1	61	10	20		20	2 22 .	18		8 <sub>1</sub>
Window-blind Manufactories	7 2	50	7	57				•••	7 2	50	7	57 27
Wire Works Workers in Hair Jewellery		27		27	4	6			4	<sup>2</sup> 7		<sup>2</sup> 7
	456	7,292	1,604	l	610	4,805	143	4,948	. 1,066	12,097	I,747	13,844
General Total	1,008	16,007	1,900	17,907	2,078	14,549		14,753	3,036	30,556		32,660
		''	.,,,,,	'',,,,,,,	, , ,	1.043	-54	1-17/33	J,-J*	3,33	,- · · ·	3,,550
·												
NOTE The Metropolitan Po	<u> </u>	·		1	•	1	<del> </del>		,	1		J

Note.—The Metropolitan Police District includes the Electoral Districts of East Sydney, West Sydney, South Sydney Paddington, Redfern, the Glebe, Balmain, Newtown, Canterbury, and St. Leonards.

# MANUFACTORIES, WORKS, &c., &c.—continued.

No. 74.—DECENNIAL RETURN showing the Number of Manufactories, Works, &c., &c., in the Colony.

MANU	FACTOR	ies, v	VORKS	, &c.			1873.	1874.	1875.	1876.	1877.	1878.	1879.	1880.	1881.	1882
										]	,		}	[ .		
Connected with or	depend	lent u	ipon 1	Agricul	ture, vi	z. :										
Agricultural Imple			- -	•			28	1 4 5	61	48	48	4.7	4	50	62	
l'obacco	•••						27	45	26	21	20	41 18	45 16	50	14	49
ligar Inuff		• • •	•••	•••	•••	•••			2	2	4	4.	3	2	4	
1 ' (0)		•••		•••		•••	3	3	4	1 5	6	6	6	6		
Reaping and Thres	ning M	achin					770	785	876	993	1,223		1,535	1,595	1,715	1,987
Iay-cutting Machi Iay-making Mach		,	•••	•••	•••	•••	8	11	6	27	20	46	49	55	63	82
Hay-pressing Mach					·		290	373	289	306	401	428	398	492	43	62 62
Iorse-raking Mach		•••	,		•••			3/3	221	495	607	729	745	852	879	1,05
haff-cutters one-manure			•••		•••	•••	1,260	1,313	1,447	1,486	1,872	2,038	1,888	2,277	2,514	2,92
Vine-presses				•••	•••	• • • • • • • • • • • • • • • • • • • •	303	367	9 332	339	11 276	318	355	12 254	383	28
otton-gins		•••	•••	•,• •									••••	2	2	
ugar Iillet Broom (Stea	1	• • •	•••		•••	•••	\ 74 I	67	82	70	63	75	71	74	77	89
lowing Machines	,	•••				•••	226	345	547	582	651	828	803	933	912	1,182
orn-crushers orn-shellers		•••		•••			332	326	3 <sup>2</sup> 3	450	439	592	550	675	711	78
orn-snellers urnip-cutters		•••	•••	•••	•••	•••	2,143	2,592	2,437	2,531	2,797	3,543	3,188	3,428	3,221	3,50
aizena and Starch			•••		٠		Ι.	ı	r		I	3	2	2	33	\
		•••	•••			•••							,			
loughs (Steam) <sup>7</sup> innowing <b>M</b> achin				•••		•••	851	980	635	699	785	816	829	860		] T TO
am Manufactories				•••			4	3	10	7	703	11	12	11	914	1,122
il-cake Crushers	•••	•••	• · •	•••								I	I		10	1
Working on Raw	Mater	ials, 1	the pr	oductio	on of	the			•							
_	oral In	terest	, viz. :	_												
heese-presses oap and Candle		•••	•••	•••	•••	•••		•••••				17	*	*	143	140
oollen Cloth		•••	•••	•••		•••	30 7	31 8	32 8	32 8	33 8	32 9	33	36 8	36 7	36
nneries, &c.		•••	•••	•••			139	114	121	118	110	105	. 9 98	107	121	118
ellmongers, &c. lting and Meat-p	 regervin	 G Flat	 Fahlich		• • •	•••	35	35	35	41	55	43	48	51	55	38
oiling-down Estab	lishmer	ig .Esi its	·		•••	•••	23 39	33	20 35	17 29	19 36	. 19	19	17	14	1.4
ool-washing Esta	blishme	nts				•••	36	33	53	47	71	34 72	33 60	47 60	43 60	70
ool-washing Mac ool-pressing Mac	bines (S	team	) `		•••	•••	13	10	11	16	II	20	14	20	17	27
·lue Manufactories	١					•••	18	24	24 I	21 3	27 4	30 4	29	23	43 5	48
heep-washing Mac	hines	•••	•••	•••	•••	`	52	68	55	50 50	41 41	47	4 38	4 29	22	17
Isnufacture of Fo the produce of A &c., viz.:—	od of w Agricult	vhich ure, s	the R ind of	aw Ma Article	terial i	s not Prink,	,				-			-		
Distilleries (or Still Lectifying and Com	s) and S	Sugar		eries	•••	•••	52	55	49	46	35	46	†5	†4	4	. 22
reweries			•••	•••	•••	•••	3I	: 31		I 24	 38					. I
onfectionery Man	ufactori	es_					35	42	32 47	34 55	49	43 49`	45 56	45 61	50 58	56 58
offee, Chocolate, a inger-beer, Aerate	nd Spic	e Wo	rks	 Condi	 Vin		7	7	6	5	6	5	· 6	3	.3	4
Ink, and Blackin	ig Man	ufacto	ories			egar,	93	99	113	126	137	146	155	143	174	176
uilding Materials	and Pla	stic I	Manufa	ctures	, , viz. :-											
rick-yards				•••			<sup>2</sup> 57	282	323	320	336	383	375	390	412	478
		•••	•••	•••			4	8	8	9	12	12	12	10	. 9	10
otteries, &c.	· · · · · · ·	· · ·	•••		•••		105	104	106	121	100	123	87	98	98	91
le Works			• • • •	•	•••		17 8	13 1,1	13 8	11 14	14	13 - 15	15 11	15 8	13 12	17
w-mills, &c.		′	•:•	•••	•••		126	152	196	209	215	228	232	243	280	334
,				1 -	on Wa	nka		,			,					
	ories, E	Brass,	Lead,	and Ir	OII W	, carr									- 1	
Machine Manufact	viz	:	Lead,	and Ir	OII VV			_					_			
Machine Manufact ron and Tin Work ron, Brass, and Co	viz oper Fo	. :—  undr		and Ir			40 43	39 41	49 45	48 45	55	57	56 60	б1 75	.88	77
Machine Manufact ron and Tin Work ron, Brass, and Co Iachinists, Enginee	viz oper Fo	···- undr					40 43 56	39 41 76	49 45 62	48 45 55	55 54 44	57 59 48	56 69 41	61 75 48	88 55 58	77 54 72

<sup>\*</sup> No return for this year.

<sup>†</sup> Two Distilleries and Refineries.

### MANUFACTORIES, WORKS, &c., &c.—continued.

No. 74 (continued).—DECENNIAL RETURN of Manufactories, Works, &c., &c.—continued.

MANUFACTORIES, WORK	S, &c.–	-continu	ıed.		1873.	1874.	1875.	1876.	1877.	1878.	1879.	1880.	1881.	1882.
Miscellaneous Works and M	[anufa	ctories,	viz. :			<u> </u>		<u> </u>				}	]	<u> </u>
Air-engine for Working Machin	· ANT				I								ı	_
Account Book, &c	iery				11	12	9	12	13	12	13	13	16	7
·												1	_	1
Bag and Sack Baking-powder Manufactory		•••		• • • •			•••••		•••••	I	•••••	I	I	I
Bark-cutting Machines	•••				74	67	57	61	65	62	48	52	69	45
Bark-pressing Machines		•••		•••	. 8	4	9	6	6	7	8	. I	2	
Basket Manufactories Bone-charcoal Manufactories					I	3	9	7	12	9 2	8 2	10	12 1	2I I
Bedding Manufactories					2	3	14	19	20.	29	21	26	25.	26
Blue Manufactories Boot Manufactories	· •••	•••	•••	•••			81	87		*7I	*7I	*75		62
Boot Manufactories Brush Manufactories				• • • • • • • • • • • • • • • • • • • •	53	50 I	. 2	2	104	3	3	75	71	2
														•
Cabinet Works (Steam) Chemical Works		••••		•••	I	I	2 I	·I	. 3	6 2	6	5	7	10
Clothing Manufactories					19	17	32	39	42	53	50	48	53	51
Coach and Waggon Manufactor	ies	•••	•••	• • •	103	99	123	144	140	135	151	166	173	182
Comb Manufactory Crinoline		•••		•••	I	I	I 2	I 2	Ì	I	II	2	I	1
	•••	•••	•••											
Dairy Implement Dry Docks and Floating Docks	•••	•••	•••	2000			ı	I.	ı ´ı	2	2	. 5	3	3
Dye			···	***	3 8	. 3	3 7	3 5	3 5	3 6	4 5	4 6	5 10	5 9
•			•••		_	Ĭ	. '	١	,		٦	-		-
Engines for other purposes	•••	14,1	•••		•••••		•••••		•••••	i	·	••••••		21
Firework Manufactory Fire-engines	·	•••		•••	1 24	1 22	33	33	.38	1 35	39	· 48	49	58
Gas Works					. 9	10	11	10	11	11	10	12	15	17
Glass-silvering	•••	•••					1	. 1	1	I	1	1	2	2
$Glass \dots \dots \dots \dots$ $Glass-stainers \dots \dots$	•••	•••	•••	•••	2	3	4 2	4	3 10	3	3 5	2	2 2	4
Hat				·	13	12	13	9 12	13	5 12	14	7	13	3 15
Ice	•••		• • •	••-	4	4	7	6	4	4	6	3 6	4	· 3
Indian Condiment Iron Bedstead	•••	•••		•••			2	2	2 I	3	3	· 6	5 2	4
Kerosene Oil	•••	· ···			2	2	2	2	2	2	2	2	2	2
Ladder and Barrow		•••	• • •	•••			1	3	3	• 3	3	4	6	6
Mast and Block Manufactories Metallic Paint Manufactory	·		•••	•••	2 I	2 I	2 I	4	3	3	4	4	5	4
Marble Works			•••		2	2	3	4	5	6	6	8	9	9
Mill-belt	• • •	•••	•••	•••	I		2 2		5	7	6	6	4	3
Organ-builders Ornamental Plaster				• • • •			2 I	- 2 I	2	2 4	3	.3 4	2	3 6
Packing-case Manufactories			•••		4	3	2	6	5	3	,6	4 6	5 6	7
Paper-box Manufactory Perambulator	•••	•••	•••	•••	I	I	I	I	3	1	· I 2	2	3 2	. I 2
Paper Mills					1	I	2	2	2	3	2	2	2	2
Picture-frame	• • • •	•••	•••		.,		5	6	9	12	13	14	12	13
Patent Slips Pianoforte Manufactories		•••	· ···	•••	6	6	5	6 1	6 i	6	6	6 1	ţ 6	5
Portmanteau		•••					I	1	I	1	1	3	3	2
Printing Establishment (Steam) Do. (Gas)		• •••	•••	•••		14	18	17	18	19	24 12	24 10	29 16	28
Do. (Gas) Do. (Hand)	•••	•••	•••	•••	•••••			4						19 7
Rice Mills	•••	•••		•••	I		I	r			,			3
Rope Railway-carriage Works	•••	•••		• • • •	6 3	. 3	6	6	6 10	5 7	. 6	6	6 5	6
Saddle and Harness Manufactor	ries				<b>†</b> I	†2	123	148	. 171	207	185	218	229	231
Sail-makers Salt Works	•••		•••	•••			3	. 4	10	11	II	11	11	12
Salt Works Scale-makers	·	•••		•••	I		2	. 2 . 3.	3	3	1 2	2	3	I 2
Ship and Boat Builders	,				103	103	104	99	106	100	93	81	67	70
Shirt Manufactories Smelting Works—Iron, Copper	Tin 4	٠ الاحد	•••	•••	6 22	6 25	11	14	13	I2	10 21	9. 16	7	4 21
Soap-powder Manufactories	, 1111,			• • • •	22 I	<sup>25</sup>	30	31	3	25 •2	I	2	14 2	4
Steam Joinery	•••		•••	•••	2	4	-69	9	11	12	12	27	30	39
Steam-vessels Steam-washing Machines					119	131	162 4	<sup>1</sup> 75	175	204 2	211	<sup>2</sup> 33	280	. 361 2
Stone-crushing Machines					4	• 4	5	9	I	2	2	3	16	40
Stone-dressing Works (Steam) Surgical Instrument Manufacto	 r <del>v</del>	•••	•••	•••	3	2 I	2 I	4	3 1	2 T	2 I	2 I	1 · 2	3
Turners in Wood and Ivory	гу 			•••	,.		ı	5	13	18	20	i8	23	22
Water Works			•••		9	· 6	5 8	7	6	. 7	<b>9</b>	11	12	10
Window-blind Wire Works	•••			•••	3.	I	2 2	3 2	4 3	. 5	6 2	7 4	7 2	7
Workers in Hair Jewellery	•••	•••					I	. 2	5	3	3	.3	2	4
General	Total			•••	8,268	9,241	9,727	10,623	11,911	13,892	13,238	14,474	15,334	17,353
·		•				1.					1			

<sup>\*</sup> This number is confined to those establishments employing not less than six hands.

<sup>†</sup> Metropolitan District only—no returns from other districts.'

### WOOLLENS MANUFACTURED.

No. 75.—DECENNIAL RETURN of Woollens Manufactured in the Colony.

Year.	No. of Establishments.	Cloth and Tweed.	Year.	No. of Establishments.	Cloth and Tweed.
	,	Yards.			Yards.
1873	7	321,070	1878	. 9	* 330,037
1874	8	458,880	1879	9	* 265,400
1875	8	354,700	1880	8	* 203,100
1876	8	395,704	1881	. †7	*208,000
1877	8	* 271,452	1882	. 8	*169,225
		1	·		

<sup>\*</sup> No return from one Manufactory in Sydney District. †

#### SOAP AND CANDLES MANUFACTURED.

No. 76.—DECENNIAL RETURN of SOAP and CANDLES Manufactured in the Colony.

	- Number	Soap.	Candles.		Number	Soap.	Candles.
Year.	of Establishments.	Quantity.	Quantity.	Year.	of Establishments.	Quantity.	Quantity.
		cwt.	cwt. ~		,	ewt.	ewt.
1873	30	95,300	17,440	1878	321	77,655	35,282 <del>3</del>
1874	31	. 82,270	11,724	1879	33	64,524	10,703
1875	32	83,243	11,828	1880	36	144,118	8,2484
1876	.*32	80,895	13,811	1881	36	106,962	10,409
1877	33	92,958	36,909	1882	36	112,513	27,377
		-	•		1		-

<sup>\*</sup> Two not working.

### TOBACCO MANUFACTURED.

No. 77.—DECENNIAL RETURN of Tobacco Manufactured in the Colony.

Year.	Number of Establishments.	Quantity.	Year.	Number of Establishments.	Quantity.
		cwt.			ewt.
1873	27	11,540}	1878	†18	17,325 <sup>1</sup> / <sub>4</sub>
1874	23	14,9803	1879	16	24,654
1875	26	14,0021	. 1880	14	18,357 <sup>3</sup>
1876	21	13,740}	1881	14	17,629
1877	#20	19,180}	1882	17	22,8141
				_	

<sup>\*</sup> Two not working

<sup>†</sup> Two not working

<sup>†</sup> Three not working.

#### SUGAR MANUFACTORIES.

No. 78.—DECENNIAL RETURN showing the Number of Sugar Manufactories in the Colony, and the Quantity of Sugar and Molasses produced.

			r., ,				Number	of Mills.		Quantity of Sugar manufactured.	Quantity of Molasses manufactured.
			-		Ì	Worked	l by Steam.	Worked	l by Cattle.		
				•	-	No.	Horse-power.	No.	Horse-power.	ewt.	gallons
1873	•••			••••		a 30	330	<sup>b</sup> 44	-109	n14,400½	<sup>n</sup> 42,235
1874						°23	316	<sup>d</sup> 44	134	137,104	423,564
1875						e 25	349	<sup>r</sup> 57	150	96,910	118,170 and 2,000 tons.
1876	•••					<b>526</b>	302	<sup>h</sup> 44	. 136	° 93,960	55,560 ,, 1,362 ,,
1877	• ,,,	•••		••:		. 29	503	<sup>j</sup> 34	108	150,744	78,823 ,, 1,667 ,,
1878				•		<sup>k</sup> 40	627	<sup>1</sup> 35	119	163,203	532,825 gallons.
1879		,				44	637	<sup>m</sup> 27	85	<sup>p</sup> 153,833	440,506 ,,
1880	•••	•••	•••		}	50	91,601	r <sub>24</sub>	76	146,003	269,092 ,,
1881	``					s 60	91,432	17	63	159,048	354,402 ,,
1882	.,.		.i.			70	978	. 16	49	210,568½	623,247
	· · · · · · · · · · · · · · · · · · ·	<i>पु</i>						•	-	,	

\* Eight not worked. 

\* Seven not worked. 

\* Seven not worked. 

\* Six not worked. 

\* Six not worked. 

\* Six not worked. 

\* Fight not worked. 

\* Four not worked. 

\* Four not worked. 

\* Four not worked. 

\* Four not worked. 

\* Four not worked. 

\* Four not worked. 

\* Four not worked. 

\* Twelve not worked. 

\* Twelve not worked. 

\* Twelve not worked. 

\* Company. 

\* Eight not worked. 

\* Four not worked. 

\* Four not worked. 

\* Four not worked. 

\* Twelve not worked. 

\* Eight not worked. 

\* Twelve not worked. 

\* Twelve not worked. 

\* Twelve not worked. 

\* Six not worked. 

\* Four not worked. 

\* Four not worked. 

\* Twelve not worked. 

\* Twelve not worked. 

\* Twelve not worked. 

\* Twelve not worked. 

\* A Horse-power of the boilers given in three of the largest mills. 

\* One not working. 

\* One not working.

#### REFINED SUGAR.

No. 79.—DECENNIAL RETURN of REFINED SUGAR manufactured in the Colony.

Year.	No. of Establishments.	Quantity.	Year.	No. of Establishments.	Quantity.
		cwi.			cwt.
1873	3	180,369	1878	'. <b>2</b>	324,480
1874	. 6	315,995	1879	*2	.388,480
1875	2	225,178	1880	2	414,400
1876	2	284,544	1881	3	514,400
1877	2	259,650	1882	2	508,500

<sup>\*</sup> Erroneously stated as 3 in last year's return.

### TALLOW AND LARD.

No. 80.—DECENNIAL RETURN of the quantity of Tallow and Lard produced in the Colony.

Year.	Number of Boiling-down Establishments.	Sheep slaughtered.	Horned Cattle slaughtered.	Tallow produced.	Pigs slaughtered.	Lard produced.
					, ,	
		No.	No.	cwt.	No.	lbs.
1873	39	83,302	10,357	66,600	593	4,144
1874	33	24,995	7,744	73,817	265	4,739
1875	35	29,660 .		49,900	,	1,311
1876	29	25,876	4,611	43,810	. 175	6,989
- 1877	36	24,000	7,793	61,294	213	. 11,260
1878	34	**********		51,570½		5,005
1879	. 33	499	97	60,0763		1,794
1880	64*	204,335	16,107	145,3923	712	900
1881	47	183,549	6,820	136,044	50	•••••
1882	39	168,920	21,574	1.99,3143	1,655	9,000

Note.—A large quantity of the Tallow produced is from the refuse of butchers' shops in the Metropolitan District.

\*Includes Salting and Meat-preserving establishments.

### COLONIAL DISTILLED SPIRITS.

No. 81.—DECENNIAL RETURN of COLONIAL DISTILLED SPIRITS.

	. Y	ear.						Ma	aterials.						Spirits (Rum).
		1.			b							cwt.	qrs.	lbs.	Proof gallons.
1873. <sub>(</sub>	•••				Molasses				•••	,		10,543	ı	18	54,629
1874				<b></b>	Molasses	•••	•••	••• •			•••	23,080	3	27.	85,346
1875	•••	•••	•••	•••	Molasses					•••	••••	30,072	2	14	151,913
1876		•••			Molasses		•••		·			43,082	ı ı	0	218,308
1877	•••	•••		•••	Molasses		••					26,531	0	•	150,737
1878	•••		•••	•••	Molasses							20,576	· 5 o	0	124,156
1879	•••	•••			Molasses	•••					::-	32,592	. 0	0	128,285
1880	***	•••	••••		Molasses			•••	•••	•••	`	20,882	: 0	•	110,063
1881	•••		•••		Molasses	•••		•••		•••		14,399	0	0	74,377
1882	•••	•••	•••		Molasses	•••			•••	•••	•••	25,035	0	0	118,066
						·									• .

# PART V.

# MONETARY AND FINANCIAL.

# CONTENTS.

Number .		· i
of Return.		Page.
	· · · · · · · · · · · · · · · · · · ·	
82	Taxes, Duties, &c	196
83	Fees, &c	217
84	Accounts, Weights, and Measures	232
85	Course of Exchange	232
. 86	Rates of Interest allowed to Depositors by the Banks	233
87	Coin and Bullion in the Mint, Banks, &c	233
88	(December Return)	234
89	Coins in Circulation	234
90	Estimate of the amount of Coin in New South Wales at the close of 1889	234
91	Naw Silver and Bronze Coin issued from Sydney Branch Royal Mint	235
92	Worm Silver Coin withdrawn from circulation (Decembed Roturn)	235
93	Panan Curronar in Circulation	235
94	Banks—Average Assets and Liabilities, &c., &c., for each Quarter of the Year	236
95	New South Wales Savings Bank—Deposits, Investments, Rates of Interest, &c.	238
96	Decennial Return, showing number of Depositors;	
· ·	Amount of Deposits, &c., &c	239
97	New South Wales Savings Bank—Decennial Return, showing increase and decrease of	
	Deposits, &c., &c	239
. 98	Government Savings Banks—Number of Accounts Opened and Closed; Amount of Deposits, &c., &c.	239
99	Mint—Gold received and issued, from 14 May, 1855, to 31 December, 1882; also,	200
]. ""	the Countries in which the Gold was produced	<b>242</b>
100	Railways and Tramways—Earnings and Expenditure	243
101	" " " " (Decennial Return)	244
102	Electric Telegraphs—Number and Value of Telegrams sent from each Station	245
103	Revenue received; Number and Value of Foreign and Inter-	
	colonial Telegrams transmitted and issued, &c., &c	247
104	" Number of Stations and Telegrams; Receipts; Miles of Wire and	247
105	Cost of Construction—(Decennial Return)	248
106	Post Offices—Letters, &c.—(Decennial Return)	249
107	Money Orders—Issued and paid at the several Offices in the Colony	. 210
107	of Orders issued in the Colony and places at which they were	
	made payable; also the Number and Amount of Orders paid in	•
]	the Colony, and the places at which they were originally issued	251
108	" Decennial Return	251
109	Immigration—Moneys paid on account of—(Decennial Return)	252
110	Military Expenditure	252
111	Local Revenues—Municipality—Sydney	253
112	"—Boroughs and Municipal Districts	254
113	" —Roads Trusts	256
		4

### TAXES, DUTIES, &c.

No. 82.—SCHEDULE of Taxes, Duties, Fees, and all other sources of Revenue, specified under the respective Laws or Authorities under which they are derived.

Act of Council under which levied.	SPECIFICATION OF TAXES, DUTIES, &c.	Authority under which originally established.	At what Period.
	COLONIAL SPIRITS.	,	
	LICENSED DISTILLERIES.		
	s. d.		٠,
	Upon spirits made or distilled within the Colony, from sugar which shall have paid Customs	1	
43 Vict., No. 17	duties the gal. 11 5	Act of Parliament 59 Geo.III, c.114	
,,,,,,,,,,,,,,,,,,,,,,,,,,,,,,,,,,,,,,,	wholly or in any proportion exceeding 10 per cent. of the whole from materials which are not subject	19 Vict., No. 15.	14 Sept., 1855.
<u>,</u> (	to any duty of Customs do. 12 0	j .	
Act of the Par-	BONDED DISTILLERIES AND SUGAR-HOUSES.		
liament of New			
South Wales, 26 Vict., No. 18.	All spirits, sugar and treacle, produced under this Act, subject to same rules and liable to the same duties as if imported.	} 26 Vict., No. 18	20 Dec., 1862.
(Assented to, 20 Dec., 1862)			
	COLONIAL BRANDY.		
Act of the Par-)	Brandy distilled by the owners of vineyards, from grapes the produce	,	
liament of New South Wales, 30 Vict., No. 15, 6 Dec., 1866	of such vineyards, and deposited in any bonded warehouse, liable to the same duty as brandy imported into the Colony; and the same may be sold and delivered out of bond, either for export or home consumption, in the same manner as brandy imported.	30 Vict., No. 15	6 Dec., 1866
, ,			7
	CUSTOMS.	,	
• .	IMPORT DUTIES.		
ſ	s. d.   Bacon per lb.   0 2	· 1	
	Bags and Sacks per dozen 1 0 Do. Gunny do. 0 6	-	
	Beer, Ale, Porter, Spruce or other Beer—in wood or per gallon 0 6		
•	Beer, Ale, Porter, Spiuce or other Beer-in bottle do. 0 9		
	Biscuits		
ļ.,	Candles           do.       0       1         Cement            per barrel       2       0		
į.	Cheese		<u>'</u>
	Chocolate           do.         0         3           Cigars               5         0		
i	Cocoa do. 0 3		
	Coffee           do.       0       3         Comfits            do.       0       1	1	
. []	Confectionery             do.         0         1           Cordage             per ton         40         0		
Į į	Corn Flour per lb. 0 1 Dates do. 0 1		
Act of the Par-	Doors each 1 0	Act of Parliament	
liament of New South Wales,	Fish—Dried, Preserved, or Salt per lb. 0 1 Fruits—Bottled, quarts per dozen 2 0	19 Vict., No. 14	14 Sept., 1855
34 Vic., No. 21	Do. do. pints and smaller quantities do. 1 0 Do. Dried per lb. 0 2	21 Vict., No. 1 25 Vict., No. 10	30 Dec., 1861
•	Ginger do. 0 1 Hams do. 0 2	29 Vict., No. 3	20 June, 1865
	Hops do. 0 3 Iron—Galvanized, in bars, bundles, or sheets, or	,	
·	corrugated per ton 40 0		
	Iron Wire per ton   20 0	1 1	
-	Jams           per lb.       0 1         Jellies          do.       0 1		
.	Maizena           do.       0       1         Malt            per bushel       0       6		
·	Mustard per lb. 0 1 Nails		
	Nuts of all kinds (except Cocoa nuts) per lb. 0 1 Oilman's Stores—Sauces and Pickles—quarts per dozen 1 0		
Ì	Do. do. pints and smaller quantities do. 0 6		
	Oils, except Animal, Black, Cocoa nut, and Sperm. per gallon Opium (including all goods wares and merchandise		ì
	mixed or saturated with opium or with any pre- paration or solution thereof or steeped therein) per lb. 10 0		•
. 1	Paints per ton 40 0 Paper—Writing and Fancy per lb. 1 0	11	
ļ	Do. Brown and Wrapping per cwt. 3 4		
	Pepper per lb. 0 2	J.	

Act of Council under which levied.	SPECIFICATION OF TAXES, DUTIES, &ccontinued.	Authority under which originally established.	At what period.
	${\tt CUSTOMS} continued.$		
	TATAONIA DYIMING		
	IMPORT DUTIES—continued.		
37 Vic. No. 5	Powder—Blasting		,
	Sarsaparilla—If containing not more than twenty-five per centum of proof Spirits per liquid gallon Sashes per centum of proof Spirits per liquid gallon Shot per cwt. Shot per cwt. Shot per cwt. Shot per cwt. Soda Crystals per ton Spices per ton Spices per lb. Spirits—On all kinds of Spirits imported into the Colony the strength of which can be ascertained by Sykes' Hydrometer the proof gallon Spirits—On all Spirits and spirituous compounds imported into the Colony the strength of which cannot be ascertained by Sykes' Hydrometer the liquid gall.	Act of Parliament >59 Geo. III, c.114 19 Vict., No. 14	12 July, 1819.
Act of the Par- liament of New South Wales, 34 Vic., No. 21	Spirits—Methylated	21 Viet., No. 1 25 Viet., No. 10 29 Viet., No. 3	20 Nov., 1857.
	Varnish		
	EXEMPTIONS.	, ,	
19 Vict., No. 14 (14 Sept., 1855). 7 Vict., No. 28	All goods imported for the supply of Her Majesty's Service exempte from all duties and imposts of every description whatsoever.  All Wine imported into the Colony of New South Wales, or taken ou of bond, for the use of Military or Naval Officers serving on full pain the said Colony or the adjoining seas, is exempted from duty.	t	•
,			
Act of the Parlia- ment of N.S.W.,	WINE, CIDER, AND PERRY.  Produced from fruit grown in the Colony, license fee £1 0 0  Every license, whensoever granted, shall have effect on and from the	ie	
26 Vic., No.16. (Assented to, 20 Dec., 1862) Amended by Act	day of the date thereof until 1st July then next, and may be renewed as of that day in each year, on payment of aforesaid fee.	26 Vict., No. 16.	. 20 Dec., 1862.
40 Vic. No. 7. (9 Aug., 1876)	Townshin: or if elsewhere of the annual value of £15.	<del>}</del>  -	

Act of Council under which levied.	SPECIFICATION OF TAXES, DUTIES, &c.—continued.	•	Authority under which originally established.	At what Period
	STAMP DUTIES.			•
	Schedule I.			
	Containing the Duties on Deeds or other Instruments relating to transactions between living persons.			·
	Agreement not under seal  Bank Note.—An annual composition to be paid by Banking Companies in lieu of duties on promissory-notes payable on demand issued by them— For every £100, and also for the fractional part of £100 of the average annual amount of such notes in circula-			
	tion as certified under 4 Vic. No. 13	0.		
	For every £50, and also for any fractional part of £50 0 0 Bill of Lading—			
	For every bill of lading or copy thereof 0 0  Conveyance or Transfer on sale of any share or shares in	Ģ		
	the stock and funds of any Corporation Company or Society whatever in New South Wales— For every £10, and also for any fractional part of £10 of the consideration money therein expressed 0 0	6		
	Conveyance or Transfer on sale of any property (except such stock and funds as aforesaid)—  Where the amount or value of the consideration for the sale does not exceed £50 0 5.  Exceeds £50 and does not exceed £100 0 10  For every £100, and also for any fractional part of £100 of such amount or value	0		
	Conveyance of any other kind not before charged 1 Draft—payable on demand 0 0 Deed of any kind whatever not otherwise charged in this Schedule	0 1		
-	(1) For any definite term, or for an indefinite term of any lands, tenements, or hereditable subjects— Where the consideration or any part of the consideration moving either to the lessor or to any other person shall consist of any money, stock, or security—			
4 Vict., No. 3	In respect of such consideration    The same can be a convey on a sale to same consistency of the consistenc	ance r the	44 Vict., No. 3	25 June, 1880
	Where the consideration or any part of the consideration shall be any rent—  In respect of such consideration—  For every sum not exceeding £50 per annum 0 2  And for every £50 or fractional part of £50 per annum 0 2  (2) Of any other kind whatsoever	duty		•
	Memorandum of Transfer under the Act 26 Victoria No. 9 as for a consideration of the sum	e sale for - a the on of		
	Policy for or against loss by fire—  For every £100 and also for every fractional part of £100 insured for any term or period exceeding six calendar months	3		e de
-	Policy for any voyage or period— For every £!00 and also for any fractional part of £100 so insured	3		
	Policy not otherwise specified— For every £100 and for every fractional part of £100 insured			
	Transfer of any run or station held under lease or promise of lease from the Crown or of any interest therein where the declared value of the said run or station or interest or the value thereof assessed as in this Act provided shall not exceed £100 0 10	0		·
Ĺ	every £100 and any fractional part of £100 0 10	0 -	)	<i>:</i> ·

	- <del>(1.11)                                  </del>		47 2478
Act of Council under which levied.	SPECIFICATION OF TAXES, DUTIES, &ccontinued.	Authority under which originally established.	At what Period.
,	,		
	OM LAKIS TOTTOTIC		
,	STAMP DUTIES—continued.		
·	Exemptions.		•
	DAUMI HOND.		
	Any agreement or memorandum for the hire of any labourer, artificer, manufacturer, or menial servant.	h .	
	Any agreement or memorandum made for or relating to the sale of		
	any goods, wares, or merchandise.  Any agreement or memorandum made between a master and any	\ · · · ·	:
	mariner of any ship or vessel for wages, on any voyage coastwise form port to port, in the Colony of New South Wales.		
	Any Debenture or Treasury Bill issued by the Government of New South Wales.		
	Any draft or order for the payment of money issued by any duly authorized officer of the Government on account of the Public		
[.	Service.	1!	
	Any draft or order for the payment of money, commonly called an advance note, issued by a master of a ship or vessel in favour of	1	
1	a seaman.  Any instrument relating to the service of an apprentice, clerk, or	[] ·	
	servant. Any Customs bond.		
1	Any Administration bond.		
	Any bail bond. Any bond to the Crown for the safe custody of an insane person.		
	Any bond on appointment of a special bailiff.  Any mortgage of real property, or mortgage given by way of bill of		
	sale, or otherwise of live stock, goods, chattels, or effects, or personal estate generally, and any transfer, assignment, release,	1 1	
	re-conveyance or discharge thereof, and every receipt indorsed on		
	either or any of said documents for the consideration thereof.  Any preferable lien under the Act 11 Victoria No. 4.		
l i	Any lien on crops under the Act 26 Victoria No. 10. Any policy of insurance on life or on any public hospital or charitable		
	institution.  Any policy of insurance on the tools or implements of work or labour	,	·
	used by any working mechanic artificer handicraftsman or labourer by a separate policy in a distinct sum.		
. !	Any policy whereby any Insurance Company or underwriter or association of underwriters may effect an insurance or transaction		
	the original policy representing which may have already contri-	-l I	
44 Vict., No. 3	buted to the stamp duty imposed on policies Provided that the fact of such policy being a re-insurance policy shall be expressed	44 Vict., No. 3	25 June, 1880.
. ]	on the face thereof.  Any receipt given for or upon the payment of money to or for the		
	use of Her Majesty.  Any acknowledgment by any banker of the receipt of any bill of	e	
ĺ	exchange or promissory note for the purpose of being presented for accentance or payment.	1 .	.
	Any acknowledgment by any person on receipt of money for the purchase of stock or shares in any Banking or Public Company.	-	
	Any acknowledgment or receipt given by any labourer, artificer, or		
	workman, for or on account of wages received by him.  Any receipt written upon, or given for a bill of exchange or promis-	.	[
1	sory-note duly stamped.  Any receipt indersed or otherwise written upon, or contained in any	,	- 1
	instrument liable to stamp duty, and duly stamped, acknowledging the receipt of the consideration money therein expressed.	5	<b> </b>
	Any receipt given by depositors on receiving deposits from any Savings Bank.	4 -	
	Any acknowledgment given for money deposited in any Bank to be accounted for. Provided that this exemption shall not extend to		
	acknowledgments for any sum carried to the credit of any deposi- tor or shareholder in any Bank on any division of profits made	-  1.	
	by such Bank, or for or in respect of any dividend from any	7   1	
"	Joint Stock or other Company, on the same being deposited by any person to the credit of any other person in any Bank, or for	r  ]	
	or in respect of any sum paid to the credit of any person in any Bank for rent or interest by any other person, or for or in respect	t	
j	of any sum deposited, which would be liable to duty if paid directly by any person to any other person.	7	
	Any receipt given in anticipation of a Bill of Lading, and not to be	11	-
	Any instrument of appointment relating to any property in favour of persons specially named or described as the objects of a power of	f   f	
	appointment created by a previous settlement, duly stamped in	1	
]	respect of the same property, or by will, where probate duty has been paid in respect of the same property as personal estate.	<b>H</b> 1	
[ · ]	Any instrument for the sale, transfer, or other disposition of any ship or vessel, or any part, interest, share, or property of or in any ship		
'	or vessel.	ł.	
1			

Act of Council under which levied.	SPECIFICATION OF TAXES, DUTIE , &c continued.	Authority. under which originally established.	At what Period.
	STAMP DUTIES—continued.		
	EXEMPTIONS—continued.		
	And any copy of rules or power, warrant, or letter of attorney granted by any trustee of any Friendly Society within the meaning of Part III of the "Friendly Societies Act of 1873," for the transfer of any share in the Colonial Funds or Debentures, standing in the name of such trustee, or any order or receipt for money contributed to or received from the funds of any such Society, by any person liable or entitled to pay or receive the same by virtue of the rules thereof, or any bond to be given to, or on account of any such Society, or by the treasurer or any officer thereof, or		
44 Vict., No. 3	any draft or order, or any form of policy, or any appointment of an agent, or any certificate or other instrument for the revocation of any such appointment, or any other document whatever required or authorized by the rules of any such Society, shall be exempt from all stamp duties.		25 June, 1880.
	Schedule II.		
·	Duties on the Estates of Deceased Persons.	<b> </b>   <b> </b> .	•
	Part I.  1. Probate of Letters of Administration to be granted in respect of any such Estate on every £100 or part thereof, 1 per cent.  Part II.		
[	2. Settlement of property taking effect after death of settlor. Same duties as under Part I.	}	
	SYDNEY BRANCH OF THE ROYAL MINT.		
	RECEIPT AND COINAGE OF GOLD.		•
ſ	1. Gold for coinage will be received at the Mint daily, between the	)	•
	hours of 11 a.m., and 3 p.m., Saturdays and holidays excepted.  2. Each parcel of gold for which a separate assay is required will be treated as a separate deposit.  3. The value of each deposit will be determined upon the reports of the Mint Assayers on its assay after melting, and computed on decimal assay reports of gold to the zonoth part, and of silver to the zonoth		<i>:</i> .
	part.  4. The whole of the gold cont ined in a deposit will be accounted for at the rate of £3 17s. 10½d, the ounce, standard, and all silver in excess of two per cent. at the rate of four shillings the ounce, fine.  5. The following will be the charges for melting, assaying, and coining, which will be deducted from the gross value of the deposit as above		
Governor and Executive	defined.  A.—On gold raised in New South Wales—  (1.) In deposits of less than five hundred ounces, standard, at the rate of sixpence per ounce,—six shillings being charged for a deposit under twelve ounces.  (2.) In deposits of five hundred ounces and over, but less than	H. M. Order in Council of 19th	
Council. 1st Oct., 1879.	five thousand ounces, standard, at the rate of four pence per ounce.  (3.) In deposits of five thousand ounces, standard, and over, at the rate of two pence per ounce.  B.—On gold certified to be the produce of any other country—	·	
	A reduction of one penny per ounce in the above charges will be made,—five shillings being charged for a deposit under twelve ounces.		,
	<ul> <li>twelve ounces.</li> <li>Light Gold Coin of the Realm in parcels of £50 nominal value and upwards will be received f r recoinage free of charge.</li> <li>Deposits received up to noon on Wednesdays will be payable by the following Tuesday. Deposits received after that time, by the following Tuesday week.</li> </ul>	-	
	<ol> <li>Deposits which may be found to be unsuitable for coining will either be returned to the depositor, or be subjected to an extra charge for special treatment.</li> <li>Gold and silver bullion will be prepared for issue when required.</li> </ol>	-	
ί	gold at £3 17s. 19½d the ounce, standard, and silver at five shillings the ounce, fine.	)	
	RONDED WADEHOUGES		
	BONDED WAREHOUSES.  Occupier of any Warehouse not containing more than		
42 Vict., No. 19 (1 July, 1879).	50 tons	20 Vict., No. 21	23 Feb., 1857

Act of Council under which levied.	SPECIFICATION OF TAXES, DUTIES, &c.—continued.	Authority under which originally established.	At what Period.
-		,	
		,	
		·	•
	INWARD WHARFAGE RATES.		
•			
	s. d.		
. ſ	s. d. Acids, the carboy or case		
	Agricultural Machinery and Implements—		
ļ	Haymaking		
ļ	Threshing 40 cubic feet. 1 8		
	Horse-power		>
	Harrows		
	Cornshellers		
ļ	" in packages. As Drugs. Alum, losse, per ton		
	" in packages As Drugs. Almonds in bags, each		
	,, in cask or case		
	Animals—Horses, including Ponies and Cobs, Horned Cattle, Asses, and Mules, each		•
	" Calves, Sheep, Goats, or Pigs, each 0 3 Anvils, per cwt		
	Apparel, wearing, per bale or case	[	
	Ale or Beer. See Liquids.		
	" in case		
	Bags, the bale or package		
	Bark, loose or in bags, the ton		
	,, empty, each 0 1 Bellows, smiths', the pair 0 4	:	•
	Billiard-tables, each		
	,, cask or case		
	,, cake or paste, per package		•
44 Vic. No. 8 <	Blue, per box of 56 lbs. and under		
Ì	Books, per package		
	Bottles, empty, per package		
	Bricks, Tiles, and Slates, per 500	, ,	
· i	", Fire-lumps, Slabs and Tiles, per ton weight		•
·	" in packages. As Drugs.	,	
	Bristles, per cask or case	,	
,	Brushware, per bale or case		i 
į	Butter, per cwt 0 1 Cables, Coir, Hemp, Manilla, Iron Rope, per ton weight 1 8		ļ ·
·	Candles, per box of 28 lbs. and under		
	,, , loose, per 100 0 1 Cannon, per ton weight		
ļ	Carvas, the bale or case		,
Ì	Caraway Seeds, the package		
. !	Carriages and Carts, 4-wheel, each 5 0 ,, 2-wheel ,, 2 6		
	Casks, empty, each          0       2         Castor Oil, per package          0       2		
j	Cement, the barrel		
İ	Chalk, loose, per ton		
,	Cheese, per cwt., loose or in cask		. '
	", in case, per package		,
(	Chocolate, per package		
•		· ·	

Act of Council ander which levied.	SPECIFICATION OF TAXES, DUTIES, &c.—continued.  Authority under which originally established.  At what Peri
-	
	INWARD WHARFAGE RATES—continued.
ر	S. d. Scigars, per package
İ	Clay. Fire and other, per ton weight 1 8
	Clothing, per case or bale
	Clothes-pins in boxes, per box 0 1 Clover Seed, the bag 0 2 The case or cask
	Coals, per ton
	Cocoanuts, per 100
	,, prepared, per package
	in casks
.	Coir Rope or Fibre, per ton
	,, sheets in cases, per cwt., or fractional part thereof U-1
	Copra, per ton weight
. []	Corks, per package
	Crab Winches , 0 6 Currants, per package of 112 lbs. and under 0 2
	", for each additional cwt. or fractional part thereof 0 1 Cutlery, including Axes, Hatchets, Tomahawks, Tools, Knives and Forks, Scythes, Swords, and Sheepshears. See Hard-
	ware. Curiosities, per package 0 4
	Dates
	Drapery, the bale or case
· . []	", the bag, drum, or keg 0 2 Earthenware, the crate
	,, the cask 1 0 , in other packages, per package 0 6
4 Vic. No. 8 <	Eau de Cologne, the package 0 6 Essences and Essential Oils, the package 0 6
	Engines, Fire, each
	Feathers, the package
	Figs, per cwt. or fractional part thereof 0 2
,	,, in iron tanks. See Iron Tanks.  Fire-arms, the chest or case
	Fish in tins—Lobsters, Salmon, Sardines, Oysters, Herrings, and others, the case 0 2
	Fish, Dried—Codfish, Herrings, Ling, &c., the case 0 3
	""       ""       the barrel
	", the puncheon
	Floor-cloth, the package
	", in barrels, each
·	Furs, the package
	" in casks. As Hardware.
	Fruit, Green, per package
-	Ginger, per package
Į	Glass, Plate, per package
	Glucose, per ton gross
	Grain, including Barley, Beans, Corn, Dholl, Gram, Maize, Malt, Oats, Peas, Wheat, loose or in bags, per bushel 0 0 0 3
	,, in tanks. See Iron Tanks. Grapnels, per cwt
	Grates (castings), loose per ton
Ì	Grindery, per package
1	

Act of Council under which levied.	SPECIFICATION OF TAXES, DUTIES, &c.—continued.	Authority under which originally established.	At what Period.
			,
	·		•
·	INWARD WHARFAGE RATES-continued.		
	•	•	,
	. s. d.		
را	Gypsum, loose, per ton weight		
!	" per package		
.	heads, Axes, Hatchets, Tomahawks, Tools, Knives and Forks, Scythes, Swords, Sheepshears, Lacquered Ware,		
. ]]	Lamp Ware— The drum or keg		
- [.]	,, barrel		
	,, case 0 6		
	Hair, the package		
	Haberdashery, per bale or case		
	Hats, the case	•	
	,, in case 0 4 ,, in cask 0 6	• · · · · · · · · · · · · · · · · · · ·	
	Hay, per ton		
į :	Hides, per 40		
ļ	Hoops, Iron, the ton weight		
	" Wood, per dozen	•	
. 1	Ice, the ton weight         1       8         India-rubber goods, the package         0       9         Iron Tanks empty, of 400 gallons         2       0	·	-
}			
	", when filled with goods, the 400 gallons 3 6		
i	Iron in bars, castings, hoop, rod, hurdles, fencing-wire, pig, pots, pipes, ovens, sheet, railway, per ton	-	
	", galvanized, loose or in package, per ton	•	 
	Jute, per ton 1 8		
14 Vic. No. 8 <	Liquids—Spirits, Wines, Cordials, the octave and under 0 2	•	
	" hogshead 0 6		. ,
1	,, pipe or butt		
	,, leager and tun butt		
	,, additional for each dozen 0 1 ,, pints, 4 dozen and under		
	,, additional for each dozen 0 $0\frac{1}{2}$ , Geneva, case		
	" Ale, Beer, Cider, Perry, Vinegar, firkin or kilderkin, 18 gallons and under		
	,, barrel		
	,, butt		
	,, additional for each dozen		
	additional for each dozen or fractional part thereof 0 01		
,	Lampware. As Hardware.		
1	Lacqueredware. As Hardware. Lead, in bulk, roll, pipe, or package, per ton		
,	Leather, bale, case, or bundle	,	
	Linens, the package		
	machinery, per ton of 20 cwt or 40 cubic feet	-	
,	Marble, in block, the ton		
	Mangles, per package 0 6 Matting, the roll		
	Matches, per package 0 2 Millinery, per case or bale 0 9		
ĺ	Mill-stones, per ton weight		
	Mother-of-Pearl Shells, loose, the ton		
_	in packages, each 0 4		

Act of Council under which levied.	SPECIFICATION OF TAXES, DUTIES, &c.—continued.  Authority under which originally established.	At what Perio
<del></del>		• • •
	INWARD WHARFAGE RATES—continued.	
:	s. d.	
(	Musical Instruments (not Pianos), per package 0 9 Nails, Screws, Rivets, Nuts, Bolts and Washers, packages 112	
	lbs., and under	
Ī	Nuts, the bag	•
	Oatmeal, per keg	
. :	Oakum, per ton weight	
}	Oars, loose or bundle, per dozen 0 4 ,, in cases, per package 0 6	
	Oils—Fish, Seal, or Cocoanut, in casks, per 100 gallons 1 0 Oil-cake, per ton	
	Oil, Castor, per case	
	Fruits, Bottled Fruits, Blacklead, Brunswick Black, Capers,	
	Chillies, Corn-flour, Dried Fruits, Fancy Soaps, Groats, Jams and Jellies, Isinglass, Macaroni, Maizena, Milk	
	Swiss, Milk condensed, Mustard, Pearl Barley, Pickles, Preserves, Sauces, Salad Oil, Vermicelli, per case 0 2	
}	In tanks. See Iron Tanks. Oils, Linseed and other oils (not Fish, Seal, or Cocoanut)—	
	,, drum or keg 0 2	•
	, barrel or quarter-cask 0 3 , hogshead 0 6	
	", puncheon	
	,, tun butt	
	Ores, metallic, per ton	
	Paints, Colours, Putty and Dryers; packages of 56 lbs and under 0 1	
İ	packages from 56 lbs. to 112 lbs. inclusive 0 2 for each additional cwt. or fractional part 0 1	•
]	Paper—Paper Bags, Paper Hangings, Sand and Glass Paper, and Millboards, per package	
	Pepper, the bag	
4 Vic. No. 8	Pianofortes, each	
	Piece goods, hale or case	
	Pitch and Tar, the drum	
	Potatoes, per ton	
	Pork	
	Tripe ) nogsnead 0 6	
	Preserved Meats, per package 0 2 Pumice Stone 0 4	
	Quicksilver, per bottle	
	" in tanks. See Iron Tanks. Rattans. See Canes.	
	Rice, per ton	
	Saddlery, the package 0 9	
 	Sago, per bag	
·	,, in bags ,,	
	Sarsaparilla, the case	
ļ	Seltzer or Soda Water, per dozen 0 1	
	Shooks, the bundle 0 2	
İ	Shot, package 224 lbs. and under 0 2  , additional for each cwt. or fractional part 0 1	•
	Skins, loose, per dozen	
İ	Slops, the package	
į	" additional each cwt	
·	Soda Crystals, per package	
· ·	Spades, Shovels, Forks, per dozen	
`		

Act of Council under which levied.	SPECIFICATION OF TAXES, DUTIES, &c.—continued.	Authority under which originally established.	At what Period
			· · · · · · · · · · · · · · · · · · ·
	INWARD WHARFAGE RATES—continued.		•
	IN WARD WHARFAGE RATES—continued.		
	s. d.		
	•	·	
. [	Starch, boxes of 56 lbs. and under 0 2		
.	.,, for each additional 56 lbs. or fractional part thereof 0 1 Stationery, the package 0 9		
·	Steel, the ton 18		
	" in cask or case 0 4		
Ì	Sewing Machines, per package		
	Silks ,, 9	·	
i	Sheathing metal, per cwt 0 1 Sugar in mats, bags, or baskets, per ton gross 1 8	, .	
-	, in casks or case, per ton gross 1.8		
	Tanks. See Iron Tanks.		
	Tea, per chest		
,	" ". box 0 0 1		
	Timber—Deals, Deal ends, and all sawn timber, per 600 feet superficial	• .	
	,, Rough Timber and Spars, per 40 cubic feet		-
	,, Posts and Rails, per 100 1 8		
	,, Palings, per 600	•	
İ	Staves, cooper's, per 100 1 8		•
• '	Tobacco, manufactured, packages 112 lbs. and under 0 2 additional for each cwt. or fractional		
. ]	part threof 0 1		
Vic. No. 8	thereof 2		
	Tin, per ton		•
	Tobacco Pipes, clay, in boxes, per box		
ŀ	Tubs, per nest	<b> </b>	
	Turpentine, per keg, drum, or case		
	Varnish or Polish, per package 0 2		
	Weigh-bridges. As Machinery.   Weighing Machines, portable, per package 0 9		
	Wire Netting, loose, per roll 0 2		
	Whaleboats and others 10		
ł	Whalebone, the ton		•
Ì	in packages. As Hardware.		
	Wheels, Coach or Cart, each 0 2	,	
	Wool, the bale	·	
ļ	,, of over 50 and not exceeding 100 1 0		•
	Yams, per ton 1 8		
	Zinc, per cwt		
*	per ton of 2,240 lbs		
. [	Undefined and unenumerated goods, light, to be charged per ton of 40 cubic feet		
_	ĺ	'	
	OUTWARD WHARFAGE RATES.		
	One-half of the foregoing Inward Wharfage Rates to be levied on	.	
*	goods shipped outwards.		
	77 77 77 77 77 77 77 77 77 77 77 77 77		
•	When smaller packages subject to a specified rate under this tariff shall be enclosed or so fastened together as to form a larger package it	]	
	shall be lawful to levy the prescribed rate on each package of which the	.	
	said larger package is composed, goods contained in Iron Tanks excepted.  When goods chargeable by weight under the foregoing tariff shall be	· .	
	in form or so packed that the measurement tunnage shall exceed the		
*	weight tonnage it shall be lawful to charge the wharfage rate by ineasurement.	]	· -
•		.	
	,		

Act of Council under which levied.	SPECIFICATION OF TAXES, DUTIES, &c.—continued.	Authority under which originally established.	At what period.
•			•
-			
	TONNAGE DUTY.		
42 Vict. No. 2 { (20 Nov., 1878.) {	On Vessels using a public wharf for purposes other than s. d. discharging cargo, per ton register, per diem 0 0½  FREE LAY DAYS.	7 Vict., No. 12	8 Dec , 1843.
	During which vessels fully laden discharging their cargoes at any		
44 Vic. No. 8 <	public or private sufferance wharf are exempt from the payment of Tonnage Rates.  For vessels not exceeding 100 tons register		
¥ VIO. NO. 0.,	", 200 ", 300 ", Six ", 300 ", ", Eight ", 400 ", ", Eight ", And for every additional 100 tons or fractional part of		
Ĺ	100 tons One day. Excluding Sundays and public holidays in every case.		•
		•	-
	,		
		:	
	LICENSES.		
, -	Mining.		
			•
	MINERS' RIGHTS—If issued between 1 January and 30 June in any year to be in force till 31 December each 0 10 0	, .	
,	If issued between 30 June and 31 December, to be in force till 31 December each 0 5 0		
	Miners' Rights may also be issued for any period not exceeding fifteen years upon payment of a sum at the rate of 10s. for every year for which the same is to be in force.		
,	Business Licenses—If issued for twelve months each 1 0 0		
	If issued for six months 0 10 0		
	Mineral Licenses—For a period of twelve months 1 0 0	Proclamation	22 May, 1851. 23 May, 1851.
97 Xi ot No. 19	Leases of Auriferous Tracts—1 to 25 acres alluvial and quartz reef per acre 1 0 0	Government Notices	1 June, 1851. 7 Oct., 1851. 29 Mar., 1852.
37 Vict., No. 13,   (1 May, 1874),   Government <   Regulations, 13	Mineral Leases—Not less than 40 acres nor more than 640 acres for Coal, and not less than 20 acres nor more than 80 acres for other Minerals per acre 0 5 .0-	Acts of Council— 16, 17, 16, 19, and 20 Vict., Nos. 43, 23, 19,	1 Feb., 1853. 1 Oct., 1853. 1 Jan., 1855. 1 Jan., 1856.
July, 1874	Summons to attend Warden's Court 0 2 6	20 and 29; and 25 Vic. No. 4	
.	For each transfer 0 10 0		5 Aug., 1858. 9 Feb., 1862.
; ;	For each mortgage or other encumbrance 0 10 0	Government Notices	31 July, 1866. 24 Sept., 1869.
	For each sub-lease		17 Feb., 1870. 13 July, 1874.
.	For amalgamation of mineral lots each lot 0 10 0		-
	For copy of, or extract from, any entry, record, report, instrument, or document per folio 0 1 6		
	For copy of any plan of one lease 0 5 0		
	For copy of every additional lease on same plan 0 2 6		
	For inspection of any record 0 1 0		
Act of the Par-	RENT OF RUNS HELD FOR PASTORAL PURPOSES BEYOND THE SETTLED DISTRICTS.	,	
South Wales, 25 > Vict., No. 2 (18 Oct., 1861)	The minimum rent is £10 per annum—the rent being determined by the Minister charged with the appraisement, after an appraisement of the fair annual value of the runs for pastoral purposes.	} 25 Vict., No. 2	18 Oct., 1861.
	Sand process de la constant de la co		.*

Act of Council under which levied.	SPECIFICATION OF TAXES, DUTIES, &c.—continued.		Authority under which originally established.	At what Period.
			]	
	LICENSES—continued.			•
	RENT OF LEASES WITHIN THE SECOND-CLASS SETTLED AND UNSETTLED DISTRICTS.	£ s. d.		
Government Regulations of 1 Nov., 1861 39 Vict., No. 13 (10 Aug., 1875).	Minimum rent of leases acquired at auction, for every section of 640 acres per annum Leases for special objects in the Settled and Unsettled Districts. Rent determined by Governor and Council.	1 0 0	{Government } Regulations} {Government } Regulations}	1 Nov., 1861. 28 Aug., 1875.
(10 1248,, 10(0),)	TRANSFER FEES. Record of Transfer of Run Fee	2 0 0	( zvog unavoza : )	
Government Regulations of 1 Nov., 1861	PASTORAL LEASE FEE. On the preparation and issue of Lease for Pastoral Purposes		Government Regulations Government Notice	1 Nov., 1861. 29 Dec., 1865.
	Timber and other Licenses.	1 0 0		, · · · · · · · · · · · · · · · · ·
Land Acts Amendment Act of 1875.	To cut timber, cedar, or pine, or for quarrying stone or digging clay, gravel, shells, or other material, per annum.	4 0 0	Government Notices Crown Lands	18 Oct., 1861.
Land Acts Further Amendment Act of 1880.	To cut hardwood only, per annum	2 0 0	Occupation Act of 1861, and Lands Amendment	14 Dec., 1866. 10 Aug., 1875. 28 Aug., 1875. 1 Oct., 1878.
Timber Regula- tions of 24 Sept., 1878. Lands Acts 1861. Amendment Act	to the end of the current quarter or half-year—for which one-quarter or one-half the regulated fee will be charged respectively.		Regulations do.	
187 <i>5</i> .	On Reserves.—Licenses at various rates, as per Regula- tions and as sanctioned by the Executive Council.			
11 Vict., No. 16	Auctioneer's General License For all parts of the Colony, including the City of Sydney	15 0 0	Order of Governor King Act of Council)	15 Jan., 1801.
(31 Aug., 1847).	AUCTIONEER'S DISTRICT LICENSE. For a Police District only do	2 0 0	9 Geo. IV., No. 13	9 Aug., 1828.
20 Vict., No. 37 (18 Mar., 1857).	SPIRIT MERCHANTS: Registration of the same, and description of the premises of any Spirit Merchant, if his premises are situated within the boundaries of the Citydo	30 0 0		
{	If situated elsewhere do  Puelican's General License.	20 0 0	20 Vict., No. 37	18 Mar., 1857.
{	To retail fermented and spirituous liquors do For permission to allow the game of billiards to be played do	30 0 0	Government Order	21 July, 1810.
Act of Parliament of New South	For permission to allow the game of bagatelle to be played do	10 0 0 5 0 0	7 Geo. IV. No. 2	
Wales, 25 Vict., No. 14. (Assented to, 20 Jan., 1862).	PACKET LICENSE.  To retail fermented and spirituous liquors, during the time the vessel is actually on her		11 Geo. IV. No. 11 3 Wm. IV. No. 8 2 Vict., No. 18	12 May, 1830. 13 June, 1833. 26 Sept., 1838.
	passage do	5 0 0	13 Vict., No. 29 17 Vict., No. 6 Government	8 July, 1853.
	Distilling Spirits do	10 0 0	Order}	12 Oct., 1838.
10 77 / 77 07	RECTIFYING AND COMPOUNDING SPIRITS do	10 0 0	( 3 Vict., No. 9 ( Acts of Council— 2 Vict., No. 24	l
13 Vict., No. 27 (27 Sept., 1849).	APOTHECARY, CHEMIST, OR DRUGGIST, Or any other person to use a still of not more than		3 Vict., No. 9	18 Sept., 1839.
. [	8 gallons for any scientific purpose, or for making scent or perfume do To distil Brandy from Wine made in the Colony do Auctioneers', Distillation Licenses, &c., cease and determine on 31 December; Publicans' Licenses, &c., on 30 June in each year.	2 0 0 1 0 0		1 Oct., 1849.
*13 Vict., No. 26 (9 Oct., 1849). *The 11th & 12th	HAWKER'S AND PEDLER'S.  For trading on foot within a Police District Annually  For trading by pack-horse or other animal, or by cart or other vehicle, or by a boat, vessel, or craft, within a Police District do	1 0 0	Act of Council 5 W.m. IV.	30 April, 1818. 25 July, 1834.
sections amended by { Act of the Par- liament of New	Licenses may be granted on the first ordinary sitting day of any month.  Exemptions.			,
South Wales, 26 Vict., No. 2	Under the Act of Council 16 Vict., No. 4, sale of books pamphlets, periodicals, or other printed publications.		` 	

Act of Council under which levied.	SPECIFICATION OF TAXES, DUTIES, &c.—continue1.	Authority under which originally established.	At what Period.
	LICENSES—continued.		
13 Viet., No. 37 (10 Oct., 1849).	PAWNBROKERS'.  For a Police District	Act of Council } 13 Vict., No. 37	10 Oct., 1849.
6 Wm. IV, No. 2 (4 Aug., 1835).	STAGE CARRIAGE do. 0 5 0 For a copy of such license do. 0 1 0 Licenses cease and determine on 30 Sept. in each year.	Act of Council 6 Wm. IV, No.2	4 Aug., 1835.
4 Wm. IV, No. 7 (6 Aug., 1833). 4 Vict., No. 17 (6 Oct., 1840) }	PORTERS', SYDNEY do. 0 5 0  BOATMEN do. 0 5 0	Act of Council 4 Wm.IV, No.7	6 Aug., 1832.
5 Wm. IV, No. 1 (4 July, 1834).	SLAUGHTERING CATTLE INTENDED FOR SALE do. 0 2 6	Government Order Act of Council 11 Geo. IV,	12 May, 1811. 15 Mar., 1830.
	* Repealed by Act 36 Vict., No.,14—so far as it is applicable to Stage Carriages, the licensed termini of which are brought within the Police District of Sydney.	( No. 4)	
	· · · · · · · · · · · · · · · · · · ·		
	TOLLS. $s. d.$ For every sheep, lamb, pig, or goat		
	ox, or head of neat cattle		• .
2 Wm. IV, No. 12 (9 March, 1832)	or other such vehicle, with two wheels 0 1 wain, waggon, or other such carriage, with 4 wheels, drawn by 2 horses or other animals	Proclamation	30 Mar., 1811.
	2 wheels, drawn by 1 horse or other animal 0 6 If drawn by 2 horses or other animals 0 9 coach, chariot, or other such carriage, on springs, with 4 wheels, drawn by 1 horse or other animal 0 9 If drawn by 2 horses or other animals 1 0 If drawn by 3 horses or ditto 1 3 If drawn by 4 horses or ditto 1 6		
	MEMO.—The Governor, by Proclamation, can increase or diminish the above rates, by section 5 of 14 Vict., No. 5.		
	FERRIES.  For every foot passenger		
2 Wm. IV. No. 12 (9 March, 1832)	horse, mare, gelding, ass, or mule, drawing or not drawing or gig, dray, or cart, with two wheels only 10 6 gig, dray, or cart, with two wheels only 11 0 waggon, carriage, or other vehicle, with 4 wheels 11 6 ox, or head of neat cattle, drawing or not drawing, being more than 10 in number 10 3 not exceeding 10 10 4 sheep, lamb, pig, or goat 10 0 0 0	Government}	7 May, 1823.
	MEMO.:—The Governor, by Proclamation, can increase or diminish the above charges, by Act 14 Vict., No. 5, section 5.		

Act of Council under which levied.	SPECIFICATION OF TAXES, DUTIES, &c.—continued.	; 	Authority under which originally established.	At what Period
	MARINE BOARD.			
·	PILOTAGE AND LIGHT RATES.			
	PILOTAGE RATES.	s. d.		-
	On arrival and departure	e amount of		
	HARBOUR AND LIGHT RATES.	s. d.		:
	Every registered ship, whether propelled by steam or oth wise (vessels employed in the whaling trade excepted half yearly rate of	ton 0 4 at any other nereafter be ber.		
	HARBOUR REMOVAL DUES.	£ s. d.	,	
	For any ship not exceeding 300 tons  Exceeding 300 tons and not exceeding 400 tons  400	1 0 0 1 5 0 1 10 0 1 15 0 2 0 0 2 10 0 3 0 0		
. ,	FEES FOR PILOTAGE CERTIFICATE.			•
Act of the Parliament of New South Wales, 35 Vic., No. 7	Ships not exceeding 50 tons  Exceeding 50 tons and not exceeding 100 tons  , 100 , 150 , 200 , 200 , 300 , Above 300 tons	1 10 0 2 0 0 2 10 0 3 0 0 4 0 0 5 0 0	Proclamation Act of Council 3 Wm. IV. No. 6	6 Feb., 1819. 31 Aug., 1832. 28 Dec., 1852. 21 July, 1858.
	FEES FOR CERTIFICATES OF SIRVICE.			
	For a master of a foreign going ship  ,, of a coast trade ship ,, of a harbor and river steamer  For a mate of a foreign-going ship ,, of a coast trade ship  For a first-class engineer's certificate  For a second-class engineer's certificate	2 0 0 1 0 0 1 0 0 1 0 0 0 10 0 1 10 0 1 0 0		
	FEES FOR CERTIFICATES OF COMPETENCY.			
	For a master of a foreign-going ship	2 10 0 1 10 0 1 10 0 1 10 0		
	coast trade ship For a first-class engineer's certificate	1 0 0 2 0 0 1 10 0 1 0 0		
	FEFS FOR STEAM CERTIFICATES.		,	
	Owners of s'eam-ships requiring certificates, as follows:— Where the tounage does not exceed 50 tons Exceeding 50 tons and not exceeding 100 tons  100 , 300 , Above 300 tons	$\begin{array}{cccc} 1 & 0 & 0 \\ 2 & 0 & 0 \\ 3 & 0 & 0 \\ 4 & 0 & 0 \end{array}$	, ,	
	Free for swinging of ships for the purpose of ascertaining and adjusting any deviation in their compasses:  For vessels under 500 tons register  For vessels over 500 tons and under 750 tons register  For vessels over 750 tons register	2 0 0 2 10 0 3 0 0		:

Act of Council under which levied.,	SPECIFICATION OF TAXES, DUTIES, &c.—continued.	Authority under which originally established.	At what Period.
, .	SHIPPING MASTERS SYDNEY AND NEWCASTLE		
	Vessels under 30 tons		
27 Vict., No. 13 (22 April, 1864)	Engagement of seamen, separately Discharge of ditto	} 1" Vict., No. 36	1 Jan., 1854.
(	FITZ ROY DRY DOCK, COCKATOO ISLAND.  Conditions.  All vessels belonging to H. M. Navy, the Colonial Government, and menof-war of other nations, will be admitted to repair in the Fitz Roy	3	
Governor and Executive Council	Dock, Sydney Harbour, free of any dock dues or rates, but they will be required to repay all actual expenditure of stores, wages, and material.  All other vessels will be liable to a minimum dock-rate of 6d. per ton per diem, if of 1,500 tons register or upwards, and an additional 1th of a penny per ton for every decrease of 50 tons or portion of 50 tons down to a maximum rate of 9d. per ton for a vessel of 300 tons, and all below, as set forth in the scale attached hereto.  Double rates will be charged for the day of docking.  The I ock dues will include and cover the cost of pumping, shoring wedges, and blocking, and the cost of all labour connected with opening and closing the Dock, and all incidental labour connected with the actual operation of docking a vessel.  No vessel will be permitted to enter the Dock with gunpowder or combustible anumunition on board.  **Workshops and Machinery*.		30 Aug., 1861.
	Vessels in Dock and private engineering establishments will be permitted to avail themselves of any portion of the machinery of the Dockyard workshops on payment of a rate per hour; preference being always given to the requirements of a vessel in Dock. These charges will be in addition to Dock dues, and in accordance with the rates mentioned in the subjoined Schedule.  The rate for the machinery will include the cost of putting and maintaining the machine in motion, the use of the 20-ton overhead traversing crane, and all tools belonging to the Machine in use, but nothing further.		

t of Council under which levied.	SPECIFICATION OF TAXES, DUTIES, &c.—continued.	Authority under which originally established.	At what Period
	FITZ ROY DRY DOCK, COCKATOO ISLAND—co	ontd.	
• •		er ton	
	Scale of Charges.		
ſ	1,500 tons, and all above	6 1	
	1,450 tons, and under 1,500	64	
	1,350     ,,     1,400.		
	1,250 ,, ,, 1,300	6 6	
-	1,150 ", ", 1,200 0	) 6 <del>3</del>	<b>!</b>
1	$egin{array}{cccccccccccccccccccccccccccccccccccc$	7 1	
. !	1,000 ,, 1,050	$7\frac{1}{4}$	
	900 ", ", 950 0	7 <del>1</del> 1 1	
	850 ,, ,, 900		
	750 ", ", 800	7 7 1	
i	650 ", ", 700 0	8 8	
	600 ,, ,, 650 0 550 ,, ,, 600 0		· .
vernor Gene.	500 ,, ,, 550	8	
al and Execu-	450 ,, ,, 500 0 400 ,, ,, 450 0	83 Governor Genera	ıl )
ve Council	350 ,, , 400 0		30 Aug., 18
	300 ,, , 350		
	Per hour, or fracti		
	part of an hour	·	
	Schedule of Rates for the use of Machinery.		
]	5 foot centre lathe 5 0		
	9 x 9 x 21 planing machine		
	18-inch centre break lathe		
ļ	Slotting machine 3 0		
	Vertical boring machine	o cost	
Ì	Small vertical drill 1 0 Punching and shearing machine 3 0		
	40-cwt. Nasmyth's hammer 10 0 Does not incl	lude el.	
	5-cwt. do	hour or	
	Note.—The Dock has from 19 to 20 feet of water over the Caisson-sill at high-wat is now capable of taking in a vessel of 350 feet overall, and when completed, 4	er, and	
	POSTAGE RATES.		-
	·	s. d.	
. 1	20112 1 1 1 1 1 1 1 Post	$\begin{bmatrix} 0 & 1 \\ 0 & 2 \end{bmatrix}$	
	Intercolonial, viz.:—	Govt. Order	23 June, 18
,	Queensland—by sea or overland,	Proclamation under Act of	} en = 10
	Tasmania "	Council, 6 Geo.	
	Western Australia, ,,   0	Acts of Council-	00.7
Vict., No. 4.		$\begin{array}{c ccccccccccccccccccccccccccccccccccc$	25 Sept., 18
		5 Vict., No. 15 11 Vict., No. 47	14 Dec., 18 15 June, 18
·	Samon's and Saldies of Tatters	13 Vict., No. 38	1 Jan., 18
ĺ	Seamen's and Soldie's' Letters.	15 Vict., No. 12 16 Vict., No. 35	22 Dec., 18 27 Dec., 18
ļ	Letters sent to or by Seamen and Soldiers in Her Majesty's	18 Vict., No. 17	30 Sept., 18
		20 Vict. No. 26	
	Service, transmitted within the Colony, and between the Colony and any Post Office in the British Dominions, not	20 Vict., No. 26 27 Vict., No. 7	11 Mar., 18 1 April, 18

	f Council under hich levied.	SPECIFICATION OF TAXES, DUTIES, &c.—continued.  Authority under which originally established.  At what Period.	
		POSTAGE RATES—continued.	
		BOOK-PACKETS, PATTERNS, AND SAMPLES OF MERCHANDISE.	ı
		Town and Country. { Not exceeding 2 ounces	
		Victoria	
31 V	ic. No. 4	*British Colonies not mentioned above, the United Kingdom, and Foreign Countries to which books, packets, patterns, and samples of merchandise can be sent  *Not exceeding 1 ounce 0 1 Govt. Order 23 June, 1810.  *Proclamation under Act of Council, 6 Geo.  *Every additional 4 0 4	
-		Reports published by Religious, Charitable or Scientific Institutions existing in the Colony, for delivery within the Colony.  Not exceeding 4 ounces  Every additional 2 ounces or fraction of 2 ounces	3.
37 V	ict., No. 1	Newspapers printed and posted within the Colony for transmission within New South Wales or the Australasian Colonies are transmitted free of charge, except in the case of Newspapers posted at any Post Office or Receiver in Sydney, for delivery within the boundaries of the City, and Newspapers posted after seven days from the date of publication, which are subject to a charge of one penny each	).
97 1/	lict., No. 4	Frivate Boxes, per annum each {21s., 42s., or 63s., according to size of box.	
31 Y	ICI., NO. 4	Fee on Registered Letters	
.*	•	*Additional rates are levied on behalf of Foreign Countries and for transit through Foreign Countries, by authority of His Excellency the Governor and Executive Council, under the provisions of the Act 31 Vict. No. 4. These additional rates being various and numerous, and, moreover, not being collected on behalf of this Colony, are not detailed in the above Schedule.	
		MONEY ORDERS.	
		COMMISSION FOR ISSUING MONEY ORDERS.	
{	1 Jan., 1863 {	In the Colony.  For sums not exceeding £5	
	8 Apl., 1863 {	For sums not exceeding £5 $\begin{bmatrix} 1 & 0 \\ 2 & 0 \end{bmatrix}$ 8 April, 1863.	
uncil 10. 4.	1 June 1863 {	United Kingdom.  For sums not exceeding £2	i.
xecutive Co Victoria, N	1 Jan.,1880 {	Hong Kong.  For sums not exceeding £5 2 0 For sums exceeding £5, but not exceeding £10 2 0 Council (under	
Governor & Executive Council under Act 31 Victoria, No. 4.	2 August, 1880.		
	1 Apl., 1881 {	For sums not exceeding £5	l.
	1 Sep ,1881 {	Cape of Good Hope. For sums not exceeding £5 2 0 For sums exceeding £5, and not exceeding £10 4 0	. •
Ì	$1  ext{ Jan ,1882} $	Trited States of America.  For any sum not exceeding £5 $\begin{bmatrix} 2 & 0 \\ 4 & 0 \end{bmatrix}$ For any sum exceeding £5, but not exceeding £10 $\begin{bmatrix} 2 & 0 \\ 4 & 0 \end{bmatrix}$	

which levied.	SPECIFICATION OF TAXES, DUTIE	S, &c.—co	ntinued.		Authority under which originally established.	At what Period.
	•					
: .	ELECTRIC TELEGRAPH.	Ten-words.	Each addi:ional word.			
	NEW SOUTH WALES.	•		-		
راً .	Between all Stations in New South Wales,	s. d.	s. d.	s. d.		
	excepting Suburban Offices  Between Sydney and Suburban Offices at	1 0	0 1	••••		
	Balmain, Edgecliff, Glebe, Haymarket, Hunter's Hill, King-street, Miller's Point, Newtown, Oxford-street, Pad-					
	dington, Park-street, Parramatta-street, Randwick, Redfern, St. Leonards,					
	Waverley, and William-street Between West Maitland, East Maitland,	0 6	0 1	••••		
	Morpeth, and Hinton	0 6	$\begin{array}{c c}0&1\\0&1\end{array}$	• • • • •		
,	Press Rates:—  Between all Stations in New South					
.	Wales  Every additional word up to thirty-four	0 6	····			
1	words Over thirty-four words and up to one		0 0	••••		
į ļ	hundred words			1 6		
ļ.,	thereof	••••		0 6		:
,	Victoria.					
	From all stations in New South Wales					
	(excepting Border Stations) to Victoria Border Stations:—		0 2			
	Between Albury, Corowa, Howlong and Moama, and all Stations in	u]				
	Victoria	1 0	0 1	••••	,	
.	From all Stations in New South Wales to Victoria, up to sixteen words	2 0	0 2			
	Over sixteen and up to one hundred words Every additional hundred words or			3 0		٠.
	portion thereof			3 0		
The Governor	will be charged on ordinary business.		0 4		Act 20 Vict., No	)
and Executive Council, 1 Nov.,	Salitay Taucs		• •	, ••••	41. Governmen	18 Dec., 1865
1873, under Act 20 Vict., No. 41	TASMANIA.					
	From all Stations in New South Wales to	4 0	0 4			
	Press Rates:— Tasmanian cable charges—From 8:30 a.m					
	From 6 p.m. to 8 p.m., up to one	1 0	0 .1			•
	hundred words Every additional fifty words or portion	1	••••	6 0		
	thereot		••	3 0		
	8:30 a.m. to 8 p.m., up to one hundred words			1 6		
	thereof			0 6		
•	made by the Tasmanian Cable of 5s Victoria and Tasmania, Is. 6d. each					
	This rate will carry a press message of fifty-eight words or a private message of	f			·	
	ten words; additional words to b charged at ordinary rates.					
	New South Wales charges same as t Victoria.					
	SOUTH AUSTRALIA.					
.	From all Stations in New South Wales t	0				
	South Australia (excepting Overland Stations)	2 0	0 2	• • • • • • • • • • • • • • • • • • • •		
	From all Stations in New South Wale to South Australia, up to sixtee					
,	words	. 2 0	0 2	••••		
	hundred words		••••	3 0		
	portion thereof		••••	3 0		
,	will be charged on ordinary business.	1				

Act of Council under which levied.	- SPECIFICATION OF TAXES, DUTI	ES, &c.—continued.	Authority under which originally established.	At what Period.
	ELECTRIC TELEGRAPH—contd.	Ten words. Each word.		
	South Australian Overland Line. From all Stations in New South Wales to— Strangways Springs	s. d. s. d. 4 0 0 4	s. d.	
	Peake Charlotte Waters Alice Springs Barrow's Creek Tennant's Creek	4     0     0     4       5     0     0     5       5     0     0     5       6     0     6     0		
	Powell's Creek Daly Waters Katherine Yam Creek Southport	$ \begin{array}{c ccccccccccccccccccccccccccccccccccc$		
-	Port Darwin	80 08		
	Western Australia Press rates  QUEENSLAND.	$\begin{array}{c ccccccccccccccccccccccccccccccccccc$		·
	From all Stations in New South Wales to Queensland	$\begin{array}{c ccccccccccccccccccccccccccccccccccc$		
	New Zealand. From all Stations in New South Wales to New Zealand	7 0 0 9		
	BRITISH AND FOREIGN E	Business.	Price per word.	
•	From all Stations in New South Wales to-Aden, direct		s. d. 10 5 20 2	
	China—Hong Kong		8 · 3	
Act 20 Vict., No. 41	"Tien Tsin "tien Tsin "via Suez "Cochin China. "Chin Kinagpoa "Chining		11 2 19 2 7 0 10 11 20 Vict., No. 41. Govt. Order.	} 18 Dec., 1865.
	" Nankin " Taku		11 0   11 1   11 1 1   11 8   10 10   10	
-	,, via Hong Kong India, via Madras— West of Chittagong East of Chittagong and Ceylon Native Burmah	•• •• ••	16 7   8 1   8 3 8 5	
	India, via Rangoon—  West of Chittagong  East  Ceylon		8 3 8 1 8 6	
	Native Burmah India, via Hong Kong— West of Chittagong East of Chittagong and Ceylon		8 3     18 9   19 0	
	Japan Java Malacca, <i>via</i> Singapore Manilla Penang		12 6   4 5 5 5 9   10 1 1 5 9   1	
	Persia, via Kurrachee Persian Gulf, Bushire ,,,, Gwadur, Jask, and Henja Russia in Asia, 1st region	m	10 3   9 5   9 5   11 11	١
• -	,, ',, 2nd region ,, Europe and Caucasus, vio Tel ,, Asia, vio Teheran, 1st and 2nd Singapore	neran	11 10 11 0 11 10 5 9	,
-	Turkey in Asia, via Suez— Islands (except Rhodes) Rhodes 1st region		11 9 11 0 11 4	
	2nd region Chios, via Syra cable Turkey in Europe and Islands, via Fao ,, Asia—1st region.	,	11 7   10 10 10 10 0 0 0 0 0 0 0 0 0 0 0 0 0	
	Gove "nument Messages to Great Britain"	** ** **	8 0 6 7	

ct of Council under which levied.	SPECIFICATION	OF TAXE	S, DUTIE	1S, &o.—	-continu	ed.		Author under which establis	ity originally hed.	At what Perio
	ELECTRIC TE	LEGRA	APH—	contin	ued.		Price per word,			
-		,					· · ·			
	No.	тн Амен	BICA.		•		s. d.			
	Alabama						13 3			
	Arizona		••	••	••	::	13 8	]		
	Arkansas California	••	••	••	••	••	$\begin{array}{ccc} 13 & 6 \\ 13 & 8 \end{array}$			
.[]	Canada, East and We	est	••	••	••		12 10			
	Cape Breton Carolina, North and S	on+h	• •	••	••	••	12 <b>10</b> 13 3	11		
	Colorado Territory		•••	• • •	••	::	13 8	•		
	Colorado, Leddville Colorado, Denver	•• ••	••	••	• •	• • •	$\begin{array}{ccc} 13 & 2 \\ 13 & 2 \end{array}$	<u> </u>		
į	Columbia, District of		• •.	• • •	••		13 2	11		
-	Columbia, British	• • • •		• •	••	••	13 10			
	Connecticut Dakotah Territory	•• ••	••	• • •	••	• •	12 10 13 8			
	Delaware			•••	•••	• • •	13 70		•	
.	Florida— Lake City						13 3			
	Pensacola		••	••	• •	••	13 3			
	St. Mark's Talahassee		••	••	. ••	••	13 3 13 3			,
	All other places		••	••	•••	• •	14 4			
	Georgia		••	••	••		13. 3	11 .		
	Idaho Territory Illinois	• • •	••	••	• •	• •	13 8 13 1	]] .		_
.	Indiana		••	••	• •	••	13 1	11.		
	Indian Territory Iowa	••	••	••	••	• •	13 6 13 6		-	
ļļ	Kansas Territory		••	••	••	• •	13 6			
	Kentucky Louisiana		• •	••	••	••	13 1 13 6			
•	Louisiana	••	•	••	••	••	13 6			
·	Maine	••	••	••	••	• •	12 10			
	Manitoba Territory Maryland	••	••	• •.	••	• •	13 8 13 0			
	Massachusetts		••	••	••	• •	12 10			
	Mexico— Matamoraas						13 8	1		
	Tampico .	•• ••	••	••	••	::	15 8 14 8			•
	Vera Cruiz		G- 1	::			15 0			
Vict., No. 41	Camargo, Cader Monterey, R	eytade, evnosa, a	nd Saltil	, jime lo	enez, N	lier,	14 0	20 Vict.	, No. 41.	} 18 Dec., 18
	Mexican Government			·•		••	15 5	Govt. O	rder.	P
11.	Provincial a Michigan	·· ··	e combs	mys 5	tations		$\begin{array}{ccc} 16 & 1 \\ 13 & 1 \end{array}$			
. !!	Minesoa	••	1.4	• •	••	• -	13 6			1
	Mississippi Missouri—	••	••	••	••	••	13 3			,
- 11			••							
11	St. Louis				• •		13 1			i
	All other places		••	• •	•••	-	13 6	<u> </u>	:	
	All other places Montana Territory	: ::	••	••	· · · · · · · · · · · · · · · · · · ·	• •	13 6 13 8		÷	
	All other places Montana Territory Nebraska Territory	·· ··	••	•••		••	13 6 13 8		:	
	All other places Montana Territory Nebraska Territory Nevada Territory New Brunswick		••			••	13 6 13 8 13 6 13 8 12 10		:	
	All other places Montana Territory Nebraska Territory Nevada Territory New Brunswick Newfoundland				••	••	13 6 13 8 13 6 13 8 12 10 12 10			
	All other places Montana Territory Nebraska Territory Nevada Territory New Brunswick Newfoundland New Hampshire New Jersey		••	••	••	•••	13 6 13 8 13 6 13 8 12 10		:	
	All other places Montana Territory Nebraska Territory Nevada Territory New Brunswick Newfoundland . New Hampshire New Jersey New Mexico			••	••		13 6 13 8 13 6 13 8 12 10 12 10 12 10 13 0 13 8		:	
	All other places Montana Territory Nebraska Territory Nevada Territory New Brunswick Newfoundland . New Hampshire New Jersey New Mexico . New Orleans .			••			13 6 13 8 13 6 13 8 12 10 12 10 12 10 13 0			
	All other places Montana Territory Nebraska Territory Nevada Territory New Brunswick Newfoundland New Hampshire New Jersey New Mexico New Orleans New York New York and B	rooklyn		••			13 6 13 8 13 6 13 8 12 10 12 10 12 10 13 0 13 8 13 3			
	All other places Montana Territory Nebraska Territory Nevada Territory New Brunswick Newfoundland New Hampshire New Jersey New Mexico New Orleans New York New York and B. All other places	rooklyn		••			13 6 13 8 13 6 13 8 12 10 12 10 12 10 13 0 13 8 13 3 12 10 13 0			
	All other places Montana Territory Nebraska Territory Nevada Territory New Brunswick Newfoundland . New Hampshire New Jersey New Mexico . New Orleans . New York New York and B All other places Nova Scotia .	rooklyn		••			13 6 13 8 13 6 13 8 12 10 12 10 12 10 13 0 13 8 13 3 12 10 13 0 12 10			
	All other places Montana Territory Nebraska Territory Nevada Territory New Brunswick Newfoundland New Hampshire New Jersey New Mexico New Orleans New York New York and B All other places Nova Scotia Ohio	rooklyn		••	••		13 6 13 8 13 6 13 8 12 10 12 10 12 10 13 0 13 8 13 3 12 10 13 0 12 10			
	All other places Montana Territory Nebraska Territory Nevada Territory New Brunswick Newfoundland . New Hampshire New Jersey . New Mexico . New Orleans . New York New York All other places Nova Scotia . Ohio Olegon Pennsylvania .	rooklyn		••			13 6 13 8 13 6 13 8 12 10 12 10 12 10 13 0 13 3 12 10 13 0 12 10 13 1 13 8 13 3			
	All other places Montana Territory Nebraska Territory Nevada Territory New Brunswick Newfoundland . New Hampshire New Jersey . New Orleans . New Orleans . New York All other places Nova Scotia . Ohio . Olegon . Pennsylvania . Prince Edward's Isla	rooklyn		••	••	:::::::::::::::::::::::::::::::::::::::	13 6 13 8 13 6 13 8 12 10 12 10 12 10 13 0 13 8 13 3 12 10 13 0 12 10 13 1 13 8 13 0 12 10			
	All other places Montana Territory Nebraska Territory Nevada Territory New Brunswick Newfoundland New Hampshire New Jersey New Mexico New Orleans New York New York New York and B All other places Nova Scotia  Ohio Oregon Pennsylvania Prince Edward's Islan Rhode Island	rooklyn					13 6 13 8 13 6 13 8 12 10 12 10 12 10 13 0 13 3 12 10 13 0 12 10 13 1 13 8 13 3			
	All other places Montana Territory Nebraska Territory Nevada Territory New Brunswick Newfoundland New Hampshire New Jersey New Mexico New Orleans New York and B. All other places Nova Scotia  Ohio Oregon Pennsylvania Prince Edward's Isla. Rhode Island St. Pierre, Miquelon Tennessee	rooklyn					13 6 13 8 13 6 13 8 12 10 12 10 12 10 13 0 13 8 13 3 12 10 13 0 12 10 13 1 13 8 13 0 12 10 12 10 13 8 13 8 13 0 12 10			
	All other places Montana Territory Nebraska Territory Nevada Territory New Brunswick Newfoundland . New Hampshire New Jersey . New Mexico . New Orleans . New York     New York and B. All other places Nova Scotia .  Ohio Olio Oliogon Pennsylvania . Prince Edward's Isla Rhode Island . St. Pierre, Miquelon Tennessee	rooklyn	• • • •				13 6 13 8 13 6 13 8 12 10 12 10 13 0 13 8 13 3 12 10 13 0 12 10 13 1 13 8 13 0 12 10 12 10 12 10 13 8 13 3 14 10 15 10 16 10 17 10 18 10 1			
	All other places Montana Territory Nebraska Territory Nevada Territory New Brunswick Newfoundland New Hampshire New Jersey New Mexico New Orleans New York New York and B All other places Nova Scotia  Ohio Oregon Pennsylvania Prince Edward's Isla Rhode Island St. Pierre, Miquelon Tennessee Texas Utah Territory Vancouver's Island	rooklyn	• • • •				13 6 13 8 13 6 13 8 12 10 12 10 13 0 13 3 13 3 12 10 13 0 12 10 13 1 13 8 13 0 12 10 13 1 13 8 13 0 12 10			
	All other places Montana Territory Nebraska Territory Nevada Territory New Brunswick Newfoundland New Hampshire New Jersey New Mexico New Orleans New York New York and B. All other places Nova Scotia  Ohio Oregon Pennsylvania Prince Edward's Isla. Rhode Island St. Pierre, Miquelon Tennessee Texas Utah Territory Vancouver's Island Vermont	rooklyn	• • • •				13 6 13 8 13 6 13 8 12 10 12 10 13 0 13 8 13 3 12 10 13 1 13 8 13 0 12 10 13 1 13 8 13 0 12 10 13 1 13 8 13 0 12 10 13 1 13 8 13 1 13 1 14 1 15 1 16 1 17 1 18 1 18 1 18 1 19 1 10 1			
	All other places Montana Territory Nebraska Territory Nevada Territory New Brunswick Newfoundland New Hampshire New Jersey New Mexico New Orleans New York New York and B All other places Nova Scotia  Ohio Oregon Pennsylvania Prince Edward's Isla Rhode Island St. Pierre, Miquelon Tennessee Texas Utah Territory Vancouver's Island Vermont Virginia West	rooklyn	• • • •	**************************************			13 6 13 8 13 6 13 8 12 10 12 10 13 0 13 8 13 3 12 10 13 0 12 10 13 1 13 8 13 0 12 10 13 1 13 8 13 10 12 10 13 1 13 1 13 1			
	All other places Montana Territory Nebraska Territory Nevada Territory New Brunswick Newfoundland New Hampshire New Jersey New Mexico New Orleans New York New York and B All other places Nova Scotia  Ohio Oregon Pennsylvania Prince Edward's Isla Rhode Island St. Pierre, Miquelon Tennessee Texas Utah Territory Vancouver's Island Vermont Virginia West Washington Territory	rooklyn	* ***  * **  * *  * *  * *				13 6 13 8 13 6 13 8 12 10 12 10 13 10 13 3 13 3 12 10 13 10 13 10 12 10 13 1 13 8 13 3 13 6 13 8 13 10 12 10 13 1 13 1 13 8			
	All other places Montana Territory Nebraska Territory Nevada Territory New Brunswick Newfoundland New Hampshire New Jersey New Mexico New Orleans New York New York and B All other places Nova Scotia  Ohio Oregon Pennsylvania Prince Edward's Isla Rhode Island St. Pierre, Miquelon Tennessee Texas Utah Territory Vancouver's Island Vermont Virginia West	rooklyn	*				13 6 13 8 13 6 13 8 12 10 12 10 13 0 13 8 13 3 12 10 13 0 12 10 13 1 13 8 13 0 12 10 12 10 12 10 13 1 13 8 13 10 12 10 13 1 13 8			
	All other places Montana Territory Nebraska Territory Nevada Territory New Brunswick Newfoundland New Hampshire New Jersey New Mexico New Orleans New York New York and B All other places Nova Scotia  Ohio Orlegon Pennsylvania Prince Edward's Isla. Rhode Island St. Pierre, Miquelon Tennessee Texas Utah Territory Vancouver's Island Vermont Virginia "West Washington Territory Winconsin	rooklyn	*				13 6 13 8 13 6 13 8 12 10 12 10 13 0 13 8 13 3 12 10 13 0 12 10 13 1 13 8 13 0 12 10 13 1 13 8 13 10 12 10 13 1 13 1 13 1			

ot of Council under which levied.	SPECIFICATION OF TAXES, DUTIES, &c.—continued.	Authority under which originally established.	At what Period
	ELECTRIC TELEGRAPH—continued.		
	Price per word.		
را	THE WEST INDIES. £ s. d. Antigua		
Ĭ	Barbadoes 1 4 8	•	
	Berbice		
[ ]	Cuba—Havanna 01 1 anama 01 1 1 1 0 14 11		
. []	" Cienfuegos 0 15 8		
·	, Santiago 0 17 1 , All other Stations		
	" Gauntanamo 0 16 4		
	,, Manzanillo		
	Dominica		
· .	Grenada 1 4 7		
	Guadaloupe	•	
	Martinique	' .	
· ·	Panama—Isthmus of		
	Porto Rico		•
i i	St. Kitts		-
,	St. Lucia	•	
.	St. Thomas		
į ļ	Trinidad 1 5 1	,	
	MADEIRA, St. VINCENT, AND SOUTH AMERICA.		
[]	By Brazilian Submarine Telegraph Company's direct cables—	<b>                                     </b>	
į	Madeira 0 11 10		
	St. Vincent 0 14 3 Brazil—Pernambuco 0 19 3		
	Bahia and Maranham 1 2 6		•
. []	Rio de Janeiro and Para		
	Santos, Santa Catarina, and Rio Grande du Sol		
	Other places 1 6 4		
	Uruguay—Monte Video 1 5 11 Other places 1 6 4		
	Argentine Republic—Buenos Ayres	ļ.	
į į	Other places 1 7 0		
	Chili		
Vict., No. 41	Arica and Tacna 1 12 3		
	Mollendo—Islay, Puno, and Araquipa	20 Vict., No. 41.	} 18 Dec., 186
-	Lima and Callao 1 16 9 Bolivia Autafagasta 1 14 7	Govt. Order.	).
	Malamana and has accompal for the Cilia in t		
	Telegrams can be accepted for the following places in South America, to be transmitted via New York and the West		
	Indies. They are forwarded by telegraph to Panama.		
. j.	from thence by post to Lima or Callao, and then tele-		
	graphed to destination. The words "Mail Penama, wire Lima," must be inserted, and paid for as far as Panama,		
	but are not charged for beyond. The charge will be as		•
. ]	follows;—(1) The rate from London to Panama, 11s. 6d per word; (2) postage from Panama to Lima or Callac,	ļ	
	1s.; (3) the rate from Lima or Callao to destination,	1	
. []	viz.:—	•	
· . []	Peru—Mullendo, Islay, Araquipa, Puno	<u>†</u> .	
	Iquique 0 8 3		,
	Chili—Caldera		
	La Serano, Coquimbo 0 11 0 Valparaiso and all other places 0 12 5	[ . ]	
	Argentine Republic-Buenos Ayres and all other places 0 14 3		
	Uraguay - Monte Video and all other places 0 17 7		
	Santa Catarina		
	Para, Pernambuco, Bah'a, Rio de Janeiro,	1.	
[]	Santos, and all other places	1	-
]]	SOUTH AFRICA.		
	Zanzibar 0 14 5 Mozambique and Delagoa Bay 0 15 6	1	
	Natal—Durban 0 15 5	<u> </u>	•
	Other places 0 15 7		
[ ]	Cape Colony, Transvaal and Griqualand West 0 15 9 Orange Free State	1	
			•
• []	POSTAGES. In future the postage on talegraphs for places out of Finance		
· []	In future the postage on telegrams for places out of Europe has been fixed as follows:—		
<b>.</b>	From Portugal and Gibraltar 0 0 10	į į	1
.	, Madeira. St. Vincent, and South America 0 1 0   0   0   0   1 3		•
[]	,, Great Britain 0 1 3 And from all other places, including China 0 1 6	J	•
	· · · · · · · · · · · · · · · · · · ·		

#### FEES.

No. 83.—SCHEDULE of Fees, &c., received by the several Officers in the respective Departments of the Government, specifying the authority under which they were originally established, and by which the present Rates were fixed, and at what period.

Authority under which levied, or hy which legalized.	SPECIFICATION OF FEES.	Authority under which originally established.	At what Period.
	COLONIAL SECRETARY'S OFFICE.		
Act of Council 6 Geo. IV., No. 20. (1 Nov., 1825)	£ s. d.  Transcript of all papers, per folio of 72 words 0 1 3	Govt. Order	12 Oct., 1811.
Govt. Notice of 26 July, 1849, and 30 Sept., 1853, in pur- suance of the Act of Council 11 Vict., No. 39 (Aliens)	For every certificate of Naturalization 1 1 0	Govt. Notice	26 July, 1849.
Crown Lands Alienation Act of 1861	LANDS OFFICE.  Fee on each Deed of Grant from the Crown £1 0 0		
	SURVEYOR GENERAL'S OFFICE.		· · · · · · · · · · · · · · · · · · ·
Govt. Notice, 12 Aug., 1858.	Fees from Licensed Surveyors—on examination of candidates	Govt. Notice	12 Aug., 1858.
Secretary for Lands, 17 Sept., 1869	From Candidates for employment as Volunteer Draftsmen 0 10 0	Secretary for Lands	17 Sept., 1869.
Govt. Notice, } 4 July, 1873}	For erecting Gates $$ $\left\{                                   $	Govt. Notice	4 July, 1878.
Secretary for Lands, 30 Dec., 1879	From Candidates for employment as Temporary Draftsmen 2 0 0	Secretary for Lands	31 Dec., 1879.
	<u></u>		
	COURT OF CLAIMS.  FOR EXAMINING AND REPORTING UPON CLAIMS TO GRANTS OF LAND, UNDER THE GREAT SEAL OF THE COLONY OF NEW SOUTH WALES.		
{	For every summons for witnesses, each summons containing four names, by the party requiring the same 0 2 6	)	•
Act of Council 5Wm. IV., No.	For every witness examined, or document or voucher produced in evidence; by the party on whose behalf examined or produced	Act of Council, 4 Wm. IV., No. 9	} 28 Aug., 1833.
21. (2 June, 1835)	For every one hundred words after the first hundred, additional	Act of Council, 5 Wm. IV., No. 6	} 18 July, 1834.
Act of Council,	For every certificate granted by Commissioners, of default, refusal to answer, or wilful withdrawing of any witness. 1 0 0	Ditto ditto, 5	Ditto ditto.
18 Vict., No. 11 { (4 Aug., 1854) }	For every final report, to be paid by the party or parties in whose favour report made	Wm. IV., No. 21, and 6 Vict., No. 11.	2 June, 1835.
	By the 10th section of the Act of Council 5 Wm. IV., No. 21, poor persons are allowed to appear and prosecute their claims without payment of any of the foregoing fees, if it shall appear to the Commissioners that they are not in a condition to pay the same.	;	

13 Vict., No. 45   Cate of Council   Color, 1849   For every search of copy of any deed, or of any memorial of deed, or will of one property   0   2   6   6   6   6   0   No. 2   3   3   3   3   3   1   1   1   1   1	Authority under which levied, or by which legalized.	SPECIFICATION OF FEES—continued.	Authority under which originally established.	At what Period.
Real Property   Secretarial copy or memorial of any dead for weightstation, including verifying the same and indorsement of receipt on original dead   0		REGISTRAR GENERAL'S OFFICE.		
For reselving every will or certified copy or memorial of any deed, for registration, including verifying the same and inforescent of receipt on original deed  For every scanch or forecast of no any deed, or of any memorial of the Comment of every grant of land hereafter issued granted shall not exceed 50 acres  For dite, where the quantity shall be over 30 but under 10 0 7 6 every granted shall not exceed 50 acres  For dite, where the quantity shall be over 30 but under 10 0 7 6 every search of copy of any grant of land.  For every search for only copy of any grant of land.  For every search for any copy of any grant of land.  For every search for any copy of any grant of land.  For every search for any memorial, will, or other writing, par fallo  For every folio of 90 words, exceeding six folios 0 0 8 every search for any memorial, will, or other writing, par fallo  For every search for will 0 1 0 1 0  *The feasior enrolment of grante of land are paid at the Lands 60 co, on the delivery of the grant, and are in addition to those payable for the preputation of the same.  It Vict., No. 38 (1 Oct., 1847).  Certified copies of grants, at per folio of 72 words 0 1 3  Certified copies of grants, at per folio of 10 deal of public company or copy of deed of settlement of public company or charter of incorporation per folio  For every search for copy of deed of settlement of public company or charter of incorporation per folio  For every search for copy of deed of settlement of public company or charter of incorporation per folio  For every search for copy of deed of settlement of public company or charter of incorporation per folio  For every search for copy of deed of settlement of public company or charter of incorporation of copy of deed of settlement of public company or charter of incorporation of copy of deed of settlement of public company or charter of incorporation of copy of deed of settlement of public company or charter of incorporation of copy of deed of settlement of public company or charte			,	
whether already made or to be thereafter made		For receiving every will or certified copy or memorial of any deed for registration, including verifying the same		
mader the Great Seal of the Colony, where the quantity granuled shall not exceed 50 acres		For every acknowledgment, before whomsoever made, and whether already made or to be thereafter made 0 10 0	,	•
Acts of Council 13 Vict., No. 38 (1 Oct., 1847).  Act of Council 13 Vict., No. 45 (12 Cot., 1847).  Act of Council 13 Vict., No. 45 (12 Cot., 1847).  Act of Council 13 Vict., No. 45 (12 Cot., 1847).  Act of Council 13 Vict., No. 45 (12 Cot., 1847).  Act of Council 13 Vict., No. 45 (12 Cot., 1847).  Act of Council 13 Vict., No. 45 (12 Cot., 1847).  Act of Council 13 Vict., No. 45 (12 Cot., 1847).  Act of Council 13 Vict., No. 45 (12 Cot., 1847).  Act of Council 13 Vict., No. 45 (12 Cot., 1847).  Act of Council 14 Vict., No. 45 (12 Cot., 1847).  Act of Council 15 Vict., No. 45 (12 Cot., 1847).  Act of Council 16 Vict., No. 45 (12 Cot., 1847).  Act of Council 17 Vict., No. 45 (12 Cot., 1847).  Act of Council 18 Vict., No. 45 (12 Cot., 1847).  Act of Council 18 Vict., No. 45 (12 Cot., 1847).  Act of Council 19 Vict., No. 45 (12 Cot., 1847).  Act of Council 10 Vict., No. 45 (12 Cot., 1847).  Act of Council 11 Vict., No. 45 (12 Cot., 1847).  Act of Council 13 Vict., No. 45 (12 Cot., 1847).  Act of Council 14 Vict., No. 45 (12 Cot., 1847).  Act of Council 15 Vict., No. 45 (12 Cot., 1847).  Act of Council 16 Vict., No. 45 (17 Vict., No. 45 (18 Vict., No.		under the Great Seal of the Colony, where the quantity		
(29) Dec. 1843).  3 Vic., No. 45 (12 Oct. 1849).  4 For every search of copy of any deed, or of any memorial of copy of any deed, or of any memorial of copy of any deed, or of any memorial of copy of any deed, or of any memorial of copy of any deed, or of any deed or of any deed of copy of any grant of land.  5 Vic., No. 22  6 For every search for any copy of any grant of land.  6 Geo.JV., No. 22  7 Vic., No. 27  8 For every search for any copy of any grant of land.  7 Vict., No. 16  8 For every extrained copy of memorial, or of any deed not exceeding six folios  For every folio of 90 words, exceeding six folios  7 For every extract from any memorial, will, or other writing, per folio  8 For every search for will  8 The fees for enrolment of grants of land are paid at the Lauds Office, on the delivery of the grant, and are in addition to those payable for the preparation of the amore.  11 Vict., No. 38 (1 Oct., 1847).  Certified copies of grants, at per folio of 72 words  Contract of incorporation on Deeps of Settlement of public company or charter of incorporation per folio.  Certified copies of grants, and are in addition to those payable for the preparation of the amore.  Charteres of Incorporation on Deeps of Settlement of public company or charter of incorporation per folio.  Certified copies of grants, at per folio of 72 words  Certified copies of grants, at per folio of 72 words  Certified copies of grants, at per folio of 62 stitlement of public company or charter of incorporation per folio.  Certified copies of proper deed of stitlement of public company or charter of incorporation per folio.  Certified copies of proper deed of stitlement of public company or charter of incorporation per folio.  Certified copies of proper deed of stitlement of public company or charter of incorporation per folio.  Certified copies of proper deed of stitlement of public company or charter of incorporation per folio.  Certified copies of proper deed of stitlement of public company or charter of incorporation of the prope				
(12. Oct. 1849). Act of the Parliament of New Act of the Parliament of New Act of the Parliament of New Act of the Parliament of New Act of the Parliament of New Act of the Parliament of New Act of the Parliament of New Act of the Parliament of New Act of Council 11 Vict., No. 4, 11 Vict., No. 4, 11 Vict., No. 4, 11 Vict., No. 6, 11 Vict., No.	(20 Dec., 1843),	For ditto, where the quantity shall exceed 300 acres 0 10 0	Proclamation	18 Jan., 1817.
South Wales 20 Vic., No. 27  For every examined copy of momorial, or of any doed not exceeding six folios	(12. Oct., 1849), { Act of the Par-	For every search of copy of any deed, or of any memorial of deed, or will of one property 0 2 6	6 Geo. IV., No. 22 5 Vict., No. 21.	16 Nov., 1825. 3 Jan., 1842.
For every examined copy of memorial, or of any deed not exceeding six folios	South Wales 20	For every search for any copy of any grant of land 0 2 6	7 Vict., No. 16.	20 Dec., 1843.
For every extract from any memorial, will, or other writing, per folio  For receiving and noting every will deposited for safe custody	-			
Per folio For receiving and noting every will deposited for safe custody.  For every search for will  *The fees for enrolment of grants of land are paid at the Lands Office, on the delivery of the grant, and are in addition to those payable for the preparation of the same.  Certified copies of grants, at per folio of 72 words 0 1 3  CHARTERS OF INCORPORATION OR DEEDS OF SETTLEMENT OF BANKING OR OTHER PUBLIC COMPANIES.  For every examined copy of deed of public company or £ s. d. Charter of incorporation, per folio For every search for copy of deed of settlement of public company or charter of incorporation or company or charter of incorporation		For every folio of 90 words, exceeding six folios 0 0 8		•
Custody				
*The fees for enrolment of grants of land are paid at the Lands Office, on the addivery of the grant, and are in addition to those payable for the preparation of the same.    Certified copies of grants, at per folio of 72 words 0 1 3				
Certified copies of grants, at per folio of 72 words	l	For every search for will 0 1 0	}	,
CHARTERS OF INCORPORATION OR DEEDS OF SETTLEMENT OF BANKING OR OTHER PUBLIC COMPANIES.  For every examined copy of deed of public company or charter of incorporation, per folio		* The fees for enrolment of grants of land are paid at the Lands Office, on the delivery of the grant, and are in addition to those payable for the preparation of the same.	, -	
Act of Council 13 Vict., No. 45 (12-Oct., 1849)  Acts of Council 13 Vict., No. 45 (12-Oct., 1849)  Acts of Council 13 Vict., No. 45 (12-Oct., 1849)  CERTIFICATES OF BAPTISMS, MARRIAGES, AND BURIALS.  For every search for certificates of marriages, baptisms, for every copy of such certificate for certi		Certified copies of grants, at per folio of 72 words 0 1 3	11 Vict., No. 38	1 Oct., 1847.
Act of Council 13 Vict., No. 45 (12-Oct., 1849)  CERTIFICATES OF BAPTISMS, MARRIAGES, AND BURIALS.  For every search for certificates of marriages, baptisms, £ s. d. and burials	[	CHARTERS OF INCOBPORATION OR DEEDS OF SETTLEMENT OF BANKING OR OTHER PUBLIC COMPANIES.		
Acts of Council 11 Vict., No. 4, 11 Vict., No. 58, and sections 2 and 3 of 14 Vict., No. 24, made permanent by 23 Vict., No. 9	13 Vict., No. 45 \	charter of incorporation, per folio 0 0 8 For every search for copy of deed of settlement of public	2 Vict 4 Vict., No. 13	17 Aug., 1838. 23 Sept., 1840. 20 Dec., 1843.
Acts of Council 11 Vict., No. 4, 11 Vict., No. 58, and sections 2 and 3 of 145 Vict., No. 24, made permanent by 23 Vict., No. 9		Certificates of Baptisms, Markiages, and Burials.		
11 Vict., No. 4, 11 Vict., No. 58, and sections 2   and 3 of 14   Vict., No. 24, made permanent by 23 Vict., No. 9		and burials 0 1 0	7 Vict., No. 16.	20 Dec., 1843.
and sections 2 and 3 of 144 Vict., No. 24, made permanent by 23 Vict., No. 9		REGISTRATION OF MORTGAGES OF SHEEP, CATTLE, AND HORSES, AND OF AGREEMENTS FOR THE PURCHASE OF WOOL		•
Act of the Par- liament of New   REGISTRATION OF LIENS ON CROPS.	and sections 2   and 3 of 14 < Vict., No. 24,   made perma-	For the registration of every agreement for the purchase of wool, or advances thereon 0 2 6  For the registration of every mortgage of sheep, cattle, and horses 0 2 6	7 Vict., No. 3. }	15 Sept., 1843.
liament of New		1 177.		•
liament of New	Act of the Par-	REGISTRATION OF LIENS ON CEOPS		
Vict., No. 10. For every entry	South Wales 26 Vict., No. 10. (Assented to, 9	## s. d. For every entry	26 Vict., No. 10	9 Dec., 1862.

uthority under which levied, or by which legalized.	SPECIFICATION OF FEES—continued.	Authority under which originally established.	At what Period.
•			
	REGISTRAR GENERAL'S OFFICE—continued.		· ·
	BIRTHS, DEATHS, AND MARRIAGES.		
19 Vict., No. 34 (3 Dec., 1855).	Every search in index	} 19 Vict., No. 34	1 Mar, 1856.
	REAL PROPERTY.	•	•
	FEES PAYABLE FOR THE PERFORMANCE OF THE SEVERAL ACTS, MATTERS, AND THINGS HEREIN SPECIFIED.		
	For hearing application to bring land under the provisions of this Act, or to be registered in respect to an estate of freehold of a deceased proprietor, to be paid to the Land Titles Commissioners, over and above the cost of all advertisements herein prescribed to be in such case published.		
	When the applicant is the original grantee, and the land has never been sold, mortgaged, encumbered, or made the		
 	subject of settlement		
	Ditto ditto exceeds £400 and does not 2 0 0		
	Ditto ditto exceeds £300 and does not exceed £400 1 10 0		
	Ditto ditto exceeds £200 and does not exceed £300 1 0 0  Ditto ditto when the value does not		
·	exceed £200 when the value does not 0 10 0		
	Contribution to Assurance Fund upon first bringing land under this Act, and upon the registration of an estate of freehold in possession, derived by settlement, will, or intestacy:—		
	In the pound sterling $0 \ 0 \ 0_2$		
ct of the Par- iament of New South Wales,	Other Fees:— For every certificate of title		
6 Vict., No. 9. Assented to, 7	or the transfer or surrender of a lease 0 10 0 Registering proprietor of any estate or interest derived by		
Nov., 1862)	settlement or transmission        1 0 0         For every power of attorney        0 10 0         For every registration abstract        1 0 0         For cancelling registration abstract        0 5 0	26 Viet., No. 9	7 Nov., 1862.
1863	For every revocation order		
	to caveator or caveatee		. 1
	For every map or plan deposited 0 5 0 5 0		
	For every instrument declaratory of trusts, and for every will or other instrument deposited 0 10 0		
1	For registering recovery by proceeding in law or equity, or re-entry by lessee		
	refusal of assignees to accept the same 0 10 0  For entering notice of marriage or death 0 10 0		
	For entering notice of writ, or order of Supreme Court 0 10 0 Taking acknowledgment of married women 0 5 0 Taking declaration in case of lost grant or other instrument,		
ļ.	or where production of duplicate is dispensed with 0 10 0  For the exhibition or return of any deposited instrument, or for exhibiting or returning deeds surrendered by applicant		
j	proprietor 0 5 0 For certified copy, first five folios of seventy-two words 0 5 0		
	For every folio, or part folio, after first five		
	When any instrument purports to deal with land included in more than one grant or certificate, for each registration		
6 Vict., No. 7	For any certificate of title which shall exceed in length six folios of seventy-two words each, a further sum of two shillings for each folio or part of a folio in excess of such		
	six folios, and if there shall be more than one diagram in such certificate, a further sum of one shilling for every such diagram after the first diagram.		`

Authority under which levied, or by which legalized.	SPECIFICATION OF FEES—continued.	Authority under which originally established.	At what Period.
		,	
	REGISTRAR GENERAL'S OFFICE—continued.		
	TRADE MARKS.	-	, •
Act of the Par- liament of New South Wales, 28 Vict., No. 9 (26 May, 1865)	Registration of Trade Mark          3 3 0         Inspection of Register          0 0 6         Transfer of Certificate          1 1 0	28 Vict., No. 9	<b>26 M</b> ay, 1865.
	-		
	CHIEF INSPECTOR OF SHEEP.		
	REGISTRATION OF BRANDS.		
	For registering any brand, including the cost of advertising such brand in the <i>Gazette</i> for two consecutive issues, and for publishing the same in the Brand Directory of the Colony, as follows, namely:—	al e	
	CATTLE.		
Act of the Par- liament of New South Wales, 30 Victoria, No.12 (5 Oct., 1866) To come into operation on and after 1 Jan- uary, 1867	Horses.  The proprietor of 1 animal and not exceeding 10 0 5 0 10 0 0 10 0 0 0 15 0 0 10 0 0 0 0 0 0 0 0 0 0 0 0 0 0	>30 Vict., No. 12	5 Oct., 1866.
-	For every search in any Register of Brands 0 1 0  For the transfer of any brand, one-half of the above rates respectively, according to the scale mentioned.  For any extract from the Brand Directory, Gazette, or		
	Brand Register, for the first hundred words, or portion thereof		
•			
		,	. ,

uthority under which levied, or by which legalized.	SPECIFICATION OF FEES—continued.	Authority under which originally established.	At what Period.
•			
•	SUPREME COURT.		
	COMMON LAW AND GENERAL JURISDICTION.	-	
· [	FEES PAYABLE TO THE PROTHONOTARY.  Administering oath of allegiance or office	٦.	
	On filing articles of clerkship		
İ	Affixing seal of Court to any commission or document 0 10 6 Every certificate under hand of a Judge 0 5 0 Ditto under hand of Prothonotary or Chief Clerk 0 2 6		
.	Every oath administered, whether in Court or by a Commissioner or Judge 0 1 0		
	And for marking exhibits attached to any affidavit (each such exhibit an additional sum of) 0 0 6	<u> </u>	•
·	On reference to the Prothonotary, Chief Clerk, or any Commissioner. For each attendance not exceeding two hours 1 1 0		
	For every additional hour 0 5 0 For his report or award thereon 1 1 0		
ļ 1	The like where very special		
	taking down and certifying the same):—The like fees.  If required to attend at any other than his own office or residence (over and above his actual and necessary		•
	travelling expenses) an additional 0 10 6 Every recognizance, of whatever kind 0 5 0		
	For each name beyond the first 0 2 6 For every office search 0 1 0	<del> </del> -	
	The like (judgments), and additional fee for every term beyond the first 0 0 4		
	For every Judge's summons 0 1 0 If with stay of proceedings	•	
İ	Entering case in clerk's list		
	Order to plead double, or for examination of witnesses 0 1 0 In other cases 0 2 6	-	
y the Judges of the Supreme	Filing affidavits in Chambers 0 0 6 For rule of Court		
Court, in pur-	Taxing costs, whether in actions or between attorney and client 0 5 0 If exceeding one hour	By Chief Justice	) 1
powers given them by the Act	Where the bill exceeds thirty folios, for every thirty folios above the first thirty	Sir Francis For- bes, under the	j
of Parliament \ 9 Geo. IV., cap.	Taxing interlocutory costs	authority of the Act of Parlia-	
83, sec. 16; and     Act of the Co- lonial Legisla-	Chambers, or bill of costs; return to any writ, or paper, or writing not specified 0 1 0	ment 4 Geo. IV., c. 96. •• • • •	J
ture 4 Victoria, No. 22, sec. 23	Filing notice of motion for new trial, nonsuit, or in arrest of judgment; or return to any special writ 0 2 6	. [	
10, 22, 500, 201,	Entering any case or matter in the Prothonotary's paper, including demurrers, rules nisi, new trial applications,		
	special cases, appeals and applications, or motions, or any writ of certiorari, extent, habeas corpus, quo warranto, or mandamus 0 2 6		
	All office copies, per folio of 72 words (and for certifying any such copy. 1s.)		
· []	Writ of habeas corpus		
. []	Mesne process in an action (including the writ of scire facias) 0 5 0 Every subpœna	.	
	Any other writ issuing in an action 0 5 0  Entering appearance 0 3 6  On putting in special bail	-	
· il	On putting in special bail          0 5 0         Filing exception to bail          0 2 6         On justifying bail          0 5 0		
	Withdrawing any pleading 0 5 0 Entering cause for assessment on trial 0 10 0		•
	Entering every verdict, or judgment of nonsuit 0 2 0 On præcipe for any judgment by default 0 5 0		
. [	Signing judgment after verdict		
-,	Ditto on warrant of attorney		
·	attorney		
	On every trial or assessment of damages, crier, courtkeeper, and tipstaves 0 7 6		
	Every witness sworn on any such trial or assessment (to crier) 0 0 6  Every exhibit, at trial or on assessment 0 1 0  Taking down evidence on trial, per folio of 72 words 0 1 0  Entry of any suggestion on the record 0 2 6		
tet of Council, 10 Vic., No. 10 (Assented to, 30th Oct., 1846)	All Court fees in actions for sums not exceeding £30 are abolished.		

Authority under which levied, or by which legalized.	SPECIFICATION OF FEES—continued.		Authority under which originally established.	At what Period.
	SUPREME COURT—continued.	•		-
	ECCLESIASTICAL JURISDICTION.			•
	FEES PAYABLE TO THE CURATOR OF INTESTATE ESTATES.			
	Intestacies; where effects are collected by authority of the Court	:		,
,	For every order to collect, where effects shall appear to be £		۱ .	
Act of Council 11 Vict., No. 24	above £50  Where effects shall appear to be £50 or under  For every order to pay money, if £10 and under £20  If £20 and under £50  And on every £100 above the first  For every common order  For every special order  For every office copy, 3d. per folio.	7 6 5 0 2 6 5 0 10 0 2 6 2 6 5 0		
	On every audit of accounts, including the direction to invest assets, if the amount which shall have been in the Curator's hands be under £20	5 0 7 6 10 0 2 6 2 6		,
	MEMORANDUM.—The whole of the preceding fees (which are inclusive of all fees and affidavits for filing of the petition and order, the taking of the bond and oath, and every other incidental matter) are paid in each instance on the order, whether in cases of probate, orders to collect, or letters of administration.  On all moneys collected by the Curator of Intestate Estates, a commission at the rate of 5 per cent., which is paid into the Colonial Treasury.  If collected by an agent, an allowance of 3 per cent. is made out of such commission, as a remuneration for his services.			. •
.	PAYABLE TO THE PROTHONOTARY.			•
1	Miscellaneous Matters.	•		. *
Act of Parlia- ment 9 Geo. IV., cap. 83, and Act of the Colonial Legislature, 4 Vict., No. 22	On every exhibit annexed to or forming part of any libel, plea, or answer  For taking down every account of debt, and reporting upon the same  For setting down a cause for hearing	0 8 0 6 1 0 5 0 2 6 5 0 1 0 3 0 10 0 2 0 5 0 6 0 6 0 6 0 6 0 6 0 6 0 6 0 6	Act of Parliament 4 Geo. IV. cap. 96	} 1824.
	EQUITABLE JURISDICTION.			
	FEES PAYABLE TO THE MASTER.			
	Filing any affidavit (whether to be used in Court or before the Master)	3 0 1 0 2 6 2 6 1 0		
	Filing charge, state of facts, proposals, or similar matter	2 0 5 0 2 6	-	
-	U autocom, or male of autocomment, or il, 18		ٔ ۔	

Authority under which levied, or by which legalized.	SPECIFICATION OF FEES-continued.	Authority under which originally established.	At what Period.
	SUPREME COURT—continued.		
	SUIREME COURT—conumuca.		
	EQUITABLE JURISDICTION—continued.		
	FEES PAYABLE TO THE MASTER—continued. £ s. d.  Every special injunction, writ of ne exeat coloniâ, seques-	-	
	tration or writ of assistance		
	Office copy thereof		·
	re-hearing		
	Filing answer or any pleading 0 5 0 Entering appearance each defendant 0 2 6		•
Act of Parlia- ment 9 Geo. IV,	Setting down a cause		
cap. 83, and	On every exhibit to affidavit, or on taking accounts before the Master		
Act of the Co- lonial Legisla- ture 4 Vict.	Every bond or recognizance		
No. 22	Examination of any party or witness, inclusive of oath 0 2 6 If above one hour 0 4 0		
	If above two hours		
	Grant of person or estate, or both, including enrolment 1 1 0 Where value of property exceeds £500 2 2 0		4
-	Every revocation, including enrolment		
	above table, which would in England be done and transacted in the High Court of Chancery, the like fees are in this Court demanded and taken as may lawfully be		
- }	demanded and taken in the said Court of Chancery.  For filing a claim.		. ,
j	For sealing every writ of summons 0 5 0 For filing a caveat		
Act of Council	For every order on the hearing of a claim, or on further directions		•
16 Vict., No. 13.	For every office copy thereof		
	For appearances, certificates, &c., and for other orders and office copies, the same fees as are now received by the Master in Equity.	Act of Parliament	
By the Judges, under the autho-	For every summons in Chambers 0 2 6	4 Geo. IV, cap. 96	,
rity of the Act	For every order in Chambers 0 7 6 For entering appearance, each defendant 0 1 0		
Vict., No. 7	COMMON LAW AND GENERAL JURISDICTION.		•
	Sheriff's Office.		
	For the service of a summons (besides mileage to bailiff), each defendant		
	post) 0 0 6 On caption of any defendant, under ca. re 0 10 6		•
	Service of foreign attachment (besides mileage to bailiff), each garnishee		
	On every bail bond		
	miles		
Act of Parliament 9 Geo. IV, cap. 83,	Attending a view within five miles of Sheriff's Office 1 1 0 Attending a view at a greater distance 2 2 0 Mileage to Sheriff, per mile 0 1 0		:
and Act of the Colo- nial Legislature	Receiving and entering every writ of execution 0 1 0 On every warrant 0 1 0		
4 Vict., No. 22	The like for special warrant	lj l	,
	writ            0 2 6           On every enlargement of return           0 1 0           Drawing and inserting every advertisement           0 5 0	. :	
	Office copy of any document, per folio of 72 words		
	Attending every inquisition (in lunacy, or as to property, &c.)		
·.	Executing process or attachment		
	Executing every writ of fi. fa., ca. sa., or Judge's warrant, 5 per cent. on the first £100, and 2½ per cent. above that.	l i	
Į.	Executing every writ of hahere facias, the like on the amount of rent or annual value.		

Auhority under which levled, or by which legalized.	SPECIFICATION OF FEES—continued.	l	Authority under which originally established.	At what Period.	
					٠.
<b>,</b> , .	SUPREME COURT—continued.				
	COMMON LAW AND GENERAL JURISDICTION-co	ntinued.			•
		£ s.	đ.		
	Sheriff's Office—continued.			•	
	Bailiff's Fees.				
	Mileage or service of summons, and for executing any writ (out only)  But if defendant served at same time with two writs, each writ, per mile  Or if with more than two writs, each writ, per mile  Ditto, conveying any party to gaol, per mile  Possession money, per diem  Caption fee, each person taken	0 0 0 0 0 0 0 1 0 4 0 10	6 4 0 0		
	.`				·
	FRES TAKEN BY THE PROTHONOTARY.	•	-		
• n	Bills of Sale.		`		
Act of Council 19 Vict., No. 2 (18 July, 1855).	For searching the registers or bills of sale, for every search against one person	0 0 0 1 0 2	0	} 19 Vict., No. 2	18 July, 1855.
	EQUITABLE JURISDICTION.	*.			
:	Arrest upon any warrant or attachment	0 5	0	1	
	Producing a person at the bar of the Court Travelling expenses per mile (out only)	0 2 0 0	6		
	COMMISSIONERS OF THE SUPREME COURT FOR TAKING AFFIDAVITS OR RECOGNIZANCES AND ACKNOWLEDGMENTS.				
Act of Parlia- ment9 Geo. IV., cap. 83, and Act of the Colonial Legislature 4 Vict., No. 22	Every oath administered in the country Ditto in town And for marking exhibits attached to any affidavit (each such exhibit an additional sum of).  Every oath not being at his own office or residence. Ditto if above a mile beyond the Commissioner's residence (over and above his actual and necessary travelling expenses).  Every examination of a witness, or other person (including taking down and certifying the same), for each attendance not exceeding two hours For every additional hour If required to attend at any other than his own office or residence (over and above his actual and necessary travelling expenses) an additional  Every recognizance, of whatever kind For each name beyond the first.  For executing any writ of trial or inquiry, including summoning of assessors.	0 0 0 5 1 1 1 0 5 0 2 0 2	0 6 0 0 0 0 6	Act of Parlia- ment4Geo.IV., cap. 96	1824.

athority under which levied, or by which legalized.	SPECIFICATION OF FEES—continued.	Authority under which originally established.	At what Period.
, ,	SUPREME COURT—continued.		,
	DIVORCE AND MATRIMONIAL CAUSES COURT.		
	Scale of Fees—to be taken in the Registrar's Office.		
ſ	Filing.  Every petition $\pounds$ s. d. 0 5 0  Every answer, reply, or other pleading or statement in nature	)	
	of a pleading		•
	of any such order		
	Entering.  Appearance		. <del>-</del>
	Issue of Writs, &c. Signing and sealing every citation	 	
	Every writ of fieri facias attachment, or other writ not herein specially provided for		
	Decrees and Orders.   For every decree		
udge of the	Settling.  Every advertisement		
suance of power vested in him by the 44th section of the Act 36 Vic. No. 9.	fifteen folios	Act 36 Vic. No. 9 came into opeation	3 March, 18 1 July, 1873
	Ouths and Exhibits.  For each oath administered		
	Miscellaneous.           For setting down cause for hearing          0 10 0           For setting down motion or other application          0 5 0           Every office search          0 1 0           If same exceed half an hour          0 2 6           Receiving or handing over exhibits or other documents		
	deposited, and comparing same with schedule		
·	FEES-to be taken in Judge's Chambers.		
	Memo.—All affidavits filed with the Associate, and used before the Judge in Chambers, are to be forwarded by the Associate to the Registrar forthwith, after the application to which they relate shall have been disposed of. For any other proceeding or business not above specifically provided for, the same fees as for like or analogous proceedings at Common Law or in Equity, as the case may	,	-

Authority under which levied, or by which legalized.	SPECIFICATION OF FEES—continued.	Authority under which originally established.	At what Period.
	COURT OF INSOLVENCY.	]	-
	FEES TAKEN BY THE CHIEF COMMISSIONER AND OTHERS IN INSOLVENT ESTATE PROCEEDINGS.		
	CHIEF COMMISSIONER.		÷
ſ	Upon filing every petition by a person surrendering his estate as insolvent, including the Chief Commissioner's order thereon,	)	·
	where the assets shall appear not to exceed £100 2 6 When above that amount	-	
	For drawing and inserting each advertisement, besides the		
.	expenses paid for advertising, when required to be done by him 2 6		
	Upon receiving and filing every petition against a person having committed an act of insolvency		
·	For every affidavit used therewith 1 0		
	For the Chief Commissioner's order thereon		
	For every summons of debtor to show cause		
·	For every examination taken on the hearing, per folio of ninety words		
·	For every person examined or document exhibited 1 0		
· [	For making up and recording the judgment thereon 5 0	j j	
	For taxing costs in any case (same as in the Supreme Court Office).		
	For making every necessary application and report to the Court, or a Judge, or the Chief Commissioner, and minute of the order thereon		
	For every warrant of attachment of movable property 2 6	By the Judges of the Supreme	
	For every summons for the attendance of a person to give evidence or be examined	Court, under the authority of the Act of the Colo-	
Act of Council 7 Vict., No. 19 (21 Dec., 1843,	For every certified extract from, or copy of proceedings relating to, insolvent estates, of less than ninety words 2 6	nial Legislature, 5 Vict., No. 17. See Rules and	
and 25 Vict., No. 9)	And above that number, per folio 0 4	Orders of the Supreme Court,	•
	For every inspection of proceedings in each estate not exceeding half an hour	published in the New South Wales Government Ga-	
	For every summons or other process for procuring the attendance of any person before the Court, or any Judge, or before the Chief Commissioner (same as in the Supreme Court Office in similar cases).	zette, dated .	4 Jan., 1842.
,	CHIEF AND OTHER COMMISSIONERS.		
	For presiding at meeting of creditors, in estates under £100 assets	7 Vict., No. 19.	•
	For every proof of debt, to be paid by the person offering it  For swearing every affidavit, by the party sworn		
	For making up the minutes, and reporting when necessary the proceedings at any meetings of creditors		
.	MESSENGERS' FEES.		
	For making every attachment of person or property (the same as now paid for service of civil process of the Supreme Court, and mileage).		
.	For making inventory and notice, and report to Commissioner 2 6 Copy of ditto		
	SHERIFF'S FEE.		
	For registering every order for sequestration, and delivering to Chief Commissioner		•
	· · · · · · · · · · · · · · · · · · ·		

Authority under which levied, or by which legalized.		Authority under which originally established.	At what Period.
			•
	FEES TAKEN BY THE REGISTRARS OF THE SEVERAL DISTRICT COURTS.		
	For filing every plaint, issuing summons, &c In cases not exceeding £5 0 3 6 In cases not exceeding £10 0 6 0 In cases not exceeding £30 0 10 0 In all other cases 0 1 0 0 In cases not exceeding £5 0 1 0 In cases not exceeding £5 0 1 0 In cases not exceeding £5 0 1 0 In cases not exceeding £5 0 1 0 In cases not exceeding £30 0 1 0 In cases not exceeding £30 0 1 0 In all other cases 0 2 0 In cases not exceeding £5 0 2 0 In cases not exceeding £10 0 2 0 In cases not exceeding £10 0 2 0 In cases not exceeding £10 0 2 0 In cases not exceeding £10 0 2 0 In cases not exceeding £10 0 2 0 In cases not exceeding £10 0 5 0		
Governor & Ex- ecutive Council, 27 Jan., 1871, 23 Mar., 1871 (under Act 22 Vict., No. 18.)	execution $ \begin{array}{c ccccccccccccccccccccccccccccccccccc$	≥22 Vict., No. 18	- 12 Nov .,1858.
	For every writ of attachment, in cases not exceeding £30 0 2 6  "" in all other cases 0 3 6  For every copy of execution against lands, in cases not exceeding £30 0 2 6  "" in all other cases 0 3 6  Bailiff's notice of execution, in cases not exceeding £100 0 1 0  "" in all other cases 0 2 0  For issuing every ca. sa. {In cases not exceeding £10 0 1 0  In cases not exceeding £30 0 2 6  In all other cases 0 2 0  For filing every notice of appeal 0 5 0  "" jury fee 2 0 0		•
•	· · · · · · · · · · · · · · · · · · ·	·	
:	GOVERNMENT PRINTING OFFICE.		
By Notice in the Govt. Gazette, dated 6 Jan., 1860, and by Colonial Trea- <surer, 1863<="" 1871,="" 1878.="" 19="" 3="" and="" by="" colonial="" july,="" nov.,="" td="" treasurer,=""><td>"Government Gazette."  To Subscribers, £1 10s. per annum; 17s. 6d. per half-year; 12s. 6d. per quarter; 5s. per month; single copies for current year, 6d.; previous years, 1s. each.  Advertisements.  At the rate of 3s. for the first eight lines (or under), and 3d. for every additional line.  Parliamentary Papers.  To Subscribers, £2 10s. per annum</td><td>Governor, by Notice in Govt. Gazette, and Colonial Treasurer</td><td>6 Jan., 1860. 19 July, 1871, and 19 Nov., 1878. 4 July, 1861.</td></surer,>	"Government Gazette."  To Subscribers, £1 10s. per annum; 17s. 6d. per half-year; 12s. 6d. per quarter; 5s. per month; single copies for current year, 6d.; previous years, 1s. each.  Advertisements.  At the rate of 3s. for the first eight lines (or under), and 3d. for every additional line.  Parliamentary Papers.  To Subscribers, £2 10s. per annum	Governor, by Notice in Govt. Gazette, and Colonial Treasurer	6 Jan., 1860. 19 July, 1871, and 19 Nov., 1878. 4 July, 1861.
By Colonial Secretary, 29 Oct., 1879.	sheet, beyond four sheets.  PABLIAMENTARY DEBATES.  To Subscribers, £2 2s. per Session	By Colonial Secretary	} 29 Oct., 1879.
By Notice in the Govt. Gazette, dated 15 Dec., 1865	POUNDKEEPERS.  For each animal described, 1s		} 27 Oct., 1875.

<del></del>			<del></del> _
Authority under which levied, or by which legalized.	SPECIFICATION OF FEES—continued.	Authority under which originally established.	At what Period.
		, ,	
٠.	CORONERS.	`	
Act of Council, 6 Geo. IV, No. 20 (1 Nov., 1825)	Upon every inquisition taken upon view of the body slain, of the goods and chattels of him that is the slayer and murderer, if he have any	Govt, Order	6 March, 1822.
·		•	
	ORDNANCE STOREKEEPER.		
·	RATES OF LIGHTERAGE FROM SHIPS OR VESSELS BY WHICH EXPLOSIVES ARE IMPORTED.		
	For each package containing Cartridges (small ammunition)  s. d. 0 4		
	For each barrel or package containing 51 lbs. loose Gunpowder and upwards to 100 lbs., and for each package of Canister-powder containing 48 lbs. and upwards 0 3		
	For each barrel or package containing 50 lbs. loose Powder and under, and for each package of Canister-powder containing under 48 lbs		
	Any other explosive to be liable to similar charges; but if the rates in any case shall not amount to 7s. 6d., the minimum charge, instead of the above rates, shall be		
	RATES OF CHARGES FOR DELIVERY OF GUNPOWDER FROM MAGAZINES BY LAND AND WATER, TRANSPORT OR SEPARATELY (AS THE CASE MAY BE).		
40 Vic. No. 1 (27 June, 1876)	For one or any number up to ten barrels or packages, each containing not more than 50 lbs. of Gunpowder, but not exceeding 10 packages, to be conveyed by land and water at one time on each person's order, the minimum charge to be	}40 Vict., No. 1.	27 June, 18 <b>76.</b>
	For every barrel or package, each containing not more than 50 lbs. of powder in excess of 10 packages conveyed by land and water, at per package 0 4		
	For one or any number up to ten of barrels or packages, each containing 51 lbs. of Gunpowder and up to 100 lbs., but not exceeding 10 packages, to be conveyed by land and water at one time on each person's order, the minimum charge to be		
	For every barrel or package, each containing 51 lbs. of powder and up to 100 lbs. in excess of 10 packages, to be conveyed by land and water, at per package 0 8		
	And in cases of land carriage (exclusive of railway carriage) and water transport being separately done in either of the foregoing cases, the charges shall be at half the rates hereinbefore stated.		
	Any other explosive to be liable to similar charges.	J	-
		-	
<del></del>		<u> </u>	<del>`</del>

Authority under which vied, or by which egalized.	SPECIFICATION OF FEES—continued.	Authority under which originally established.	At what Period.
40 Vic., No. 1 { (27 June, 1876)	ORDNANCE STOREKEEPER—continued.  RATES OF STORAGE.  For each barrel or package containing upwards of 50 lbs. of Gunpowder, for any period not exceeding six weeks 0 6 Gunpowder, for any period above six weeks, per week 0 1 For each barrel or package containing 50 lbs. and under of Gunpowder, for any period not exceeding six weeks 0 3 For each barrel or package containing 50 lbs. and under of Gunpowder, for any period above six weeks, per week Any other explosive to be liable to similar charges.  Fees for Licenses.  For every license granted for a magazine £ s. d. 2 0 0 For every special license 1 0 0 10 0 For every ordinary license		27 June, 1876
27 Vict., No. 9 (14 April, 1864) }  Proclamation, dated 20 Jan., 1880	CATTLE EXPORT ACT.  For every head of cattle examined, 1s	27 Vict., No. 9  3 Wm. IV, No. 5 5 Wm. IV, No. 19 6 Wm. IV, No. 10 2 Vict., No. 22 3 Vict., No. 22 8 Vict., No. 3 9 Vict., No. 10 10 Vict., No. 27 18 Vict., No. 27 18 Vict., No. 27 22 Vict., No. 10 24 Vict., No. 9 27 Vict., No. 3 27 Vict., No. 6 29 Vict., No. 6 19 Vict., No. 6 29 Vict., No. 13 30 Vict., No. 16	31 Aug., 1832. 28 Oct., 1834.
By Act of Council 14 Vic., No. 30, and Orders and Regulations of 3 Dec., 1864	Owners to pay an annual rate of 5s. for every 100 head of large stock or portion of 100, and 1s. for every 100 sheep or portion of 100, but no rate to be levied upon any owner of less than 500 sheep or 100 head of large stock.  (The term "Large Stock" to include bulls, cows, oxen, steers, heifers of calves, or any horses, mares, geldings, fillies, foals, asses or mules.)  GLEBE ISLAND ABATTOIR.  SLAUGHTERING FEES—(Reserved Abattoir).  For every ox, cow, bull, heifer, or steer (including an Inspection Fee of 3d.)  For every calf (including inspection fee)	t .	22 Aug., 1860. 22 Aug., 1860. 1 June, 1861.
Act of Council 5 Wm. IV, No. 1 (4 July, 1834))	CATTLE INTENDED FOR SLAUGHTER.  IN THE SEVERAL TOWNS THROUGHOUT THE COLONY TO WHICH THE PROVISIONS OF THE ACT OF COUNCIL 5 WM. IV, No. 1, HAVE BEEN EXTENDED.  For the inspection of each and every head of cattle intended to be slaughtered for sale		20 May, 1811. 15 Mar., 1830. 15 Mar., 1832.

Authority under which levied, or by which legalized.	SPECIFICATION OF FEES—continued.	Authority under which originally established.	At what Period.
	TARDERODO OF MATERIA	1	
	INSPECTORS OF WEIGHTS AND MEASURES.		
	FOR EXAMINING, COMPARING, AND STAMPING ALL WEIGHTS AND MEASURES WITHIN THEIR RESPECTIVE JURISDICTIONS.		
	·	-	
	Brass Iron Or other Metal	•	•
	Weights. Weights except Brass.		
[	g cwt each 0 9 0 3		
	$ \begin{array}{cccccccccccccccccccccccccccccccccccc$	16 Wie No 94	D 10¢á
	Under a stone	16 Vic., No. 34	Dec., 1852.
	Set of 1 lb and under ,   0 2 0 2		
Act of Council 16	WOODEN MEASURES. Bushel each 0 3		
Vic., No. 34 ( (21 Dec., 1852).	Bushel		,
	Yard		,
	COPPER OR OTHER METAL MEASURES OF CAPACITY OF LIQUIDS. 5 gallons each 1 0	Act of Council	24 Aug., 1832.
	$\begin{array}{cccccccccccccccccccccccccccccccccccc$	3Wm. IV, No. 4	
	$egin{array}{cccccccccccccccccccccccccccccccccccc$		
, [	$\stackrel{\frac{1}{2}}{1}$ quart and under	]	
			•
!	DRUNKARDS PUNISHMENT ACT.		
Act of the Par- liament of New South Wales, 30 Vict., No. 5 (24 Sept., 1866).	Any person found drunk in any highway, street, road, or public place, liable, on conviction, to a fine or penalty not exceeding twenty shillings.  Drunk and disorderly persons, on conviction, liable to a fine or penalty not exceeding forty shillings.	30 Vict No. 5	24 Sept., 1866.
-			
	CLERKS AT POLICE OFFICES AND PETTY SES		
	SIONS, AND CLERKS OF MAGISTRATES ACTING SINGLY.		
	Summons, copy and serving	h .	
[]	Subpæna, not including more than four names	1 t	
	Copies of subpœnas to serve, each		
	Copies of subpœnas to serve, each		
Wm. IV, No. 5	Copies of subpœnas to serve, each		
	Copies of subpœnas to serve, each Drawing affidavits and informations in cases within the jurisdiction of the Magistrates, not exceeding one folio of 72 words For every additional folio Swearing the same Swearing any other affidavits, affidavits for military and naval pensions excepted Warrants to apprehend, in cases not felonious Recognizance, and notices of the nature thereof  0 4  1 0  2 6  3 6  4 0  5 0	Proclamation	28 Oct., 1824.
	Copies of subpœnas to serve, each Drawing affidavits and informations in cases within the jurisdiction of the Magistrates, not exceeding one folio of 72 words For every additional folio Swearing the same Swearing any other affidavits, affidavits for military and naval pensions excepted Warrants to apprehend, in cases not felonious Case Secondary and notices of the nature thereof Warrant to distrain under Penal Acts Order of a Justice or Justices. Drawing any other document required in the discharge of the	Proclamation	28 Oct., 1824.
Wm. IV, No. 5	Copies of subpcenas to serve, each Drawing affidavits and informations in cases within the jurisdiction of the Magistrates, not exceeding one folio of 72 words For every additional folio Swearing the same Swearing any other affidavits, affidavits for military and naval pensions excepted Warrants to apprehend, in cases not felonious Recognizance, and notices of the nature thereof Warrant to distrain under Penal Acts Order of a Justice or Justices Drawing any other document required in the discharge of the police duties not enumerated above, per folio of 72 words Opy of proceedings, per folio of 72 words Opy of proceedings, per folio of 72 words Opy of proceedings, per folio of 72 words Opy of proceedings, per folio of 72 words Opy of proceedings, per folio of 72 words Opy of proceedings, per folio of 72 words Opy of proceedings, per folio of 72 words Opy of proceedings, per folio of 72 words Opy of proceedings, per folio of 72 words Opy of proceedings, per folio of 72 words Opy of proceedings, per folio of 72 words Opy of proceedings, per folio of 72 words Opy of proceedings, per folio of 72 words Opy of proceedings, per folio of 72 words Opy of proceedings, per folio of 72 words Opy of proceedings, per folio of 72 words	Proclamation	28 Oct., 1824.
Wm. IV, No. 5	Copies of subpenas to serve, each	Proclamation	28 Oct., 1824. 24 Aug., 1832.

Authority under which levied, or by which legalized.	SPECIFICATION OF FEES—continued.	Authority under which originally established.	At what Period.
·			
-	REGISTRATION OF DOGS.	:	
	PAYABLE ANNUALLY.	• ,	
Act of Council 67 Wm. IV, No. 4 (25 Aug., 1835)			,
Amended by Act of the Parlia ment of New South Wales, 39 Vict., No. 6, 22 July, 1875. Came into force 1 October.	For each dog	Act of Council, 11 G. IV, No. 8 Act of Council, 2 W. IV, No. 8	14 April, 1830, 29 Feb., 1832
·	<del></del>		
	IMPOUNDING.		
	RATES OF DAMAGE TO BE CHARGED FOR TRESPASS.		`,
	In any		
	In any paddock of grass on crowing enclosed by a sufficient fence enclosed by a sufficient grant fence enclosed by a sufficient grant fence enclosed by a sufficient fence enclosed by a sufficient fence enclosed by a sufficient fence enclosed by a sufficient fence enclosed by a sufficient fence enclosed by a sufficient fence enclosed by a sufficient fence enclosed by a sufficient fence fe	•	
	fence.	•	
	For every horse, mare, gelding, colt, filly, ass, mule, bull, cow, ox, heifer, steer, calf 1 0 4 0	}	
	For every ram, ewe, sheep, or lamb 0 1 0 4		
	For every pig \\ You is a constant of the constant of th		
	Entire horses and bulls above the age of one year, each £5. (In addition to authorized poundage fees.)		
tAct of the Par			•
liament of New South Wales, 29 Vict., No. 2.	RATES OF MILEAGE FOR DRIVING OR TAKING ANIMALS TO THE POUND.		
20 June, 1865.* *Came into opera-	Per Mile.	Government Order Acts of Council—	21 Sept., 1811.
tion, 1 July, 1865 Amended by Act, 32 Vict., No. 11, 30 Mar., 1869	Every horse, mare, gelding, bull, cow, ox, heifer, steer, calf	4 Wm. IV, No. 3 19 Vict., No. 36.	12 July, 1833. 18 Dec., 1855.
	Every 100 rams, ewes, sheep, or lambs, or under that number	-	
	Every goat		
	Note.—The term "cattle" to include bulls, cows, oxen, heifers, steers, and calves.  The term "horses" to include horses, mares, geldings, colts and fillies, asses, mules, and foals.  The term "sheep" to include rams, ewes, wethers, and lambs.  The term "animal" to include cattle, horses, sheep, goats, and swine, whether one or more.		

#### ACCOUNTS, WEIGHTS, AND MEASURES.

No. 84.

ACCOUNTS KEPT IN

ACCOUNTS KEPT IN

Britain, as regulated by the Act of Council 16 Victoria, No. 34.

The Weights in use are the Standard Imperial Weights of Great
Britain, as regulated by the Act of Council 16 Victoria, No. 34.

Measures.

The Measures in use are the Standard Imperial Measures of Great Britain, as regulated by The Act of Council 16 Victoria, No. 34.

#### COURSE OF EXCHANGE.

No. 85.—RETURN showing the Rate per Cent. per Annum Discount on Local Bills, and the Rate of Exchange on Bills on London, in the Year 1882.

				inondon, in the real re				
	•	Peri	od.		. Rate of	Exchange o	n Bills on L	ondon.
BANKS	•	From	То	Rate per Cent. per Annum Discount on Local Bills. (Ranging from under 95 days to above 126 days currency.)	Maximum Purchase Rate.	Minimum Purchase Rate.	Maximum Selling Rate.	Minimum Selling Rate.
New South Wales	{	1 Jan. 7 Mar. 21 July 24 Nov.	6 Mar. 20 July 23 Nov. 31 Dec.	6, 7; and 8 6, 7, and 8 7, 8, and 9	៖ disc	₹ disc	§ prem.	t prem.
Commercial		1 Jan. 17 July 1 Dec.	16 July 30 Nov. 31 Dec.	5, 6, and 7 6, 7, and 8 7, 8, and 9	St. par. disc disc	Par	1 prem. 1 prem. 3 prem. 3 prem	
Australasia		— Jan. — July — Nov.	July Nov. Dec.	5 6, 7, and 8 7, 8, 9, and 10	ੇ ਫ਼ੈ disc	å disc.	½ prem.	³ prem.
Union of Australia	{	1 Jan. 30 May 18 Nov. 1 Jan.	29 May. 17 Nov. 31 Dec.	5, 6, and 7 6, 7, and 8 7, 8, and 9	¼ prem.	है disc	₹ prem.	‡ prem.
Australian Joint Stock	}	21 Feb. 22 Aug. 1 Jan.	21 Feb. 22 Aug. 31 Dec. 1 May	5, 6, and 7 6, 7, and 8 7, 8, and 8 5, 6, and 7	½ disc	disc	₹ prem.	‡ prem.
. London Chartered	}	1 May 15 July 16 Oct. 1 Jan. 1 June 23 Oct. 5 Dec.	15 July 16 Oct. 31 Dec. 1 June	5½, 6, and 7 6, 7, and 8 7, 8, and 9 	\frac{1}{4} \text{disc} \frac{1}{4} \text{disc} \frac{1}{2} \text{disc} \frac{1}{2} \text{disc}	‡ disc ‡ disc	3 prem.	d prem. prem. prem. prem. prem. prem.
English, Scottish, and Chartered	Australian	I Jan. I July I Nov. I Jan.	I July I Nov. 31 Dec. 22 June	7, 8, and 9)	Par	½ disc	$\frac{3}{4}$ prem.	₹ prem.
Oriental Chartered .	}	22 June 24 Nov. 1 Jan.		6, 7, and 8 { 7, 8, and 9}	Par '	disc	3 prem.	₹ prem.
Cit <b>y</b>		I June 20 Nov. I Jan. 5 May			disc	4 disc }	½ prem.	½ prem.
Mercantile	}	I Jan. I June I Nov. I Jan. I Oct. I Jan.	31 May 31 Oct. 31 Dec. 30 Sept. 31 Dec. 1 July	For 60 days drafts \\	disc	₹ disc	3 prem.	½ prem.
Bank of New Zealand .	{	I Aug. I Jan. 21 Nov.	31 Dec. 21 Nov. 31 Dec.	7, 7, and 9 6, 7, and 8 7, 8, and 9	 ₹ disc	Par	.; 3 prem.	{ ½ to ¾
Federal Bank of Australia	(Limited)	6 April 1 Nov.	I Nov.	6, 7, and 8	, 3 disc	Par	2 prem.	t prem.

## RATES OF INTEREST.

No. 86.—RETURN showing the Rates of Interest allowed to Depositors by the Banks in the Year 1882.

Ranks	Banks.				Period.		Rates of Interest allowed on Deposits for			
Dains.					From	То .	3 Months.	6 Months.	12 Months.	
Bank of New South Wales				{	I Jan 21 July 13 Dec 28 ,,	20 July 12 Dec 27 ,, 31 ,,	2 3 3 <sup>1</sup> 4	3 4 4½ 5	4 · 5 · 5 <sup>1</sup> / <sub>2</sub> 6	
Commercial Bank	•••	•••,		{	1 Jan 17 July 1 Dec On 31 Dec.	16 July 30 Nov 30 Dec	2 3 3 <sup>1</sup> / <sub>2</sub> 4	3 4 4 <sup>1</sup> / <sub>2</sub>	4 5 5 <sup>1</sup> / <sub>2</sub> 6	
Bank of Australasia				{	1 Jan 12 July 14 Nov 12 Dec	12 July 14 Nov 12 Dec	3 3 3 <sup>1</sup> / <sub>2</sub> 4	5 3 4 4 <sup>1</sup> / <sub>2</sub>	4 5 5 6	
Union Bank of Australia			•	{	1 Jan 18 July 20 Nov 28 Dec	17 July 19 Nov 27 Dec	3 3 3 <sup>1</sup> / <sub>2</sub> 4	5 3 4 4 <sup>2</sup> / <sub>2</sub>	4 5 5 6 4 5 5 6 4 5 5 6	
Australian Joint Stock Bank					1 Jan 17 June 11 July 25 Nov	16 June 10 July 24 Nov 29 Dec	2 3 3 3 3 <sup>1</sup> / <sub>2</sub>	4 ½ 5 3 3 ½ 4 4 ½	4 4½ 5 5 6	
London Chartered Bank		•••			29 Dec 1 Jan 20 July 30 Oct 27 Dec	30 ,, 20 July 30 Oct 27 Dec	4 2 3 3 <sup>1</sup> / <sub>2</sub> 4	4½ 5 3 4½ 5 5	7 6 4 5 5 5 7 6	
English, Scottish and Australia	n Char	tered .	Bank	{	1 Jan 14 July	14 July	.3	3 4	4 5 6	
Oriental Chartered Bank	•••				1 Dec 1 Jan 1 Jan	3 <sup>1</sup> ,, 3 <sup>1</sup> ,, April	4 2 to 3	5 3 to 4½	4 to 5½	
City Bank	·	•…	•••	·}	April July Nov	July Nov 15 Dec	2 3 3	3 3 4 4	4 4½ 5 5 6	
Mercantile				{	15 Dec 1 Jan 1 July 11 Oct	31 ,, 30 June 10 Oct 31 Dec	3 2 3 3½	4½ 3 . 4 4½	6 4 5 5 <sup>1</sup> / <sub>2</sub>	
Bank of New Zealand	··· .			{	I Jan I June I July	1 June 13 July 31 Dec	************		4 5 . 5½	
The Federal Bank of Australia	(Limit	ed)	•••	`	6 April	31 ,,	3 to 4	4 to 5	5 to 6	

# COIN AND BULLION.

No. 87.—RETURN showing the amount of Coin and Bullion in the Sydney Branch of the Royal Mint, Colonial Treasury, and the Banks in the Colony, on 31st December, 1882.

		On 31st December.			Average of the Year	
	Coin.	Bullion.	Total.	Coin.	Bullion.	Total.
In the Sydney Mint In the Colonial Treasury  New South Wales Commercial Australasia Union of Australia Australian Joint Stock London Chartered English, Scottish, and Australian Chartered City Mercantile Bank of New Zealand Federal Bank of Australia (Limited)	158,477 0 10 90,860 11 2 348,569 15 .5 59,754 12 8 75,027 12 7 93,536 4 4 128,623 0 0 103,753 2 1 67,998 13 11 39,576 16 10	£ s. d. 9,270 I3 8	£ s. d. 9,270 13 8 9,270 13 8 951,075 17 8 696,889 12 2 158,603 10 3 91,159 5 0 358,671 3 9 59,754 12 8 75,027 12 7 98,334 19 5 128,623 0 0 103,753 2 1 68,366 2 8 39.576 16 10		£ s. d. 50,545 10 4 39,641 13 2 4 729 6 10 573 18 6 15,985 13 9 493 9 11	£ s. d. 50,545 10 4
$\mathscr{E}$	2,672,799 5 5	166,307 3 2	2,839,106 8 7	2,825,337 13 7	124,881 17 0	2,950,219 10 7

#### COIN AND BULLION-continued.

No. 88.—DECENNIAL RETURN showing the Amount of Coin and Bullion in the Branch Royal Mint and the Banks, on 31st December, in each Year.

Branch Ro	oyal Mint.	Banks			Increase	Decrease on
Coin.	Bullion.	Coin.	Bullion.	10121.	previous Year.	previous Year.
- £ s. d.		£ s. d.	£ s. d.	£ s. d.	£ s. d.	£ s. d.
804 o o	98,694 18 4	1,970,074 11 8	39,202 19 8	2,108,776 9 8		744,270 15 0
65 o o	136,904 8 3	2,283,353 3 4	102,211 7 0	2,522,533 18 7	413,757 8 11	
100 0 0	67,383 13 0	2,525,698 1 7	111,826 18 11	2,705,008 13 6	182,474 14 11	
100 0 0	85,161 10 11	2,732,103 19 0	62,051 8 6	2,879,416 18 5	174,408 4 11	***************************************
100 0 0	*34,170 11 6	2,435,126 5 4	106,023 2 4	2,575,419 19 2		303,996 19 3
, 90 0 0	†15,441 18 3	2,227,114 10 2	39,154 4 2	2,281,800 12 7		293,619 6 7
	34,952 13 6	3,102,345 9 2	40,285 8 9	3,177,583 11 5	895,782 f8 10	************************
• ,	16,599 11 2	3,637,568 9 г	54,412 8 1	3,708,580 8 4	530,996 16 11	
••••••	12,377 7 7	2,885,890 0 5	97,273 6 3	2,995,540 14 3		713,039 14 1
	9,270 13 8	2,672,799 5 5	157,036 9 6	2,839,106 8 7		156,434 5 8
	Coin.  £ s. d.  804 0 0  65 0 0  100 0 0  100 0 0	# s. d. # s. d.  804 0 0 98,694 18 4  65 0 0 136,904 8 3  100 0 0 67,383 13 0  100 0 0 85,161 10 11  100 0 0 *34,170 11 6  90 0 0 †15,441 18 3	Coin. Bullion. Coin.  - £ s. d. £ s. d. £ s. d.  804 0 0 98,694 18 4 1,970,074 11 8  65 0 0 136,904 8 3 2,283,353 3 4  100 0 0 67,383 13 0 2,525,698 1 7  100 0 0 85,161 10 11 2,732,103 19 0  100 0 0 *34,170 11 6 2,435,126 5 4  90 0 0 †15,441 18 3 2,227,114 10 2	Coin.         Bullion.         Coin.         Bullion.           - £ s. d.         £ s. d.         £ s. d.         £ s. d.           804 o o 98,694 18 4         1,970,074 11 8 39,202 19 8           65 o o 136,904 8 3 2,283,353 3 4 102,211 7 0           100 o o 67,383 13 0 2,525,698 1 7 111,826 18 11           100 o o 85,161 10 11 2,732,103 19 0 62,051 8 6           100 o o *34,170 11 6 2,435,126 5 4 106,023 2 4           90 o o †15,441 18 3 2,227,114 10 2 39,154 4 2	Coin.         Bullion.         Coin.         Bullion.         Total.           £ s. d.	Coin.         Bullion.         Coin.         Bullion.         Bullion.         Total.         Total.         Intresse on previous Year.           £ s. d.

<sup>\*</sup> Exclusive of £3,222 128. Id. received after the closing of the Mint Books on 31 December

#### COINS IN CIRCULATION.

No. 89.—THE Coins in Circulation are those of the United Kingdom, as follows:—

Den	nomination of Coin.	Standard Weight.	Least current Weight.	Standard Fineness.
	:	Imperial grains.	Imperial grains.	
~ i.	Sovereign	123.27447	122.20000	Eleven-twelfths fine gold, one-twelfth alloy,
Gold	Half-sovereign	61.63723	61.12200	or decimal fineness 91666.
	(Crown	436•36363	***************************************	h
	Half-crown	218 18181	***************************************	
	Florin	174.54545		Thirty-seven-fortieths fine silver, three-
Silver	Shilling	87:27272		fortieths alloy, or decimal fineness '925.
	Sixpence	43 63636	***************************************	
	Threepence	21.81818		J
_	( Penny	145 <sup>.8</sup> 3333		2
Bronze	Halfpenny	87.50000		Mixed metal, copper, tin, and zinc.

Gold coins are legal tender for a payment of any amount, Silver for an amount not exceeding forty shillings, and Bronze one shillings.

No. 90.—ESTIMATE of the amount of Corn in New South Wales at the close of 1882.

Where held.	Gold.	Silver.	Bronze.	Total.
In private hands	£ 2,894,252 2,666,814	£ 231,837 132,713	£ 19,029 1,472	£ 3,145,118 2,800,999
Total	5,561,066	364,550	20,501	5,946,117

#### ROYAL MINT—SÝDNEY BRANCH.

No. 91.—New Silver and Bronze Coin issued.

Date.			Silve	r Coin issued.			Br	onze Coin issue	ed.
Dave.	Half-crowns.	Florins.	Shillings.	Sixpences.	Threepences.	Total.	Pence.	Half-pence.	Total.
1868 to 1872	£	£	£	£	. £	£	£	£	£
1873		*******		********			8,000 1,180	2,000	10,000
1874	i i	•••••			•3• · · · · ·		806 <del>}</del>		806½
1875		• • • • • • • • • • • • • • • • • • • •		•			2,633 <del>1</del>	565	3,1981
1876	[. ]	•••••	•••••	,			815	230	1,045
1877	k i	· · · · · · · ·	••••••	•••			565	205	770
1878	1 1	*******			**********	••••	560	175	735
1879	l I	15,972	12,000	3,681	4,647	53,300	680	230	910
1880	11,300	6,428	11,900	2,219	3,153	35,000	450	95	545
1881	14,600	10,600	12,000	3,600	2,700	43,500	300	- 410	710
1882	12,100	. 11,300	13,800	1,300	4,000	42,500	i,475	475	1,950
	55,000	44,300	49,700	10,800	14,500	174,300	17,465	4,385	21,850

## No. 92.—DECENNIAL RETURN.—WORN SILVER COIN withdrawn from Circulation.

Year. •	Nominal A	amount.	Actual	Weight.	Net I	oss.
i ear.	Value.	Weight.	Before melting.	After melting.	Weight.	Proportional
1873	£ s. d.	ounces. 51,834'44	ounces. 44,360 <sup>.</sup> 80	ounces. 44,349°35	ounces. 7,485.09	per cent.
1874	10,405 0 0	37,836.35	32,624.05	32,615 29	5,221.06	13.80
1875	5,255 0 0	19,109.09	16,339.02	16,334.90	2,774*19	14.2
1876	5,168 0 0	18,792.73	16,000.08	15,994.70	2,798.03	14.89
1877	6,415 0 0	23,327.27	20,017.36	20,011:90	3,315.37	14.51
1878	- 3,977 3 6	14,462 45	12,356.97	12,353'36	2,109.09	14.28
1879	9,324 0 0	33,905*44	29,328.45	29,320'15	4,585.29	13.2
1880	14,250 0 0	51,818.18	. 45,773.71	45,75 <sup>8</sup> ·35	6,059 <sup>.</sup> 83	11.69
1881	7,700 0 0	28,000 00	24,596.40	24,578.05	3,421:95	12'22
1882	7,840 o o	28,509.06	25,142.25	25,127.15	3,381.01	11.87
	84,588 12 11	307,595 01	266,539.09	266,443'20	41,151.81	13.38

### AMOUNT OF PAPER CURRENCY IN CIRCULATION.

No. 93.—RETURN showing the Amount of Notes of the several Banks in Circulation on 31st December, 1882.

			Bank	s <b>.</b>						On 31 DECEMBER, 1882.	AVERAGE OF THE YEAR.
New South Wales			. •••							£ s. d. 524,609 10 0	£ s. d
Commercial		•••	•••							486,096 0.0	465,245 0
Australasia	•••			•••				•••		129,710 0 0	110,366 6
Union of Australia		•	•							46,158 0 0	42,730 0
Australian Joint Stoc	k	•••		•		•••	•••			293,997 0 0	278,858 8 1
London Chartered						•••		•••		36,139 0 0	31,367 0
English, Scottish, and	Aust	ralian (	Charte	red			•••	•••		80,912 0 0	71,082 0
Oriental Chartered		•••			`	•••	•••			49,435 0 0	53,312 0
City	•••	•••		•••	•••					45,689 0 0	43,697 0
Mercantile	•••	•••		•••			···			30,090 0 0	23,767 5
Bank of New Zealand	l	•••	1.4					•••		30,965 0 0	27,056 0
Federal Bank of Aust	ralia (	Limite	d)	•••		•••		• • • •		10,422' 0 0	4,040 5 1
•				Total	•••		•••		£	1,764,222 10 0	1,632,614 7 1

### BANK LIABILITIES AND ASSETS.

No. 94.—GENERAL ABSTRACT of the Sworn Returns, rendered pursuant to the Act of Council 4th Victoria No. 13, of the Average Assets and Liabilities, and of the Capital and Profits, of the undermentioned Banks of the Colony, for each Quarter of the Year 1882.

New South Wales	£ s. d. 79593 1 6 31957 14 1	Bills in Circulation.  £ s. d. 7496 16 0 7370 1 0 8817 2 7 10035 11 10	Balances due to other Banks.  £ s. d. 15461 7 7 47072 0 7 3958 17 2	Deposits not bearing Interest.  £ s. d. 2691058 1 9 2459472 14 7	Deposits bearing Interest.  £ s. d. 3003340 5 3	Total Liabilities.	Coin.	Bullion.	Landed Property.	Notes and Bills of other Banks.	Balances due from other Banks.	Notes and Bills discounted, and all other Debts due to the Banks.	Total Assets.	Capital paid up.	Rate per Annum of last Dividend.	Amount of Dividend.	Amount of Reserved Profits at the time of declaring such Dividend.
New South Wales 478 Commercial 461 Australasia 106 Union of Australia (Limited.)	79593 1 6 31957 14 1 06276 0 0 41981 13 11	7496 16 0 7370 1 0 8817 2 7	15461 7 7 47072 0 7	2691058 1 9			-	ממיתמאז	<del>,</del>					l	t .	! -	
New South Wales 478 Commercial 461 Australasia 106 Union of Australia (Limited.)	79593 1 6 31957 14 1 06276 0 0 41981 13 11	7496 16 0 7370 1 0 8817 2 7	15461 7 7 47072 0 7	2691058 1 9				MULDO.	1	<u>,                                    </u>	: <u>.</u>			<u> </u>	]		,
Australasia 100 Union of Australia 41 (Limited.)	06276 0 0 11981 13 11	8817 2 7		2459472 14 7		6196949 12 1	£ s. d. 847052 5 6	<b>£</b> s. d. 38217 7 4	£ s. d. 158511 14 1	£ s. d. 854 15 5	£ s. d. *1932094 6 2	£ s. d.	£ s. d. 7731539 4 7	£ s. d.	°17 <del>1</del> ₩ cent.	£ s. d.	£ s. d.
Union of Australia 41 (Limited.)	11981 13 11		3958 17 2		3328325 15 1	6304198 5 4	761997 0 6	8433 15 0	149029 0 2	32320 13 1	970301 18 0	°5662068 6 5	7584150 13 2	600000 O	25 # cent.	75000 0 0	· 608692 15 5
(Limited.)		10035 11 10		591278 8 11	676384 12 9	1386715 1 5	238262 3 3	939 17 1	51106 15 0	6716 9 3	646 16 11	1166505 16 6	1464177 18 0	1200000 0 0	12 🔁 cent.	72000 0 0	441089 0 0
	76132 12 6			366401 18 11	663785 8 0	1082204 12 8	160648 8 7	1715 18 10	25100 0 0	7117 11 5	127 19 5	1307308 10 8	1502018 8 11	1500000 0 0	14 🔂 cent.	105000 0 0	932739 16 1
	1	7469 12 0	f40989 7 3	1217814 13 0	1420638 11 1	2963044 15 10	371999 6 9	16661 2 3	84543 0 S	26062 15 0	r505780 16 9	2724415 9 8	3729462 11 1	500000 0 0	s12⅓ ∜9 cent.	s31250 0 0	190912 0 1
	30755 12 3	820 3 9	10250 13 9	143623 2 9	292394 19 0	477844 11 6	85014 15 10	331 2 7	24304 5 9	3548 14 6	6651 4 4	691574 18 7	811425 1 7	1000000 0 0	5 \$ cent.	25000 0 0	115669 16 1
	37071 10 9	5378 0 5	4453 0 4	298571 6 8	S29626 17 0	1205100 15 2	87472 9 10		27461 1 6	8436 9 10	2074 7 7	1359830 7 4	1485274 16 1	h720000 0 0	8 \$ cent.	28800 0 0	120000 0 0
	55356 0 0	7012 17 5	756925 18 9	205562 2 8	534951 9 0	859808 7 10	68423 2 4	5592 19 1	21506 8 3	2763 0 0	r150635 8 7	804902 16 0	1053823 14 3	1500000 0 0	4 ∜ cent.	30000 0 0	25734 18 7
poration. City 43	13923 12 3	214 1 3	5924 17 1	454685 5 9	712866 8 9	1217614 5 1	175928 2 6	779 5 4	21670 9 8	1126 10 9	141979 17 8	1213641 0 4	1555125 6 3	240000 0 0	10 ₩ cent.	12000 0 0	92083 14 3
	5761 6 8		6583 19 11	239121 1 2	757784 17 11	1019251 5 8	63404 1 3		39192 15 10	2376 9 0	140978 7 3	j1212799 17 11	1458751 11 3	300000 0 0	9 \$ cent.	13500 0 0	119931 14 9
Sydney. New Zealand		2341 0 10	f238050 14 1	151717 14 2	327557 16 5	719667 5 6	54634 1 9	2896 13 0	23900 0 0			672846 5 8	754277 0 5	1000000 0 0	k15 ∰ cent.	75000 0 0	661003 12 2
		1863 14 1	f40863 0 7	27326 11 3	90062 0 7	260115 6 6	205775 9 4			2628 15 0		45745 10 10	254149 15 2	469052 10 0	10 ₩ cent.	22528 10 0	123589 18 0
(Limited). Sydney and County (Limited).	3996 9 3			17778 18 7	25052 8 3	. 46827 16 1	36457 13 3		*	120 18 2	2205 5 4	37190 0 3	75973 17 0	32103 0 0			
Totals £ 1582	32805 13 2	58819 1 2	470533 17 1	8864412 0 2	12762771 9 1	23739342 0 8	3157069 0 8	75568 0 6	626325 10 11	94073 1 5	3853476 8 0	21653637 16 3	29460149 17 9	10061155 10 0		577578 10 0	3931447 6 2
			· · · · · · · · · · · · · · · · · · ·				SECOND Q	UARTER.	-								
New South Wales 481	1691 13 10	7347 14 2	38156 6 8	2643588 5 5	3193983 10 2	6364767 10 3	698565 9 11		161897 16 0	627 13 10	2053914 7 1	4999313 11 0	7948840 2 10	1000000 0 0	∘17½ 광 cent.	487500 0 0	500000 0 0
Commercial 465	5262 7 8	9361 15 9	84246 4 1	2358502 2 9	3465978 5 5	6383350 15 8	647805 6 1	6958 17 S	152433 12 11	31374 8 8	•814187 11 1	⊓5981153 13   4	7633913 9 9	600000 0 0	25 \$ cent.	75000 0 0	619683 1 1
Australasia 110	0679 3 1	7710 18 8	3071 7 8	539573 14 8	722789 4 0	1383824 8 1	241072 0 6	565 0 11	51160 15 9	7219 10 5	113 2 11	1243600 18 5	1543731 8 11	1200000 0 0	12 # cent.	72000 0 0	453114 11 0
	1776 18 4	9486 10 10		349288 2 1	690190 0 8	1090741 11 11	319823 10 8	149 1 8	25100 0 0	5418 2 0	114 13 7	1368337 5 1	1718942 13 0	1500000 0 0	14 \$ cent.	105000 0 0	932739 16 10
(Limited.) Australian Joint Stock 275	5770 16 4	8276 3 1	19149 0 4	1193907 5 1	1518825 12 5	3015928 17 3	367187 17 3	14476 9 0	100584 0 2	30140 11 5	307890 10 3	2946429 18 4	3766659 6 5	500000 0 0	\$12 <u>}</u> ₿ cent.	≤31250 0 0	190912 0 1
	1491 0 0	320 4 4	12470 12 10	137889 2 8	301984 2 2	484155 2 0	101249 16 11	605 5 4	24341 12 4	2915 6 4	3798 12 4	833459 4 6	966369 17 9	1000000 0 0	6 \$ cent.	30000 0 0	122898 15 3
	2899 0 9	4543 17 0	3997 12 8	316674 12 10	836639. 8 10	1234754 12 1	112222 12 4		27569 13 5	7904 8 9	1317 17 5	1380558 19 5	1529573 11 4	h720000 0 0	8 \$ cent.	28800 0 0	i 120000 0 0
	3089 0 0	7637 6 2	49292 2 2	200898 1 3	540033 1 2	850949 10 9	66974 9 10	5086 5 5	21506 8 3	2721 0 0	70467 3 9	872041 2 9	1038796 10 0	1500000 0 0	4 ₩ cent.	30000 0 0	17270 5 5
poration. City 420	2036 11 6	330 1 9	6041 7 10	402604 16 10	758417 3 4	1209430 1 3	134183 6 8	854 15 8	23310 6 1	1377 7 8	121781 14 5	1260833 2 9	1542340 13 3	240000 0 0	10 <b>%</b> cent.	12000 0 0	i 92083 14 3
	0806 7 2		9895 7 4	222165 12 0	805844 0 0	1058711 6 6	75649 11 1		40432 11 7	1526 18 10	123625 9 1	j1256704 12 4	1497939 2 11	300000 0 0	9 \$ cent.	13500 0 0	119931 14 9
Sydney. New Zealand		1439 14 1	249081 18 6	170177 3 2	349682 12 7	770381 8 4	79496 2 0	2214 15 10	21869 4 7			698182 11 4	801762 13 9	1000000 0 0	k15 ∰ cent.	75000 <b>0</b> 0	661003 12 2
Queensland National (Limited.)		2466 12 8	106453 5 0	25017 8 11	200439 14 7	334377 1 2	273106 10 4		8118 8 1	1656 12 10		49483 9 2	332365 0 5	500000 0 0	10 \$ cent.	22528 10 0	123589 18 0
Totals £ 1595	5502 18 8	58920 18 6 5	581855 5 1	8560286 7 8	13384806 15 4	24181372 5 3	3117286 13 7	65431 16 6	658324 0 2	92882 0 9	3497211 1 11 2	22890098 8 5	30321234 10 4	10060000 0 0		582578 10 0	3953227 8 10

<sup>\*</sup>And from the Branches of this Bank. b Including Government Securities, £663,853 16s. 11d. c Dividend, 15 \$\pi\$ cent. d Dividend, £75,000; Bonus, £12,500. c Including £902,401 13s. 4d., average amount of Government Securities held. Securities held. b And Branches. s And Bonus. b At date of last advices from London i Not including amount of Dividend. i Including average amount of New South Wales Government Debentures, £79,411 5s. b Dividend, 10 \$\pi\$ cent.; Bonus, 5 \$\pi\$ cent. d Dividend. i Including average amount of New South Wales Government Debentures, £79,411 5s. b Dividend, 10 \$\pi\$ cent.; Bonus, 5 \$\pi\$ cent. d Dividend South Wales Government Debentures, £79,411 5s. b Dividend, 10 \$\pi\$ cent.; Bonus, 5 \$\pi\$ cent. d Dividend South Wales Government Debentures, £79,411 5s. b Dividend, 10 \$\pi\$ cent.; Bonus, 5 \$\pi\$ cent. d Dividend South Wales Government Debentures, £79,411 5s. b Dividend, 10 \$\pi\$ cent.; Bonus, 5 \$\pi\$ cent. d Dividend South Wales Government Debentures, £79,411 5s. b Dividend, 10 \$\pi\$ cent.; Bonus, 5 \$\pi\$ cent. d Dividend South Wales Government Debentures, £79,411 5s. b Dividend, 10 \$\pi\$ cent.; Bonus, 5 \$\pi\$ cent. d Dividend South Wales Government Debentures, £79,411 5s. b Dividend, 10 \$\pi\$ cent.; Bonus, 5 \$\pi\$ cent. d Dividend South Wales Government Debentures, £79,411 5s. b Dividend, 10 \$\pi\$ cent.; Bonus, 5 \$\pi\$ cent. d Dividend South Wales Government Debentures, £79,411 5s. b Dividend, 10 \$\pi\$ cent.; Bonus, 5 \$\pi\$ cent. d Dividend South Wales Government Debentures, £79,411 5s. b Dividend South Wales Government Securities held.

			LIAE	BILITIES.						ASSETS	3.				CAPITAL A	ND PROFIT	<b>'S</b> .
BANKS.	Notes in Circulation.	Bills in Circulation.	Balances due to other Banks.	Deposits not bearing Interest.	Deposits bearing Interest.	Total Liabilities.	Coin.	Bullion.	Landed Property.	Notes and Bills of other Banks.	Balances due from other Banks.	Notes and Bills discounted, and all other Debts due to the Banks.	Total Assets.	Capital paid up.	Rate per Annum of last Dividend.	Amount of Dividend.	Amount of Reserved Profits at the time of declaring such Dividend.
				-			] 3	THIRD QUA	RTER.	1	!					]	
New South Wales	£ s. d. 477530 13 10	£ s. d. 6069 4 3	£ s. d. 41402 19 2	£ s. d. 2430650 7 1	£ s. d. 3323668 9 11	£ s. d. 6279316 14 3			. £ s.d  163747 5 5	£ s. d. 1042 12 8		£ s. d. 14871367 10 10	£ s. d. 7833526 9 f	. £ s. d 1000000 0 0	   17 <u>4</u> 33 cent.	£ s. d 487500 0	l. £ s. d 0 500000 0 0
Commercial	458872 3 10	4531 3 1	67130 0 4	2283063 10 6	3585333 5 11	6398930 3 8	457623 19 11	10709 13 5	164586 18 7	31257 12 0	522694 1 7	-6524711 8 7	7711583 9 7	<sup>1</sup> 600000 o 0	25 % cent.	75000 0	0 619683 1 I
Australasia	110820 7 8	9526 8 6	7010 18 6	55955 <b>6 4</b> 7	755781 12 3	1442695 11 6	220173 3 1	901 5 3	51835 7 7	9407 4 10	į	1398858 14 3	1680675 15 C	1200000 0 0	12 % cent.	72000 0	0 453114 31 0
Union of Australia	41589 3 0	9404 14 10		352544 7 11	711563 14 7	1115102 0 4	212744 10 6	217 12 8	25100 0 0	5025 9 7	91 11 7	1453907 3 8	1697146 8 0	1500000 0 0	16 % cent.	120090 0	0 964135 17 3
(Limited.) Australian Joint Stock	273352 1 8	8988 3 9	19761 3 10	1078653 17 8	1756709 17 7	3137467 4 6	346651 9 8	17220 7 11	101647 12 8	29354 10 0	[197765 11 8	3235620 11 9	3928260 3 3	500000 O	s 12⅓ 🕏 cent	. s 31250 0	0 197780 11 0
London Chartered of	29792 0 0	594 16 9	13676 6 7	132039 17 11	298863 9 9	474966 11 0	53440 1 5	526 10 5	24112 15 10	3011 16 2	2390 3 4	1003608 7 7	1087098 14 9	1000000 0 0	6 p cent.	30000 0	0 122898 15 3
Australia. English, Scottish, and	71893 19 3	5170 10 9	3500 8 0	320543 2 9	822613 11 0	1223726 11 9	107477 10 9	   •••••	27658 0 3	9963 15 2	1367 14 6	1375519 14 9	1521991 15 5	°720000 0 0	S # cent.	28800 0	0 h 13 <b>0</b> 000 0 0
Australian Chartered Oriental Bank Cor-	48834 0 0	5093 2 4	(110059 10 0	153090 15 4	548705 14 0	865792 1 8	61612 11 9	5625 6 9	21506 8 3	2736 0 0	£10364-15 8	960649 16 4	1062494 18 4	1500000 0 0	4 ∜9 cent.	30000 0	0 17270 5 5
poration. City	43671 19 2	175 7 0	2342 14 0	396047 3 4	768328 5 4	1210565 8 10	133983 4 2	1223 1 2	23636 1 6	1443 7 8	03690 14 2	1296938 14 6	1550924 3 2	240000 0 0	10 🕏 cent.	12000 0	0   95344 17   4
Mercantile Bank of	27481 6 2	386 9 3	32407 17 4	205331 1 9	856906 8 7	1122563 3 1	85559 17 2	! 	39342 10 11	2788 17 3	80434 15 6	j1352068 15 - 6	1569194 <b>16</b> 4	300000 0 0	9 % cent.	13500 0	0 122537 1 6
Sydney. Queensland National (Limited.)		1251 16 4	123995 7 2	21396 0 11	177445 13 6	324088 17 11	231541 12 10		14834 18 11	1550 15 5		75782 13 10	323710 1 0	500000 0 0	10 # cent.	23520 10	0 156086 12 5
New Zealand	\$15778 0 0	1563 15 2	271771 19 7	146621 8 5	407289 14 11	848024 18 1	\$3837 9 7	946 1 S	19500 0 0			772896 16 2	877150 7 5	1000000 0 0	115 <b>€</b> ) cent.	75000 0	0 684925 9 11
Federal Bank of Australia (Limited.)	3698 3 1	286 6 2	286 10 9		121888 10 1	126159 10 1	38417 4 7		1349 13 3	1047 0 10	315 9 3	118339 5 1	159468 13 0	131000 0 0	m	m	m
Totals $\mathfrak{L}_{i}^{j}$	1603313 17 8	58041 18 2	693345 15 3	8079601 18 2	14135093 7 5	24564396 16 8	3007532 1 11	68326 15 1	678357 8 2	98634 2 1	2710075 14 11	24440329 12 10	31003255 15 0	10191000 0 C		508570 10	0 4063777 2 2
	·						FOI	i— JRTH QUAR	TER		<del></del>						
New South Wales	485556 17 8	9981 19 7	47949 7 4	2379030 9 11	3603178 O 6	0524646 <b>1</b> 5 0	!	_		1010 7 4	   2204997 13 3	4691028 19 8	8104909 18 9	 	4174 33 cent.	487500 0	0 500000 0 0
	474887 14 10	3243 1 2	154622 19 10	2132565 9 9	3760369 11 1	65256S3 16 8	l		166969 1 11				l .	600000 0 0	25 % cent.	ľ	0 630987 17 1
Australasia	113689 13 10	9954 19 4	4580 3 3	493816 19 2	817237 2 9	1439278 18 4	192378 19 7		52131 18 4	8747 17 1	1228 17 0	1472263 10 11		1200000 0 0	!	72000 0	0 453114 <b>11 0</b>
Union of Australia	45572 13 10	10780 0 10		337224 10 6	696238 14 11	1089761 0 1	147025 2 8		25100 O C	5900 6 5	159 19 8				*16 †3 cent.	120000 0	0 964135 17 8
į.	290178 5 0	8631 15 7	22336 5 10	1084517 1 4	1866613 3 9	3272276 11 6	350804 12 4	15584 15 10		34057 12 10			4051052 12 1	500000 0 0	512} ₹ cent.		0 197780 11 0
London Chartered of	33429 0 0	567 12 3	12275 12 0	133398 1 4	347732 18 9	527403 4 8	44654 18 10		24096 12 9	2428 12 0	i 1705 15 1	1124404 16 6	1197801 17 2	1000000 0 0	6 79 cent.	30000 0	0 130518 2 4
Australia. English, Scottish, and	72465 7 8	3621 17 3	2036 3 5	294555 18 2	822685 14 9	1195865 1 3	84500 1 10		29728 18 11	8964 8 6	177 18 3	1894141 8 2	1516513 15 8		8 % cent.	28800 0	0 130000 0 0
Australian Chartered Oriental Bank Cor-	46026 0 0	6032 0 0	*215182 I 9	154685 0 8	515423 8 6	937348 10 11	ĺ	5109 7 2		3440 0 0	!	1006424 4 4		1500000 0 0	4 ₹8 cent.	30000 0	0 17270 5 5
poration. City	45169 5 4	170 7 6	2649 18 3	358856 13 4	761826 5 4	1168662 9 9	75998 8 3	1771 1 10		1359 4 7	100173 9 7	1295151 16 7	1508596 18 5	l	10 % cent.	12000 0	0 95344 17 4
Mercantile Bank of	31020 1 6	180 0 4	3\$823 19 4	180830 13 0	855193 1 5	1105547 15 7	51916 6 9		39381 0 3	3004 4 10	ļ	91375169 11 4	1645622 16 11		9 % cent.	13500 0	0 122537 1 6
Sydney. Federal Bank of Aus-	6966 7 9	116 9 6 <sub>1</sub>	- 145 10 9	**1**1***	154064 4 9	161292 12 9	23225 5 5		⊭1623 12 3	479 7 8	1 11	154223 18 6	179595 3 2				
tralia. Queensland National	••••	3024 14 8		26655 1 9	129032 18 6	236760 18 3	136955 1 4		14837 12 9	1452 10 0	,	82938 6 0	236183 10 1	<b>500</b> 000 0 0	10 ₹8 cent.	23520 10	0 156036 12 0
Bank. Bank of New Zealand	30190 0 0	2961 17 8	f232394 7 5			905868 19 4	79226 12 8		19500 0 0	,		854367 10 3		1000000 0 0	' 15 ₹3 cent.		0 034925 9 11
-	675141 7 5	59136 15 3	-		14808632 17 6		230664S 5 0	87906 5 7		100200 5 0	'			10191000 0 0	<del></del>	-	0 4082701 4 10
			· · · · · · · · · · · · · · · · · · ·	,						l	1		<u> </u>	( )		1	1

<sup>\*</sup>And Branches of this Bank. b Including Covernment Securities, £269,220 15s. 4d. c Dividend, 15 per cent.; Bonus, 2½ per cent. d Dividend, £75,000; Bonus, £12,500. c Dividend, 14 per cent.; Bonus, 2 per cent. f And Branches, a And Bonus. b Not including amount of Dividend. J Including average amount of New South Wales Government Debentures held, £79,211 5s. b Average circulation of last four weeks of quarter only. J Dividend, 10 per cent.; Bonus, 5 per cent. Bonus, 5 per cent. Bonus, 5 per cent. c Including £890,353 17s., average amount of New SouthWales Government Debentures, b Including £832,292 17s., average amount of Government Securities held. c At date of last advices from London. b Bank premises. c Including £832,292 17s., average amount of Government Securities held.

## NEW SOUTH WALES SAVINGS BANK.

No. 95.—RETURN of the New South Wales Savings Bank, showing the Number of Depositors, Amount of Deposits, Investments, &c., &c., on 31st December, 1882;

		we., we., on first December, 1882,	
Sydney:—  Amount at credit of 33,412 Depositors	£ s. d.	Lent on 835 Mortgages, with Interest	£ s. d.
		Investment in Consolidated Revenue Debentures, with Interest at £5 per cent. per annum.	86,305 0 0
Country Districts:—  Amount at credit of 8,862 Depositors	390,555 4 8	Deposit with the Bank of New South Wales, with Interest	41 <b>,24</b> 8 18 0
		Ditto (Working Account)  Deposit with Commercial Bank, with Interest	33,798 o 6
-		Deposit with City Bank, with Interest	130,940 1 7
	1,856,641 9 2	Deposit with Oriental Bank, with Interest	145,112 18 2
Amount at the credit of Reserved Fund	162,600 0 0	Deposit with English, Scottish, and Australian Chartered Bank, with Interest	149,954 12 9
		Doposit with Mercantile Bank, with Interest	128,609 5 11
		Doposit with Union Bank, with Interest	44,598 8 o
Depreciation Account	12,536 11 4	Deposit with Australian Joint Stock Bank, with Interest	69,357 7 2
		Deposit with London Chartered Bank of Australia, with Interest	98,755 6 6
Drafts drawn by Branch Accountants upon the Head Office in Sydney, and included in their Returns, but not paid on 31st		Deposit with Bank of Australasia, with Interest	.101,687 17 1
December, 1882	1,213 3 9	Deposit with Bank of New Zealand, with Interest	112,035 13 10
		Permanent Investment, Land and Banking House	3,000 a o
Amount at the credit of Profit and Loss Account, carried to next year	21,896 15 8	Cash received from Branch Accountants, after 31st December, 1882, but included in their Returns	1,088 4 2
		Cash received from Depositors in Sydney Office on Saturday night, 31st December, 1882	2,830 8 7
£	2,054,887 19 11	£	2,054,887 19 11
Rate of Interest paid to Depositors on amou		£100	,,,

#### NEW SOUTH WALES SAVINGS BANK-continued.

No. 96.—DECENNIAL RETURN showing the Number of Depositors and the Amount of Deposits in the Savings Bank of New South Wales, distinguishing the Number of Depositors and the Amount of Deposits of sums under £20, between £20 and £50, between £50 and £100, between £100 and £200, between £200 and £300, and £300 and upwards.

										Num	ber s	nd Aı	nount o	ıf J	)er	osits								
Year.	£20 (	and und	er.			Between o and £		•		Between o and £1			Between o and £				Between so and £3	00.	£300	and upw	ards.		Total.	
	No.	Amo	unt	_	No.	Amo	unt.	-   -	No.	Amou	int	No.	.Amo	unt		No.	Amoun	ıt.	No.	Amour	nt.	No,	Amor	ınt.
	-	£	8,	đ.		£	<b>s</b> . (	a. Ì		£	s. d.		r	в,	d.		£ 8	. d.		£ s	. d.		£	s. d.
1873	12,739	73,971	7	2	5,420	174,686	6	1	4,545	325,372	10 11	4,533	503,235	15	0	129	30,300 (	6 0	95	56,993 1	8 з	27,461	1,164,560	17 11
1874	13,358	74,254	8	9	5,6 <u>9</u> 6	184,217	3	5	4,888	350,590	17 6	5,170	571,461	12	9	127	31,060 16	, o	101	64,307	1 7	29,340	1,275,902	0 0
1875	14,152	79,493	2	3	5,607	185,132	18	2	4,887	350,188	7 2	5,267	582,273	11	2	148	34:435	5 7	97	54,273 1	6 o	30,158	1,295,797	0 4
1876	14,695	81,382	6	9	5,942	192,593	14	8	4,946	355,447	13 2	5,170	570,672	6	5	151	35,052	4 10	99	68,664	6 6	31,003	1,303,812	12 4
1877	15,337	83,390	19	9	6,062	205,938	6	2	5,229	373,299	16 5	5,329	576,924	10	7	151	35,368 1	9 7	112	80,335 1	ıı	32,220	1,355,258	3 1
1878	15,979	90,456	4	1	6,251	200,928	8	١٠	5,130	366,513	15 g	5,042	560,231	18	8	122	28,025 1	ŭ 10	120	86,859 1	3 0	32,644	1,333,016	16 4
1879	17,096	95,640	18	1	6,490	209,961	7	7 !	5,368	380,356	8 10	5,492	609,354	8	8	131	30,690 8	5 I	112	84,901 1	0 6	34,689	1,410,904	19 g
1880	18,357	101,273	5	5	6,883	225,211	6	۱۰	5,776	413,858	6 8	5,641	622,237	3	2	144	32,599 1	11 8	123	94,180	1 8	36,929	1,489,360	1 10
1881	19,684	108,993	4	2	7,291	234,263	3	8	6,223	447,891	14 11	7,007	771,451	8	٥	181	42,457	8 6	146	122,145	1 10	40,532	1,727,202	1 1
1882	20,502	116,582	17	9	7,524	254,164	2	3	6,521	478,224	0 0	7,392	825,580	5	4	183	43,702 1	4 3	152	138,387	9 7	42,274	1,856,641	9 2

No. 97.—DECENNIAL RETURN showing the Increase or Decrease of Deposits, and of the Number of Depositors, with the Number of New Accounts opened, and Old Accounts closed, in the New South Wales Savings Bank.

Year.	Amount of Deposits on 1 January.	Increase on previous Year.	Decrease on previous Year.	Number of Depositors on 1 January.	New Accounts opened during the Year.	Old Accounts closed during the Year.	Increase.	Decrease.
.0	£ 6. d		£ s. d.	_				
1073	1,028,737 12 6	97,049 2 8		25,561	7.732	5,832	1,900	******
	1,164,560 17 11	135,823 5 5		27,461	6,293	4,414	1,879	
1875	1,275,902 0 0	111,341 2 1		29,340	7,609	6,791	818	
1876	1,295,797 0 4	19,895 0 4	***********	30,158	7,762	6,817	945	
1877	1,303,812 12 4	8,015 12 0		31,003	7,996	6,779	1,217	
1878	1,355,258 1 1	51,445 8 9	***********	32,220	8,423	7,999	424	
1879	1,333,016 16 4		22,241 4 9	32,644	9,169	7,124	2,045	
1880	1,410,904 19 9	77,888 3 5	100100100100100	34,689	10,579	8,339	2,240	
1881	1,489,360 г го			36,929	11,876	8,273	3,603	
1882	1,727,202 1 1	237,841 19 3	*** *********	40,532	12,479	10,737	1,742	*******

Amount of deposits on I January, 1883, £1,856,641 9s. 2d. Number of Depositors, 42,274.

#### GOVERNMENT SAVINGS BANK.

No. 98.—RETURN showing the Names of the various Branches, the Date of their Establishment, the Number of Accounts Opened, the Number of Accounts Closed, and the Total Number and Amount of Deposits and Withdrawals, during the year 1882; also the Amount at Credit of Depositors on the 31st December, 1882.

Name of Branch.	Date of establishment.	of Accounts open at	opened	of Accounts closed	Number of Accounts remain- ing open	Balance on 31st Decem-		al Deposits, ing Interest.	Total '	Withdrawals.	Balance at credit of Depositors
		elose of 1981.	during 1882.	during 1882.	A1 close of 1882.	ber, 1881.	Number	Amount.	Number	Amount.	at close of 1882.
Sydney (C.O.) , Shipping Master Aberdeen Adaminaby Adelong Albury Anvil Crock Arakoon Araluen Armidale Ashfield	1 Apl., 1876 11 Dec., 1871 12 July, 1875 11 Dec., 1871 1 Oct., 1871 1 Mar., 1877 1 Mar., 1882 1 Sept., 1872	6,890 1 80 29 106 254 29  16 407 75	4,616  8 12 41 107 11 12 289 69	8,290 5 6 33 130 7 3 1 1 179 32	7,726 1 33 35 114 291 33 9 16 517 112	£ s. d. 328,412 3 5 22 15 2 305 2 6 589 2 1 2,293 16 7 4,863 16 11 501 4 7 351 15 4 9,545 10 1 1,333 2 11	51, 49 219 954 39 21, 15	£ 8. d. 296,598 13 6 0 17 7 230 9 7 772 13 0 1,681 0 0 6,050 1 0 295 8 4 218 12 7 78 10 7 12,947 11 7 1,717 8 3	13,716 15 10 103 285 84 17 8 525 88	£ s. d. 248,824 17 10 148 8 3 854 8 6 1,210 18 10 4,161 18 4 208 13 0 93 4 2 182 8 8 9,266 8 8 790 14 8	£ 8. d. 376,185 19 1 23 12 9 447 8 9 957 11 7 2,763 17 9 5,760 18 7 647 19 11 125 8 5 9 13,226 18 0 2,259 16 6

No. 98 (continued). -- GOVERNMENT SAVINGS BANK-continued.

Name of Branch,	Date of establishment,	Number of Accounts open at close of	Number of Accounts opened during	Number of Accounts closed during	Number of Accounts remain- ing open	31st Decem-		l Deposits, ing Interest.	Total 1	Withdrawals,	Balance at credit of Depositors at close of
<b>,</b>		1881	1862.	1882.	at čloše of 1584.		Number	Amount.	Number	Amount.	1882.
Ballina Balmain Balmain Balmain Balmain Balmanin Balmanin Balmanin Balmanin Balmanin Balmanin Balmanin Bearnina Binalong Bingora Bilayney Bodalla Bombala Bombala Bombala Bomen Botany Bourke Bownilis Braidwood Branxton Broughton Croek Brushgrove Bulahdelah Bulti Bundanoon Bundarra Bungwall Flat Burnwang Burrowa Burrowa Campelltown Campelltown Campelltown Campelltown Cannelo Camnobar Cassilis Charlestown Chatsworth Island Clarence Town Clifton Cobar Cobar Cobargo Condobolin Cooma Coonamble Cooranhong Cootamundra Coolam	1 Sept., 1872 12 Jan., 1871 1 Feb., 1875 1 April, 1878 2 July, 1875 1 Dec., 1871 2 Dec., 1873 1 Sept., 1873 1 Sept., 1874 1 Feb., 1875 2 Sept., 1881 1 Oct., 1871 1 Sopt., 1874 2 July, 1875 2 July, 1875 1 Jan., 1874 8 Oct., 1870 12 July, 1875 1 Sept., 1871 11 Sept., 1872 12 July, 1875 1 Sept., 1872 1 Feb., 1872 1 Feb., 1872 1 Feb., 1872 1 June, 1874 8 Oct., 1880 12 July, 1875 1 Sept., 1881 12 July, 1875 1 Sept., 1872 1 Feb., 1872 1 Feb., 1872 1 Feb., 1872 1 Sept., 1872 1 Loc., 1871 1 June, 1877 1 Mar., 1878 1 Nov., 1881 1 Sept., 1872 1 Dec., 1871 1 Sept., 1872 1 Dec., 1871 1 Sept., 1872 1 July, 1875	25 540 6561 107 49 6 20 33 42 20 50 22 657 667 67 67 68 68 68 68 68 68 68 68 68 68 68 68 68	36 S012 1 1 4 1 5 8 3 6 2 3 3 5 4 8 5 6 7 7 4 1 3 8 8 4 1 1 5 6 8 8 8 1 1 1 1 2 1 1 1 2 1 1 1 2 1 1 1 2 1 1 1 2 1 1 1 2 1 1 1 1 2 1 1 1 2 1 1 1 2 1 1 1 2 1 1 1 2 1 1 1 2 1 1 1 2 1 1 1 2 1 1 1 2 1 1 1 2 1 1 1 2 1 1 1 2 1 1 1 1 2 1 1 1 1 2 1	10 215 4 4 216 32 15 1 18 22 9 32 22 14 18 3 32 22 14 14 5 5 6 21 17 5 5 10 7 7 5 5 10 7 7 12 2 8 9 7 7 8 8 7 12 2 8 9 12 12 12 12 12 12 12 12 12 12 12 12 12	516 626 38 10 675 145 65 6 19 87 623 159 40 32 159 40 32 159 40 32 159 40 32 159 40 32 159 40 32 159 40 32 159 16 67 18 18 19 18 19 18 19 18 19 18 19 18 19 18 19 18 19 18 19 18 19 18 19 19 18 19 19 19 19 19 19 19 19 19 19 19 19 19	## 8. 6. 1. 10,068 6 18 8 11,068 18 3 11 1,069 16 8 8 11,069 16 18 8 11,768 12 10 132 18 0 0 132 18 0 0 132 18 0 0 132 18 0 0 132 18 0 0 132 18 0 0 132 18 0 1 1,269 19 12 12 12 12 12 12 13 10 13 12 13 10 13 11 12 13 11 12 13 11 12 13 11 12 13 11 12 13 11 12 13 11 12 13 11 12 13 11 12 13 11 12 13 11 13 11 15 15 13 11 15 15 15 13 11 15 15 15 13 11 15 15 13 11 15 15 15 13 11 15 15 15 13 11 15 15 15 13 11 15 15 15 13 11 15 15 15 13 11 15 15 15 15 15 15 15 15 15 15 15 15	110 182 10 88 87 286 50 7 2 51 853 361 67 30 0 1,577 215 64 83 121 96 453 08 1,501 711	2 8. d. 3 11,184 10 0 459 7 8 8 11,184 10 0 6 16,300 16 6 1 1,300 16 1 1,000 16 1 1,300 16 1 1,200	13	2. 8. d. 378 16 4 9,338 16 4 9,338 16 4 9,338 16 4 7 3 11,072 14 11 1,327 5 9 20 11 5 352 4 5 361 4 5 361 4 5 361 4 5 361 4 5 361 4 5 361 4 5 361 4 5 361 4 5 361 4 5 361 4 5 361 4 5 361 4 5 361 4 5 361 4 5 361 4 5 361 4 5 361 4 5 361 4 5 361 4 1 361 1 9	## 8. d.  ## 5. d.  ## 5. d.  ## 5. d.  ## 6. 389 15 0  ## 6. 389 15 0  ## 6. 389 15 0  ## 6. 389 15 0  ## 6. 389 15 0  ## 6. 389 15 0  ## 6. 389 15 0  ## 6. 389 15 0  ## 6. 389 15 0  ## 6. 389 16 16 0  ## 6. 389 17 0  ## 6. 389 18 0  ##

No. 98 (continued).—GOVERNMENT SAVINGS BANK-continued.

Name of Branch.  Meranburn Merimbula Merriwa Miller's Point Milton Minmi Mitagong Molong Moree Morpeth Moruya Mossyiel Moss Valo	1 Jan., 1874 1 June, 1876 1 Sept., 1872 1 Oct., 1871 1 Apl., 1880 1 Oct., 1871 1 Jan., 1871 12 Jan., 1881 1 Sept., 1876 1 July, 1882 1 Aug., 1876 1 Oct., 1871 1 Mar., 1877 1 Oct., 1871 11 Dec., 1871 2 June, 1873	Number of Accounts of Accounts of Accounts of State of 1981.	Number of Accounts opened during 1892.	of	Number of Accounts remntning open at close of 1882.	£ s. d. 837 6 4 166 10 3 5,178 10 10 1,610 0 8 3,037 I 7	Number    0   84   39   2,146   107	Amount.  \$\begin{align*} \mathcal{E} & \text{s. d.} & \text{6 & 8 & 2} & \text{490 & 5 & 6} & \text{233 & 4 & 10} & \text{10,258 & 2 & 4} & \text{886 & 1 & 0} & \text{886} & 1 & \text{0} \end{align*}	Number	E s. d. 573 5 8 103 10 5 8,741 16 2	Balance at credit of Depositors at close of 1882,  £ s. d., 6 8 2 2 700 6 2 2 206 4 8
Merrimbula. Merriwa Miller's Point Milton Minmi Mitagong Molong Moree Morpeth Moruya Mossgiel Moss Valo	1 July, 1882 1 Jan., 1874 1 Sept., 1874 6 Feb., 1878 1 Jan., 1874 1 June, 1876 1 Sept., 1872 1 Oct., 1871 1 Apl., 1880 1 Oct., 1871 1 Jan., 1881 1 Sept., 1876 1 July, 1882 1 Aug., 1876 1 Oct., 1871 1 Mar., 1877 1 Oct., 1871 1 Dec., 1871	38 12 361 64 96 155 61 74 4 84 84 106 94	during 1882.	111 6 136 17 36 29 19 11 40 22	6 34 14 489 66 111 182 76	£ s. d. 837 6 4 166 10 3 5,178 10 10 1,610 0 8 3,037 1 7	6 84 39 2,146 107	£ s. d. 6 S 2 490 5 6 233 4 10 10,258 2 4	40 12 932	E s. d. 573 5 8 103 10 5 8,741 16 2	1882. £ s. d. 6 8 2 760 6 2 296 4 8
Merrimbula. Merriwa Miller's Point Milton Minmi Mitagong Molong Moree Morpeth Moruya Mossgiel Moss Valo	1 Jan., 1874 1 Sept., 1874 2 Sept., 1878 2 Sept., 1878 1 Jan., 1874 1 June, 1876 1 Sept., 1872 1 Oct., 1871 1 Jan., 1880 1 Oct., 1871 1 Jan., 1874 1 Lan., 1886 1 Luly, 1886 1 July, 1886 1 Aug., 1876 1 Oct., 1871 1 Mar., 1877 1 Oct., 1871 1 Dec., 1871 12 June, 1873	12 361 64 96 155 61 22 181 74 4 84 3	7 8 264 19 51 56 34 20 50 25 15 50	6 136 17 36 20 19 11 40 22	34 14 489 66 111 182 76	837 6 4 166 10 3 5,178 10 10 1,610 0 8 3,037 I 7	84 39 2,146 107	6 8 2 490 5 6 233 4 10 10,258 2 4	40 12 932	573 5 8 103 10 5 8,741 16 2	6 8 2 760 6 2 296 4 8
Mount Hope Mount Victoria. Mudgee Murrundi Muswellbrook Narrabri Narrandera Nelligen Newcastle Do. shipping Newtown Nowra Numb	1 July, 1882 12 July, 1876 1 Oct., 1871 1 May, 1876 1 Oct., 1871 12 Sept., 1874 1 July, 1882 12 July, 1882 11 Dec., 1871 12 July, 1882 11 July, 1875 1 Jan., 1874 20 May, 1878 1 Oct., 1871 1 July, 1875 1 Jan., 1874 20 May, 1878 1 Oct., 1871 1 Aug., 1873 12 July, 1875 10 Oct., 1871 1 Feb., 1876 1 Dec., 1871 1 Dec., 1871 1 July, 1882 1 Sept., 1881 1 July, 1882 1 Sept., 1874 1 Feb., 1876 1 July, 1882 1 Jan., 1880 2 Sept., 1881 1 July, 1882 1 Jan., 1880 2 Sept., 1871 1 July, 1882 1 Jan., 1880 2 Sept., 1871 1 July, 1882 1 July, 1876 1 July, 1876 1 July, 1876 1 July, 1876 1 July, 1876 1 Sept., 1877 1 Feb., 1876 1 Sept., 1877 1 Feb., 1876 1 Sept., 1877 1 Feb., 1876 1 Sept., 1877 1 Feb., 1876 1 Sept., 1877 1 Feb., 1876 1 Sept., 1877 1 Feb., 1876 1 Sept., 1877 1 Feb., 1876 1 Sept., 1877 1 Feb., 1876 1 Sept., 1877 1 Feb., 1876 1 Sept., 1877 1 Feb., 1875 1 Sept., 1874 1 Sept., 1872 1 Feb., 1875 1 Sept., 1874 1 Sept., 1874 1 Sept., 1874 1 Sept., 1875 1 Sept., 1876 1 Sept., 1877 1 Feb., 1875 1 Sept., 1874 1 Sept., 1875 1 Sept., 1874 1 Sept., 1872 1 Feb., 1875 1 Sept., 1874 1 Sept., 1874 1 Sept., 1874 1 Sept., 1874 1 Sept., 1874 1 Sept., 1874 1 Sept., 1874 1 Sept., 1874 1 Sept., 1874 1 Sept., 1874 1 Sept., 1875 1 Sept., 1874 1 Sept., 1874 1 Sept., 1874 1 Sept., 1874 1 Sept., 1874 1 Sept., 1874 1 Sept., 1874 1 Sept., 1874 1 Sept., 1874	114 78 78 78 79 79 79 79 79 79 79 79 79 79 79 79 79	35 45 48 8 8 7 686 48 8 8 7 686 48 8 8 7 686 48 8 8 8 7 686 48 8 8 7 686 48 8 8 7 686 48 8 8 8 7 686 48 8 8 8 7 686 48 8 8 8 7 686 48 8 8 8 7 686 48 8 8 8 7 686 48 8 8 8 8 7 686 48 8 8 8 8 8 8 8 8 8 8 8 8 8 8 8 8	37 220 37 341 35 38 38 38 38 38 38 38 38 38 38 38 38 38	191 777 712 977 104 688 1108 129 129 129 129 1203 1211 122 125 1203 124 1122 125 127 128 129 129 129 129 129 129 129 129 129 129	4,300 14 9 502 18 4 502 18 4 150 8 3 7,247 11 10 91 6 11 1,356 5 6 1,339 14 3 2,640 6 8 2,682 7 11 5,461 3 1 1,556 0 7 64 18 0 39,807 3 7 19,207 11 8 673 13 7 7,415 8 2 10,553 18 10 80,707 1 10,531 18 10 80,907 1 10,531 18 10 80,907 1 10,531 18 10 80,907 1 10,531 18 10 80,907 1 10,531 18 10 80,907 1 10,531 18 10 80,907 1 10,531 18 10 80,907 1 10,531 18 10 80,907 1 10,531 18 10 80,907 1 10,531 18 10 80,907 1 10,531 18 10 80,77 7 2,271 13 8 2,703 8 10 0,707 13 8 1,704 5 0 0,707 13 8 1,704 5 0 1,704 13 8 2,904 17 5 9,323 2 8 2,904 17 5 9,323 2 8 2,904 17 5 9,323 2 8 2,904 17 5 1,704 5 0 1,704 13 8 1,704 17 10 1,605 19 6 1,705 19 6 1,705 19 6 1,705 19 10 1,403 12 11 1,628 6 14 0 1,403 12 11 1,628 6 10 1,403 12 11 1,628 6 14 0 1,403 12 11 1,628 6 14 0 1,403 12 11 1,628 6 10 1,403 12 11 1,628 6 10 1,403 12 11 1,628 6 10 1,403 12 11 1,628 6 14 0 1,403 12 11 1,628 6 10 1,403 12 11 1,628 6 14 0 1,403 12 11 1,628 6 10 1,403 12 11 1,628 10 1,403 12 11 1,628 10 1,403 12 11 1,628 10 1,403 12 11 1,628 10 1,403 12 11 1,628 10 1,403 12 11 1,628 10 1,403 12 11 1,628 10 1,403 12 11 1,628 10 1,403 12 11 1,628 10 1,403 12 11 1,628 10 1,403 12 11 1,628 10 1,403 12 11 1,628 10 1,403 12 11 1,628 10 1,403 12 11 1,628 10 1,403 12 11 1,628 10 1,403 12 12 12 1,403 12 12 12 12 1,403 12 12 12 12 12 12 12 12 12 12 12 12 12	5,334 187 65 53 19 9,081 2,401 2,325 1,017 3,276 316 170 767 223 161 170 178 136 130 102 2,505 103 106 1,583 662 107 108 108 108 108 108 108 108 108 108 108	2,652 8 4 2 2 2 2 3 8 4 1 1 1 1 1 1 1 1 1 1 1 1 1 1 1 1 1 1	107 80 26 114 60 7 64 2 156 109 125 1,101 1,628 1,101 1,028 1,028 1,038	1,010 6 6 0 1,273 12 5 748 14 6 0 1,273 12 5 748 14 6 0 1,273 12 5 531 10 10 4,884 13 0 0,967 9 7 113 4 4 2 984 19 11 1,592 5 7 567 15 4 2 1 10 11 1,592 5 7 567 15 4 2 1 10 11 1,592 5 7 567 15 4 2 1 10 11 1,592 5 7 567 15 4 2 6 1 1,277 19 8 895 9 0 532 5 4 5 8 8 3 2 0 0 1,175 14 11 9,949 5 5 8 8 3 2 0 0 1,177 13 8 11,423 3 6 1 1,776 3 3 3 3 15,483 18 0 2 256 9 1 8,595 9 0 1 1,176 3 3 3 3 3 15,483 18 0 2 256 9 1 1,423 3 6 1 1,776 3 3 3 3 3 3 3 3 3 3 3 3 3 3 3 3 3 3	6,644 17 0 11 1 6,633 14 4 1 1 1 1 1 1 1 1 1 1 1 1 1 1 1 1
Upper North Creek Uralla Vegetable Creek	12.4mi., 1881 1 Mar., 1878 1 Sept., 1874 11 Dec., 1871 12 Sept., 1881 8 Oct., 1880 1 Sept., 1874 11 Dec., 1871 1 Jan., 1876 11 Dec., 1871 1 July, 1882 1 Feb., 1876 11 Dec., 1871 1 July, 1882 1 Feb., 1874 1 Oct., 1871 5 May, 1879 2 Sept., 1881 11 Aug., 1878 11 Dec., 1871 1 Dec., 1871 1 Dec., 1871 1 Dec., 1871 1 Dec., 1871 1 Dec., 1871 1 Dec., 1871 1 Dec., 1871 1 Dec., 1871 1 Dec., 1871 1 Dec., 1871 1 Dec., 1871 1 Dec., 1871 1 Dec., 1871 1 Dec., 1871 1 Dec., 1871 1 Dec., 1871 1 Sept., 1872 1 Dec., 1871 1 Sept., 1872 1 Dec., 1871	10 102 187	4 78 72	7 70 66	13 110 108	20 14 8 2,607 12 3 6,233 13 0	12 409 357 1,147 176 229 605 141 79 39 52 118 641 52 215 134 370 100 167 138	32 0 3 4,021 12 2 4,686 5 4	12 203 182	48 2 7 2,736 8 10 4,544 7 3	4 12 4 8.892 15 7 6,375 11 10 10,642 16 0 664 4 7 2,170 5 6 6,110 5 6 1,197 7 3 1,247 4 5 507 11 9 286 18 9 331 19 1 1,009 14 2 1,397 14 0 3,772 6 2
Grand Totals		31,852	20,068	13,967	88,853	971,501 6 10	121,868	930,263 10 11	48,443	743,310 14 5	1,158,454 3 4

### GOLD RECEIVED AND ISSUED AT THE MINT.

No. 99.—RETURN of the Weight and Value of Gold Received for Coinage, of the Value of Gold Coin and Gold Bullion issued, and of the Revenue derived from Mint Charges, &c., from the opening of the Mint, on the 14th May, 1855, to the 31st December, 1882, inclusive.

		ld received for	Coinage			Gold Co	in and Gold I	Bulllon issued.			·				Revenue.			
		ia received for	Comage.		Gold Coin.			Gold Bullion.		Tota	,1	From	n Mint Charg	res.				
Year.	Weig	ght.	Value.	Sovereigns.	Half- sovereigns,	Total.	Weight.	Va	lue.	Value of Ge and Bul	old Coin	On New South V Gold.	vales For	On eign Gold.	From Silver.	fro other so		Total.
——·	Oze	s.	£ s. d.	£	£	£	ozs.	£	s. d.	£	s. d.	£ s.			£ s. d.		в. d.	£ s. d.
1874 1875 1876 1877 1878 1879 1880 1881 1882	436,6 551,6 547,4 431,9 365,1 394,6 406,2 401,3	246 65 2,0 184 68 2,0 195 27 1,6 198 5 50 1,6 173 89 1,3 150 1,4 159 1,4 155 9 69 1,4	11,940 17 1 73,666 19 11 61,070 16 5 95,557 19 8 98,848 2 8 98,898 1 5 34,871 3 2 87,678 12 10 02,102 7 2 77,134 7 9	30,546,500 1,478,000 1,899,000 2,122,000 1,613,000 1,259,000 1,366,000 1,350,000 1,298,000	126,000 30,000 63,000 47,000 40,000 31,000 26,000	1,478,000 2,025,000 2,122,000 1,643,000 1,520,000 1,413,000 1,499,000 1,391,000 1,324,000	13,688 42 2,982 12 1,673 75 2,129 75 1,709 62 1,584 66 1,139 42 152 76 78,349 93 36,127 67	28 50,96 24 11,61: 86 6,51 8,29 43 6,65: 83 6,276 88 4,58: 60 306,64: 72 149,00	3 I 5 I 12 8 7 6 0 2 17 4 5 18 7 5 5 8 8 8 9 8 8 9 8 9 II	34,219,989 1,528,963 2,036,611 2,128,517 1,651,292 1,596,656 1,328,276 1,417,588 1,499,648 1,697,649 1,473,008	1 5 12 8 6 0 17 4 18 7 5 8 8 9 12 8 9 11	5,714 15 3,941 8 3,316 9 2,944 3 2,535 12 2,2247 11 2,622 17 2,520 12	10 2,4 9 4,5 10 4,2 10 3,6 11 3,6 9 2,8 1 2,9 3 2,3 4 2,6 0 2,1	89 3 6 38 8 8 97 14 8 97 10 5 91 11 8 88 18 11 61 14 1 71 10 11 01 4 4 65 6 2	11,538 12 11 996 9 5 1,096 13 11 2,111 5 6 1,179 10 10 2,612 3 4 2,012 3 2 2,202 4 1 3,936 13 8 3,631 12 11 3,000 15 2	1,666 1,753 1,441 1,687 1,282 1,964 1,670 1,656 1,599	15 0 12 18 10 12 15 11 13 14 1 13 14 2 13 0 8 13 16 0 16 6 10 16 3 8 15	5,452 19 6 2,386 18 9 4,114 8 2 5,496 4 2 5,902 19 8 5,810 0 6 5,369 10 11 5,212 11 16 5,455 1 6 5,456 17 6
Grand Tota	ıl 13,259,3	363:48 50,59		45,990,500	2,170,500	48,161,000	1	1 .,	<u> </u>	50,578,202	i	253,240 2	11 117,0	29 13 3	34,318 4 11	51,165	2 3 455	5,753 3 4
			1			· <del></del> _		intries in whic	·	<del>-</del>	Ι	1			<del></del>		<del></del>	
Period.	New Son	ith Wales.	Queens	land.	Now Ze	saland.	Vie	toria.	Tası	oania.	South A	Australia.	Other C	ountries.	Coir	ı, 	T	otal.
•	Weight.	Value.	Weight.	Value,	Weight.	Value.	Weight.	Value.	Weight.	Value.	Weight.	Value.	Weight.	Value.	Weight.	Value.	Weight.	Value.
	ozs.	£	oze.	£	ozs.	£	ozs.	£	ozs.	£	Ozs.	£	ozs,	£	OZ6.	£	ozs.	£
1855 to 1872 1873 1874 1876 1877 1878 1879 1880 1881 1882	4,981,136 259,580 233,217 226,985 153,531 121,593 107,348 106,900 116,670 145,478 129,142	19,153,300 997,215 895,147 872,162 575,565 459,201 382,741 396,353 434,337 549,918 491,240	689,700 151,096 293,555 297,441 262,177 310,247 234,723 239,925 224,144 251,476 199,866	2,421,568 517,383 1,088,612 1,104,875 967,967 1,126,315 838,580 848,250 787,063 876,856 698,234	1,667,452 23,209 23,369 21,985 14,246 1,674 16,009 38,146 63,987 57,804 36,888	6,568,314 87,792 86,936 • 79,927 54,784 4,656 61,439 156,437 260,733 233,891 149,162	1,437,342 51 60 133 72 65 22 19 91	5,904,408 	5,496 197  27 1 109 	21,223 760  101 4 419 	76 156 211 822 465 1,444 608 2,786 509	589 740 2,807 1,522 5,118 2,231 10,216	5,266 1,978 444  430 374 2,592 861 3	19,387 7,099 1,215 1,495 1,327 8,845 467 9	565 336 857 357 3,542 3,938 7,264 7,29 8,021	130,957 1,691 1,286 3,275 5,008 13,717 15,226 28,181 2,866 31,202 136,027	8,820,699 436,625 551,046 547,485 431,905 438,385 365,174 394,607 406,292 465,585 401,560	2,073,667 2,061,071 1,605,558 1,608,248 1,308,898 1,434,871 1,487,679 1,702,102
Total	6,581,580	25,207,179	3,154,350	11,276,003	1,964,769	7,744,071	1,437,855	5,905,503	5,912	22,833	7,077	25,320	11,985	39,981	95,835	260-426	13,259,363	EO EOO 22

## RAILWAYS AND TRAMWAYS.

No. 100.—RETURN showing the Earnings and Expenditure of the Great Southern, Western, and Richmond, and Great Northern Railways, during the Year 1882.

• 1		İ.				Nu	mber of l	Passengers	carried.								<u> </u>		1	1			1
THIS WILL WOUTHER	Total Length of Line n Miles	Monthly, Qu	arterly.	nson-tick Half- yearly.	Year	ly.	Total.	Total No. of	Work- men's Tickets Weekly	First	<del></del>	Passe	ngers. 1 Class.	Total.	General Total	Amount for Coaching.	Tonnage of Goods.	Amount for Goods.	Miscellaneous Receipts,	Total Earnings.	Expenditure for Working Expenses.	Net Enraings over Working Expenses.	Excess of Expenditure over Earnings.
S. W. & R. January February		18t   2nd   19   Class Class Class Class   No.   No.   No.   No.   No.   No.   12586 21080 258   15288 25084 233	ass Class Cl	assi Class	Class C	No. 1 N	o. ; No.	gers. No. 6 170911		No. 45733 38670	No. 62594 1 48716 3	No. 141390	No. 166160	No. 415877 334575		£ 8, d. 45669 11 9 39363 17 7	tons ewt. q. lbs. 9 75566 12 3 26 7 77398 16 2 12	67379 17   4	£ s. d. 1723 13 5 81 8 4	£ s. d 114773 2 ( 93854 11 (	& s. d. 84136 6 10 54485 16 5	£ s. d. 80636 15 S	£ s. d.
March April May June July August	-921	20708 31062 257 14340 28580 345 19344 30008 865 20760 29160 344 14942 28126 332 17918 26474 332	92 33976 333 60 83340 324 86 39618 333 85 38340 324 82 84596 493 77 34596 493	542 15004 660 14520 542 15004 660 14520 352 21142 352 21142	24076 4 23230 4 24030 4 23280 4 24056 4 24056 4	836 104  630 104  836 112  680 110  836 121	118  8487 640  8112 552  8946 985  8670 582  8370 603  8704	8' 188996 0 185760 6' 202018 0 197685 0 205282 8 211651	75516 CS064 94200 75792 97236 S2872	43388 47745 47069 48000 50302 46262	67380 1 72692 3 60596 1 60964 3 65300 1 63502 1	137167 137218 142005 136626 146181 143017	149622 186128 158030 139982 161922 158836	388057 443783 403600 385572 423705 411117	652560' 697607' 699318 669049 726223 705640	38986 3 8 47600 6 0 87844 18 0 33938 16 1 42234 10 2 37952 17 0	8	64708 11 0 60944 13 2 63736 18 10 57351 18 5 61118 6 6 69901 3 7	149 18 0 127 19 3 292 9 4 813 6 3 721 9 2 690 1 3	103844 12 8 103572 13 6 101374 6 3 92088 15 9 104074 5 16 108544 2 4	49666 6 7 57147 3 10 54627 18 6 63761 1 8 61137 12 10 63994 7 6	54178 6 1 51425 14 7 46746 7 8 28322 14 1 42936 13 0 44549 14 10	1
September October November December	921	20220 28680 321 14446 22940 372 14040 21360 359 14136 22568 371 196728 306022 3865	43 37510 493 55 36000 477 88 37386 493	352 21142 700 20460 352 21142	24080 4 28280 4 24056 4	836 125 680 121 886 124	420  8730 121  8642 065  8256 682  8593	S 211549 0 203625 2 210614	100536, 80376 66360	44997 45469	74690 1 90086 1	145844 146157 149484		392938 463802 510285	787259	38540 17 1 50535 11 5	0 87105 11 8 26 1 86528 6 1 26 2 74663 6 2 8	89348 8 0 71482 8 9	231 14 5 153 8 5 434 6 2	124951 14 5 118764 1 6 128037 18 6 122452 6 1	80580 2 2 67740 10 8 82970 8 0	57866 9 6 37883 18 10 60297 2 10 39481 18 1	
Total North.	921	196/28 300022 2565	10 128590 150		250202   00	940 1.15		2364056	972360	552263	782202	1698285	1933130 8	5017940	8354356	485632 15 4	4 1029096 19 0 2	S29935 6 0	5759 8 4	1321327 9 8	737632 19 11	583694 9 9	********
January Pebruary March April May	.847 <u>}</u>	392   896   10 434   992   18 800   840   16   186   1178   16   240   1140   16 372   992   11   186   1116   11   360   1260   11   243   682   13   420   1900   12   420   1900   12	24 2296 5 30 2666 6 20 2400 6 74 2480 6	02 310 60 300 02 310 80 300	336 484 420 434 420 434 434 420 434 420	112 2 124 3 120 2 62 2 60 2 3 3	542 334 912 358 348 409 940 366 914 403 880 390 224 416 100 458 180 468 286 503 860 540 534 558	4 6496 2 7440 0 6600 0 6944 0 6780 4 7378 8 7638 0 7860 4 8370 0 8760		5261 4429 5050 4802 4951 4986 5671 5679 5742 5744 5548	2196 2078 5276 2488 2528 2438 3608 3156 2668 4072	17733 15078 16240 16039 16310 15864 18001 19358 20010 21289 19983 21302	11270 11644 25398 14682 11794 13066 19516 16416 19554 20768	48638 32978 35012 51515 38381 35122 39176 48161 45324 49255 50371 66709	54528 39469 42452 58115 45325 41902 46554 55849 58184 57625 59131 75828	6467 18 11 7447 0 4 8460 13 10 7322 4 8 6418 13 7 7103 5 8 8775 15 1 8670 7 8	4 139039 4 1 11 3 13483 1 3 13 5 142820 3 2 23 7 140184 17 1 19 8 132334 4 3 11 1 154179 6 2 4 5 139715 1 0 6 1 129612 13 1 6	17160 I 3 22483 I 6 20369 0 7 25303 16 2 18904 14 0 17418 13 11 25647 19 5 28248 11 11 29026 17 5 26551 12 9	579 14 6 31 18 2 30 1 6 660 6 9 612 13 5 326 10 1 234 15 6 864 14 3 500 12 3 49 1 3	e 25996 1 C	14882 2 10 14083 7 7 14396 13 1 15826 1 7 15611 12 0 16400 3 4 16172 6 0 18853 13 6 22589 8 6 17316 11 11		
	3476	3896 11726 1743	_  _			'	220 5210	-		68188	42600 2	217207	217642	540637	629957		7 1528164 0 3 8			·	197002 8 5		
Grand Total . 1	.268 <u>‡</u>	202124[317748]4060	08[46468894999	WO   216680 A	285324 57	604 1396	656   105672	2453376	972360k	815451	824802		2205832		8084313	582423 12 11	1 2557260 19 3 10	(1106770 4 3)	9669 13 8	1698863 10 10	0 031635 8 4	764228 2 6	
T		·		, .								1.1	RAMWA	YE.									
January February March April May June July August Soptember October November December	22 {							977057, 831952 919297 1020219 1057183 1088067, 1069508 1189908 1524630, 1743148 1802254 2035877							1	8191 15 1 7098 6 11 7098 7 8 8709 18 10 8962 14 4 8431 19 3 9309 8 6 10173 9 9 122856 4 8 13517 0 2 44615 0 1 6275 0 10 125836 5 8			139 18 8 62 13 1 87 16 0 28 18 6	8232 0 51 7104 5 5 7716 7 3 8715 15 9 8967 7 4 8437 8 8 9319 0 6 10196 12 3 12076 3 4 13679 13 3 14052 16 1 16303 19 4 26201 18 7	4726 17 2 1 7939 2 1 6467 8 7 6868 14 1 7 8688 14 7 9063 2 6 10029 10 8 9428 11 11 16880 12 7 1972 2 6 6 117460 18 11	3505 3 3 1258 18 8 1847 1 8 2078 2 9 768 0 4 1608 19 6 4640 1 2	\$34 16 8 625 13 10 710 0 9 3874 9 8 918 7 2 6963 7 8
1											:		TRA										
January		9 1	- [ ]		· · · i	1	. ,		1	1		1	;				1	1				******	
February March April May June July August September October November December Total	73	186 62 60	62 62 62 60 240	.				248 124 120 240 124 856		115 159 146 157 245 241 244 304		3474 3554 2572 2062 2234 2198 2354 1962 1840 2421 24671		3474 8554 2687 2221 2380 2355 2599 2203 2084 2725	3474 3554 2687 2221 2628 2479 2719 2203 2324 2849	128 6 2 170 8 5 136 12 6 115 11 9 118 8 9 114 13 1 125 17 9 113 16 6 114 11 1 149 6 9	30 13 3 0 353 12 3 0 410 1 1 0 454 8 1 0 1076 10 2 0 782 2 3 0 768 16 2 11 916 13 0 0 30 6 3 0	9 4 1 83 2 11 97 6 2 188 14 0 116 6 7 99 5 4 88 1 11 107 5 8 125 10 10		128 6 2 179 12 6 219 15 5 212 17 11 257 2 9 230 19 8 225 3 1 201 18 5 221 16 9 274 17 7	92 10 3 165 16 5 219 3 4 316 5 0 609 17 8 208 11 3 243 18 11 320 13 7 232 0 5 311 2 2 2719 19 0	85 16 11 13 16 1 0 12 1 22 8 5	103 7 1 352 14 11 18 15 10 118 15 2 10 3 8 36 4 7

## RAILWAYS, &c.—continued.

No. 101.—DECENNIAL RETURN showing the Earnings and Expenditure of the several Lines of Railway.

				N	umber of Pas	sengers carri	ed.				1				-	
Number of Lines.	of Miles	First (	Class.	Second	Class.	Season-tick	et Holders.	Workmen's Tickets, Weekly.	Total.	Amount for Coaching.	Rents and Miscellaneous Receipts.	Total.	Tonnage of Goods.	Amount for Goods.	Total Earnings.	Total Amount for Working Expenses.
	}	Single.	Return.	Single,	Return,	First Class.	Second Class	2nd Class.						1		
	907	£00741	7040	9606971	405109	105400	939099		19140998	£ s. d.	. £ s. d.	£ s. d.	tons cwt. qrs. lbs.	£ s. d. 306019 11 1	£ s. d.	£ s. d. 238034 14 5
4	398	55575 <b>2</b> 60467 <del>1</del>	99845	3083973	016792	125348	323194		15390433	184831 2 10	3763 13 8	188594 16 6	1076008 2 0 9	347980 8 6	536575 <b>5</b> 0	257703 6 9
4	410	72785	134330	324972	756138	168534	451040		1908405	200601 5 7	5339 U 4	205040 11 11	1174659 5 2 27	408706 18 <b>4</b>	614647 10 3	296178 19 7
4	460	94403	207184	3800 <del>9</del> 9	1046044	242100	509116		2478946	228519 8 3	5350 11 7	233869 19 10	1244251 17 1 2	459355 8 5	693225 8 3	339405 1S 9
4	552	124771	283 <b>39</b> 7	447718	1233140	300336	567282		2957144	270770 14 0	2528 7 2	273299 1 2	1410610 4 8 19	542621 4 0	815020 5 2	418984 16 5
4	635	188777	865064	601330	1577054	394952	728656		8705783	305709 4 4	1674 4 5	307383 8 9	15949\$3 11 0 12	505605 12 10	902980 1 7	636088 7 8
4	700	412163	245122	1440539	893062	492804	834174		4317864	817729 14 2	3143 15 7	820878 9 9	1693010 11 2 4	631492 13 3	952366 3 0	604720 15 7
. 4	787	442678	378758	1607770	1372608	674226	964098		5440138	386817 12 3	4542 6 4	391359 18 7	1686889 1 0 17	709656 13 1	1161016 11 8	647718 12 1
4	956	471165	557828	1648923	1723884	195882	1065524	450216	6907312	487328 11 11	2297 18 11	489626 10 10 •	1996446 10 1 24	954599 1 11	1444225 12 9	788834 4 0
4	1268}	615461	824802	1912492	2205832	1396656	1056720	972360	8984313	682423 12 11	- 9669 18 8	592093 6 7	2557260 19 3 10	1106770 4 8	1693\$63 10 10	934635 8 4
	of Lines.	of Lines. of Miles open for Traffic.  4 307  4 398  4 410  4 460  4 5552  4 033  4 700  4 787	1.incs. of Ailes open for Traffic. Single.  4 397 588731 4 398 604671 4 410 72785 4 460 94403 4 552 124771 4 033 188777 4 709 412163 4 787 442878 4 956 471165	Columbia   Columbia	Number of Lines.         Average Number of Miles open for Traffic.         First Class.         Second           4         397         53873‡         76440         260627‡           4         395         00467‡         99845         308397‡           4         410         72785         134330         324972           4         460         94403         207184         380099           4         552         124771         283897         447718           4         63\$         138777         365064         501330           4         700         412163         245122         1440539           4         787         442678         378758         1607770           4         956         471165         557828         1648923	Number of Lines.         Average Number of Miles open for Traffic.         First Class.         Second Class.           4         397         53373½         76440         260627½         485162           4         398         00467½         39845         303397½         616792           4         410         72785         134330         324072         756138           4         460         34403         207184         380099         1046044           4         552         124771         283897         447718         1233140           4         638         138777         365064         601330         1577054           4         700         412163         245122         1440539         893062           4         787         442678         378758         1607770         1372608           4         956         471165         557828         1648823         1723834	Number of Lines.         Average Mumber of Milles open for Traffic.         First Class.         Second Class.         Season-tick spen for Traffic.           4         307         53373‡         76440         260627‡         485162         105492           4         398         60467‡         99845         303397‡         016792         125348           4         410         72785         134330         324972         756138         163534           4         460         94403         207184         380099         1046044         242100           4         552         124771         283897         447718         1233140         300336           4         633         188777         365094         501330         1577054         394852           4         700         412163         245122         1440539         893062         492804           4         787         442678         378758         1607770         1372603         674226           4         956         471155         557828         1648823         1723834         995882	Chinester   Chin	Number of Lines.   First Class.   Second Class.   Season-ticket Holders.   Workman's Tickets, Weekly.	Average   Number of Alies of Truffic.   First Class.   Second Class.   Season-ticket Holders.   Workmen's Tickets, Weekly.	Average Number of Lines   First Class   Second Class   Season-ticket Holders   Workmen's Tickets, Weekly.   Total.	Arronge Number of Miles   First Class.   Second Class.   Season-ticket Holders.   Tickets, Wookly.   Total.   Arronge for Superior   Single.   Return.   Single.   Return.   First Class.   Second Class   Second Class   Total.   Arronge for Tradit.   Total.   Arronge for Superior   Single.   Return.   Single.   Return.   First Class.   Second Class   Second Class   Total.   Arronge for Coaching.   Arronge for Coaching.   Restand Class.   Single.   Return.   First Class.   Second Class   Second Class   Total.   Arronge for Coaching.   Restand Class.   Total.   Arronge for Coaching.   Restand Class.   Single.   Return.   Single.   Return.   First Class.   Second Class   Second Class   Total.   Total.   Arronge for Coaching.   Restand Class.   Total.   Restand Class.   Total.   Total.   Restand Class.   Total.   Restand Class.   Total.   Restand Class.   Total.   Restand Class.   Total.   Restand Class.   Total.   Restand Class.   Total.   Restand Class.   Total.   Restand Class.   Total.   Restand Class.   Total.   Restand Class.   Total.   Restand Class.   Total.   Restand Class.   Total.   Restand Class.   Total.   Restand Class.   Total.   Restand Class.   Total.   Total.   Restand Class.   Total.   Total.   Total.   Total.   Restand Class.   Total.   Total.   Restand Class.   Total.   Total.   Total.   Total.   Total.   Total.   Total.   Total.   Total.   Total.   Total.   Total.   Total.   Total.   Total.   Total.   Total.   Total.   Total.   Tota	Around Family   First Class   Second Class   Second Class   Second Class   Second Class   Total   Total   Total	Average Number of Charles of Allies of Parish   First Class.   Second Class.   Season-ticket Holders.   Tokets, Weekly.   Total.   Total.   To	Archive   Archive   Archive   Archive   First Class.   Second Class.   Senson-ticket Holders.   Vortament's   Telectes.   Total.   Archive   Arc	First Class   Second Class   Second Class   Season-licket Holders   Vortenois vicely   Total

# ELECTRIC TELEGRAPHS.

No. 102.—RETURN showing Number and Value of TELEGRAMS sent from each Station in the Colony during the Year 1882.

	<del></del>	·	· · · · · · · · · · · · · · · · · · ·	the Yea		[· ·	
Statio	on.	• ]	Messages.	Value.	Station—contd.	Messages.	Value.
			No.	£ s. d.		No.	£ s. 0
ydney	·		454,558	29,536 8 6	Copmanhurst	998	68 16
11			162,455	1,165 13 5	Coraki	2,948	176 13
		•••	823	41 2 7	Corowa	5,042	319 3
	• •••	•••	939	62 2 0	Cowra Croki	3,346	222 16 . 71 17
		•••	3,036 622	190 4 1 35 19 0	Croki Crookwell	1,605	105 4
•			908	51 14 4	Cudal	1,368	
rakoon			663	51 2 5	Culcairn	523	34 7
			1,041	65 18 3	Cundletown	1,078	65 14 1
		•…	12,977	954 18 7	Darlington	473	23 15 1 14 5
111	• • • • • • • • • • • • • • • • • • • •	• • • •	2,200 5,685	138 7 9 325 1 6	Darlington Point Deepwater	228 851	5 <sup>8</sup> 4
		•••	3,644	325 I 6	Delegate	325	21 5
1 17			4,644	477 5 2	Deniliquin	10,784	931 4
aradine .			1,384	116 7 3	Denman	1,114	66 9 1
		•••	1,740	109 16 9	Douglas Park	368	1,815 18
			435	17 10 2	Dubbo Dungog	28,986 1,933	1,815 18
arringun ateman's Bay.		•••	3,386 1,530	347 <sup>1</sup> 7 3   86 5 11	East Maitland	1,933	245 19
		•••	14,887	1,047 9 10	Euabalong	1,921	140 7
			9,708	689 10 11	Eden	2,918	174 8
ellbrook .		•••	360	23 3 10	Edgecliff	2,798	163 14
			. 989	57 11 2	Emmaville	7,087 988	500 0 57 5
_		•••	738	42 7 11	Eugowra Euston	1,288	57 5 103 I
		•••	. 437 906	25 4 8 55 3 8	Exchange	30,424	2,828 11
٠	•• •••	· · ·	2,224	150 17 0	Fernmount	3,065	207 12
			370	18 17 7	Forbes	12,091	816 11
lacktown .		•••	768	42 13 0	Forster	827	48 .8 80 2
	`	•••	1,060	64 2 9	Frederickton	1,388	11 7
* 11 °		***	4,332	254 O II 67 6 II	George's Plains   Gerogery	193	25 2
·		•••	1,051 4,684	275 13 1	Gerringong	709	39 15
00,		•••	5,277	391 6 9	Germanton	2,210	150 I
		•••	906	58 2 I	.Gilgandra	644	41 19
		• • •	2,545	198 10 3	Ginninderra	562	4 <sup>1</sup> 7 18 17
		•••	21,748	2,147 6 0	Gladstone Glebe	310	162 7
		•••	236 622	13 9 9 41 17 4	Glebe Glen Innes	2,904	799 5
•		•••	979	54 14 11	Gloucester	744	42 19
1.5		·	2,129	125 13 0	Gongolgon	1,928	133 11
raidwood			4,913	317 2 8	Goodooga	3,876	313 8 173 18
		•••	1,012	59 <sup>1</sup> 7 3	Gosford Goulburn	2,584	173 18
• • • • • • • • • • • • • • • • • • • •		•••	733 8,295	39 17 6 629 13 5	Grafton	19,461	1,375 17
•		•••	321	18 4 1	Granville	844	5° 5
roke			797	43 8 8	Green Cape	590	
roughton Cre	k	•••	1,744	100 17 9	Grenfell	4,205	266 13
			1,444	87 17 10	Gulgong Gundagai	2,910	215 10 266 16
			762 2,060	52 18 2 116 18 2	Gundagai Gunnedah	3,744 13,853	953 13
	 		1,818	10 18 2	Gunning	1,524	94 8
			1.06	123 6 1	Hamilton	393	23 11
ungwall Flat			l	50 19 1	Hanging Rock	605	38 14
urrawang	<b>.</b>		593	33 <sup>1</sup> 7 4	Harden	1,299	72 19 1,629 17
-				251 13 0 164 19 6	Hay Haydonton	19,174	71 17
	•••			164 19 6 134 12 7	Haymarket	13,407	827 7
amuen ampbelltown	 .:			226 16 7	Hexham	57	2 15
* .				9 15 0	Hill End	1,226	82 5
andelo			3,333	216 4 1	Hillston	6,179	458 7
			1 206	287 17 8	Homebush	2,593	144 10 86 17
			0	68 8 I	Howlong Hulong	1,411	17 2
1			1 '0	54 1 4	Hunter's Hill	1,580	83 8
				51 2 5	Inverell	10,201	763 15
arathool			. 870	58 10 7	Ironbarks	591	38 1
***			1 2.4	438 8 3	Jamberoo Jerilderie	569 2,782	31 16 219 18
assilis larence River	 Heada		- 0.6	106 10 3 94 9 1	Jerilderie Jerry's Plains	2,782	73 19
larence River larence Town			- 161	84 14 9	Jervis Bay	119	4 14
	· · · · · · · · · · · · · · · · · · ·		1 - 1 1 - 1	1,203 12 6	Junee	5,313	325 11
1 .			. 1,672	110 5 1	Katoomba	737	41 10
obbora				57 12 6	Kelso	698 7,326	558 8
				351 19 2 92 5 9	Kempsey Kiama	7,326 6,254	384 5
•			4 -6 -	92 5 9 500 0 II	Kiandra	1,600	101 12
ooma loonabarabran			1	206 1 4	King-street	21,455	1,430 7
			11,944	893 18 .8	Kyamba	441	30 9
Cooranbong		• •••	. 831	54 5 0	Lake Cudgellico	1,736	136 14 58 13
lootamundra lopeland Nortl			100-	581 16 3	Lambton La Perouse	1,265	32 6
	1	• • •	. 2.003			,,/	, J

No. 102 (continued)—ELECTRIC TELEGRAPHS—continued.

Station	ı—contd.		Messages.	Value.	Station—contd.	Messages.	Value.
•	_						
Laurieton			No. 430	£ s. d.	Port Stephens	No.	£ s. d.
Lawrence	***	•	2,412	120 0 2	Pyrmont	1	3 12 8 23 12 7
Lawson		• •••	338	19 13 7	Quarantine	1	9 3 0
Lismore Lithgow			. 10,019 . 3,946	703 19 7	Queanbeyan Quirindi		297 7 0
Little Bay			1,143	0 16 2	Randwick	1	75 13 2
Liverpool	:		2,294	132 11 0	Ravensworth	1 1111	12 19 8
Lochinvar Louth	•••		998	56 4 8	Raymond Terrace	2,614	151 8 1
Lower Botany	··· ···		3,959 555	355 16 7	Richmond	7525	507 14 8
Lower Gundan			345	. 20 10 I	Robertson	N .	33 9 4
Lucknow Macleay Head	s		409 785	31 17 1	Rockley	1 - 5	35 17 1
Major's Creek			112	35 18 3	Rocky Mouth	3, 26	330 14 0
Manilla			803	48 10 8	Royal Hotel		202 13 1
Manly Marengo	••••	•••	3.761 958	238 2 11 61 9 1	Rydal	333	17 10 7
Marrickville			158	9 9 4	Rylstone	1	71 19 5
Marsden's Marulan	•••,		1,216	9 9 4 85 8 8	Salt Creek	408	41 6 11
Menangle			1,797 268	113 7 5 15 18 1	Scone		143 13 11
Menindie			3,707	314 17 8	Seven Hills	1 11	7 14 8
Merimbula Merriwa	•••	•••	1,352	59 0 9	Shellharbour	1,143	62 3 6
Michelago			· 1,990 926	127 0 7 60 16 7	Singleton Smithtown	1 2.2	452 I9 5
Middle Čreek	•••, •••		1,399	95 19 3	Sofala	. 822	99 16 9
Miller's Point Millie			2,376	163 6 10	South Grafton		190 16 7
Minmi			1,799 607	. 112 3 6	South Head Spring Grove		52 16 10 17 9 2
Mittagong	•••		1.775	IOI 2 O	Spring Hill	203	17 9 2
Moama Mogil Mogil	'	•••	1,397	104 2 10 110 12 1	Springwood St. Albans	,	44 9 4
Molong			1,559 2,727	168 5 0	St. Leonards	1	18 I 4 180 18 7
Molonglo Moonbi	•••		694	52 3 10	St. Mary's	790	50 13 11
Morangarell	··· ···		564 1,095	38 12 8 78 1 1	St. Peter's Stroud	1 1	23 7 3 93 I 2
Moree			4,828	347 11 11	Sutton Forest	0	93 I 2 75 I3 II
Morpeth Moruya			4,892	284 13 6	Tabulam Tamworth	1 2''	, 56 3 4
Mossgiel		•••	3,501 1,081	99 15 6	Taralga	1 - 1 - 1	1,123 6 7   66 8 8
Moss Vale	•••		3,332	191 13 1	Tarana	6	34 12 8
Moulamien Mount M'Don	ald		1,051 703	8 <sub>7</sub> 9 9 54 5 8	Tarcutia	490	32 2 5
Mount Victori			3,080	177 16 1	Tathra	5,083 729	3 <sup>02</sup> 0 7 32 6 5
Mudgee Mullion Creek	•••	•••	10,087	742 8 0 2 6 11	Tattersall's	4,656	. 359 3 11
Mulwala			· 44 727	63 8 9	Temora Tenterfield	10,192	723 9 10 . 472 4 5
Mundooran	•••	•••	524	37 8 6	Terara	. 2,431	144 5 2
Mungindi Murrumburral		- 1	· 1,097 3,337	83 16 0 202 16 7	Tilpa Tingha	1	13 3 3 267 5 7
Murwillimbah			1,770	141 8 4	Tinonee	1	58 14 2
Muswellbrook Murrurundi		1	4,894	300 6 10 189 0 6	Tocumwal Trunkey	,	88 4 4
Nambucca			2.707 1,210	77 5 10	Tunkey Tuena	1 9.5	39 5 8
Nambucca Hea Narrabri		- 1	338	16 17 11	Tumbarumba	. 1,88 <sub>5</sub>	145 18 5
Narrabri Raily	vav Statio	n	15,955 241	1,089 6 6 11 5 2	Tumut Tweed Heads	5,404	359 14 1
Narrandera			8,690	612 15 11	Ulladulla	572 2,247	43 10 9 142 15 6
Nelligen Nelson's Bay		- 1	695	37 9 5 38 9 4	Ulmarra Uralla	2,233	137 19 0
Newbridge			731 523	38 9 4 27 13 3	Urana	4,618 4,173	290 5 9 356 4 7
Newcastle Newton Boyd		- 1	37,179	2,769 9 11	Wagga, Wagga	22,539	1,653 12 3
Newtown			655 7,595	37 16 9 401 11 5	Walcha	1 00	139 16 7
Nimitybelle		1	1,363	97 11 0	Wullabadah		954 17 0
Nowra Nundle		•••	1,771 673	113 13 3 42 16 11	Wallendbeen	. 683	42 19 6
Nymagee		(	6,023	464 16 8	Wallsend	2,345 2,917	137 5 10 
Oberon Obley			975	61 16 6	Waratah	, 900	. 55 Ó 11
Orange			338 13,722	21 10 4 21 15 0	Wardell Warialda	3,411 3,205	222 II 3 226 I5 9
Oxford-street			8,365	489 5 o	Warkworth	3,205	220 15 9 21 19 10
Paddington Palmer's Island	d		3,761	194 8 3 100 14 1	Warren	6,604	454 9 I
Panbula		,	. 1,723 912		Waverley	3,364 2,007	179 18 4 94 19 7
Parkes Park-street			3,450	60 5 9 6 10 7 10 10 10 10 10 10 10 10 10 10 10 10 10	Wee Waa	. 1,576	114 15 9
Parramatta	<b></b>		12,428	776 10 11 631 0 0	Wellington Wentworth	5,380 48,359	337 0 9 813 6 6
Parramatta-str	eet		2,522	135 5.9	Werris Creek	2,652	150 10 2
Paterson Penrith			1,221 3,795	76 9 5 223 6 7	West Kempsey West Maitland	3,131	224 0 9
Petersham			2,598	173 0 10	West Tamworth	20,986	1,473 6 9 130 1 4
Picton Pilliga		•••	2,017	119 9 10	Wickham	. 1,132	. 64 17 4
Pooncarie			2,365 1,553	174 4 6 137 3 7	Wilcannia William-street	7,618	2,421 16 2 432 0 7
Port Macquari	е		4,640	297 19 9	Willow-tree	964	59 17 8
			<u> </u>	[[			

No. 102 (continued)—ELECTRIC TELEGRAPHS—continued.

Station—contd.	Messages.	Value.		Station—co	mtd.	Messages.	Value.
Windsor Wingen Wingham Wiseman's Ferry Wollombi Wollongong	No. 5,975 213 1,413 763 1,228 6,664	364 I I3 I10 43 77 I	1 3 9 3 0 6	Wolumla Woodburn Yass Yetman Young		No. 895 3,309 5,631 674 8,838	£ s. d. 48 18 2 211 6 4 393 12 10 52 12 0 680 16 10
				Messages.	Value Transmitted I		Amount due, New South Wales.
Brought dov Intercolonial Balances International Business New South Wales propo New Zealand Business New South Wales propo Total transmitt	ortion on same			6,863	i	8 1	£, s. d.  112,537 3 11   3,661 0 6
Amount due N	ew South Wale	es		·····		£	120,265 13 4

No. 103.—RETURN showing the Number of Telegraph Stations in New South Wales, the Revenue received for Telegrams during the Year 1882, the Number and Value of Foreign and Intercolonial Telegrams transmitted from New South Wales, and the Places to which they were sent; also, the Number and Value of Telegrams issued, and the Places from which they came.

								Tel	legrar	ns tra	nsmit	ted fr	om I	New 8	Sout	h W	ales								
	outh W Local.)	ales.	Fore	ign Tel	egram	· ]	Victoria		Ne	w Zeal	and.	Sout	h Aus	tralia		Weste ustral		Qu	eensland.		Tas	mania		T	otal.
No.	Amo	unt.	No.	Am	ount.	No.	Amo	unt.	No.	Amo	unt.	No.	Am	ount.	No.	Amo	unt.	No.	Amoun	t. 1	₹o.	Amou	ınt.	No.	Amour
727521	£ 82,123	s. d.	١.	£ 37,085	s. d		£ 16,362	s. d.	6,869	£ 3,931	s. ď. 18 1	1	£	s. d	ł		s. d. 58	65,434	£ s.		669	£ 8		1,965,93	£ s.
		•		1					Tel	egran	s issı	ied in	New	y Sou	th V	Vale	8.	•		<del></del>					<u>-</u>
	outh W Local.)		Fore	ign Tel	egram	s.	Victoria		Ne	w Zeal	and.	Sout	h Aus	stralia		Weste ustra		Qu	eensland.		Tas	mania.		To	otal.
No.	Amo	unt.	No.	Am	ount.	No.	Amo	unt.	No.	Amo	ount.	No.	Am	ount.	No.	Amo	unt.	No.	Amoun	t. N	ło.	Amoui	nt.	No.	Amoui
	£	s. d.		£	s. d.	1.	£	s. d.		£	s. ä.		£	s. d	l.	£	s. d.		£ s.	đ.		£ s.	d.		£ s.
/27521	82,123	5 7	5,579	30,857	0 8	11460	15,061	4 5	6,746	4,535	19 9	24,950	4,19	3 9	0 745	131	16 7	76,123	11,951 15	0 3,	042	792 14	4	1,959,308	149,647

No. 104.—DECENNIAL RETURN showing the Number and Value of Telegrams; also, Number of Miles of Wire and Cost of Construction.

			i	Receipts.		37 0 35"	
Year.	No of Stations.	' No. of Telegrams.	Amount for Telegrams.	Balance on Inter- colonial Business and Guaranteed Lines, &c.	Total.	No. of Miles of Wire.	Cost of Construction.
1873 1874 1875 1876 1877 1878 1879 1880 1881	105 115 137 171 190 236 273 289 318 345	365,360 570,326 719,745 858,301 1,001,884 1,132,287 1,175,218 1,319,537 1,607,206 - 1,965,931	£ s. d. 57,280 4 2 58,136 3 6 67,537 8 1 57,317 13 11 65,645 6 0 98,125 8 7 103,033 4 5 125,335 17 2 153,554 11 4	£ s. d. 4,544 6 3 1,684 13 2 1,655 15 3 a 23,011 16 2 b 30,712 4 2	£ s. d. 61,824 10 5 59,820 16 8 69,193 3 4 80,329 10 1 96,357 10 2 98,125 8 7 103,033 4 9 123,172 4 5 125,335 17 2 153,554 11 4	6,521 7,449 8,012 8,472 9,761 11,760 12,426 13,188 14,278	£ s. d. 218,361 6 0 238,129 14 6 253,391 9 9 271,890 0 0 343,973 4 8 413,258 4 2 437,120 5 3 462,225 12 0 492,211 6 5 536,399 10 3

Includes £16,174 17s. 5d., amount collected for Telegrams sent viá Port Darwin and British-Australian Telegraph Company's Lines, and £4,806 1s. 2d., amount ollected for Telegrams sent to New Zealand b Inclusive of £28 146 3s. 3d. for Foreign and New Zealand Telegrams.

## POST OFFICES, LETTERS, &c.

No. 105.—DECENNIAL RETURN showing the Number of Post Offices, &c., and of Letters, Newspapers, Packets and Book Parcels, &c., passing through the General Post Office.

Year.	Number of Post Offices.	Number of Receiving	Number of Persons employed.	Number of Miles travelled by Mail	Extent of Postal Lines in Miles.	Nu	mber of Lette	rs.	Number of l	Newspapers.	Packets and I	Book Parcels.		Total.		Incon	· ne. ·	Expend (Includes mated ou Liabilit the Y	the esti- tstanding ies for
		Offices.		conveyance.		Foreign.	Inland.	Town.	Foreign.	Inland.	Inland.	Foreign.	Letters.	Newspapers.	Packets, &c.				_
	, ,															£	s. d.	£	s. d.
1873	654		809	3,483,505	15,161	1,374,900	7,173,000	1,054,700	1,333,700	3,628,000	157,000	52,600	9,602,600	4,961,700	209,600	109,564	10 6	115,210	16 6
1874	681		858	3,584,337	15,984	1,547,800	7,680,800	1,891,500	1,302,000	4,492,200	197,300	73,000	11,120,100	5,794,200	270,300	103,921	6 6	163,319	8 o
1875	752	7	967	3,787,757	17,670	1,719,100	9,540,900	2,457,900	1,385,900	4,876,700	274,700	82,300	13,717,900	6,262,600	357,000	107,761	7 10	194,041	0 11
1876	782	18	1,090	3,891,906	18,418	1,852,400	9,986,000	2,628,500	1,508,300	5,408,900	304,400	109,500	14,466,900	6,917,200	413,900	°128,641	16 11	206,798	13 7
1877	810	48	1,180	4,095,530	19,508	1,979,500	11,579,500	2,950,000	1,652,000	6,733,000	263,600	135,000	16,509,000	8,385,000	398,600	b 154,170	18 3	226,305	5 6
1878	847	75	1,272	4,389,925	20,176	2,220,600	12,782,900	3,156,400	1,657,600	7,811,600	403,700	133,100	18,159,900	9,469,200	536,800	155,621	19 6	248,216	11 8
1879	884	101	1,452	4,776,925	21,368	2,442,700	13,772,600	3,192,000	2,020,000	9,447,100	459,200	136,300	19,407,300	11,467,100	595,500	4171,366	17 0	263,787	17 6
1880	927	119	1,536	5,246,373	22,427	2,776,000	Inle c 18,95	and. 56,500	2,381,200	11,409,800	565,000	146,600	21,732,500	13,791,800	711,600	a194,084	8 7	268,128	o o
1881	973	155	1,691	5,467,182	23,094	3,159,400	° 23,19	96,200	2,726,400	13,801,500	670,800	180,500	26,355,600	16,527,900	851,300	   <sup>d</sup> 205,446	. 7 11	°273,451	5 11
1882	1,005	169	1,824	5,861,317	23,923	3,589,200	° 25,73	37,300	2,720,600	15,361,700	1,044,200	218,600	29,326,500	18,082,300	1,242,800	4229,910	15 1	°288,186	9 4
															,	,			

<sup>•</sup> This includes the amount of the postage contributions of the United Kingdom and the Australian Colonies to the cost of Ocean Mail Subsidy.

• Of this amount the sum of £13,995 18s. Id. was received on account of postage due to the Colony by the United Kingdom for the years 1875 and 1876.

• This number embraces all letters posted in the Colony for delivery within the Colony, and includes those letters hitherto classified as Town Letters.

• The total collections for this year amounted to £24 000 more; this sum was transferred to Stamp Duties as approximate value for Postage Stamps used for Duty Stamps purposes during the year.

• This does not include outstanding liabilities, but is the total amount expended during the vear irrespective of date of claims.

## MONEY ORDERS.

No. 106.—RETURN showing the Number and Amount of Money Orders issued, and the Number and Amount of Money Orders paid, at each Office in the Colony of New South Wales, during the year 1882.

Name of District.	Ore	lers Issued.	Or	ders Paid.	Name of District.	Ord	lers Issued.	Oı	ders Paid.
Name of District.	Number.	Amount.	Number.	Amount.	Name of District.	Number.	Amount.	Number.	Amount.
Sydney, C. O Aberdeen Adaminaby Adelong Albury Anvil Creek Appin Arakoon Ashfield Ashfield Balmain Balmain Balmain Balmain Balmain Balranald Barraba Barraba Barraba Barringun Bateman's Bay Bega Belmont Bega Belmont Bega Belmont Bendemeer Bendemeer Bendemeer Ben Lomond (abolished). \$ Berrima Bethungra Binalong Binalong Binalong Black Springs Beat Bega Beat Bega Beat Bega Bega Bethunge Bega Bega Bega Bega Bethunge Bega Bethunge Bega Bethunge Bega Bega Bethunge Bega Bethunge Bega Bega Bega Bega Bega Bega Bega Bega Bega Bega Bega Bega Bega Bega Bega Bega Bega .	222 436 769 1,506 429 592 100 752 1,204 634 251 543 131 416 3,183 1,787 71 285  470 311 521 199 533 27 228 1,243 325 175 172 1,715 76 204 373 251 1,306 629 470 801 1,715 76 204 373 251 1,306 629 470 801 1,715 1,71	## 8. d. 91,191 19 1 633 9 7 1,146 1 5 2,415 11 11 4,154 5 3 1,811 2 0 1,743 7 9 1,865 9 8 9,197 8 4 1,518 0 6 293 19 0 44 3 3 2,991 8 3 4,413 6 4 2,879 4 2 800 2 8 1,481 9 3 744 13 4 1,360 10 9 11,010 2 8 6,850 7 10 204 17 1 726 18 0  1,311 18 6 907 1 2 1,760 5 7 379 17 7 1,658 15 11 44 4 0 501 16 8 4,428 10 10 969 10 1 3,416 18 2 3,068 2 9 1,145 12 7 254 7 4 541 7 11 8,718 4 0 182-15 5 683 14 3 179 9 7 1,209 18 1 3,416 18 2 3,068 6 9 1,145 12 7 254 7 4 541 7 11 8,718 4 0 182-15 5 683 14 3 179 9 7 1,209 18 1 3,416 18 2 3,068 12 9 1,145 12 7 2,547 1 9 1,147 17 10 3,961 4 9 1,147 17 17 10 3,961 4 9 1,147 17 17 10 3,961 4 9 1,149 11 3,78 10 1,291 18 1 1,373 19 1 2,140 10 3,73 13 11 1,373 19 10 2,223 8 3 1,666 15 2 1,233 14 6 1,332 19 6 1,520 11 3 1,398 8 11 241 6 7 611 5 1 497 5 4 4,050 4 10 3,73 13 11 1,373 19 10 2,933 15 2 1,140 11 3 382 19 5 1,243 16 6 1,520 11 3 1,398 8 11 241 6 7 4,050 4 10 3,73 13 11 1,373 19 10 2,933 15 2 1,494 16 7 4,050 4 10 3,73 13 11 1,373 19 10 2,931 15 2 1,492 15 3 2,566 15 2 1,979 2 9 492 3 1	118,275 52 22 392 1,147 221 56 4 225 1,056 372 11 4 162 1,498 174 130 55 4,430 559 344 84 236 45 66 45 622 161 3 12 332 267 199 53 15 116 415 43 46 22 53 881 324 44 90 13 19 92 115 237 430 93 97 114 125 399 97 114 125 399 97 114 125 399 97 114 125 399 97 114 125 399 97 114 125 399 97 114 125 399 97 115 228 221 15 237 430 93 445 157 555 72 482 424 598 200 136 223	£ s. d. 414,851 10 9 147 15 1 101 11 4 1,570 10 3 3,830 18 0 680 11 8 202 1 8 202 1 8 19 19 5 726 5 4 3,519 3 11 1,136 0 4 38 19 2 9 3 0 839 9 6 5,668 12 5 609 6 0 61 17 2 663 3 6 39 4 7 432 6 3 13,864 5 0 2,665 17 11 1,982 6 9 362 18 3 13,864 5 0 2,665 17 11 1,982 6 9 362 18 3 13,864 5 0 2,665 17 11 1,982 6 9 362 18 3 13,864 5 0 2,10 0 0 37 18 5 1,129 2 10 149 14 4 995 11 4 850 7 7 311 9 3 170 12 1 828 12 6 10 0 0 37 18 5 1,129 2 10 149 14 4 995 11 4 850 7 10 48 8 0 0 218 5 9 103 17 9 420 3 5 1,160 16 10 218 5 9 103 17 9 420 3 5 1,160 16 10 218 5 9 103 17 9 420 3 5 1,161 13 9 169 3 7 15 2 1,334 1 6 200 7 4 413 19 6 68 5 2 348 2 6 377 16 9 1,334 1 6 200 7 4 413 19 6 68 5 2 348 2 6 377 16 9 1,334 1 6 200 7 4 413 19 6 68 5 2 348 2 6 377 16 9 1,336 16 8 169 19 9 3365 7 7 17 11 5 117 16 2 9 18 5 7 15 17 11 5 17 16 2 9 18 5 7 15 17 11 5 17 16 2 17 18 5 17 11 5 17 16 2 17 18 5 17 11 5 17 11 5 17 16 2 17 18 5 17 17 11 5 17 16 2 17 18 5 17 17 11 5 17 16 2 17 18 5 17 17 11 5 17 16 2 17 18 5 17 17 11 5 17 16 2 17 18 5 17 17 11 5 17 16 2 17 18 5 17 17 11 5 17 16 2 17 18 5 17 17 11 5 17 16 2 17 18 5 17 17 11 5 17 16 2 17 18 5 17 17 11 5 17 16 2 17 18 5 17 17 11 5 17 16 2 17 18 5 17 17 11 5 17 16 2 17 18 5 17 17 11 5 17 16 2 17 18 5 17 17 11 5 17 16 2 17 18 5 17 17 11 5 17 18 5 17 17 11 5 17 18 5 17 17 11 5 17 18 5 17 17 11 5 17 18 5 17 17 11 5 17 18 5 17 17 11 5 17 18 5 17 17 11 5 17 18 5 17 17 11 5 17 18 5 17 17 11 5 17 18 5 17 18 17 3 17 18 5 17 18 17 3 17 18 5 17 18 17 3 17 18 5 17 18 17 3 17 18 5 17 18 17 3 17 18 18 17 3 17 18 18 18 18 18 18 18 18 18 18 18 18 18	Chatsworth Isl Clarencetown Clarkson's Cross Clifton Cobar Cobargo Collector Collie Colly Blue Condobolin Cookardinia Coolac Coolah Cooma Coonabarabran Coonamble Cooranbong Cootamundra Copeland N Coraki Corowa Corunna Cow Flat Cowra Coroki Crook well Cudal Cudal Cudagegong Cundletown Currabubula Currawang Dalmorton Datlon Darlington Darlington Darlington Delegate Deniliquin Denman Dight's Forest Dubbo Dundee Dungaree Dungog East Kempsey East Maitland Eauabalong Emmaville Eden Emu Emu Ferry Eugowra Euston Fernmount Forbes Forest Reefs Forster Frogmore Gegedzerick Germanton Gerogery Gerringong Gilgandra Girlambone Gladstone Glebeland Glen Innes Gongolgon Goonoo Goonoo Gosford Gouldura Gratton Granville Greenhill	268 2,027 759 147 70 27 593 1,371 564 910 308 1,619 1,023 400 483 113 97 655 353 546 320 72 322 165 63 86 92 147 926 248 71 147 926 261 132 27 248 353 354 354 354 355 357 356 357 357 358 358 359 359 359 359 359 359 359 359	£ s. d. 710 13 11 1,920 12 10 9712 2 3 9,282 8 3 4,233 14 9 498 19 1 172 7 4 78 17 2 2,263 16 4 0 11 0 5 11 0 5 15 65 10 5 1,964 7 1 3,726 4 7 1 3,726 4 7 1 3,726 4 7 1 3,726 4 7 1 3,726 10 11 5,009 7 10 3,443 5 3 1,171 1 6 1,162 17 7 334 6 0 269 19 10 1,952 5 10 1,952 5 10 1,952 15 10 1,952 15 10 1,952 15 10 1,952 15 10 1,952 15 10 1,952 15 10 1,952 15 10 1,162 17 7 334 6 0 269 19 10 1,952 15 10 1,162 17 7 334 6 0 269 19 10 1,952 15 10 1,162 17 7 334 6 0 269 19 10 1,952 15 10 1,162 17 7 334 6 0 269 19 10 1,952 15 10 1,162 17 7 334 6 0 265 13 3 4 0 265 13 7 7 181 5 2 854 7 7 181 5 2 854 7 7 181 5 2 854 7 10 1,605 14 0 2,507 18 6 5 15 8 8,165 13 1 7,327 10 2 127 18 2 954 16 8 1,770 0 7 2,370 5 10 1,122 10 11 3,695 7 8 665 15 8 8,165 13 1 7,327 10 0 1,122 10 11 3,695 7 8 665 15 8 8,165 13 1 7,327 10 0 1,122 10 11 3,695 7 8 665 15 8 8,165 13 1 7,327 10 0 1,593 7 9 3,368 8 7 2,313 16 6 2,951 8 6 2	57 118 6 30 384 64 30 5 150 16 42 467 183 205 591 288 45 209 39 112 164 245 95 64 16 528 40 10 11 6 54 366 127 2 520 280 129 125 222 555 762 27 23 13 80 24 47 18 88 727 76 48 48 727 23 13 80 24 47 18 88 727 76 44 48 727 76 54 4495 1,207 76 55 4,495 1,207 76 327 426 326 44,95 1,207 76 327 456 893 281	£ s. d. 247 13 0 469 1 0 15 9 10 68 13 5 1,862 19 3 302 2 0 127 7 0

### MONEY ORDERS—continued

No. 106 (continued).—RETURN showing the Number and Amount of Money Orders issued and paid—continued.

	Orders Issued.	Orders Paid.		Ord	lers Issued.	Or	ders Paid.
Name of Districț.	Number. Amount:	Number. Amount.	Name of District.	Number.	Amount.	Number.	Amount.
Hargraves Harris-st., Pyrmont. Hartley Hartley Vale Hay Haymarket Hexham Hill End Hillston Home Bule Hoskinstown Howlong Hurtsville Ilford Inverell Ironbarks Jamberoo Jerilderie Jerry's Plains Jugiong Junee Junction Kangaroo Valley Katoomba Kelso Kempsey Kiama Kiandra Kiandra Kiandra Kincumber King-street Lake Cudgellico Lambton Lawrence Leichhardt Lidsdale Lionsville Lismore Lithgow Little Hartley Liverpool Lochinvar Louth Lower Gundaroo Lucknow McDonaldtown Major's Creek Manilla Manly Marengo Marrickville Marsden's Marulan Maryland Mathoura Molonglo Marrickville Marsden's Marulan Maryland Mathoura Menindee Merimbula Merriwa Millelago Millel's Point Millie Milton Miltagong Moama Molong Monglo Monga Moonbi Moreal Moreal Moreal Moreal Moreal Moryland Morreal Moreal Moreal Moreal Moreal Moreal Moreal Moreal Moreal Moreal Moreal Moreal Moreal Moreal Moreal Mout Victoria Mulder Moryland Moreal Moreal Moreal Moreal Moreal Mourumburrah Mururundi Mururundi Mururundi Murururundi Murururundi Murururundi Murururundi Murururundi Murururundi Murururundi Murururundi Murururundi Murururundi Murururundi Murururundi Murururundi Murururundi Murururundi Mururururundi Murururundi Murururundi Murururundi Murururundi Murururundi Murururundi Murururundi Murururundi Murururundi Murururundi Murururundi Murururundi Murururundi Mururururundi Murururundi Mururururundi Murururundi Murururururundi Mururururururundi Mururururururururururururururururururur	634         1,808 17 2           322         1,203 6 2           32         109 8 3           190         581 19 4           68         124 4 2           1,421         5,446 0 2           2,112         6,657 7 7           72         72 191 7 8           441         2,321 6 7           229         531 17 7           150         282 9 3           37         121 4 4           188         493 3 1           340         812 6 6           282 864 10 10         688 0 8           569         1,303 11 9           44         105 10 6           240         688 0 8           569         1,303 11 9           168         754 1 9           414         1,781 11 9           124         340 2 6           201         448 6 2           201         448 6 2           201         448 6 2           201         448 6 2           379         1,472 9 6           42         194 1 1           1,550 19 5         5           561         2,689 11 5           567         19 9	24         83 14 4         0 6 0           202         572 11 1         1           92         377 3 6         878           3,038 13 3         7,661 14 7           174         815 16 7         591           591         2,207 12 3         0           186         987 3 11         14           64 6 0 0         22         ,102 13 6           10         35 7 3         94           547 11 0         35 7 10           613         2,285 10 11           97         376 1 6           63         243 18 0           60         187 11 1           44 14 0         11           44 14 0         11           37         36 246 10 5           56         246 10 5           258         992 16 11           345         1,022 6 7           21         106 8 0           32         328 15 0           45         274 10 6           550         246 10 5           258         992 16 11           345         1,022 6 7           21         106 8 0           32         262 8 0           31 <td>Muswellbrook Nambucca Narrabri Narrandera Nelligen Nerrigundah Newcastle Newtown Nimitybelle Nowra Numba Nundle Nymagee Oberon Obley O'Connell Old Junee Onebygamba Orange Oxford-street Paddington Palmer's Island. Pambula Parkes Park-street Parramatta-st. Paterson Pelican Flat Penrith Petersham Picton Pilliga Pooncarie Port Macquarie Pyrmont Queanbeyan Quirindi Randwick Raymond Terrace Redfern Red Range Reedy Flat Richmond Robertson Rockley Rocky Mouth Rookwood Rydal Ryde Rylstone St. Albans St. Leonards St. Mark's St. M</td> <td>1,642 383 699 2536 1,216 852 192 119 81 116 2,915 1,765 904 2,104 1,947 1,048 281 216 1,110 532 641 399 133 828 793 1,122 1,239 419 442 1,338 1,123 1,139 419 1442 1,338 1,123 1,139 1,213</td> <td>\$\frac{\psi}{8}\$ s. d. 3,563 7 9 973 8 10 7,040 13 1 8,058 18 10 1,045 16 0 1,98 19 7 17,515 7 6 4,951 15 15 11 1,177 4 5 5,062 1 15 6,621 15 8 2,507 6 2 4,94 9 4 290 3 4 191 16 3 348 4 9 10,072 13 7 5,915 3 5 2,999 0 2 2,799 8 1 7,99 8 1 7,56 13 7 2,894 8 5 7,884 11 2 6,564 2 0 3,940 9 2 7,756 8 10 8,99 9 3 3,109 0 8 1,832 10 6 1,901 3 1 1,780 11 0 469 12 2,861 6 1,480 5 9 4,482 10 7 55 4 4 148 0 11 1,669 3 9 197 17 2 1,267 16 10 3,038 4 8 3 1,544 10 6 1,480 5 9 4,482 10 7 55 4 4 148 0 11 1,669 3 9 197 17 2 1,267 16 10 3,038 4 8 3 1,544 10 6 1,480 5 9 4,482 10 7 55 4 4 148 0 11 1,780 11 2,291 18 3 732 7 6 938 8 4 7 11 3,669 3 9 197 17 2 1,267 16 10 3,038 4 8 3,15 7 11 1,760 11 2,291 18 3 732 7 6 938 8 4 7 11 3,541 10 1 6,541 10 3 1,722 8 5 3,104 4 5 5 9 4 3 8,459 0 3 1,072 8 1 9 400 8 8 1,915 7 11 6,825 11 3 2,291 18 3 732 7 6 938 10 4 3 8,459 0 3 1,927 8 1 1 1,954 12 11 3,792 8 5 3,104 4 5 5 9 4 3 8,459 0 3 1,927 8 1 1 1,954 12 11 3,792 8 5 3,104 4 5 5 9 4 3 8,459 0 3 1,927 8 1 1 1 3,573 14 5 5,769 19 1 1 1,954 12 11 3,791 4 5 5,769 19 1 1 1,954 12 11 3,791 4 5 5,769 19 1 1 1,954 12 11 3,791 4 5 5,769 19 1 1 1,954 12 11 3,791 4 5 5,769 19 1 1 1,954 12 11 3,791 4 5 5,769 19 1 1 1,954 12 11 3,791 4 5 5,769 19 1 1 1,954 12 11 3,791 14 5 5,769 19 1 1 1,954 12 11 3,791 14 5 5,769 19 1 1 1,954 12 11 3,791 14 5 5,769 19 1 1 1,954 12 11 3,791 14 5 5,769 19 1 1 1,954 12 11 3,791 14 5 5,769 19 1 1 1,954 12 11 3,791 14 5 5,769 19 1 1 1 1,954 12 11 3,791 14 5 5,769 19 1 1 1 1,954 12 11 3,791 14 5 5,769 19 1 1 1 1,954 12 11 3,791 14 5 5,769 19 1 1 1 1,954 12 11 3,791 14 5 5,769 19 1 1 1 1,954 12 11 3,791 14 5 5 1 1 1 1 1 1 1 1 1 1 1 1 1 1 1 1</td> <td>481 23 562 390 70 4,961 1,644 52 191 39 77 1129 86 34 1,854 1,682 821 35 50 408 869 1,902 429 132 131 516 616 275 50 8 235 50 408 408 1,387 1,381 1,381 1,381 1,78 1,381 1,381 1,381 1,381 1,381 1,381 1,381 1,197 1,797 1,7</td> <td>£ s. d. 1,646 19 5 108 6 4 2,328 18 0 1,454 3 5 353 1 7 14 13 9 18,222 11 11 5,842 4 9 232 18 5 829 18 1 175 13 9 269 3 3 629 10 5 429 11 2 129 19 7 360 5 6 67 5 10 6,812 18 5 4,522 8 5 2,589 5 11 171 2 3 241 6 0 1,980 17 6 2,253 16 3 5,776 5 11 1,465 0 2 517 6 11 646 14 8 2,030 8 3 2,264 13 11 980 11 5 190 14 6 23 3 11 1,001 14 11 1,529 10 1 1,001 14 11 1,001 14 11 1,001 14 11 1,001 14 11 1,001 14 11 1,001 14 11 1,001 14 11 1,001 14 11 1,001 14 11 1,001 14 11 1,001 14 11 1,001 14 11 1,001 14 11 1,001 14 11 1,001 14 11 1,001 14 11 1,001 14 11 1,001 14 11 1,001 14 11 1</td>	Muswellbrook Nambucca Narrabri Narrandera Nelligen Nerrigundah Newcastle Newtown Nimitybelle Nowra Numba Nundle Nymagee Oberon Obley O'Connell Old Junee Onebygamba Orange Oxford-street Paddington Palmer's Island. Pambula Parkes Park-street Parramatta-st. Paterson Pelican Flat Penrith Petersham Picton Pilliga Pooncarie Port Macquarie Pyrmont Queanbeyan Quirindi Randwick Raymond Terrace Redfern Red Range Reedy Flat Richmond Robertson Rockley Rocky Mouth Rookwood Rydal Ryde Rylstone St. Albans St. Leonards St. Mark's St. M	1,642 383 699 2536 1,216 852 192 119 81 116 2,915 1,765 904 2,104 1,947 1,048 281 216 1,110 532 641 399 133 828 793 1,122 1,239 419 442 1,338 1,123 1,139 419 1442 1,338 1,123 1,139 1,213	\$\frac{\psi}{8}\$ s. d. 3,563 7 9 973 8 10 7,040 13 1 8,058 18 10 1,045 16 0 1,98 19 7 17,515 7 6 4,951 15 15 11 1,177 4 5 5,062 1 15 6,621 15 8 2,507 6 2 4,94 9 4 290 3 4 191 16 3 348 4 9 10,072 13 7 5,915 3 5 2,999 0 2 2,799 8 1 7,99 8 1 7,56 13 7 2,894 8 5 7,884 11 2 6,564 2 0 3,940 9 2 7,756 8 10 8,99 9 3 3,109 0 8 1,832 10 6 1,901 3 1 1,780 11 0 469 12 2,861 6 1,480 5 9 4,482 10 7 55 4 4 148 0 11 1,669 3 9 197 17 2 1,267 16 10 3,038 4 8 3 1,544 10 6 1,480 5 9 4,482 10 7 55 4 4 148 0 11 1,669 3 9 197 17 2 1,267 16 10 3,038 4 8 3 1,544 10 6 1,480 5 9 4,482 10 7 55 4 4 148 0 11 1,780 11 2,291 18 3 732 7 6 938 8 4 7 11 3,669 3 9 197 17 2 1,267 16 10 3,038 4 8 3,15 7 11 1,760 11 2,291 18 3 732 7 6 938 8 4 7 11 3,541 10 1 6,541 10 3 1,722 8 5 3,104 4 5 5 9 4 3 8,459 0 3 1,072 8 1 9 400 8 8 1,915 7 11 6,825 11 3 2,291 18 3 732 7 6 938 10 4 3 8,459 0 3 1,927 8 1 1 1,954 12 11 3,792 8 5 3,104 4 5 5 9 4 3 8,459 0 3 1,927 8 1 1 1,954 12 11 3,792 8 5 3,104 4 5 5 9 4 3 8,459 0 3 1,927 8 1 1 1 3,573 14 5 5,769 19 1 1 1,954 12 11 3,791 4 5 5,769 19 1 1 1,954 12 11 3,791 4 5 5,769 19 1 1 1,954 12 11 3,791 4 5 5,769 19 1 1 1,954 12 11 3,791 4 5 5,769 19 1 1 1,954 12 11 3,791 4 5 5,769 19 1 1 1,954 12 11 3,791 4 5 5,769 19 1 1 1,954 12 11 3,791 14 5 5,769 19 1 1 1,954 12 11 3,791 14 5 5,769 19 1 1 1,954 12 11 3,791 14 5 5,769 19 1 1 1,954 12 11 3,791 14 5 5,769 19 1 1 1,954 12 11 3,791 14 5 5,769 19 1 1 1,954 12 11 3,791 14 5 5,769 19 1 1 1 1,954 12 11 3,791 14 5 5,769 19 1 1 1 1,954 12 11 3,791 14 5 5,769 19 1 1 1 1,954 12 11 3,791 14 5 5,769 19 1 1 1 1,954 12 11 3,791 14 5 5,769 19 1 1 1 1,954 12 11 3,791 14 5 5 1 1 1 1 1 1 1 1 1 1 1 1 1 1 1 1	481 23 562 390 70 4,961 1,644 52 191 39 77 1129 86 34 1,854 1,682 821 35 50 408 869 1,902 429 132 131 516 616 275 50 8 235 50 408 408 1,387 1,381 1,381 1,381 1,78 1,381 1,381 1,381 1,381 1,381 1,381 1,381 1,197 1,797 1,7	£ s. d. 1,646 19 5 108 6 4 2,328 18 0 1,454 3 5 353 1 7 14 13 9 18,222 11 11 5,842 4 9 232 18 5 829 18 1 175 13 9 269 3 3 629 10 5 429 11 2 129 19 7 360 5 6 67 5 10 6,812 18 5 4,522 8 5 2,589 5 11 171 2 3 241 6 0 1,980 17 6 2,253 16 3 5,776 5 11 1,465 0 2 517 6 11 646 14 8 2,030 8 3 2,264 13 11 980 11 5 190 14 6 23 3 11 1,001 14 11 1,529 10 1 1,001 14 11 1,001 14 11 1,001 14 11 1,001 14 11 1,001 14 11 1,001 14 11 1,001 14 11 1,001 14 11 1,001 14 11 1,001 14 11 1,001 14 11 1,001 14 11 1,001 14 11 1,001 14 11 1,001 14 11 1,001 14 11 1,001 14 11 1,001 14 11 1,001 14 11 1

#### MONEY ORDERS—continued.

No. 106 (continued).—RETURN showing the Number and Amount of Money Orders issued and paid-continued.

No. 107.—RETURN showing the Number of Money Order Offices in New South Wales, the Revenue received for Commission on Orders during 1882, the Number and Amount of Money Orders issued in New South Wales during that year, and the places at which they were made payable; also, of Money Orders paid in New South Wales during the same year, and the places at which they were originally issued.

Issued in New South V	Vales	Iss	ned in 1882.	Payable in New South Wales	Issı	ued in 1882.
and payable—		No.	Amount.	and issued—	No.	Amount.
In the United Kingdom Germany New South Wales New Zealand Queensland South Australia Tasmania Victoria Western Australia Hong Kong India United States, America		. 195,530	£ s. d.  81,282 6 9  824 1 1  685,625 6 11  9,364 12 0  13,436 11 11  7,131 8 5  4,453 7 7  76,630 15 10  213 19 0  2,598 9 6  140 19 11  1,765 15 0	In the United Kingdom Germany New South Wales New Zealand Queensland South Australia Tasmania Victoria Western Australia Hong Kong India United States, America	2,311 24 194,883 3,477 7,259 1,376 1,242 7,385 163 29 50	£ s. d 9,938 6 141 15 683,014 15 12,179 9 28,358 16 5,230 6 1 4,811 8 26,324 11 560 15 1 -168 11 294 8 739 0 1

No. 108.—DECENNIAL RETURN showing the Number and Amount of Money Orders issued and paid in the Colony.

•		Issued.		Paid.			Issued.		Paid.
Year.	Number.	Amount.	Number.	Amount.	Year.	Number.	Amount.	Number.	Amount.
1873 1874 1875 1876 1877	92,744 95,057 100,293 112,684 129,120	£ s. d. 420,294 4 0 430,505 6 1 419,622 9 8 465,770 10 11 494,468 19 2	82,886 86,005 89,572 101,492 120,493	£ s. d. 381,871 9 1 399,059 13 6 380,293 7 11 421,161 15 8 450,476 15 9	1878 1879 1880 1881 1882	142,025 159,897 190,606 220,670 247,716	£ s. d. 538,799 17 8 582,422 14 8 669,022 3 5 771,977 15 3 883,523 14 5	129,143 142,201 168,944 195,757 218,334	£ 8. d. 487,458 6 3 515,075 17 11 583,340 1 1 675,025 9 10 771,860 10 4

### MONEY PAID FOR IMMIGRATION.

No. 109.—DECENNIAL RETURN showing the Amount of Money paid out of the Revenues of the Colony on account of Immigration.

Year.	Expenses in England in connection with Immi- gration.	Gratuities to Surgeon- superinten- dents, Masters, Officers, Overseers, and others.	Lodging, Maintenance, Conveyance, and other Expenses of Immigrants after arrival, also Salaries and Contingent Expenses.	Advances from the Colonial Treasury to the Land and Emigration Commissioners, including Premium on Bills of Exchange.	Immigration Remittances under the Regulations, including Com- mission on Collection and Refunds to Depositors.	Passage- money of Immigrants.	Expenses of Quarantine.	Miscella- neous.	- Total Outlay.	Number of Immigrants the cost of whose introduction was paid by the Government and those under the Assisted Immigration Regulations.
	£ 8. d.	£ s. d.	£ s. d.	£ s. d.	£ s. d.	£ s. d.	£ s. d.	£ s. d.	£ s. d.	
1873	1,011 15 3	125 15 O	277 13 11		400	699 3 9	•••••	·1,640 9 7	3,758 17 6	140
1874	466 15 O	808 IO O	860 14 11		3,897 13 8	12,155 19 0		:	18,189 12 7	1,080
1875	,	1,626 14 5	1,607 11 6		5,511 9 8	5,991 8 1		224 12 5	14,961 16 1	973
1876	6,217 6 3	1,780 2 0	973 16 6		11,161 14 9	6,822 7 6		54 3 0	27,009 10 0	1,463
1877	31,162 8 2	6,398 11 0	1,113 5 7		1,708 13 11	34,285 3 6	146 17 8	193 0 6	75,008 0 4	96,018
1878	52,051 10	6,124 16 6	1,463 13 3	·······	877 10 0	33,202 18 1	1,841 1 0	23 6 6	95,584 15 4	¢5,190
1879	38,546 7 o	6,073 5 0	2,646 13 6		21,981 16 4	34,187 3 5	15 0 0	3 <sup>1</sup> 5 5 4	103,765 10 7.	· 5 <b>،73</b> 1
`188o	19,532 15 1	2,808 10 0	2,310 9 8		2,326 0 0	17,610 18 10	409 8 0	603 10 2	45,601 11 9	3,134
1881	14,463 12 1	2,773 II 3	11,650 10 1		*******				28,887 13 5	2,577 ·
1882	26,057 4 7	3,725 15 1	16,347 10 7	•					46,130 10 3	3233

a Includes £1,626 198. 7d., expenses in connection with publication of pamphlet—"New South Wales: the Oldest and Richest of the Australian Colonies."

b This number includes the assisted immigrants (761) who arrived from New York.

c Including 173 immigrants who arrived direct from New York.

## MILITARY EXPENDITURE.

No. 110.—DETAILS of Expenditure incurred by the Colony, in the Year 1882, on account of its Defence, and for Military and Naval Services.

			. •		PAR	TICULARS	3.						AMOUNT.
			м	ILITA	RY.	,				-		£ s. d.	£ s d
Repairs to Militar	y and ${f v}$	olunte	er Buil	dings		·			•			955 4 0	
Lighting Lamps, S	weeping	g Chin	ineys, d	kc., Vi	ctoria	Barracks	•••	•••	•••	•••	.,,	209 10 0	
Colonial Military	Stores a	nd Gu	npowdo	er Mag	azine				•••	•••		17,286 3 11	
Completion of For	tifi <b>c</b> atio	ns, Po	rt Jack	son	. •••	•••	•••	•••	•••			39,756 10 10	-
Improvements, Ri	le Rang	ge	•••			•••	•••	•••	•••			450 0 0	
Works of Defence	•••									•••		2,140 8 2	
PERM	ANEN	T AN	D VOI	JUNT	EER	MILITA	RY I	FORCE	s.				60,797 16 11
General Staff	•••		•••	•••	~	. •••	•••		•••			2,978 2 7	
Artillery Force	•••	•••	•••	***					•••			33,751 11 1	
Volunteer Force		•••				•••		•••	•••			36,697 5 8	73,426 19
				· T	OTAL,	Militar	Y	)**	•••		£	***************************************	134,224 16
				NAVA	L.							·	, ,
Rent of House for	the Co	mmodo	re com	<b>ma</b> ndi	ng the	Naval S	quadro	on on th	is Stati	on		375 0 0	
Wolverene				•••		<u>.</u> `						11,652 14 4	
Naval Brigade			•••	•••		•••						5,668 5 9	
•					Тота	l, Navai	C	•••		•••		£	17,696 0
•	٠.						GEN	ERAL T	OTAL	•••	,.,	· £	151,920 16

### LOCAL REVENUES.

#### SYDNEY MUNICIPALITY.

No. 111.—ABSTRACT of the RECEIPTS and DISBURSEMENTS of the Municipal Council of the City of Sydney, for the Year 1882.

. RECEIPTS.	•	DISBURSEMENTS.
	CITY	"UND.
(		olonial Legislature, 43 Vic. No. 3.)
•	Revenue. Total Amoun	
City Rate, raised by assessment under the authority of the Act of Council 43 Vic. No.	<u>.</u>	Office of Mayor 1,000 0 0
3	108,198 0 3	,, Treasurer and Dept 626 3 4
under the authority of the Act of Council 18 Vic. No. 30	4,612 11 8	Department
Fees and Fines—Building Fees	2,961 9 6	and Dept 1,304 13 4 ,, Building Surveyor and
By-laws, &c	130 4 6	Department 1,258 18 11 ,, Health Officer 400 0 0
,, Belmore Markets Eastern Fish Markets	747 2 4	, Clerk of Markets 265 3 4   200 0 0
Hawkers' Licenses	10.16 6 670 15 0	,, Office-keeper and Mes- senger 220 17 0
,, City Wharfs	2,147 10 0 604 11 0	City Improvements—Wages—
Auctioneers' Licenses	- 1,845 7 9 450 10 0	Scavengering Department           28,189 17 9           Street Watering           5,570 18 3
Cleansing Earth Closets	543 4 11 4,865 10 5	General Works
Rent of Exhibition Building	119 9 0 1	Pennant Hills 6,149 2 3 Kiama
Bailiffs' Costs	237 18 8	Ship 1,066 4 11
Removal of Rubbish, &c		City Improvements—Street Works— Kerbing and Guttering, under Contract . 9,727 14 6 Tar Paving and Flagging , . 6,513 0 2
Disinfectants	0 8 4	Forming, Ballasting, and Metalling 9,227 2 0
Repayment of Works	2,416 9 9	Sundries for General Works 10,745 2 0
Frazer Fountain—Donation	21,322 17 5	Cab-hire, &c 1,384 3 5
Sale of Citizens' Lists, &c	34 6 6 174,168 11 7	Interest Expenses
		Trustees of Bunnerong Road
		Expenses of City Markets.   1,711 5 4     Fire Insurance Premium .   100 17 5     Regulating Clocks, Disinfectants, Uniforms, &c.   370 5 0
	•	Gratuity, Compensation 3,467 12 6
•		Repairs to Exhibition Building
·		Salary Of Auditors
		Frazer Fountain
		37,787 6 4
•	,	Balance due to Union Bank, 31 December, 1881 32,757 5 0 168,741 2 5 Do. 31 December, 1882 27,329 15 10
		5,427 9 2
	£ 174,168 11 7	£ 174,168 11 7
·	·	
		-
		ER FUND.
Water supplied to Houses	. E1 E09 0 7 1	
Rent of Fountains	. 25,667 8 5 63 18 0	Incidental Expenses
Plumbers' Licenses	. 137 11 0 1,382 16 7	Office Expenses and Rent
Rents	2,920 6 10	Coal 3,048 14 0 Machinery 986 1 0
•	81,810 3	Castings and Pipes 23,154 2 5
		60,057 14
•	1,	Balance due by Union Bank, 31 December, 1882 38,393 7 6 Balance due by Union Bank, 31 December, 1881 20,627 4 0 17,769 3 0
	£ 81,810 3 4	-  · · ·
•		<u> </u>
	SEWEI	RAGE FUND.
(In		onial Legislature, 43 Vic. No. 3.)
Rate for year 1882	29,240 17 0	Interest Expenses
Premium and Interest	0.070 0.10	General Works
	00,202 10	Office Expenses and Rent
	,	Balance due by Union Bank, 31 December, 1882 13,583 9 11
		Balance due by Union Bank, 31 December, 1881 7,557 12 7 6,025 17
	£ 33,264 18	₹ 33,264 18
	£ 1 00.20 x 10	· [

Note.—Year 1882. Number of Properties paying City Rates, 20,197. Amount of City Rate struck per pound sterling, 1s. 6d. Total estimated annual assessed value of Ratable Property in the Municipality,—£1,490,357. Total estimated value of property in the Municipality,—£29,807,140. Extent of roads, streets, and lanes in Sydney,—about 100 miles.

### MUNICIPALITIES.

No. 112.—RETURN showing the Total Estimated Value and Annual Value of Ratable Property in the several Boroughs and Municipal Districts of the Colony (excepting Sydney) at the time the last Rate was struck; also, the Receipts and Expenditure, &c., in the Municipal Year, commencing Tuesday, 7th February, 1882, and ending Monday, 5th February, 1883.

				ount struck ound	Total	Estimated Annual			Rece	sipts.				<u> </u>	Expen	diture.	1			tal ent of s and
Name Borough.	When proclaimed.	Date when last Rate was struck.	ordi- nary Rate.		Estimated Value of Ratable	Value of Ratable Property upon which Rates are struck.	Ordinary Rates.	For Lighting.	Subscriptions, &c.	Loans.	From Government	. Total Receipts.	Office Expenses and Salaries.	For-Public Works.	For Lighting.	Mis- cellaneous.	Repayment of Loans and Interest	Total.	Stre	
Вокочена			s. d.	s. d.	£	£	£ s. d.	£ s. d.	£ s. d.	£ s. d.	£ s. d.	£ s. d.	£ s. d.	£ s. d.	£ s. `d:	£ s. d.	£ s. d.	£ s. d.	Mls. MI	ls. Mls.
Burwood Camperdown Camperdown Central Illawarra Cudgegong Darlington The Glebe Goulburn Grafton Hill End Hunter's Hill Kiama Marrickville East Maitland West Maitland West Maitland West Maitland Worpeth Mudgee Newcastle Newtown North Willoughby Orange Paddington Parramatta Petersham Plattsburg Randwick Redfern Richmond Shellharbour Singleton East St. Leonards St. Leonards Tamworth Victoria Wagga Wagga Wallsend Waterloo Waverley Windsor	27 Aug., 1868 18 Nov., 1868 20 Dec., 1871 21 Feb., 1860 13 Nov., 1862 24 Mar., 1874 3 Nov., 1862 25 Ep., 1859 20 Jan., 1860 11 Aug., 1859 19 July, 1859 6 Aug., 1873 5 Jan., 1861 11 Aug., 1859 11 Nov., 1861 12 Mar., 1862 13 Nov., 1861 12 Mar., 1862 21 Feb., 1869 21 Feb., 1860 22 Nov., 1865 29 Jan., 1860 15 Apl., 1860 15 Apl., 1860 15 Apl., 1860 17 Nov., 1861 14 Dec., 1872 27 Dec., 1876 22 Feb., 1859 ————————————————————————————————————	— May, 1882 9 May, 1882 25 Apl., 1882 21 Feb., 1882 21 Feb., 1882 21 Feb., 1882 21 Feb., 1882 21 Feb., 1882 21 Fall May, 1882 21 Mar., 1882 20 May, 1882 28 May, 1882 28 May, 1882 28 May, 1882 28 May, 1882 21 Apl., 1882 22 Mar., 1882 22 Mar., 1882 22 Mar., 1882 21 Mar., 1882	111111111111111111111111111111111111111	0 1½ 0 6 0 4 0 4 0 3 0 9 0 6 0 3 1 0 0 0 3 0 0 3 1 0 0 3 0 0 3 0 0 3 0 0 3 0 0 3 0 0 3 0 0 3 0 0 3 0 0 3	305,000 288,920 197,000 1,544,840 1,908,675 52,984 420,000 325,755 175,370 90,000 591,359 312,005 39,662 388,123 372,984 700,000 122,000 132,000 140,590 337,670 326,159 1,023,811 524,700 304,050 1,190,450 285,000 140,230 1,190,450 285,000 140,230 1,190,450 285,000 140,230 1,190,450 285,000 140,230 1,190,450 285,000 1,190,450 285,000 1,190,450 285,000 1,203,471 2,336 1,364,10 39,712 488,571 243,054 521,308 29,488 532,830 20,590 215,740 1,623,426	127,245 48,077 34,500 24,573 15,100 19,540 17,587 6,669 53,222 26,097 3,966 19,469 18,689 62,000 14,197 48,465 7,978 21,983 99,574 45,936 91,820 47,450 48,161 14,023 35,000 128,700 6,328 12,002 13,641 34,966 32,314 32,978 326,100 48,967 26,772 44,403 41,164 10,100 10,787 72,956	1,121 2 0 1,338 7 3 3 875 0 0 3,101 1 2 5,121 9 8 2,618 7 6 1,483 1 1 7,755 1 10 802 13 8 2,168 16 9 0 7,166 9 0 0 7,166 9 0 0 0 0 0 0 0 0 0 0 0 0 0 0 0 0 0 0	298 8 11 1,068 19 9 1,076 0 3 527 7 5 20 2 1 1,272 8 6 	176 9 2 176 17 7 15 6 0 378 6 11 2,995 6 5 102 3 1 90 19 2 5 .0 0 66 8 3 1,652 13 3 510 4 6 3 3 3 5 103 5 0 249 4 9 380 7 9 953 4 3 192 11 10 12 18 6 301 8 11 9,187 10 9 1,435 13 8 30 0 0 754 15 5 1,763 10 7 109 3 8 402 19 6 0 1 0 754 15 5 1,763 10 7 109 3 8 15 5 0 61 5 3 186 12 7 112 12 6 61 5 3 186 12 7 136 13 9 979 15 3	3,886 12 6 3,327 1 3 5,000 0 0 2383 3 7 466 0 8 2,000 0 0 5,065 0 0 358 6 10 27 17 6 3,444 16 2 4,104 9 2 5,000 0 0 2,155 12 5 100 0 0 2,980 0 0 1,068 6 2	1,916 5 4 375 2 8 628 5 10 2,240 0 3 1,076 17 1 1,507 1 4 543 19 8 2,831 3 10 342 14 0 484 19 4 907 13 5 1,534 5 9 1,450 3 3 1,699 9 3 1,450 33 3 1,699 9 9 1,450 33 3 1,699 9 1 1,320 16 9 1,450 12 6 797 9 11 236 18 7 2,361 18 7 2,361 18 7 2,104 17	5,488   13   6   16,387   6   7   4,783   0   5   7,934   4   6   1,163   11   2   1,613   11   2   1,613   11   2   1,613   12   2   1,134   2   0   1,669   3   6   5,514   5   1   2,772   9   1   4,12   3   4,12   3   1,232   10   11   1,623   0   2   1,623   0   2   1,623   0   2   1,623   0   6   1,254   11   11   1,670   16   6   1,270   16   6   1,270   16   6   1,270   18   0   1,4525   12   10   1,4525   12   10   1,4525   12   10   1,4525   12   10   1,4540   14   10   1,4540   16   1,256   17   6	540 18 9 390 13 11 156 0 0 341 6 6 952 10 10 450 7 6 542 13 4 420 11 3 166 11 2 172 17 11 139 13 4 500 0 0 787 11 1 398 18 3 74 1 5 111 2 0 103 7 6 480 15 9 138 11 8 226 14 11 1,426 12 0 0 88 14 10 740 7 2 261 4 9 543 18 5 76 1 1 9 543 18 5 76 1 1 9 543 18 5 76 1 1 9 543 18 18 76 1 1 9 543 18 18 76 1 1 9 543 18 18 76 1 1 9 543 18 5 552 1 9 10 10 10 10 10 10 10 10 10 10 10 10 10 1	1,653 3 0 1,379 13 10 2,581 12 7 4,209 7 8 4,209 7 8 7,844 6 7 2,691 15 5 6 6,356 5 3 3 4,489 16 2 1,308 9 11 1,259 6 2 1,308 9 11 1,259 6 2 10,809 19 1 6,119 5 9 4,374 8 7 333 1 8 2,050 2 6 1,301 9 0 0 1,972 12 0 1,301 9 0 0 1,972 12 0 1,903 19 3 1,903 19 3 1,903 19 3 1,903 19 3 3,221 1 0,107 19 2 2,210 3 0 1,903 19 3 3,221 1 0,107 19 2 2,203 15 5 9,190 19 6 667 15 11 1,255 2 4 1,76 2 8 1,067 19 2 2,203 15 5 9,190 19 6 667 15 11 1,255 2 4 1,176 2 8 2,277 16 11 1,235 2 4 1,184 13 7 1,943 16 9 2,277 16 11 1,154 13 7 1,943 16 9 6,156 16 4	1,911 18 11 850 10 0 147 0 0 573 11 9 175 14 6 923 13 2 600 0 0 102 19 0 102 19 0 866 4 3 1,345 2 6 1,178 11 7 483 15 8 686 8 11 272 2 1 724 9 3 368 10 5 1,266 1 10 228 15 0 385 2 7 490 9 2 382 0 1 600 10 3 496 14 6 415 3 9 70 17 6 859 8 2	302 3 8 279 5 1 345 16 6 375 14 0 5,994 9 1 636 7 6 605 10 11 636 7 6 93 88 5 10 84 7 4 19 134 16 11 84 7 7 191 8 0 134 16 11 84 7 1 191 8 0 137 15 2 65 2 4 279 12 11 1,333 13 7 3,763 13 2 279 12 11 1,333 13 7 3,763 13 2 1,714 16 5 550 0 0 116 6 7 138 13 0 1,714 16 5 550 0 0 116 6 7 138 13 0 1,714 16 5 550 0 0 116 6 7 1,714 16 5 550 0 0 116 6 7 1,714 16 5 550 0 0 116 6 7 1,714 16 5 550 0 0 116 6 7 1,714 16 5 550 0 0 116 6 7 1,714 16 5 550 0 0 116 6 7 1,714 16 5 550 0 0 116 6 7 1,714 16 5 1,714 16 11 1,714 16 5 1,714 16 11 1,714 16 11 1,714 16 11 1,714 16 11 1,714 16 11 1,714 16 11 1,714 16 11 1,714 16 11 1,71	240 13 6 310 6 8 4 14 6 324 15 10 325 10 7 344 14 6 5,438 9 5 183 19 17 6 0 1 1,740 0 8 800 0 0 50 0 1 1 2 11 1 2 11 1 4 1 1 2 11 1 4 1 1 5 1 4 1 5 0 11 17 2 696 13 4 252 6 2 1,681 10 0 318 7 10	1,508   13   4   1,244   5   6   1,244   5   6   1,244   5   6   1,245   1,2	3   20   24   35   14   35   14   35   14   35   14   35   17   31   31   31   31   31   31   31	5 50 5 50 5 20 100 7 300 11 12 18 12 100 12 18 12 100 12 18 12 100 12 18 12 100 12 18 12 100 13 18 100 14 18 100 15 18 100 16 18 100 17 18 100 18 18 18 18 18 18 18 18 18 18 18 18 18 1
		j			21,552,747	1,759,262	31,748 9 5 <del>1</del>	17,288 5 1	27,126 12 1	40,722 6 3	63,320 13 7	230,206 6 51	17,406 16 6	154,842 1 3	16,973 1 8	29,866 10 10	22,079 11 7	241,168 1 10	933 922	18559

of this number 10 miles are metalled. In addition to the above there are 5 miles of Government roads (metalled) passing through the Borough.

#### MUNICIPALITIES—continued.

No. 112 (continued).—RETURN showing the Total Estimated Value and Annual Value of Ratable Property in the several Boroughs and Municipal Districts—
continued.

			of Rate	ount struck	Total	Estimated Annual	. •		Rec	eipts.	, , , , , , , , , , , , , , , , , , , ,				Expen	diture.	•		Ext	otal ent of
Name of Municipal District.	When proclaimed.	Date when last Rate was struck.		Special Rate.	Estimated Value of Ratable Property.	Value of Ratable Property upon which Rates are struck.	Ordinary Rates.	. For Lighting.	Subscriptions, &c.	, Loans.	From Government	Total Receipts.	Office Expenses and Salaries.	For Public , Works.	For Lighting.	Mis- cellaneous.	Repayment of Loans and Interest.	Total.	Sta	Total.
MUNICIPAL DISTRICTS	s		s. d.	s. d.	£	£	£ s. d.	£ s. d.	£ ,s. d.	£ s. d.	£ s. d.	£ s. d.	£ s. d.	£ s. d.	£ s.d.	£ s. d.	£ s. d.	£ s. d.	Miles	liles Miles
West Botany Bourke		19 June, 1882 22 Mar., 1882			190,235 164,263	11,725 13,573	395 18 3 711 19 9		87 15 3 32 15 0		273 12 0 1,059 3 6	757 5 6 1,803 18 3	197 2 10 106 13 11	1,039 19 5 867 9 9		148 14 1	4 0 0	1,241 2 3 1,122 17 9	::	22
Lambton. Leichhardt Lismore Liverpool Manly Molong Muswellbrook Macdonald Town North Illawarra Nowra Numba	22 April, 1877 21 Jan, 1888 17 Mar., 1878 11 Nov., 1878 22 Mar., 1886 6 Nov., 1879 — June, 1886 16 Dec., 1866 17 Nov., 1879 26 Feb., 1879 27 April, 1870 22 April, 1870 21 June, 1871 10 June, 1871 10 June, 1871 24 June, 1871 24 June, 1871 25 June, 1871 26 June, 1871 27 June, 1871 28 June, 1871 29 June, 1872 21 June, 1873 24 June, 1871 25 June, 1871 26 June, 1871 27 June, 1872 27 June, 1873 26 June, 1879 27 June, 1879 28 June, 1879 29 Dec., 1870 29 Dec., 1870 21 Qoct., 1860 21 Qoct., 1860 21 Qoct., 1860 21 Quay, 1871	15 April, 1882 27 April, 1882 16 May, 1882 16 May, 1882 16 May, 1882 10 April, 1882 10 April, 1882 26 April, 1882 27 Feb., 1882 12 April, 1882 30 April, 1882 30 April, 1882 40 April, 1882 21 April, 1882 22 April, 1882 30 April, 1882 31 April, 1882 41 April, 1882 42 April, 1882 43 April, 1882 46 April, 1882 41 April, 1882 41 April, 1882 42 May, 1882 43 May, 1882 44 May, 1882 45 April, 1882 46 April, 1882 46 April, 1882 47 April, 1882 48 May, 1882 48 May, 1882 49 May, 1882 40 May, 1882 41 May, 1882 41 May, 1882 42 May, 1882	1 0 1 0 1 0 0 1 1 0 0 1 1 0 1 0 1 0 1 0	0 3	129,710 28,000 201,680 201,680 22,554 101,853 29,700 201,100 6,048 226,546 249,760 37,000 600,000 155,000 141,452 109,760 83,400 315,137 259,285 120,000 139,415 880,000 32,473 31,552 1280,106 191,285 110,250 40,000 46,000 250,000	6,485 2,800 10,084 22,197 5,093 3,900 -10,055 302 24,099 3,851 1,850 10,000 25,600 7,109 10,976 8,340 25,966 23,756 12,000 11,617 41,000 8,943 14,111 20,934 6,455 19,128 5,071 3,040 5,147 13,300	291 16 8 105 8 10 481 19 15 0 210 11 4 243 16 6 335 3 0 244 9 10 244 9 10 247 16 0 157 18 2 6694 0 2 6761 4 1 333 3 3 517 9 6 367 8 0 902 8 8 933 10 3 699 3 6 493 0 10 1,790 19 9 337 19 9 585 13 1 1,001 10 8 277 15 11 287 18 9 730 8 3 730	910 0 3	8 17 0 0 78 18 6	7,099 11 11 2,000 0 0 5,000 0 0 1,000 0 0 	377 12 7 1,646 13 10 296 5 8 623 17 4	718 15 5 1,251 5 8 6,127 12 8 696 14 11 857 12 11 1,342 1 0 407 3 1 425 11 9 343 6 3	780 15 7 66 9 10 172 12 1 64 1 0 236 17 5 35 0 0 69 18 4 202 14 2 146 10 9 267 10 8	391 13 1 111 15 0 94 4 6 998 2 9 307 8 11 670 18 5 214 10 0 458 0 0 11,234 3 10 363 11 2 975 10 9 421 6 1 508 2 3 369 13 6 644 16 4 574 3 8 1,566 5 2 1,482 16 0 4,196 0 3 319 2 7 780 2 2 3,508 6 7 284 8 1 1,366 10 3 1,139 5 8 561 13 4 396 2 7 650 0 0	551 7 5 659 2 8 24 11 0 100 0 0	10 6 8  142 19 1  88 18 11  0 13 0	73 6 3 1 14 7	488 14 9 1602 5 4 1 338 5 7 1 237 19 7 488 6 1 7 791 2 5 424 17 8 5 558 3 2 12,374 18 1 430 1 0 784 8 5 7 427 5 9 802 10 5 875 14 5 1,859 7 1 1,736 11 9 773 16 5 5,886 8 11 5,75 19 5 5,886 8 11 5,75 19 5 5,886 8 11 5,75 19 5 1 4,602 10 8 434 13 8 968 18 2 1,342 1 602 13 6 494 2 4 800 0 0 0	28 50 10 22½ 7 3 9 16 20 22½ 6 20 26½ 4½ 9 18 8 25 10 18 10 12 45 10 12 45 10 10 10 10 10 10 10 10 10 10 10 10 10	14 60 29 575 60 270 312 15 15 24 49 40 44 64 494 66 4494 68 87 217 35 26 10 68 87 10 68 87 11 15 24 10 10 10 10 10 10 10 10 10 10 10 10 10
wood	29 Feb., 187	1 June, 1882 2 21 Aprl. 1882	1		11,332 135,000	10,199 12,500	342 16 8 627 9 4		19 10 0 67 6 0	1.000 0 0	187 16 5 417 4 4	550 3 1 2,111 19 8	131 0 0 114 8 11	276 0 0 1,323 17 6		117 0 0 47 4 1	174 19 4	524 0 0 1,660 9 10		20   56 13   48
St. Peter's Tenterfield Ulladulla. Ulmarra Uralla Waratah Wellington Wentworth Wickham Yass	. 22 Nov., 187 . 14 April, 187 . 16 Nov., 187 . 24 April, 188 . 23 Feb., 187 . 14 May, 187 . 23 Jan., 187 . 25 Feb., 187	21 )	2 1 0 2 1 0 2 1 0 2 1 0 2 1 0 2 1 0 2 1 0	0 4	240,429 98,234 288,000 162,400 48,202 136,000 80,830 69,000 281,850 21,883	18,805 9,041 13,804 8,120 4,464 13,500 -7,294 6,830 17,481 10,811	872 9 3 451 2 6 598 16 0 168 6 2 162 14 7 561 12 4 357 4 10 303 16 1 852 3 11 561 6 9	353 0 1	68 5 9 51 15 6 5 0 0  8 1 0 5 4 0 10 0 0 40 8 6 4 15 6	248 12 6	531 16 5 316 13 11 485 18 6 225 12 2 	1,825 11 6 819 11 11 1,089 14 6 393 18 4 162 14 7 947 13 4 957 1 2 870 4 2 1,640 14 6	344 10 3 229 1 9 185 10 5 64 4 0 43 11 6 109 8 11 160 12 2 226 8 6 210 14 0	1,026 13 10 384 13 3 378 19 4 292 18 6 79 1 0 628 14 0 930 18 5 667 16 3 977 16 7 608 16 11	293 3 2	150 0 0 0 118 13 7 170 7 8 44 14 0 37 2 3 30 8 5 66 17 5 53 6 4	112 0 0	1,926 7 3 732 8 7 564 9 9 528 4 5 122 12 6 1,303 1 8	11 51 30 37 2 10 4 18 63	11 184 24 45 75 52 189 6 8 4 14 331 371 121 14 41 11 26 33
. ,					7,194,899	527,349	23,800 1 5	2,252 17 2	4,982 11 6	19,515 3 7	21,956 4 8	72,506 17 11	7,604 17 9	46,156 0 10	2,040 13 8	4,393 11 0	2,124 2 11	62,319 6 2		19014
	Ge	eneral Total .		·;·····	28,747,646	2,286,611	105,548 10 10	19,541 2 8	32,109 3	60,237 9 10	85,276 17 10	302,713 4 4½	25,011 14 3	200,998 2 1	19,013 15 4	34,260 1 10	24,203 14 6	303,487 8 0		37571

### ROADS TRUSTS.

No. 113.—RETURN showing the RECEIPTS and DISBURSEMENTS of the several ROADS TRUSTS in the Year 1882, and also the Number of Miles of Road under the care of the Commissioners.

•		RECEIPTS.				Expenditure.	•			
ROADS TRUSTS.	Rent of Tolls	From the Colonial Treasury for Roads and Bridges. Total Receipts	Balance on 31st Dec., 1881.	ROADS TRUSTS.	Salaries.	Miscellaneous.	Total Expenditure.	Balance on 31st Dec., 1882.	Amount,	Exter of Road
South Head Roads Trust	£ s. 6	l. £ s. d. £ s. d	'	South Head Roads Trust	£ s. d.	£ ,s. d.	£ s. d.	£ s. d.	£ s. d.	
,				Parramatta Roads Trust		400 6 5	624 6 8	277 0 1	909 15 6	
Parramatta Roads Trust	395 15	3 200 0 0 595 15 8	313 19 10 909 15 6	Parramatta Roads Trust	144 0 0	490 6, 5	634 6 5	275 9 1	909 15 0	
ampbelltown Roads Trust		59 10 0 59 10 0	8 0 9 67 10 9	Campbelltown Roads Trust			60 і і	7 9 8	67 10 9	
Vindsor Roads Trust	286 15	217 10 0 - 504 5	210 15 1 715 0 1	Windsor Roads Trust	26 0 0	472 11 4	498 11 4	216 8 9	715 0 1	
tichmond Roads Trust	233 0	330 10 0 563 10 0	89 9 8 652 19 8	Richmond Roads Trust	31 10 0	459 11 3	49 <b>1</b> 1 3	161 18 5	652 19 8	
faitland Roads Trust		965 0 0 965 0 0	133 14 6 1,098 14 6	Maitland Roads Trust			901 18 0	196 16 6	1,098 14 6	:
Total, £	4,824 4 4	4,172 10 0 8,996 14 4	764 3 4 9,760 17 8	Total £			8,240 5 6	1,520 12 2	9,760 17 8	13

# PART VI.

# PRODUCTION

## CONTENTS.

Number of Return.		Page.
114	Gold received at Mint by Escort	258
115	" " (Decennial Return)	258
116	" raised and Value, from 1851 to 1882	259 `
117	Mines—Coal, Copper, Iron, Tin, &c.—Quantity raised and Value	260
118	" Quantity raised and Value—(Decennial Return)	261
119	Live Stock—In each Electoral District	261
120	" —(Decennial Return)	262
121	Agriculture—In each Electoral District	263
122	—(Decennial Return)	265
123	" Holdings of various sizes, with Acreage under Crop, and Area enclosed and unenclosed, on 31st March, 1883	266
•		

## GOLD BY ESCORT TO MINT.

No. 114.—RETURN showing the Quantity and Value of Gold sent by Escort in 1882 from the several Gold Districts of the Colony, and of the weight and value of Gold—the produce of New South Wales—received for coinage at the Sydney Branch of the Royal Mint during the same period.

~	11 D	Gold sent	by Escort.	Gold received for Coinage.					
Go	ld Districts and Divisions.	Quantity.	Estimated Value.	Weight.	Gross Value.	Per Ounce.			
	. Bathurst	ozs. 1,666 <sup>.</sup> 26	£ s. d.	ozs. 1,651.73	£ s. d. 5,853 2 0	£ s. d.			
•	Carcoar	. 6,413.46	20,491 0 1	6,422.38	20,519 11 4	3 3 11			
	Orange	1	16,908 19 4	2,870 60	10,845 6 5	3 15 7			
	Trunkey Creek	1		124.23	485 2 4	3 17 11			
	Tuena		******	482.12	1,848 16 0	3 16 8			
	Mount M'Donald		9,310 9 3	2,574.71	9,310 9 3	3 12 4			
	Hill End	1	25,530 18 6	6,531.42	25,608 1 1	3 18 5 3 16 6			
	Tambaroora Sofala	<b>3</b>	12,603.17 8	. 111,34	425 14 7 4,062 9 11	0			
Western	7.6	1 7/2	17,819 9 7	1,043 <sup>.</sup> 94 4,773 <sup>.</sup> 87	18,490 14 0	3 17 10 3 17 6			
· CSUCIII	O-1		12,225 10 0	2,810'94	11,023 17 2	3 18 5			
	Hargraves		5,303 0 8	1,347.89	5,303 0 8	3 18 5 3 18 8			
	Wellington		3,3-3	159'79	619 14 10	3 17 7			
	Parkes		6,684 15 9	1,974.89	7,379 5 5	3 14 9			
	Forbes	2-11-1	2,567 19 6	712.23	2,712 13 4	3 16 2			
*	Grenfell			834.12	3,375 3 2	4 0 11			
	Young			1,479.54	5,526 2 11	3 14 8			
	Wilcannia		16,887 9 8	4,174'92	16,981 0 4	4 I 4			
	(Mixed) Western			866.47	3,403 12 1	3 18 7			
	Total Western	40,562.79	152,238 14 6	40,947'76	153,773 16 10	3 15 1			
	Goulburn			70.74	273 9 2	3 17 4			
	Braidwood	0	12,983 3 4	7,748.14	30,194 3 1	3 17 11			
	Araluen:		10,940 18 0	2,812.25	10,940 18 0	3 17 10			
	Shoalhaven	1		1,152.30	3,907 15 0	- 3 17 10			
•	Nerrigundah		*************	785.70	3,220 2 4	4 2 0			
	Bermagui			539.64	2,109 15 0	3 18 2			
	Adelong Tumut	0	49,600 17 5 3,066 15 6	6,715.44	26,058 16 1 395 13 8	3 17 7			
Southern	1 m		5,792 4 8	1,929 29	395 13 8 7,336 9 4	3 15 9 3 16 1			
	Wagga Wagga	1	5,792 4 0	172 40	652 11 10	3 15 8			
	Gundagai	899'49	3,320 18 4	122.00	450 9 10	3 13 10			
,	Cooma	1		430.75	1,597 í 6	3 14 2			
/	Kiandra	L		34.11	131 5.8	3 17. 0			
	Cootamundra			49.84	193 3 6	3 17 6			
	Temora	33,348.24	133,159 10 5	25,076.55	100,123 14 6	3 19 10			
	(Mixed) Southern			550.81	2,067 2 0	3 15 1			
	Total Southern	55,508.39	218,864 7 8	48,294.37	189,652 10 6	3. 18 6			
	C A: d.1.				-6	6			
	Armidale	l.		42.20	160 10 2	3 16 1			
	Rocky River	,		59 <sup>.</sup> 79 45 <sup>.</sup> 38	234 10 5 167 7 4	3 18			
	rn ii			888·53		3 13 9			
Northern	Copeland		20,138 6 8	5,969.39	3,355 2 11 20,354 2 6	3 I5 ( 3 8 2			
01 010111	Bingera			3,673.38	12,261 6 2	3 6 9			
	Grafton		*************	1,001.01	3,997 19 6	3 13 3			
	Tenterfield			835.73	3,039 0 4	3 12 9			
	(Mixed) Northern		•••••	1,694.83	5,753 7 2	3 7 11			
	Total Northern	5,905.67	20,138 6 8	14,300'24	49,323 6 6	3 9 0			
	Motol 1 2 Marris		-0.5 -4.5 0			,			
	Total sent by Escort Locality not described		391,241 8 10	25,500,01	98,490 I 5	3 16 11			
	·		••••	25,599'91	90,490 1 5	ļ <u>-</u>			
Total N.S.	W. Gold received for Coinage		·	129,142°28	491,239 15 3	3 16 :			

No. 115.—DECENNIAL RETURN showing the Quantity and Value of Gold received by Escort into the Branch Royal Mint, from the several Gold Districts of the Colony.

Year. Western		District.	Southern	Southern District.		District.	General Total.		
xear.	Quantity.	Value.	Quantity.	Value.	Quantity.	Value.	Quantity.	Value.	
1873 1874 1875 1876 1877 1878 1879 1880 1881 1882	ozs. 268,418 192,067 153,212 94,879 71,335 50,371 46,375 44,023 46,722 40,563	£ 1,036,994 737,718 583,892 357,496 265,136 182,721 172,915 164,155 174,342 152,239	ozs. 50,693 42,881 42,405 27,418 23,007 19,783 18,714 25,416 51,924 55,508	£ 192,989 164,276 160,776 104,743 89,064 76,250 71,342 97,641 202,872 218,864	ozs. 9,086 8,570 6,162 4,492 3,240 5,339 5,586 8,368 5,799 5,906	£ 34,765 32,404 23,161 16,894 12,129 20,195 19,761 29,293 19,740 20,138	0zs. 328,197 243,518 201,779 126,789 97,582 75,493 70,675 77,807 104,445	£ 1,264,748 934,398 767,829 479,133 366,329 279,166 264,018 291,049 396,954	

## GOLD RAISED AND VALUE.

No. 116.—RETURN showing the Quantity and Value of Gold, the Produce of New South Wales, from the Year 1851 to 1882 inclusive.

Years.	Received at the N	fint for Coinage.	Exported without p	passing through nt.	Estimated Produce of the Colony.			
Years.	Weight.	Value.	Weight	Value.	Weight.	Value.		
	ozs.	£	ozs.	£	ozs.	£		
1851	••••••		144,120.88	468,336	144,120.88	468,336		
1852	•••••		818,751.93	2,660,946	818,751 93	2,660,946		
1853	<del>-</del>		548,052.99	1,781,172	548,052.99	1,781,172		
1854			237,910'70	773,209	237,910.70	773,209		
1855	106,983.00	408,656	63,162.73	204,492	170,145.73	613,148		
1856	142,137.36	530,598	41,809.00	135,457	·· 183,946·36	666,055		
1857	126,950.79	487,440	34,092*47	129,272	161,043.26	616,712		
1858	272,825.65	1,050,340	7,732.28	32,524	280,557.93	1,082,864		
1859	308,183.41	1,178,114	15,800.61	59,548	323,984.02	1,237,662		
1860	352,222.78	1,341,431	29,391.18	103,727	381,613.96	1,445,158		
1861	414,861 84	1,608,277	45,017.43	163,578	459,879 <b>·27</b>	 1,771,85		
1862	587,895.24	2,262,472	29,014.47	97,911	616,909.71	2,360,38		
1863	401,713.25	1,545,419	65,685.80	246,115	467,399 05	1,791,53		
1864	308,670.64	1,181,898	33,283.48	122,837	341,954.12	1,304,73		
1865	300,277.57	1,153.215	64,263.06	237,588	364,540.63	1,390,80		
1866	269,239.71	1,035,513	18,294 58	67,733	287,534.29	1,103,24		
1867	259,556 92	1,005,570	9,850.43	37,887	269,407.35	1,043,45		
1868	232,488.66	904,422	26,284.75	98,580	258,773.41	1,003,00		
1869	179,549*24	694,022	72,580 90	273,603	252,130.14	967,62		
1870	143,709 44	552,744	96,692.42	363,665	. • • • • • • • • • • • • • • • • • • •	. 916,40		
1871	242,596.91	935,041	78,871.79	296,970	321,468.70	1,232,01		
1872	331,273'19	1,278,127	92,827.04	356,694	424,100'23	1,634,82		
1873	259,579*77	997,215	101,270'20	392,490	360,849*97	1,389,70		
1874	233,216.59	895,148	37,493.53	143,696	270,710'12	1,038,84		
1875	226,985.50	872,162	2,400°06	9,318	229,385.56	881,48		
1876	153,531'48	575,565	1,634.89	6,124	155,166'37'	581,68		
1877	121,593'38	459,201	1,035.86	3,929	122,629.24	463,13		
1878	107,347'97	382,741	10,629.91	40,443	117,977.88	423,18		
1879	106,899 88	396,353	740:50	2,834	107,640'38	. 399,18		
1880	116,669 52	434,337	81.00	304	116,750 <sup>.</sup> 52	434,64		
1881	145,478.06	549,918	54.00	193	145,532.06	550,11		
1882	129,142'28	491,240	91,00	354	129,233 28	491,59		
Grand Total	6,581,580.03	25,207,179	2,728,921.87	9,311,529	9,310,501'90	34,518,70		

## MINES.

No. 117.—RETURN showing the Quantity and Value of COAL, SHALE, COPPER, TIN, and IRON raised at the Mines, during 1882; also, number of Miners employed.

1-	BIHES,	uuiing	3. 1002; also	, aum	ber or	MIINE	as employed.	· · · · · · · · · · · · · · · · · · ·	<del> </del>
1	Where situated.	Number		Min	ers emplo	yed.	Quantity	Value.	Remarks.
		of Mines	Substance.	Above ground.	Under ground.	Total.	raised.	1 11100.	Ivemains.
		Ì		:			,   m		
	Australian Agricultural	ı	Coal	8r	513	594	Tons cwt.	£ 8. d. 60,430 9 0	
1	Company. Wallsend	ı		. 125	655	790	407,681 0	185,937 15 0	
1	Newcastle Coal-mining		"	135 45	240	285	143,811 0	68,604 9 0	
	Company. Lambton	I	 	40	318	358	236,168 0	107,238 9 0	
	Newcastle Co-operative Ferndale	I	"	54	280	334	199,452 0	99,726 0 0	
	,, No. 2 Pit	I	"	1	74 2	92 3	2,000 0	19,569 15 0	
	New Lambton Brickfield	I	"	<sup>25</sup> 5	110	135	71,056 o 11,600 o	35,528 o o 5,510 o o	
1	Walker & Wilde's Sneddon's	I	,,	4 7	6	10 13	6,938 o 6,220 o	3,063 6 0	,
	Maitland Greta	1	"	25	88	113	40,430 0	19,754 5 0	
ı	Brown's	I	"	35 60	140 150	175	68,968 o 112,281 o	29,959 0 0 47,090 10 0	
	Newcastle South Waratah	1	,,	34	105 56	139	24,491 0 17,622 0	11,020 19 0 7,929 18 0	
Ŀ	Hartley	1	"	34 26	40	66	12,830 0	5,223 3 0	
	Goose Singleton Singleton	I	" "	· 7.	3 14	4 21	4,000 o 6,430 o	1,050 0 0 3,215 0 0	
	Four-mile Creek $\left\{ egin{array}{ll} \operatorname{Sunderland} & \dots & \dots \\ \operatorname{Bloomfield} & \dots & \dots \end{array} \right.$	I	,,,	2 2	2	4	800 o	370 0 0	
	Maitland Shamrock Hill	1	"			5	1,250 o 600 o	375 0 0 330 0 0	
ł	Singleton $$ Longworth's, Ellsmere $Rix$ 's Creek	I		2 I	5 2	7 3	1,149 0 422 0	332 18 6 253 4 0	
]	Lake Macquarie Morrisett Point (Stony Creek	I	,,,,,,,,,,,,,,,,,,,,,,,,,,,,,,,,,,,,,,,		2	2 2	51 o	17 17 0	
1	Old Oak	) .	"		ı	2	10.0	8,00	
1	Mount Wingen   Maitland   Melle Vue					•			N7
1.	New Tunnel Rathluba	}	•••••••••	•••	•••	•••	***********	••••••	Not at work.
ı	Redhead	J	<b>a</b> , .	İ					
ŀ	Bulli Osborne, Wallsend	I	Coal.	79 52	239 125	318 177	131,120 0 82,028 0	76,615 12 0 32,307 14 ·0	
1	$egin{array}{ll} Wollongong & \dots & Coal Cliff & \dots & \dots \\ Illawarra & \dots & \dots \end{array}$	1 1	"	34	109	143	48,590 o	26,338 14 0	-
l	Mount Kembla	1	"	47		159 60	53,971 0	20,882 18 0	Preliminary works.
J	Joadja Creek Australian Kerosene Oil	I	»	 (See	Sha	le.)	7,437 0	3,718 10 o	Not at work.
	and Mineral Company. Berrima	1	,,	23	33	56	11,980 0	. · 5,700 0 0	
	Bundanoon Erith Mittagong Nattai	I I	. 22	10	15	<sup>2</sup> 5	7,000 0	4,550 0 0	Not at work.
	(Vale of Clwydd   Lithgow Valley	1	5) 5)	8	60	68	51,834 0	18,000 0 0	TIOU AU WOIL.
١,	Lithrow Volloy Esk Bank	I	"	6 6	55 40	61 46	52,735 0 48,600 0	17,054 6 0 15,475 0 0	
1	Eskbank Iron Co Bowenfels	I I	. ",	3 2	8	24 10	33,168 o 9,482 o	9,121 3 <b>2</b> 2,844 12 0	
١,	Cooerwell Katoomba Katoomba	I	. "			1	400 O	120 0 0	T3
1		Ţ	"		***	20	1,400 0	300 O	Erecting machinery.
1.1	Dubbo Dubbo	1	"	2	2	4	20 0	•••••••••••••••••••••••••••••••••••••••	Prospecting and opening out.
		44	Coal .	917	3,649	4,647	2,109,282 O	948,965 12 8	
١,	Toadja Creek Australian Kerosene Oil		Shale	83	102	185	27,464 0	48,062 0 0	. •
1	and Mineral Company  South Wales Shale	r	2)	51	81	132	20,601 0	36,052 0 0	
1	and Oil Company.							3,0 0	
		2	Shale	134	183	317	48,065 0	84,114 0 0	
	luena Rockley		Copper ore				950 o	2,910 0 0	
10	Orange	·	Copper ore				465 o 43 5	32,550 0 0 52 19 3	
	Burrowa	•••	" smelted		- :::	•••	2,959 0 118 17	207,050 0 0 7,612 0 0	•
١.			Copper.				4,536 2	250,174 19 3	
7	Singha		Tin				3,110 12	167,973 14 0	
G	Hen Innes		,		•••		353 0	20,646 13 6	
Ī	Wilson's Downfall		"		·		3,517. 0 615. 0	193,435 0 0 34,440 0 0	
			Tin				7,595 12	416,495 7 6	•
I	ithgow		Iron	[			<del></del> -		
ŀ			-: 011	•••			7,476 o	37,224 2 9	
<b>I</b> _		!	<u> </u>	<u> </u>	1		)·		

No. 118.—DECENNIAL RETURN of the Number of COAL MINES, and the Quantity raised, and its Value.

Year.	Number.	Quantity.	Value.	Year.	Number.	Quantity.	Value.
		tons	£ s. d.	:		tons	£ s. d.
1873	29ª	1,192,8613	665,746 17 3	1878	40 <sup>d</sup> .	1,575,497	915,228 7 4
1874	30	1,304,567	790,224 19 2	1879	414	1,583,381	950,878 18 3
1875	26	1,253,475	765,133 11 2	1880	46°	1,466,180	615,336 11 7
1876	36 <sub>p</sub>	1,319,918	803,300 5 6	1881 .	40	1,775,224	603,248 5 8
1877	40°	1,444,271	858,998 8 2	1882	44	2,109,282	948,965 12 8

#### LIVE STOCK.

No. 119.—RETURN of LIVE STOCK in each ELECTORAL DISTRICT of the COLONY, for the Year ending 31st March, 1883.

Name of Electoral District.	No. of		Description	on of Stock.		Totals.			
	Stockholders.	Horses.	Horned Cattle.	Sheep.	Pigs.	100818.			
		NT.	NT		37				
•		No.	No.	No.	No.	No.			
Albury	250	2,036	6,924	42,571	753	52,284			
Argyle	1,176	10,539	42,782	299,394	2,869	355,584			
Balmain	24	70	70	8	17	160			
,, Miscellaneous	********	593	454	1,578	35	2,660 2,825			
Balranald	406	9,655	25,287	4,124,154	1,212	4,160.308			
The Bogan	673	9,875	64,025	2,378,451	1,373	2,453,724			
Burrowa	309	2,388	5,029	226,938	1,018	1			
", Miscellaneous	2	4	9		2	$\begin{bmatrix} \cdot & {}^{235,373} \\ {}^{15} \end{bmatrix}$ 235,388			
Bourke	262	11,547	99,234	4,950,923	1,663	5,063,367			
Braidwood	433	3,364	26,171	32,593	1,338	63,466			
Camden	, 363	2,425	7,676	5,805	967	16,873			
Campbelltown	181	1,097	3,572	2,754	418	7,841			
Berrima	741	3,252	23,833	13,747	3,978	44.810)			
", Miscellaneous		167	100	12	52	331 } 45,141			
Picton	270	1,678	9,145	2,529	1,249	14,601			
Canterbury	729	1,675	1,788	231	1,142	4,836)			
", Miscellaneous		629	394	58	206	1,287 6,123			
Carcoar	934 <sup>.</sup>	6,729	13,386	455,120	2,240	477,475			
The Clarence	596	3,964	18,619	. 157	1,497	24,237			
Central Cumberland	1,107	3,371	6,377	3,111	1,940	14,799			
Durham	581	4,622	33,300	3,755	5,756	47,433			
Eden	990	6,221	61,798	7,528	15,832	91,379			
Forbes	401	3,563	14,134	763,189	810	781,696			
The Glebe	6	20	.14		3	37)			
" Miscellaneous	•••••	820	237	25	••••	1,082 } 1,119			
Glen Innes	385	4,066	47,729	221,246	1,381	274,422			
Gloucester	435	2,728	33,844	1,295	3.500	41,367			
Goulburn	66	354	331	302	163	1,150			
Grafton	482	4,059	32,959	1,148	1,857	40,023			
Grenfell	435	3,509	6,304	639,273	1,087	650,173			
Gundagai	547	5,970	21,223	464,379	1,854	493,426			
Gunnedah	363	6,360	30,850	1,111,283	3,457	1,151,950			
The Gwydir	4.44	12,282	196,896	1,187,255	1,370	1,397,803			
Hartley	398	2,442	10,353	40,656	1,231	54,682			
The Hastings and Manning	1,146	6,634	35,037	1,250	8,379	51,300			
The Hawkesbury	648	3,946	6,905	2,051	3,097	15,999			
The Hume	911	10,547	36,960	1,271,215	3,016	1.321.738)			
" Miscellaneous	II	47	251		6	304 } 1,322,042			
The Hunter	507	2,979	11,217	3,079	2,093 .	19,368			
The Upper Hunter	929	10,734	57,685	612,533	1,968	682 000)			
" Miscellaneous	9.	.49	46	30	2	127 683,047			
	. 1	* * * *.		-	<b>5</b> ,				
			1 [	· [	•	1			

Five Mines not worked.
 Eleven do.
 Ten not at work, two preliminary work in progress, and one boring.
 Ten not at work, one sinking main shaft, and one engaged in driving, &c.

### STATISTICS-1882.

#### LIVE STOCK—continued.

Electoral District.  Illawairra Inverell Kiama The Macleay East Macquarie West Macquarie East Macquarie	577 414 586 874 660 427	No.  2,022 3,736 2,517 5,141	No.  15,774 13,241 24,974	No. 1,064	Pigs.	Totals.
Inverell Kiama The Macleay East Macquarie West Macquarie	414 586 874 660 427	2,022 3,736 2,517 5,141	15,774			No.
Inverell Kiama The Macleay East Macquarie West Macquarie	414 586 874 660 427	3,736 2,517 5,141	13,241	1,064		
Kiama The Macleay East Macquarie West Macquarie	414 586 874 660 427	3,736 2,517 5,141	13,241		4,948	23,808
The Macleay	8 <sub>7</sub> 4 660 427	2,517 5,141	24,074	219,101	1,281	237,359
East Macquarie	660 427		- テング/サ	585	9,355	37,431
West Macquarie	427		29,188	687	4,710	39,726
		4,127	8,563	114,991	1,182,	128,863
cast mailiand		3,014	5,867	106,867	1,239	. 116,987
Wast Maitland	221	1,327	4,026	435	- 969	6,757
West Maitland	61	252	229	I	99	581
Monaro	731 880	5,265	8,298 60,764	251,985	1,793	267,341 1,069,861
Morpeth	440	12,562 3,260	6,778	994,228	2,307	1
Mudgee	1,045	6,825	16,103	959 193,864	2,034 2,210	13,031
, Miscellaneous	42	226	10,103	1,030	47	1,316 220,318
The Murray	416	4,330	9,393	1,337,310	946	1,351,979
The Murrumbidgee	890	10,661	28,703	3,073,559	2,215	3,115,138
The Namoi	393	6,548	103,619	1,037,546	1,408	1,149,121
The Nepean	453	2,676	5,859	3,323	920	12,778
Newcastle	35	324	777	182	499	1,782
New England	910	8,332	68,727	790,152	2,393	869,604 } 870,840
" Miscellaneous	11	136	1,095	*******	.5	1,236 } 0,0,040
Newtown	37	137	243	2	18	400 } 1,603
", Miscellaneous		858	338	3	4	1,203)
Northumberland	188	947	2,605	. 156	937	4,645
Orange	608	4,303	7,769	. 65,68o	1,600	79,352
Paddington	179	447	658	12	173	1,290 } 2,399
", Miscellaneous	••••	750	338	2	19	1,109)
Parramatta	13 .	27	54	6 8	25	230 351
,, Miscellaneous Patrick's Plains		162	51		18	397
Queanbeyan	546	5,139	28,673	57,248	3,493	94,553
Redfern	488	4,656	17,399	338,912	778 506	351,745
,, Miscellaneous	230	691	437	. 4	506	1,912 3,550
The Richmond	1,080	1,389 9,015	172,408	1,380	2,685	185,488
Shoalhaven	968 ·	4,696	35,125	3,449	10,629	53,899
St. Leonards	. 261	636	1,065	279	308	2,288
" Miscellaneous	201	221	119	97	74	511 } 2,799
East Sydney				*******		1
" Miscellaneous		1,401	241	7		1,649
South Sydney						
" Miscellaneous		1,280	134	5		1,419
West Sydney	1	4	4			8 1,811
", Miscellaneous		1,575	227	ī		1,803)
Tamworth	739	7,699	27,126	531,467	2,350	568,642 579,262
", Miscellaneous	8	137	1,055	9,428	*********	10,020)
Tenterfield	347	3,473	58,548	164,006	903	226,930
Tumut	555 468	4,756	27,817	215,730	1,787	250,090
Wellington		2,629	3,774	147,874	841	155,118
Wentworth Wollombi	187	7,580	33,911	2,391,770	953	2,434,214
Yass Plains	664	3,260	12,433	672	2,365	18,730
Young	651	5,021 4,846	11,241	377,978	1,272	395,512
Toung	709	4,040	10,742	490,635	1,070	507,099
Total	37,143	328,026	1,859,985	31,796,308	154,815	34,139,134

No. 120.—DECENNIAL RETURN of LIVE STOCK in the Colony.

Year ended 31 March.	Horses.	Horned Cattle	Sheep.	Pigs.	Year ended 31 March.	Horses.	Horned Cattle.	Sheep,	Pigs.
	No.	No.	No.	No.		No.	No.	No.	No.
1874	334,462	2,794,327	20,501,506	240,680	1879	336,468	2,771,583	23,967,053	220,320
1875	346,691	2,856,699	22,872,882	219,958	1880	360,038	2,914,210	29,043,392	256,026
1876	357,696	3,134,086	24,382,536	199,950	i881*	39 <sup>8</sup> ,577 ·	2,597,348	32,403,082	312,113
1877	366,703 .	3,131,013	24,503,388	173,604	1882	346,931	2,180,896	33,062,854	213,916
1878	328,150	2,746,385	.20,962,244	191,677	1883	328,026	1,859,985	31,796,308	154,815

<sup>\*</sup> The figures for this year have been corrected owing to a number of "Occupiers' Schedules" having come to hand after the returns were printed.

## STATISTICS—1882.

## AGRICULTURE.

No. 121.—ABSTRACT RETURN of AGRICULTURE for the Year ending 31st March, 1883, showing the Number of Holders of Land of 1 acre and upwards, the extent of Holdings, distinguishing Freeholds from Leaseholds (exclusive of lands leased from the Crown), together with the Acreage under the different kinds of Crops, and the Produce thereof in each Electoral District of the Colony.

		Extent of Land in	Extent o	of Land	tent of Land	Total E	ytent of									Crops.															Produce			and a second control of the second control o				Vineyards	Oranges.
	of Land	cultivation.*	enclosed by cultiva	ut not in   ,.	inenclosed.		lings.	Whea	t	Maize.	Barley		Oats.		Rye.	Millet.		Sorg	hum & Sug	ar-cane.	Sown G	Grasses.		rds.	cres						hee		the		Hay.		Wine-making.	Table u	se.
ELECTORAL DISTRICT.	Tolders	-								Food for		Food for		Tood for	Food for	Food for			Food fo	ve.		Food fo		d Orcha	Crop.						nd Imp	ain).	luced at			ses.	uced.	. 33	roductiv
	iber of 1	hold.	hold.	ehold.	sehold.	hold.	sehold.	Grain.	Нау.	Grain.	Grain.	Green Cattle	Grain. Hay.	Green I Cattle Grain.	Green J Cattle	Grain. Green Cattile	stoes.	acco. Grain.	Green Cattile Cattile ductive.	roducti	owroot. Hay.	Green	eyards. ngeries.	dens an	other in	leat,	ize.	rley.	ž. 0	llet.	bacco.	gar-cane	gar proc	neat.	ts.	wn Gras	ne prod	actured	nes unp
	Num	Free	Free	Leas	Leas	Free	Leas	For	For	For For	For	For	For	For	For	For	Pote	For	For	Tub	For	For	Vin Ora	Gar	Tot An		Ma.	Ba	Ry Oa		P   S	m <sub>S</sub>	Su	K   K	8	S	X   E	long t	ons acres No of doz
Albury	272	acres acres 8177 72		acres acre 7060 <sup>1</sup> 4	es acres 461\frac{1}{4}		acres 8681	acres 6205½	364½	acres acr	es acres acres $ 1  73^{\frac{1}{2}}  8 $	acres a	acres acres $596\frac{1}{2}  622\frac{1}{2}$	acres acre	es acres o	icres acres	acres 26	acres acres	acres acres	acres a	cres acres	acres s	acres acres $515\frac{3}{4}$	1828	8½ 886		20	/-	13561 240		8 ewt. 10	ons Gwe.	ewt. 108.	517½	16 857		ganons gan	,	ons acres No of doz $43\frac{1}{2}  45\frac{1}{2}  \cdots$
Argyle Balmain	1210	17417½ 432 45	$\begin{array}{c ccccccccccccccccccccccccccccccccccc$	$ \begin{array}{c cccc} 174778\frac{1}{4} & 409 \\ 95 & & & \\ 37224 & 3769 \end{array} $	$1030\frac{3}{4}$ $162$	931 616418	195397 96	95921		245½	77 297 74 $\frac{1}{1}$ $\frac{1}{2}$ $\frac{1}{2}$ 12		3114 6493½ 330½	11½ 5	18½		1743 <sup>2</sup> 4	25½	21/2		2 96	569	7 <sup>1</sup>	696 <sup>3</sup> / <sub>4</sub> 33 16 <sup>1</sup> / <sub>2</sub>		42 <sup>3</sup> / <sub>4</sub> 167687 46 84 <sup>1</sup> / <sub>2</sub> 1002			36255   872   13	$\begin{bmatrix} 10 & 476 \\ & 1 \end{bmatrix}$	2			$ \begin{array}{c ccccccccccccccccccccccccccccccccccc$	8897  10 264	' "   "	480	2	
Bathurst The Bogan	720	8085 <sup>8</sup> / <sub>4</sub> 56	5½ 824087½	125094 1460	034 86		134265	29914	2642½	3701 1	$ \begin{array}{cccccccccccccccccccccccccccccccccccc$	$\begin{array}{c c} 3 & \dots \\ 22\frac{1}{4} & 12\frac{1}{2} \end{array}$	548 1211	8	4 I <sup>1</sup> / <sub>2</sub>		53½	8½	$\frac{1}{2}$		229½	81½ 428	84 <sup>1</sup> / <sub>4</sub>	129½ 74¾	506\\\\\\\\\\\\\\\\\\\\\\\\\\\\\\\\\\\\	51 <sup>1</sup> / <sub>4</sub> 50465 41 <sup>1</sup> / <sub>4</sub> 84254	5340 1141	 1232 3719	 895 120 7937 130	10	$\begin{array}{c ccccccccccccccccccccccccccccccccccc$			3370 441	 46½ 1491 18 1666	$ \begin{array}{c ccccccccccccccccccccccccccccccccccc$	4300 .	40¼ 60 3	$\begin{array}{c ccccccccccccccccccccccccccccccccccc$
Burrowa Bourke Braidwood	314 217 447	220 46864 51	$\begin{array}{c ccccccccccccccccccccccccccccccccccc$	$ \begin{array}{c cccc} 770374 & 717 \\ 590 & 718 \\ 22013\frac{1}{4} & 135 \end{array} $	$     \begin{array}{c cccc}                                 $	$\begin{array}{c cccc}  & 2001243 \\  & 200 & 132447 \\  & 186240 \\  & & & & & \\  & & & & & \\  & & & & & $	945704 1312 22527	20031	156 223	1251	$\begin{array}{c ccccccccccccccccccccccccccccccccccc$	$\frac{1}{2}$ $9^{\frac{1}{2}}$	$\begin{array}{cccccccccccccccccccccccccccccccccccc$		6		408	I			117½	77	$\frac{32^{\frac{1}{2}}}{32^{\frac{1}{2}}} \cdots \frac{33^{\frac{1}{2}}}{33^{\frac{1}{2}}} \cdots$	1 1	15½ 520	22	2483	30 1270	8295 70 4193 224	137	72 3 ·	 I		131 . 295 I 436 I	43 36 2589 66 4278	$ \begin{array}{cccccccccccccccccccccccccccccccccccc$	1300 .	$\begin{array}{c ccccccccccccccccccccccccccccccccccc$	
CamdenBerrimaCampbelltown	371 854 192	31404 533 118704 414 883½ 117	$ \begin{array}{c cccc} 30\frac{1}{2} & 54414\frac{1}{2} \\ 44\frac{1}{4} & 123643 \\ 44\frac{1}{2} & 20070\frac{1}{2} \end{array} $	$ \begin{array}{c cccc} 42462\frac{1}{4} & 6 \\ 51798 & 267 \\ 11415\frac{1}{2} & 26 \end{array} $		58244 74 162300 57 23004	0,0	2784 89 <sup>3</sup> 14	590½ 59 107½	146 5	$\begin{array}{c ccccccccccccccccccccccccccccccccccc$	$\begin{array}{c ccccccccccccccccccccccccccccccccccc$	262 52884 320½ 1807¼ 11½ 1584	104 17½	$ \begin{array}{c ccccccccccccccccccccccccccccccccccc$	2	7354	$\begin{array}{c c} & & 1_{\frac{1}{2}} \\ & & \ddots \\ & & & \ddots \\ & & & \ddots \\ & & & & \ddots \\ & & & &$	$ \begin{array}{c ccccccccccccccccccccccccccccccccccc$		I	109964	7 16 15 4	455 50 <sup>3</sup> -60 <sup>3</sup>	71 160	$ \begin{array}{c ccccccccccccccccccccccccccccccccccc$	4475	1658	8024 1073 242 22 1549 334	3 241	1 11 . 4 2 .			1 -2.1	25½ 3070 5 1386 1 2194	$6\frac{1}{2}$ $\frac{1}{4}$ $1$	830 . 3600 .	I 40 8	$ \begin{array}{c ccccccccccccccccccccccccccccccccccc$
Picton Canterbury Carcoar	302 882 1023	$ \begin{array}{c cc} 1811\frac{3}{4} & 203 \\ 1629\frac{3}{4} & 26 \\ 20366\frac{1}{2} & 291 \end{array} $	$\begin{array}{c c} 30 & 47875\frac{1}{4} \\ 99\frac{1}{2} & 13244 \\ 8 & 294494\frac{1}{4} \end{array}$	$ \begin{array}{c ccccccccccccccccccccccccccccccccccc$	6394 9 5813 1 9653 207	$\begin{array}{c ccccccccccccccccccccccccccccccccccc$	1 5	67  137583	$ \begin{array}{c c} 7^{2\frac{1}{2}} \\ 2 \\ 7^{19\frac{1}{2}} \end{array} $	379 8½ 570½	$ \begin{array}{c ccccccccccccccccccccccccccccccccccc$	$ \begin{array}{c ccccccccccccccccccccccccccccccccccc$	$\begin{array}{c cccc} 75 & 2568\frac{3}{4} \\ 2 & 71\frac{1}{2} \\ 365\frac{1}{2} & 4226\frac{3}{4} \end{array}$	$ \begin{array}{c ccccccccccccccccccccccccccccccccccc$	$ \begin{array}{c ccccccccccccccccccccccccccccccccccc$	4	171 555	39½	14	2	1	1 0	14 4 24 67 1		248½ 18 22 232	414 487 994 84½ 247966	5795 200 10690	20 4698 6	40 61066 <b>2</b> 89	110	76 398 .			867 I	121		1000	1 1	$ \begin{array}{c ccccccccccccccccccccccccccccccccccc$
The Clarence Central Cumberland Liverpool	614	12074 481 8942 191	7 <sup>3</sup> / <sub>4</sub> 45027 <sup>1</sup> / <sub>2</sub> 70618	0	54	63249 600 85675	11033½ 62128½	3½	54	9646½ 56	$ \begin{array}{c ccccccccccccccccccccccccccccccccccc$	90 	5½ 2514¼	3 82½	11/2 17	I	27 64	½	40 383.	3067 <del>1</del> 3 <sup>1</sup> / <sub>2</sub>	5	1	398 <sup>1</sup> / <sub>4</sub> 3702 <sup>1</sup> / <sub>4</sub>	103½ 3507½	96 1689 1223 108	2 *I		30	15	5 16		I		44	12 2167	74 39	4765		52 3166028
DurhamEden	581 1091 429	$ \begin{array}{cccc} 4938\frac{1}{4} & 413 \\ 16478\frac{1}{4} & 282 \\ 7364\frac{3}{4} & 37 \end{array} $	$\begin{array}{c c}  & 161855\frac{1}{4} \\  & 29\frac{1}{2} \\  & 305847\frac{1}{4} \\  & 271839\frac{1}{2} \end{array}$	27941	195 265 338 <sup>3</sup> / <sub>4</sub> 52	32½ 388664 32½ 388664	58658 <sup>1</sup> 51795 <sup>1</sup>	61	2 I ½	5328 5629½ 1	$\begin{array}{c ccccccccccccccccccccccccccccccccccc$	263½ 212¾ 17½	$ \begin{array}{c cccc} 171\frac{1}{4} & 254\frac{1}{4} \\ 280\frac{3}{4} & 1052\frac{1}{2} \\ 111 & 772 \end{array} $	35 <sup>1</sup> / <sub>4</sub> 130 <sup>1</sup> / <sub>2</sub>	$\begin{bmatrix} 4 & 4 \\ 12\frac{1}{2} & 572\frac{1}{2} \\ 2 & 12 \end{bmatrix}$	6½	152 686 <sup>3</sup> / <sub>4</sub>	176\frac{3}{4} 3\frac{1}{2} 5	64 11	60	293 <sup>3</sup> 157 <sup>1</sup> 22	92274	$\begin{array}{c cccc} 236 & 123\frac{1}{4} \\ 12\frac{1}{2} & 8 \\ 29\frac{1}{2} & \dots \end{array}$	265 <sup>1</sup> 442 <sup>1</sup> / <sub>2</sub> 160 <sup>1</sup> / <sub>2</sub>	108 909 43 <sup>3</sup> 4 1930 25 77	$ \begin{array}{cccccccccccccccccccccccccccccccccccc$	7.0		4133 277 7542 1020 1530 20	, ,   55	$ \begin{array}{c ccccccccccccccccccccccccccccccccccc$		···   7	$ \begin{array}{c c} 5 & \cdots \\ & 27 \\ 2012\frac{3}{4} \end{array} $	$ \begin{array}{c cccc} 30 & 449 \\ 89\frac{1}{2} & 2019 \\ 14 & 548 \end{array} $	$\begin{array}{c ccccccccccccccccccccccccccccccccccc$	2 52333 3 1800 3	$\begin{array}{c c} 309 & 8 \\ \cdots & 5\frac{1}{2} \\ \cdots & 27\frac{1}{2} \end{array}$	$\begin{array}{c ccccccccccccccccccccccccccccccccccc$
Forbes The GlebeGlen Innes	6	20 6208 30	$ \begin{array}{c ccccccccccccccccccccccccccccccccccc$	21 2399 995	5	55	332324	1698½ 320⅓	0 002	1020½	45 40 11	8½	 914 1631½	3 3	 39 <sup>1</sup> / <sub>4</sub> 13 <sup>1</sup> / <sub>2</sub>	I	4103	1/2			107	3 150 178	$\begin{array}{cccccccccccccccccccccccccccccccccccc$	19½ 96 178½	6 65	$ \begin{array}{cccccccccccccccccccccccccccccccccccc$	23906 57676	 1060 965	 30793 746 2754	5 138 410 35	38 3 . 55 84 .			$\begin{array}{c c} & \dots & & \\ & 5^24^{\frac{1}{2}} & & \\ 5 & & 8 & & \end{array}$	63 3302 5 418	$\begin{array}{c ccccccccccccccccccccccccccccccccccc$	1050 33 5521	5½ 15	 6 12¼ I 35950
Gloucester Goulburn Grafton	45° 77 500	$ \begin{array}{ccc} 2091\frac{1}{2} & 103 \\ 466\frac{3}{4} & 13 \\ 4449\frac{1}{4} & 419 \end{array} $	$ \begin{array}{cccccccccccccccccccccccccccccccccccc$	3544	955 1178 11 312 3	$ \begin{array}{c ccccccccccccccccccccccccccccccccccc$		6 24		13 7223½ 2	$\begin{array}{c ccccccccccccccccccccccccccccccccccc$	8 <sup>3</sup> / <sub>2</sub> 37 <sup>1</sup> / <sub>2</sub>	283 3 169	4 <sup>1</sup> / <sub>4</sub> 22			194 194 1122	2	1 20	7 7 7	32½ 18	19 106 <del>3</del>	$ \begin{array}{cccccccccccccccccccccccccccccccccccc$	169 53 <sup>1</sup> / <sub>4</sub>	2 5 26 86	98 60	0, 1		80	36	$\begin{array}{c ccccccccccccccccccccccccccccccccccc$		3271 40	33 0 130	13 427 26 307 25 1708	7 $16\frac{1}{2}$ $75\frac{1}{2}$ $19$	) <sup>3</sup> 4840 .	4 <sup>3</sup> / <sub>4</sub> 9 <sup>1</sup> / <sub>4</sub>	$ \begin{array}{c ccccccccccccccccccccccccccccccccccc$
Grenfell Gundagai Gunnedah	502 585 381	$ \begin{array}{c cccc} 6697\frac{1}{2} & 23 \\ 15296\frac{1}{4} & 188 \\ 3143 & 54 \end{array} $	$\begin{array}{c ccccccccccccccccccccccccccccccccccc$	5832\frac{3}{4} 1176 60022 451 35071 2786	$ \begin{array}{cccc} 060\frac{1}{2} & 10 \\ 190\frac{1}{4} & 53 \\ 685 & 21 \end{array} $	994   691 <b>0</b> 26 390   583 <b>7</b> 00 117½ 1331414	7161 <del>4</del> 67297 37736	2709½ 12003¾ 1775	$\begin{array}{c} 1778\frac{1}{2} \\ 535\frac{1}{2} \\ 362\frac{1}{2} \end{array}$	191 365 <del>1</del> 165 <del>1</del>	$\begin{array}{c cccc} 7 & 52\frac{1}{2} & 53 \\ 4 & 468\frac{1}{2} & 104 \\ 20 & 22 & 26 \end{array}$	4½ 20 11	185   1696½ 464¼ 2590½ 15   670	10	6 1		68¼ 27¼	32	2	3	20 45 271	7	44 <sup>1</sup> / <sub>4</sub> 3 <sup>1</sup> / <sub>4</sub>	194	$\begin{array}{c cccc} 46\frac{3}{4} & 171 \\ 39\frac{1}{2} & 36 \end{array}$	$ \begin{array}{c ccccccccccccccccccccccccccccccccccc$	6995	7894 1 338	12157 177 200	'     "	58 20 . 56			892 I 412	106 3614 27 967	4½ 102 19 7½ 337	$\frac{1}{2}$ 2780 . $\frac{3}{4}$ 150 . 860	8	$ \begin{array}{c ccccccccccccccccccccccccccccccccccc$
The Gwydir Hartley The Hastings and Manning	458 435	2175 <sup>1</sup> 3352 13491 494	57 532273\(\frac{3}{4}\) 71864\(\frac{1}{4}\) 113447\(\frac{1}{4}\)	$ \begin{array}{c ccccccccccccccccccccccccccccccccccc$	$     \begin{array}{c cccc}         & 352 & 11 \\         & 398\frac{3}{4} & 34 \\         & 076\frac{1}{2} & 302 \\     \end{array} $	96 762801 81½ 102615 56 186014	3469 16093 48311	670 990 <sup>1</sup> 177	644 44 <sup>1</sup> / <sub>2</sub>	5 <sup>2</sup> 7 146 :6823	30 $12\frac{3}{4}$ $28$ . $66\frac{1}{2}$ 13 10 $241\frac{1}{2}$ 37	$\begin{array}{c ccccccccccccccccccccccccccccccccccc$	$ \begin{array}{c cc} 6\frac{1}{2} & 223\frac{1}{2} \\ 793\frac{1}{2} & 1623\frac{1}{2} \\ 275\frac{1}{2} & 214\frac{1}{2} \end{array} $	15 2 50 <sup>3</sup> / <sub>4</sub>	1½ 59¾ 2 1		$   \begin{array}{r}     3^{2\frac{1}{2}} \\     490^{\frac{1}{2}} \\     92^{\frac{1}{4}}   \end{array} $	33 2	$\begin{bmatrix} 1\frac{1}{2} & \dots \\ 3 & \dots \\ \frac{1}{2} & 3 \end{bmatrix}$	) ) 17	61 ½	$\begin{array}{cccccccccccccccccccccccccccccccccccc$	11# 14 146# 4	1513 1513 90	$ \begin{array}{c cccc} 10 & 23 \\ 15\frac{1}{4} & 44 \\ 17\frac{1}{2} & 184 \end{array} $	$\begin{vmatrix} 32\frac{1}{4} & 28172 \\ 36 & 15842 \\ 39\frac{1}{2} & 3765 \end{vmatrix}$	12880 2890 604136		18474 1126 6280 30	28	$\begin{array}{c ccccccccccccccccccccccccccccccccccc$	700	362 50	0 61	$18\frac{1}{2}$ $18\frac{1}{2}$ $2186$ $45$ $289$	$\begin{bmatrix} 3^2 \\ 6 \\ 7 \\ 9 \\ 36 \end{bmatrix}$	7½ 25700	4	$\begin{array}{c ccccccccccccccccccccccccccccccccccc$
The Hawkesbury	671	$7427\frac{1}{4}$ $569$ $31506\frac{1}{4}$ $299$	$\begin{array}{cccccccccccccccccccccccccccccccccccc$	$ \begin{array}{cccccccccccccccccccccccccccccccccccc$	$ \begin{array}{cccccccccccccccccccccccccccccccccccc$	331 63361 72 1681661 3401 63905	22559 104269 41801	76½ 23446¼ 07⅓	709½ 2576½ 20	6235 1 8 <sup>1</sup> / <sub>4</sub> 1645 <sup>1</sup> / <sub>4</sub>	$\begin{array}{c ccccccccccccccccccccccccccccccccccc$	2884 15½ 2	66½ 1713¾ 774¾ 3577¾ 134 769½	66½ 8	$\begin{array}{cccccccccccccccccccccccccccccccccccc$	2  I 5	50 <del>4</del> 178 449	1 37 10 <sup>1</sup> / <sub>4</sub> <sup>1</sup> / <sub>4</sub>	22  36		1261½ 27 2285¾	$\begin{array}{c c} \frac{1}{2} & 110\frac{3}{4} \\ & 717\frac{1}{2} \\ & 85\frac{1}{2} \end{array}$	$ \begin{array}{c ccccccccccccccccccccccccccccccccccc$	$ \begin{array}{c cccc}  & 594^{\frac{1}{4}} \\  & 363 \\  & 184^{\frac{1}{2}} \end{array} $	$ \begin{array}{c cccc} 149\frac{1}{2} & 131 \\ 130 & 344 \\ 136\frac{1}{2} & 70. \end{array} $	$\begin{array}{c ccccccccccccccccccccccccccccccccccc$	171963	2171	1531 1091 61911 50 2236 60	0 49 0 40 133	7 5 0 1 1			3565½ 3565½	$ \begin{array}{c cccc} 38 & 2107 \\ 19\frac{1}{2} & 4485 \\ 71 & 965 \end{array} $	$     \begin{array}{c cccc}                                 $	$ \begin{array}{c ccccccccccccccccccccccccccccccccccc$	$ \begin{array}{c cccc}  & 14 & 28 \\  & 140\frac{1}{2} \\  & 90 & 80\frac{1}{4} \end{array} $	$\begin{array}{c ccccccccccccccccccccccccccccccccccc$
The Hunter The Upper Hunter Illawarra	1045	15474 202	51 a 1 9 a 11		$ \begin{array}{c ccccccccccccccccccccccccccccccccccc$	28508	252176 28454 34376	5496½ 45	871 1 474	419 <sup>3</sup> / <sub>4</sub> 1 478 1 3362	$ \begin{array}{c ccccccccccccccccccccccccccccccccccc$	1 89 174 1 44 1 1 1 1 1 1 1 1 1 1 1 1 1 1 1	$\begin{array}{c ccccccccccccccccccccccccccccccccccc$	322		22 5	69 <sup>3</sup> 153 217 <sup>1</sup>	$ \begin{array}{cccccccccccccccccccccccccccccccccccc$	8 <sup>3</sup> / <sub>4</sub> 822 2		1289	321 537½ 284	$ \begin{array}{cccc} 107\frac{3}{4} & 38\frac{1}{2} \\ 7\frac{1}{2} & 16 \\ 100\frac{3}{4} & 14\frac{1}{2} \end{array} $	$ \begin{array}{c cccc}  & 212 \\  & 123\frac{3}{4} \\  & 174 \end{array} $	$ \begin{array}{c cccc} 46\frac{1}{2} & 109 \\ 28 & 35 \\ 4\frac{3}{4} & 119 \end{array} $	991 44087 669½ 905 80 98134	0.00	2422 830 1932	356 130 1590 656 5553 226	.	$     \begin{array}{c cccccccccccccccccccccccccccccccc$			779	38½ 1417 18½ 888 30 3897	$ \begin{array}{c ccccccccccccccccccccccccccccccccccc$	$ \begin{array}{c ccccccccccccccccccccccccccccccccccc$	$\begin{array}{c ccccccccccccccccccccccccccccccccccc$	$ \begin{array}{c ccccccccccccccccccccccccccccccccccc$
Inverell Kiama The Macleay	586	8175 1076 116631 791	$\begin{array}{cccccccccccccccccccccccccccccccccccc$	25727 <sup>3</sup> 14046 <sup>3</sup> 319	976 20 992 23	$ \begin{array}{cccccccccccccccccccccccccccccccccccc$	38517 <sup>1</sup> 24290 <sup>2</sup>		I	$3^{2}3^{\frac{1}{4}}$ 3 $8^{2}60^{\frac{1}{4}}$	$ \begin{array}{c ccccccccccccccccccccccccccccccccccc$	1 <sub>2</sub> 64 15				15	143 <sup>3</sup> / <sub>4</sub> 94 <sup>1</sup> / <sub>2</sub>	0.71	1227 <sup>1</sup> / <sub>4</sub>	13 5½	123	1	3½ 20¼ 4¼ 17¼	40 40 49 <sup>1</sup> / <sub>2</sub> 159 <sup>1</sup> / <sub>2</sub>	174 195		911019	376 900 2927	20   612 26343   120	$\frac{1}{2}$ $\frac{1}{2}$ $3^2$	3     .	4 160		 	8 881 40	$\begin{array}{c ccccccccccccccccccccccccccccccccccc$	1720 0 600	3	$\begin{array}{c ccccccccccccccccccccccccccccccccccc$
East Macquarie West Macquarie East Maitland	140	$ \begin{array}{c cccc} 11312\frac{3}{4} & 1792 \\ 7945\frac{1}{2} & 1379 \\ 466\frac{1}{2} & 98 \end{array} $	11 (0.01)	35533 120	638 85	040   150760 316   116770 399   12305	189611	U 1			$\begin{array}{c ccccccccccccccccccccccccccccccccccc$	$26\frac{1}{2}$ $95\frac{1}{4}$	$\begin{array}{c ccccccccccccccccccccccccccccccccccc$	23	1 1	2 14	267 <sup>1</sup> / <sub>4</sub>	39		1 1	394 367	1070 232 <sup>8</sup> / <sub>4</sub>	$\begin{bmatrix} \frac{1}{2} \\ 8 \end{bmatrix}$ I $2\frac{5}{4}$	$\begin{array}{c c} 125\frac{1}{2} \\ 62\frac{3}{4} \end{array}$	$ \begin{array}{c cccc}  & 19\frac{3}{4} & 217 \\  & 46\frac{1}{2} & 14 \end{array} $	737 172165 150 600	20085	3725 560	15551 1545 600	5 40 85	$\begin{bmatrix} 52 & 786 \\ 64 & \dots \\ 16\frac{1}{2} & 14 \end{bmatrix}$	15		385	48 7380 292		240	. 7	$\begin{array}{cccccccccccccccccccccccccccccccccccc$
West Maitland	67 783 995	$ \begin{array}{c ccccccccccccccccccccccccccccccccccc$	$\begin{array}{c ccccccccccccccccccccccccccccccccccc$	15072 126		450 006½ 390808 006 966773	*	16874½ 4358¾	$1136\frac{1}{2}$ $352\frac{1}{2}$	13 <sup>8</sup> 7 <sup>3</sup> / <sub>4</sub>	$ \begin{array}{c ccccccccccccccccccccccccccccccccccc$		$\begin{array}{c ccccccccccccccccccccccccccccccccccc$	12		16	45 239 554½	1½ 1¼ 2	24	•••	257 319 422	$33^{2\frac{1}{2}}$ $1168^{\frac{3}{4}}$	10 1	~  ~	$ \begin{array}{cccccccccccccccccccccccccccccccccccc$	40 284853 711 78507	3 24764 364	3446	21727 20: 27710 24	2 320 52 3 154	25 6 48 41			$ \begin{array}{c c} 1315\frac{1}{2} \\ 415\frac{1}{2} \end{array} $	50½ 3561 100 3759	$ \begin{array}{c ccccccccccccccccccccccccccccccccccc$	300	$\begin{array}{c ccccccccccccccccccccccccccccccccccc$	21/4 7
Morpeth Mudgee The Murray	433 1112	166804 620	14472\frac{1}{4} 09 290656\frac{1}{2} 50 2101217\frac{3}{4}	778934 38	2201 78	340 17405 380 <sup>3</sup> 345558 579 2193410	22994 <sup>3</sup> 91983 15255	6 9851½ 9054½	14761	1577 1693 <sup>§</sup> 4	$\begin{array}{c ccccccccccccccccccccccccccccccccccc$	159 70 <sup>1</sup> / <sub>4</sub>	5 712 <sup>3</sup> / <sub>4</sub> 4908 <sup>1</sup> / <sub>4</sub> 101 <sup>1</sup> / <sub>2</sub>	64	$ \begin{array}{c ccccccccccccccccccccccccccccccccccc$	-1 - 1	275 3784 91	138 5½	44 <sup>1</sup> / <sub>4</sub> 36 <sup>1</sup> / <sub>2</sub>		5675	$\begin{array}{c c} \frac{1}{4} & 267 \\ & 1054\frac{1}{2} \\ & 522 \end{array}$	$ \begin{array}{c cccc} 68\frac{1}{2} & 15 \\ 65\frac{3}{4} & 4 \\ 4 & 1 \end{array} $	2411		$   \begin{array}{c cccccccccccccccccccccccccccccccccc$	30013	477	100 30 18865 34 4	3 3 104	49 45 <sup>3</sup> 15 <sup>8</sup> 2 11	94		2022½ 4498¼	$ \begin{array}{c ccccccccccccccccccccccccccccccccccc$	3		194	$ \begin{array}{c ccccccccccccccccccccccccccccccccccc$
The Murrumbidgee The Namoi		10213 103 22934 15	32 37821012	348940 125 11851 218	$888\frac{1}{2}$ 259	985 3918203 524 517560	375957 105631½	4357 7814	3124 604 <sup>1</sup> / <sub>4</sub> 208	39 368	$ \begin{array}{c ccccc} & 63^{\frac{1}{2}} & 77 \\ 86 & 16 & 26 \\ 61^{\frac{3}{4}} & 9 & 41 \end{array} $	26	$ \begin{array}{c ccccccccccccccccccccccccccccccccccc$		$\begin{array}{c ccccccccccccccccccccccccccccccccccc$		60½ 106¾ 13¾	223 1	5 2½ 17⅓	2 <sup>1</sup> / <sub>4</sub>	75 712	51	18 1	117 150 34 343 <sup>1</sup> / <sub>4</sub>		245 63271 149 <sup>3</sup> 14409 304 230	7768	831 284 86	4986 9 200 5 55 7		$\begin{array}{c ccccccccccccccccccccccccccccccccccc$	I		1 -0 - 1	$\begin{array}{c cccc} 94 & 3196 \\ 55\frac{1}{2} & 245 \\ 36 & 2878 \\ \end{array}$	5 71		19   4   30½	$\begin{array}{c ccccccccccccccccccccccccccccccccccc$
The Nepean  Newcastle  New England		43 177464 117	31 1325½ 70 449563¼	$\begin{array}{c c} 2729 \\ 15318\frac{3}{4} & 206 \end{array}$	733 ···· 88	674114	$\begin{array}{c c} 2660 \\ 25338 \\ 2 & 2 \end{array}$	7687½	 11823	8 1784½	7 18 103 <sup>1</sup> / <sub>4</sub> 35	$ \begin{array}{c ccccccccccccccccccccccccccccccccccc$	2		184 201	1	1 846½	I	5 1 6	•••	132	6464	•••	$\begin{array}{c c} 35 \\ 404\frac{3}{4} \end{array}$	4 189 189	74 016 <sup>1</sup> / <sub>4</sub> 162422 54		0	48060 37	1 283	$ \begin{array}{c ccccccccccccccccccccccccccccccccccc$	•••		-61	7029	$9\frac{1}{4}$ $236\frac{1}{2}$ 2	0 3400	7	4 8½
Newtown Northumberland Orange	630	$ \begin{array}{c cccc} 481\frac{1}{2} & 61 \\ 22607\frac{1}{4} & 321 \end{array} $		$\begin{array}{c ccccccccccccccccccccccccccccccccccc$	537 139	309 26618 31½ 160761	14783½ 39435	144121	677	$97^{\frac{1}{2}}$ 243	47 I 23½ 92 I49	17 30½ I	90 1788 <del>\$</del> 5578 <del>\$</del>	22 15	. 1/2 43½ 3	14½ 6	$ 31\frac{1}{2} \\ 1236\frac{1}{4} \\ 12\frac{1}{2} $	4	57	•••	65 61	1	51 341 94	$\begin{array}{c c} \frac{1}{2} & 367\frac{1}{2} \\  & 184\frac{1}{2} \end{array}$	31 10 234 <sup>1</sup> / <sub>4</sub> 258	099½ 825¼ 274692 298¾	2410	12 2194	 42295 68 	6 18 296	2-1			754	13: 225½ 657:	1 84 I	6 1800 2 300	27	$\begin{array}{c ccccccccccccccccccccccccccccccccccc$
Paddington Parramatta Patricks Plains		194			$178\frac{1}{4}$ 317	772 330384	1095861	14901	6841		75 222 83	$395^{\frac{1}{2}}$	8½ 467¾	51	144 33	3	1924	234 <sup>1</sup> / <sub>2</sub>	1323		1001	375 <sup>3</sup> / <sub>4</sub>	14 318 <sup>1</sup> / <sub>4</sub> 34	1 4 3 2923	522 86	$ \begin{array}{cccccccccccccccccccccccccccccccccccc$	27440		 197 5 10520 89	0 24	444 14294			716	50 488		9½ 52141 ½ 00	$\begin{array}{c ccccccccccccccccccccccccccccccccccc$	3780 59 37 13070 10
Queanbeyan	521 249 1265		074 11564	449 2	0814	$ \begin{array}{c cccc} 751 & 424102 \\ 69\frac{1}{2} & 3474 \\ 811 & 480836 \end{array} $	9254	3891  26	146½ 		$\begin{array}{c ccccc} 4 & 85\frac{1}{2} & 38 \\ 1 & \dots & \dots \\ 37\frac{1}{4} & 93\frac{1}{2} & 14 \end{array}$	7½  22¼	$\begin{array}{c ccccccccccccccccccccccccccccccccccc$	_ 1	30		1791 1251 951	1½	194 227	3½ 3694½	7 10	$\frac{2}{2}$ 2095 $\frac{1}{2}$	${9^{\frac{1}{2}}}$ ${8}$	18½ 160	484 <sup>3</sup> / <sub>4</sub> 6	543½ 593½ 860	400	3225	800	8;	$32\frac{1}{2}$ $94\frac{1}{2}$ $25$	67921	1400	00 40	8 320		3 300	1½	5 1430
ShoalhavenSt. Leonards	338	205673 1372 1749	20 67686 40 4865½	29524 <sup>2</sup> 44 296 <sup>3</sup> 11	$\frac{100^{1}}{358}$ 155	172 <sup>1</sup> 132664:	-,1	67½	6 2		$\begin{array}{c ccccccccccccccccccccccccccccccccccc$	1164	321 1032½ 2 28 	53° 9	9 44½	167	4 <sup>1</sup> 3 7 <sup>1</sup> 4	ı	431 <sup>1</sup> / <sub>4</sub>	1/2	1 1224: 	\$ 22062\frac{1}{4} 57	154 8: 14 <sup>3</sup> 870:	240½ 4 696		2874 906 789	100	3450	6410 14	4 14	19½		3	5 3	5 3	3I	~	1 1	15 <sup>4</sup> 3 715900
East SydneySouth SydneyWest Sydney	I	i	2	780681	 526± 80	1		 11740 <sup>3</sup>		1209½	 81 260 43	1 4 80 <sup>3</sup>	 104½ 1355¾	1/4 3	8		 1061	81		•••	782	$\frac{3}{4}$ ${114\frac{1}{2}}$	 28 6	 199 <sup>3</sup> / <sub>4</sub>	 87 185	 1 500½ 195789		 4464	 1658 15		$\begin{array}{c ccccccccccccccccccccccccccccccccccc$			 2465 <sup>1</sup> / <sub>4</sub>	50½ 167	O 24211 I	3 <sup>1</sup> / <sub>4</sub> 1536	134	32 I½
Tamworth Tenterfield Tumut	769 360 583	$\begin{array}{c ccccccccccccccccccccccccccccccccccc$	$\begin{array}{c ccccccccccccccccccccccccccccccccccc$	132032 15	182 24	233 106063 411½ 236994	1371	2480 3283	41 30	1145 2013½ .	$\begin{array}{c ccccccccccccccccccccccccccccccccccc$	2 3 4	110 7304 5704 918 1884 19054	15	$ \begin{array}{cccccccccccccccccccccccccccccccccccc$		$268\frac{1}{2}$ $257\frac{1}{4}$ $28\frac{1}{2}$	340½	5		73 16		$\begin{array}{ccc} 1\frac{1}{2} & \dots \\ 23\frac{1}{4} & 2 \\ 53\frac{3}{4} & 2 \end{array}$	1093	8 <sup>3</sup> / <sub>4</sub> 54 2 <sup>3</sup> / <sub>4</sub> 77	4192 4805	26971 67600	191	2630 18719 18 4348 22	o 8	$ \begin{array}{c cccc} 09 & \dots \\ 52 & 4165 \\ 83^{\frac{1}{4}} & 182 \end{array} $	I 1		66½ 50 1030	$ \begin{array}{c cccc} 20\frac{1}{2} & 153 \\ 34 & 162 \\ 273\frac{1}{2} & 246 \end{array} $		$\begin{array}{c ccccccccccccccccccccccccccccccccccc$	$14\frac{1}{4}$ 20 $21\frac{1}{2}$	$\begin{array}{c ccccccccccccccccccccccccccccccccccc$
Wellington Wentworth Wollombi	544 167 733	706 52884 275	934 1407074 17 144138 584 820544	428 23 22331 33	$181$ 2 $112\frac{3}{4}$ 205	$   \begin{array}{c ccc}     720\frac{1}{2} & 230872 \\     260 & 168025 \\     559\frac{1}{2} & 120455   \end{array} $	705 45649 <sup>1</sup> / <sub>4</sub>	100 906½	$\frac{566}{23^{\frac{1}{4}}}$ .	4959 <sup>1</sup> / <sub>2</sub>		125	8 720 359½	 53 <sup>1</sup> / <sub>4</sub>		2½	704	303	81	•••	13 4		3 14 75 18½	$\begin{array}{c c} 45^{\frac{1}{2}} \\ 423^{\frac{3}{4}} \end{array}$	$\frac{1}{2}$ 7	723 599 947 9999 5794 136159	0	931	 16172 13864 47	1	$58\frac{3}{4}$ $267\frac{3}{4}$ $6$	1	100	8 303		$\begin{array}{c ccccccccccccccccccccccccccccccccccc$	$\frac{3}{4}$ 210 $2\frac{1}{4}$ 1860	$\begin{array}{c c} \dots & 3 \\ 1\frac{1}{2} \\ \dots & 6 \end{array}$	$ \begin{array}{c ccccccccccccccccccccccccccccccccccc$
Yass Plains	1 . 2	1	45 410896½ 60½ 555652¼	29999 40 31907 32		612958 612958	$\begin{array}{c c} \frac{1}{4} & 31822 \\ \frac{1}{2} & 38830\frac{1}{2} \end{array}$	7807½ 16749¾		576 g	$ \begin{array}{c ccccccccccccccccccccccccccccccccccc$		600½ 2782½ 1396½ 5261½		25 13½ 4¾		407½ 83½	3	2	***	138	990	653	140 1 325 <sup>3</sup>		1021 269234	1 10453	7574	31094 33		53		1 1		150 604	0.1	31		16 15 <sup>3</sup> / <sub>4</sub>
General Total	39760	5543523 17923	30 22559393	24176543 4238	3882 7648	8374 27352627	3 3361722	247361	42592 11	18180 45	$\begin{array}{c ccccccccccccccccccccccccccccccccccc$	36913 24	4817 <del>\$</del> 112477	22971 10	31½ 1565½	2001 2911	144621	1815 37	3540 636	2 <sup>1</sup> / <sub>4</sub> 7176 <sup>1</sup> / <sub>2</sub>	134 21999	76627	4448 6716	12 170601 5	5 <sup>2</sup> 53 <sup>3</sup> 7335	5824 404239	5 4057635	1	17465 1738	01/2 30661/2 4340	60 <sup>3</sup> / <sub>4</sub> 17540 <sup>1</sup> / <sub>2</sub>	314 68801	104024 1603	34 43997½ 3.	5574 14097	78 <sup>3</sup> / <sub>4</sub> 54387 <sup>1</sup> / <sub>2</sub> 262	83 543596 1	614 11504 1	4404 669 4978829

No. 122.—DECENNIAL RETURN showing the Quantity of Land under Crop, and the Produce of the same, &c., in the Colony.

1876 1109330 \{\phi\$ 11648 \} 3579 \{\phi\$ 16524 \} \\ 1235 \{\phi\$ 276\} 14574 \{\phi\$ 1094 \} \\ 1251 \\ 1235 \{\phi\$ 276\} 14574 \{\phi\$ 3664 \} 31634 \\ 1261 \\ 1235 \{\phi\$ 3665 \} 31634 \\ 1261 \\ 1235 \{\phi\$ 3665 \} 31634 \\ 1261 \\ 1235 \{\phi\$ 3665 \} 3263 \\ 1236 \{\phi\$ 31665 \} 3264 \\ 3231 \{\phi\$ 1194 \\ 4467 \\ 1267 \\	Mand Imphee Grain).  Barley, Oats, and Grasses for Hay.  Table use.
Second   S	mphee Oaks, and s for Hay.
Second   S	m and Impi Grain)  Barley, Oat Grasses for
1874 [169330] 116648   3579] 116524   1.   1235] 276] 14574   199]   312   964   3565]   3105]   714874   45472   36400] 166422   34483   461733]   2273620   412866   66464   322449     17661   4372   43424   1261     31430   855   1875   166911]   118436]   30844   17973]   1143   102   13604   539½   447   153   4687   44532   680872   43073   40589]   175713     3012]   4640571   2148394   3618436   69053   293135     17330   3661   38564   6069   100   29760   36761   33000]   117582   4817   18855]   918½   149   128052   491½     4087   44532   680872   40589]   175713     3012]   4640571     2766   451133½   1958640   3410517   95576   352966     11766   2593   41203   4093     46787   116     1877   1456084   1163042   5662   21828½     1277   242½   141712   333     635   514   3524   3231½   111946   4457   61516½   20453     3119½   51840   2391979   3879537   134158   461916     22277   4400   42988½   2440     86458   1267   1879   233252½   130582½   6152   22120     1302   254½   16724½   335     27½   474   2940½   4489½   1040952   4237½   60249½   180172   4237   40034   516642   3439326   4420580   132072   447912     22563   5023   53590   7932½     47484   1788   1881   253137½   127196   8056   179223     1058½   126718   146610½   4027½   156254   18064   180	Sorghum Sugar.  Wheat, B Sown G Wine.  Brandy.  Fruit for
1876 166911½ 118436½ 3984½ 17979½ 1143 192 13604 539½ ½ 47 15¾ 4087 4453½ 68987¾ 4307¾ 40589½ 17571¾ 3012½ 464957½ 2148394 3618436 69053 293135 17336 3661 38564 6069 100 29760 36 1876 138609½ 117582½ 4817 188555¾ 918¾ 149 13805½ 491½ 40¾ 23½ 3653¾ 2800 77125½ 4458½ 50634½ 19407½ 2766 451133¾ 1958640 3410517 98576 352966 11766 2593 41203 4093 46737 118 1877 145608½ 116364½ 5662 21828½ 1277 242½ 14171½ 333 53⅓ 51½ 3524 3231¾ 111946 4457 61516½ 20453 3110½ 513840 2391979 3879537 134158 461916 22277 4400 42988¾ 2440 86458 128 1878 170686⅓ 105510 5055 18580½ 1168½ 239½ 18802½ 399 51¾ 57½ 3331⅓ 3735½ 125778 4183¾ 65072½ 19900½ 2943 546565 2445507 3551806 99485 358853 19184 3877 34957½ 3049 83554 274 1879 233252½ 130582½ 6152 22129 1302 254¾ 16724½ 835 27½ 47½ 2940½ 4489½ 104065½ 4237½ 60249½ 18017¾ 4237 40083 613642⅓ 3439326 4420580 132072 447912 22563 5923 53590 7932½ 47484 175 1885 2333368½ 135034 6130½ 23833½ 1016½ 86 19271 592 253 25⅓ 8675½ 4102¾ 12413¾ 4266½ 4643¾ 18130½ 5106 3870½ 635641 361326 4761856 131541 510937 16873 1855 62227½ 6221½ 38581 1851 325137¾ 127196 8056 17922¾ 1085½ 211½ 19095½ 111½ 1 37 65½ 4465½ 6506½ 131152½ 4800½ 102840⅓ 18026 55083⅓ 7698½ 710337½ 3717355 4518897 163955 556121 16814 5680 52111¾ 19469½ 38865 84 1882 221887¾ 117478½ 6426⅓ 16347¼ 1881 200½ 14462½ 1815 18¾ 37 6362½ 7176½ 179567 4448 2060½ 17060½ 1016½ 5253⅓ 733582½ 4042395 4057655 133050 617465 17380½ 3066½ 434603 17540½ 16034 62 1815 6106 31 March.	cwt. tons galls. galls. tons No. of doz.
1876 133609½ 117582½ 4817 18855\$. 918½ 140 13805½ 491½ . 403 23½ 3653½ 2800 77125½ 4458½ 50634½ 19407½ . 2766 451133½ 1958640 3410517 98576 352966 . 11756 2593 41203 4008 . 46787 115 1877 145608½ 116364½ 5662 21828½ . 1277 242½ 14171½ 333 . 635 51½ 3524 3231½ 111946 4457 61516½ 20453 . 3119½ 513840 2391979 3879537 134158 461916 . 22277 4400 42938½ 2440 . 86458 125 1878 176656½ 105510 5055 18580½ . 1168½ 239½ 18862½ 399 . 61½ 57½ 3331½ 3736½ 125778 4183½ 65072½ 19990½ . 2943 546556 2445507 3551806 99485 358853 . 19184 3877 34957½ 3049 . 83554 274 1879 233256½ 130582½ 6152 22129 . 1302 254½ 16724½ 835 . 27½ 47½ 2949½ 4489½ 104095½ 4237½ 60249½ 18017½ 4237 4008½ 61304½ 3439326 4420580 132072 447912 . 22563 5023 55590 7932½ . 47484 175 1880 2333688½ 135034 6130½ 23833½ . 1016½ 86 19271 592 . 255½ 25½ 3675½ 4102½ 112413½ 4266½ 64643½ 18130½ 5106 3870½ 635641 3613206 4761856 131541 510937 . 16873 1855 62227½ 6221½ . 38551 385 1851 258137½ 127196 8056 17922½ . 10959½ 211½ 19095½ 1791½ . 37 65½ 4465½ 6506½ 131152½ 4800½ 102540½ 18026 5939½ 7698½ 710337½ 3717355 4518897 163395 356121 . 16814 5680 5211½ 19460½ . 33865 84 1882 221887½ 117478½ 6426½ 16347½ . 389½ 200½ 15943½ 1625 . 1262 29½ 4983⅓ 7184½ 146610½ 4027½ 75825½ 15541½ 6301½ 6301½ 6381½ 645068 3405966 4930966 133218⅓ 3565666 . 14677½ 2519 44323 18311½ . 14412 208 1838 247361 118180 6473½ 24817½ . 1081½ 200½ 14462½ 1815 . 13⅓ 37 6362½ 7176½ 179567 4448 92606½ 17060½ 1616½ 5253½ 733582½ 4042395 4057635 133050 617465 . 17380½ 3066½ 43460⅓ 17540½ . 16034 620 18160 1	850 1638224 1100061 578985 19161 6201
1877   146608\frac{1}{2}   16364\frac{1}{2}   5662   21822\frac{1}{2}     1277   242\frac{1}{2}   14171\frac{1}{2}   333     53\frac{1}{2}   552\frac{1}{2}   3231\frac{1}{2}   11946   4457   61516\frac{1}{2}   20453     310\frac{1}{2}   21850     21850\frac{1}{2}     1168\frac{1}{2}   239\frac{1}{2}   399     1168\frac{1}{2}   239\frac{1}{2}   399     1168\frac{1}{2}   239\frac{1}{2}   399     1168\frac{1}{2}   239\frac{1}{2}   399     1168\frac{1}{2}   239\frac{1}{2}   399     1168\frac{1}{2}   239\frac{1}{2}   399     1168\frac{1}{2}   239\frac{1}{2}   375\frac{1}{2}   237\frac{1}{2}   474\frac{1}{2}   2940\frac{1}{2}   4489\frac{1}{2}   104095\frac{1}{2}   4237\frac{1}{2}   60249\frac{1}{2}   18017\frac{1}{2}   4237\frac{1}{2}   60249\frac{1}{2}   18017\frac{1}{2}   4237\frac{1}{2}   60249\frac{1}{2}   18017\frac{1}{2}   4237\frac{1}{2}   60249\frac{1}{2}   18017\frac{1}{2}   4237\frac{1}{2}   60249\frac{1}{2}   18017\frac{1}{2}   4237\frac{1}{2}   60249\frac{1}{2}   18017\frac{1}{2}   4237\frac{1}{2}   60249\frac{1}{2}   18017\frac{1}{2}   4237\frac{1}{2}   60249\frac{1}{2}   18017\frac{1}{2}   4237\frac{1}{2}   4008\frac{1}{2}   4139\frac{1}{2}   4257\frac{1}{2}   4084\frac{1}{2}   18017\frac{1}{2}   4257\frac{1}{2}   4084\frac{1}{2}   18017\frac{1}{2}   4257\frac{1}{2}   4084\frac{1}{2}   18017\frac{1}{2}   4257\frac{1}{2}   4084\frac{1}{2}   18017\frac{1}{2}   4257\frac{1}{2}   4084\frac{1}{2}   18017\frac{1}{2}   4257\frac{1}{2}   4084\frac{1}{2}   18017\frac{1}{2}   4257\frac{1}{2}   4084\frac{1}{2}   18017\frac{1}{2}   4257\frac{1}{2}   4084\frac{1}{2}   18017\frac{1}{2}   4257\frac{1}{2}   4084\frac{1}{2}   18017\frac{1}{2}   4257\frac{1}{2}   4084\frac{1}{2}   18017\frac{1}{2}   4257\frac{1}{2}   4257\frac{1}{2}   4257\frac{1}{2}   4257\frac{1}{2}   4257\frac{1}{2}   4257\frac{1}{2}   4257\frac{1}{2}   4257\frac{1}{2}   4257\frac{1}{2}   4257\frac{1}{2}   4257\frac{1}{2}   4257\frac{1}{2}   4257\frac{1}{2}   4257\frac{1}{2}   4257\frac{1}{2}   4257\frac{1}	360 15355648 93440 684258 1859 6791
1878 176680\$\frac{1}{2} 15550 \frac{1}{2} 15550 \frac{1}{2} 15550 \frac{1}{2} 15680\$\frac{1}{2} \tag{1} 15680\$\frac{1}{2} 15680\$\frac{1}{2} 15680\$\frac{1}{2} 15680\$\frac{1}{2} 15680\$\frac{1}{2} 15680\$\frac{1}{2} 15680\$\frac{1}{2} 15680\$\frac{1}{2} 15680\$\frac{1}{2} 15680\$\frac{1}{2} 15680\$\frac{1}{2} 15	1195 11056136 88967½ 831749 2747½ 768
1879 233252½ 130582½ 6152 22129 1302 254¾ 16724¾ 835 27½ 47¼ 2940¾ 4489½ 104095¾ 4237½ 60249⅓ 18017¾ 4287 4008¾ 613642⅓ 3489326 4420580 132072 447912 22563 5023 53590 7932½ 47484 178 1880 233368½ 135034 6130½ 23883¼ 1016½ 86 19271 592 25¾ 25¾ 3675½ 4102¾ 112413¾ 4266½ 64643¾ 18130½ 5100 3870½ 635641 3613266 4761856 131541 516937 16873 1855 62227⅙ 6221⅓ 38531 38 1881 258137¾ 127196 8056 17922¾ 1095¾ 211½ 19095½ 1791½ 37 65½ 4465½ 6506½ 131152½ 4800⅓ 102540⅓ 18626 5939Å 7698½ 710337⅓ 3717355 4518897 163395 356121 16814 5680 52111¾ 19469½ 33865 84 1882 221887¾ 117478½ 6426¾ 16347¾ 889½ 200⅓ 15943¾ 1625 120⅙ 29½ 4983¾ 7184½ 146610⅓ 4027¾ 75825½ 15541½ 6301⅓ 3638½ 645068 3405966 4930956 135218⅓ 356566 14677½ 2519 44323 18311½ 14412 202 1833 247361 118180 6473½ 24817¾ 1031½ 200½ 14462½ 1815 13¾ 37 6362½ 7176½ 179567 4448 92606½ 17060½ 6716½ 5253¾ 733582⅓ 4042395 4057635 133050 617465 17380⅓ 3066½ 43460¾ 17540½ 16034 622 1815 1834 1841 1841 1841 1841 1841 1841 1841	1290 10523520 1596602 799709 29682 9173
1880 233368½ 135034 6130½ 23883¼ 1016½ 86 19271 592 25¾ 25¾ 3675½ 4102⅓ 112413¾ 4266½ 64643⅓ 18130½ 5106 3870½ 635641 3613266 4761856 131541 516937 16873 1855 62227⅙ 6221½ 38531 36 1881 253137½ 127196 8056 17922¾ 1095⅓ 211½ 19095½ 1791½ 37 65½ 4465½ 6506½ 131152½ 4800½ 102540½ 18626 5939½,7698½ 710337½ 3717355 4518897 163395 356121 16814 5690 52111⅓ 19469½ 33865 84 1882 221887⅓ 117478½ 6426⅓ 16347¾ 889½ 200½ 15943⅓ 1625 126⅙ 29½ 4983⅓ 7184½ 146610⅓ 4027⅓ 75825½ 15541½ 6301⅓ 3688½ 645068 3405966 4980956 135218⅓ 356566 14677½ 2519 44323 18311½ 14412 205 1883 247361 118180 6473½ 24817¾ 1031½ 200½ 14462½ 1815 13⅓ 37 6362½ 7176½ 179567 4448 92606⅓ 17060⅓ 6716½ 5253⅓ 733582⅓ 4042395 4057635 133050 617465 17380⅓ 3066⅓ 43460⅓ 17540½ 16034 62 Number of Occupiers of Land (excluding those for Holdings.	2745   16883328   154076   708431   1481\frac{1}{2}   797\frac{1}{2}   \ldots \ldots
1881 253137\$\frac{1}{2}7196 8056 \frac{1}{1}7922\$\frac{3}{2} \cdot \frac{1}{1}9052\$\frac{1}{2}\$ \cdot \frac{1}{1}91952\$\frac{1}{2}\$ \cdot \frac{1}	1735 18278736 172406 <u>1</u> 684733 2540 1102 3898445
1882 221887 117478 6426 16347 1. 889 200 15943 1625 126 29 4983 7184 146610 4027 75825 15541 6301 3638 64508 3405966 4980956 135218 356566 14677 2519 44323 18311 14412 203 1832 247361 118180 6473 24817 3 1031 200 14462 1815 13 3 7 6362 7176 179567 4448 92606 17060 6716 5253 733582 404239 405763 133050 617465 17380 3066 43460 37540 17380 3066 43460 37540 16034 62 1815 17380 3066 31 March. 1001 1001 1001 1001 1001 1001 1001 10	395 17229296 162763 733576 4186 1017 2763811
1883 247361 118180 64731 248173 10311 2001 144621 1815 133 37 63621 71761 179567 4448 926061 170601 67161 52533 7335823 4042395 4057635 133050 617465 173801 30661 434603 175401 16034 62  Number of Occupiers of Land, with Extent of Holdings, &c., &c.  Year ended 31 March. Occupiers of Land (excluding those for Holdings. Land in Cultivation. Occupiers of Land in Cultivation.	840 16352336 174195 602007 6628 1579 3810356
Number of Occupiers of Land, with Extent of Holdings, &c., &c.    Vear ended   Occupiers of Land   Total Extent of   Extent of Land   enclosed but not in   unenclosed.	2035   17813376   1985313   5136882   3522   11023   5164134
Number of Year ended Occupiers of Land Total Extent of Extent of Extent of Land enclosed but not in unenclosed.  State of Land (excluding those for Holdings. Land in Cultivation. Cultivation (cultivation).	6273 11650688 2429213 543596 1614 14403 4978829
Number of Year ended Occupiers of Land Total Extent of Extent of Extent of Land enclosed but not in unenclosed.  State of Land (excluding those for Holdings. Land in Cultivation. Cultivation (cultivation).	
31 March. (excluding those for Holdings. Land in Cultivation. Cultivation unenclosed.	•
31 March. (excluding those for Holdings. Land in Cultivation. Cultivation unenclosed.	
Pastoral purposes).	
acres acres acres acres	
1874 32,258 10,619,532\(\frac{3}{4}\) 461,733\(\frac{1}{2}\) 5,836,065 4,321,734\(\frac{1}{4}\)	
1875 35,131 12,144,158 <del>1</del> 464,957 <del>1</del> 6,098,988 5,580,213	
	• ;
1878 40,329 19,435,896\(\frac{1}{4}\) 546,556 13,792,620\(\frac{1}{4}\) 5,096,720	,
1879 37,887 21,471,596 613.642\(\frac{1}{2}\) 15,903,803\(\frac{1}{2}\) 4,954,150\(\frac{1}{4}\)	
1880 39,918 22,721,603\(\frac{1}{4}\) 635,641 17,578,389 4,507,573\(\frac{1}{4}\) *1881 40,302 27,873,498\(\frac{1}{4}\) 710,337\(\frac{1}{4}\) 21,437,914\(\frac{1}{4}\) 5,725,247\(\frac{1}{4}\)	
1882 39,354 27,692,208\(\frac{3}{4}\) 645,068 21,998,485 5,048,655\(\frac{3}{4}\)	
1883 39,760 30,714,349\(\frac{3}{4}\) 733,582\(\frac{3}{4}\) 24,977,047\(\frac{3}{4}\) 5,003,719\(\frac{1}{4}\)	

<sup>\*</sup> Corrected since last publication, as an additional number of Schedules were received from Census Office after returns were "printed."

## 'AGRICULTURE—continued. HOLDINGS OF VARIOUS SIZES.

No. 123.—RETURN showing the number of Holders of Land of various sized holdings of not less than one Acre in extent, with the Acreage under Crop, the Area enclosed but not in cultivation, and the Area unenclosed, in the Year ending 31st March, 1883.

	Holdings	of various si	700		Number	E	Extent of Holding	5.	A	creage under Cro	p.	Acreage en	closed but not in	cultivation.	Acreage unenclosed.		
	Holdings	or various si			of Holders.	Freehold.	Leasehold.	Total.	Freehold.	Leasehold.	Total.	Freehold.	Leasehold.	Total.	Freehold.	Leasehold.	Total.
	•							1									, .
From		o 5 acr	es	•••	2,919	6,061½	2,394	8,455½	2,4183	1,0471	3,466	3,234½	1,2334	4,467	· ·	1135	
	6	15	•••		2,205	14,4044	7,307	21,7114	5,665½	3,544½	9,210	7,4223	3,649	11,0713	1,316	1132	
	16	30		•••	2,141	27,724½	24,881	52,605½	9,520 <del>1</del>	14,0422	23,562 <del>1</del>	15,831	10,3833	26,214\frac{1}{2}	2,3734	455	2,828
	31	50	•••	•	5,027	154,1573	59,198 <del>1</del>	213,356	29,6601	24,737t	54,397½	82,6164	30,8162	113,4324	41,8814	3,644½	
	51	100			6,365	384,661 <del>1</del>	132,0644	516,725½	61,617	37,727½	99,344½	228,808	85,943½	314,7512	94,2364	8,3931	102,629
	IOI	200	•••		6,474	809,786‡	178,241	988,0271	94,9863	34,4891	129,476	509,600 <del>1</del>	125,8791	635,4793	205,1994	17,8721	223,071
	201	300	•••		3,197	694,973}	117,1681	812,1413	64,1003	20,564	84,6642	454,1951	85,4471	539,643	176,677	11,157	187,834
•	301 -	400	•••		2,563	793,5514	96,059½	889,6103	55,476 <del>1</del>	10,9583	66,435	533,5364	75,554	609,090 <del>1</del>	204,5383	9,546	214,085
	401	500	•••		1,387	575,4094	60,5854	635,9941	34,629 <del>1</del>	7,2271	41,856%	402,775½	47,167	449,943	138,0041	6,190	144,194
•	501	600	•••		936	469,791}	50,542½	520,334	- 22,7544	5,608½	28,362 <del>1</del>	308,9351	35,766	344,7014	138,102	9,168	147,270
-	601	700	•••		2,014	1,216,946}	76,538	1,293,4843	27,980½	_ 3,312½	31,293	758,579½	65,7711	824,351	430,386	7,454	437,840
	70 i	800	<i>:</i>		` 466	300,0514	53,582	353,6331	12,2553	3,9514	16,207½	225,386 <del>1</del>	44,638 <del>1</del>	270,0243	62,409	4,992	67,401
	8or	900			384	289,3771	39,447	328,8251	10,1493	1,4504	11,600	216,6053	27,315	243,9203	62,622	10,6821/2	73,3041
	901	1,000			372	328,941	54,143	383,084	10,1192	2,0231	12,143	250,3283	47,1251	297,4541	68,4923	4,994	73,486
	1,001	1,500	•••		1,038	1,120,3551	167,9184	1,288,2733	31,7224	3,0101	34,732 <sup>1</sup> 2	861,124	129,534	990,658	227,5091	35,374	262,8834
	1,501	2,000			512	785,1793	127,7173	912,8971	16,204½	1,5113	17,7164	616,477	102,099	718,576	152,4981	24,107	176,605
	2,001	3,000			536	1,160,9201	167,113 <del>3</del>	1,328,034	18,063 <del>1</del>	1,864	19,9271	947,467 <del>1</del>	116,500%	1,063,9684	195,3891	48,749	244,1384
•	3,001	4,000	•••		260	785,921	112,955	898,876	6,946 <del>1</del>	1,2141	8,160 <del>3</del>	639,4543	80,2491	719,7044	139,520	31,491	171,011
	4,001	5,000			158	682,8831	106,814	789,697}	4,6273	348½	4,9751	586,9873	80,0032	666,9914	91,268	26,462	117,730
	5,001	7,500	•••		217	1,109,426	171,192	1,280,6183	6,807½	. 442	7,2491	935,1813	97,179	1,032,360}	167,437	73,571	241,008
'	•	10,000	•••		126	1,033,1821	73,957	1,107,1391	4,083	20	4,103	883,410½	54,177	937,5872	145,689	19,760	165,449
		15,000	•••		133	1,423,4703	135,254	1,558,7243	4,8071	. 86	4,9064	1,131,779½	85,216	1,216,995	286,884	49,940	336,824
		20,000	•••		94	1,436,305	208,9411	1,645,2461	7,442	24	7,466	1,262,3804	112,3211	1,374,7011	166,483	96,596	263,079
	-	30,000			82	1,782,5751	230,949	2,013,5241	4,811		4,811	1,601,8211	192,568	1,794,3894	175,943	38,381	214,324
	-	40,000	•••		50	1,539,4064	171,476	1,710,8824	1,9901	12	2,002}	1,310,533	163,164	1,473,697	226,882	8,300	235,182
	• •	d upwards			104	8,427,163	735,282	9,162,4454	5,5123		5,512 <sup>2</sup>	7,784,9191	517,952	8,302,8712	636,731}	217,330	854,061
		General To	otal		39,760	27,352,627 \$	3,361,722	30,714,349%	554,3523	179,230	733,5823	22,559,393	2,417,6543	24,977,0473	4,238,882	764,837 <del>1</del>	5,003,719

### STATISTICAL REGISTER—1882.

#### ERRATA.

PART VII.—Return No. 135, page 316.

					For			
1882	,	 	•••	 	£ 23,312	s. 3	đ. o	£ s. d.
	•.				read			
1882		 		 	£ 14,617	s.	d. 8	£ s. d.

## PART VII.

# MISCELLANEOUS.

## CONTENTS.

Number		<u> </u>
of Return.		Page.
124	Public Works	000
125	Meteorology—Abstract of Observations taken at Sydney Observatory in the Year 1882	268
126	Readings of Earth Thermometers at Sydney Observatory for the Year 1882	306 307
$\overline{127}$	mean Temperature of each Month in the Years 1856 to 1882 at Sydney	307 307
128	Abstract of Observations taken at Country Stations	307
129	Transactions in Real and Leasehold Estates—Decennial Return	314
130	Mortgages on Land—(Decennial Return)	315
131	Discharges of Mortgages on Land, and Conveyances under Mortgage—(Decennial Return)	315
132	Preferable Liens on Wool—Mortgages on Live Stock—(Decennial Return)	315
133	Discharges of Mortgages on Live Stock—(Decennial Return)	315
134	Liens on Growing Crops—(Decennial Return)	316
135	Transactions under "Real Property Act"—(Decennal Return)	. 316
136	Dealings registered under "Real Property Act" (1876 to 1882)	316
137	Crown Grants registered under "Real Property Act"—(Decennial Return)	316
138	Civil Justice—Business of the Supreme and Circuit Courts, and Divorce and Matrimonial	
100	Causes Court	317
$\frac{139}{140}$	" Cases tried in Supreme and Circuit Courts	317
140	" (Decennial Return) ", Cases tried in the District Courts	317
142	", Cases tried in the District Courts	318
152	Fees received by the Master in Equity and the Prothonotary of the Supreme Court— (Decennial Return)	010
143		319
144	Intestate Estates—(Decennial Return)	319
145	Insolvencies—(Decennial Return)	$\begin{array}{c} 320 \\ 320 \end{array}$
146	Gold-mining Machinery—Number and Description of Machinery employed in Quartz	540
	Mining	321
147	" Number and Description of Machinery employed in Alluvial	021
	Mining	321
148	Publicans' Licenses	322
149	Permanent Military Forces	323
150	Volunteer Force	323
151	Volunteer Force	325
152	Artillery Guns Electors and Voters for Members to serve in the Legislative Assembly at last General	325
153	Electors and Voters for Members to serve in the Legislative Assembly at last General	
154	Election	326
154	Electors and Voters for Aldermen to serve in Boroughs and Municipal Districts	327
$\begin{array}{c} 155 \\ 156 \end{array}$	Vaccination	328
157	Land Sales in the Old Settled Counties and the Pastoral Districts	329
158	,, —(Decennial Return) ,, Conditionally Sold—(From 1862 to 1882) ,, Set apart for Public Purposes	$\begin{array}{c} 332 \\ 332 \end{array}$
159	" Conditionally Sold—(From 1862 to 1882)	333
160	Alienated and Thelianated in the Old Gattled Garage	334
161		335
162	Return showing the Land alienated, in virtue of Volunteer Land Orders, from 1870 to	900
	1882 inclusive	336
163	Revenue from Lands and Gold-fields	340
164	Lands Leased for Pastoral Purposes—(Decennial Return)	341

## PUBLIC WORKS.

No. 124.—GENERAL RETURN of all RAILWAYS, ELECTRIC TELEGRAPHS, ROADS, BRIDGES, BUILDINGS, &c., &c., carried on during the Year 1882.

Work, and when	re situat	ed.			Whether or und	Construct ler Repair	ing	Estimated Expense.	Fund from which the Expense is defrayed.	When Com- menced.	Whether Finished or Unfinished.	If Finished, actual amount of Expenditure.	If Unfinished, amount of Expenditure to 31 December, 1882.	Amount expended in 1882.	Amount expended for Furniture in 1882.	Remarks.
DATEST	4 <b>3</b> 770															
RAILWA	AYS.	. ,								•		1				
Lines open fo	R TRA	FFIC.				•		`						_	·	
Trunk Line—									1			£ s. d.	£ s. d.	£ s. d.	1.	
Darling Harbour Branch					Under	renairs	and		b (	1850	Finished		2 s. u.	6,130 17 3		
Tramway, Pitt-street						ruction.		**********		1859	,,				1	
Sydney to Granville		•••			. ,,	•••		**********		1850	,,	0 . 6		69,675 7 2	1 1	
					' "		.	, , , , , , , , , , , , , , , , , , , ,				, ,		, ,, ,,		
Great Southern Line-																
Granville to Liverpool				- 1						1855	<b>,,</b>	. 156,908 12 5		2,002 11 10	1	
Liverpool to Campbelltow		•••	. ···		,,,				!	1857	1 "	1		763 2 8	1	
Campbelltown to Menang					,, ,,	•••		***********	00 11	1859	"···	1 6 6		18 4 5		
Menangle to Picton					"	•••		************		,,	,,			380 I 3	1	504.
Picton to Goulburn					"				ii 1	l 1862			***************************************	17,616 9 4	1 1	
Goulburn to Yass	·				",				633,001 14,705,492 115,338,493	1873	] ",	. 438,681 10 2		710 7 1	1	construction,
Yass to Cootamundra					,,	•••			0 4   4	"	] ,,	1		18,616 7 2		jž
Cootamundra to North W	agga V	Wagga			,,				85   85	,,	,,			19,715 11 10	1	36
North Wagga Wagga to	Albury				,,				1 9 7 5 E	1877	,,	. 793,904 I 9		4,316 1 3	l i	stı
Junee to Narrandera	•••				,,				1 4	1879	,,	. 349,921 16 8		229 19 4		8
. Narrandera to Hay	•••		•••		"	·			: : "	1880		. 562,297 16 4		218,450 6 1		ى د
											İ				·	9
Great Western Line-											1	•			1	course
Granville to Penrith			'		٠,,			• • • • • • • • • • • • • • • • • • • •		1858	"	406,167 4 1		26,397 5 9	'	. 8
Penrith to Bathurst	•••				,,			***************************************	ll i	1862		1		26,397 5 9 25,469 8 6		ii
Bathurst to Orange			•••		,,	•••		*********	!	1873	,,	1 1 1 1 1 1		1,839 9 3	!	of Miles
Orange to Wellington					,,					1877	,,			. 4.860 4 5		. 3
Wellington to Dubbo					"	• • •				1878	,, .,			9,188 0 6	1 '	A
Windsor and Richmond					, ,,					1862	j ,,			18,386 13 8		5 ر
		,			•			:								No.
Great Northern Line—									Fund							
Newcastle to West Maitla	nd								[{Fa: }	1853		607,160 14 1		15,551 0 6	i i	
Morpeth Branch		•••	2		33	•••		······································	ر څاا	1862	,,		`	0.00	1	
West Maitland to Singleto	on		•••		,,	•••			. e	1858			***************************************	21 7 4 296 16 7		
Singleton to Murrurundi	· · · · ·		•••		"			***********	Revenue	1867	* **		***************************************			
Murrurundi to Tamworth			•••	- 1	"	•••		*******	<u> </u>	1873	,,	100		1,091 10 5 1,034 8 8	1	
Tamworth to Uralla	• • • • • • • • • • • • • • • • • • • •			:::	,,	•••			Fed :	1879	,,	I a .		150,636 15 1	]	•
Gunnedah to Narrabri	•••				"	•••			gg .	1880	,,	301,653 14 1			]	
Werris Creek to Gunneda	h				"	•••			life g	1878	,,	246,057 2 10		138,181 13 5 513 4 8		
Quodi do Giaminado	•••	•••	•••		"	•••			BDS.	1 27,5	"·"·	7-7-57		J-3 + °		
							İ	:	Consolidated Loans						1	
Rolling Stock-	•			l					i		,					
South and West		•••	•••		,	•••			1 . 1	1850	,,	1,522,621 14 10		170,689 11 1		
Windsor and Richmond			•••	٠	"	•••			1	1862	,,				•	
Northern			•••		"	•••	• • •		į į	1853		1		32,281 5 5	] 1	
Tramway, Pitt-street				٠,,,	••		' (		· I	1859	i ",	T 770 TO 0		1	1	

Machinery— South and West North	" ··· ·· ·· ·· ·· ·· ·· ·· ·· ·· ·· ·· ·		51,592 19 5 14,906 13 11	11,881 16 2 3,585 12 11
Furniture— South and West North	,,		2,225 14 4 571 13 11	
EXTENSIONS NOT OPENED FOR TRAFFIC.  Dubbo to vicinity of Bourke	;;	### dated Revenue  #################################	425,178 18 11 550,051 9 3 280,691 4 11 9,827 17 9 3,563 9 2 34,580 18 6 24,423 13 5 10,112 14 4 3,824 1 2 11,811 10 5 6,494 15 11 25,952 13 5 51,635 6 5 38,493 15 11 1,438,148 13 7	331,757 10 4 327,814 18 3 180,383 5 5 1,433 0 10 1,945 16 4 25,880 4 5 14,421 3 8 9,698 19 4 1,266 12 0 7,171 7 1 3,541 9 9 8,954 15 9 10,250 19 1  1,895,070 13 3 1107 4 6
LINES OPEN FOR TRAFFIC.  Railway Station to Circular Quay Liverpool-street to Randwick Darlinghurst Junction to Waverley and Woollahra Crown-street Junction to Cleveland-street Campbelltown to Camden Newtown (Glebe Junction) to Marrickville Glebe Point and Forest Lodge Railway Station Junction to Botany Rolling Stock Machinery Furniture Workshops	construction.	red Bevenue 27,160	11,665 8 9 59,497 13 3 377,332 0 10 6,510 13 8 29,514 11 2 30,021 17 5 38,659 13 9 71,262 10 2 29,836 15 0 2,222 11 1 2,046 19 6 29,368 0 11	13,214 14 0 13,371 3 3 13,000 2 6 858 17 10 14,984 16 6 17,813 2 8 34,240 7 9 64,133 8 1 36,815 7 11 1,553 4 11
EXTENSIONS NOT OPENED FOR TRAFFIC.  Randwick to Coogee	,	Consolidated Revenue Loansro,192	6,945 2 7 276 1 10 297 3 7 2,688 0 2	6,945 2 7 214 19 9 
		Grand Totals 15,78	36,432 11 5 1,448,355 1 9	2,132,049 13 10 1955 10 11

No. 124 (continued).—RETURN of Public Works—continued.

Work, and where situated.	Whether Constructing Estimated or under Repair. Expense.	Fund from which the Expense is defrayed.  When Compinished or menced.  Whether Finished or Unfinished.	If Finished, actual amount of Expenditure.  If Unfinished amount of Expenditure 31 December, 16	Amount expended in 1882.	Amount expended for Furniture in 1882.	Remarks
• TELEGRAPHS.						
Gulgong to Mundooran	Constructing	[ 1880 Finished		d. £ s. d 586 11 3	1	
Deniliquin to Salt Creek	Constructing	1881 ,,	2,048 3 0			i
Bungwall to Forster	. "	ğ " "	779 1 1			
Line to connect Green Cape	,, <u>.</u>		520 15 7	1 ,		*
Narandera to Hay	<b>,,</b>	, , , , , , , , , , , , , , , , , , ,	7,247 19 9	5,665 14 4		
Gunning to Gundaroo	,,	1882 ,,	662 13 1		'	
Cockburn Bridge to Armidale	.,,	-   Si   1882 ,			1	
Gunnedah to Narrabri	,, <u> </u>	4   " "	4,368 0 4	1	1 1	
Dubbo to Coonamble	,, <u> </u>		3,090 3 0			•
Wellington to Obley	∣ "  ન્દ્રું	ag     "  "	, , ,	7.0		
Granville to Bathurst	, specified.	Tooms Vote,			}	•
Parramatta to Wollombi Canowindra to Cudal and Cargo	" ′			1 2 .	}	
337.11	" gg	8   " " "			1	
Dombolo to Dolombo	" " Not				1	
Orange to Cudal	[ ·	0   " " " "	1 272 - 1			
Cowra to Mount M'Donald	,, ,,		672 2 11		1	
To connect Tilpa	", "	00				
Braidwood to Major's Creek	, l	F ,	ا ممَّةُ مَّا مَا		1	
Along Railway Lines	· ", j	, , ,	- 000	260		
City Extensions	,,		3,839 10 0	3,839 10 0	1	
Booligal to Wilcannia	,,	1881 Unfinished	3,975 2	0 3,850 19 0	1 1	-
Dubbo to Warren Road	, ,,	1882 ,,		6 57 7 6 6 86 10 6		
Lawson's to Girilambone	<b>"</b> リ	, " "	86 10	6 86 10 6		
			44,188 3 10 4,119 3	0 44,371 0 8	1	
ROADS AND BRIDGES.				177	-	•
Main Northern Road	Maintenance, repair, &	T857 Unfinished	402,267 17	11 9,219 16 2		
" Southern Road	construction.		559,693 5	8 12,396 5 5	1	
" Western Road … "	,,		468,483 9		1 1	
Grafton via Glen Innes to Inverell	,,	1866 , ,,	144,998 14			•
Grafton Punt Tolls	,,	1882 ,,				
Armidale to Maryland '	,,	1868 ,,	82,553 11	4 8,568 19 9		
Bexhill to Dan's Crossing, Cooper's Creek Byangum to Queensland Border	,,,	1881 ,,	144 3			
Palling to December	,,	1879 ,,	1,675 5			
77 ( 75 )	33	11 -00 1 "	1 112	0 1 /1/ 3	1	
Liamana ta Namalaa	,,,,,,,,,,,,,,,,,,,,,,,,,,,,,,,,,,,,,,,	C1:   -00-   "	1 1 12 2 2 4			
Lismore to Numaigo	,,		1 1		1	
	22		1,195 18	2 593 14 5	1 .	
TISTUDIE 10 GLOOTHIMIENT		Revenue. 1079 ,,	984 10		1	
			61 10		1	
Lismore to Wyrallah					1 1	
Lismore to Wyrallah Redbarn Road	,,	-00-	Γ	0 120 15 0	1. 1	
Lismore to Wyrallah	"	1881 ,,				
Lismore to Wyrallah	"	1881 ,,	180 15	6 276 16 11		
Lismore to Wyrallah	" ··· ··· ··· ··· ··· ··· ··· ··· ··· ·	1881 ,, 1878 ,, 1876 ,,		6 276 16 11 9 202 10 0 6 273 11 6	. •	
Lismore to Wyrallah  Redbarn Road  Bryant's Road, &c., towards Wyrallah  Cudgen to Tweed  Casino to Mount Lindsay  Casino towards Tenterfield  Cross Roads via Casino to Ballina	;;	1881 ,, 1878 ,, 1876 ,, 1882 ,,	180 15 801 12 2,644 13	6 276 16 11 9 202 10 0 6 273 11 6		
Lismore to Wyrallah  Redbarn Road  Bryant's Road, &c., towards Wyrallah  Cudgen to Tweed  Casino to Mount Lindsay  Casino towards Tenterfield  Cross Roads via Casino to Ballina  Casino (Road through)	;;	1881 ,, 1878 ,, 1876 ,, 1882 ,, 1882 ,,		6 276 16 11 9 202 10 0 6 273 11 6		
Lismore to Wyrallah  Redbarn Road  Bryant's Road, &c., towards Wyrallah  Cudgen to Tweed  Casino to Mount Lindsay  Casino towards Tenterfield  Cross Roads via Casino to Ballina	;;	1881 ,, 1878 ,, 1876 ,, 1882 ,,		6 276 16 11 9 202 10 0 6 273 11 6 2 3,498 3 6, 10 159 1 10 0 450 0 0	[	

Casino, sie Wyrallab, to Casino and Ballian Bond, st Childres Ward Montain Read Trinscharter & Laterwess Ballian Read Trinscharter & Laterwille   1880   1880   4450 0 0 0 478 0 0 0   1880								
Wardell Mountain Rend	Casino, via Wyrallah, to Casino and Ballina Road, at	1			1		1	[ .
Wardell Mountain Book		,,	······ []		1			
Tintamas to Alstonville		. ,,	······			77-		- 1
Woodburn to Wardell	77° 1 . 1 . 4 . 4 3 4 . 231	"	11 13				• •	j
Woodburn to Casino size Coraki and Contington   1,875   1,97			! !	-00-				
Woodburn to Schman's		<i>"</i> .	•••••••••••••••••••••••••••••••••••••••	-0-0		• 1		
Brush Grave to Rocky Mouth		"	1.1 1.1		I		0,	
South Grafton to Macleau's	T 1 0 1 75 11	• •	11	÷00_	1			
Graffon to Solferino   1874   8,761   2   1,058   3   2   Counts Cressing to Nymboids   1884   740   710   729   710   Reston Boyd Road to Nymboids   1885   740   710   729   710   Reston Boyd Road to Nymboids   1885   650   7   10   116   18   Reston Boyd Road to Nymboids   1885   650   7   10   116   18   Reston Boyd Road to Nymboids   1885   8,750   0   1,459   11   Reston Boyd Road to Nymboids   1885   154   16   8   13   Reston Boyd Road to Nymboids   1885   154   16   8   13   Reston Boyd Road to Nymboids   1885   154   16   8   13   Reston Boyd Road to Nymboids   1885   154   16   8   13   Reston Boyd Road to Nymboids   1885   154   16   8   13   Reston Boyd Road to Nymboids   1885   154   16   8   13   Reston Boyd Road to Nymboids   1885   1885   154   16   Reston Boyd Road to Nymboids   1885   1885   1885   1895   1885   Reston Boyd Road to				-0   "				
Coutte Crossing to Nymboida   1881	~ " . ~ 1" .	· · ·						-   .
Newton Boyd Road to Rymboids	0 11 0 1 1 17			l_06_	1			
Newton Boyd Road to Raucernic     1881	1 NT / TO 1 TO 1 " NT 1 ' 1	"		-0-0   "				
Newton Boyd Road to Vegetable Creek	lar a mila a mi	"		1_00_   "	**			
Acadia Creek to Wilson's Downfall	lar a mina na mranta da l		li i	-0   "	I			i
Xarrafort De Ranger's Valley		"	-11 1	1880 "		154 16 6		
Lawrence to Tenterfield			. 11	+00-			<u> </u>	
Penterfield and Grafton Road to Boorook     1881   39 2 6   34 11 6	1 T to mo the gala	**	l i l					
Centerfield towards Bonshaw and Clifton     1878     2,691 7 0   197 12 8   1878     715 9 9   714 9 3   1878     715 9 9   715 9 9   715 9 9   715 9 9   715 9 9   715 9 9   715 9 9   715 9 9   715 9 9   715 9 9   715 9 9   715 9   715 9 9   715	1	.	1.7	1 -00 -		39 2 6		
Glein Innes to Vegetable Creek     1881   775   9   9   714   9   3			11 1	1_0.0   "			01	İ
Glein Inne's to Rel'Ringerove     1875   2,514 4 6   413 9 7	61 1 1 1 6 1		1!	1881 ,,			,,	]
Clean innes to Red Range and Kinggaste	Laur tei parin	"	1 1					
Inverelt to Tringhs		1	l i l	1 - 00 -			150 0 0	
Invereit to Tinghs	Inverell to Vegetable Creek		11 1	1881 ,,			Nil.	
Invereil to Bannockburn	Inverell to Tingha		11	1880		1,249 11 2		1
Invereil to Gum Flat	Inverell to Bannockburn		11	1878 ,,	•••••		745 18 9	
Invereil to Reedy Creek		I		1881 ,,			28 0 0	
Graman to Netman		,,		1880  ,,		777		I
Graman to Netman		,,		1877 ,	**********	0/1/0		1
Revenue   1881	I 1 1 1 1 1 1 1 1 1 1 1 1 1 1 1 1 1 1 1	,,		1881   ,,	•••••			
Armidale to Rockvale		<b>,,</b>			8		• . 1	
Armidale to Johnson's     1881		,,	Revenue.	1 6 1 "	•••••		· · · · · ·	
Armidale to Inverell		"	11 1				1/ 0 - 1	1
Armidale to Mihi Creek	1 A 13-1- 4 - T					1 121		1
Bingers to Inverell	1 4 13 1 4 2011 0 3 1		li i					i
Warindak to Gunyerwarialds	4 m:	"	11 1					
Armidale to Grafton	1 V. 1 1 1 N	-	11 1	1				}
Armidale to Uralla & Walcha Road, at Salisbury Plains		**	11 1	-061		575 14 11		1 .
Main North Road at Uralla to Walcha			1 1	1.0-0				
Main North Road at Uralla to Bundarra and Inverell		**	-	1				1
Bendemeer Cemetery Approach   1882   3			1 1		· ·			. 1
Main North Road at Rocky Gully to Bundarra     1874     19,847 15 4   659 13 3   Uralla to Ballala     179 8 6		i	1 1	I -00 - I				1
Uralla to Ballala   179 8 6	lagranda di Ancia da di da la	"	l i l	1 -0				'
Manilla, via Barraba, to Warialda   1874   1879   1,395 2 6 207 14 10   1879   1,395 2 6 207 14 10   1879   1,395 2 6 207 14 10   1879   1,395 2 6 207 14 10   1878   1,391 7 7 416 18 3   1878   1,391 7 7 416 18 3   1878   1,391 7 7 416 18 3   1878   1,391 7 7 416 18 3   1878   1878   1878   1878   1878   1878   1888   1878   1888   18	I II relle to Pollele	"	11 1	-00		179 8 6	113 13 6	1
Barraba to Gunnedah   1879   1,395 2 6   207 14 10     Bingera to Bundarra   1878   1,391 7 7   416 18 3     Cobbedah to Rocky Creek   1876   1876   1876   1876   1876   1876   1876   1876   1876   1876   1877		· · · · · · · · · · · · · · · · · · ·		-0-,   "			0 0	
Bingera to Bundarra	Danusha ta Carradah	**	11 1			1,,,,,	207 14 10	
Cobbedah to Rocky Creek	Bingera to Bundarra	"		1 -0-0		1,391 7 7		1
Moree, via Warialda, to Yetman	Cobbedah to Rocky Creek		1 (	1 -0. 6		6,054 8 0	361 3 11	1
Willow Tree to Narrabri       ,,				,, ,,		l (. (. l		. 1
Narrabri to Eulali Creek		1		1868 ,,	•••••	33,847 6 11		·   '
Narrabri to Bingera     1880       3,000 0 0   1,377 17 9     Bingera to Moree		,,			•••••			
Bingera to Moree     1878		. ,,			•••••			
Tarrawan to Walgett					•••••			. 1
Walgett to Coonamble	m	29			•,•••,•••		363 9 8	
Walgett to Coonamble		,,		1879 ,,			2,461 5 1	:
Kempsey to Fernmount ,, ,, ,, , , , 2,554 5 6 1,630 0 10		9,		1881 ,,	<b></b>		881 7 4	
1 7 min to Current A 1 1 1 1 1 1 1 1 1 1 1 1 1 1 1 1 1 1	I	,,						
Kempsey to Graiton and Armidale Road ,, , , , ,		,,						
	Kempsey to Grafton and Armidale Road	٠٠٠, ب٠٠٠ وو	U	1872 ,,	•••••	46,603 4 8	1,642 12 7	
				r I		· · · · · · · · · · · · · · · · · · ·		

No. 124 (continued).—RETURN	of	Public	Works-	-continued
-----------------------------	----	--------	--------	------------

Work, and where situated.	Whether Constructing or under Repair.	Estimated Expense.	Fund from which the Expense is defrayed.	When Com- menced.	Whether Finished or Unfinished.	If Finished, actual amount of, Expenditure.	If Unfinished, amount of Expenditure to 31 December, 1882.	Amount expended in 1882.	, Amount expended for 'Furniture in 1882.	Remarks.
ROADS AND BRIDGES—continued.							£ s. d.	£ s. d.		
Kempsey to Trial Bay	. Maintenance, repair, &		h (	1881	Unfinished		1,455 19 8	767 2 0		
Boat Harbour, Bellinger River, to South Arm	1	*************	! !	1881	,,		101 5 7	41 5 7	}	,
Boat Harbour to Johnson's Crossing	I i		11	1882	1	***************************************	87 0 0	87 0 0		
Fernmount via Never Never to Grafton and Armidale				1002	,,	******************	0, 0 0	0, 0 0		
- ·				1878		,	4 402 72 2	500 15 1		
	. ,,	· · · · · · · · · · · · · · · · · · ·		1881	,,	*************	4,493 13 2 1,950 19 2	1,588 7 2	ŀ	
D 3	1 "	••••••	11 1	1882	,,	***************	1,950 19 2	1,258 15 6	ł	
	1 "		11 :	1882	,,		68 0 0	68 0 0		
Dondingalong to Sydneyhams	1			1881	,,	······		81 4 8		
New England to Antimony Mines	7			1882	,,	•••••		60 0 0	, i	
Bouraville to Congarini	1 "				,,	• • • • • • • • • • • • • • • • • • • •				
Rawdon Island Road	1 "		!	1881	,, ,	· · · · · · · · · · · · · · · · · · ·	30 0 0	3 I 3		'
Dedar-party Creek Road		• • • • • • • • • • • • • • • • • • • •		1882	,,		78 0 0	78 0 0	, i	
Missibotti to Nambuccra Heads	1	*********	!	1878	,,	*******	673 7 2	147 11 6		
Port Macquarie to Kempsey	. ,,	**********		1864	,,	*******************	13,093 17 11	829 18 0		
Walcha to Great Northern Railway	. ,,	••••••		1881	,,		1,490 10 2	1,426 1 1		
Walcha to Port Macquarie	. ,,	• • • • • • • • • • • • • • • • • • • •		1872	,,		24,598 10 8	4,276 3 11		
Walcha to Glen Morrison	. ,	•••		1881	,,		339 5 2	235 19 5		,
Rolland's Plains to Ballingara Wharf	., ,,	•••		188o:	,,		78 9 4	15 0 0	•	
Rolland's Plains to Glen Esk, Upper Plains	. "			1881	,,		410 5 11	139 15 2		•
Rolland's Plains to Port Macquarie and Kempsey	.] ,,		[] . i	1879	,,	••••••	176 13 4	7 17 . 8		
Rolland's Plains to Yarrowell Falls	.  "	*********		1880	,,		528 I5 O	102 18 0		
East Kempšey to Boggy Creek	. "	••••		1877	,,		1,819 8 6	184 1 3	·	
East Kempsey to Sherwood	. ,	•••••		1880	,,	******	577 8 7	344 12 4		
Bouraville to Lumley's Argents		•••••	li l	1879	,,		781 0 0	2I O O		
Bouraville to Bookers	,			"	,,	• ( • · · · · • • • • • • • • • • • • •	550 8 2	111 9 3		
Freen Hills to Nelson's, Warneton, Yarrowell to New			Consoli-	·"	**		55	, ,		•
England Road	,	·····	ן dated }	1881 .!.	٠,,		162 18 11	49 11 5		
Dakes Plains to Macleay Heads	,,		Revenue.	1877	,,	***************************************	1,305 15 0	382 7 o		
Ennis, &c., to Blackman's Point	,,			1881	۰۰۰ , و		75 0 0	70 0 0		
Wilson River to Port Macquarie and Walcha Road	,,	*******	1 1	1877	,,		951 3 1	102 I 3	1	
Cundle to Port Macquarie	,,	***********	i . [1	1872	,,	******	9,872 4 6	716 6 8		
Koree Island to Moreton's Ford	,,	***********	4 11	1882	,,	**************	59 8 0	59 8 0		
Cinonee to Cundle	,,		i 11	1876	,,	***************************************	1,327 9 3	106 15 11		
Fundle via Landsdowne, &c., to Pipeclay Creek	1	••••••	1 . !!	. 1			1,537 16 4	362 I O		
Sinonee and Bohnock Road to Louth Channel,	,,	***********	1	,,	,,		1,00/ 10 4	302 1 0	ļ	
Manning River	1	i			1		206 9 0	44 5 0	Ì	
linonee and Gloucester Road to Clarkin's Crossing,		••••••		,,	" …		200 9 0	44 5 0		
Wollomba River	1		1 [	. ,			899 18 6	215 2 0	'	
	», ····		[ . ]	,,	,,		653 9 6		İ	
	», ··· ···			,,	,,	**************		73 15 4		
Variation and Contain Decides 1977 and the second	. ,,		; il	,, ···	,,	••••	617 1 6	56 3 1	1	
inonee and Cundle Road to Wingham arec Ferry to Bohnock Road	,,	•••••	[	1876	,,		1,294 11 11	129 2 3		
Windham to Whamal Wat and Walnin C	,,		{	1882	,,	·····	64 2 0	64 2 0	.	
Vingham to Wherrol Flat and Kelvin Grove	,,	•••••		1876	,,	••••••	827 2 11	170 10 11	. !	
ingham and Wherrol Flat via Marlee Flat to Bobbin Flat	,,	•••	1 11	,,	٠٠٠ ، وو		644 11 9	113 0 9	1	
Surril Creek to Wingham	,, ,	· · · · · · • • • • · · · ·	]	,,	" " …	•••	521 10 0	109 1 0	ļ	,
foreton's Creek Ford	,,	•••	'	1881	,,	•••••	30 0 0	7 8 0	1	
umaresq Island Road	,,	· · · · · · · · · · · · · · · · · · ·	- Ii	1878	,,		293 13 6	19 0 0	. 1	
xley Island Road	,,	*** *** ***	1 11	1877	,,		623 6 6	бт з о		•
troud and Raymond Terrace Road to Boural Wharf,			] ]]					1	· }	
Head of Navigation, Karuah River	,, ,		1 li	1882	,,	· · · · · · · · · · · · · · · · · · ·	148 0 0	148 0 0	i	
troud via Gloucester to Tinonee	,,		[ ]	1875	,,		19,133 19 1	3,014 13 8	l	
opeland to Rawdon Vale										

Rawdon Vale to Gloucester	1,279 4	1 7 31 1 7 270 0 0 0 462 2 0 0 200 0 0 0 200 0 0 0 201 196 17 6 201 17 7 7 7 7 7 7 7 7 7 7 7 7 7 7 7 7 7
Bulladelah to Raymond Terrace and Stroud Road	31 1 2,024 10 1,878 16 200 0 822 0 479 19	1 7 31 1 7 270 0 0 0 462 2 0 0 200 0 0 0 200 0 0 0 201 196 17 6 201 17 7 7 7 7 7 7 7 7 7 7 7 7 7 7 7 7 7
Bulladelah to Raymond Terrace and Stroud Road	2,024 10 1,878 16 200 0 822 0 479 19 6,204 14 284 12 1,146 15 605 0 2,086 1 350 0 1,279 4 32 0 523 2 776 10	270 0 0 462 2 0 200 0 0 196 17 6 9 7 479 19 7 4 0 2,107 10 1 22 1 284 12 1 153 15 0 233 4 6 1 7 306 13 6 0 0 32 0 0 143 2 0 0 165 0 0 0 7
Bulladelah to Raymond Terrace and Stroud Road	1,878 16 200 0 822 0 479 19 6,204 14	270 0 0 0 462 2 0 0 0 0 0 0 0 0 0 0 0 0 0 0 0 0 0 0
Bulladelah to Fosterton	1,878 16 200 0 822 0 479 19 6,204 14	6     6     6     462     2     0       2     0     0     0     0     0       3     2     196     17     6       4     7     479     19     7       4     0     2,107     10     1       2     1     284     12     1       153     15     0     233     4     6       0     0     350     0     0       4     4     26     0     6       3     0     0     143     2     0       143     2     0     143     2     0       0     7     105     0     0
Dungog and Stroud Road to Dungog and Monkerai Road   1882   1876   1882   1876   1882   1876   1882   1876   1882   1876   1882   1876   1882   1876   1882   1876   1882   1876   1882   1876   1882   1876   1882   1876   1882   1876   1882   1876   1882   1876   1882   1876   1882   1876   1882   1876   1887   188		200 0 0 196 17 6 479 19 7 4 0 2,107 10 1 2 1 284 12 1 153 15 0 0 233 4 6 306 13 6 350 0 0 4 4 4 4 4 4 6 0 6 32 0 0 143 2 0 0 143 2 0 0 105 0 0
Dungog and Monkerai Road to Stroud       """       1876       """       1882       """       """       1882       """ </th <th></th> <th>196 17 6 479 19 7 4 0 2,107 10 1 1 1 1 1 1 1 1 1 1 1 1 1 1 1 1 1</th>		196 17 6 479 19 7 4 0 2,107 10 1 1 1 1 1 1 1 1 1 1 1 1 1 1 1 1 1
Paterson to Dungog (Wallarobba Road)		7 479 19 7 4 0 2,107 10 1 2 1 284 12 1 5 0 9 233 4 6 1 7 306 13 6 1 7 350 0 0 4 4 426 0 6 32 0 0 143 2 0 1 7 0 0
Paterson, via Dungog and Monkerai Road, to Stroud and Gloucester Road, at Langworthy's  Dungog to Thalaba and Clarence Town, at Saltwater Creek  Dungog to Chichester River  Dungog and Gloucester Road to Fosterton  Dungog and Chichester River Road to Underbank  Little River Diggings Road, Dungog  Upper Myall to Bulladelah  Upper Myall to Larry's Flat  Hickey's Crossing to Mort's, Myall River  Bandon Grove to Little River  Wollombi and Warkworth Road to Colo River  Peat's Ferry Road to Bay near Five Islands  1876  1882  1882  1882  1882  1879  1879  1879  1879  1879		2,107 10 1 2 1 284 12 1 5 0 153 15 0 2 33 4 6 3 36 13 6 3 350 0 0 4 4 426 0 6 3 2 0 0 143 2 0 105 0 0
and Gloucester Road, at Langworthy's	284 12 1,146 15 605 0 2,086 1 350 0 1,279 4 32 0 523 2 776 10 2,210 3	284 12 1 153 15 0 0 9 233 4 6 1 7 306 13 6 0 0 350 0 0 4 4 4 426 0 6 32 0 143 2 0 5 7 105 0 0
Dungog to Thalaba and Clarence Town, at Saltwater Greek       """   1882 """   """   1876 """   ""	284 12 1,146 15 605 0 2,086 1 350 0 1,279 4 32 0 523 2 776 10 2,210 3	284 12 1 153 15 0 0 9 233 4 6 1 7 306 13 6 0 0 350 0 0 4 4 4 426 0 6 32 0 143 2 0 5 7 105 0 0
Creek       """       1882       """       1876       """       1876       """       """       1877       """       """       1877       """		153 15 0 233 4 6 1 7 306 13 6 300 350 0 0 4 4 426 0 6 2 0 32 0 0 2 0 143 2 0 105 0 0
Dungog to Chichester River       """       1876       """       1877       """       1877       """		153 15 0 233 4 6 1 7 306 13 6 300 350 0 0 4 4 426 0 6 2 0 32 0 0 2 0 143 2 0 105 0 0
Dungog and Gloucester Road to Fosterton  Dungog and Chichester River Road to Underbank  Little River Diggings Road, Dungog  Upper Myall to Bulladelsh  Upper Myall to Larry's Flat  Hickey's Crossing to Mort's, Myall River  Bandon Grove to Little River  Wollombi and Warkworth Road to Colo River  Peat's Ferry Road to Bay near Five Islands  "1877 ",  1879 ",  1879 ",  1879 ",  1879 ",  1879 ",  1882 ",  1879 ",  1879 ",  1879 ",		233 4 6 306 13 6 306 13 6 350 0 0 4 4 426 0 6 32 0 0 2 0 143 2 0 5 7 105 0 0
Dungog and Chichester Road to Fosterton	2,086 1 350 0 1,279 4	1 7 306 13 6 2 0 350 0 0 4 4 426 0 6 32 0 32 0 0 2 0 143 2 0 5 7 105 0 0
Dungog and Chichester River Road to Underbank		350 0 0 4 4 426 0 6 5 0 32 0 0 2 0 143 2 0 5 7 105 0 0
Little River Diggings Road, Dungog , ,		4 4 426 0 6 32 0 0 2 0 143 2 0 5 7 105 0 0
Upper Myall to Bulladelah		4 4 426 0 6 32 0 0 143 2 0 105 0 0
Upper Myall to Larry's Flat  Hickey's Crossing to Mort's, Myall River  Bandon Grove to Little River  Wollombi and Warkworth Road to Colo River  Peat's Ferry Road to Bay near Five Islands  """  """"  """"  """"  """"  """"  """"	32 0 523 2 	32 0 0 143 2 0 0 7 105 0 0
Hickey's Crossing to Mort's, Myall River		2 0 143 2 0 0 7 105 0 0
Bandon Grove to Little River , ,   1877 ,   1879 ,   1882 ,   1882 ,		7 105 0 0
Wollombi and Warkworth Road to Colo River ,		
Peat's Ferry Road to Bay near Five Islands ,, ,, ,	75	
7870		
Wischman & Forty to the Extraction		) 0,
77	240 0	
		, , ,
	2,002 14	
St. Albans, up M. Donald River, to Melon Creek ,	297 13	
	665 6	0 0 406 5 0
Wollombi to Yango ,,    Consoli-    1879 ,,	250 16	5 0 142 3 0
	3,199 19	
	415 6	/
7970	282 6	
Chara Part - Dala Dala A Mangala		
Wulbrian to Willfuld min Fillalian		
Mr.   NT - 1 T -	768 15	
1 TV C1 to 1/2 C1."		
D. 1. 4. T. 3f	, ,,,,	
	50 0	
	511 17	
Date Guil 1 of the Control of the Co	180 0	_
	195 17	
	1,097 2	
	559 15	5 0   184 16 0
	678	
1 · · · · · · · · · · · · · · · ·	240 8	
Wasan Charle to Classical	2,540 16	
The W. H. C. and J. and J. C. and J. C. and J. C. and J. C. and J. C. and J. C. and J. and J. C.  J. C. and J. C. and J. and J. C. and J. C. and J. C. and J. and J. C. and J. and	129	
Contract the Contract of the C	1,007 19	
Commence & W. Manuali	1 6	
	2,324 7	
	1,305 12	
minimi to wandana, and again was war and address of the control of	54 15	
	397 6	
Newcastle to Lake Macquarie Heads ,,	2,027 18	3 4   1,068 19 8
Newcastle, Roads in vicinity of ,	2,500 0	
	2,738 15	
7000 Hannel to Compton	432 14	, -   -33
1 TOTAL OF 1 TO 1 ON		
A diameter to Object them.		8 416 12 2
Main North Road at Burial Ground to Telerah Crossing. , , , 1881 ,	54 8	3 21 10 9

Work, and where situated.	Whether Constructing or under Repair.	Estimated Expense.	Fund from which the Expense is defrayed.	When Com- menced.	Whether Finished or Unfinished.	If Finished, actual amount of Expenditure.	If Unfinished, amount of Expenditure to 31 December, 1882.	Amount expended in 1882.	Amount expended for Furniture in 1882.	Remarks.
ROADS AND BRIDGES—continued.	•						£ s. d.	£ s. d.		
Waratah to Maitland	Maintenance, repair &		h c	1882	Unfinished		280 8 6	280 8 6	1 1	
East Maitland via Oakvale to Broken Back Gan	construction.	************	li i	1877	1,	*************************	5,043 13 9	1,569 10 4	1	
East Maitland to Mount Vincent	,,	*******	] [ ]	1879	,,	*************	5,992 15 3	2,025 11 8	1	
Maitland to Cemetery Road	,,			1882	,,	***************************************	70 7 11	70 7 11		•
Luskintyre Bridge to Lochinvar Station	,,	**********	[] · [	1879	,,		288 11 7	104 16 7	1 }	•
Clarence Town via Glen William to Clarence Town &					ï.		,	/	1 [	
Dungog	,,	• • • • • • • • • • • • • • • • • • • •	IJ	1877	,,	*******	533 7 4	117 7 4	1 1	
Clarence Town to Dungog	,,	•	j	,,	,,		7,564 0 3	- 1,208 4 10	}	
Clarence Town to Half-way House	,,	•••••		! <b>,</b> ,	,,	***************************************	560 12 4	176 16 4	ŧ l	
Dunmore and Paterson Road to Dunmore and Clarence	•				1					
Town	"	•••••	li. l	1881	,,	***************************************	203 0 8	47 0 8	1 1	
	,,	•••••		1877	,,	***************************************	2,705 6 5	429 14 2	'	
Paterson & Gresford Rd. to Clarence Town & Dungog	,,		l j	1880	,,		519 18 3 3,229 6 6	272 3 6	[	
Parmand Maures to Starter To 3	<b>,,</b>	******		1877	,,		3,229 6 6	915 r o		
Raymond Terrace to Stockton End	,, ···· ···	••••••		1882	,,		386 3 4	386 3 4	[	
Raymond Terrace to Strond	,,	•••••		1878	,,	3	10,263 16 0	1,604 1 8		
Raymond Terrace and Maitland Road to Raymond	1 35	************		,, ···	,,	•••••••	1,829 15 7	349 11 0	] [	
/D				1880	1			_	1	
Pokolbin to Allandale Station	,,	•••••	i i .	1881	"	• • • • • • • • • • • • • • • • • • • •	180 7 10	бо 12 10	] [	
Deep Creek to Allandale Railway Station	<b>"</b>				,,	••••••	147 3 3	39 3 3	1	
Main North Road, Harper's Hill to Allandale Station	. ,,	· •••••••	i	1878	,,	• • • • • • • • • • • • • • • • • • • •	410 15 6	70 7 6	1	
Minmi to Woodford	<b>"</b> ··· ···	· • • • • • • • • • • • • • • • • • • •		1879 1878	,,	*************	140 16 0	46 18 7		*
Muswellbrook and Denman Road to Jerry's Plains	,,	*		1882	,,	,	739 17 11	226 16 10		
Musewallhanals to Tanua's Dlains	"	••••••			,,	******	110 0 0	110 0 0	i. , i	·
Muswellbrook to Denman	,,	•••••	Consoli-	,, 1876	,, '	*************	50 0 0	50 0 0		
Muswellbrook to Mudgee	"	•••••	}_dated {	1881	,,		2,254 15 10	392 4 5		
Main North Road, Sandy Creek, un Limestone Creek	" " "		Revenue.	1882	,,		3,437 1 9	3,146 15 0		
Brushy Hill to Hunter River	,,		•	,,			253 10 6	253 10 6	1 : 1	•
Main North Road, Murrumiaba Brook to Singleton and	" …			"	" …		105 0 0	105 0 0		,
Jerry's Plains	" • ··· ···	•••••	! !	,,	,,		240 0 0	240 0 0	.	
Comptons							700 70 7	·0 -	]	
Mount Mooly to Scone	,,			,,	" …	***************************************	102 18 7	102 18 7		•
Aberdeen to Rouchel Brook	**	••••••		,,	,,	•••••	30 0 0	30 0 0	, 1	
Scone to Denison Diggings at Moonan	,,	••••••	į (1	1879	,,		59 0 0 1,360 0 0	59 0 0 411 17 3		,
Scone and Merriwa Road to Middle Creek	», ··· ···	•••••	] . []	1878	"		, , ,			,
cone to Merriwa	,,			1877	,,		350 0 0 2,666 4 3	70 0 0 370 15 0		
Singleton to Archinells Dry Creek	,,	***********	] ]]	1879	,,		980 4 9	380 9 9	<u>,</u>	
donangoola to Bowman's Creek'	',,		j []	1882	,,	**************	39 0 0	39 0 0		
Doyle's Creek to Jerry's Plains	,,		- 11	1879	,,		381 10 0	61 10 0	}	
Breeza to Merriwa	,,			1882	,,		200 1 10	200 1 10		
Singleton to Coonabarabran	"		1 !!	1872	,,		46,406 5 5	2,302 10 6	į į	,
Denison Court-house, Approach	,,	*************	1 !!	1882	. ,,		75 0 0	75 0 0		
Meregoen via Caigan to Coonabarabran	33		i il	1880	,,	***************************************	2,244 18 7	938 6 6		· ·
Main North Road, Nundle to Swamp Creek	,,	••••		1875	,,		2,747 3 11			
Coolah to Nesbys Junction	,,		1 11	1879	,,		1,388 1 8	339 <sup>2</sup> 3 300 <b>1</b> 8	l l	
Quirindi up Jacob and Joseph's Creeks	" ··· ···		1 il	,,,,,,,,,,,,,,,,,,,,,,,,,,,,,,,,,,,,,,,	,,		99 9 0	22 2 0	1	
Coonabarabran to Wingidgeon	2)		1 1	1882	,,		420 10 0	420 IO O	į	
oonabarabran to Ulimambri	,,		] []	1881	,,		159 17 8	97 6 8	İ	
oonabarabran to Gunnedah	,, ,,,		ļ [[	1879	,,		1,649 2 9	45 4 3	.  .	•
						1	6,795 8 8	., .,		

Gunnedah to Coolah	, ,,	•••	1	רו	() 1882	] ,,]		572 12 9 1	572 12 9	1	<b> </b>
Black Swamp to Tambar Springs	,,			l į	1881	,, :		421 11 7	227 IQ I	f l	
Mallaby to Coolah	,,	:: <b>.</b> :		[ ]	1882	,,		15 0 0	15 0 0	į . <i>1</i>	1
Main North Road, Wallabadah up Quirindi Creek	, ,		1		1878	,,	•••••	904 4 6	247 16 6		
Blandford to Isis River	,,	***		l i	1882	,,	***************	249 19 0	249 19 0	( !	
Gloucester to Copeland	, ,,	:	. ]		188o	۰۰۰ رو		570 I O	216 16 0	( /	1
Gloucester to Nowendoc	,,	:		11	1879	,,	*************	3,834 17 11	548 4 0	, !	
Nowendoc to Walcha	. ,,			l i	i   "´	,,		929 19 0	460 o 9	}	1
Dungowan Creek to Cadell's, north bank of River	,,	••• :			1878	,,	****************	404 19 0	47 16 6		
Dungowan Creek, via Cadell's to Ogumbil Creek	,,	;	.		i k ",	,,	*** * * * * * * * * * * * * * * * * * *	703 10 0	160 0 0	, ,	t ·
Currabubula to Tamworth	,,			li	1864	, ,,		5,690 15 1	362 7 8	j )	
Nundle towards Scone	,,				1882	,,		33 6 6	33 6 6	1 1	i
Tamworth to Bowling Alley Point and Nundle	,,			11	1878	,,	<b></b>	10,040 1 10	932 17 7	1 1	i
Tamworth via Moree Creek to Attunga	,,,		1	l i	,,	,,		300 0 0	72 0 0	(	ł
Tamworth to The Forest	,,		1 "	11 '	188o	٠٠٠ وو		105 0 0	35 0 0		i
Tamworth to Gunnedah	,,	:			1874	,,	• • • • • • • • • • • • • • • • • • • •	17,583 6 7	1,421 4 4	1 1	
Tamworth to Manilla	2)			li	1,864	,,	**************	14,055 19 2	1,927 17 7	i 1	1
Nemingha Flat to Tamworth	,,		i	11	1882	,,	******	9 2 0	9 2 0	í I	
Military Road, St. Leonards	,,			1	<b>  ,</b> ,	,,	•••••	241 4 4	241 4 4	į į	
St. Leonards to Manly	,,		1	11	1872	,,	*****************	1,722 16 1		į l	i
Rocky Point Road to George's River	,,		1		1879	,,		2,136 10 1	538 10 3 698 7 8	1	
Cook's River Dam to Rocky Point Road	,,	•••	1	Hi	1878	,,		1,836 18 1	86 11 0	j 1	
Half-way House to Rocky Point	,,				1882	,,	**************	136 17 6	136 17 6	i t	
Main West Road, Burwood to Main South Road	,,		1	Hi	1878	,,	******	679 14 5	,189 11 <i>7</i>	i i	
Bringelly Cross Roads to Main South Road at Cobbitty					·1881	,,		98 5 6	91 4 0		
Luddenham to South Creek	, ,			11	1882	4 25		79 10 0	79 10 0	i t	
Campbelltown to Narellan	,,	٤.,		11 .	1878	,,	***************************************	1,364 0 6	427 . 5 10	i	
Picton via Vanderville to Burragorang Mountain	,,			11	1874	,,		4,173 8 2	1,107 5 8	i l	
Burragorang Mountain to Cox's River	,,	i		1	1881	,,		143 9 10	140 9 10	, }	,
Foot of Burragorang Mountain up Wollondilly River	,,			Consoli-	1882	,,		116 1 0	116 i o		
Throsby Park to Bomaderry Ferry	,,		1 '	} dated <	1873	,,	•••	13,861 17 2	247 18 9	. 1	
Broughton Creek to Kangaroo Valley	,,			Revenue.	1876	,,	******	2,860 5 3	139 14 0	, li	•
Broughton Creek to Broger's Creek	,,				1882	,,		499 15 9	499 15 9	. "	
Main South Coast Road	,,,				1879	,,		14,252 7 7	4,640 17 7	j.	
Bowral to Lower Mittagong	,,	,		11 .	1882	j,		200 0 0	200 0 0		
Bowral to Robertson Park	,,	•••			1874	,,,		5,703 16 9	1,098 5 2		
Warragee to Gerald's Yards, on Warni Warni Road	,,		1		1882	,,	***********	32 0 0	32 0 0	ŀ	
Nowra to Yalwal	,,				1881	,,		479 8 1	466 6 o	Ė	
Budgong Gap to Main Road	,,			li. ∣	1882	,,		30 10 0	39 10 0		•
Nowra and Tomewong to Ulladulla	,,			11	ا رو ا	,,		895 9 6	895 9 6		•
Nowra and Narriga Road to Braidwood	3,	***		-	,,	,,		77 1 9	77 1 9		
Nowra to Saltwater Creek	,,	•••		11	1879	· ,,		425 4 0	198 18 o		٠.
North-street, Nowra	,,		1	11 .	1882	,,	**************	63 16 0	63 16 o	Ì	•
Burrawang to Robertson	,,		i	11	,,	<b>"</b> , …	***************************************	100 0 0	100 0 0	ļ	
Alcorn's Hill to Macquarie Pass	,,		l .	11	1880	,,		184 5 0	72 6 0	İ	F
Jordan's Crossing to Old Goulburn Road	"			11	1881	,,		85 0 0	58 o o	, [	
Old South Road, Cross Roads to Little Forest	. ,				1875	,,		4,778 13 6	1,255 18 2		•
Bulli and Westmacott's Pass to Coal Cliff	,,	•••		11	1878	۰ رو		484 15 11	181 13 2		
Bulli Pass to Cataract River	,,				1,880	,,	******	101 5 0	46 o o	1	
Bulli and Clifton to Blue-gum Forest	>>			li i	1882	,,		2,173 14 4	2,173 14 4	1	
Coal Cliff, &c., to Blue-gum Forest					1879	,,,	**************	2,790 11 4	195 3 6	i	
Stony Pinch, Bong Bong, Woodhill Road	, ,,			}	1882	,,		100 0 0	100 0 0	1	
Mittagong and Illawarra Road via Macquarie Pass to	1								i	, 1	
Central Illawarra	, .	•••			1875	,,	••••	722 3 0	77 16 o	}	
E mail . The same is a second and a second a	1			11	1871	,,		1,797 0 0	194 0 0	Ì	
Fitzroy Iron Mines to Bowral	. ,,		1	Ti bili i	1882			154 0 0	154 0 0		
Fitzroy Iron Mines to Bowral Old South Road at Bowral	"						- · · · · · · · · · · · · · · · · · · ·				
Old South Road at Bowral Old South Road, Mittagong to M. S. Road, Fitzroy Inn	,,				1879			195 0 0	30 0 0		
Old South Road at Bowral Old South Road, Mittagong to M. S. Road, Fitzroy Inn	33 31.					,,			30 0 0		•
Old South Road at Bowral Old South Road, Mittagong to M. S. Road, Fitzroy Inn	,,				1879 1876	,,		195 0 0			•
Old South Road at Bowral Old South Road, Mittagong to M. S. Road, Fitzroy Inn Bomaderry Ferry to Uliadulla	33 33. 23		• • • • • • • • • • • • • • • • • • • •		1879	;; ···		195 0 0 4,820 16 6	0 17 6		
Old South Road at Bowral Old South Road, Mittagong to M. S. Road, Fitzroy Inn Bomaderry Ferry to Uliadulla Berrima to Railway Station, Moss Vale	22 23. 23	•••			1879 1876	;; ···		195 0 0 4,820 16 6 1,050 0 0	0 17 6		

No.	124	(continued)	-RETURN	of	Public	Works-	-continued.
-----	-----	-------------	---------	----	--------	--------	-------------

Work, and where situated.	Whether Constructing or under Repair.	Estimated Expense.	Fund from which the Expense is defrayed.	When Com- menced.	Whether Finished or Unfinished.	If Finished, actual amount of Expenditure.	If Unfinished, amount of Expenditure to 31 December, 1882.	Amount expended in 1882.	Amount expended for Furniture in 1882.	Remarks.
ROADS AND BRIDGES—continued. Woodbill, Broger's Creek, to Kangaroo Valley Kangaloon and Bowral Road to West Boundary,	Maintenance, repair, & construction.		) . (	1882	Unfinished		£ s. d.	£ s. d. 149 16 3		
Central Illawarra Illawarra Road to Bond's Road	,, ,,	••••••		1877 1878	,,		1,030 II I 315 17 O	170 5 10 80 7 6		
Jordon's Crossing to Sutton Forest Sutton Forest to Main South Road, near Cowley's	,, ,,			1878	33 ····		490 0 0 225 0 0	105 0 0 75 0 0 7 16 0		
Sutton Forest to Bundanoon Kiama Road at Blenkinsop's to Barrangorang, Mittagong Moss Vale and Shoalhaven Road to Meryla Creek	,, ··· ···			1882 1877 1882	,,		7 16 0 1,316 14 6 80 0 0	7 16 0 287 3 5 80 0 0		<b>\</b>
Moss Vale to Jamberoo Jamberoo Mountain, Road at foot	,, ··· ··· ,, ··· ···			1878 1882	,, ···		7,645 13 0 9.13 4 2,646 17 8	1,961 4 3 9 13 4		
Moss Vale to Nowra	,, ,,			1880 1874	,, ···		2,646 17 8 86,282 13 11	1,646 17 8 5,932 0 6		
Goulburn and Wheeo Road at Hawthorn Tree to Wheeo and Crookwell Road Goulburn to Pomeroy	<b>,,</b> ,,,			1882 1880	,, ···		30 7 7 1,115 1 0	30 7 7 396 7 6	·	•
Goulburn to Upper Tarlo and Roslyn Goulburn & Tuena Rd., near Kingsdale, to Limekilns	,,			1878 1880	,,		2,258 0 11 136 19 3	823 4 6 50 19 3		
Currawang towards Goulburn Goulburn to Wheeo Goulburn & Tuena Road & Sherwood to Abercrombie	,, ,,			1874 ,, 1880	,, ,,		5,827 3 3 17,692 16 0 490 1 5	214 9 2 1,925 10 1 211 9 4		
Goulburn to Bungonia	,, ,,			1874 1876	,, ···		3,160 2 2 3,782 19 4	257 15 6 1,389 5 8		
Goulburn to Taralga and Curraweela Goulburn and Crookwell to Binda Kippelaw and Baw Baw Crossings	99 ··· ··· 99 ··· ···		Consoli-	,, ,, 1882	,,		9,609 18 6 13,995 14 4 150 0 0	1,766 2 4 2,243 15 7 150 0 0		
Main South Road, Towrang to road from Cross Roads to Taralga, Paddy's Road			Revenue.	1881	,,		244 6 10	190 18 10		
Collector to Goulburn	,, , ,,			1874 1882 1881			2,727 I3 3 58I 5 9 360 0 0	290 18 0 581 5 9 187 5 2		
Collector to Bangalore and Currawang Cotta Walla School, &c., to Mt. Wayo and Peelwood	· "	***************************************		1880	,,		600 o .o	143 4 3		
Road				1881 1882 1874	,, ,,		192 I 3 66 IO 0 2,586 3 6	87 I 3 66 IO O 375 O O		
Golspie to Taralga and Rockwell Taralga and Bannalby to Swallowtail	,, ,,		-	1881	,,,		102 14 0 26 0 0	74 14 0 26 0 0		
Taralga to Richlands	» ··· ···			1878 1882 1876	1		1,025 0 0 510 18 11 3,289 11 0	117 8 3 510 18 11 850 9 3		
Marulan to Greenwich Park Greenwich Park to Towrang	» ··· ··· ···			1879 1882	,,,		1,130 6 5	262 8 8 103 0 4		·
Laggan to Leighwood	,, ,,	••••••		1880 1875 1879			252 0 0 1,199 4 5 1,253 16 1	89 15 6 192 12 0 540 0 0		
Taralga to Leighwood	,, ,,			1882	, ,,	•••••••	70 12 0 1,709 11 6	70 12 0 201 19 10		·
Wheeo to Gunning	39 , 1 39			1880 1879	. "		99 18 0 2,716 2 2 9,574 4 4	35 0 0 385 17 3 1,115 2 9		
Begga to Abercrombie	55	**********	IJ (	1879	,,	٠.	342 9 0	27 11 6		

Collector to Gunning	١				1 1878	,,1		1,570 13 4 1	426 16 8 1	,	
Main South Road, Sharpening Stone Creek to Burrowa	"	•••		1	1872	"	*************	4,908 0 9	503 6 o	1	
				1 1	10/2	" …	***************************************	4,900 0 9	303 0 0	· .	
Sharpening Stone Creek and Burrowa Road near	1		1.	!			ļ.	1 ,			
Walls to Bowning	33			1	1879	,,		169 7 0	39 7 0	1	
Binalong to Burrowa	,,			1 1	1877	,,		3,778 13 6	1,078 19 10		
Queanbeyan to Cohen	1			}	1882	,,		80 0 0	80 0 0	Į.	
A 1 1 1 1 1 1 1 1 1 1 1 1 1 1 1 1 1 1 1	,,	I	1 11 1	1	1881	1		285 0 0	255 0 0	ĺ	
Queanbeyan to Uryarra Ford	, "	•••		1 1		" …				į į	
Queanbeyan to Gunning	"	•••			1874	,,		12,903 5 0		l l	
Queanbeyan to Murrumbateman	,,				1878	,,		2,817 14 8	1,013 3 8		
Main South Road, Yass to Fairfield	٠,,				1875	,,		2,765 18 5	353 18 4		
Yass to Manton's Creek	,,			l i	1880	,,	*******	297 10 5	137 10 5		
Yass to Woolgarlo	1				1875	1		1,344 16 9	242 12 0	•	
Yass and Queanbeyan Road at Canberra to junction	,,,		•••••	i 1	1 - 1 / 3	" …		1 -,577		į.	
		j			1881		ļ.	87 11 6	6	1 ,	
Molonglo and Murrumbidgee Road		•••		1		,,	*** ************		17 11 6		
Yass and Woolgarlo Road to Bloomfield	, ,,	•••		! !	1879	,,	· · · · • • · · · • • • • · · · · • •	699 14 0	165 0 0	'	
Bloomfield, &c., to Boambolo Ford	. ,,			_	1881	,,	******	135 0 0	65 0 0		
Waroo to Boambolo Ford	, ,,			1 1	ر ا	,,		69 15 4	19 15 4		
Fish River, at Roche's, to junction to Pudman Road	,,				1878	,,		1,040 15 4	291 14 1	•	
Dalton to Jerrawa Platform	l			j ł	1880			237 16 4	158 18 10	i i	
Comin's Crossing to Cordeadighee River	"	1	12	1 1	1881			150 0 0	90 15 6		
Diametal Cassing to Cordendine Asiver	,,				1001	,,	•••••	130 0 0	90 13 0	1	
Bloomfield Crossing, Murrumbidgee to Cordeadighee	1	i	İ	ļ i		!		1		}	
Valley	,,	•••		!	,,	,,		247 8 6	97 8 6	i	
Main South Road, Bookham to Cordeadighee Junction	٠,,	]			رو	,,		300 0 0	283 0 0		
Main South Road, Mahlcoolma to Cordeadighee Junction	ų "			1 .	1882	,,		150 0 0	150 0 0		
Yass to Queanbeyan Road to Majura	, ,,			i i	,,	,,		124 13 6	124 13 6		
Bungendore and Molonglo to Queanbeyan and Bun-	.  ~			l i	"	"			. •		
	1			i I	1879	<b>,</b> ,		938 11 1	330 5 4		
	1		į.		1879	· · ·					
Doughboy Hill to Yass	, ,,	•••		1	1874	" …	***************************************	1 7.9 7 6 1		1	
Main South Road, Yass to Bungendore	. ,,	•••		'	1882	,,	•••••	615 3 8			
Bungendore to Doughboy Hill	., ,,	•••		1 1	,,	,,		193 6 4	193 6 4	1 1	
Bungendore and Molonglo Road to Black Range	. ,,	'		Consoli-	1881	,,		186 18 4	92 18 4	ì	
Bowning to Binalong	.  .,		• • • • • • • • • • • • • • • • • • • •	} dated {	1878	,,		1,288 13 8	329 16 0	ľ	
Gunning and Burrowa Road, near Delaney's, to Yass	] "			Revenue.	1 ' 1	"	•	, , ,	, ,		
l	1			200,02200	1880	!		522 8 7	187 15 2	i	
Railway Station	., ,,		•••	!		" …			871 8 6	.	
Gunning to Burrowa	. ,,	•••	•••••	1 . [	1864	,,	***************************************	8,054 14 8	871 8 0		
Dalton to Narrawa	• ,,	•••	•••••	1 1	1882	3,		459 18 0	459 18 0		
Frogmore to junction of Wheeo and Burrowa Road	. ,,		• • • • • • • • • • • • • • • • • • • •		٠٠٠ , ,	,,	*******	105 0 0	105 0 0		
Burrowa to Young	.  · "			1	1876	,,		5,954 9 I	743 8 10		
Young and Bland Road towards Wombat	. ,,			1	1882	,,		27 13 10	27 13 10	•	
Young to Bland	. ,,			l i	1878	,,		2,941 17 7	732 10 3		
Murrumburrah to Binalong		1		i l	1881		***************************************	154 0 0	102 0 0		
	1		1	1 1	1880				12 16 1	- 1	
Murrumburrah to Burrowa	. "			1	1000	,,	***************************************	321 5 7			
Murrumburrah via Young and Grenfell to Forbes	. ,,	•••	•••••	! !	1873	,,,		20,163 17 3	3,015 0 10	1	
Murrumburrah to Young and Harden	. ,,	•••	• • • • • • • • • • • • • • • • • • • •	1 1	1880	, ,,	••••••	194 0 5	40 0 0		
Grenfell to Goolagong	., ,,				1882	,,	•••••	300 0 0	300 0 0		
Grenfell to Morangarell	, ,,				· "	,,		140 0 0	140 0 0	j	
Grenfell to Marengo				i i	",	,,		40 0 0	40 0 0		
Young and Cowra Road to Jerrybang	1 "			l i	1879			431 16 8	105 3 1	1 .	
Variable Mannifer	1 "	1		1	1880			251 6 5	113 15 3	·:	
Young to Moppity	1	•••		1	1882	,,		1 0 0 1			
Young Streets	. ,,	*** . ***		1		,,		140 0 0	140 0 0	1	
Wallambeen to Murrumburrah	. ,,	•••	••••••••••	1 .	1872	,,		1,825 12 2	86 14 4	· ·	
Murrumburrah to Currawang	. ,,				1882	,,		177 17 5	. 177 17 5		
Tarago to Braidwood	1 '		••••	1	1866	,,	*************	22,481 4 2	2,342 12 9	l·	
Elrington to Araluen	I			l i	1870	,,	***************	1,424 10 10		1	
1_ 9	1	i			1881			100 0 0	159 7 6 88 0 0		
	1 "	•••		;	1871	,,	,	l I		1	
Monga to Major's Creek, Elrington	1 "	•••				,, ···	••••••	4,105 1 5	295 7 7	]	
Major's Creek to Fairfield	., ,,	••• •••		1	1880	,,		909 17 f	330 0 0		4
Jinglemoney and Sandholes to Braidwood	. ,,	•••			1881	,,	******	130 7 1	55 7 I		
Braidwood to Elrington	,,				1872	,,		1,814 16 1	262 2 6	. 1	
Braidwood and Tarago Road and Lambert to Lower Bor	اء			1	1881	,		93 15 6	18 15 6	- 1	
	وو إن	••• •••	**********	,	( 1001	22		1 93 -3 0 1	-0 -0 -1		
	ဗု "	•••			d 1001	" "	***************************************	93 - 3	20 23 0	l	

STATISTICS

	1. (1.)	65.0		. ,				, <b>K</b>
Candelo to Kameruka	٠,,٠		h	1877 ,,		310 4 10	49.19.0	} .
			11	1 00'		155 16 6	155 16 6	1.
	,,, .4. *			1 0 1		2,360 12 0	471 17 6	1.
Brown Mountain and Kameruka to Finger-post	,,	i		1 00.		204 15 10	204 15 10	
Cooma Road	,,		·······	1 -0 1		5,592 17 7	914 15 5	
Cooma to Braidwood	. ,,		•••••		I	100 0 0	100 0 0	
Cooma to Buckley's Crossing and Fielden's	), ·/·	I	·······	1 00.		438 2 0	19 5 0	
Cooma to Bobundarrah	,,	1		1 00	1 1	1,199 19 1	599 19 4	
Cooma to Jindabyne	,,,			1 -064		17,418 3 4	2,215 17 1	
Cooma to Bombala	,,	•••  •••				287 0 0	120 0 0	
Cooma and Jindabyne Road to Middling Bank	,,						269 1 6	
Cooma and Jindabyne Road to Buckley's Crossing	,,	••••	······	1878 "				
Cooma and Jindabyne Road to Kiandra	,,			1879 ,,		2,193 10 5 881 19 9	333 10 9	-
Cooma to Countaguinea	,,			,, ,,			_	
Tumut to Brungle	,,			1870 ,,		1,717. 12. 5	V 1	
Tumut to Adelong	,,			1868 ,,		6,897 3, 2	3 / -	•
Main South Road to Middle Adelong	,,			1864 ,,		11,220 17 0	1,302 7 3	
Adelong to Griffiths, Hillas Creek Road	,,			1874 ,,		1,639 1 0	31 1 0	
Gundagai to head of Jones Creek	,,			1878 ,,	•••	74 <sup>1</sup> 7 3	205 6 3	
Gundagai to Wagga Wagga	,,			1864 ,,		11,867 14 0	1,532 16 4	Ì
Gundagai to Tumut	,,		,	,, ,,		12,831 0 10	1,032 10 8	
Coolac-to Cootamuudra	,,			1875 ,,		3,102 10 2	356 16 10	
Walleragang to Tumbarumba	,,	l l		1878  ,,		5,403 4 4	1,148 5 0	
Middle Adelong to Tumbarumba	,,,			1875 ,,		3,681 4 3	285 9 0	
Upper Tumbarumba to Tumbarumba	,,,,,,,,,,,,,,,,,,,,,,,,,,,,,,,,,,,,,,,	I		1874 ,,.		967 0 4	112 11 3	İ
Tumbarumba to Ournie	,, ,			1881 ,,		1,406 3 8	1,286 14 2	
Main South Road, Little Billabong to Tumbarumba	,,			1876 ,,		7,654 3 6	1,282 17 1	1
Tumut to Kiandra	,,,	- 1		1870 ,,		2,579 11 9	318 11 1	
Tumut to Gobergandra	,,,	- 1		1882 ,,		80 o o	80 0 0	
Tumut to Lacmalac	,,		i 1 - 1	1877 ,,		705 5 0	127 4 0	
Riley's Crossing to Reedy Flat	,,	i	·   Consoir	,, ,,		. 660 0 0	11 8 4	
Gundagai to Brungle Bridge	,,	1	asiea 5	,, ,,		2,958 14 0	308 18 0	
Bullenbong Creek to Rock Railway Station	1 . "	1	Revenue.	1880 ,,		1,583 18 10	183 18 10	
Wagga Wagga to Cowabee	,,	1		1881 ,,		441 8 4	226 10 6	
Wagga Wagga to Urana	. "			1877 ,,		6,822 3 11	1,188 2 11	'
Wagga Wagga to Lake Albert	,,	1		1878 ,,		231 3 0.	100 0 0	
Wagga Wagga to Murrumburrah and Grenfell Road at Wombat	,,	l l		1864,		13,769 6 0	738 3-5	1.
Wagga Wagga to Marrandera		<b>I</b>		0.00	ì	T		
Transparent William William William	),,			1000		10,730 8 9.		
T Tarentta to VV 9.009. VV 9.009.			11 1	1864 ,,		9,711 2 3	533 8 6 181 2 9	
Tarcutta to Wagga Wagga	1 "			1864 "	····	9,711 2 3		
Main South Road, Kiamba to Alfred Town	,,			1864 "		9,711 2 3 2,339 11 10 731 17 1	181 2 9 814 2 0 573 19 1	
Main South Road, Kiamba to Alfred Town Carabost to Kyamba	,, ,,			1864 ,, 1879 ,, 1881 ,,	·	9,711 2 3 2,339 11 10 731 17 1	181 2 9 814 2 0	
Main South Road, Kiamba to Alfred Town Carabost to Kyamba	), ···			1864 ,, 1879 ,, 1881 ,,		9,711 2 3 2,339 11 10	181 2 9 814 2 0 573 19 1	
Main South Road, Kiamba to Alfred Town Carabost to Kyamba Cootamundra to Temora Hoskins-street, Temora	2) ··· 2) ··· 2) ···			1864 ,, 1879 ,, 1881 ,, 1880 ,, 1882 ,,		9,711 2 3 2,339 11 10 731 17 1 4,455 9 11	181 2 9 814 2 0 573 19 1 1,955 8 3	
Main South Road, Kiamba to Alfred Town Carabost to Kyamba Cootamundra to Temora Hoskins-street, Temora Conargo to Narrandera and Cudal	3) ··· 2) ··· 3) ··· 3) ···			1864 " 1879 " 1881 " 1880 " 1882 " 1881 "		9,711 2 3 2,339 11 10 731 17 1 4,455 9 11 500 0 0	181 2 9 814 2 0 573 19 1 1,955 8 3 500 0 0 777 0 0 779 12 7	
Main South Road, Kiamba to Alfred Town Carabost to Kyamba Cootamundra to Temora Hoskins-street, Temora and Cudal Narrandera to Hay	,, ,, ,, ,,			1864 " 1879 " 1881 " 1880 " 1880 "		9,711 2 3 2,339 11 10 731 17 1 4.455 9 11 500 0 0 1,000 0 0	181 2 9 814 2 0 573 19 1 1,955 8 3 500 0 777 0 0 779 12 7 3,718 5 6	
Main South Road, Kiamba to Alfred Town Carabost to Kyamba Cootamundra to Temora Hoskins-street, Temora Conargo to Narrandera and Cudal Narrandera to Hay Bowna to Walleragang	,, ,, ,, ,,			1864 " 1879 " 1881 " 1880 " 1881 " 1880 " 18872 "		9,711 2 3 2,339 11 10 731 17 1 4,455 9 11 500 0 0 1,000 0 0 3,446 5 8	181 2 9 814 2 0 573 19 1 1,955 8 3 500 0 0 777 0 0 779 12 7 3,718 5 6	
Main South Road, Kiamba to Alfred Town Carabost to Kyamba Cootamundra to Temora Hoskins-street, Temora Conargo to Narrandera and Cudal Narrandera to Hay Bowna to Walleragang Culcairn to Germanton	,, ,, ,, ,, ,, ,,			1864 " 1879 " 1881 " 1882 " 1882 " 1880 " 1881 " 1881 "		9,711 2 3 2,339 11 10 731 17 1 4,455 9 11 500 0 0 1,000 0 0 3,446 5 8 14,231 2 9 1,694 19 7	181 2 9 814 2 0 573 19 1 1,955 8 3 500 0 777, 0 0 779 12 7 3,718 5 6	
Main South Road, Kiamba to Alfred Town Carabost to Kyamba Cootamundra to Temora Hoskins-street, Temora Conargo to Narrandera and Cudal Narrandera to Hay Bowna to Walleragang Culcairn to Germanton Corowa to Gomborgana	,, ,, ,, ,, ,, ,, ,,			1864 " 1879 " 1881 " 1882 " 1885 " 1881 " 1881 " 1881 " 1882 " 1882 "		9,711 2 3 2,339 11 10 731 17 1 4,455 9 11 500 0 0 1,000 0 0 3,446 5 8 14,231 2 9 1,694 19 7 99 15 0 40,000 5 8	181 2 9 814 2 0 573 19 1 1,955 8 3 500 0 0 777 0 0 779 12 7 3,718 5 6 932 7 8	
Main South Road, Kiamba to Alfred Town Carabost to Kyamba	,, ,, ,, ,, ,, ,, ,,			1864 " 1879 " 1881 " 1882 " 1881 " 1882 " 1881 " 1882 " 1882 " 1884 " 1884 "		9,711 2 3 2,339 11 10 731 17 1 4,455 9 11 500 0 0 1,000 0 0 3,446 5 8 14,231 2 9 1,694 19 7 99 15 0 40,000 5 8	181 2 9 814 2 0 573 19 1 1,955 8 3 500 0 0 777, 0 0 779 12 7 3,718 5 6 932 7 8 99, 15	
Main South Road, Kiamba to Alfred Town Carabost to Kyamba Cootamundra to Temora Hoskins-street, Temora Conargo to Narrandera and Cudal Narrandera to Hay Bowna to Walleragang Culcairn to Germanton Corowa to Gomborgana Albury to Deniliquin Albury to Urana	,, ,, ,, ,, ,, ,, ,, ,, ,, ,,			1864        1879        1881        1882        1881        1882        1881        1880        1872        1882        1884        1885        1887        1872		9,711 2 3 2,339 11 10 731 17 1 4,455 9 11 500 0 0 1,000 0 0 3,446 5 8 14,231 2 9 1,694 19 7 99 15 0 40,909 5 8 10,107 13 8	181 2 9 814 2 0 573 19 1 1,955 8 3 500 0 0 777 0 0 779 12 7 3,718 5 6 932 7 8 932 7 8 991 5 0 2,699 12 4 1,296 2 10	
Main South Road, Kiamba to Alfred Town Carabost to Kyamba Cootamundra to Temora Hoskins-street, Temora Conargo to Narrandera and Cudal Narrandera to Hay Bowna to Walleragang Culcairn to Germanton Corowa to Gomborgana Albury to Deniliquin Albury to Urana Albury and Corowa Road to Urana	,, ,, ,, ,, ,, ,, ,, ,,			1864        1879        1881        1882        1881        1882        1880        1881        1881        1882        1864        1872        1874		9,711 2 3 2,339 11 10 731 17 1 4,455 9 11 500 0 0 1,000 0 0 3,446 5 8 14,231 2 9 1,694 19 7 99 15 0 40,909 5 8 10,107 13 8 8,384 9 0	181 2 9 814 2 0 573 1 1 1,955 8 3 500 0 0 777 0 0 779 12 7 3,718 5 6 932 7 8 99 15 0 2,699 12 4	
Main South Road, Kiamba to Alfred Town Carabost to Kyamba	,,,,,,,,,,,,,,,,,,,,,,,,,,,,,,,,,,,,,,			1864        1879        1881        1882        1881        1882        1880        1872        1882        1864        1872        1874        1882        1872        1872        1872        1882        1872        1882        1882		9,711 2 3 2,339 11 10 731 17 1 4,455 9 11 500 0 0 1,000 0 0 3,446 5 8 14,231 2 9 1,694 19 7 99 15 0 40,909 5 8 10,107 13 8 8,384 9 0	181 2 9 814 2 0 573 19 1 1,955 8 3 500 0 0 777 0 0 779 12 7 3,718 5 6 932 7 8 99 15 0 2,699 12 4 1,296 2 10 1,538 5 2	
Main South Road, Kiamba to Alfred Town Carabost to Kyamba	, , , , , , , , , , , , , , , , , , ,			1864       "         1879       "         1881       "         1882       "         1881       "         1882       "         1880       "         1881       "         1882       "         1882       "         1864       "         1874       "         1884       "         1874       "         1884       "         1884       "         1884       "		9,711 2 3 2,339 11 10 731 17 1 4,455 9 11 500 0 0 1,000 0 0 3,446 5 8 14,231 2 9 1,694 19 7 99 15 0 40,909 5 8 10,107 13 8 8,384 9 0 117 0 0 37,376 16 6	181 2 9 814 2 0 573 19 1 1,955 8 3 500 0 0 777, 0 0 779 12 7 3,718 5 6 932 7 8 99 15 0 2,699 12 4 1,296 2 10 1,538 5 2 117 0 0 1,098 14 10	
Main South Road, Kiamba to Alfred Town Carabost to Kyamba Cootamundra to Temora Hoskins-street, Temora Conargo to Narrandera and Cudal Narrandera to Hay Bowna to Walleragang Culcairn to Germanton Corowa to Gomborgana Albury to Deniliquin Albury to Urana Albury and Corowa Road to Urana Urana Road at Bullenbong to Gillenbah Road at Mimosa Albury to Wagga Wagga Gerogery Railway Station to Howlong	,,,,,,,,,,,,,,,,,,,,,,,,,,,,,,,,,,,,,,			1864        1879        1881        1882        1881        1882        1880        1872        1882        1864        1872        1874        1882        1872        1872        1872        1882        1872        1882        1882		9,711 2 3 2,339 11 10 731 17 1 4,455 9 11 500 0 0 1,000 0 0 3,446 5 8 14,231 2 9 1,694 19 7 99 15 0 40,909 5 8 10,107 13 8 8,384 9 0	181 2 9 814 2 0 573 19 1 1,955 8 3 500 0 0 777, 0 0 779 12 7 3,718 5 6 932 7 8 99 15 0 2,699 12 4 1,296 2 10 1,538 5 2 117 0 0 1,098 14 10	
Main South Road, Kiamba to Alfred Town Carabost to Kyamba Cootamundra to Temora Hoskins-street, Temora Conargo to Narrandera and Cudal Narrandera to Hay Bowna to Walleragang Culcairn to Germanton Corowa to Gomborgana Albury to Deniliquin Albury to Urana Albury and Corowa Road to Urana Urana Road at Bullenbong to Gillenbah Road at Mimosa Albury to Wagga Wagga Gerogery Railway Station to Howlong Gerogery and Jindera to Albury and Deniliquin Roads	,,,,,,,,,,,,,,,,,,,,,,,,,,,,,,,,,,,,,,			1864 " 1879 " 1881 " 1882 " 1881 " 1880 " 1881 " 1882 " 1881 " 1884 " 1884 " 1872 " 1874 " 1882 " 1884 " 1884 " 1884 " 1885 "		9,711 2 3 2,339 11 10 731 17 1 4,455 9 11 500 0 0 1,000 0 0 3,446 5 8 14,231 2 9 1,694 19 7 99 15 0 40,909 5 8 10,107 13 8 8,384 9 0 117 0 0 37,376 16 6 1,896 11 4	181 2 9 814 2 0 573 19 1 1,955 8 3 500 0 0 777 0 0 779 12 7 3,718 5 6 932 7 8 99 15 0 2,699 12 4 1,296 2 10 1,538 5 2 117 0 0 1,098 14 10 1,585 6 4	
Main South Road, Kiamba to Alfred Town Carabost to Kyamba Cootamundra to Temora Hoskins-street, Temora Conargo to Narrandera and Cudal Narrandera to Hay Bowna to Walleragang Culcairn to Germanton Corowa to Gomborgana Albury to Deniliquin Albury to Urana Urana Road at Bullenbong to Gillenbah Road at Mimosa Albury to Wagga Wagga Gerogery Railway Station to Howlong Gerogery and Jindera to Albury and Deniliquin Roads at Bangowannah	,, ,, ,, ,, ,, ,, ,, ,, ,, ,, ,, ,,			1864 " 1879 " 1881 " 1882 " 1881 " 1882 " 1882 " 1881 " 1882 " 1884 " 1884 " 1884 " 1874 " 1882 " 1864 " 1882 " 1864 " 1876 "		9,711 2 3 2,339 11 10 731 17 1 4,455 9 11 500 0 0 1,000 0 0 3,446 5 8 14,231 2 9 1,694 19 7 99 15 0 40,909 5 8 10,107 13 8 8,384 9 0 117 0 0 37,376 16 6 1,896 11 4	181 2 9 814 2 0 573 19 1 1,955 8 3 500 0 0 777 0 0 779 12 7 3,718 5 6 932 7 8 99, 15 0 2,699 12 4 1,296 2 10 1,538 5 2 117 0 0 1,098 14 10 1,585 6 4	
Main South Road, Kiamba to Alfred Town Carabost to Kyamba	n n			1864       "         1879       "         1881       "         1882       "         1881       "         1882       "         1881       "         1881       "         1882       "         1872       "         1874       "         1882       "         1881       "         1882       "         1876       "         1882       "         1882       "		9,711 2 3 2,339 11 10 731 17 1 4,455 9 11 500 0 0 1,000 0 0 3,446 5 8 14,231 2 9 1,694 19 7 99 15 0 40,909 5 8 10,107 13 8 8,384 9 0 117 0 0 37,376 16 6 1,896 11 4 2,318 19 3 252 10 0	181 2 9 814 2 0 573 19 1 1,955 8 3 500 0 0 777, 0 0 779 12 7 3,718 5 6 932 7 8 99 15 0 2,699 12 4 1,296 2 10 1,538 5 2 117 0 0 1,098 14 10 1,585 6 4 393 11 0 252 10 0	
Main South Road, Kiamba to Alfred Town Carabost to Kyamba	, , , , , , , , , , , , , , , , , , ,			1864       "         1879       "         1881       "         1882       "         1881       "         1881       "         1882       "         1882       "         1884       "         1872       "         1884       "         1884       "         1884       "         1885       "         1886       "         1876       "         1876       "         1876       "		9,711 2 3 2,339 11 10 731 17 1 4,455 9 11 500 0 0 1,000 0 0 3,446 5 8 14,231 2 9 1,694 19 7 99 15 0 40,909 5 8 10,107 13 8 8,384 9 0 117 0 0 37,376 16 6 1,896 11 4 2,318 19 3 252 10 0 1,868 7 2	181 2 9 814 2 0 573 19 1 1,955 8 3 500 0 0 777, 0 0 779 12 7 3,718 5 6 932 7 8 99 15 0 2,699 12 4 1,296 2 10 1,538 5 2 117 0 0 1,098 14 10 1,585 6 4 393 11 0 252 10 0 208 6 0	
Main South Road, Kiamba to Alfred Town Carabost to Kyamba	,,,,,,,,,			1864       "         1879       "         1881       "         1882       "         1881       "         1882       "         1881       "         1882       "         1884       "         1874       "         1882       "         1884       "         1885       "         1876       "         1876       "         1881       "		9,711 2 3 2,339 11 10 731 17 1 4,455 9 11 500 0 0 1,000 0 0 3,446 5 8 14,231 2 9 1,694 19 7 99 15 0 40,909 5 8 10,107 13 8 8,384 9 0 117 0 0 37,376 16 6 1,896 11 4 2,318 19 3 252 10 0 1,868 7 2 807 15 0	181 2 9 814 2 0 573 1 1 1,955 8 3 500 0 0 777 0 0 779 12 7 3,718 5 6 932 7 8 99 15 0 2,699 12 4 1,296 2 10 1,538 5 2 117 0 0 1,098 14 10 1,585 6 4 393 11 0 252 10 0 208 6 0 765 14 10	
Main South Road, Kiamba to Alfred Town Carabost to Kyamba Cootamundra to Temora Hoskins-street, Temora Conargo to Narrandera and Cudal Narrandera to Hay Bowna to Walleragang Culcairn to Germanton Corowa to Gomborgana Albury to Deniliquin Albury to Urana Urana Road at Bullenbong to Gillenbah Road at Mimosa Alibury to Wagga Wagga Gerogery Railway Station to Howlong Gerogery and Jindera to Albury and Deniliquin Roads at Bangowannah Howlong to Gomboyanna Walla Walla to Gerogery and Bungowannah Road Darlington Point to Lake Cudgellico Crossing Darlington Point Ferry to Railway Station	,,,,,,,,,,,,,,,,,,,,,,,,,,,,,,,,,,,,,,			1864       "         1879       "         1881       "         1882       "         1881       "         1881       "         1882       "         1881       "         1882       "         1864       "         1874       "         1881       "         1882       "         1884       "         1885       "         1881       "         1881       "         1882       "         1884       "		9,711 2 3 2,339 11 10 731 17 1 4,455 9 11 500 0 0 1,000 0 0 3,446 5 8 14,231 2 9 1,694 19 7 99 15 0 40,909 5 8 10,107 13 8 8,384 9 0 117 0 0 37,376 16 6 1,896 11 4 2,318 19 3 252 10 0 1,868 7 2 807 15 0 335 10 0	181 2 9 814 2 0 573 19 1 1,955 8 3 500 0 0 777 0 0 779 12 7 3,718 5 6 932 7 8 99, 15 0 2,699 12 4 1,296 2 10 1,538 5 2 117 0 0 1,098 14 10 1,585 6 4 393 11 0 252 10 0 208 6 0 765 14 10 335 10 0	
Main South Road, Kiamba to Alfred Town Carabost to Kyamba	, , , , , , , , , , , , , , , , , , ,			1864       "         1879       "         1881       "         1882       "         1881       "         1882       "         1881       "         1882       "         1884       "         1874       "         1882       "         1884       "         1885       "         1876       "         1876       "         1881       "		9,711 2 3 2,339 11 10 731 17 1 4,455 9 11 500 0 0 1,000 0 0 3,446 5 8 14,231 2 9 1,694 19 7 99 15 0 40,909 5 8 10,107 13 8 8,384 9 0 117 0 0 37,376 16 6 1,896 11 4 2,318 19 3 252 10 0 1,868 7 2 807 15 0	181 2 9 814 2 0 573 1 1 1,955 8 3 500 0 0 777 0 0 779 12 7 3,718 5 6 932 7 8 99 15 0 2,699 12 4 1,296 2 10 1,538 5 2 117 0 0 1,098 14 10 1,585 6 4 393 11 0 252 10 0 208 6 0 765 14 10	
Main South Road, Kiamba to Alfred Town Carabost to Kyamba Cootamundra to Temora Hoskins-street, Temora Conargo to Narrandera and Cudal Narrandera to Hay Bowna to Walleragang Culcairn to Germanton Corowa to Gomborgana Albury to Deniliquin Albury to Urana Urana Road at Bullenbong to Gillenbah Road at Mimosa Albury to Wagga Wagga Gerogery Railway Station to Howlong Gerogery and Jindera to Albury and Deniliquin Roads at Bangowannah Howlong to Gomboyanna Walla Walla to Gerogery and Bungowannah Road Darlington Point to Lake Cudgellico Crossing Darlington Point Ferry to Railway Station	,,,,,,,,,,,,,,,,,,,,,,,,,,,,,,,,,,,,,,			1864       "         1879       "         1881       "         1882       "         1881       "         1881       "         1882       "         1881       "         1882       "         1864       "         1874       "         1881       "         1882       "         1884       "         1885       "         1881       "         1881       "         1882       "         1884       "		9,711 2 3 2,339 11 10 731 17 1 4,455 9 11 500 0 0 1,000 0 0 3,446 5 8 14,231 2 9 1,694 19 7 99 15 0 40,909 5 8 10,107 13 8 8,384 9 0 117 0 0 37,376 16 6 1,896 11 4 2,318 19 3 252 10 0 1,868 7 2 807 15 0 335 10 0	181 2 9 814 2 0 573 19 1 1,955 8 3 500 0 0 777 0 0 779 12 7 3,718 5 6 932 7 8 99, 15 0 2,699 12 4 1,296 2 10 1,538 5 2 117 0 0 1,098 14 10 1,585 6 4 393 11 0 252 10 0 208 6 0 765 14 10 335 10 0	

	•	No. 12	4 (continued	).—RET	URN of I	Public Works	-continued.			
Work, and where situated.	Whether Constructing or under Repair.	Estimated Expense.	Fund from which the Expense is defrayed.	When Com- menced	Whether Finished or Unfinished.	If Finished, actual amount of Expenditure.	If Unfinished, amount of Expenditure to 3i December, 1882.	Amount expended in 1882.	Amount expended for Furniture in 1882.	Remarks.
ROADS AND BRIDGES—continued.							£ s. d.	£ s. d.		
Deniliquin to Hay	Maintenance, repair, &	***********		1873	Unfinished		10,198 17 5	1,335 19 2		
Deniliquin to Balranald	construction.	***********	11 i	1875	,,	••••••	11,668 g 1	1,036 2 10		
Deniliquin to Moama	,		11 1	1868	,,		8,490 18 8	280 9 0		
Balranald—Road through	,,		11 1	1882	,,		249 2 8	249 2 8		
Balranald to Hay				1877	,,	*** ***********	2,328 12 3	358 10 8	l .	
Lachlan, at Whealbah, to Ganbar	,,		i i	1882	,,		90 13 0	90 13 0	l . Ì	'
Wentworth—Road through	,,			,,	,,		300 0 0	300 0 0	l ' , [	•
Bourke to Lachlan and Cobar	,,	•••••		,,	,,	• • • • • • • • • • • • • • • • • • • •	69 4 1 5,178 8 6	69 4 r	<i>'</i>	
Booligal to Wilcannia	,,	***********		1880	,,	••••		1,615 12 6	[	
Wilcannia to Mount Gipps	,,		• !	1882	,,	·	316 1 6	316 г б		
Wilcannia Streets	<b>,,</b>			1881	,,	•••••	986 14 0	22 15 .0	]	
Hay Railway Station Approach	,,		{	1882	,,	• • • • • • • • • • • • • • • • • • • •	1,600 11 1	1,600 11 1		
Hay to Booligal	,,	•••••		1879	,,,	***************************************	3,095 7 11	758 2 1	1	
Hay to Gunbar	,,	•••••		1881	,,		603 12 0	457 1 6	1	
Booligal to Hillstone	, , ,	<i>i</i>		1880	,,	*************	1,349 18 9	4 <sup>8</sup> 2 3 5 945 14 6	i	•
Carrathool and Hillstone to Gunbar	,,	***************		1881	,,,	•••••	-, /_ 0	,		•
Moama to Caloola and Mars	,, •••	••••••	]	1877	,,		438 15 0 665 19 6	75 ° ° ° 192 13 6	1	
Tar. 1 Tar. 1	" …			1879	,,		3,964 12 7	490 0 0	1	
307-11 d (C-1)	" i	•••••	<u> </u>	1875 1882	,,		290 3 6	290 3 6		
Manager A. Daniel H. Charles	"	•••••		1880			749 19 7	258 18 7	l	
Upper Burra Road and Culverts	,,			1882			56 9 0	56 9 0		
Brewarrina Roads	,,		-				58 6 0	56 9 0 58 6 0		
Cobar to Louth	, <b>,,</b>		. i	,,	" }		261 5 0	261 5 0		
Old George's River Road, from Ashfield Road to Punch-bowl Road	,,	***********		,,	,,		140 17 11	140 17 11	ľ	
Main West Road, St. Mary's to Orphan School Road	"	**********	Consoli-	ıấ78	,,		893 6 8	229 4 0		•
Main West Road, St. Mary's to Blacktown Road	" ···		b dated	1881	,,		240 0 0	139 16 0		-
Blacktown to Riverstone Railway Station	,,		Revenue.	1873	,,	· · · · · · · · · · · · · · · · · · ·	1,010 14 9	147 0 0	: 1	
Wiseman's Ferry to Singleton's Mill	,l	************	[] ` []	1881	,,		249 14 7	81 19 7		
Churchill's Wharf to Colo River	,, ,	***********		1879	,,		273 6 6	52 3 0	1	
Colo River to Windsor Road	,,		!	1882	,, '	• • • • • • • • • • • • • • • • • • • •	42 2 6	42 2 6	.	
Pitt Town Common to Mulgrave Railway Station	,,	:		1881	,,		76 9 4	ı ı o	ł	
Bell's Line to Colo River	,,			1871	,,	• • • • • • • • • • • • • • • • • • • •	2,366 2 6	129 11 5	i	•
Wilberforce and Gorrick's Hill to Enfield	,,	,		1881	,,		125 16 0	31 9 7	i	
Sackville Reach to Colo River	,,	•••••	[ ]	1878	,,		160 10 0	45 9 0	j	
Springwood to the Hawkesbury	,,	*****		1879	,,	*******	872 4 6	337 0 0		
Wilberforce to Gorrick's Hill	. ,,		l l i i	1882	٠٠٠ , , ، ، ، ، ،	••••••	24 7 0	24 7 0		* * *
Richmond Bridge to Mudgee Road, Bowenfels	,,		· [ ]	1876	,,,		8,030 4 10	841 7 10		
Bowenfels to Marsden's and Lowther	,,		[]	1881	,,	. ·····	56 18 0	56 18 o	1	
Ginkin to Shooter's Hill	,, ,,,			1882	,,	***************	37 0 0	37 0 0	ı	
Ginkin to Oberon	,, ••• ···	• • • • • • • • • • • • • • • • • • • •		1878	,,		1,077 3 11	117 1 3		
Ginkin to Tuglow	,,	······································		1882	,,	••••••	110 8 9	110 8 9 225 0 0	i	
Mick's Mount to Oberon and Swatchfield Road	,,			,,	,, •••	••••••	٠	· · · · · ·	- 1	*
Oberon to Fish River Caves	,,		. [ ]	,, 1878	" …	******	236 4 6 1,336 5 0	236 4 6 180 0 0	. J	
Mount Victoria to Govett's Leap and Mt. King George	"	***********	] ] ]	•	" …			86 16 6	. [	
Mount Victoria to Mount Wilson	"	••••••	1	" …	" …	***************************************	459 6 3 446 19 6	88 0 0		
Little Hartley to Kerosene Mines	» ··· ···			1877	,,	***************************************	699 0 2	56 17 6	i	•
Lowther to Rydal	"	**********		1880	,,		628 17 6	. 210 0 0	i	•
Hartley to Lithgow	33 444	************		1878	,,	***************************************	1,473 12 1	160 6 0	ŀ	
Main West Road, Little Hartley to Gambenang		************	1 []	-0,0			546 7 3	109 2 0	{	
Hartley to Oberon	<i>"</i>			1877			2,540 3 0	485 4 10	ł	
	27 111 111	,		20//	ا د د دو		~,UT~ U	. 7-3 7 20	, •	•

	,				•			•			
				) (	1 1879	*	•	861 7 0	206 2 7 ]	1	
Little River to Oberon	"	•••	**********	1	1 1	•••		3,293 0 10	773 I 6	.	
Tarana Railway Station to Oberon	>>	***	•••••	1		" …		1,759 17 0	304 5 2	1	
Oberon to Swatchfield	"	•••	•••••		1877	,,		25 15 10	25 15 10	• 1	
O'Connell's Plains, &c., to Bloom Hill	<b>))</b> .	•••	. *********	1 !	1882	, <b>, , , , , , , , , , , , , , , , , , </b>	•••••	25 15 10	-3 -3 -4	1	
O'Connell's Plains, via Wiseman's Creek, to 14-mile		1	1	/ [	_0	1	` ,		175 18 5	j	
tree, Oberon and Swatchfield Road	"	•••			1877	,,		1,154 13 7	248 0 0	İ	
Mudgee Road, near Middle Creek, to Meadow Flat	"			!	1878	,,,		812 0 7	250 I IO	ŀ	
Mudgee Road to Wolgan Valley	"			1	,,	,,	•••••	1,018 8 10.	349 2 6		
Bowenfels to Wallerawang	>>	•••	••••••		" …	,,		,	809 14 6		
Magpie Hollow to O'Connell's Plains	>>				1877	,,		4,370 9 I	144 10 0	!	
Meadow Flat to Mitchell's Creek	,,	•••	••••••		1880	,,		. 00	3,899 10 2	}	
Bathurst, via Cowra, to Grenfell	,,		•••••		1870	,,		63,830 18 9 19,448 1 6	1,907 14 10	1	
Bathurst to Caloola and Trunkey	<b>,</b> ,,		••••••	1	1866	. ,,			1,907 14 10	i	
Bathurst and Gorman's Hill Road to Campbell's River	,,,				1879 1	,,			12 9 0	Į.	
Bathurst to Gorman's Hill and Perth Railway Station	,,		••• •••••		1878	,,	•••••	505 15 2			
Bathurst to O'Connell's Plains	"	•••		1	1876	,,		5,407 14 6	,,,,,,,,,,,,,,,,,,,,,,,,,,,,,,,,,,,,,,,	ł	
Bathurst, via Dirty Swamp, to O'Connell's Plains	"				1872	,,		1,715 5 2	137 4 1	ļ:	
Bathurst and O'Connell's Plains, at Cox's Hill, to		Í		[ ]	00.			250 6 8	99 12 8	ŀ	
Cooper's, over Bridge	,,				1880	,,		, ,	2,368 1 11	1	
Bathurst, via Kelloshiel, to near Monkey Hill	<b>,,</b> .		· · · · · · · · · · · · · · · · · · ·		1878	,,	******	18,230 9 9	818 1 9	1	•
Bathurst and Caloola Road to Rockley	,,				1873	". "	•••••	7,519 15 8	126 14 1	1	
Bathurst and Caloola Road to Teapot Swamp	,,		· · · • • • · · · • • •		1878	,,	••••	661 17 10	120 14 1	. 1	
Bathurst and Caloola Road, via Limekilns, at Cow		i						0.000 70 7	431 11 4	. 1	
Flat to Rockley Road	,,		•••••		1874	,,	•••••	2,900 12 1	1,110 6 7	i	
Bathurst to Sofala	,,	•••	,		1871	. ,,	***************************************	16,063 4 5	887 0 7		
Bathurst to Ophir	,,		••••••		1864	,,	***************************************	7,719 13 6	00/ 0 /		
Bathurst and Rockley Road to Camping Reserve, Vale	i					].		29 14 0	29 14 0		
Creek	,,				1882	" …		285 6 10	22 8 7		•
Macquarie Plains to Bloom Hill	,,	•••			1879	" · ·	***************************************	4,308 17 0	888 3 5	1	
Newbridge Railway Station to Arthurtown	,,			Consoli-	1877	,,	••••••	1,074 17 3	234 7 3	ŀ	
Newbridge Station to Caloula	,,	•••		dated	1879	,,		1,0/4 1/ 3	30 7 3	1	
Kelso to Kelloshiel	- ,,	•••		Revenue.	1877	,,		524 9 11	135 5 9		
Kelso to White Rock	,,	•••		] [ ]	1879	"		1,678 6 2	294 10 8		
Kelloshiel to Little Forest	3)		**********	. [	1878	» ·:·		3,831 11 6	356 17 5	İ	
Kelso, via the Limekilns, to Peel and Sofala	33	•••		[ ]	1877	. ,,	***************************************	287 18 6	113 10 4	1	
Mount Lawson to Judge's Creek	"	•••			1880	"	***************************************	992 13 6	381 3 10		
Mitchell's Creek Quartz Reef to Palmer's Oakey	>>	•••				"	***************************************	3,029 14 9	618 1 5		
O'Connell to Oberon	,,,			l [	,,	,,	***************************************	3,029 24 9	311 - 3		
O'Connell's Plains, through Sidmouth Valley, to Mut-	,				1875	- 1		1,742 14 8	356 5 2		
ton's Falls and Oberon Road	٠ ,,	•••	* ************		1873	,,		2,705 0 5	655 10 6	· · ·	
Arthurtown to Tuena	,,	•••	**********			"		2,687 I 5	308 6 6	ľ	
Rockley to Calcola and Tuena	"		**********		1874	"		-,,	3	1	
Rockley, via Campbell's River, to Dog Rocks and	1	.			1880	,,	***************************************	473 0 0	23 0 0	් <u>ተ</u>	
Swallow's Nest	"	•••			1000	"	,	.,,,			
Teapot Swamp Road, at junction Trunkey Creek and Carcoar Road, to Mallow Grove	ř.	•		{	1879	,,		. 350 7 7	51 16 0	j	
In to time and	1 "	•••		i	1	,,		1,199 9 1	544 13 10	ļ	
	,,	•••	***************************************			,,	****************	597 O I	163 12 1		
Teapot Swamp, via Mallow Grove, to Carcoar Carcoar, via Shaw, to Teapot Swamp	"	*** ***		11 1	1872	,,	•••••	2,050 6 5	290 9 8	į	
	<b>,</b> , ,	•••			1880	,,		801 14 3	149 10 0	ļ	
	,,,			'	1879	· ,, · · · ·		448 0 0	280 0 0	i	
Carcoar to Flyer's Creek	,,,		***********	]		,,		913 1 10	235 9 4	. [	
	, ,, 		**********		1878	,,		1,533 12 3	508 3 I	. [	
Limekilns to Palmer's Oakey and Upper Turon  Blayney, via Hoods's, to Teapot Swamp	37				1880	"	******	490 I 3	300 2 3	l	
Blayney, via Costello's and Hoodley's, to Shaw and	" .	··· /···	•••••	·		"	•	" "	· I		
				;	1877	,,		3,769,14 5	932 10 6	ĺ	
1 m . a ~	>>		**********	i I 🔝 📗	1881	,,	/ · · · · · · · · · · · · · · · · · · ·	500 0 0	325 0 0		
1 710 7 7 7 7 7 7 7	"		***********	[]	1878	,,	******	1,620 16 5	366 12 11	ļ	
1 T10 1 T11	"		**********		1879	.,,		1,654 3 3	807 2 1	!	
D-1-4 4- D-1	"	1		[] {	1882	,,		35 10 0	35 10 0	[	
Rylatone to Bylong	"	•••		1	7	~~ \{		<u> </u>			
I	1		<u> </u>	<del>`</del>	<del> </del>		<del></del>		<u>*</u>		

No. 124	(continued)-	$-$ RETURN $_{ m G}$	f Public	Works-continued.
---------	--------------	----------------------	----------	------------------

Work, and where situated.	Whether Constructing or under Repair.	Estimated Expense.	Fund from which the Expense is defrayed.	When Com- menced.	Whether Finished or Unfinished.	If Finished, actual amount of Expenditure.	If Unfinished, amount of Expenditure to 31 December, 1882.	Amount expended in 1882.	Amount expended for Furniture in 1882.	Remarks.
ROADS AND BRIDGES—continued.	:					•	£ s. d.	£ s. d.		
Near Monkey Hill to Hill End	Maintenance, repair, &	***********	h c	1876	Unfinished	•••	7,224 17 2	1,821 13 6		
Mudgee, via "Adams' Inn," to Gulgong	construction.	************		1880			2,421 16 1	924 19 0		
Hill End to Main West Road	,,::			1873	,,		14,407 7 2	1,490 11 10		*
Hill End, via Hargraves, to Cudgegong	,,			1	,,	***************	14,621 18 1	1,912 4 10	. [	
Mudgee Road	,, ,	••••••••		1857	,,		152,239 6 0			
Mudgee, Main Road through				1881	,,	• • • • • • • • • • • • • • • • • • • •		5,847 7 4		
Sofala to Tambaroora Road, at Monkey Hill		••••		1873	* ,,	••••••	1,000 0 0 5,332 8 2	30 6 3 921 19 4		
Gulgong to Denison Town	,, ··· ···			1881	,,	*** *** *******************************				
Cowra to Young	l l	•••••	11	1001	,,	**************		674 7 7 201 10 8		
Cowns to Milhum Cual	,	••••••	1 11	1875 1882	33 .7.	••••••	4,552 11 6			
Cowra to Forbes	,,	•••••			۰۰۰ رو	****************	140 0 0	140 0 0	1	
Cowra, via Morongla and Neila Creeks, towards Frog-	,,, ,,,	•••••••	il il	1878	٠٠٠ ور	*******	1,954 2 9	505 17 4		
more				1882		_	, , , , ,		1	
Mondayama to Calley Swamp	, iii	************	1		,,	•••••••	150 0 0	150 0 0	}	
Mandynama to Villago of Comova	"	**********		1881	,,	*************	74 0 0	63 0 0	. !	
Mandamana to Consumindus	,,i.	• • • • • • • • • • • • • • • • • • • •	!	1882	», ···	******************	80 0 0	80 0 0	ļ	
Compa to Companied as	,,		ļ [ ]	1873	,,	••••	10,742 19 10	712 16 6	1	
Comme to Comment of the	,,	•••••	} ! {	1882	,,	·····	64 6 6	64 6 6	1	
Conquindra to Enganna	,,	************		1880	,,		480 0 0	200 0 0		
Elyan's Charleto Ovanga Pond	29 *** ***	••••••	! !!	1876	,,		3,483. 0 9	357 15 0		
Overse to Ombin	<b>"</b>	••••••••	1 11	1882	,,		46 14 0	46 14 0		
Orange to Mullion	. ,,,,,,,,,,,,,,,,,,,,,,,,,,,,,,,,,,,,,	•••••	1 1	1864	,,		2,928 18 2	281 17 3	i	
	/ " …	•••••	!	1880	,,	· • • • • • • • • • • • • • • • • • • •	346 16 8	141 13 8		
Onengo to Codia	,,	• • • • • • • • • • • • • • • • • • • •	1 - !!	1881	,,!		399 6 10	298 19 4	1	
Onen es to Found Books	<b>"</b> ··· ···		1 11	т88о	,,		719 19 4	447 12. 4	}	•
Orange to Forest Reefs	,,		Consoli-	,,	,,	***********	539 19 11	259 18 0		
	,,		- dated	٠٠٠ - ٢٠٠٠	,,	••••••	286 16 0	92 14 0	į	
Orange to Forbes	» ··· ··		Revenue.	1866	,,		53,845 16 9	3,571 14 2	. 1	
a	"			1881	,,		203 9 ,9	119 10 3		
	,,		! ! !	1871	,,		6,726 8 9	611 12 11	i	•
Orange, via Cargo, to Nanima	,,			1875	, ,,		13,560 10 7	2,536 10 7		`
Mullion Road to Orange and Ophir Road to Boshes		Ī		00			į		i	
Pompour Common to Passaure Outre	,,	•••••	1 !!	1882	,,	•••••	71 5 0	71 5 0		
	.,,	•••••	1	,,	,,		70 0 0	70 0 0	1	
r: n. ııııı o	,,		1 . ] ]	,,	,,		60 0 0	60 0 0	[	
fundamenta Onno de al Company David	,,	·	! !!	۰۰۰ ، ۱۰۰	,,		120 0 0	120 0 0	ſ	
	" …	••••••	11	1875	,,,		2,381 11 10	234 13 8	1	
n . m . c . m)	» ··· ···		1 . !!	1882	,,		67 0 9	67 0 9	ſ	
Main West Road, Dr. Favell's to Byng	,,	•••••	] []	1880	,,		899 9 11	300 0 0	İ	
Warboys to Martin's, on Orange and Carcoar Road	,,	•••••	1 !]	1882	,,	••••••	119 19 8	119 19 8	ļ	
Martin's to Spring Hill	,,	,	1	1879	٠٠٠ ور		300 0 0	100 0 0	ľ	
Spring Hill Railway Station to Hennessey's	,,	**********	; !1	1882	,,	••••••	124 17 0	124 17 0	1	
Tall to Chair a Carry Dellara Station	** . *** ***	•••••••	1	1879	,,	• • • • • • • • • • • • • • • • • • • •	899 2 1	149 4 7	[	
No. of the Control of	٠٠٠ ،٠٠	•••••	!1	1876	,,		3,914 15 5	375 0 6	Į.	
Samina Cara Chatian to Os 3:-	,,	•••••	1 11	1882	,,		220 18 10	220 18 10	ľ	1
~	<b>,,</b>		!!!	1878	,,,		1,917 8 9	531 10 8	[.	
n in i	<b>,,</b>			1880	,,		374 19 8	97 7 0	ł	
Lyndhurst to Cobb's and Milburn Creek Copper	» ··· ···	•••••	[ ]	1870	- ,,		24,498 0 8	1,751 .9 7	į:	
	1	ļ	1 11					1	ţ	
Malana to Ohlan	"		1 11	1879	,,		2,069 3 2	450 0 0	.	
motiong to Cottey	33		1 11	1866	,,		7,277 2 9	1,276 2 5	·	
Molong to Warne Railway Station		•••	! !!	1882	,,	******************************	330 0 0	330 0 0	i.	
				+0VA 1	ا رو	·	1,349 10 0 1	673 2 6 1	li li	

,	•								•						•			
Stony Creek to Burrendong	•••	• • •	•••	]	33	•:•	:::}	• • • • • • • • • • • • • • • • • • • •	١) .	[ 1879]	,,	]	•••••	1,053 19 2	479 19 2		1	
Parkes to Bogan Gate	•••		•••		,,	•••				1880	,,		•••••	758 15 8	488 11 0			
Parkes to Forbes	•••	•••	•••	••••	,,			• • • • • • • • • • • • • • • • • • • •		1878	,,		***************	2,520 3 5 317 2 6	222 9 0		.	
Forbes to South Condobolin	•••	• • •	•••		"			• • • • • • • • • • • • • • • • • • • •		1882	,,			317 2 6	317 2 6			
Forbes to Condobolin	• • •	•••	•••		,,	•••	• • • •	•		1879	,,		••••••	2,557 11 3	1,349 6 7		i	
Euabolong to Mount Hope	• • •	•••		••••	,,	•••		•••••		1882	,,			45 0 0	45 0 0	_		
Obley to Dubbo		• • •	•••	••••	,,	• • •	•••	•••••	11	1878	,,	• • • •	••••••	1,754 14 2	266 I O			
Dubbo to Gilgandra and Coon	namble	•••	• • •	•••	"	•••	•••	•••••		1874	,,	•••	•••••	13,351 10 2	3,157 8 3			
Cudgegong River Approach	• • •	•••	•••	••••	>>	•••		•••••		1882	,,	•••	•••••	16 0 0	16 0 0		.	
Cudgegong to Dubbo	• • •	•••	•••	••••	<b>))</b> -	• • •	••••	•••••	11	1868	,,		••••••	11,913 4 10	1,067 9 0		- 1	
Cudgegong to Woolar	•••	•••	•••		"	•••	• • • •	• • • • • • • • • • • • • • • • • • • •	11 !	1879	,,		• · · · • • • · · · · · · · · • • •	660 0 0	107 14 3		ļ	
Cudgegong to Cassilis	•••	•••	•••	:	,,	•••	• • • •	• • • • • • • • • • • • • • • • • • • •	11	1873	,,	•••	••••••	6,938 16 11	1,295 .4 0		i	
Cudgegong to Gulgong	•••	•••	•••	• • • •	23	•••;	••••	••••••	] [	1874	,,	• • • •	**************	5,436 8 3	340 11 2		1	
Cudgegong to Home Rule	•••	•••	•••	••••	"	•••		••••••		1881	,,	•••		56 o o	4 0 0		İ	
Midway to Cobborah	 - 76	 3		a:::\	"	•••	•••	• • • • • • • • • • • • • • • • • • • •	11 .	1879,	"	•••	***************************************	542 17 0	187 6 6		İ	
Falconer's, via Cobborah, to				Gil-			- 1			_0		- 1		1.1.6 0 -			ł	
gandra	•••	•••	•••		"	•••		• • • • • • • • • • • • • • • • • • • •	1.}	1877	"	•••	************	4,436 8 I	203 17 2		1	
Guntawang to Wellington Wellington to Buckinbah	•••	•••	•••	,	"	•••		•'	11	1878   1880	"	• • •	•••••	3,300 0 0	763 9 10		1	
Wellington to Cobborah	•••	•••	•••	***	"	•••		• · · • • • • • • • • • • • • • • • • •	11	1882	"	• • • •	•••••••	1,865 17 4	1,132 16 1		.	
Wellington to Burrendong	•••	•••	•••		"	•••		•••••		1880	"	•••	******	299 18 0 989 19 7	299 18 0		l	
Wellington to Arthurville	•••				"	•••			11	1000	"		***************************************	989 19 7 627 2 6	352 I9 I 359 I O		1	
Bourke to Ford's Bridge	•••				"				11	1882	".			78 10 0	359 I O		ŀ	
Mount Brown Road	•••	•••	•••		,,					1 202	,,		*****************	329 9 3	329 9 3		Ì	
Port Jackson to Peat's Ferry	•••		•••		)) )) ·	•••		••••••		1875	"			16,447 11 7	2,129 2 5		ļ.	•
Abattoir Road	•••	•••			,,	•••		***************************************		1882	,,		***************	433 16 11	433 16 11		}	
Balmain and Iron Cove to Pa	rramatt	a Rive	r		,,			***********	l i	1881	,,		*************	2,299 18 I	627 6 2		- 1	
Field of Mars Common Road	· ·		• • •		,,	•••				,,	"		***************	3,353 2 11	3,258 5 11		- 1	
Great Eastern Road to Boyd's	s Farm		•••		,,				Consoli-	,,	,,		****************	90 0 0	76 ŏ o		l.	
Great Eastern Road through		and ${f E}$ s	tate		"	•••	•••	• • • • • • • • • • • •	dated -	1882	,,	•••		150 0 0	150 0 0		- 1	
Central Botany to Little Bay			• • •	•••	,,	•••	•••		Revenue.	,,	,,			31 10 0	31 10 0			
Le Santi Road	•••	•••	•••		"	•••	•••		inevenue.	1881	,,			1,372 13 0	20 I O		F	
La Perouse Road	•••	•••	•••	•••	. ,,	•••	•••	••••	.	,,	"	• • • •	•••••	1,534 11 2	506 10 3		.	
Military Road		•••	• • •	••••	**	•••	• • • •			,,	**			1,348 11 2	535 6 9		-	-
Old Wollongong Road to Arn	ichitte K	oac	•••	••••	"		•••	**************	11 .		,,		***************	225 0 0	149 0 0		1	
Weber's Road	•••	•••	•••	••••	,,		•••	• • • • • • • • • •		1882	"	• • • •	••••••	36 0 0	36 0 0			
Manly Beach to Pittwater Pittwater to Barrenjuee	•••	•••	•••		,,	•••		••••••••		1879	"	• • • •	•••••	2,712 13 7 127 6 0	1,443 17 3 127 6 0		ĺ	
Balgowlah to Pittwater	•••	•••	•••	• • • •	"	•••		••••		1881	,,	•••	***************	127 6 0	127 6 0		1	
Pyrmont Bridge and Glebe Is	aland Ro		•••		"	•••	•••	***********		1882	"	• • • •	***************	1,453 16 9	1,453 16 9		<u> </u> :	
South Head Roads	314110 100	au.	•••	:::1	2)	• • • • • • • • • • • • • • • • • • • •		••••••	11	1879	"			15,495 14 2	4,781 1 8		f	
Glenmore Road	•••	•••	•••		"	•••			11	1881	,,			49 3 10	44 12 10		ŀ	
Point Piper Road	•••				"				- 1	1882	. "			49 18 9	49 18 9		ŀ	
St. Peter's to Botany	•••	•••	•••		"				11	1881	"		**************	1,000 0 0	821 0 0	•	.	
Ricketty-street to Botany Ros	ad	•••			,,,	•••		**********		1882	,,		***************************************	474 4 5	474 4 5		1	
Newtown and Cook's River F		•••			,,	•••				1876	"		***********	-25,734 10 5	474 4 5 5,269 19 8		1	
Weston-street, Balmain	•••		•••		,,	•••				1882	,,			790 I 3	790 I 3		ľ	
Green's Road, Paddington			•••		,,	•••	•••	•••••	11	1881	,,	•••	***************************************	1,177 8 1	391 4 0		ĺ	
Tom Ugly's Point to Main So	outh Ro	ad, ne	ar Croy	don '	"	•••	٠		11	,,	٠,,,	•••		459 I 7	280 3 7		-	
Repair to Bridges	•••	•••	•••		"	•••	•••	••••	11	1882	,,		••••••	•	9,149 9 <b>1</b>			
	•:•	•••	•••		,,,		•••	•••		,,	,,	•	******	•••••	13,062 19 9		-	
Expenses of Punts and Appro		•••	•••		"	. • • •	•	·	1!	,,	. 33	••••			6,014 11 2		-	
Contingent Vote		•••	•••	•••	- ,,	•••	•••	• • • • • • • • • • • • • • • • • • • •		,,	"	•	***************************************		11,256 16 10		·	
Construction and repair of To					"	•••	•••	•••	11	. ,, •••	33	•••	******	***************************************	435 <sup>1</sup> 3 4		ļ	
Conveyance of officers' equip	pment a	nd m		s by		•	1		11		•				2000		.	
Railway	D	on d	•••	•••	**	•••	•••	••••••		ı88o	23	•••	*************	0.070 7 4	2,951 18 4		.	
Dams, Combara Springs, Gwu Tanks and Wells in interior			•••		,,	•••	•••	************	11	1882	, 33	•••	***************************************	2,219 1 4	475 8 10		· ]	
		•••	•••		,,	•••		• • • • • • • • • • • • • • • • • • • •	11	1880	"	•…	***************************************	3,183 17 3	3,183 17 3 1,541 5 0			
" Lanello Road " Bulgar Road	•••	•••	•••		,,	•••			11.	1882	"			5 7 6	5 7 6		1	
,,gai 100au	•••	•••	. • • •		"	•••		••••	1	ا ځېږي ک	"			3 / 0	3 / 0	•	Į	
1		-					<del></del>							<del> </del>				

# No. 124 (continued).—RETURN of Public Wobks—continued.

		· · · · · · · · · · · · · · · · · · ·		,	1	1		-		1	
	Work, and where situated.	Whether Constructing or under Repair.	Estimated Expense.	Fund from which the Expense is defrayed.	When Com- menced.	Whether Finished or Unfinished.	If Finished, actual amount of Expenditure.	If Unfinished, amount of Expenditure to 31 December, 1882.	Amount expended in 1882.	Amount expended for Furniture in 1882.	Remarks.
	ROADS AND BRIDGES—continued.		£	1			£ s. d.	£ s. d.	£ s. d.		
Tonk	s, Cobar to Louth	Maintenance, repair, &		h c	1881	Unfinished		1,000 0 0	992 10 0		
	· ~	construction.		11	1		***************************************	925 8 7	915 9 1		i
,,	T (1 ( T)			11 1	,,	1 " 1		95 16 0	80 6 2		ł
"		,,	••••••				•••••		_	İ	i
"	Liverpool Plains	,, · ···	••••••	11 1	1879	,,	•••••				l
n".	and Bridges, Cobar to Hillston	,,	•••••		1882		***************************************	290 16 0	290 16 0		ł
Punt,	Carathoul	,,	• • • • • • • • • • • • • • • • • • • •	l	,,	,,	•••••	400 0 0	400 0 0		,
,,	Clarence River	,,	• • • • • • • • • • • • • • • • • • • •	!!!!	,,	,,	***************************************	276 19 6	276 19 6		ı
,,	George's River, at Tom Ugly's	,, *	• • • • • • • • • • • • • • • • • • • •	11 1	1882	,,	•••	1,048 18 3	1,048 18 3	-	
,,	Wardell	,,	,	li i	1881	,,		365 o o	169 15 0		
,,	South Arm, Bellinger	,,,	,		1882	,,	· · · · · · · · · · · · · · · · · · ·	273 0 0	273 0 0		
3,	Bulladelah	,,		11 1	1881	,,		304 13 9	28 10 0	1	
,,	Kinchela Creek	,,			1882	,,	*****	138 0 0	138 0 0	1	
Road	s, Punts, &c., Lower Clarence	,,	**************	[]	1878	,,	************	3,965 2 6	500 0 0	] . ]	•
	Congarini	", : ···	************	li i	1882	,,[	,	40 0 0	40 0 0		
	Wingham		•••••	11 1	,,	,,		220 0 0	220 0 0	Ì	I
Tally	walka and Booligal Embankment	,, ··· ···	**********	]	,,	,,	***************************************	155 11 3	155 11 3	1	1
	way, Cadia Creek	,,		li i	,,		******************	102 4 0	102 4 0	}	l .
	, n i	TO	18,000	11 1	1870	Finished	22,399 6 7		3,809 6 7		i
۱ ۲	e, Bundarra		•		1880	1	1,624 9 6		858 15 0	1 .	
. "	Peel River, at Tamworth, and approaches	, ,,	1,155 6,100		i i	,,	9,785 6 I		3,687 18 10		1
9.9	Name Discourse Tamworth, and approaches	, ,	•		,,	,,	9,705 0 1				ı
,,	Narran River	"	1,104		,,	,,	1,318 0 10	• • • • • • • • • • • • • • • • • • • •	598 17 6	1	ı
"	Molong to Obley, over Hanover and Doughboy	1	,		1 '		0		-0		i
	Creeks	,,	1,000		,,	,,	1,041 18 11		987 o 6		,
"	Cox's Creek, Coonabarabran to Gunnedah	,,	612		,,	,,	625 0 2		142 0 2		I
,,	Fish River, at O'Connell	,,	2,500	Consoli-	1881	,,	3,332 5 7 1,376 4 6		900 5 7 816 4 6		I
,,	Menindie, at Woytchugga	,,	900	dated {	[ ,, ···	,,		*************			ł
"	Grafton to Glen Innes, at Left-hand Branch	,, ···	900	Revenue.	,,	,,	761 3 8		187 0 4		I
,;	Armidale to Maryland, over Hogg's, Redbank,			200 / 031 40.				•		!	I
	Stonehenge, and Eight-mile Creeks	,,	1,000		,,	٠ رو	1,430 13 3	••••••	993 12 9	1	I
,,	Cockburn River	33	800	]]	,,	,,	436 9 0	*************	272 9 0	'	
"	Dingo Creek	,,	1,039	li i	,,	,,	1,265 6 10	••••	1,259 18 10		I
"	Karuah River, near Wilkinson's		1,800	! !	,,	,,	1,829 18 4	***************	1,335 18 4	1	,
	Upper Brigalow or Bohemia Creek	,,	1,500		,,	,,	1,435 0 0	.,,	865 0 0		
17	Oakey Creek, Mudgee Road		500	i i	1 " 1	,,	626 0 10	******	248 0 10		ı
"	Pipeclay Creek	"	629	[[ ]	"	-	620 12 10		391 6 10	!	i
"	Dubbo to Coonamble, over Coolbaggie Creek	" ··· ···	2,000			,,,,	2,169 9 0	*	1,414 9 0		
,,		,, ··· ···	800		l " ,	. "	899 11 6		272 11 6		
"	TOTAL TOTAL THAT A STATE OF THE	,,		[] []	,,	,,	972 8 0		63 6 6		
"	<b>-</b>	,,	932		,,	,,	841 12 6				
<b>,,</b> ·	Barrengarry	25	600	[]	' ,,	,,		******	337 -		
,,	South Creek, Luddenham to St. Mary's	,,	250		,,	,,	230 18 2	*******	•		
,,	Burril Creek	,,	1,000		,,	,,	1,000 0 0	••••••	21 0 0		
,,	Belmore, Lighting	,,	. 6о	[	,,	,,	60 0 0		60 0 0	<u> </u>	
,,	Two-mile, Ballina to Tintenbar	,,	295		,,	,,	272 8·11	• • • • • • • • • • • • • • • • • • • •	37 8 11		
,,	Carr's Creek	,,	1,055	1 11	,,	,,	1,174 7 0	••••••	229 7 0		•
,, .	Larmer-street, Narrandera	,,	600	1	1882	,,	463 9 5		463 9 5		
,,	Tallywang	,,	1,600	1 1	"]	ور ,,	1,363 17 2	• • • • • • • • • • • • • • • • • • • •	1,363 17 2		
,,	Kempsey to Armidale, Nulla Nulla Creek	,,	1,000		,,	,,	874 7 9		874 7 9		•
,,	Pint-pot Creek, Armidale to Rockvale	,,	275	[]	,,	"	275 7 0		275 7 0		
,,	Carwell Creek, Ilford to Rylstone	,, · · · · · · · · · · · · · · · · ·	550	j	,,	,,	58ĭ 16 1		58ĭ 16 1	1	•
,,			250		,,	,,	98 0 0		98 o o		
"	T 1 1 1 1 1 1 1 1 1 1 1 1 1 1 1 1 1 1 1		1,500	[	l '' .i		974 8 0		974 8 0		
"		?? <b>!!! *</b>		1	1 '	,,	993 16 3		993 16 3		,
,,	Cobargo	۰۰۰۱ ,,	1,000		( ,,	,, ···l	993 10 3		993 10 3	•	

	Saumarez		,			T_00-	(17511-1-1	-0		^ .		
,,	Raymond Terrace to Manning, Ogden's, Arlon's,	**	••	576	}	1882	Finished	582 10 11	*************	582 10 11		
37	and Lamin's Creek		1	7.000	g			7.726 7 0	<i>,</i> •		-	
	Main-street, Campbelltown	• • • • • • • • • • • • • • • • • • • •		700	Consolidated Revenue.	j ,,	. " …	1,136 5 9		1,136 5 9	1	
"	Boggy Creek, Byangum, to Queensland Border		•• ···	200		,,	" …	745 14 I	••••••	745 14 1		
"	Razorback and Redhouse Creek	**			ر ڳاڳ آ	,,	,,		••••••	200 0 0		
	(Claiment all) / N/F 3 TD 3	• • • • • • • • • • • • • • • • • • • •		750	88	,,	,,	698 5 2		698 5 2		
"	Object 1 Table 4	,,		500	5	,,	>,, •••	500 0 0	••••••	500 0 0	:	
"	TT	**		500	1	,,	Unfinished	463 11 7	••••••	463 11 7		
"	Parvamatta and Iron Cove	••		00.000	Loans &	1876				389 8 4		
"	T) 1' (T) I	••	•• •••	90,000 30,000	Con. Rev.		,,		99,159 9 I	7,412 6 9		
"	Tama Gama				) Con. Nev. (	1877 1880			23,409 2 6	4,450 I I 6 8 II		
"	D:	•	]	15,000	}	1881	,,	••• •••	11 17 11			
"	D-1100 11 010 11	••		3,500		1	,,	••••••	1 15 0			
"	Bulla Creek	••		1,750		,,	,,		995 0 0	. 675 0 0		•
"	Wamban Creek, Mungararie	**		500 750		,,	,,		440 0 0			
"	Lower Barwon	**		4,000	} ;	,,	,,		456 18 0 7 18 0	. 453 0 0	·	
"	Wheeney Creek and Road up Moran Rock	•		520	1 1	,,	,,			100 76 0		
"	Narrabri Lagoon			3,450	]	,,	,,	***************************************	498 0 0	482 16 0		
,,,	Terrania Creek			1,050	]	1882	,, ···		0 15 0	971 11 0		•
",	Middle Creek, Armidale to Inverell	<i>,</i>		1,425	1	ì				327 0 0	j	
"	Mudgee to Hill End, over Meroo, Green Valley,	,, .		-,4-5	1	" …	,,	•••••••••••••••••••••••••••••••••••••••	327 0 0	327 0 0		
,,	and Pyramul Creeks	,, .		2,300	1	1	. ,,		2,315 12 6	2,315 12 6		
,,	Vale Creek, Bathurst, Durham-street			3,000		,,		•••••••	2,285 4 0	2,315 12 0		•
"	Lachlan River, at Hillston	• • • • • • • • • • • • • • • • • • • •		1,500		\ ,,	», ···		1,160 0 0	1,160 0 0		
,,	Tumbarumba Ćreek	• • • • • • • • • • • • • • • • • • • •		1,500	ìi	1 "	,,		445 0 0	445 0 0		
-,,	Telegra			1,500	i i	"	,,		1,376 13 10	1,376 13 10		
,,	Tweed River, North Arm, at Kynumboon			1,800		,,	,,		754 0 0	754 0 0		
,,	Ghinni Ghinni			2,000	1	,,	,,		375 0 0	375 0 0		
٠ ,,	Gresford (foot bridge)			600		,, ,	· ", …	***************************************	2 0 0	2 0 0		
,,	Dubbo Creek	••		900	1 1	,,	,,		50 0 0	50 0 0		
,,	Lagoon at Wee Waa			900	i i	,,	,,		480 0 0	480 0 0		
,,	Cumbledoon Creek			900	}	,,	,,	*************	400 0 0	400 0 0		
,,	Buckinbah			80o`	1	,,	,,		798 19 o	798 19 O		•
,,	Bogan, at Gongolgan			1,168	Consoli-	,,	,,		430 14 5	430 14 5	. !	
,,	Sooley Ponds			1,200	} dated {	,,	,,		1,165 4 3	1,165 4 3		
,,	Booderol			1,000	Revenue.	,,	,,		399 O I	399 O I		
,,	Vale Creek (Russell-street), Bathurst, Bathurst				1				, ,,,	0,,		
	to Gorman's Hill and Campbell's River	,, .		1,800		,,	,,		987 16 9	987 16 9		
,,	Emu Vulley Creek	,, .		300		,,	,,	*************	102 11 4	102 11 4		
,,	Pudman Creek	,, .		250		,,	,,	•••••	100 0 0	100 0 0		•
"	Biree River, at Goodooga	,, .	اا	1,500	!	,,	,,, ،	,	2 16 0	2 16 0		
,,	Palmer's Channel	,, .		1,800	1	,,	,,	•••••	52 0 0	52 0 0	1	
"	Saltwater Creek	,, .		600	1	,,	,,	· · · · · · · · · · · · · · · · · · ·	280 0 0	.280 o o		
"	Manilla, via Barraba, to Bingera, Tarwolly, Okey, and Sheepstation Creek			-	]		1					
1		,,		1,300	1 .1	,,	,,		143 0 0	143 0 0	1	
,,	Midway Rivulet	**		900	1 . '!	,,	,,		772 15 2	772 15 2	1	
,,	Newrea			1,100		9,	,,	••••••	741 16 0	741 16 0	1	•
,,	Boorie Creek, Lismore, to Goolmangar			200		,,	,,		75 0 0	75 0 0	1	
"		••		300	<u> </u>	,,	,,		110 0 0	110 0 0	1	
"	1 3 1 3 5			1,500	4 !	,,	,,		186 7 0	186 7 O	•	
,,	י מיות וחות וחות			400	1	,,	,,	•••••	4 5 0	4 5 0	į	
,	Wooli Creek, Kingsgrove			400	!	,,	,,	••••••	233 0 0	233 0 0	l	
"	Cook's River, at Canterbury			900		,,	,,		431 7 9	43 <sup>1</sup> 7 9		
"	Houlaghin's Creek, Wagga Wagga to Temora	**		1,500		,,	,,		. 621 18 2	621 18 2	.	
"	Cowan's Creek, Newton Boyd Road			450	1 . 1	" …	,,	•••••••	443 11 7	443 11 7		
"	Berellan, Crookhaven River			230 400	}	,,	3,	·····	230 0 0	230 0 0	ļ	
"	Wahamah Amanaha			3,000	1 1	"	» ···		0 15 0	0 15 0	_	•
"	St. Mary's, South Creek	• •		530	1	,,	.,,	***************************************	2,182 9 4	2,182 9 4	`	
Ι"	, , , , , , , , , , , , , , , , , , ,	,, .	•• •••	.5.30	٠ . ر	. "	,,	*****************	213 19 3	213 19 3	.	•
	· · · · · · · · · · · · · · · · · · ·		<del></del>							. 1		

# No. 124 (continued).—RETURN of Public Works—continued.

Work, and where situated.		stimated from whi the Experise is defrayed	ich Com-	Whether Finished or Unfinished.	If Finished, actual amount of Expenditure.	If Unfinished, amount of Expenditure to 31 December, 1882.	Amount expended in 1882.	Amount expended for Furniture in 1882.	Remarks.
" Muddy Creek, Lady Robinson's Beach " Darlington Point, Ferry to Station " Lismore " Booberoi " Young to Jerrybang " Victoria Hill, Young, to Black Range " Oxley " Shark's Creek " Gravin Creek " Barney's Gully " Namoi Approaches " Millowender " Jeffery's Creek " Pelican Creek " Gambenang Creek " Gambenang Creek " Culvert, Allen's Grant Unclassified Roads—	33 33 33 34 35 36 37 38 39 30 31 32 33 34 35 36 37 38 39 30 30 31 32 33 34 35 36 37 38 39 30 30 30 31 32 33 34 35 36 37 38 39 30 30 30 31 32 33 34 35 36 37 38 39 30	£ 8,000 650 750 11,845 1,000 500 200 5,400 1,450	└ ┤ │ ;,	Unfinished  ,, ,, ,, ,, ,, ,, ,, ,, ,, ,, ,, ,, ,, ,,	£ s. d.	£ s. d.  1,032 16 10  341 9 8  532 14 9  8,313 0 1  17 0 0  249 8 2  40 0 0  2,292 12 0  324 0 0  256 8 0  217 0 0  254 12 4  156 0 0  120 0 0  122 0 0  150 0 0  377 0 5  51 10 0	£ s. d. 1,032 16 10 341 9 8 532 14 9 8,313 0 1 17 0 0 249 8 2 40 0 0 2,292 12 0 324 0 0 256 8 0 217 0 0 254 12 4 156 0 0 120 0 0 122 0 0 150 0 0 377 0 5 51 10 0		-
Amount issued to Trustees for Expenditure Roads under Trustees, as per Schedule of 1882, amount issued to Trustees:— Northern Roads				••••••	67,480 1 2	4,090,819 3 7	2,778 0 0  10,545 0 0 6,628 0 0 7,549 0 0  577,863 15 0		
SEWERAGE BRANCH.  Sewerage, City of Sydney Parramatta Drainage  HARBOURS AND RIVERS. DREDGE SERVICE.	i i	Loans & Con. Con. Reve		Unfinished		51,144 18 7 565 11 1 51,710 9 8	35,719 6 9 565 11 1 36,284 17 10		
Excavation of Silt by Dredges	Constructing  Annual Service  ,,	Consoli dated Revenue	1 1880	Finished Unfinished ", ", Finished Unfinished ",	53,999 0 5	50,352 18 11 58,386 5 1 13,634 18 6 5,709 1 5 17,682 13 8	943 7 10 5;257 7 7 58,386 5 1 4,616 0 6 24 7 5 10,307 7 11 1,030 2 6 1,796 6 7		
SYDNEY.  Sea-wall, Botanical Gardens, towards Macquarie Point Continuation and formation, Macquarie-street and Sea-wall. Sea-wall, Coogee Bay	,, ,, Progressing	Loans , Con. , Revenue	1876 1875 1878 1879 1879 1879 e. { ,,	)1 ··· )1 ··· )1 ··· )1 ··· )1 ··· )2 ··· )2 ···		8,815 8 2 <i>a</i> 20,050 16 3 <i>b</i> 3,494 0 9 6,771 10 1 64,014 16 0 19,981 6 8 1,108 6 9	727 6 5c 48 2 10 18,407 1 8 1,184 15 9 83 6 8		a No expenditure in 1882 b No expenditure in 1882 c £10 18. of this amount was paid from Vote, Incidental Expenses to Wharfs, &c., 1882.

For leading-marks, Eastern Channel, Sydney Heads   1882   1881   1882	,						,	1	71		1
Wilst   Description   Descri		Constructing	•••••		_,, ,,,	,,	••••••	5,775 7 2	$412  ext{ 16}  ext{ }  ext{1}d$	I	1
Every Code's River Dame   Schemanic Grant New End	For leading-marks, Eastern Channel, Sydney Heads					,,					1
Personal Code   Revenue	Wharf, Hen and Chicken Bay	,,		dated {	1882	,,		873 11 3			
Extracting Gates, Rotarcies Gardens, West End a Conversion and Desired Application Plants (and the Conversion and Conversion a		1		Revenue.	,,	j ,,		267 I3 6 h	267 13 6	i d	£321 5s. 6d. of this
Towns completing Darling Harbory Wharf, and cateding may to fose practices of Port Sackon, with the standing may to fose practices of Port Sackon, with the standing may to fose practices of Port Sackon, with the standing may to fose practices of Port Sackon, with the standing may to fose practices of Port Sackon, with the standing may be standing may be standing may be standing to the standing may be standing to the standing may be standing to the standing may be standing to the standing may be standing to the standing may be standing to the standing may be standing to the standing may be standing to the standing may be standing to the standing may be standing to the standing may be standing to the standing may be standing to the standing may be standing to the standing may be standing to the standing may be standing to the standing may be standing to the standing may be standing to the standing may be standing to the standing may be standing to the standing may be standing may be standing to the standing			1	1) (		1		350 0 0	350 0 0		amount was paid from
Contracting relieve to close powders of Port Julice 2   1895	Towards completing Darling Harbour Wharf and	,			,,	"			1	'	Vote, Incidental Ex-
Second Second	ortending reilway to down waters of Port Jackson						·	- 1	į	} ;	penses to Wharis, &c.,
What and Approaches, Callan Perk   New Wall   Causal   Revenue.	extending ranway to deep waters of 1 or o accason,			Loon				ET 210 TO T	ET 210 TO T	1	1862.
Dam   Parsmanta   New Wall   Consolit   Sevents   1876   1895   190 4   1   1895   1				10011	-000	1 - 1	I		0,,	1	
Association   Association		37 337 11	I .	1 2 1	1	1				1.	COTO 33 - 03 - 6 43-1-
Sevening   Sevening	Dam, Parramatta	New Wall	•••••••		,,	,,		4,045 4 2	072 1 09	1 6	amount was raid from
New Name   New Name		<u> </u>						İ		1	Vote. Incidental Ex-
Wharf and Shipping Appliances   Newcastle wharf   Scuttering   Scutt	NEWCASTLE AND HUNTER RIVER DISTRICT.			Revenue.					1		penses to Wharfs, &c
Land   Loans	Road through Bullock Island	Constructing		I) (	1876	,,	· · · · · · · · · · · · · · · · · · ·	4,063 15 9	192 4 1	1	1881-1882.
Land   Loans	Wharf and Shipping Appliances, Newcastle and Bullock			1					1		
Southern Freakwater, Newcoastle	Island exclusive of Steam Cranes on Newcastle Wharf			Loans & Con. Rev.	1858	l "		137,835 15 1	6,856 4 r		1
Protecting Sanks, Hutter River, West Mailand.   Beacons for South Breakwater, Newastle.   Reprise to Newcoalde Wharf   Regains   Reprise to Newcoalde Wharf   Regains   Regiment to Newcoalde Wharf   Regains   Regiment   Regains   Regiment   Regains   Regiment   Regains   Regiment   Regains   Regiment   Regains   Regains   Regiment   Regains   Regiment   Regains   Regiment   Regains   Regiment   Regains   Regiment   Regains   Regiment   Regains   Regiment   Regains   Regiment   R		1 "				1		76,569 14 4	8,000 10 1	f	No expenditure in
Bescons for South Breakwater, Newcostle.   Repairs   Repairs   Constructing.			l	h (	1870				24 10 11	<u> </u>	1882.
Repairs to Newcastle Wharf   Repairs   Constructing   Constructi				li i		Finished					. 1
Footway, Belinger Bridge	Remains to Newcostle Wherf	-	I .							1 .	m.:
Whatf at Warstan	Posturar Rolmona Ruidea	Construction	f .			l i	t	30 76 8	20 16 8		
Bridge, Throuby's Creek, Bullock Island	When to Wenteb	Constructing	1			1 " . 1	į.				
Lake Macquarity   Lake Macqu	whari at waratah	,,,	l	Consell		1 1	1	207 6 2		1 :	1882.
Lare Macogranie   Lare Macog	Bridge, Throsby's Creek, Bullock Island						1	009 15 4	009 15 4		
Lake MACONTARIN.   Improving Entrance to   1878     1878       34,808 7 4   16,889 8 2   1878     1878     1878       1878       1878       1878       1878       1878       1878       1878       1878       1878       1878       1878       1878       1878       1878       1878       1878       1878       1878         1878       1878       1878         1878         1878         1878         1878         1878           1878	Tug and Rocket Apparatus, Lifeboat, Newcastle			11	,,	,,	••••••	033 18 9	033 18 9	1	1
Hay   Wharf and Shipping Appliances   Constructing   Series   Constructing   Series   Serie		ļ.		Revenue.	Į.	. [				h	No expenditure in
HAY. Whaf and Shipping Appliances  Constructing.  Loans  1861  , , , , , , , , , , , , , , , , , , ,						1 i		0.0			1882.
Wharf and Shipping Appliances   Constructing	Improving Entrance to		**********	11 1	1878	,,	•••••	34,808 7 4	16,889 8 2		
Wharf and Shipping Appliances   Constructing	•					1				· .	
What and Shipping Appliances   Constructing   Con	HAY.	1		11 1	ł	i i	.	•	į.	ī	£1,024 14s. 3d. of this
Loans   1861	Wharf and Shipping Appliances	Constructing		j (	,,	,,		2,286 12 0	568 17 1	1 3	Vote Incidental Ev-
Came   Came	11.00 11		}		1 "	"			1		penses. Wharfs. &c
Came   Came	KTAMA			İ							1881-1882.
CLARENGE RIVER.    Improvements at Clarence River Heads				Loans	1861			66.103 8 7	724 14 51		ŀ
Camero   C	Harbour Works	"				" "		,,	7-4 -4 33		
Improvements at Clarence River Heads	CTADENCE RIVER		,			!				j	£11 6s. of this amount
Wharf, Copmanhurst					1860		1	11 0 0 8 0 8	. TO 007 TO 4		was paid from Vote,
Public Wharf, Southgate   7		***		Loans & Con. Rev.			•••••				
Public Wharf, Yamba Towards removing Obstructions, Upper Clarence River Wharf, Ulmarra Public Wharf, Woodford Island Wharfs at Grafton  MORUYA. Northern Breakwater  MANNING RIVER Wharf at Croki Dredge, Tug, and Punts  MOREA, MUERGAM, MUERGAM, Bulleting and Improving Wharf at Croki Umproving Wharf, Drington Point, Murrumbidgee Wharf, Woodford Island Wharf and Shipping Appliances  Improving  MORUYA.  Constructing  Revenue.  Consolidated Revenue.  Revenue	whari, Copmannerst	1 "	1			1	***************************************				" Harris, do., 1002.
Towards removing Obstructions, Upper Clarence River Wharf, Ulmarra	Public Wharf, Southgate	·		11 ~ ,, 1							į.
Towards removing Obstructions, Opper Clarence River Wharf, Ulmarra			• ••••••••		1001	,,			500 4 10	1 70	This amount was naid
Public Wharf, Woodford Island			• • • • • • • • • • • • • • • • • • • •						1,751 8 7	1 :	from Vote, Incidental
Wharfs at Grafton   1881   1,707 5 6   1,673 8 10   1,6	Wharf, Ulmarra	Constructing		Revenue.	1882	,,					Expenses to Wharfs,
Morty   Mort	Public Wharf, Woodford Island	.  ,,			,,	,,			501 2 10		&c., 1882.
Manning River:		.  ,,			_ 1881	,,	•••••	1,707 5 6	1,673 8 10	i	
Manning River:					į.			.		١.	No amondation
Manning River				1	1					. ] &	No expenditure in
Manning River.  Wharf at Croki Dredge, Tug, and Punts  """  """  """  """  """  """  """	Northern Breakwater	,,		Loans & Con. Rev.	1873	· ,,		28,868 17 2	1,787 18 11	Į.	
Wharf at Croki					1			. ,		ŀ	1
Wharf at Croki	MANNING RIVER.	1 .		1.0	1 -		·	, ,			a £105 of this amount
Dredge, Tug, and Punts   1879   Unfinished		.  .,	.		1878	Finished	540 17 ol			1	was paid from Vote of
MURRAY, MURRUMBIDGEE, AND DARLING RIVERS.       Improving Improving Year.       1866 ,   1866 ,   1882 ,   1882 ,   1882 ,   1882 ,   1882 ,   1888			1								Incidental Expenses,
MURRAY, MURRUMBIDGEE, AND DARLING RIVERS.       Improving       1866       1866       164,374 13 2       5,181 7 0m       Murray River this year.         Wharf, Darlington Point, Murrumbidgee Deepening and Improving Yanko Cutting, from the Murrumbidgee       0679 15 4       679 15 4       679 15 4       679 15 4       70m		,,		(Kevenue.)	,		***************************************	-5,090 -7 -	3,5		
Improving	MURRAY, MURRUMBIDGER, AND DARLING RIVERS.				1		1				Murray River this
Wharf, Darlington Point, Murrumbidgee Constructing	1 _ ' .		1	Loans & Con Bay	1866			164.374 12 2	5.181 7 om		
Deepening and Improving Yanko Cutting, from the Murrumbidgee	Wherf Darlington Point Murrymhidges	Constitueting		D. Com. Mer.		1 "				1	,
the Murrumbidgee ,	Decreasing and Improving Vantes Outting from	. Consulationing	1		1002	,,	***********	°/9 <b>*</b> 3 4	V/9 -3 4	j	
MOAMA.  Wharf and Shipping Appliances Improving	Deepening and Improving Tanko Cutting, Iron	1	1 .	Consoli-	-0-0				201 17 69	n	This amount was paid
MOAMA. Wharf and Shipping Appliances Improving   Revenue.   ,, Finished 5,243 7 1   Wharfs, &c., 1882.   TRIAL BAY. Harbour of Refuge , , ,	one murrumoragee	,,	• • • • • • • • • • • • • • • • • • • •		1070	,,	**************	3,391 17 0	391 17 01/	. [	from Vote of Inci-
Wharf and Shipping Appliances Improving	36	1	1		1 .	1. 1		*			
TRIAL BAY. Harbour of Refuge , ,			1		1	73		·			11 110113, 000,, 1002.
TRIAL BAY. Harbour of Refuge , , , Loans & Con. Rev. 1874 Unfinished 49,738 9 4 4,183 0 6		.j Improving		i) (	,,	Finished	5,243 7 I	••••••	······		i
	TRIAL BAY.	1				] ]	,			ľ	1
	Harbour of Refuge,	.  ,,		Loans & Con. Rev.	. 1874	Unfinished	**************	49,738 9 4	4,183 o 6		
		1	1	1	<u> </u>	<u>                                      </u>					• •
								4			

# No. 124 (continued).—RETURN of Public Works—continued.

	·	<u>_</u>							•	
Work, and where situated.	Whether Constructing or under Repair.	Estimated Expense.	Fund from which the Expense is defrayed.•	When Com- menced.	Whether Finished or Unfinished.	If Finished, actual amount of Expenditure.	If Unfinished, amount of Expenditure to 31 December, 1882.	Amount expended in 1882.	Amount expended for Furniture in 1882.	Remarks.
Towards additional Shipping Facilities	Widening and Improving.	£		1877 1878	Finished Unfinished	£ s. d.	£ s. d.	£ s. d.		o No expenditure in 1883
Alteration to Coal Staiths SHELLHARBOUR.	1			1882	,	••••••	259 9 0	259 9 0		p £1,299 16s. of this amount was paid from Vote, Incidental Ex
Breakwater	Constructing			1878 1882	Finished Unfinished	5,001 10 6q	537 19 2	537 19 2		penses, Wharfs, &c. 1880, 1881, and 1882.
RICHMOND RIVER:  Removing Obstructions Public Wharf, Ballina Public Wharf, Lismore Public Wharf, near Casino	,,			1878 1882 1880	)) ))		6,490 13 7 948 10 7 1,283 11 6	629 18 5 948 10 7 163 5 5 <i>r</i>		q No expenditure in 1882  7 This amount was paid from Vote, Incidenta Expenses to Wharfs &c 1882: for erection
Wharf, Coraki	21		Consoli-	,, 1881 1882	)) )) ))		695 12 1 891 15 0' 253 0 0 449 0 0	210 15 58 873 0 0 253 0 0 449 0 0		of Crane and Shed on Wharf.  s£95 15s. 5d. of this amount was paid from
NAMBUCCRA RIVER.  Clearing Obstructions	Constructing		} dated; {   Revenue.	1879 1882 1880	,, Finished	246 17 Ou	1,139 19 10 <i>t</i> 76 16 0	76 16 o		Vote, Incidental Expenses to Wharfs, &c. 1882.
SHOALHAVEN.  Public Wharf, Greenwell Point  Public Wharf, Nowra	,,	••••		,,	Unfinished	957 13 Ov				uNo expenditure in 1882
Wharf, Terrara	33 ··· ···			,,	"		47 9 0 23 0 0	20 0 0	,	vNo expenditure in 1889
MACLEAY RIVER.  Wharf, East Kempsey  Towards further Wharf and Punt Accommodation For Purchase of Land and Construction of a Small Dock, for facilitating the repairs of the Dredge				3, <sup>f</sup>	"	·	455 <sup>1</sup> 9 7 2,550 12 6	55 15 6 989 9 1		
Plant stationed there	Constructing	•••••••••••••••••••••••••••••••••••••••		"	"		608 18 9	499 19 3w		w £8 18s. 9d. of this amount was paid from Dredge Service Vote 1882.
Deck and other works in connection with Docking Establishment	Constructing and in use  Elongation of	••••••		1873	In use since Dec., 1857. Unfinished		33,590 5 3 10,684 15 6x			xNo expenditure in 1882.
Workshop and other Buildings Docking Vessels and other Contingent Expenses, 1881 1882 Fitzroy Dock, Salaries to 1870	,	••••••	Con. Rev.	1882	Finished Unfinished	3,346 9 4	9,735 4 2 3,197 8 0	1 8 4 78 5 0 3,197 8 0		
,, 1882	Nearly all erected and in use Constructing	••••••			Finished Unfinished	43,430 15 6	1,150 0 0 12,314 3 1 <i>y</i> 2,148 12 8	1,150° 0 0		yNo expenditure in 1882.
WATER SUPPLY. Sydney Providing Water for Country Towns	,,	······	Lonns	1880 1879	"		425,765 12 0 60,239 6 1	297,248 15 3 31,035 12 6		
Surveys in connection with Water Supply for Sydney, Newcastle, Maitland, &c Purchase of Dams, Temora, Water Supply for	•••••	••••••	Consoli- dated Revenue.	;,,	,,		15,943 4 11			
domestic purposes	'		J(I	1882	<b>"</b>		1,767 5 6	1,767 5 6		

MISCELLANEOUS.	1 1	1	. 1	1	1	1	1	
Harbour Surveys, 1881		ו וו	1881 Finished	1,965 15 9		40 5 10		,
,, 1882		i ii	1882 Unfinished		2,013 19 9	2,013 19 9		l l
. Incidental expenses to Wharfs and other works		1 11	1880 "		14,653 12 2	741 8 11		
,, ,,	1 ,		1881 ,,		12,122 13 6	f 38 13 8		•
,,		1 11	1882 ,,		11,559 2 6	11,559 2 6		
Bringing Water from Campbelltown Reserve into the Town		1 11	1879 Finished	520 13 2		32 17 8*		* This amount was paid from Vote, Incidental
Public Wharf at Cape Hawke	. Constructing	Consoli-	"	866 9 0†			;······	Expenses to Wharfs.
Road and Store, Bowral, Karuah River	. ,, :	}_dated {	1882 Unfinished		8r 14 o	81 14 0		&c., 1882.
Beacon, Port Macquarie		Revenue	1879 ,,	*******	0 15 01		· · · · · · · · · · · ·	† No expenditure in 1882.
Public Wharf at Pitt Town	· ,, · · · · · · · · · · · · · · · ·	1 !!	1881 ,,		603 8 9	596 3 1		! No expenditure in
Public Wharf, Morton's Creek, Hastings River	. ,,	! !!	,, ,,		17 0 6	14 12 6	,	1882.
Bellinger River	Improving navigation of	1 ! !	1882 "		783 4 11	783 4 11		·
Wharf Accommodation, Bellinger River Heads	Constructing		,, ,,		9 1 6	9 1 6	. [	. 1
Tweed River	. Improving navigation of	1 11	,, ,,	***************************************	302 19 0	302 19 0 407 0 28		§£7 0s. 2d. of this
Wharf, Bulladelah, Myall River	Constructing	) q	" " "		407 0 2			amount was paid
PUBLIC BUILDINGS, &c.				121,701 17 7	1,776,179 15 3	596,332 7 4		from Vote, Incidental
Sydney.	- ·		-00- 75: : 1 3					Expenses to Wharfs, &c., 1882.
Agricultural Hall	. Repairs		1882 Finished	62 5 7	***************************************	62 5 7		, 2002.
Amsterdam Exhibition Commission—Office of		] []	,,	1 1 0			10 12 6	
Art Gallery	Alterations	!!!	" " …	228 5 3	,	228 5 3 116 17 9	65 6 8	j
Artillery Barracks	Repairs	] }	,, ,,	116 17 9	************		34 8 2	ŀ
Attorney-General's Office	, Fullibuic	[ ]	" " "	22 6 10			64 10 10	
Datasia Gandana Diddinas		11	,, ,,	176 13 1	***************************************		31 15 0	1
0	'  " "   '		), ··· ), ···	358 13 2	***************************************		17 . 3 10	
Cincular Organ	" " …	1 1		38 3 11		38 3 11	-, 3 - 0	ı
Circular Quay Circular Quay Morgue	, .,	1 11	, ,, ,,	22 14 1		22 14 1		•
Clerk of the Peace—Office of	,,	1 . []	,, ,,	3 i 6			12 14 0	
Colonial Architect's Office	1 " ,	1 11	", " ",	662 16 11	,	662 16 11	88 16 9	1
Colonial Secretary and Public Works Office	431 2 2 2 2 2 2	1. 11	,, ,,	922 I O		922 1 0 4	98 15 8	1
Commodore's Residence	TO	1 1	,, ,,	*******			36 0 0	
Coroner's Office	. Repairs	1 1	,, ,,	8 17 7		8 17 7	1	
Crown Law Office	. ,,	1 11	,, ,,	93 8 9			51 9 9	į
Cumberland-street Lock-up	,,	Consoli-	ا رز ا در	10 9 10	• • • • • • • • • • • • • • • • • • • •	10 9 10	ļ	1
Custom-house		dated	,, ,,	224 7 7	,		19 4 0	ì
Darlinghurst Court house		Revenue	,,	88 12 1			23 17 0	i
$n_i$ , $n_i$ , $n_i$ , $n_i$ , $n_i$	. Additions 1,600	120,022	" Unfinished		1,770 0 0	1,770 0 0	1	ŀ
" Gaol	Alterations, &c	! !!	" Finished	2,418 0 9	•••••	· · · · · · · · · · · · · · · · · · ·	19 14 2	
" Lunatic Reception-house	Repairs	[1	» ··· » ···	463 5 2			26 15 2	
", Police Station	" " " " " " " " " " " " " " " " " " " "	; !!	" " "	37 11 10	***************************************	37 II IO 2 O IO	0 16 6	1
Dawes Point Barracks Distilleries Office	' ' ' ' ' ' ' ' ' ' ' ' ' ' ' ' ' ' ' '	]	" "	11 10 10	••••••	11 19 10	0 14 6	j
D'at the Count		} •	,, ,,	36 10 4			14 16 0	
D. T. 3 6-	'l ''		,, ,,	135 4 1		135 4 1		į
	Gas-lighting	1 11	,, ,,	332 6 8		332 6 8	1	
Fisheries Commission Office	Furniture	1	"				13 12 4	. !
Flagstaff Hill	Repairs	1 1	,, ,,	, 136 6 7		136 6 7		· .
,,	Drainage		1880 Unfinished		. 900 0 0	150 0 0		
" ··· ··· ··· ··· ···	. Enclosing 3,500	.	1877 ,,		4,500 0 0	350 0 0		<b>i</b>
,,	. Gas-lighting	1 ' 11	1882 Finished	13 0 0		13 0 0		l.
Fort Macquarie	Repairs	1	,, ,, '•	8 13 8	••••••	8 13 8	2 3 0	ľ
Fort Phillip Signal Station	. ,,	! !!	,, ,,	386 12 0			5 5 7	i
Free Public Library			" " "	372 19 11			62 9 3	
New	Purchase of site	Accd. Surplus	1881 Unfinished		30,097 18 7	587 18 10	ابيعي	
Garden Palace		} Con. {	1882 Finished	171 15 3 330 8 9	••••••		00 8 4	*
General Post Office	Superstructure 112,000	S Revenue.	1881 Unfinished		20 807 10 0		• ]	į
". Extension of	T T T 1	Accd. { Surplus. }			32,835 0 0	22,307 10 0 1,200 0 0	ļ	1
<b>,</b> , , , , , , , , , , , , , , , , , ,	. Iron-work 24,000	, ~mpius. (	" " "		4,400 0 0	1,200 0 0	I	1
<u> </u>	<u> </u>				· · · · · · · · · · · · · · · · · · ·			
•		•						

# No. 124 (continued).—RETURN of Public Works—continued.

<u> </u>	1		.1	1 .	1	1	<del></del>	<del> </del>		······································
Work, and where situated.	Whether Constructing or under Repair.	Estimated Expense.	Fund from which the Expense is defrayed.	When Com- menced.	Whether Finished or Unfinished.	If Finished, actual amount of Expenditure.	If Unfinished, Amount of Expenditure to 31 December, 1882.	Amount expended in 1882.	Amount expended for Furniture in 1882.	Remarks.
PUBLIC BUILDINGS, &c.—continued.					1 1					
SYDNEY—continued.		£		1		£ s. d.	ا د . ه	o 1		
	Erecting	3,400	Accd. Surplus	1881	Unfinished		£ s. d.	£ s. d.	£ s. d.	
A	1	• • •	and Con. Rev.	1882	Finished	-0	4,494 5 5	4,194 5 5	•••••	
George street South Police Station Government Analyst's Laboratory	1 mg *			1	Unfinished	38 15 3		38 15 3	**********	
Government House	1	550		,,	Finished		500 0 0	500 0 0		
" Stables	: - ı	•••••		,,	1	507 19 6	•••••	507 19 6	532 10 9	
Governor's Guard House		•••••		"	" …	132 12 7 14 6 2	••••••	132 12 7 14 6 2	5 2 9	
Government Printing Office	1 4 9	************	1) [	,,	,,	814 6 0	•••••			
,,	4 3 3 3 4 4	20,000		,,	Unfinished	•			76 4 9	
Harbours and Rivers Department	1 1	20,000		,, ···	Finished	***************	2,000 0 0	2,000 0 0	6	
Haymarket Post and Telegraph Office	1 m ·				1		**********	***************************************	61 5 7	
Health and Emigration Office		* ***********		,,	,,	0 /	***************************************	11 3 9	778 0 77	
Hyde Park	1 20 "	••••••	Consoli-	", …	,,	U, U		37 3 I	118 3 11	
33 ··· ··· ··· ··· ··· ···	1 ~ ` 11 1 2		dated	l "	"	19 15 0 531 10 7		/ /	•••••	
", Benevolent Asylum	I D	*******	Revenue.	l "	" …	325 4 4	***************************************	531 10 7		
Immigration Barracks		***********	200,0200	. ,,	,,	76 r 3		3 <sup>2</sup> 5 4 4	80 3 4	
Insolvency Court		•••••		1		7 1 4		7 1 4	80 3 4	
Inspector of Charities—Office of	Furniture	••••••		ļ. <i>"</i>	] "		******************		1 10 0	,
Inspector General of Police—Office of	1 1			l "			*******************	• • • • • • • • • • • • • • • • • • • •		
Residence of	Repairs			,,	,,	19 2 7	******************	19 2 7	1 3 3 - 1	
Inspector of Stock—Office of		**********		,,	,,	6 14 6		6 14 6	2 5 0	•
Justice Department	,	•••••	11.	,,	,,	84 14 5		84 14 5	85 8 3	
Kent and Argyle Streets Police Station	Tar-paving	•••••	11 1	,,	"	27 3 3	·····	27 3 3	05 0 3	
Kent and Bathurst Streets ,,	Erecting	1,400		,,	Unfinished		400 0 0	400 0 0		
Lands Department	1 m	-,,	j   [	,,	Finished	110 18 9		110 18 9	184 15 11	
Lands Office – New	1 777 1 1 1 1		Accd. Surplus		,,	30,334 0 11		12,781 5 2	5,662 13 0	
Manager of Asylums—Office of	1 1		) . (	1882	,,	. 39334		,/0" J -	10 15 0	
Marine Board	Repairs			.,, ,	,,	1 7 10		1 7 10	23 2 2	*
Master-in-Equity	_	******		,,, ,,,	,,	4 7 7		4 7 7		•
Mines Department	,,		li li	,,	,,	16 15 0	•••••	16 15 0	214 16 0	•
Mint	,,			,,	,,	37 9 4	•••••	37 9 4		
Museum				,,	,,	79 15 0		79 15 0		
Naval Depôt	1			,,	,,	42 6 6		42 6 6	5 17 6	
Money Order Office?	Furniture		i   j	,,	,,			*******	41 5 6	
Observatory	Repairs			,,	,,	102 11 4		102 11 4		
Ordnance Stores	,,	•		,, ,	,,	5 0 0		5 o o	3 17 9	•
Parliamentary Buildings	Alterations, &c		[ ]	,,		5,689 8 9		5,689 8 9	686 18 4	
,, ,,, ,,, ,,, ,,, ,,, ,,, ,,, ,,, ,,,	Lighting and extinguishing gas	• • • • • • • • • • • • • • • • • • • •	Consoli-	,,	,,	70 0 0		70 0 O		
Parliamentary Draftsman's Office			dated	,,	,,		***************************************		0 12 6	
Police Depôt	Repairs		Revenue.	,,	,,	207 13 6		207 13 6		
Prince Alfred Park		. 2,200		,,	Unfinished		460 o o	460 o o	••••	i
Prisons Department	Repairs		•	,,	Finished	3 3 8		3 3 8	14 19 5	
Public Instruction Department		• • • • • • • • • • • •		l } ,,	,,	81 14 0	••••••	81 14 0	1,143 0 10	•
Queen's Place		• • • • • • • • • • • • • • • • • • • •		,,	¦ ,,	126 12 9	•••••	126 12 9		
Queen Victoria Statue			<del> </del>	,,	Unfinished		1,500 0 0	1,500 o ó	2 7 2	•
Railway Department	Repairs		.	,,	Finished	30 0 11	•••••	30 0 11	173 13 3	,
Registrar General's Office	,,	•••••		,,	,,	116 1 1		116 1 1	55 14 10	
Roads and Bridges Department	,,	••••	[1]	,,	,,	37 <sup>.</sup> 8 o	•••••	37 8 0	97 6 5	
Sheriff's Office	, , , , , , , , , , , , , , , , , , , ,	•••••		,,	,,	1 1 3 444 12 8	••••	1 1 3	22 0 3	
Shipping Office—Austin's Buildings			'	,,		444 12 8		444 12 8		
Small-pox Doctor's Residence	Repairs	• • • • • • • • • • • • • • • • • • • •	[] []	,,	1	94 12 11		94 12 11		
Stamp Office	,,		リーし	ا ,,	ا روا	50 19 3	•,	50 19 3	20 17 4	i
i			-		-	0 (				

State Children's Relief Office Stores Department—Austin's Buildings Supreme Court Surveyor-General's Office Sydney (South) Morgue Telegraph Office—Head Office University Do Victoria Barracks Do Victoria Park Water Police Court William-street Post and Telegraph Office Coffins for Paupers	Alterati Repairs  "" "" "" "" "" "" "" "" "" "" "" "" "	ing	Revenue.	33 3 33 3 33 3 33 3 34 3 35 3	Finished Unfinished ',' ',' ',' Unfinished Finished  4,, ',' ',' ',' ',' ',' ',' ',' ',' ','	293 10 10 30 4 3 25 16 11. 1 10 0 198 6 10 774 17 10 1,943 15 9 238 15 0 608 8 7 41 7 6	325 14 4	325 14 4 293 10 10 30 4 3 25 16 11 1 10 0 198 6 10 774 17 10 1,951 0 0 1,543 15 9 238 15 0 258 8 7 41 7 6	230 4 439 19 519 4 7 3 11 7 89 0 78 18 1 57 2 20 13	0 0 0 1 1 1 2
Sydney Streets	Gas-ligh	iting	1	,,	',,	479 7 6	***************************************	479 7 6		
SUBURBAN. BOTANY. Cable Station, La Perouse	Erecting	g 3,978	Accd. Surplus	1881	,,	5,452 2 6	,	3,802 2 6		
Custom House	Repairs		Con. Revenue	1882	,,	50 9 5	******	50 9 5	1 10	0
Fortifications, Bare Island Sanatorium, Little Bay	Constru		Loans		Unfinished Finished	I,IOI O 2	14,511 10 0	10,332 0 0	710 0	9
Bradley's Head.	Donaina	[	Consoli-			, ,, ,,			ľ	
Barracks	Repairs		Revenue.	,,	,,	3 9 11		3 9 11		1.
Lunatic Asylum	77		Accd. Surplus	,, 1880	Unfinished	57 8 0	- /	57 8 0	34 10	0
CAMPERDOWN.	Erecun	205,000	Accu. Surplus		. [		142,119 2 10	62,765 13 6.		
Lock-up Cockatoo Island.	·· ··· ,,	1,700	D (L	1881	Finished	1,346 8 3	••••••	146 8 3.	10 10	0
Mr. Cowper's Residence	Repairs			1882	,,	97 4 7		97 4 7		
Reformatory for Girls	,,			,,	,,	72 13 0	•••••	72 13 0	7 12	۰
Lock-up	,,			,,	,,	5 10 o	*******	5 10 0		
Do	Additio	ns 560		" :	Unfinished		200 0 0	200 0 0		
Barracks	Repairs			,,	Finished	11 14 0	••••	11 14 0		
Torpedo Station GLADESVILLE.	,,			,,	"	38 13 3	***********	38 13 3		
Lunatic Asylum	,,	'	11 11	,,		915 12 10		915 12 10	184 18	9
1. 5	Erectin	J 1 J /	Consoli-		Unfinished Finished	414 14 10	34,750 8 9	2,450 8 9		
GLEBE:	" "		Revenue.	1002	THISHCH		•••••	414 14 10		
Lock-up	Erectin	g 2,250	The series	" …	,, ,	2,557 5 0	••••	2,557 5 0	13 5	0
Abattoirs					Unfinished		400 0 0	400 0 0		
Bridge				,,	Finished	14 13 9		14 13 9		
m-1	Repairs	T .		,,	,,	17 0 0 38 1 4	***************************************	17 0 0 38 1 4		
GOAT ISLAND.	., ., ,, -			,,	,,				1	
Magazine	·· ···\ "	••• ••• ••••••••	11 11	" …	,,	304 14 0	······	304 14 0		k
Police Station	77	g 2,000		1881	Unfinished	6 16 8	1,800 0 0	6 16 8 1,510 0 0	-	
D	Repairs	•••		1882	Finished	· 30 15 1		30 15 1	3 2 6	6
<u> </u>		,	1							

No.	124	(continued)	.—RETURN	of Public	Works-continued
T10.	TOT A	(oonoonoaoa)	,. <u> </u>	OI TODDIO	TT OLLES CONCONTRACT

							1 (continuou		,	<del>,</del>		· · · · · · · · · · · · · · · · · · ·			· · · · · · · · · · · · · · · · · · ·
Work, and wh	nere situa	ted.	•		Whether Con or under r		Estimated Expense.	Fund from which the Expense is defrayed.	When Com- menced.	Whether Finished or Unfinished.	If Finished, actual amount of Expenditure.	If Unfinished, amount of Expenditure to 31 December, 1882.	Amount expended in 1882.	Amount expended for Furniture in 1882.	. Remarks.
DEEDY TO DEELY DAY	•~~ ^		_				1	1		1	,	•		1	
PUBLIC BUILDIN NEWTOWN	GS, &c	.—conti	nued.							1					
				'			£				£ s. d.	'´£ s. d.	£ s. d.	£ s. d.	ļ
Court-house	•••	•••	• • •					[]	1882	. Finished			• • • • • • • • • • • • • • • • • • • •	500	
Lock-up		•••	• • •		Repairs	.,			,,		7 17 11		7 17 1.1		
Post and Telegraph Offi	ice	•••	•••	• • • •	Alterations	•••	. 365		٠٠ ,,	. Unfinished	,	125 0 0	125 0 0		
NORTH SHORE.			1	ì	, , , ,			[] . [							}
Police Station	• • •		. • • •		Stable	•••		}  !	,,	. Finished	19 4 0	***************************************	1940		Í
PARRAMATTA.					- ·						_			1	
Benevolent Asylum	•••	•••	•••	••••	Repairs		• •••••		,,	.,,,	7 13 6	••••	7 13 6	14 1 5	
Court-house Gaol		•••	•••	•••	"	•••	• •••••		,,	• ,,	63 15 0	•••••	63 15 0	1 13 6	
TT24-1	•••		•••	•••	A 3 3 2 4 4 4		• • • • • • • • • • • • • • • • • • • •	{	,,		977 8 2	••••••	977 8 2		
Tarantia Alaran	•••	• • •	•••				. 1,500	Consoli-	1881		1,058 18 1		458 18 1	5 5 0	[ f
Lunatic Asylum Do	•••	•••	•••		Temporary	U	0 ,0	} dated <	1878	Unfinished		37,400 0 0	6,150 0 0		]
D <sub>a</sub>	•••	•••	•••					Revenue.	1882	Finished	1,235 4 4		1,235 4 4	412 14 0	<b>,</b>
n.	••• ,	•••	•••		Alterations			[]	1881	. Unfinished	••••	5,084 2 6	2,784 2 6		]
7)-	•••	•••	•••		Cottages, &c		• • • • • • • • • • • • • • • • • • • •		1882	1		2,265 0 0	1,715 0 0		
D.	•••		•••		Fire-engine Purchase	r ittings		[] !	1	Finished	250 18 7		250 18 7		1
סע	•••	•••	•••	••••	and Gro	or mous	е	11 1	,,	,,,,,,,,,,,,,,,,,,,,,,,,,,,,,,,,,,,,,,,	750 0 0	••••••	750 0 0		! I
Police Station					Repairs					1			6		1
Post and Telegraph Office		•••	•••		-			11 1	٠٠٠ وو	. " …	4 13 6	••••••	4 13 6	i	
Protestant Orphan Scho		•••	•••	•••		•••			,,	1 "	47 17 10	*************	47 17 10	76 0 0	
Roman Catholic Orphan	n Sahaal	 !	•••	• • • • }	"	•••			, ,,	·  », ···	101 14 1	***************************************	101 14 1	56 9 2 174 I 10	1
Do do	п юспоот		•••	• • • • • • • • • • • • • • • • • • • •	Additions		6,000	]	1880	. Unfinished	244 19 6		244 19 0 850 0 0	174 1 10	1
PORT JACKSON.		•••	•••	••••	Additions		. 0,000		1880		*** *** *** *** * * * * * * * * * * * *	5,150 0 0	050 0 0		}
Fortifications					Constructing	7	. 21.000 & schedule	Logne	. 1882			5,560 15 4	5,560 15 4		
· Ship "Vernon"					<b>m</b> · -	··· ··	1	5	-	Finished	428 17 4	5,500 15 4	428 17 4		,
PYRMONT.		•••	•••	•••	жоршть		'		,,	. I mishea	420 17 4		420 17 4		
Police Station				1	,,				<b>.</b>	1 .	7 7 11	,		16 5 0	1
RANDWICK.	•••	•••	•••		"	***	·  ••••••		,,	. ,,	/ / 11	` ·····	7 7 11	10 3	
Lock-up					Erecting		1,400		<b></b>		1,711 18 0		1,711 18 0		1
REDFERN.	•••	•••	•••		Trooting	•••	1,400	]	,,,	' " "	1,/11 10 0		1,,711 10 0		Į į
Court-house		•••			Repairs				,	. ,	118 1 10		118 1 10	.40 9 3	. 1
Police Station								<b> </b>	"	, ,,	5 17 4		5 17 4	5 5 0	
Post and Telegraph Offi-	ce				Erecting	•••	3,000	li i	,,	Unfinished		2,672 0 0	2,672 0 0		1
ST. PETER'S, COOK'S RIVE	R.		•••	- 1		•••	3,,,,,	] [	" "		•••••	2,0/2 0 0	2,0/2 0 0		
Lock-up ·					,,		. 1,850		,,	. ,,		1,040 0 0	1,040 0 0		ļ ·
South HEAD.					,		1 , ,		"	,		,,,,,	-,		
Barracks					Repairs			Consoli-	,,	Finished	30 12 7		30 12 7		
Hornby Lighthouse			•••		-			} dated {	,	. ,	rog		109	[	
Macquarie Lighthouse							. 15,000	Revenue.	1880	Unfinished		11,527 5 10	3,955 8 8		
Dο			•••		Half cost layin	g on Gas .			1882	Finished	1,211 1 0		1,211 1 0		, ,
Signal Station						··· · · · · · · · · · · · · · · · · ·		` · ·	<b>,,</b>	. ,,	132 15 7		132 15 7		1
Shaftesbury Reformator	·y	•••			,,				,,	.  "	307 10 5		307 10 5	15 8 0	1
$\mathbf{D}_{0}$		•••			Gardener's C	Cottage	. 300		,,	. Unfinished		300 0 0	300 0 0	·	] '
SPECTACLE ISLAND.				- 1		_			1 "	í i			-		1 .
Magazine		4.4 4	•••		Repairs			j	,,	Finished	131 1 10	*******	131 1 10	0 13 6	
SPRING COVE.	ı							• [	1			, •			1 .
Quarantine	•••		• • •	• • • •	Wall				,,	Unfinished	*************	20 0 0	, 20 0 0	182 5 0	1
STANMORE.														1 .	,
Police Station	•••	•••	***		Repairs	•••	************		,,	Finished	0 9 11		, 0911	15 13, 6	1
WATSON'S BAY.					•					' '			-		
Police-Station	***	•••	•••		,,	'	.  <b></b>	IJ. i	J ,,	.l <b>,, .</b> [	10 0 0	,,,	10 0 0	0 18 6	] .
							-	-		`					•

WAVERLEY.		1			1	ſ		1		,	} .	1	ſ	,	· 			
Lock-up	•••					Erecting			. 1,700	l) (	1882	Finished	1,824 2 0	*****	1,824 2 0			1
WILLOUGHBY. Police Station						Fencing, &c	·		270	.	<b>,,</b>	Unfinished		120 0 0	120 0 0	2	15	6
WOOLLAHRA.			•••	•••					,		1 "				, ,	3	- J	Ť
Police Station	•••		•••	•••	•••	Wall, &c.		•	400		,,	Finished	442 12 4	······································	442 12 4	19	4	0
Woolloomooloo.	•								· .	[ [·	1							
Lock-up	•••	•••	•••	•••	•••	Alterations	`	• • • •	***************************************	[ ] [	,,	,,	136 11 0	•••••	136 11 0			
1									,					,				
<u>.</u> .										[ [	}				,			1
	OUNTE	RY.										1			•			
ALBURY.										1 1	'		_	,				
Court-house						Repairs	• • •	•••	,		,,	,,	63 2 0		63 2 0	4	3	6
Foreman of Works	Office			•••		,,	• • •				,, ,,,,	,,	0 17 0		0 17 0			
Gaol	•••		•••			Additions	• • •	• • • •	9,000		1879	,,	12,284 11 6		1,534 11 6	434	13 1	이
Lands Office	• • •	•••	•••	•••		Furniture				{	1882					II	17 1	이
Police Officer's Qua	arters		٠	• • •					460	[ ]	,,	. Unfinished		154 0 0	154 0 0			1
Police Station	• • •			•••		Repairs	•••				,,	Finished	25 4 6		25 4 6			İ
Post and Telegraph	a Office					,,	• • •	•••		ii - I	,,	,,	27 15 0		27 I5 O			
APPIN.											1	,		,				
Lock-up						,,		• • • •			,,	,,	2 5 0		250	9	14	1
ARAKOON.						l				] [	1	1.		,				1
Police Station				•••	•••	Erecting			***************************************	11 . 1	1881	,,	809 12 0		184 12 0			i
ARMIDALE.						_							'	,				
Court-house	• • •		•••	•••		Repairs	• • • •				1882	,,	15 0 0		15 0 0	4	2	9
Police Station	<i>!</i> ···		•••	• • •		,,			*	]	,,	,,	11 15 4	,	11 15 4	0	5	8
BALLINA.																		
Court-house	•••	•••	•••	•••		Erecting	•••	• • • •	3,750		,,	Unfinished	· · · · · · · · · · · · · · · · · · ·	1,050 0 0	1,050 0 0	35	3 4	4
Balranald.		•								ا ند ا								
Court-house	•••	• • •				Repairs	•••			Consoli-	,,	Finished	134 10 0		134 10 0		-	6
Lands Office				•••		Furniture		•••	*	} _ dated	,,	,,				21	12 I	I
Police Station					٠	Repairs		• • • •		Revenue.	,,	,,	19 0 0	***************	19 0 0	-		
Baradine.										[] [	i							
Court-house			• • • •	•••	• • • •	Furniture				l l	., ,,	,,				21	II	3
Barraba.		• .								[ ]	1							
Court-house	•••		•••			.,,	•••				,,,	,,				48	10	0
Police Station	•••		•••			Repairs		• • • •	***********		,,	,,	34 10 0		34 10 0			İ
Post and Telegraph	1 Office		•••	•••		Erecting	•••	•••	1,800	l'i i	,,,,,,	,,	2,188 o o		2,188 O O	5	I (	이
BARRANJOEY.		,							• '		, ,		_	*				
_ Light-house						Repairs			***********		,,	,,	69 15 7		69 15 7			i
BARRINGTON.				•						'								
Court-house			•••	•••	•••	Furniture	•••		•••••	]	,,	,,	•••••			0	I.	4
BATEMAN'S BAY.										[				•	•			
Court-house	···· .		•••	•••		,,		•••	•••••	[]	.,,	,,				2	14	၁
BATHURST.								j		]	1	1		,	1	_	_	
Court-house	• • •	• • •	•••	•••	••••	Repairs	٠		••••••	].	,,	,,	10 7 9		10 7 9		6	•
Gaol	•••	•••	•••	•••	••••		• • •	·	•••••	[ ]	,,,	,,	144 13 5		144 13 5		_	0
Lands Office	• • •	•••	•••	•••	• • •		• • •	••••	•••••	[] <b>!</b>	,,	,,		• • • • • • • • • • • • • • • • • • • •	••••	3	0 (	၁
Police Station	•••	•••	•••	•••	•••	Repairs	• • •	• • • •		]	,,	,,	16 9 4	•••••	16 9 4			1
Post Office	•••	***	•••	•••		_ "~ ···		•••	•••••		,,	l"···	50 0 0	· · · · · · · · · · · · · · · · · · ·	50 0 0			
Public Buildings	•••	••• .	•••		• • •	Iron Railing	g, &c.		2,500	[] [	,,	Unfinished	••••	2,150 0 0	2,150 0 0			
Bega.											00							
Court-house	'	•••	•••	•••	•••	Additions		•••	2,500		1881	Finished	, ,	••••••	2,034 0 2	I	17	၁
Police Station		•••	•••	•••	•••	Fencing, &c		•••	•••••		1882	,,		· · · · · · · · · · · · · · · · · · ·	321 7 0			
Post and Telegraph			•••	•••		Repairs	•••	•••	•	[ ]	,,	,,		•••	21 15 0			اـ
Public Instruction	Office	•••	•••	• • •	••••	Furniture	•••	•••			799 ***	,,	···· <b>****</b>			4	15	5
Bendemeer.				•		l		ļ										
Court-house	• • •	• • •	••• (	•••	• • • •	Repairs `		•••	•••••		,,	,,	,23 10 0	•••••	23 10 0			
BEN LOMOND.										l i					İ			1
Police Station	•••		•••	,	• • • •	Erecting	•••	•••		IJ	J » . •••	,,	425 0 0	***************************************	425 0 0			
<u>.l</u>						J	٠.	Į.		1	<u>'</u>							<u> </u>
										<del></del>								

No.	124 (	continued	).—RETURN	of Public	WORKS-	-continued.
-----	-------	-----------	-----------	-----------	--------	-------------

Work, and where situated.   Whether Constructing   Patinated Expenses.   Brown which   Expenses is not observed   Expenses   Commitmated to the Expenses			<del></del>						}		Fund			70.71	If Unfinished,		Amount	1
BERRIMA   Gaol	Work, a	and wher	re situat	ted.	•				g		from which the Expense is	Com-	Finished or	actual amount of	amount of Expenditure to		expended for Furniture	Remarks
Gold   Repairs   Police Station   Poli		LDING	S, &c.	. <del>`</del> conti	nued.					£				£ s. d.	£ s. d.	£ s. d.	£ sd.	
Police Station   Poli	Gaol	<b>.</b>	•••	•			Repairs			******		1882	Finished	280 11 10		. 280 11 10	0 10 0	
Court-house   Furniture   Court-house   Fu	Police Station			•••	•••		,,					1			1	,		
BINGERA   Court-house   Repairs   dated Revolue   This bed   Revolue   Repairs   Court-house   Repairs   Court-house   Repairs   Court-house   Repairs   Court-house   Repairs   Court-house   Repairs   Court-house   Repairs   Court-house   Repairs   Court-house   Repairs   Court-house   Repairs   Court-house   Repairs   Court-house   Repairs   Court-house   Repairs   Court-house   Repairs   Court-house   Repairs   Court-house   Repairs   Court-house   Repairs   Court-house   Repairs   Court-house   Repairs   Court-house   Court-house   Repairs   Court-house   Court-house   Repairs   Court-house   Court-house   Repairs   Court-house   Court-house   Repairs   Court-house   Court-house   Repairs   Court-house   Court-house   Court-house   Repairs   Court-house		•••		•••		•••						,,	,,		,	1 14 4		
Court-house   Repairs   Revenue.   Revenue		•••	•••	•••	•••	•••	Erecting	•••	•••	2,000		,,	Unfinished	************	342 0 0	342 0 0		
Police Station   Braining   Breeting   2,000   Blaining   1881   3   1,339   10   0   914   10   0   104   10   0   104   10   0   0   104   10   0   0   0   0   0   0   0   0		•••					Repairs		- 1				1					
Court-house   Repairs   Repairs   Repairs   Repairs   Restand Telegraph Office   Erecting   2,000   Rev.   Repairs   Restand Telegraph Office   Repairs	Police Station	•••															3 0 0	,
Police Station		•••					Repairs			•••••		1882	, ·	104 10 0		104 10 0		•
Boat Harmoure.   Count-house   Furniture		 h Office	•••	, •••		- 1	,, Erectiná			• • • • • • • • • • • • • • • • • • • •			,,	6 0 0		600	68 70 7	r .
Pilot Station   Repairs	BOAT HARBOUR.	и ощее	•••	•••	•••	• • •	_	•••		2,000	Con. Rev.		<b>"</b> ···	2,401 0 0		1,011 0 0	00 19 5	
Bog Gabri   Court-house   Furniture   Court-house   Furniture   Court-house   Furniture   Court-house   Furniture   Court-house   Furniture   Court-house   Furniture   Court-house   Furniture   Court-house   Furniture   Court-house   Furniture   Court-house   Furnitur				•		:			- 1		{		l				3 7 0	
Police Station							,		İ				,	_		_	60 0 4	
Bombala   Court-house   Erecting   4,800   1881       250 0 0   150 0 0	Police Station	•••				•••						,,		264 14 0	••••	264 14 0	4 5 0	•
Bombala	,, ,								- 1								64 5 9	
Booligal.   Court-house   Furniture     1882							Erecting			4.800		1880						
Post and Telegraph Office Erecting 2,000  BOURKE.  Court-house	Booligal.		-				J			,,				•	,			
Court-house	Post and Telegraph											1		_			10 10 3	
Gaol					•••		Furniture		;				••				280	
Post and Telegraph Office Furniture   7			•••	•••			Repairs					,	,,	92 6 5	,	92 6 5°		
Bowns.	Post and Telegraph		•••				Furniture					1						
Police Station Additions Revenue.	Bowna.	•••		•••	•••	•••	"	•••	•••			,,	,,	••••••	•••••		28 18 3	
Braidwood.		•••	•••	•••	•••		Additions	•••	•		Revenue.	,,	,,	369 8 o		ვ69 8 ი	ļ	
Gaol Repairs	Gaol	•••		•••							ļ ;	,,	,,	3 17 6		. 3 17 6		
Post and Telegraph Office Repairs Repairs I 7 2	Post and Telegraph	Office	•••									1 1					12 3 6	
Brankton.  Court-house Furniture				·	•••		Furniture										17 12 0	
Brewarrina.																	·	
Post and Telegraph Office Repairs	Post and Telegraph					•••	Repairs					1 '' 1					10 10 0	
Buckley's Crossing. Court-house Additions Unfinished	Court-house	•••		•••	•••		Additions					[ ,, <u>[</u>	Unfinished		200 0 0	200 0 0		
Bulli.					. di													
Police Station									- 1			1 '' 1					•	•
BUNDARBA.										.				İ				•
Court-house Furniture	Court-house	•••	•••	•••	•••	اا	Furniture	··· ·			ا) ا	ا ,,ا	,,	l			1 0 0	•

Bungendore								İ	. 1	) 1	٦ ·	1	i	1		I		1	
Court-house			*** :			Repairs				i i	,,	. ,,	118 19 0		118 19 0			ŀ	
BULLOCK ISLAND.			,			-				· ·	"	,,						- 1	•
Custom-house					i						,,		5 0 0		500			1	
Police Station					•••	,,				1	1 "	. ,,	12 0 0		12 0 0				
CAMDEN.	•••	•••	•••	•••	••	,,	•••		•	}	,,	. ,,	12 0 0	••••••	12 0 0				
						E				i i		,						.	
Court-house	0.00	• • •	•••	•••	•••	Furniture	•••		•••••	1 1	,,	. ,,		***************************************	***************************************		5 (		
Post and Telegraph	Office	• • •	•••	• • •	•	Erecting	•••		1,500	i i	1881	. ,,	1,816 18 4		866 18 4	42	0 ;	3	
CAMPBELLTOWN.										[· ·			İ	1					
Court-house				• • •		Furniture				\ \ \ \ \ \ \ \ \ \ \ \ \ \ \ \ \ \ \	1882			••••••	******	4 1	0 0	0	
Post and Telegraph	Office			'		Erecting			2,500		,,	. Unfinished		1,147 12 6	1,147 12 6	i .			
State Nursery				•••		Furniture	·			1 3	,,	. Finished	************		******************	10 1	0 6	6	
CANDELO.								- 1			"							Ť	
Post and Telegraph	Office		•••			Erecting			600		,,	. ,,	851 13 6	*******	851 13 6	TE	2 (	١	
CANNONBAR.		•••	•••	•••							1 "	" "	03. 23 0		, 031 13 0	15	J :	9	
Post and Telegraph	Office								1,500		1881		T 207 0 0	l .	805 0 0			1	
CANOWINDRA.	Още		•••	••••	• • • •	,,	•••		1,500	1	1 1001	. ,,	1,395 0 0	••••••••	825 0 0				
						W	e .:		· i	,	-00-	j -				i		- 1	
Court-house	•••	•••	•••	•••		Exchange of		•••	••••••	į į	1882		500 0 0	· · · · · · · · · · · · · · · · · · ·	500 0 0				
G g_" G	•••	•••	•••	•••	••••	Erecting	•••	• • • •	700		,,	. Unfinished		65 0 0	6500				
CAPE ST. GEORGE.		-				l				i								l	
Light-house	•••	•••	•••		•••	Repairs					,,	Finished	11 15 1		11 15 1				
CAPERTEE.			-		`					<u> </u>		1		·					
Police Station	•••			•••		Alterations				1	,,	. ,,	120 0 0		120 0 0				
CARCOAR.												[ "			_				
Court-house						Erecting			4,000	.] ]	1881	. ,,	4,384 7 0		2,542 7 0			-	
Post and Telegraph	Office		•••	•••		Repairs	•••			1 1	1882	1 "	.16 10 0		16 10 0			- 1	
Casino.	. 000		•••	•••	•••	zeopans	•••			1	1002	,,		***************************************	, 10 10 0			1	
						Erecting			2,000	1.	1881		2577 6 2	•	*** 6 *		۷.	_	
Police Station		•••	•••	•••	•••	Triecung	••••		,	1. 1	1882	, ,	2,511 6 0			105 1	0 7	7	
	0.00	•••	• • •	•••	•••	n ,,	• • •	•••	**********	Consoli-		/ "	1,638,15 0		, 1,638 15 o				
Post and Telegraph	Ошсе	• • •	•••	• • •		Repairs	• • • •	•••	************	b dated	,,	,,	169 5 0	***************************************	- 16950			ı	
CASSILIS.									•	Revenue.					•				
Court-house	•••	• • •	• • •	•••	•••	, ,,	• • •		******	Leo, on too.	,,		076		076				
, ,	•••	•••	•••			Additions	• • •		1,500	1	,,	Unfinished		1,000 0 0	1,000 0 0			- 1	
Post and Telegraph	Office					Erecting			2,000		1880	Finished	2,591 6 9		591 6 9	0	6 (	0	
CHATSWORTH ISLAND.								- 1		!		1	,,,,						
Police Station		•••	•••			Repairs					1882	,,	4 2 6		426			1	
CLARE.						-		- 1		1	1	"	T		<b>T</b>				
Police Station						,				1	<b>,,</b>		88 16 0		88 16 o				
CLARENCE RIVER HEA		•••	•••			"	•••		•••••	1 . 1	,,	" "	00 10 0	***************************************	00 10 0				
Light-house					- 1	Furniture			1	t i		1					_ 4	اء	
CLARENCE TOWN.	•••	•••	•••	•••		1. armoure	•••		•••••	1	,,	,,	•••••••••••		*************	2	2 (	미	,
Court-house								- 1	I		1	1						۔ ا	
	. •••	•••	•••	• • •	• • • •	. 33	•••	•••	*******		,,	· ,,	***************************************	•••••	••••••	2 1	0 6	b	
Совав.								- 1	I	i !	1		. •	,	.1				
Court-house	•••	•••	•••	•••	• • • •	,,	•••	•••	***************************************	1	ļ <b>,,</b>	· ,,			•••••	30 1	0 0	0	
Lands Office	• • •	••;	•••	•••		,,,	•••	•••	•		,,	,,		2		29	7 (	0	
Police Station	•••	•••	•••			Erecting.		•••	1,500	] .	,,	Unfinished	•••••	640 0 0	640 0 0		-	1	
Condobolin.						Ü				Į l					•				
Court-house	•••	•••				Additions			) (	i	,,	Finished	2,194 6 0		2, <u>1</u> 94 6 0				
Police Station						Erecting			3,500	]	1881		1,620 0 0		350 0 0				
									1	1		" "			3,5 5 0			. [	
Coolah.					j				ŀ	! !	1	1						j	
Court-house					i	Repairs					1882					_	_ 4	ا ء	
Post and Telegraph	Office	•••	•••	•••	. '''l	Tracting		••••	7 800	1 1		,,	0 7 0		0 7 0	0	9 6		
1 ost and Telegraph	отсе.		•••	•••	• • • •	Erecting	•••	••••	. 1,800	!	1881	,,	. 1,679 0 0		829 0 0	98	1 1	I	
l doors									. 1	! !	1	1	•					j	
Соома.					1					Į, , l	1			İ					
Court-house	• • •	•••	•••		•••	Furniture	•••				1882	,,	***************************************	•••••		4	4 6	5	
Lunatic Asylum	•••	•••	•••	•••		Repairs	· .			]	,,,	<b>,,</b>	7 14 0		7 14 0	-		1	
,,`	• • •		•••			Well, &c.				1	,,	Unfinished		200 0 0	200 0 0			Ť	
Police Station		•••				Repairs			************	j l	,,	Finished	33 17 6		33 17 6			- 1	
Post and Telegraph	Office			•••		Fencing				j	1	1 1	191 0 0		191 0 0				
			•••		J	•			-	,	. ,,	,,,		,,,,,,,,,,,,,,,,,,,,,,,,,,,,,,,,,,,,,,,	.9. 0 0			- 1	

Work, and where situated.	Whether Constructing or under Repair.	Estimated Expense.	Fund from which the Expense is defrayed.	When Com- menced.	Whether Finished or Unfinished.	If Finished, actual amount of Expenditure.	If Unfinished, amount of Expenditure to 31 December, 1882.	Amount expended in 1882.	Amount expended for Furniture in 1882.	Remarks.
	:-	-	den ayeu.		<u> </u>		31 December, 1862.	<u> </u>	111 1002.	
PUBLIC BUILDINGS, &c.—continued.			•			•				
COONABARABRAN.		£	ĺ			£ s. d.	£ s. d.	£ s. d.	£ s. d.	
Court-house	Furniture	٠	h d	T88a	Finished	<i>₩</i> s. u.		•	0 10 0	
Lock-up	Additions		[ ]	L	J. Hished	320 0 0		320 0 0	9 8 9	
Police Station	Erecting	2,000		,,	Unfinished		250 0 0	250 0 0	909	
Post and Telegraph Office	Fencing, &c		11 11	l π88π	Finished	200 6 0	250 0 0	134 6 0	26 6 9	•
COONAMBLE.			i	, ,001 ,	1 1 1 1 1 1 1 1 1 1 1 1 1 1 1 1 1 1 1	200 0 0	***************************************	134 0 0	20 0 9	
Court-house and Lock-up	Additions	2,850		,,	Unfinished		1,950 0 0	1,800 0 0		
Post and Telegraph Office	Repairs	-3;0-	!	1882	Finished	65 4 11	`	65 4 11		
Do do	Tank, fencing, &c	· 235	li il	,,		-5 т	230 0 0	230 0 0		
COOTAMUNDRA.	,	00	[]	, ,,			-30	-3		
Court-house	Repairs	***********		,,	Finished	34 7 4		34 7 4		
Police Station	Additions			,,	<b>,,</b> ·	323 0 0		323 0 0	[	
Post and Telegraph Office ,	Furniture		]	,,	,,				24 11 11	
COPMANHURST.	1		} t		-			•		
Police Station	Repairs	·	[[ - i]	,,	,,	12 0 0		12 0 0	ĺ	
CORAKI.									ļ	
Police Station	,,		[ ]	,, ,	اا	91 io o		61 10 0	j	
COROWA.					l i	·		,		•
Police Station	[			,,	224	72 16 6		72 16 6	9 10 0	• "
Post and Telegraph Office	Tank, &c	• • • • • • • • • • • • • • • • • • • •		,,	Unfinished	·····	9000	, 90 0 0	44 14 4	
Cowra.	l				_ 1	,		•		
Court-house	Repairs			,,	Finished	57 2 0		57 2 0	1	
Police Station	" ·		!! ]]	,,	,,	13 0 0		13 0 0	İ	
Post and Telegraph Office	, :l			,,	<u>, , ,</u>	3 6 6		3 6 6	10 3 10	
Do do New	Erecting	1,560		,,	Unfinished		350 0 0	350 o o		
CROOKWELL.	A 3 3141		Consoli-	. 00	Ta:	İ				
Court-house	Additions	310	dated		Finished	202 12 0		115 12 0		
Police Station	Repairs		Revenue.	1882	,,	12 0 0	•••••	12 0 0	ł'	
CROWDY HEAD. Pilot Station	[ .	.	-	1					l	
Cuduellico.	· ,, ··· ···			,,	,,	3 15 0	***	3 15 0	l	
70.11 60 41	}·		j					٠	l	
CUNDLETOWN,		***********		,,	" …	8 15 0		8 15 0	1	
	Furniture					- I			2 77 2	•
Dallas Challas 1	111	***********	] ].	,,	,,		••••••		2 II 0 0 IO 6	
Delegate.	,,		[] .i	. ,,	,,		***************************************	•••••	0.10	
Police Station	Tank, fencing, &c		1.	,,	,,	342 17 0		342 17 0		
Deniliquin.	,			,,	" …	34~ 1/ 0	***************************************	342 1/ 0	ŀ	
Court-house :	Repairs			,,	,,	7 9 3		7 9 3	40 14 10	
Gaol	,, ,		i 11	,,	"	13, 9 2		13 9,2	7 15 0	
Lands Office	Erecting	2,300		,,	Unfinished	-3 9 -	, 600 0 0	600 0 0	, -5	
Police Station	Repairs				Finished	287 14 5		287 14 5	1 18 о	
DENISONTOWN.	† <del>*</del>			"		, 3		/ 3		,
Court-house	Furniture			,,	,,				3 18 5	
DENMAN.									" "	
Court-house '	Repairs			,,	,,	15 0 8		15 0 8	94 13 1	•
Do	Fencing, &c	·····		,,	Unfinished		100 0 0	100 0 0	7,	
<b>D</b> ивво.			il il	'				,		
Court-house	Repairs		1	,,	Finished	8 2 0		8 2 0	15 0 0	
Gaol	·,,		[ ]	,,	,,	344 9 4		344 9 4	-	
Police Station	,,			,,	,,	43 12 6		43 12 6		
' Post and Telegraph Office	1	l	) ('	,,	,,	16 10 0		ič ro ol		
			_			1		•		

													,	1				
Dungog.	00					Thumitune.		1			-00-	Trimina .		* *				
Post and Telegraph	Omce	•••	•••	•••	••••	Furniture	•••	•••	***********	1 . [	1882	Finished	· · · · · · · · · · · · · · · · · · ·	•••••		32 7	3	
EDEN.					- 1	TD		- 1		1 1	ļ					_		1
Court-house EUABALONG.		•••	•••	•••	•••	Repairs	•••				,,	,	13 5. 0	***************************************	13 5 O	14 13	3 2	
Court-house			•••			Furniture				<u> </u>	,,	. ,, .,.				1 18	3 4	
EULOWRIE. Police Station						Erecting					<b>,,</b>	. ,,	550 0 0	*************	550 0 0			
EUROBODALLA.		•••	•••	•••		١					, ,,	"		•••••	330 0 0			
Police Station Euston.	•••	• • •	•••	•••	•••	Site	•••	••••	•••••		1,	· ,,	750 0 0		750 0 0			1
Court-house						Repairs			*********		,,	, ,,	1 15 O		1 15 0	10 (	7	-
Post and Telegraph	Office		•••	•••		,,			*********		1881	. ,	650 0 0		100 0 0		į.	
Forbes.						i			•				Ů,					
Court-house	• • • •			•••		Tank and F	encing	٠		li l	1882	. ,,	884 4 0		884 4 0			
Gaol				·		Repairs	'		*******		,,	. ,,	. 17 0 0		17 0 0	l		
Police Station	•••	••••			• • •	,,,	•••				,,	. ,,	14 8 0		1480			
Post and Telegraph	Office	•••		•••		Additions			·	1	,,	. ,,	668 10 11		668 10 11	83 11	ι 8	1
GERMANTON.										] [								
Court-house	···	•••	• • •	• • •	• • •	Repairs	•••				,,		2 0 0	·····	2 0 0			1
Post and Telegraph	Office	• • •	• • •	•••	• • •	Additions			900		,,	. Unfinished		120 0 0	120 0 0			
GEROGERY.						D		,		01		Ta: 11.3						ł
Police Station GIRILAMBONE.	•••	•••	• • •	• • •		Repairs	•••	•••	***************************************	Consoli-	"	Finished	77 12 6		77 12 6			
Police Station						Stable, &c.		l		Revenue.	1							
GLADSTONE.	•••	• • • •	•••		• • •	Stable, &c.	•••			Revenue.	,,	. "	40 0 0	************	40 0 0		,	
Court-house						Repairs		- 1					72 7 0		70 70			1
GLOUCESTER.	• • •	•••	•••	- ***	•••	Lechans	•••		••••	]	,,	,, ,,	12 5 0		12 5 O	4 1	2 10	
Court-house						Furniture		!		11 1	) ,, ··		 	*************		7 16	5 0	
GLEN INNES.	••••	•••	•••	•••	•••		•••				"	, ,,		••••••••••••••••••	***************************************	/ 1	, ,	
Court-house		•••						}	**********		,,	. ,,				0.1	5 0	
Gaol						Repairs					,,	1 "	34 14 6		34 14 6		4 11	
Police Station			• • •			Furniture				!l i	,,	, ,,			)			
Post and Telegraph	Office			•••		,,				i	,,					II (	5 6	
Public Buildings						Kerbing, &	c				,,		55 0 0		55 0 0			
GOODOOGA.							,			11 1		"		,	33	1 '		
Court-house		•••				Furniture				{	,,	.,		•••••		3 2	2 0	-
Gosford.												•	·			1		1
Court-house		•••	• • • •	• • •	• • •	Alterations	•••		•••••		,,	. ,,	332 0 0		. 332 0 0	17 3		
Lock-up	•••		•••	•••		Repairs	•••	• • •			,,	. ,,	I2 I0 O		12 10 0	IO I'	7 2	
Police Station	···		•••	•••	• • •	_ "	,		•••••		,,	. ,,	105 15 8		105 15 8	10 16		
Post and Telegraph	Office	•••	•••	•••	• • •			•••	1,750		1881		1,862 15 0		762 15 0	31 1	1 1	}
Do Goulburn.		• • •	•••	•••	• • •	Tank, Fenc	ing, &c	•		.	1882	. Unfinished	• • • • • • • • • • • • • • • • • • • •	476 0 0	476 0 0			İ
Court-house						Tr				]		1701						
Foreman of Works	O:62 aa	••••	•••	•••	• • • •	Furniture	•••	•••	••••••		,,			**************		1	0	
		• • •	•••	•••	•••	77,	•••	•••			٠٠ نور	1					3 10	
	• • •	•••	•••		• • •	Repairs	•••	•••	************	(Accd. Sur-	.,,			••••••	171 19 6	7 3	3	
Do New		• • •		•••	<b>*</b>	Erecting			61,000	l plus and Con. Rev.	1880	. Unfinished		30,391 3 5	15,150,00			
Police Station			•••			Repairs			**********	) 0011.1001.7	1882	Finished	. 54 3 0	••••••	54 3 0			
Post and Telegraph	Office			•••		Additions				ii i	,,	1	747 16 4		747 16 4	191 0	11	
Survey Office		• • •	•••	•••		Furniture					,,						3 10	
GRAFTON.						]			•				'	-		)	,	
Court-house		•••	•••	•••		_ "				Consoli-	,,	. ,,	•••••			0 16	5 0	1.
Gaol	•••	•••,		•••		Repairs	•••			}_dated {	"	ľ	10 1 11		10 1 11	[		1
Lands Office		• • •	•••	•••	•••					Revenue.	,, .	. , ,		·		3	1 · O	1
Lock-up		•••		•••	•••				1,000	<del> </del>	,,		!	400 0 0	400 0 0			
Post and Telegraph	Unice	•••	•••	•••	• • • •	Furniture	•••			[] · [	,,	. Finished		•••••		15 15	56	1
GRAFTON (SOUTH).	O#					Emantin				[ ]		TIme				1		1
Post and Telegraph	Omce	•••	•••	***	•••	Erecting	•••		1,400	η (	.,,	. Unfinished		1,124 0 0	. 1,124 0 0	1		1
· · · · · · · · · · · · · · · · · · ·				·		· · · · · · · · · · · · · · · · · · ·				l	l'	1 :	l		l '	L .		ι,
													· · · · · · · · · · · · · · · · · · ·					

# No. 124 (continued.)—RETURN OF PUBLIC WORKS—continued.

Work, and where situated.	Whether ( or und	Constructing er repair.	Estimated Expense.	Fund from which the expense is defrayed.	When Com- menced.	Whether Finished or Unfinished.	If Finished, actual amount of Expenditure.	If Unfinished, amount of Expenditure to 31 December, 1882.	Amount expended in 1882.	Amount expended for Furniture in 1882.	Remarks.
PUBLIC BUILDINGS, &c.—continued.			£				£ s. d.	£ s. d.	£ s. d.	£ s. d.	
Grenfell.		•	·							2 s. u.	
Lock-up Police Station	Repairs	•••		Consoli-	1	Finished	400	•••••	400	150	
Do	Stable, &c		•••••••	} dated }	,,	Unfinished	11 15 0	••••	11 15 0	,	
Post and Telegraph Office	Additions		650	Revenue.	,,	,,	***************************************	200 0 0 100 0 0	200 0 0 100 0 0		
GREEN CAPE.		•		(Accd. Sur-)	,,	,,	***************************************	100 0	100 0 0	1	
Light-house	Erecting		19,000		1881	,,	******	11,925 8 10	7,118 4 2	1	
Greta. Lock-up	A 44:4:0			Con. Rev.	ا م					1 1	•
Guldong.	Additions	•••	500	[]	1882	,, ,,,	*****************	130 0 0	130 0 0		
Court-house	Furniture				,,	Finished	*****			1.2 . 6	
Lock-up	Erecting	•••	1,200		1881	Unfinished	1,291 13 4		291 13 4	13 1 6	
Police Station	"		2,200		,,	Finished	1,512 3 0		387 3 0	i	
Post and Telegraph Office GUNDAGAI.	Repairs	••• •••	•••••	]	1882	,,	19 15 0		19 15 0	,	
Court-house	Furniture	•				j					
Gaol	Additions		960	] [ ]	,,	Unfinished		1,602 10 0	1,602 10 0	6 11 6	
Gundaroo.		•••	] 900		,,	Onninaneu		1,002 10 0	1,002 10 0	0 11 0	
Court-house	Repairs		270	ii i	"	,,		. 200 0 0	. 200 0 0	-	
GUNNEDAH.			,								
Court-house	··· ,,	•••	•••••		,,	Finished	1 0 0	····	100	15 14 4	
Lands Office	Furniture				,,	,,	8 0 0	*************	8 0 0		
Post and Telegraph Office	,,	•••			,,	,,	•••••		*****************	25 16 3	
GUNNING.	"			li i	"	", …	}	***************************************	••••••	3 9 0	
Post and Telegraph Office	Repairs	•••			,,	,,	13 10 0	•••••	13 10 0		
Hamilton. Lock-up	Erecting					77. 6 . 1 .			-		,
HARTLEY	Erecung		700	Consoli-	*,,	Unfinished	••••••	800 0 0	800 0 0		
Court-house	Repairs			dated	1881	Finished	187 0 0		127 0 0		
Нау.				Revenue.	1001		10, 0 0		12/ 0 0		
Court-house	,,,	••• •••	•••••		1882	,,j	176		1.76	16 14 0	
Gaol '	,,	•••	•••••	1.	,,	,,	34 1 7	•••••	34 <sup>1</sup> 7	52 3 0	
Post and Tolomonk Offer	Additions Repairs		*********	1	,,	,,	105 5 0	111111111111111111111111111111111111111	105 5 0	4 10 0	,
Do do	Erecting		3,500	] ] ]	1881	Unfinished	2 12 6	2,600 0 0	2 12 6 2,000 0 0		•
Public Buildings	Drainage		2,300	1		Finished	2,353 6 8	2,000 0 0	1,153 6 8		
HILL END.				j							
Post and Telegraph Office	Repairs			1	1882	,,	6 10 0	• • • • • • • • • • • • • • • • • • • •	6 го о	<i>.</i> •	/
C	Furniture		. ]	1 . 11			ļ	-			•
Lands Office	Durniture	•••	*********	1 11	,,	,,			******	96 15 8	
Police Station	Repairs			1 1	,,	,,	51 0 0	***************************************	51 0 0	21 3 6	
Post and Telegraph Office	,,			1 . 1	,,	,,	2 12 6		2 12 6		
Do do	Erecting	··· ···	2,000	[ ·	,,	Unfinished		800 o o	. 800 0 0		
HINTON.  Lock-up	İ			1	00	T3: . 1					
Lock-up Howlong.	,,	•••	1,500	; {	1881	Finished	1,484 9 0	************	1,184 9 0	ı	
Police Station	Stable, &c.		··	1 1	1882	"	121 0 0		121 0 0	· 1	
INVERELL.				4 []	-002	,,		***************************************	121 0 0	ĺ	
Post and Telegraph Office	Repairs	!		ı il	. [	,, ·l	20 0 0		20 0 0	· ·	

JERILDERIE.			1	. •,	1	. + .		1		١ .	1		· · 1				1		1
Court-house		•••		•••		Furniture	•••		•••••	ln i		32	Finished	***************		***************************************	11 5	3	1
Lock-up		•••	•••	•••	•••	Erecting			1,250	j	188	3r	. ,	1,043 11 3		793 11 3		_	1
JERRY'S PLAINS.						_				·			1				l .		1.0
Post and Telegraph O	ffice .	•••	•••	•••	•••	Furniture	•••	•••		<u> </u>	188	32	,, ,,		••••••		6 0	0	
KEMPSEY.	m			•	- 1			.	•	] }			1				1	_	•
Post and Telegraph Of	ffice .	•••	•••	•••	•••	"	•••	••••	•••••		,,	•••	, ,,	*************		**************	0.11	6	1
KIAMA.					- 1	m '				<b>                                     </b>							l		
Court-house		• • •	•••	•,• •	• • • •	Repairs	· • • •	•••	•••••		"	• •	i l	118 0 0		118 0 0	0 10		İ
Pilot Station		•••	• • •	•••		**	• •	•••	•••••••	<b>   </b>	"	•••	1 77 0 1 1	41 0 0 150 0 0	*******************	41 0 0 150 0 0	7 9	, 0	İ
Post and Telegraph O	æ	•••		•••		"	•••	•••			'n	• • •	1	55 17 6	***************************************	55 17 6			
LAKE MACQUARIE.	шсе .	•••	•••	•••	•••	,,	•••		•••••		"	•••	I Illianeu	55 17 0	••••••	55 17 0	l		
Pilot Station	•							- 1	•••••	i	i I	•••	,,	116 19 6		116 19 6			
LAMBTON.	••	•••	•••	•••	•••	"	•••		***********		"	•••	"	110 19 0	***************************************	. 110 19 0			
Court-house			•••	•••		2)					"	• • •	. ,,	37 4 0	•••••	37 4 0			
LAWRENCE.		•••	•••	•••	•••	,,			****************	] ]	"		"	<b>37</b> 1		37 1 .			1
Post and Telegraph Of	ffice .					Alterations		[		i i	188	3r	,,	72 IO O	***************************************	. 2 10 0			1
LISMORE.	•							1		<b> - </b>	ł 1								
Lands Office			• • • .	•••		Furniture	•••		**********	.	188	32	.] ,,]				6 6		1
Police Station						Repairs	•••			•	,,			6 10 о	*******	б го о	10 18		
Post and Telegraph On	ffice .	•••		1		Erecting	• • •	• • •	2,000		,,	•••	. Unfinished	••••••	447 0 0	447 0 0	6 18	9	
LITHGOW.				•	ļ				_		11		<del></del>			•			
Court-house	••	•••	•••	•••	• • •	Additions	•••	•••	1,150	!	,,	• •	Finished	829 7 0	***************************************	829 7 0	i		1
LIVERPOOL.				·		D			4		<b> </b>		1	a= 4 ==		05 4 77	28 c		
Benevolent Asylum Louth.	••	•••	•••	•••	•••	Repairs	•••	•••	•••••	{	"		,, ,	37 4 11	•••••	37 4 11	20 0		
Court-house					-	Furniture		ı		11							2 6	6	
Maclean.	••	• • •	•••	•••	••••	rurmoure	•••	•••	***********	[] ,	"	•••	,,	**************		•••••	• •		
Court-house			•••		•••	Additions			. 350	Consoli-	1 188	3r	., ,,	316 10 0		216 10 0	31 11	2	-
MACLEAY RIVER.	••		•••	•••	•••	11.damions	•••	•••	, 330	dated <	1		""	, 310 10 0	***************************************		J		
Pilot Station						Repairs			•••••	Revenue.	188	32	. ,	11 10 0		11 10 0			1
MAITLAND EAST.					***		:			] "			1 "						
Court-house			•••			Alterations			800	] [		31		755 15 6		155 15 6	73 12		
Gaol			•••			Repairs			•••••			32		1,299 2 2		1,299 2 2	21 13	0	
	·· ·	•••	•••	•••	•••	Erecting	•••	• • •	2,000		188	31	. ,,	2,098 16 6	••••••	1,598 16 6			1
MAITLAND WEST.					1		•				'								
Court-house		•••	•••	• • •	••••		•••	•••	•••••	<u> </u>		32	,,		· · · · · · · · · · · · · · · · · · ·		41 10 61 18		
Post and Telegraph O	office .	•••	•••	•••	•••	Erecting	•••	• • • •	3,300		187	'9 ···	,,	4,455 11 11	••••••	1,135 11 11	01 10	0	}
Manilla.						D					1	32	1.	<b>56</b> 4 0		56 4 0			
Police Station MANNING RIVER.	••	• • •	• • •	•••	•••	Repairs	•••	•••	***********		130	,,,	,,	56 4 0	***************************************	30 4 0			İ
D'1 1 C(1.4'			•		.:.				•••••	11.				076		076			
Marsden	••	•••	•••	•••	• • •	"	•••	• • •			,,,	•••	,,	, , ,		- , ,			1
Court-house			•••			Furniture	•••		*	]]	,,		,,	*************	***************************************	•••••	1 0	0	1
Menindie.		- · •								(i i						•			1
Court-house		•••				,,	`		**********		,,		,,		***************************************	•••••	5 5	0.	
Police Station		•••	•••	•••		Repairs	٠٠٠		••••	[ ]	,,	• • •	,,	4 5 0	• • • • • • • • • • • • • • • • • • • •	4 5 0			
Post and Telegraph O	ffice .	•••	•••	•••		"	•••	•••	• • • • • • • • • • • • • • • • • • • •		,,	• • •	,,	59 10 0	••••••	59 16 o		•	
MEBRIWA.	`-			<b>V</b>	ŀ			- 1					1 1	* *					
Court-house		· · · ·	• • • •	•••	•••	"	•••	••••	*******		"	•••	,	55 0 0	*******	55 0 0			i
MITON.						771		- [				•	1		, .		TE 2	~	
Court-house		•••	•••	•••	•••	Furniture	·.·		••••••		"	•••	" …	*************	*****************		15 2 0 10		'
Post and Telegraph O. MITTAGONG.	инсе .	•••		•••	•••	"	•••		•••••		"	•••	, ,,	•••••	••••••		0 10	•	'
A (1)											1				•••••		5 10	0	
Court-house	••	•••	•••	•••	•••	>>	•••	•…	**********		"	•••	,,				J	-	
Moama.					Ì	•	٠.			j					İ				
Court-house						Erecting			3,000		١,,		Unfinished		203 0 0	. 203 0 0			l
Lock-up		• • •					•••		*****	j . (	,,		Finished	81 8 6		8r 8 6			1
, · · · · ·	•				l			Į			1.		<u> </u>		<u> </u>				į .
1 <del></del>						····							·						

Work, ar	nd where	e situate	ed.			Whether Constru or under Repa		Estimated Expense.	Fund from which the Expense is defrayed.	When Com- menced.	Whether Finished or Unfinished	If Finished, actual amount of Expenditure.	If Unfinished, amount of Expenditure to 31 December, 1882.	Amount expended in 1882.	Amount expended for Furniture. in 1882.	Remarks.
PUBLIC BUIL Molong.	DING	S, &c	-contin	wed.				£				£ s. d.	£ s. d.	£ s. d.	£ s. d.	
Court-house			<b>.</b>	•••		Repairs			) Consoli-)	1882	Finished	300	::	300	4 13 O	
70.31 Gr. 11	•••		•••	•••	• • • •	Additions	•••	2,300	ated {	,,	Unfinished		′800 0 0	800 0 0		
Police Station Montague Island.	•••	•••	•••		٠٠.	Repairs	···		Accd. Surplus &	"	1	44 8 4		44 8 4		
Light-house MOREE.	:		•••	•••		Erecting	•••	15,000	Con. Rev.	1880	,,	22,218 -65		6,580 17 6	4 15 6	
Court-house	:	•••		•••		Repairs :::	i	Ì	h c	1882	Unfinished	******	3730 0	373 0 0		
Lands Office			•••	•••		Furniture	•••		11 . i	,,	Finished	***************************************	0,0		0 10 6	
Police Station:	:. <b>.</b>		•••	:		Repairs				,,	,,	15 0 0		15 0 0		
Post and Telegraph	Office		•••	•••		Furniture				,,	,,				23 0 9	
MORPETH.					Í	,			1						,	•
Court-house			•••			Repairs			11 i	,,	,,	500		500	1 7 O	
Police Station			•••	•••		,,	•••		]]	,,	,,	12 10 0		12 IO O		
Post and Telegraph	Office		•••			Tank, fencing,	kc			,,	,,	326 17 2	***************************************	326 17 2	1930	
MORUYA.			·						[[ . 1						_	
Court-house	•••	:		•••	•••	Fencing, &c	•••			1881	,,	386 19 o		36 I9 O	17 16 5	
Lock-up	•••	•••	• • •	•••		Repairs	•••	······		1882	,,	139 5 0		139 5 0	_	
Lands Office		•••	•••	***		Furniture			1:1 · 1.	,,	,,			• • • • • • • • • • • • • • • • • • • •	026	
Pilot Station		•••	•••	• • •	•••	Repairs			]] [	,,	,,	7 11 2	· · · · · · · · · · · · · · · · · · ·	7 11 2	10 7 6	
MORANGARELL.			•		İ	_		,		] .						
Court-house :		•••	•••	•••		Furniture	•••			,,	,,	**************			366	
Moss Vale.					- 1	· ·				1					. 0	
Court-house	•••	•••	•••		•••	Repairs	• • •	•••••	[]	,,	,,	159 13 0	••••	159 13 0	98 14 9	
Governor's Residen	ce		•••	•••		,,	•••			,,	,,	60 19 10	**************	60 19 10		
MOUNT MACDONALD.																
Police Station	:	•••		•••		70	• • •	•••••		" …	Unfinished	5 10 0		5 10 0		
MUDGEE."	• • •	•••	•••	•••	• • • •	Erecting		• • • • • • • • • • • • • • • • • • • •	Consoli-	,,	Uninisnea	***************************************	400 0 0	. 400 0 0		,
0 1						Damaina		•	Conson-	ļ	Finished			2 11 0	6	
Police Station	•••	•••	•••	•••	•••	Repairs	• • •		Revenue.	,,		2 11 0 14 9 8	***************************************	1	i9.7 6	
Post and Telegraph	Office	•••	•••	•••	•••	,,	•••	•••••	nevenue.	,,	,, ···		***************************************		22 10 2	
MULBRING.	Omce	•••	•••	•••	••••	` ,,	•••	••••••		,,	,,	3 17 2		3 17 2		
Police Station						Erecting				<b>,,</b>	Unfinished		250 0 0	250 0 0		
MULWALA.	• • • •	•••	•••	•••		Erecting	•••		].]	,,		***************************************	. 250.00	230 0 0		
Police Station						Repairs				,,	Finished	33 2 6		33 2 6		
Mungindi.	•••	•••	•••	•••		~-obarra	•••			" …		33 2 0		JJ ~ 0	•	
Police Station						Purchase of room	m		]	<b>,</b>	,,	16 o o		r6 o o	•	
MURRWILLUMBAH.	•••		•••	•••						,	, "		,			
Police Station				•••		Stable, &c		*******	i i	,,	· ,,	83 <sup>i</sup> 18 o		83 18 o		
MURRUMBURRAH.						,			-    -		"	<b>.</b> .	1			·
Court-house						Furniture		*************		,,	,,	· ······		***********	5 3 3	
MURRURUNDI.									• [			•	,			
Gaol						Wall		800	j	,,	Unfinished		650 0 0	650 0 0		
Muswellbrook.									[				-			
Court-house			•••			Furniture			[]	,,	Finished		,		41 2 0	
Lock-up	•••		***	•••		Repairs		*** *** ***		,,	,,	6 0 2	•••••	· 6 o 2	·	•
Post and Telegraph	Office		•••	•••		Furniture		····	(	,,	,, ,,,		••••	•••	12 10 O	•
MYALL RIVER.					1		i						i			
Police Station	•••	•••	•••	•••		Repairs	, <b></b>			23 -24	,,	10 0 0	***************************************	10 0 0		
NAMBUCCEA. Pilot Station	•											14 0 6	, <u></u>	14 0 6		,
Filot Station	***	•••	***	•••	••••	,,	•••			,,	ا ،،،ا	14 0 6	•••••	14 0 0	· '	•

															•				
NARRABRI.						}				IJ	$\cap$		1	1	1	1		. 1	
Gaol	•••		•••	0.09	• • •	Tank, &c.		•••		ľĺ	1882	. Unfinished		109 0 10	100 0 10	6.	5	٠.١	
Police Station			•••			m :					·     ,	I		1				5	
ł " "				•••		4 3 3		•••	l .	11 .	", ".	l	.1		100 0 0	3	10	0	
NARRANDERA.		•••	•••	***	• • • • • • • • • • • • • • • • • • • •		•••	•••	······································		" "	. Ciminaneo	•••••	165 0 0	165 0 0			. 1	
Court-house				**		Erecting			1,620	<b>!</b>	1881				•	1		- 1	
Police Station	•••		. • • •	•••	• • • •	l 20 · 0	•••	٠,٠		Consoli-				1,250 0 0	700 0 0	í		ļ	
Post and Telegraph	O#	•••	•••	•••	• • •		•••	•••				Finished	1		2 10 0	3	3	0	
NELSON'S HEAD.	Onice	•••	•••	•••		. Erecting	•••	•••	1,500	dated	}∣ 1881	,,	· 1,723 5 7		573 5 7	1 7	17	6	
						l				Revenue.						'	•	1	
Light-house	•••	•••	•••	•••	• • • •	. Repairs	• • •	• • •		l i	1882	,,	273 8 6	••••	273 8 6	1		- 1	
NEWCASTLE.	_	-							1	11.	11 '				,,	l		- }	
Clerk of Works Of	tice		•••			Furniture	•••	•••		11	,,	,,				5	9	ا ہ	
Court-house				• • •	٠	Repairs		•••			,,		39 10 0		39 10 0	24		4	
Custom-house	•••	•••	•••	•••		, -,,				l i	( ,		127 8 8		127 8 8	24	7	4	
Fortifications	• • •			•••		Construction	ng		36,622	Loans	1881	Unfinished		20,674 10 11	6,787 11 11	1	_	_	
Light-house						TD .			3.7	<u>ا</u>	1882	Finished				10	0	٥١	
Lock-up	,		,			3377 33 0	•••		875	[ ]	1881		75 ° ° 888 ° °		75 0 0	1			
Lunatic Asylum			•••		•••	Repairs			9/3		1882			*******************************	538 0 0			- 1	
Pilot Station	•••					1 -		•••	1		11 5	,,	440 10 0		440 10 0	}			1
Police Station						1		•••	•••••	f <b>j</b>	1 1	,,	900		900	1			
Post Office		•••	•••		•••	, "	***	•••			, ,,	1	080	***************************************	0 8, 0	0	4	9	
Public Instruction		•••		•••	•••	Furniture	•••	• • • •	<b></b>		,,		42 3 10	***************************************	42 3 10	i		Ì	
Recreation Reserve		• • • •	•••	•••	•••		•••		• · · · · • • · · · · · ·		<b>}</b> ,, ,	,,	***************************************	******************		23	19 '	9	
Telegraph Office		•••	•••	•••	• • •	Fencing		•••	•••••		,,	در ســـ	295 18 10		295 18 10	l		1	•
Nowra.	•••	•••	•••	•••	•••	Additions	•••	•••	710		,,	Unfinished		250 0 0	250 0 0	Í			
Court-house						m				<b>!</b> ]	}	l						' 1	
Post and Calcussia	O.C.	•••	•••	•••	•••	Repairs	•••	•••	••••••	[	,,	Finished	11 4 0		11 4 0	0	6	o l	
Post and Telegraph NUNDLE.	Omce	•••	•••		•••	Erecting	• • •		800		,,	Unfinished		800 0 0	800 0 0	18	0	0	
						١					1 1	,			<b>,</b>			_	
Court-house	•••	• • • •	• • •	•.••		Repairs	•••				,,	Finished	I 10 0		1 10 0	0	12	6	
NYMAGEE.					•			i		]	1 }	ł ·			l	İ		-	
Court-house	•••	•••	•••	•••	•••	,,	• • •		• • • • • • • • • • • • • • • • • • • •	1	,,	,,	076		076	· 4.T	12	6	
Police Station	•••	•••	***	• • • •		,, .	•••	٠			,,	,,	183 10 o		183 10 0	<b>T</b> -		1	
OBERON.										1		"	٠,		3				
Police Station	•••				•••	Erecting	•	[		i i	,,	Unfinished		120 O O	120 0 0				
ORANGE.								[	•	l i	"	, ,	,	120 0 0	120 0 0			İ	
Court-house				•••	٠,	Repairs		ا		i	,,	Finished	35 14 6		25.14.6			- 1	
<i>'</i> ,,	•••			•••		Erecting			6,450	Consoli-	,,	Unfinished	35 24 0	4,650 o o	35 14 6 4,650 0 0				
Gaol	•••				• • • •	Furniture			-773*	} dated {	,,	Finished	****************	4,050 0 0	•	-0	_		
Police Station	•••			•••		Repairs	•••			Revenue.			8r r 10		0		5		
Post and Telegraph	Office					1 -	•••			"""		• • • • • • • • • • • • • • • • • • • •		· · · · · · · · · · · · · · · · · · ·	81 1 10	15	3	7	
PARKES.					71	ì "		1		1	" …	», ···	.39 7 6		39 7 6				
Court-house			<i>'</i>			Stable, &c.				1		Unfinished				-			
Police Station	•••			,		Repairs				;	,,			140. 0 0	140 O O	12	15	0	
Post and Telegraph	Office		•••		- 1		•••	••••		]	25	Finished	9 10 Ó	,	9 10 0				
PATERSON.	~ MIO0	•••	•••	•••	•••	- armiture	•••	••••		;	,,	,,	••••••			2	17	0	
Court-house			-					ĺ		] 1	1 ' !	l			1				
PENRITH.	•••	•••	•••	•••		"	•••		***********	1 . !	,,	,,,	*************			4	4	6	
Court-house				•		Traction -		- 1	_	<b>!</b>	00				• 1			4	
Lock-up	•••	•••	•••	•••	•••	Erecting	•••	•••	3,000	1		Unfinished	·····	2,727 6 7	705 6 7	232	7	8 .	
Police Station	•••	•••	•••	•••	•••	Repairs, &c		• • • •	•••••	1	1882	Finished	299 10 2		299 10 2			1	
	O.M	•••	•••	•••	•••	Furniture	•••	••••		Į 1	,,	٠,,				9:	13	7	
Post and Telegraph	Ошсе	• • •	•••	•••	••••	>>	• • •	•••			,,	. ,,	•••••			í		6	
Рістом.					- 1	• • •		ŀ		1. 1	1		İ	1			•		
Lock-up	•••	•••	•••	•••	•••	, ,,		•••	••••	1	,,	,,		••••	````	τ6	5 4	0	
PORT MACQUARIE.										1 i							J '	- 1	
Court-house	•••	•••	•••		• • • •	Repairs				1	,,	,,	4 6 6		4 6 6			- 1	
Gaol				•••		,,	•••			1	,,	,,	5 0 6	*************	5 0 6			- }	
Post and Telegraph	Office	•••			أ	**				j i	,,		2 12 0	***************************************	2 12 0				
Public Buildings		٠.,,	i			Furniture			**********	1	1 "		1			_		. 1	
PORT STEPHENS			•		- '		*		***********	1. 1	" …	,,	••••••	•••••••		2	0 0	۱,۰	
Light-house			•••			Repairs				1 1	1 1	Finished		, *				-1	
1						Puzza	•••	. '''	-	, (	┤" ''∣	THERTEG	9 19 5		9 19 5	12	7 (	) †	
9										·	, ,		· · · · · · · · · · · · · · · · · · ·						

No. 124 (continued).—RETURI	7 оғ	Public.	Works-	-continued
-----------------------------	------	---------	--------	------------

Work, an	d where	situate	ed.			Whether Construer under Repair	acting air.	Estimated Expense.	Fund from which the Expense is defrayed.	When Com- menced.	Whether Finished or Unfinished.	. If Finished actual amount of Expenditure.	If Unfinished, Amount of Expenditure to 31 December, 1882.	Amount expended in 1882.	Amount expended for Furniture in 1882.	Remarks.
PUBLIC BUIL	DINGS	i &c.	contin	ned.						1			-	_	,	
	DIMOR	,	CONDU		ĺ			£			1	£ s. d.	£ s. d.	£ s. d.	£ s. d.	
UEANBEYAN.					-	Additions		620	h r	1881	Unfinished	*************	681 o o	531 0 0	17 13 1	
Court-house	•••	•••.	•••	•••	••••	Furniture					1 may 2 3 1	************			3 2 6	
Gaol	•••	•••	•••	•••	•••			***********			,,	61 5 0		61 5 o	1 11 6	
Police Station	•••	•••	•••	•••	• • • •	Repairs		•••••••		" …			************		3 0 0	
Survey Office	•••	•••	•••	• • •	• • • •	Furniture	•••	**********		"	,,				5	•
UIRINDI.						T3 11				r	Unfinished		300 0 0	300 0 0	0 2 6	
Court-house	•••	• • •		•••	•••	Erecting	•••	1,500		72: ***	Chimished		300 0 0	300 0, 0		
AYMOND TERRACE,									[ ]		Trinichad		İ		1 10 0	
Post and Telegraph	Office	•••	•••	• • •	•…	Furniture	•••	**********	-	,,	Finished	•••••••••	••••••	*******	110 0	
CICHMOND.					. 1					00		0 6		. 0.0 6	1 0 77	
Court-house			•••	•••	·	Additions	•••	520	]	1881		1,118 13 6		818 13 6	54 2 11	
Post and Telegraph	Office		•••	• • •		i ,,	•••	456		1882	Unfinished	••••••	400 0 0	400 0 0	••••••	•
COCKLEY.					ł	•			i I 💮 🛔	I						
Court-house				•••		Furniture		**********	ļ! <b>i</b>	,,	Finished		*******	**********	8 7 9	
Post and Telegraph						Repairs, &c		**********	11 1	,,	, ,, .,,	142 I 2	•••••	142 1 2		4
COCKY MOUTH.	. 01400	•••	•••	-					i I			,				
Court-house	•			٠		Furniture			[ ]	,,	وو	•••••			0 17 0	
Court-nouse Rouse Hill.	•••		•••	••••	•		• •••		ii - i	"	-					
						Repairs			11 1	ļ ",	,,	42 15 0		42 15 0		
Lock-up	•••	•••	***	•••		recpants	• •••			<b>"</b> "	"	, ,				
YLSTONE.	0 m					Furniture			11	,,	,,			•••••	13 I 3	
Post and Telegraph	Omce	•••	•••	•••	••••	Furniture	•••	•••••	11 1	,,	"					
ALT CREEK.						D			11 1		1	10 0 0	***********	10 0 0		
Police Station	•••	•••	•••	•••	•••	Repairs	•••	•••••		,,	,,	10 0 0		10 0 0		
CONE.			×			4 3 3 4 4			!		Unfinished		1,310 0 0	1,310 0 0	1	
Court-house	•••.	•••	•••	•••	• • • •	Additions	• •••	` 1,225	[ ] (	,,	Ullimished	**************	1,310 0 0	1,310 0 0	•••••	•
EAL ROCKS.									Consoli-	}	Finished	-06		186 0 0		
Light-house			•••	•••	•••	Stable, &c	. ,	• • • • • • • • • • • • • • • • • • • •	}_dated {	,,	rinishea	186 0 0	•••••	186 0 0	5 10 0	
HELLHARBOUR.									Revenue.	Į.						•
Court-house				•••		Repairs		•••••	[] [	,,	, ,, ,,,	54 10 0		54 10 0	•	
HOALHAVEN.						-			11 . [	•		_	,			
Pilot Station				•••		•,,			<u> </u>	,,	. ,,	6 10 11		6 10 11	********	
SINGLETON.		•••				· "			:	1	!	ĺ	<b>,</b>	ĺ		
Court-House				•••		,,				,,	.  ,,	91 11 0	***************************************	0 11 10	500	_
Post and Telegraph	Office					Furniture			i	,,	, ,,			••••••	69 7 1	_
	Onico	•••	•••	•••	•••	2 41220420 11	•			1	, "	,	<b>'</b>			,
PRINGWOOD. Police Station						Repairs		• • • • • • • • • • • • • • • • • • •		,,	. ,,	148 0 0		148 o o		
	•••	•••	•••		•••	Repairs	• •••		li 1	<b>,</b> ,	, ,	•		·		
TOCKTON.					•	,			11	,,	. ,,	. 16 4 9		16 4 9		
Lock-up	•••	•••	•••	•••	•••	,,	• •••		1}' :	,,	' ' ' ' ' ' ' ' ' ' ' ' ' ' ' ' ' ' '	7		. ,		
TONY CREEK.									11 1	ł	1	600		600	13 19 0	
Court-house	•••	•••	•••	•••	•••	,,	• •••	************		,,	,, ,,	,			-3 -9 -	
rroud.						· ·			1   1	ł	İ	30 0 0		30 0 0		
Post and Telegraph	Office	•••	•••	•••	•••	Site	• • • • • • • • • • • • • • • • • • • •	• • • • • • • • • •		,,	,,	30 0 0		3000		
AMBAR SPRINGS.										1						
Lock-up	•••		•••	•••	• • •	Repairs		**********		1 .,	,,,	15 0 0		15 0 0		
AMWORTH.									1 i	1					ļ.	
Court-house			•••	•••	•••	,, .,		**********		,,,		37 15 0	• • • • • • • • • • • • • • • • • • • •	37 15 0		'
Gaol	•••	•••	•••		•••	Fencing, &c			] [ ]	1881		370 I3 3 26 I8 6		320 13 3 26 18 6	75 5 6	
Police Station			•••			Repairs		• • • • • • • • • • • • • • • • • • • •		1882	. ,,				20 9 6	
Post and Telegraph	Office		•••		٠	,,		,	11	,,	. ,,	138 13 3		138 13 3		
Too and Torograph		•••	•••			"	,	i	]] .	1	1		,			
AREE.								}		1			]			
Court-house						Erecting		2,300	()	188r	.] "	2,613 10 8	<b></b>	1,593 10 8	·	i .
Court-House	• • •	• • •	• • •	•••	•••			, -,0-,						, <del>-</del>		•

TEMORA.				•	ì		-	1	. 1	_	1 1	. 1	<u>.</u>		^	)		1	
C				•••		Repairs	•••			) [	1882	,,	87 9 10		87 9 10		10	0	
1 ' - '	•••						•••				,,	,,				4	9	7	
		•••	•••			Repairs	•••	••••	•••••		,,	,,	52 2 6		52 2 6	20	19.	٥ì	•
TENTERFIELD.					- 1					1	0.	77. 0. 1.1 3							
	•••	•••	•••	•••		Erecting	•••	•••	6,700		1879	Unfinished Finished		3,702 8 6	1,400 0 0	356 231	2 16	3	
Post and Telegraph C	Office		•••	• • •		Furniture	•••	•••	***********	1 1	1882	rimsnea	*************		. *************************************	231	10	1	
TIBOOBURBA.									'		-		10 10 0	,	10 10 0	ļ	-	1	
	•••	•••	•••	•;•	•••	Tank	•••	• • • •	••••••		>>- ▶ ···	-9,	10 10 0	· · · · · · · · · · · · · · · · · · ·	10 10 0			i	
Toogong.					ļ	Thum:		- 1		1 1	1	٠٠٠ ور	************		**************	49	8	ما	
	• • •	•••	· • • • • • • • • • • • • • • • • • • •	•••		Furniture	•••	•••	•••••	1 . 1	,,	,,	***************************************		***************************************	77	•	7	
TRUNKEY CREEK.					- 1					1	,,	,,		<b>.</b>		3	9	اه	
Court-house	• • •	•••	•••	•••		"	•••		**********	1	,,,	,,				"		1	
TUENA.										i i	,,	,,			••••	0	3	6	
Court-house TUMBERUMBA.	•••	•••	•••	•••	••••	"	•••	***				"	'				Ŭ		
Police Station				•••	,	Repairs	•••				,,	,,	112 2 6		112 2 6				
TWEED RIVER.	•••	•••	•••	•	,,,					.] [						'		i	
TO 1 CO 11		•••			• • • •	,,					· "	,,	15 18 9		15 18 9	1		- 1	
ULLABULLA.						· ·				}		1					•	- L	
T				•••		,,	• •		•••••	1	,,	,,,	380		380	į.		- 1	
ULMARRA.						l			_	Consoli-						1 -	0		
Post and Telegraph	Office		•••	•••	•••	Erecting	•••	••••	800	} dated {	,,	,,	750 11 6		. 750 11 6	3	8	۷.	
URALLA.						a		1		Revenue.	1		727 0 0		125 0 0			.	
Post and Telegraph	Office		•••	•••	•••	Site	•••		•••••		,,	,,	1.25 0 0		125 0 0	1			
URANA.						D		1			1	1	9 15 0		9 15 0				
Police Station		•••	•••	•••	•••	Repairs	•••	•••	•		,,	,,	13 7 2		13 7 2				
Post and Telegraph	Omce	• • •	•••	•••	•••	,,	•••		••••••		,,	, "	-3 / -		-3 / -				
VEGETABLE CREEK. Court-house						ļ				1 1	,,	ļ "	28 0 0		28 0 0	2	6	6	
WAGGA WAGGA.	•••	•••	• • •	•••	•••	,,	•••			1. 1	,,,	"	1	1		ļ		ŀ	
Court-house						,,,	•••			1	,,	,,	91 10 0		91 10 0	10			
Gaol	•••					1 "			•••••	i i	,,	,,,	10 17 5		10 17 5	ı	6	8	
Police Station			•••				• • •			Ì	,,	,,,	327 16 9		327 16 9	1		- 1	
Post and Telegraph	Office		•••			,,				j 1	,,	,,	264 10 9		264 10 9	٠.	_	ار	
Public Instruction (			•••			Furniture	•••			1	,,	,, `		••••••	· · · · · · · · · · · · · · · · · · ·	37	6	6	
WALCHA.						1 .			'	'			İ	1	·				
Court-house		•••		•••		,,,	•••				,,	, ,,		••••••	• • • • • • • • • • • • • • • • • • • •	0	10	0	
Walbundrie.						l							1					ľ	
Police Station		•••	•••	•••	•••	Repairs	•••	•••	***	1	,,	,,	154 9 0	***************************************	154 9 0				
WALGETT.			*			T3					1					1 ,	16	.	
Court-house	•••		•••	•••	•••	Furniture Erecting	•••	•••			,,	Unfinished		400 0 0	400 0 0		0		
Gaol	•••	•••	•••	•••	•••	1	•••	• • •	5,500		,,	Finished		400 0 0	15 0 0	1	•	-	
Police Station Post and Telegraph	Office					1 73 * 41			2,000	Accd. Surplus	-1 %			2,175 0 0	475 0 0	2	5	0	
Public Buildings						173				and Con. (	1882	,,		72 0 0	72 0 0		·	-	
WALLERAWANG.	•••	• • • •	•••							Rev.				· '·					
TD 11 OL 41						Repairs					,,	Finished	5 0 0	:	5 0 0	1			
WALLSEND.	****					} *			· .		1		_		_				
Court-house						,,	•••				,,		26 0 0		26 0 0	1	_		
Post and Telegraph			•••	•••		Tilanakima	•••	•••	2,000		1880	,, ,, ,	1,426 15 10	***************************************	345 0 5	14	6	11  .	
Wanaaring.						1		•		Consoli-	- 00			:			_	ارا	
Court-house			•••	•••	• • •	Furniture	•••	•••		$  \sum_{\mathbf{dated}}   $	1882	,,	***************************************	,	•••••	77	9.	5	
WARATAH.						L	•			Revenue.			10- 0 6		10+ 0 4	0-	11		
Court-house	•••	•••	•••	• • •	• • •	Tank, fenci	_				.,,	,,			481 8 6	1 21	11	4	
Lock-up	···	•••	•••	•••	• • •		• • •	•••			1881				38 15 6	1	TE	ا و	
Post and Telegraph	Office	•••	•••	•••	•••	Repairs	•••	•••		]	1002	, ,, ···	30 15 0		30 13 0	! 4	15	3	
WARDELL.						Tracting							8 5 0		8 5 0	1.		- 1	
Boat-shed	•••	•••	•••	•••	•••	Erecting Furniture	•••	•••			,,	1	1		,	10	16	6	
Court-house	•••	•••	•••	•••	•••	. rurniture	١	:**		۱ ۲	۰۰۰ رو	,,				."		-	
<u> </u>	_						4			i .		ι,,,,,,,,,,,,,,,,,,,,,,,,,,,,,,,,,,,,,		!	1	ı			_

## No. 124 (continued).—RETURN OF Public Works—continued.

Work, and w	vhere sit	uated.				Whether Cor or under	structi Repair.	ng	Estimated Expense.	Fund from which the Expense is defrayed.	When Com- menced.	Whether Finished or Unfinished.	If Finished, actual amount of Expenditure.	If Unfinished, amount of Expenditure to 31 December, 1882.	Amount expended in 1882.	Amount expended for Furniture in 1882.	Remarks.
							•		· · · · · · · · · · · · · · · · · · ·								
PUBLIC BUILDI	ngs,	&c.—c	ontin	wed.													
WARIALDA.									£	1	i		£ s. d.	£ s. d.	£ s. d.	£ s. d.	
Court-house						Erecting		Ţ	3,000	h c	1881	. Unfinished		1,050 0 0	880 0 0		
Lock-up Post and Telegraph Of	 Kan	• •	• • •	•••	•••	Additions Tunk and R	···		1,250		1880			1,011 0 0	491 0 0		
1 Ost and Telegraph Or	щев	. , .	•••	•••	•••	Tank and E	encing	3	***************************************		1882	Finished	239 4 0	•••••	239 4 0	22 19 0	•
WARREN.						<b></b> .			•							-	
Court-house Police Station			•••	•••		Furniture Repairs		•	•••••		,,	. , , ,	•••••		. * * * * * * * * * * * * * * * * * * *	19 3 6	
Post and Telegraph Of	 Hice		··· ,			Erecting			1,800	{	,,	1	22 0 0 2,087 14 0		22 0 0	, [	
0 1					]				1,000		,,	. "	2,007 14 0		· 987 o o	90 14 7	
WEE WAA. Court-house		-				Stable, Fen	oina °	,				TT 0		·	•		
Police Station			·;·				ung, o				,,	Unfinished Finished		200 0 0	200' 0 0		
	• •	•	,			and Paris	•••				,,	. Timished	44 10 0	***************************************	44 10 0		
Wellington. Court-house								- [		<u> </u>	•	[	·			•	,
Gaol				•••		)) ))	•••		***************************************		,,	, ,,	239 0 0 88 10 0		239 0 0	48 8 3	
Police Station			:. ·			"	•••		*************		,,	· ,,	33 10 0		88 10 0 33 10 0	33 10 0	*
Post and Telegraph Off	fice		••	•••		Furniture					,,					080	
Public Instruction Office	ce	• •	••	•••	••••	"	•••	• • • •			,,	·	•••			15 14 11	
Wentworth.						• •				'i							
Court-house			• •	•••		Repairs	•••		·····		,,	,,	i, o o		1 0 0	10 8 10	
Gaol Police Station			••		•••	Furniture Repairs				Consoli-	,,	1 " 1	***************************************			8 з 6	
Post and Telegraph Off			 	•••		,,	•••			Revenue.	,,	1 "	7 ° ° ° ° ° ° ° ° ° ° ° ° ° ° ° ° ° ° °		. 700	5 0 0	
V								- 1			,,	"	0 0 0				••
Wickham. Lock-up						Erecting		Ì	,			77					
*	•••	•••	• • •	•••		asreeming			***********	i : []	,,	Unfinished	•••••••••••••	625 0 0	625 0 0		
WILCANNIA.						<b>.</b>		.	_	1 1		!!			•	1	1
Court-house Police Station		••	••	•••		Repairs			••••			Finished	14 10 6	•••••	. 14 10 6 13 10 0	23 '9 0	
•	•••	••	••	•••		"	•••	•		1 11	,,	,,	13 10 0	••••••	13 10 0	-	
WINDEYER.					- 1					i . []						1	
Mining Office			••	•••		Furniture	•••	•••	••••••	]   ]	,,	99				7 0 0	
WINDSOR.									ļ								
Court-house		••		•••		Alterations				j []	,,	,,	257 15 6	***************************************	257 15 6	11 10 2	
Gaol Police Station		•••				Additions		•••	500	[]	,,	Unfinished		900 0 0	900 0 0	25 10 0	•
Post and Telegraph Offi	 ice	••		•••		Repairs, &c.		•••	**********	1 . []	,,	Finished	794 10 0 363 0 3		794 10 0	· 1	
						1 .,				j · ·	,,	"	3°3 ° 3		363 0 3		•
VINGHAM.				200	.				ļ	]. []		4		}	į	l	,
Court-house	•••		•	•••		Additions	•••		620	1 11	,,	Unfinished	******	350 0 0	350 0 0	5 6 o	
					- }					1 1						ı i	
OLLOMBI. Court-house		•	,		.				ļ.	ļ []			10				
Court-nouse	•••	•••	•	•••		. 33	•••	!	·	) (1	,,	Finished	240 o ol	•••••••••••••••••••••••••••••••••••••••	240 0 0 l		

Wollond	o CONTCI					1			,	. 1			1	i		. •		
	t-house						Repairs					1882	Finished	73 18 o		73 18 0	266	~
Gaol								•••			i i	,,	,,	75 0 5		5 0 5	10 11 0	
	e Station		:				Furniture				1	,,	,,	*****	• • • • • • • • • • • • • • • • • • • •		12 11 0	
	and Telegraph	Office					Additions	•••		1,375		1881	,,	1,481 16 0		1,331 16 0	198 5 6	
Publi	ic Instruction (	Office					Furniture					1882	,,		•••		31 O 3	
i											1 1	1 1	ŀ		•			
Wollone									ľ			ł	.					
Police	e Station						Site		• • •		!!	,,	,,	300 0 0	***************************************	300 0 0		
1								4.			1	i !	i			,	•	
WOMBAT					,	- 1	· .	٠.			1 . 1					}		
Police	e Station	·		•••	•••		Repairs					,,	,,	16 0 0		16 0 0		
	•					Ì			-		1 1							
YASS.	•						777-11 C		- ¦		1.	1881	i				c :	
Court	t-house	•••	•••	•••	•••	• • • • •	Wall, &c.	•••	••••	750	1 1		Unfinished	714 7 6	200 0 0	594 7 6	6 13 8	,
~ .	,	•••	•••	•••	•••	•••	Additions	•••	•••	350	1 1		Finished	,52 O 5	1	200 0 0		•
Gaol		06	• • • •	.***	•••	. ""	Repairs	•••	• • •		1 . 1	1 " 1		185 7 0		52 0 5 €85 7 0		
Post	and Telegraph	Ошсе	•••	•••	•••		Exchange of	f Sita		•••••	Consoli-	,,	,,	132 0 0		132 0 0		
	. ,,		•••	• • •	•••		Liauge 0.	1 0100		•••••	dated	" …	,,	*3* 0 0		132 0 0		
YETMAN										.	Revenue.		į				*	
	t-house						Furniture				1	,,	,,	•		*********	5 14 6	•
Cour	บ-มเป็นลับ		•••	•••	•••		_ aimiouic	•••			<b> </b>	" '"	,,				J -4 0	'
Young.			٠										į		1			
	t-house						Repairs			• • • • • • • • • • • • • • • • • • • •		,,	,,	12 15 6		12 15 6	2 15 0	`
, Gaol							Furniture					. ,,	,,				1 10 0	ľ
Lock									]			,,	,,l	2 10 0		2 10 0	•	
	ng Office						,,					<b>,,</b>	,,	- 41 3 0		41 3 0		
	and Telegraph	Office										,,	· ,,	13 10 0		13 10 0	19 17 6	
1 - 550									- 1	•	[							,
														, ,				
	d Court-house	s genera	ally		•••		Superintend	dence	•••			,,	,,	1,777 0 8		1,777 o 8		,
Police B	uildings	٠,,										,,	,,	362 10 0	•••••	' 362 IO O		
	l Telegraph Of	fices "		• • •		• • •	Furniture	, ,				,,	,,		••••		10 13 0	
Public E	Buildings	,,			•••		Superintend		• • • •			,,	,,	66 13 4		66 13 4	٠.	
,,		,	,	.***		• • •	Repairs, &c					,,	,,	1,015 13 11		1,015 13 14	301 4 0	
,,	. *	22	, ′	•••	•••	• • •	Advertising					,,	,,	79 19 9		79' 19 9		
,,		. ,	1		•••	•••	Ballot-boxe	s			r (		,,	17 19 10		17 19 10		
1									. [		ļ	1		207,662 2 1	450.053 F 3	335,077 8 10	00 JET 6 77	
													,	207,002 2 1	459,952 5 2	335,077 6 10	20,475 6 10	
1								•			· .		·	,				
Works	s, &c., not und	מושח מושו	TACKER	יידיייו⊾דרו	Super	ern-	1.		- 1	•								
WORKS	TENDENCE OF	и тик е Дитеме	TOVERN	LMENT	~ OF 13 D	~2.21		,					,					
l	TENDERGE O	e run (	Y O A TRUE		•			•						,				
											Sewerage Act 17 Vic. No. 34,					.'		
Sewe	erage Works, S	vdnev		•••		•••	Constructin	1g		*******	Government Loar	1854	Unfinished	·	791,013 5 11	27,239 I 3	)	Inclusive of salari
1 ~~"		JJ	- • •					5		•	and Debentures, 17 Vic. No. 15.	1	ļ	1				interest, and oth
	•										Government Loan			,	1		<b>(</b>	
Wat	erworks, Sydne	e <b>y</b>					. ,,	· • • •			Debentures, and Water Rate.	" " …	,,	••••	1,334,083 15 10	64,040 19 11		expenses.
1	ر						1		-		"ater nate.			•			İ	
1							k _				Games	1	1					-
St. J	John's College,	Campe	rdown	•••			. Constructi		ĺ	40,000	Government and Voluntary	Feb., 1861	Finished		41,701 16 9	150 17 7		In use.
	3,	~	•				under	repair.			Contributions.	1	1	İ	,			
							1		ľ				1				ľ	
St. A	Andrew's Colle	ge	• • •	•••	•••	• • •	. Constructii	ng		20,000	,, ,,	. Jan., 1874	,,		27,093 17 11	439 4 2		1
I		1					]		٠	•		1	l ·					1
1							1					1		_	•	62 2 0		
■ G1 T																		
1 20.1	Paul's College	•••	*,* *	•••	•••	•••	. "	••••		• • • • • • • • • • • • • • • • • • • •	» » ···	•	,» ···			02 2 0		

## METEOROLOGY.

No. 125.—ABSTRACT of METEOROLOGICAL OBSERVATIONS taken at the SYDNEY ORSERVATORY in the Year 1882.

Latitude, 33° 51′ 41 1″; Longitude, 150° 12′ 42·15″ East; Magnetic Variation, 9° 35′ 37″ East.

	Self-	regi*te corr	ring l rected	Electi to 32	ic Ba <sup>e</sup> Fah	rogra	ıph			,	Wind.									Те	mpera	ture.	•	*								Н	midity	,.						F	lain.				unt.	ing.		
Months.	Highest Reading.	Date.	Lowest Reading.	1 1	. [	A ver for p cedin 23 yes	re- ng ars.	Greatest Pressure.	Date.	Mean Pressure.	Total in Miles.	Prevailing Direction.	Prevailing Direction for 23 years.	Mean Max.	Highest in Shade.	Date.	Mean Min.	I owest in Shade	: 1	Greatest Range	Date.	Highest in Sun.	Date.	Lowest on Grass.	Fate.	surface in Harbour.	i   <u>.e</u>	Aver: for p cedi; 23 ye	ng ears	Mean Dry Bulb. Mean Wet Bulb.	Greatest Amount,	Date.	Lowest Amount.	Date.	Į.	Greater.	fall in one d	Date.	of Days'	No. of Days' Dew.	Çotal full of Rain.	Total fall of Dew.	Aver Rainfa prece 23 ye	eding	Evaporation—Total Amo	Number of Days' Lightning	Mean An	Number of Clear Days. Meteors observed.
1882.	in.		in.		in.	in.	in. l	bs.	ı	bs.																							-				in.				in	in.	in.	in.	in.			
Jan	30·102	6	29-28	112	9-703	-066	2	2-4	5	0-9	9175	ÉNE	ENE	78-	7 92-3	23	65	8 5	8:3	3 2	g·1 5	147	5 14	49-9	3	70 1 12	9 72-3		1.0 7	2-6 66-0	93.0	16	47.0	30	69-9	3.8	0.17	6 13	11	1	0.625	•001	2.852		4.831	4	5.7	3
Feb	-172	23	-47:	3 17	-899		038 2	1.8	23	6.0	7900	NE	s	77.	95-9	16	64	7 5	7-4	3 3	1-9 16	146	9 4	5(1.7	2	71.0 12	·9 71·2		0.4 7	1.7 65.0	90.0	17	49.0	1	67.7	7·3	0.19	s 6	7	2	0.398	.003	5.961		3-610		5·1	3
Mar	·146	25	-39	14	·802	·089	2	6-0	14	0·s   	8605	ENE	NE	76	7 89-1	20	64	3 5	9-9 1	9 2	1.7 29	138	0 29	£2·6 2		70.4 12	-		- 1		93.0			29	72.9	3-	8 2.61	5 31	8	4	5-290	· <b>0</b> 05		0.175	3.439	4	4.3	3
April	.103	9	-36:	3 27	·805	·128	3	2-8	6	0.8	7876	NE	w	70.	2 76-4	24	58	2 4	9.2 2	9 1	9.7 12	129	0 24	41.0	29	69.4 12	0 64.2	0.7	6	2-9 59-0	97.0	3, 4, & 5	!!		76.8	0.7	6.18	2 6	8	5 1	1.383	-014		4.823	2.140	9	5.0	5
May .s	-205	31	-16	3C	·843	-066	2	8-9	7	0.6	6393	w	w	65.	1 75.1	7	51	8 4	5-0	8 2	2.8 12		1	41.6			1			6-2 51-1		1	39.0				9 1.58			ļ.	3.950		1.309		2.062	1 1	4.3	7
June	-181			15	-856	ł		1		ı	8896	w	w	59		١.			0.2 2	ĺ	1.5 24		١.	32.6	-	59.3 11					97.0		47.0	3.	- 1	1.7				+	5-127	1	0.185		1.281			4
July		19			-892		2			1.2		w	W	1	3 73.3		.   •	1	3	וי	7·1 7	1	1	32.9		55.9 13		1	- }	- 1	95.0	1	43·0 46·0	25	68.5			0 9					3.743		1.892		3.2	
August	.514		-37		879			2.1		0.7		w	w		7 74.0				3.9 1		4·0 16 3·4 21		1 24 5 18		-	57 6 13 61 2 18				2·9 49·0	5 100·0 3 92·0		26.0		74·5		1.17	2 15			3·283 0·079	-009	3-261	0.259	2·100 3·129			5
Sept	-131			29	*835	-030		5·2 :		0.9	.0352	NE	NE NE	70.					0.8	.	0.0 17		8 24			63-8 12				- 1	1	28 &		10		1	0 4.23				8-645	000			3.253			4
Nov.	241	7		22	-930	- 1	138 2	1	10			ENE	s	72.	i	1			1.5		7.8 22			43.8 2		65-5 12			-		92.0	29	35.0			1	8 0.22				0.876		2.450		3.575			4
Dec		26					1			Į	9492	s	NE	77.		l		6 5	5·1	4 3	9-1 19	}	0 19		Ì	67-5 16	3 69-7		0.1	3·5 63·6	5 96·U	6	30.0	19	G6·0	3.9	0.75	8 7	16	2	2.210	-005		0.050	4.729	3	5.4	0 1
Sums					-	- -				1	04518	••••									 -					.												:	112	39	12·197	.085	8.767		36-044	32		50 1
Means				25	9-829	033	2	0.8		0.9		w	w	70	83-5	: -	56	5 4	9.5	. 2	6.4	132	6	41.6		64.8 13	-6 63-3		0.4 6	2.7 57.1	95·1		40.6		70-3	1.0	<u> </u>				••••		 				4.8	
Extremes	30-325	flul 3	29-164	& May			3		n.dv 6		0365	••••	••••	:.	99-9	19 Dec.		3	8·9 15	& 3	91 19 09C	160-	0 79 Dec	32·6 23	ny 7	18	·5 72·3		7	3-5 66-0	100.0		26.0	Sept.	76:8		6-48	9 April							4.831	9	5-7	7 1

# METEOROLOGY—continued.

No. 126.—READINGS of Earth Thermometers at Sydney Observatory for the Year 1882.

In the Ground.		19 f	eet.			10	feet.			5 fe	et.		2	feet (	inche	s.		I,i	nch.	*********	Ten	perat	ure in ter Sh	Ther- ed.
Year and Month.	Mean.	Max.	Min.	Range.	Mean.	Max.	Min.	Range.	Mean.	Max.	Min.	Range.	Mean.	Max.	Min.	Range.	Mean.	Мах.	Min.	Range.	Mean.	Мах.	Min.	Range.
1882. January	63.2	64.0	62.5	1.2	65.5	66.4	64.1	2.3	67.7	68·6	67·8	0.8	70'4	71.7	69 <sup>.</sup> 4	2.3	71.7	76.1	68·4	7.7	72.3	92.3	58.3	34.0
February	64.5	64.6	63.4	1.5	66 5	67.2	65.8	1.4	69. I	70.5	68 6	1.6	71.6	72.9	70.7	2'2	72.1	74.3	68.3	1				38.5
March	65.0	65.2	64.4	1.1	67.3	68·o	66.7	1.3	69.9	70.3	69.6	0.2	71.9	72.6	68.5	1	i .	75.2		1	1.		1	29'2
April	65.1	65'3	60.1	5.5	66·5	67.4	65.5	1,0	67.6	70.0	66.7	3.3	67.2	69.7	65.9	3.8	65.2	69.9	61.3	1	1			27.2
May	64.7	65.3	64.4	0,0	64:6	65.7	63.6	2.1	64.7	65.6	63.0	1.6	63.1	65.6	60.2	4.9	59.2	63.8	57:3	ı	1	1	45.0	
June	63.9	64.3	63 <sup>.</sup> 4	0.9	61.9	63.1	60.8	2.3	60 <sup>.</sup> 6	62.7	59.2	3.2	57'9	60.5	56.6	3 <sup>.</sup> 6	54'1	55.9	50.8	1	1	-	t	23.5
July	62.8	63.3	61.9	1.4	59.9	61.8	588	3.0	58.2	59.0	, 57 <sup>.</sup> 8	1.5	56.5	57.4	55.1	2.3	55.6	59'4	50.0		l	i	1	34.4
August	62.0	62 <sup>.</sup> 3	61.6	0.2	59.0	59.7	58·5	I '2	58.9	59.3	58·3	0.9	56.7	60.3	55.4	4'9	56·0	61.9	50.5					1
September	61.6	62.1	61.4	0.4	59.8	61.0	58·o	3.0	60.0	61.2	59.2	2.3	6ì.5	63.1	59.3	3.8	58.2	67.3	55.0	12.3	61.6	89.1	43.9	45.2
October	61.9	62.3	61.4	0.9	61.3	62.0	60'4	1.6	62.6	63.2	61.5	2.3	64.0	66.3	62.5	4.1	64.6	69.0	60.5	8.8	63.6	89.4	50.8	38.6
November	62.2	63.0	62.6	1,0	62.2	63.2	61.8	1.2	63.8	65°0	62.7	2.3	65 <sup>.</sup> 4	67.5	62.9	4.6	65.9	70.2	61.9	8.6	66.5	83.7	54.5	29.2
December	63.5	64.1	62.6	1.2	64 <sup>.</sup> 0	65.2	62.9	2.3	65.7	67.0	64.9	2' J	67:3	69.2	65.3	3.9	67.7	71.9	64.0	7.9	69.7	99.9	5 <b>5</b> .1	44.8
Means	63.4				63.5				64.1				64.4				63.5				63.3			
In the year— Extremes		65.5	60.1	5'4	::-	68·o	58·o	10.0		70:3	57.8	12.2		72'9	22.1	17.8		76.1	50.0	26.1		99.9	38.9	61.0
1881	61.8	65.0	60.4	4.6	62.4	66.8	57.8	9.0	62.6	68.6	56·5	15,1	63.0	70.6	54.2	16.1	61.8	74°0	20.0	24.0	62.5	100'5	39.6	60.9
1880	63.0	65.5	61.0	4.5	62.9	66.9	58.2	- 1			1 * 1			1	54.8						1		~	1
1879	62.6	65.4	60.4	5.0	63.6	67.4	57 6	9.0	62.8	69.5	55.8	13.4	62.8	72.1	54.0	18.1	61.2	74.7	49.4	25.3	65.1	96.2	40.6	55'9
· ·	64.8	'	~ I					1	-			-			54°3						-			1 .
	63.2	ď	1					1	1				,	1	55.6					l				
•	63.8		1	- 1										I	52.8					l -		-		
	63.0	٠,	1	- 1										1	53.7			l i		1 1				
1874	ŀ	-	- 1	- '	- 1			- 1	• •	•	1 - 1 - 1	1 1		l '	25.0						•		,	" '
1873	٠ ا	٠ ا		٠ ١	63.0	ĭ		- 1							53'7	7							_	- 1
1872	- 1	- 1	1	- 1				- 1							53.7				-	-				] ]
	62.8	- 1	- 1	٠ ' ا	62.8	' '		_ ` '}				1			53.8							_		
1870	63.5	65.8	60:4	5.4	63.3	68.5	57'9	10.6	63.9	7.1.9	56 <sup>.</sup> 6	15.3	64 2	76.1	54'0	22.1	63.0	81.3	47'9	33.3	62.8	105.5	38.7	66 <sup>.</sup> 5

No. 127.—Mean Temperature of each Month in the Years 1856 to 1882 inclusive.

At Sydney.

Year.	January.	Feb- ruary.	March.	April.	May.	June.	July.	August.	Sep- tember.	October.	Novem- ber.	December.	Means.
1856	69 0 70 2 73 0 70 6 70 6 69 7 70 6 71 9 72 1 69 5 71 1 70 7 72 9 71 5 69 7 71 6 72 7 71 6 72 7	69.6 69.8 68.7 71.7 69.3 71.1 71.2 70.8 69.5 70.1 72.0 70.7 70.2 69.7	68.6 68.0 67.6 68.2 70.6 71.5 4 69.4 67.7 69.2 68.5 71.6 65.7 68.0 67.9 69.7 69.9	64 7 62 4 63 8 64 8 64 7 62 8 66 4 66 8 66 4 66 66 66 66 66 66 66 66 66 66 66 6	56.1.5 57.5 57.5 57.6 57.0 58.5 57.0 58.5 58.5 58.5 58.5 58.5 58.5 58.5 58	49 2 53 0 52 2 53 4 54 6 54 1 55 2 56 2 56 2 56 8 55 8 55 8 55 8 55 8 55 8 55 8 56 9 56 9	46.9 52.2 48.9 50.6 51.8 51.1 52.6 53.3 51.4 53.4 53.4 53.4 53.4 53.4 53.4 53.4 53.4 53.4 53.4 53.4 53.4 53.6 54.5 55.6 56.6 57.6	52'6 51'9 50'7 55'3 54'7 52'4 52'4 53'9 55'0 54'8 54'7 54'0 55'4 53'5 55'7 52'0 56'5 53'5 56'3	55.8 55.7 57.3 57.5 57.6 59.9 59.2 61.1 59.3 59.7 56.7 57.7 57.4 59.2 59.3 57.7 57.7 57.4 59.2	62'2'59'7'60'8 65'3'60'4 64'1'62'8'566'5 62'0 64'3'60'8 63'1'63'9 65'8 64'5'63'4		65.768.666.695.667.269.67.867.07.01.68.57.09.70.77.70.77.70.70.70.70.70.70.70.70.70.	60.3 61.1 61.2 62.3 61.8 62.3 62.6 62.6 62.6 62.6 63.0 63.0 63.0 63.0 63.0 63.0 63.0 63
1878 1879 1880 1881 1882 Means	72 5 71 9 71 5 69 9 72 3	70.6 70.8 70.2 71.2	72.0 67.6 69.9 70.0 70.6	66·1 62·2 64·9 63·8 64·6	57.7 56.7 57.8 60.5 58.6	51.3 52.2 52.8 52.9 53.3	52.7 51.5 51.0 51.2 52.0	56.4 55.3 57.4 54.8 5 9	59.6 59.6 59.6 58.1 61.6	63.6 63.6 61.1 59.8 63.6	68.6 66.1 66.8 65.5 66.2	70.4 68.2 70.0 70.0 69.7	63.6 62.1 62.8 62.2 63.3

# METEOROLOGY—continued.

# No. 128.—ABSTRACT of METEOROLOGICAL OBSERVATIONS taken at various Stations in the Year 1882.

.,	from Miles.	TY . 1 . 2			Ме	an of Obser	vations	aken a	t 9 a.m.				Fo	or 24 h	ours prev	ious to 9 A.	м.	
Stations.	stance ast in l	Height above sea in		Tem-		Win	d.		Te	mperatu	re in Shac	le.		]	Rain.		Evapo-	Remarks.
	Least distance from East Coast in Miles.	feet.	Barometer.	perature in Shade.	Humidity, o to 100.	Direction.	Force.	Clouds 0·10.	.Ме	ans.	Extr	emes.	Total Fall, inches.	of	Greatest Fall, inches.	Date.	ration, inches.	
							lbs.		Max.	Min.	Max.	Min.			[ [			
Port Moresby (NewGuinea)					••••							•••				•••••		Barometer corrected only for temperature; temperature of s water 76.3; no returns for last five months of year.
Cownsville (Queensland)	***		29.959	76.4		S.E.			•••	•••		• • •						water 10 5, no recurris for last live months of year.
Seechal (Queensland)	549	•••	••••	l j			j			•••	ì		19.680	53 148	l :·· i			No detail of rainfall.
ntony	9	•••		65.8	•••••				75.7	55.8	101.0	34.3	72.770		3.800	9 Feb.		
Iaryland	92			58.8		E.	,	3.7	68.7	48.8	96.0	25.0	31,500	118	2.520	16 Jan.	•••••	·
urrawinga	564	•••						1	٠٠.	•••			16.790	28	2.690	6 Feb.	<b></b>	,
ulloona	184			68.9	•••••	S.	1.8	2.8	80.4	57'3	112.0	28.4	22,023	67	3.050	9 Feb.		Began observations on 19th January; rainfall not measured in Ju
asino	28	50	••••	67.6	• • • • • • • • • • • • • • • • • • • •	N.W.	0.2	3.8	82.4	52.4	113:4	25.6	36.100	99	4.330	19 Oct.		
Barringun	423	'		;;	•••••							•••	19,200	37	3 850	6 Feb.		
rigamon	146	840	30.038	66.1	70.3	N.	1.8	2.3	79.6	52°5	112.0	27.0	29.280	77	1.630	5 Dec. 7 Feb.		
Boorara	292				•••••	2	•••	1 {					19.620	30	4.160	6 Oct.		
enterfield	80		• • • • • • • • • • • • • • • • • • • •	60.4	• • • • • •	s.w.	1.0	3.4	72.4	47.5	105.1	24.0	33.720	82	1.420	8 Feb.		
umble	340			65.6	• • • • • • • • • • • • • • • • • • • •	31 TO	•••		81.9	49.1	113.8	22.2	22,240	59	2.120	15 Nov.	••••	
allaroi	121		·	65.7	******	N.E.	1.2	3.8	76.0	55.3	110.4	25.8	27.200	93	1.200	7 Feb.		
alawanta	365								• • •				23.673	48	3.750	7 reb.	••••	
oonal	236			1 ::-	.,,,,,	S.	1.6	2 5				•••	20.200	72	1.540	7 Feb.	•••	
larence Heads	0	120	30.058	68.3	78.8	W.	1.9	4.5	75.7	61.0	90.8	42.2	44.500	99	3.600	20 Oct.	<b></b>	No detail of rainfall.
arawa	264		•••••		•••••	3T T	• • • • • • • • • • • • • • • • • • • •						26.890	55		D		No decall of failman.
[oree	204			70.0		N.E.	1,5	3.1	82.2	57.6	115.8	31.0	21.300	74	1.610	12 Dec.		•
orrella	395				•••••						•••	• • • •	22.060	52	4.540	6 Feb.		
Count Poole	604			ا ا	· · · • • •	·				:::	•••		4.820	18	0.800	20 Nov.		
Varialda (No. 1)	162			64.3		E.	0.8	4.1	81.8	46.8	113.0	19.0	20.690	102		8 Feb.	80.273	,
, (No. 2)	162	···.	••••		•••••			•••		•••		•••	19.970	97	1.140	8 Feb.		
Iilparinka	618		••••	67.8		S.E.	1.8	2.5	82.6	53.0	113.3	25.3	6.20	30	0.670	22 Apl.		
Iyall Creek	156			66.4					79.7	23.1	100.0	26.0	23 300	86	1.480	8 Feb.		
rafton	22	40		69.1		W.	0.2	3.9	81.8	56.4	110.2	33.9	27.990	83	2.000	9 Feb.	· · · · · ·	
oorooma	335 486			•••	•••••			•••	•••				19,990	30		7 Feb.		
ocoleche		•••			•••••		• • • • • • • • • • • • • • • • • • • •		••• .				17.200	39	2,300	5 Feb.		,
Varraweena	383										•••		20,500	46	2.000	6 Feb.	•••••	· ·
Reedy Creek	144			62.3				• • • •	74.0	50.2	110.0	22.0	31.200	98	1.200	7 Feb.	••••	District of the second back of t
nverell	124	1,953	30.100	58.9	79.5	S.E.	0.0	5.5	73.3	44.4	100.6	13.4	24.120	64	1.750	6 Mar.		Rainfall for May not given ; rain gauge broken. It ned hea during night of 25th and steadily on the 30th.
len Innes	90			59.2		W.	0.0	4.0	74.6	44.4	101.8	19.3	38.490	110	2.240	29 Jan.		
ungalear	283			3,,,				:	'	'			18.620	39 88	3.000	6 Feb.		
ingara	153			63.5		E.	0.0	3.5	76.4	50.2	100,1	22.0	27.920	88	2.420	8 Feb.	71.496	1.
rewarrina	356							1					18.440	50	2.410	6 Feb.		
alisbury Downs	550												4.520	17	0.940	21 Nov.		New station, commenced in August; no return for December
uantambone	340			`									21,130	38				'
oolcarrol	219										,		22.410	35	4.680	9 Feb.		· ·
ourke	386	456	30.043	70.8	57.2	S.E.	1.7	2.6	82.6	59.0	113.2	34.5	22.465	57	3.480	6 Feb.	119.835	
ort Bourke	391			<b></b>				1					11.080	17		6 Feb.		Returns only for first four months of the year.
Iount Mitchell	74				••••		·						16.500	39	1.970	12 Dec.		Returns only for first four months of the year.
Towendah	293							1	<b></b>		·		23.460	29		6 Dec.		
łoangra	275			66.6				1	79.6	53.2	119.0	27.0	20.100	45	3.850	5 Feb.		
Zancannia											ļ		6.130					No detail of rainfall
Filgoin				69'T					82.4	55.7	111.8	29.6	18.750	57	2.730	6 Feb.		
Toorale	412			) -9-		1	1			1 33.7		1	17.870		7.200	6 Feb.		

Goorianawa   218   1,200     64.5     S.W.       77.2   51.7   110.0   27.0   21.0   69   3.500   7 Feb.     Willeroon   .			٠.																		
Sarabai	Euroka	301	] [	· 1	1	•••••	•••••	)	ı 1	]	•••	<b>)</b> [	· ]	17.800	31			•••••			•
Conclusion	Narrabri		697			•	••••				•••		•••		37						
Discription   333   1.5   1.	Goorimpa	_		1		1	-	ł.	I !			1 :		11.880		2 300		• •••••			•
Servation   142				i I	1			,				1		17'140		3,000	6 Feb.				
Thomps					- 1			1 -			_		_				7 Feb.	56.897			
Severals   Several   Sev					- 1			1	! -	/		1 ~ 1			36		22 Nov.				
Armalaida 75 3 378 groots 3				1						66.8							7 Feb.				
Wessering   Section   Se	Armidale		3.278		1				3.6			00.8					7 Feb.		No minimum ti	hermometer.	
Louth		-73 -78				• 1		1					1						110 mmmam v		
Daulep		422	I	i l				1	} I	1			l i							_	
Warraman			1	1		1		1					l 1						No detail of rai	nfall in Fahruary July and	Amonet
Robertonis   Montain   156			1	!!!	1	1		1	1 1			1			•				NO detail of far	man m residary, odry, and a	Ing and
Graita			1	I I	1	- 1		1	i i		i						7 Feb				
Kallans		-	1	1 1				1	1 1			i .					21 NOT				
Wilson			1 -	i 1				1	1 1										37 - 3 - 4 - 13 - 4 3	- 6- 21 for Tonnesses	•
Mans Murice				1				1	1 1		409	I .	- 1						ino detail of rai	man in January.	
Terembone			1	1	-	,		P .	ı I		6										•
Endary   270				1 1				1	1 1												
The Drigalows   289							•••••	1													-
Comminis			•••	j		, <b></b>				•••		1 .		17.580	_						
Goorlanawa   218   1,200   645   8.W.							•••••			• • •		Į.				4 210			NT	No makeeum dan Toosses	
Willeron   302   1	Coonimbia											1							new station.	no return for January.	
Tarella	Goorianawa	218	1,200		64.5		S.W.			77.2	51.7	110.0	27.0								
Cornoga Peak   340	Willeroon	302																			
Coronga Peak   340	Tarella	512		<b>.</b>	,.,			]													
Bendemere	Coronga Peak			1					1 1							1			No return for r	nonth of January.	
Gallendaddy   170	Bendemeer			1	56·1		N.W.	0.8	3.3	71.4	40.8	105.3	23.8	33.140	91					•	
Bargaline   207	Gullendaddy	170		L								1			42						•
Momba				1											64	4.890	7 Feb.				
Marra				1							1	1			19				No detail of rai	nfall.	
Comamble	Marra		1"	1			1	1			i	1	1	10.760							
Talcumbah 137   664   S.E.   23   32   798   528   114'0   290   24'350   65   4800   676   680      Ralgourie   250			1		I . 1	1			1 1		1				58	4.840	7 Feb.				
Nelgourie	Tulcumbah					l .				70.8						4.800	6 Feb.			•	
Gamendah	Nelgourie		1	1 .		l	l.	1 -	_		1	1 .	1 -	18.065		5.100	6 Feb.			•	•
Walcha   Sa			1	1	1			1		86.4	1		1			2.790	12 Dec.		No returns sen	t in for August and Septembe	r.
Gengarvan   120													20.8						2.0 10001110 5011	rrag and and opposite	
Calga   218			1	1			1		_		1 '						10 Nov.		New station.	Observations began on 19th N	ovember
Goolbi			1	1	1	l .		1				1				1					
(No. 1)				1		Į.					1										
" (No. 2)	/3T 1\								1 -		, -				1		, ,	•	Rainfall had no	ot been measured regularly, t	herefore the greatest
No. 3	,, (1x0. 1)	•••	1		***			1	1	l				-9 0.0	l				fall and dat	e could not be ascertained.	•
No. 3	(No. 6)	1	1		1		1	1			1	1	1	22.040					Do	do	đo
(No. 4)				1	1				i	ŀ	1	1					1		1		
" (No. 5)		l		1	1	1		1	1	1	}	1				1		i e			
" (No. 6)							l			;	1	1				1	1		1		
Tamworth		l	1					1		1	ì	1	į.	l	1.	)		1			
South											1								ا ا	αυ	uo
Billilla				30.087	62.1	1	W.	1.3	3.3	83.5	47.4	120.2	20.9								
Kempsey (West)       12             37.830       91       4'450       9 June          Coonabarabran		1									]								1		
Kempsey (West)       12        30°034       61°0       74'4       S.W.          37°830       91       4'450       9 June        89'521         Warree       218        62'9       N.E.        74'2       51'6       98'8       29'3       25'505       66       75'00       6 Feb.          Goonoo Goonoo       110       1,550              8'940       27       1'050       30 May          Cultowa       457               8'940       27       1'050       30 May          Booroomugga       325                 20'320       49       1'560       21 Oct.	Billilla															1				•	
Warree 218 62°9 N.E 74°2 51°6 98°8 29°3 25°505 66 7°500 6 Feb Geono Goono Goono Goono Goono IIIO 1,550	Kempsey (West)																		1		
Warree 218 62.9 N.E 74.2 51.6 98.8 29.3 25.50.5 66 7.500 6 feb  Goonoo Goonoo	Coonabarabran			30.034		74'4		0.8	2.2	77.1									1		
Connon Goonoo   Connon Goonoo   Connon Goonoo   Goonoo   Goonoo	Warree	218			62.9	1	N.E.			74.5	51.6	98.8	29.3								
Cultowa 457		110	1,550			I.			1												
Booroomugga 325		457			1		ł		<b></b>					8.940							
Sussex 314	Booroomugga			1		Į.					l			20.320	49				1		
Cannonbar 272 73.6 E. 1.2 2.2 84.7 62.4 113.8 39.8 13.630 32 1.550 6 Feb during last four months of year.  Mount Murchison 53 30.036 64.4 75.1 N.E. 1.5 3.7 81.8 56.0 90.7 36.7 49.875 97 4.600 9 June 63.343  Boomera 150				1	i		1	l .	1	ļ		1		19.950					New station.	Began observations in March	No detail of rainfal
Mount Murchison 487			1	1 '		f .				84.7	1 -	1					6 <b>Feb</b> .		during last	four months of year.	
Port Macquarie					1					1		, -				1.500	30 May				
Boomera										81.8	56.0	1				4.600		63'343			
200muu		I		1. * -	1			_	1 -	l .	1								1		
				1	1		L	1		1			1	1						•	
	2 Oolumacoa	1 222	1	}	١	l <b>.</b>			1		1		'''	33						•	
	<u> </u>					<u> </u>	1	•		1	<del></del>	<i>'</i>	·		<del></del>	<del></del>		•	<del></del>		

# METEOROLOGY—continued. No. 128 (continued).—ABSTRACT of METEOROLOGICAL OBSERVATIONS taken at various Stations in the Year 1882—continued.

	e from Miles.	Traimbé			Mea	n of Observ	ations ta	ken at	9 a.m.			•	F	or 24 h	ours pre	vious to 9 a.	m.'	-
. Stations.	stance	Height above sea in		Tem-		Win	id ·		k .	mperatu	re in Sha	de.		1	Rain.		Evapo-	Remarks:
	Least distance from East Coast in Miles	fect.	Barometer	perature in Shade.	Humidity o to 100.	Direction.	Force.	Clouds 0.10.	Me	ans.	Extre	emes.	Total Fall, inches.	of	Greatest Fall, inches	Date.	ration, inches.	
									Max.	Min.	Max.	Min.			1 .			
Ardman	475								• • •				7.110	24	0.050	30 Мау		
Wilcannia (No. 1)	473								•••	•••			8.320	30	1.140	21 Dec.	••••	
(No. 2)									٠ '	٠			8.350	26		26 Aug.		
Cobar	345		•••••			N.	•••		•••	22.1		25.0	16.060	25	1.800	22 Oct.	147.090	
Florida	320			•••					•••				19.240	67	3.040	21 Nov.	••••	
Wilgar Downs					•	••••			• • • •				21.110	57	2.030	21 Nov.	•••••	
Quirindi Barnato	115	1,278	•••••	• • • •		•••••			•••				2.600	5	1,130	7 Feb.		No return since March.
Box Cowell	, ,			•••			}		•••		*		10.500		1 7	31 May		
Eenaweena	270			66.6		N.E.	0.8	2.6	80:0				5.150	8 82	1.740	28 Nov.	• • • • • •	New station; observations began the commencement of November.
Nelgambo	<sup>255</sup>		•••••	1			1		80.3	52.9	114.0	29.0	15.660		1	28 Nov.	• • • • •	·
Rockgedgiel					•••••	•••••			•••				11.550	38	1,000	30 Мау 30 Мау	•••••	
Meryula	336				******	******	]		•••	•••	•••		18.300	57 26	1.600	30 Мау	• • • • • •	
Thorndale	286									···			18.360	40		21 Nov.	•••••	
Oakey Creek	147			62.2		N.E.	1.8	3.2	74 <sup>.</sup> 8	49.5	110,5	23.6	20'130	71	1.120	30 Мау	00:047	
The Meadows	365							3	,,,	493		230	13,310	49	1.180	6 Dec.	90.941	
Coomoo Coomoo	130								•••				8.070	49				Between cent in only fault of their seconds of
Caigan	167												8.500	26	1.420	зо Мау	•••••	Returns sent in only for last three months of year; no detail of rainfall.
Murrurundi	94	1,545		60.0		N.W.	0.8	3.2	70.9	50.8	103.1	26.0	31,500	1		8 July	•••••	
Tiltagara	412	-,5+5			******								7.930	20	1,330	5 Dec.	• • • • • • • • • • • • • • • • • • • •	New station a house shows the same to
Llangollan	124		•••••						•••				21.820	78	1.800	26 Nov.	•••••	New station; began observations in August.
Gundare	145								•••				26.200	,				No detail of rainfall.
Mudall	263												19.930	33	3.850	21 Nov.		no death of familian.
Old Coolah	141	<b></b> :					,						16.360	47	1.450	30 Мау		New station; began observations in April.
Wingen	, Š5	1,002	•••••	61.3	••••				72.9	49.6	107.0	26.0	23.710	83	1.20	6 Feb.		and seed of seed of the seed o
The "Priory"	312		• • • • • • •			• • • • •							12.960	46	1.310	22 Nov.	•••••	
Taree	10		••••	65.9		w.	1.4	4.2	74.1	57.5	105.6	37.4	31,150	102	3.170	8 Feb.		
Cassilis	120	1,500	••••	61.2		W.	0.2		71.7	52.5	111.3	21.2	18.202	53	1.320	25 Oct.		
Paddington	. 375					•••••							13.630	53	1.580	зо Мау		
Scone	78	68o	• • • • • • •	61.4		w.	1,5	3.4	73.4	50.2	109.7	26.2	13.990	44	1.020	23 Oct.		
Belltrees	72		• • • • •		•••••				• • • •	···			18.380	б5	1.140	9 July		
Tintinnallogey	475		* *****		* • • • • •		•••		• • •		•••		8.050	27	2.110	23 Nov.		,
Shearlegs	325				•••••								13.490	32		21 Nov.	• • • • • • •	
Panjee	280		• • • • • •	62.8	•••••				74.9	50.2	100.0	19.0	16.310	51	2.180	20 Nov.		
Nymagee		•••	••••			•••••	• • • •			•••		•••	11.052	ЗI	1.830	21 Nov.		New station; began observations in May.
Merriwa	98		•••••		,			•••	• • •	•••			17.960	60	1.180	зо Мау	• • • • • •	
Turonville	74	i i	• • • • • •			• • • • •	•••	•••		•••	• • • •	• • • •	15:770	41		II Dec.	• • • • • •	
Weinteriga	483	!	•••••		•••••				•••				9.950	35	1.630	21 Nov.		
Burroway	200			65.1		•••••			77.4	52.8	100.0	26.0	21.630		1.310	22 Nov.	• • • • •	
Barbigal	167 68	1,000	•••••	65.5		N.W.		2.5		·		06:0	9.480			31 May	••••	No returns August to December inclusive.
Muswellbrook	69	475	•••••	65.7			0.0	3.2	79.2	25.5	113.9	26.3	14.510		1,100	23 Oct.		
Dubbo	182	865	*****	64.7		w.	0.4	2.1	75.4	F2:0	700:5	27:0	10.445		0.052	22 Oct.	• • • • • •	No returns for September, November, and December.
Dubbo		1	*****	66.2	•••••	N.W.	0,4		75 <sup>.</sup> 4 74 <sup>.</sup> 8	53.5	110.6	36.0 31.0	18.110	42	3.120	21 Oct. 30 May	••••	
FouldenNegoa	62		• • • • • •			. ,	i .	4.3		57.6		-			1.820	30 May	•••••	
Teryawynia		***	•••••	:::	·			:::		•••	•••	•••	15.220		1 1	30 May 21 Nov.	•••••	
Menindie		***	20.022		,	S.		3.5		55.8	TT2'T	20:5	8.950	35	1.000		••••	•
Woodlands	492 252		30.037	67.4	,	'		J =	79.0	33 G	113.1	30.2			1 . 7	27 Aug.	•• •••	,
TT OOUIZIEUS	252	l I	*****	1				[		• • • •			19.270	1 59	2.200	22 Nov.		l .

Bylong	100	1	l	1	I	<b></b>		۱ ۱	•	۱	1 '	1	18.270	68	2.560	30 May		1
Gulgong	132			1		*****							20.390	36	2.320	зо Мау		
Moothumbil	270												14.080	44.	1.320	30 May	••••	
Martindale	, ,		1	- 1	••••	•••••							15.050	52	1.520	30 May		
Bedooba	73	1	•••••	•••		_	1	1 1			i .	i I	14.470	36	1.01C	5 Dec.		
	312		•••••	•••	*****	******		•••	•••		•••	•••	16.980	69	1.430	23 Oct.	******	
Singleton	40	135	•••••				•••	•••	•••	•••	•••	•••				21 Oct.	• • • • • •	,
Gremeran	273		•••••		····•	• • • • •				•••			15.300	52	1'140		•••••	
Wellington	<sup>1</sup> 53	•••	•••••			37.73		•••	0				23.710	43	2.290	зі Мау		· ·
Mudgee	121	1,500		65.0	68.1	N.E.	,	2.2	80.3	49.6	108.1	26.6	21 480	49	1.020	23 Oct.	93'434	
Jumble Plains	240					••				•••	•••		18 040	53	3.690	21 Nov.		•
Springs	170			<u>:::</u>	••••					•••			21'460		2.280	6 Dec.	•••	,
Conoble	372	•••		66.2	• • • • • •	S.	2.4		80.8	52.5	112.0	28.2	14.092	39 46	2.480	5 Dec.	• • • • •	•
Coan Downs	298									•••		•••	14.000		1,360	21 Nov.	•••••	
Melrose	251			64.4	• • • • • • • • • • • • • • • • • • • •	S.S.W.	2.2	3.3	79.0	49'7	114.6	27'9	14.500	72	2.040	22 Nov.	· · · · • •	
Burra Burra	234		••							• • •		•••	16.560	47	2.620	21 Nov.		· ·
Bulgandramine	194								•••				18.280				· · · · • •	No detail of rainfall
West Maitland	18	98		66.5	• • • • • •	w.	1.3	4.0	75.4	57°1	107.2	36.4	19.700	72 .	2.360	23 Oct.	75'729	•
Raymond Terrace	10				•••••		l <b>°</b>	l l					27.010	103	2.570	26 Oct.		No rainfall amount given for January.
Port Stephens	0			66.7		w.	2.1	4.6	77'7	55.6	104.5	31.6	45.410		2.670	21 May		
Melrose Plains	225			l′				l '					16.370		2.540	.21 Nov.		
Pan Ban	430		•••••			••••							4.995		0,010	21 Nov.		No returns for January Tuno Contember October and Possess
Netley	480					•••••						1	8.020	31	1.150	26 April		No returns for January, June, September, October, and Docem'
Lue	95			65'3			·		75.9	51.1	108.3	27.7	23'410		2.670	31 May	•••••	
	95	180	30.032	66.3	75'2	w.	0,1	3.1	76.7	55.9	105.0	34.4	28.640	87	1.850	26 Oct.		
Newcastle				1		(		"	,						1.460	5 Dec.	-•	•
Coombie	339	•••	•••••	•••	• • • • • •	• • • • •	•••			• • • • • • • • • • • • • • • • • • • •			15.320	52 40	1.000	21 Nov.		Y
Mulurulu	420	•••	•••••	• • • •	•••••	•••••			•••			•••	9.280	28		21 Nov.		
Abbotsford (North)	385	•••	• • • • • • • • • • • • • • • • • • • •						•••	•••	•••		11,450	1	1.260	1	•••••	•
Cuthero	474		•••••		····••	••••			• • •	•••		•••	9.000	31	0.080	27 April	•••••	•
Coradgery	186	•••	• • • • • • • • • • • • • • • • • • • •	. • • •	• • • • • • • • • • • • • • • • • • • •				•••	•••	•••	• • • •	13.950	44	2.520	29 Nov.	•••	No returns for January and February.
Hill End	115	3,000							•••	•••	•••	•••	27.240	61	2.210	31 May		
Kilfera	410	• • • •	•••••						•••	• • • •		•••	<b>6.</b> 990	41	0.940	26 Aug.	• • • • • •	•
Mossgiel	378	•••	· · · · · •		!		•••		• • •	4		,	10.080		0.970	27 April	• • • • • •	
Mowabla	222	•••			• • • • • • • • • • • • • • • • • • • •		• • • •		•••	•••			16.020	49	1.640	21 Nov.		,
Condobolin No. 1	227		·	55.8		N.E.	,		65.7	45.8	102.1	20.2	12.020	34	1.300	21 Nov.	• • • • • •	•
Do No. 2	227		•		:			]					13.460	43	1.20	5 Dec.	• • • • • •	·
Manfred	393								• • •				8.600	23	1.480	21 Nov.		
Clare	385	l·	<b></b>		••••						١		9.960	45	1.750	21 Nov.		,
Orange	124	2,891		56.3	• • • • • • • • • • • • • • • • • • • •	S.W.	0.8	3.5	66.4	46.2	100.5	26.6	30.780	108	2.040	22 Nov.	37'245	•
Roto	295	1						·		<b></b>			14.940	49	1.130	22 April	•••••	
Burrawang	200												15.000	47	1.650	21 Nov.		
Cudgellico	261					N.	1.5	3.2		51.4		27.8	12.855	50	1.880	22 Nov.		
Moura	161								١	32.4			17.780	75	2.100	21 Nov.	•••••	·
		l	î	1	i		1		•••	1	1	, ,	21.040		1.650	22 Nov.		
Athol	146		•••••			••••		1					1.940	73 6		21 Nov.	• • • • • •	Detume for Nevenber and December with a set in
Pooncarie	452		•••••	• • • •		,							1 9/0	"	1.130	1 1	••••	Returns for November and December only sent in.
Bathurst	96 .	2,200	30.079	57.4	73.3	E.S.E.	0.0	4.1	70.7	44.0	102.4	23.2	21°560	77	2,120	{23 Oct. & } 22 Nov.	59 <sup>.</sup> 366	
1	-	' '	" ''				_	ľ	• •		•			ļ	1 -	' '		
Tarcocla	450		• • • • • • •						•••		1		10.22	44	1,110	21 Nov.	*****	
Gosford	7	1	• • • • • • • • • • • • • • • • • • • •	63.5		8.	1.0	5.5	72.3	54.0	103.0	32.6	25.140	1	2.890	29 Oct.	••••	
Forbes	176	1,120	30.055	64.2	28.1	w.	0.3	2.2	77'9	21.1	118.4	29.2	15.240	53	2.000	22 Nov.	••••	·
Worgajong	173		• • • • • • • • • • • • • • • • • • • •				· · · ·						17.220	70	1,200	21 Nov.		
Cooerwull	70		• • • • • •		•••••	••••							18.930	35	1.640	10 June		
Till Till	396			65.1					78.9	51.3	117.0	26 <sup>.</sup> 9	9.060	38	1.400	21 Nov.		
Kurrajong Heights	35	1,870		54.0		w.	1.1	4.4	61.5	46.7	93.0	30.0	33.890	88	4.600	28 Oct.		
Mount Victoria	61	3,490	29,978	55.7	89.3	s.w.		4.7	66•4	44.8	101.6	25.5	25.930	70	3.050	30 Oct.	58.760	•
Windsor	23	53						1		<b>!</b> :			19'205	144	2.260	o June	,	,
Richmond	25	62		.64.1					75.4	52.8			21.269					No detail of rainfall.
Hillston	293								. / 3 Ŧ				15.830	51	1.270	28 Mar.		
Lake Cowal	205								•••				15.470	40	1.010	22 Oct.		
Cowl Cowl		1	;	j i			1	1 1	• • • •		1			48	1.670	21 Nov.		•
1	310		•••••	58.1	•••••	N.E.	/ * * * * .		67.8	48.3	96.4	28.5	15.930	81	2.600	30 Oct.	•••••	
Carcoar	111 230			64'I	•••••	s.w.	1,1	2.0	76.1	40 3 52 0	1100	23.8	29,330	96	1.640	30 Oct. 22 Nov.	•••••	•
Youngara							1 1 1	1201	7U I	20	1110.0	2201	17 550		1.070	22 11071		

## METEOROLOGY—continued.

No. 128 (continued).—ABSTRACT of METEOROLOGICAL OBSERVATIONS taken at various Stations in the Year 1882—continued.

	e from Miles.	Height			Me	an of Observ	ations to	iken at	9 A.M.				] F	or 24 h	ours pre	vious to 9 A.	м.	
Stations.	stanc ast in	above sea in		Tem-		Win	đ.		Te	emperatu	re in Sha	ade.	·	J	Rain.	· ·	Euro	Remarks.
	Least distance from East Coast in Miles	feet.	Barometer.	perature in Shade.	Humidity, o to 100.	Direction.	Force. o.6.	Clouds 0-10.	Me	ans.	Extr	remes.	Total Fall, inches.	No. of Days	Greatest Fall, inches.	Date.	Evapo- ration, inches.	
				]	1		lbs.	İ	Max.	Min.	Max.	Min.			Ì	i i		
Merungle	308	1			ĺ	}			MACOA.	11111.	maa.	min.				26		
Euchora	43	***	•••••	•••		• • • • • • • • •	•••	•••	• • • •	•••	•••	• • • •	13.430	37	1.200	30 May 20 Oct.		The Table 1 and 1
Burtundy	453				•••••	•••••	•••		•••		•••		30.210	40	4.480	29 Oct.	•••••	From January to July inclusive the rainfall was measured on every Sunday morning at 9 a.m.; number of days rain f
Arumpo	413						•••	١ ٠٠٠	•••		•••		8.100 6.120	30	1.430	21 Nov.		those months not known.
Emu	36			64.6		s.	0.7	4.5	 73 <sup>.</sup> 8	 EE.4	107.6	33:3	18.985	33 69	3.580	29 Oct.		
Naradhan	246						•			55.4		32.3	17.030		1.320	21 Nov.		<u>'</u>
Purlee	413						•••		···		•••		11.100	54 30	1.650	21 Nov.	•••••	
Croydon	. 9	106				*****		:::	•••	ا ا			28.200	90	3 470	9 June		
ydney	5	146	30.022	63.3	70*3	w.	0.0	4.8	70.1	56°5	83.2	49'5	42.585	112	6.482	· 6 Apl.	36.044	0.085 of dew included in rainfall.
Culpotaro	355								٠ .			1	11.030	44	1.640	21 Nov.		0 000 01 000 11000000 111 100010001
			• •••••				•••	***		•••	•••			1		{23Apl.\		
Marsdens	192		••••	66.4		N.	1,0	2.9	75.4	57'3	106.8	33.0	16.330	64	1.000	23 Apr. \ 22 Oct. \		
Wamberra	440											Į l	9.640		2,000	5 Dec.		Non-Addison beam sharmed and to A mill
Crown-st. Reservoir	440	1			•••••			***		•••	•••			23	7.160			New station; began observations in April.
Moore Park	2		•••••	•••	•••••		•••	•••		•••	•••		43.160	67 76	6.000	5 Apl. 6 Apl.	• • • • • •	No metroma for Tonnor Webman and Man
Randwick	ī		•••••	•••		••••	•••	•••	}		•••		45'235					No returns for January, February, and May.
Tapio	467		•••••	•••			•••				•••		22.480	60	3.600	29 Oct. 21 Nov.	• • • • • •	
Botany	40/		•••••	•••		•••••		•••	• • • •	•••	•••		11.720	42	1.460		••••	,
Bynya		•••	•••••			•••••	•••		•••	•••			40'440	103	6.800	6 Apl.	• • • • • •	
Mt. McDonald	257		•••••			•••••	•••		•••	•••	•••		17.030		::			No detail. No rain gauge apparently during January and February; no rai
Brownlow Hill	115 20	2,400		- ***	•••••	••••	• • •						21.530	67	5.010	22 Nov.	•••••	fall given.
Wyalong, Upper				···	••••	C 187	'					1 :::	i4.140	28	1,000	23 Oct.	•••••	New station; began observations in May.
Wannanger -	204			63.7	•••••	S.W.	1.1	3.6	77'9	49.6	108.2	26.6	17.020	74	5.080	22 Oct.		
Warrengong	133			· · · · ·			•••				• • • •		16.610	47	1.640	22 Oct.	• • • • • •	New station; began observations in May.
Thononga	476	144	30.062	65.0	64.8	N.	1.0	3'4	78.2	51.8	114.7	30.1	9.220	83	0.480	24 May	• • • • •	Rainfall recorded 5 feet from the earth's surface.
Pieton	303			:::		C. T.							••••		•••		• • • • • • • • • • • • • • • • • • • •	
Picton	21			60.3		S.E.		4.5	72'3	48.2	103.5	22.9	25.300	85	2.490	6 Apl.		
Corrong	334		•••••	•••	•••••		•••		••• ]	•••			10.050	36	1,300	21 Nov.	· · · • • •	
Buddigower	194		•••••	•••		• • • • • •							. 18.040	64	1,850	22 Nov.	•••••	·
Thelangerin (East)	346	•••			•••••					`•••			11,360	39	1,200	21 Nov.		
Nepean Towers	15		30'032	60.6					71.2	49.7	105.0	29'0	28.910	32	3.000	{ 3 Apl. }		,
- 1	- 1	1	33	1			.	1			ĭ		· 1		- I	\ 5 Apl. ∫	•	
Young	140			65.0		S.E.	0.8	3.0	80.9	49'1	112.4	25.7	27.850	91	2.330	6 Dec.	80.305	
Cordeaux River	6	• • • •		69.9	•••••	w.							55.650	95	8.350	30 Oct.		· ·
Combaning	170			•••	•••••					• • • •			24.240	86	2,580	5 Apl.	• • • • •	
Kildary	198			,			•••		• • • •				16.210	61	1.920	22 Nov.		<u>'</u>
Temora	178			2			• • • •						21.012	68	1.480	6 Dec.		•
Springfield	4		30.0QI	62.3	75.2	N.E.	1.5	2.6	69.8	54.6	99.0	34.9	43.230	8r	7.750	5 Apl.	• • • • •	
Wollongong	0	67	30.032	63.8	66.4	S.	1.3	3.3	73.8	53.8	99.9	31.0	39.550	54	10.000	5 Apl.		,
Frongal	265				, · · · · · · ·		•••				•••		18.050	59	1.840	30 May.	• • • • •	
Murril Creek	204				•••••					•••			19.640	50	3,100	6 Dec.		
Burrowa	112	•••							•,•				22.080	66	2,200	5 Apl.		
Paika	371	• • • •						1					12.620	17	1.630	5 Dec.		
Taralga	66	•••,	·	57'I		N.W. &		3.1	70.0	44.5	90.8	20'0	13.560	27	2.220	30 Oct.	*****	New station; began observations in August,
		l			*	s.w.	ł	ļ				!				l		
Нау	309	305	30.038	64.6	65.7	N. [	o•8	2.3	78.4	50.8	114.0	29'1	15.560	48	1.370	24 Apl.	91.668	
l'oganmain	260	***				I		[					16.450	46	1.320	30 Мау.		
Euston	422			63.7	!	N.		3.3	80.0 j	46.2	118.0 l	ا 19.9 ا	9.520	ે 8ં₂ <sup>ા</sup>	1.600	7 Aug.	•••••	Į.

	0.1																	
Durrabogie				1 1		٠	1	1 1		1	1	ſ :	T'4'070	1 4=	11250	23 Apl.	ı ,	· ·
	285	•••				•••••	··•	• • • •		•••		•••	14.370	45	1.50	6 Dec.		
Cowabbee	195					2007	•••				•••		22.220	60	1.060		•••••	1.
Moss Vale	.31	2,205		56.6		w.	2.0	4.6	66 <sup>.</sup> 3	46.8	100.4	23.8	29.870	126	2.460	7 Apl.	• • • • • •	, and the second
	370	•	******			• • • • • • • • • • • • • • • • • • • •	•••				•••	•••	13.620	32	2.820	28 Nov.		
Gundabendegal North	150		•••••			•••••	•••		. •••	• • • •			20.770	37	1,300	22 Nov.		′
	213.			· · · ·		******	•••	•••			•••	•••	19.740	57	1,210	5 Dec.	•••••	
Gum Creek	270								•••			•••	15.480	29	1,200	5 Apr.		·
Yanko	222								***				10.010	.63	1.640	5 Dec.	• • • • •	
Goulburn	54	2,129	30.040	57'3	72.2	w.	1.5	1.0	70.6	44.0	105.5	21.6	18:490	88	2.320	6 <b>A</b> pr.	44.893	<u>.</u>
	211	574				,			·				17.880	65	1.200	21 Oct.		
	210	;									,		14.600	1				No detail of rainfall.
	277								•••				12.270	35	1.750	21 Nov.		
Yass, No. 1	92	1,657				•••••	•••						22.330	35 98	2.260	6 Apr.		
Yass, No. 2	92							i I			1		12,000	50	0.060	22 Nov.	~	Returns only for July to December inclusive.
			•••••				•••		•••				16.080	50 60	1,310	31 May		legating only for guly to December increasive.
	235					•••••		•••	•••	•••	l	•••	11.040		1.220	21 Nov.		
	- 1			•••			•••							57	1.880		• • • • • • • • • • • • • • • • • • • •	•
Cavan	93	···		59.3		37 TT			70.5	48.2	100.0	24.5	24.550	83 68		5 Apr.	•••••	
Gundaroo	70	1,893	30.026	57.6		N.W.	1.7	4.4		•••		•••	50.010	1	2.320	6 Apr.	• • • • • •	
	260				•••••	••••	•••	· • • • •					13.360	41		:		No detail of rainfall.
Widgiewa	218						•••					[	18.050	60	1,430	5 Apr.	• • • • • •	
	286						•••						14.330	53 81	1.520	20 Nov.	• • • • • •	•
Yabtree	141												22.800		1.750	22 Nov.	•••••	· · · · · · · · · · · · · · · · · · ·
	161	615	*	58.9	65.3	N.E.	0.2	2.6	73'9	43.9	110.0	r8·4	24.000	83	2.000	22 Nov.		* Barometer results omitted; barometer out of order.
	161								,				20.770	81	1.410	6 Apr.		· ·
	316												14.500			1		No detail of rainfall.
Cape St. George	0		29.989	58.4	70.8	N.		4.9	70'5	46.4	98.4	27.5	53.920	69	6.250	6 Apr.		217 0000000 07 200020007
	t t	175			, ,	w.			71.5	47.0	115.0	23.0	49.060	93	5.380	6 Apr.		
Milton	, I		29'975	59'3	77.0			4 4	٠ ١		] ~ [		14.000		2.640	28 Nov.		
	367	•••		···			***	•••				26.0		53 61	2.100	21 Nov.		
	274	• • • •		60.3	•••••	173		···	72.9	47.6	112.0		17.100			6 Apr.	••••	No. 1 . 0
	218	400		66.1	• • • • • • •	E.	`1'4		72'1	60.0	116.2	37.6	11,010	46	1.530		• • • • • •	No record of rainfall for May, June, and July.
Queanbeyan	60	•••		28.1	•••••	N.W.	2.5	4.6	68.4	47'7	105.4	24.0	19.630	62	2.200	6 Apr.	•••••	
	256						•••	• • • •	•••	•••			11,530	28	1.940	22 Oct.	•••	
Wunnamurra	244									•••		•••	15.040	37	1.800	22 Oct.		•
Braidwood	26								,		:	•••	20.760	75	1.820	6 Apr.	• • • • • •	'
	134			59.5		<b>E</b> .	0.4	3.3	76.6	42.3	115.0	17.0	32.920	126	2.810	6 Apr.		
Overton	210	450				·	,			•••			20.890	65	2.370	6 Apr.		•
Tharwa	63												10.210	24	2.200	6 Dec.	• • • • • •	New station; observations commenced in October.
	194												20.010	54	1.750	5 Apr.		
	287	320	30.082	62.3	70'2	s.w.		2.4	77.5	47.5	113.1	26.5	15'070	58	2.500	23 Oct.		
	238	-	• -	61.4		N.W.		3.2	73.4	49.3	108.0	27.0	17.970	82	1.990	5 Apr.	•••••	,
Camalla		•••	•••••		•••••		/				, ,	''	17:310	45	5.000	23 Oct.		
	272	•••						•••	•••	•••					2.000	22 Nov.		No return for March.
Woomargama	155	•••	·	• • •			•••			•••			29.580			22 1101.	•••••	NO FEBRUARION MENTERS.
Kiandra	88	4,640	29'994	46·1	88.3	N.W.	0.8	3.2	69 <sup>.</sup> 1	22.8	110.3	{20.4 below}	44.280	65	3.000	24 Apr.		Snow fell on thirty-three days between May 8 and November 22.
	- 1				٠ ا				- 1			(zero.)		_	•			
Moruya Heads	0	50	29.975	61.5	75.6	<b>w</b> .	1,3	7'I	70.3	21.8	104.6	35,3	34.160	83	3,440	6 Apr.	46.443	
Boomanoomana	233											•••	20 220	56	1.930	5 Apr.	•••••	
	222												20'200	76	1.260	5 Apr.	• • • • • •	
	210									•••			21.160	66	5,500	21 Nov.	••••	
Bodalla	7	40		58.4	79'2	s.w.	1.5	4.6	72'I	44.6	107.2	23.1	35.450	73	3.600	5 Apr.	63:850	
	290	320		58.2		w.	!		70.8	45.8	104.1	25.0	15.678	45	1.795	22 Apr.		No returns for January and February.
	175	572	30.040	60.2	68.0	w.		3.8	76.6	44.4	112.8		22.420	90	1,500	28 Aug.	67.677	· · · · · · · · · · · · · · · · · · ·
Cooma		2,637	30.015	54.6	73.6	N.E.		5.4	70'2	38.8	99.6	23'3 15'8	15.370	79	1.370	4 Mar.	42.362	,
								34	68.8	41.1	98.0	10.0	15.542	87	1.220	4 Mar.		
The "Grange"	52	•••	••••	54.9			•••		66.9		97.8	16.0	18.880	68	1,100	6 Apr.		
	83		•••••	53.3		N.E.		•••		39.7		16.0		101	: I	3 Apr.		
Myalla	50	3,300		21.5	•••••	14.E.	1,3	···	63.2	38.9	92.8	. 10.0	19.540	101	1.350		•••••	
Bega	8		·					ا ا					31.350	41	2.200	31 May } 23 Oct. }		
,	i			i							l i				1			'
Bukelong	36			53*2		w.		4'9	64.4	42.0	92.2	20.0	19.700	136	1,320	23 Oct.	*****	
Eden	0	107	29.989	60.2	76.3	s.w.	I.I	5.3	66.6	53.8	91.0	38.1	26.060	106	2.200	зі Мау	••••	
THE THE PERSON NAMED IN TH																		

# REAL AND LEASEHOLD ESTATES.

No. 129.—DECENNIAL RETURN of the Number and Amount of Transactions in Real and Leasehold Estates, registered in the Colony.

	Ī		1		[		ı		4		1		1				1		1 .		
		1873.		1874.	}	1875.		1876.		1877.		1878.		1879.		1880.		1881.		1882.	
	No. of Deeds regis- tered.		No. o Deed regis- tered		No. of Deeds regis- tered.	Amount.	No. of Deeds regis- tered.		No. o Deed regis- tered	Amount.	No. o Deeds regis tered	Amount.	No. of Deeds regis- tered	Amount	No. of Deeds regis- tered.	Amount.	No. of Deeds regis- tered	Amount.	No. of Deeds regis- tered	Amou	nt.
		£ s. d	1	£ s. d.		£ s. d.		£ s. d.	į	£ s. d.		£ s. d.		£ s. d.		£ s. d.		£ s. d.	ŀ	£	
Conveyances under Mortgage.	235	132,874 17 4	176	53,799 1 8	169	105,522 17 7	110	63,393 14 10	334	238,094 18 11	248	158,784 2 8	223	131,509 13 10	260	133,739 5 8	198	92,677 3 4	151	67,620	5 4
Conveyances (absolute)	2,651	801,360 5 1	3,482	1,245,506 13 8	4,472	1,464,136 14 6	4,553	1,663;934 13 4	5,005	2,228,895 1 0	4,704	2,490,681 6 5	4,505	1,673,050 18 2	5,987	2,405,879 17 3	12120	4,974,436 19 4	12654	5,693,500	8 11
Assignments (absolute), Lease- hold Estates	152	52,216 15 7	160	62,688 13 8	168	110,853 5 8	220	96,562 10 4	203	110,798 15 2	266	102,612 3 1	218	80,758 12 5	147	116,067 1 6	275	180,824 13 8	288	247,385	4 6
Mortgages	1,241	711,315 10 3	1,388	826,703 11 0	1,581	1,089,116 0 11	2,126	1,402,848 1 9	1,758	1,308,774 11 3	2,440	1,981,481 2 4	2,809	2,461,964 3 2	2,995	4,048,951 17 8	4505	5,268,449 0 1	4,159	4,924,602	10 1
Discharges of Mortgages	920	541,654 6 5	985	551,777 0 0	1,114	628,658 17 0	1,101	600,834 16 11	1,902	1,123,138 15 0	1,350	896,445 8 9	1,235	868,524 2 10	1,860	715,147 15 0	2386	1,926,857 7 0	2,051	1,676,223	17 8
Transfers of Mortgages	78	96,994 5 11	51	. 26,497 9 2	63	42,103 3 10	69	58,695 14 2	.71	49,528 9 9	58	92,612 19 9	83	. 59,595 0 0	96	152,445 7 4	131	295,050 2 9	80	92,418 1	17 4
TOTALS	5,277	2,336,416 0 7	6,242	2,766,972 9 2	7,567	3,390,390 19 6	8,179	3,886,269 11 4	9,273	5,059,230 11 1	9,066	6,722,617 3 0	9,073	5,275,402 10 5	11,345	7,572,231 4 5	19615	12,737,795 6 2	*19383	12,701,751	3 10
	,	•										,									
Lease—Period exceeding three years	216	†15,705 9 8	207	†15,447 10 0	245	†19,715 18 2	278	†20,932 14 10	<b>3</b> 85	†48,425 12 5	339	†30,643 1 0	402	†68,599 -5 6	477	†32,179 6 <b>2</b>	457	†41,654 11 0	474	57,773	2 7
Annuity Deeds;																					••••
Assignment for Creditors	19		14		11		13		11		43		56		12		4		12	•	
Settlements ante and post nup-tial;		•••••				· · · · · · · · · · · · · · · · · · ·	,													•	
Miscollaneous Deeds, i. e.— Partition deeds, appointments of trustees, disentailing deeds, disclaimers of trusts, deeds of gift, confirmations, powers of attorney, wills, releases of dower, &c., &c.	677		711		1,214		1,033		887		1,619		1,025		2,530		4412		4,267		
TOTAL NUMBER OF DEEDS REGISTEREDS	6,189		7,174	• • • • • • • • • • • • • • • • • • • •	9,037		9,503		10,556		11067		10,556		14,364		24488		24136	•••••	

<sup>\*</sup>Including 9,097 Transfers C.P's., for which fees are paid direct to the Treasury. † Yearly. † Included in Miscellaneous. § Exclusive of Government Deeds, for which no fees are charged for registration.

Note.—Leases for periods of three years and under are not registered.

#### MORTGAGES ON LAND.

No. 130.—DECENNIAL RETURN of the Number and Amount of Mortgages on Land registered in the Colony.

	Lent	on Town La	nds.	Lent or	Suburbar	Lands		t on Town ountry Lan			Lent o	n Country L	ands.		Total.		
Year.	No. of Mort- gages.	Amou	nt.	No. of Mort- gages.	Amo	unt.	No. of Mort- gages.	Amo	unt.		No. of Mort- gages.	Amour	nt.	No. of Mort- gages.	Amour	nt.	
1873 1874 1875 1876 1877 1878 1879 1880 1881	580 666 615 971 518 1,071 1,159 1,180 1,283 990	£ 280,588 384,255 375,846 533,589 856,315 920,337 038,316 1,364,470 1,326,682	7 14 11 16 3 4	7 296 6 366 5 422 2 660 9 660 9 777 8 930 3 1,374 0 1,218 9 1,405	£ 132,554 143,329 243,544 310,663 304,714 381,148 477,041 568,643 676,900 903,046	11 4 7 1 1 8 2 1 5 1 8 1 1 1 1 1 1 1 1 1 1 1 1 1 1 1 1	14 12 11 7 11 7 8 8 3 13 12 9 18	£ 28,600 12,380 38,700 10,699 8,418 8,125 23,539 86,918 13,981 14,103	19 0 0 16 13 18	d. o o o o o o o o o o o o o o o o o o o	1,986	£ 269,572 286,737 381,025 441,670 462,051 735,890 1,041,045 2,455,073 3,213,095 2,680,762	5 8 8 19 15 16 8 14 12	d	£ 711,315 826,703 1,039,116 1,402,848 1,308,774 1,981,481 2,461,964 4,048,951 5,268,449 4,924,595	11 0 1 11 2 3 17 0	3 0 11 9 3 4 2 8

# DISCHARGES OF MORTGAGES ON LAND AND CONVEYANCES UNDER MORTGAGE.

No. 131.—DECENNIAL ŘETURN of the Number and Amount of Discharges of Mortgages on Land and Conveyances under Mortgage.

		Discharg	es of Mo	ortgage	es on Land.		Convey	ances u	nder Mo	rtgage.
Year.		Number.	•		Amount.		Number.			Amount.
				. 1	£ s. d.					£ s. d
1873	920	·			541,654 6 5	235				132,874 17 4
1874	985				551,777 O O	176				53,799 I 8
1875	1,114				628,658 17 0	169				105,522 17 7
1875 1876	1,101				600,834 16 11	110	• • • •			63,393 14 10
1877	1,902	٠			1,123,138 15 0	334				238,094 18 11
τ878	1,350	•••			896,445 8 9	248	·		·j	158,784 2 8
1879	1,235				868,524 2 10	223		•••		131,509 13 10
188o	1,860				715,147 15 0	260				133,739 5
1881	2,386				1,926,357 7 0	198	•••	•••	•••	92,677 3 4
1882	2,051				1,676,223 17 8	151				67,620 5

# PREFERABLE LIENS ON WOOL, MORTGAGES ON LIVE STOCK.

No. 132.—DECENNIAL RETURN of the Number and Amount of Preferable Liens on Wool, and of Mortgages on Live Stock, registered in the Colony.

	1	Preferable Liens	on Wool.			Mortgages on Live	e Stock.	
Year.	No. of Liens.	No. of Sheep.	Amount of Liens.	No. of Mortgages.	No. of Sheep.	No. of Horned Cattle.	No. of Horses.	Amount Lent.
1873 1874 1875 1876 1877 1878 1879 1880 1881	377 444 686 920 994 1,027 1,246 1,479 1,609	3,195,817 2,959,892 4,197,853 4,828,951 4,386,378 4,611,696 6,602,742 6,216,741 5,709,061 4,837,667	£ s. d. 472,861 4 2 423,164 1 4 674,746 18 2 752,818 18 9 627,779 9 7 714,272 16 1 1,005,118 4 6 981,171 19 8 904,011 13 9 801,174 10 5	371 508 749 758 . 1,994 914 925 901 1,275	2,383,310 2,277,567 2,844,740 2,480,004 2,565,962 2,647,183 3,538,161 4,858,265 5,982,994 3,865,331	128,860 152,241 199,031 258,447 185,796 183,210 128,685 183,555 215,564 112,441	3,808 6,019 7,290 5,847 6,726 8,412 9,564 401 9,646 8,391	£ s. d.  1,723,336 19 8  1,962,313 0 7  2,008,969 18 11  2,157,834 18 8  2,004,363 2 10  2,059,348 9 9  2,268,850 5 1  2,818,967 1 1  4,623,914 19 3  3,391,984 3 10

N.B.—When any sum has been secured both by a Lien on the Wool and by a Mortgage of the Sheep, the amount is included under the head of Mortgages only

# DISCHARGES OF MORTGAGES ON LIVE STOCK.

No. 133.—DECENNIAL RETURN of the Number and Amount of Discharges of Mortgages on Live Stock, registered in the Colony.

Year.	Number.	Amount.
		£ ś. d.
1873	173	1,015,863 2 9
1873 1874	148	818,949 17 7
1875 1876	173 148 182	992,780 6 7
1876	190	1,028,079 4 2
1877	. 225	1,292,703 3 6
. 1877 1878 1879		1,037,119 1 11
1879	159 161	1,247,708 4 11
· 1886	232	3,804,475 5 11
1881		2,781,122 2 2
1882	399 258	1,900,443 5 9

#### LIENS ON GROWING CROPS.

No. 134.—DECENNIAL RETURN of the Number and Amount of Liens on Growing Crops in the Colony, registered in Sydney.

Year.	Number.	Amount.	Year.	Number.	Amount.
1873 1874 1875 1876 1877	346 329 302 319 477	£ s. d. 12,475 0 3 13,336 9 10½ 14,181 4 9 16,418 14 2 27,086 8 6½	1878 1879 1880 1881 1882	539 778 797 897 854	£ s. d. 43,186 6 7 55,869 1 4 81,625 19 11 42,255 3 7 40,378 12 7

# TRANSACTIONS UNDER "REAL PROPERTY ACT."

NUMBER OF APPLICATIONS, &c.

No. 135.—DECENNIAL RETURN of the Number of Applications, with the Amount of Fees, &c., under the Real Property Act.

	No. of	No. of		Area.				F	'ees.	
Year.	Appli- cations.	Properties.	Town and Suburban.	Country.	Total.	Value.	Assurance.	Commissioners.	Certificates and other Dealings.	Total.
1873 1874 1875 1876 1877 1878 1879 1880 1881 1882	251 288 256 241 240 203 138 191 298	427 421 353 339 342 377 224 307 396 480	a. r. p. 1,085 3 18½ 622 3 32 358 2 38½ 1,148 1 38½ 897 1 14 634 1 18 482 2 30 843 3 17¾ 4,395 3 12½ 2,497 1 9¾	a. r. p. 30,122 2 0 0 25,746 0 23 21,039 2 9 5,366 0 4 5,004 2 23 6,840 0 143 18,686 I 4 13,930 3 281 13,119 I 75 52,439 3 383	a. r. p. 31,207 I 184, 26,369 o 15 21,398 I 7½ 6,514 2 2¼ 6,801 3 37 7,524 I 323 19,168 3 34 14,774 3 6¼ 17,7515 o 20 54,937 I 8½	£ 335,289 362,403 229,258 220,166 210,431 153,195 157,146 205,616 701,804 837,883	£ s. d. 703 16 1 753 8 2 480 15 10 458 7 2 440 7 4 322 15 9 327 7 9 428 8 0 1,462 2 9 1,746 15 0	£ s. d. 401 5 0 475 10 0 475 10 0 297 0 0 332 15 0 574 10 0 200 0 0 295 0 0 535 5 0 538 11 8	£ s. d. 3,235 16 8 3,457 7 0 5,138 0 8 5,674 4 8 6,603 3 0 7,347 16 0 7,912 11 0 10,120 9 8 13,054 5 0 23,312 3 0	£ s. d 4,340 17 0 4,686 5 2 6,029 6 6 6,429 11 6 7,376 5 4 8,185 1 0 8,439 18 6 10,843 17 8 15,051 12 2 25,597 9

#### DEALINGS.

No. 136.—RETURN showing the number of Dealines registered under the Real Property Act during the Years 1876 to 1882 inclusive.

		1876.		1877.		1878.	]	1879.		1880.		1881.		1882.
Iustrument.	Num- ber.	Amount of consideration.	Num- ber.	Amount of con- si-leration	Num- ber.	Amount of con- sideration,	Vum- ber.	Amount of con- sideration	Num- ber.	Amount of con- sideration.	Num- ber.	Amount of con- sideration.	Num- ber.	Amount of con- sideration
	ī	£		£		£	i	£	ì	£	İ	£	i	£
Transfers	2.865	779-734	3,394	1,046,340	3,627	1,143,854	3,425	1,422,547	4,696	2,621,764	6,317	3,024,959	7,422	2,960,405
Mortgages	1,204	1,100.576	1,423	1,976,142	1,451	2,998,784	1,860	3,414,000	2,193	3,902,272	2,366	4,155,225	2,505	4,710,855
Discharges	470	370,919	605	529,330	670	302,858	737	848,987	1,052	1,945,915	1,501	2,067,140	1,603	2,417,460
Encumbrances	. 11	20,941	6	11,764	19	2,830	24	159,777	Íīa	188,198	10	57,962	4	2,200
Caveats		<u>.</u>			123		191		186		214		201	l
Withdrawal of Caveats					46		89		78		ip		120	
Transfers of Mortgage					53		52		70		92		55	
Transfer of Encumbrance				*** *** *** ***								•••••	I	
Leases				**********	72		66		. 74		55		150	
Transfers of Lease					14	***	15		35		28		49	
Surrenders of Lease					13		22		17		9		12	
Notice of Marriage	·  ···		•••	** *** ***			2		2		2		2	
Notice of Death		*** *** *** -**			27		46		38	*** *** ***	68		62	***********
Registered Proprietor by Official Assignce.			·		14		26		19		31		30	
Writs or Warrants			l		23	1	33		35		10		24	
Satisfaction of Writs or War					8		. 5		3		5	*** *** ***	10	
Vesting Orders			١		2		2	!	_				ا ـ ا	
Foreclosure of Mortgage	!		:::		*		1 1		٥		7	*** *** *** * * *	7	************
Notices of Resumption							l^		. •••		•	*** *** *** .**	23	
Powers of Attorney	ľ		l		45		38		6		6	************	23	*** *** *** ***
Re-entry of Lease	.1								į ,		2		3	***********
Transmission by Endorsemen					20		131		153	************	195		190	
Surrender of Registration Ab					"				00	i	-95		190	************
stract.	1	1	• • •		""					************	l	•••••	3	
Declaration of Trust					21		23	······	43			*******		
Total	4,551	2,272,170	5,428	3,563,576	6,238	4;35°,326	6,738	5,844.311	8,725	8,658,149	11,008	9,305,286	12,579	10,090,920
Total number of Endorsement Total number of new Certificate									23,660		20,537		19,997	
TOTAL STATE OF MON COTTINUES.	1							••••••			4:004		5,424	

#### CROWN GRANTS REGISTERED, &c.

No. 137.—DECENNIAL RETURN showing the Number and Area of Crown Grants registered, &c., under the Real Property Act.

Year.	Number of		Area.		77.1	
I call.	Grants.	Town and Suburban.	Country.	Total.	Value.	Assurance.
1874 1875 1876 1877 1878 1879 1880 1880 1880	 9,830 9,830 5,275 9,107 13,303 19,655 5,683		a. r. p. 237,433 i 32\frac{3}{4} \ 279,478 3 12\frac{1}{4} \ 83,3,370 2 0 \ 659,212 3 33 \ 1,173,037 3 12\frac{1}{4} \ 2,038,124 3 2 \ 2,781,788 i 29 \ 567,745 3 31\frac{1}{2} \ 908,225 i 0 \ 1,255,302 0 6\frac{3}{4}	a. r. p.  237,879 3 25½ 280,355 2 5 834,956 0 35 660,011 3 4 1,174,286 1 16½ 2,039,163 1 14½ 2,784,520 0 37 569,160 0 9½ 909,866 2 36 1,257,449 0 0	£ s. d. 248,792 i 6 326,228 i8 9 848,883 i 10 671,353 i8 ii 1,204,648 3 0 2,068,908 4 10 3,063,849 3 9 653,779 8 10 1,002,402 i2 9 1,402,721 i4 - 4	£ s. d. 518 10 9 680 3 7 1,779 2 9 1,400 14 2 2,512 2 4 3,314 2 4 6,389 0 10 1,371 10 10 2,092 19 7

## CIVIL JUSTICE.

## SUPREME AND CIRCUIT COURTS.

No. 138.—RETURN showing the Business of the Supreme and Circuit Courts, and also the Divorce and Matrimonial Causes Court, during the Year 1882.

		C	Civil .	Juris	diction	on.							Equ	uity.							Т	'estar	nenta	ry.				.	Appell urisdic	ate Lion.
No. Writs i			No. Cay tered Tria	ses for	] .	f	or wh	moun hich t sign		m	tate- ents o efence	1 01	o. of aims.	No. Petit		No. of Decrees and Orders.	Prob and minis tions anne	ates Ad- tra- Will		nount s	sworn to	.	Lette	of ers of nistra-	. A	mount	sworn to	of C fro In:	om of	No. Cases from istrict Court.
3,1	61		41	4	16	£ 69,5		8. I 2	d		51		106	5	0	96	8	10	3,58	£ 36,55.	s. 4 o	d. o	5	39	58	£ 1,528		d. o	3	18
			Actio	ons a	t Lav	٧.						Sı	iits an	d Proc	eedin	gs in Equ	ai <b>ty</b> .		-	Adm	iralty, I	nsolv	ency,	and E	celesias	tical.	Cham in l	made in pers and Banco ' kinds,	Crit	ninal ings.
_	moun	ts ie	over	ed.		ctment.	ed in ircuit.	ed in rdney.	gsin	awers	d.	Decrees ds.	he full	No. Da occuj in-	ys pied	Hov or Proc	of Prontest: w many ceeding	i.e. y Suit s affi	ts ected	De in thes	of Order crees m se Jurisc severall	ade lictio	ns E	quity	A ppeal	ittings ading s and olvency.	inco.	nambers.	cuit.	ney.
£5,000 and upwards.		£500 up to £5,000.		£50 up to £500.		No. of Writs of Ejectment.	No. of Days occupied in Jury Trials on Circuit.	No. of Days occupied in Jury Trials in Sydney.	No. of Days' Sittings in	No. of Bills and Answers filed.	No. of Petitions and Motions.	No. of Orders and Decrees made, of all kinds.	No. of Appeals to the full Court.	Hearings.	Appeals.	£5,000 and upwards.	£500 up to	Ī	£50 up to £500.	Admiralty.	Insolvency.	Feelesiastical.		Admiralty.	Insolvency.	Ecclesiastical.	No. of Orders in Banco.	No. of Orders in Chambers.	No. of Days on Circuit.	No. of Days in Sydney.
£ *		£ *		£				128	78	3	76		20	96	16	*	*		*				.   .	.						
												DIV	ORC	E AN	D M	ATRIX	1011	ΛL	CAU	SES (	COURT	r.						,		
Petitions for Dissolution of Marriage.	Petitions for Judicial separation.	Petitions for Alimony.	Appearances entered.	Answers filed.	Affidavits filed.	Citations filed.	Domlinotions Alon	Replications filed.	Motions for hearing.	Orders to set down Causes for hearing.	Decrees for Dissolution of Marriage	Rules discharged.	Cases alimony granted in.	Orders to protect wife's	Orders for substitution	of service. Orders to examine	Witnesses under Commission.	Orders of Court.	Orders to proceed in formal Pauperis.	Orders for service out of jurisdiction.	Orders dismissing Petitions on application.	Subpœnas.	Commission to examine witnesses.	Records of Issues.	Appeals to full Court. Attachments issued.	Petition for restitution of conjugal rights.	Orders on appeal.	Orders allowing Attorney General to intervene.	Orders staying pro-	Master's Certificates.
23		2	9	6	156	5 2:	1	1 3	38	20	19	I	2			3			4		ı	18		13	1					

<sup>\*</sup> Cannot be ascertained.

No. 139.—RETURN of the Number of CIVIL CASES tried in the Supreme and Circuit Courts during the Year 1882.

		Juries	of Four.	Juries of	,		
Distric	t where tried.	Defended.	Undefended or Settled.	· Common.	Special.	Total.	
Supreme Court, Syd	ney	203	144		II	358	
	Albury	7	2	•••••	••••	9	
	Armidale	2				2	
	Bathurst	. 3	I	********		4	
	Deniliquin	I	I	•••••		2	
	Dubbo	4	\			4.	
	Goulburn	1	1 3	********		4 ·	
Circuit Courts		I		**********	********	I	
	Maitland	2	6	•••••		8	
	Mudgee	2	3	••••••		5	
	Tamworth	5	2			7	
	Wagga Wagga	7	2			9	
	Yass	*******				• • • • • • • • • • • • • • • • • • • •	
	(Young	I .		********		ĭ	
TOTAL,	CIRCUIT COURTS	36	20	•••••		56	
	GENERAL TOTAL	239	164		11	. 414	

No. 140.—DECENNIAL RETURN of the Number of Civil Cases tried in the Supreme and Circuit Courts

	Before Jurie	s of Twelve.	Before Jur	Total.		
Year.	Common.	Special.	Defended Cases	Undefended Cases.	10tan-	
1873			132	6	138	
1874			154	3	157	
1874 1875 1876		******	129	2	131	
1876			208	í *8 <sub>5</sub>	293 286	
1877 1878		4	184	*98	286	
1878 .		3	196	*120	319	
1879		, <b>I</b>	178	*113	292	
1880		3 .	. 199	*148	350	
1881		1	172	*158	331	
. 1882		. II	239	*164	414	

<sup>\*</sup> Undefended or Settled Cases.

<sup>†</sup> Includes statements of claim filed under the new Equity Act.

# STATISTICS-1882.

# CIVIL JUSTICE—continued.

#### DISTRICT COURTS.

No. 141.—RETURN showing the Number of Suits commenced in the several DISTRICT COURTS in the Colony, during the Twelve Month's preceding the 1st day of March, 1882, and other particulars.

	The l	Tumber of Suits.	Set	tled.	The	Numb Cases.		of	Result the			Number		of Cases ear.		he ber of
District.	Commenced.	Total Amount Sued for.	Without hearing.	By Arbitra- tion.	Tried.	By Jury.	Without Jury.	For Plaintiff.	For Defendant.	The Costs of the Suits.	Appeals.	Judgments or Orders affrmed.	Reversed.	The Number of Cases left in Arrear.	Motions for New Trials.	New Trials granted.
METROPOLITAN AND HUNTER DISTRICT. Sydney Parramatta Windsor Campbelltown Penrith Newcastle Maitland Singleton Muswellbrook Scone	73 53 61 319	£ s. d.  92,078 1 2 4,305 3 0 977 7 10 1,802 14 8½ 655 5 7 4,089 16 0 4,486 16 1½ 1,391 4 1 731 7 7 170 1 0	1,617 55 35 21 33 126 46 18 5 2	1 2	2,131 70 32 31 28 187 95 12 7 2	58 2 60	2,073 70 30 31 28 187 95 12 7 2	1,859 52 25 29 24- 172 82 9 7 2	272 18 7 2 4 15 13 3 	£ s. d.  8,665 17 0  401 2 4  45 15 10  210 1 0  20 11 0  368 19 7  170 3 0  26 11 6  79 19 0  15 2 0	15 15			60 4 4 6 2 76	15   1 1 	2 2
SOUTHERN DISTRICT. Goulburn Moss Vale Wollongong Kiama Nowra Queanbeyan Cooma Bombala Bega Moruya Eden Braidwood Yass Gunning Milton	151 59 87 23 14 51 154 33 77 17 8 45 108 34 1	6,837 11 1 1 2,777 19 5 1 5 2 5 2 15 4 1,108 8 5 3 4 1 1 2,661 17 3 8,198 15 11 1,501 15 3 678 0 8 188 1 10 2,780 9 8 1,988 16 10 2,010 1 6 2,010 1 6 0 2,010 1 6	64 23 35 11 8 22 66 12 34 6 2 21 12 11	1	78 30 49 12 6 29 88 20 42 11 6 20 87 22	8 5 2 4 14 2 1 1 1 2 2 9	70 25 49 10 6 25 74 20 40 10 5 18 85 13	66 21 49 8 4 26 67 20 34 8 5 15 82 12	12 9  4 23 3 21  8 3 1 5 5 10 	200 2 6 98 7 8 79 1 1 92 13 0 12 10 0 226 6 10 463 17 2 38 5 3 133 11 4 61 0 10 42 6 9 117 12 2 136 10 6 49 12 6				8 6 3 4	··· ·· ·· ·· ·· ·· ·· ·· ·· ·· ·· ·· ··	
South-Western District.  Albury Gundagai Narrandera Tumut Burrowa Wagga Wagga Cootamundra Deniliquin Wentworth Hay Young Corowa Grenfell Balranald Moama Lismore	121 37 12 13 61 142 74 77 11 67 37 19 62 4 2 86	32,349 6 3\frac{1}{4},562 8 7 1,511 3 4 466 7 5 347 1 11 2,009 1 6 4,465 4 7 3,932 2 0 2,320 19 5 377 6 8\frac{1}{2} 2,422 19 3 2,833 13 6 528 18 3 2,833 13 6 528 18 3 1,934 19 9 116 17 6 12 9 6 2,640 12 6	338 65 24 5 6 23 86 30 35 5 25 26 9 28 4 2	2     	560 13 7 7 33 46 42 40 5 42 37 10 25 		56 13 7 6 33 44 38 38 5 42 37 9 25 	50 111 5 80 41 87 35 5 38 35 9 22 	6 2 2 2 3 5 5 5 5	1,741 17 7  405 15 8 47 19 6 77 11 8 31 8 6 62 8 6 417 4 11 511 10 4 115 11 2 16 6 10 247 3 8 115 6 9 21 13 6 55 15 5 6 0 0 2 6 0 86 9 0  2,810 11 5			:	22 	2	
WESTERN DISTRICT. Bathurst Dubbo Wellington Orange Forbes Carcoar Hartley Mudgee Hill End Molong.	47 139 14 52 88 33 11 58 3 11	759 9 6 6,185 1 6 370 4 8 185 8 0 3,334 2 6 1,281 17 11 391 9 2 6 74 15 0 738 13 4	20 63 2 28 40 12 4 26  5		25 76 11 23 47 17 6 29 3 6	1 13 1 2 1 2 	24 63 10 21 46 15 6 29 3 4	23 67 11 • 21 46 17 5 29 3 5	2 9 2 1 1 1 16	129 1 3 900 17 7 62 8 2 38 13 0 374 16 2 152 18 0 6 6 0 0 32 2 0 2 3 6 12 15 0 1 1,712 0 10	::		::	2 1 1 2 4 1 3 14	1 	
NORTHERN DISTRICT. Armidale Narrabri Tamworth Murrurundi Tenterfield Glen Innes Inverell Gunnedah Emmaville Bingera Warialda Turee	163 32 66 16 21 14 16 21 42 15 8 13	3,517 3 10 1,777 8 9 1,273 2 6 668 0 4 397 6 7 274 16 10 693 7 5 1,100 10 5 1,133 8 62 223 3 62 405 5 8 303 3 5	79 11 38 5 10 4  6 7 11 3 5		63 21 28 10 6 9 14 15 34 4 5 6	3 1   1 1	63 18 27 10 6 9 14 14 33 4 5 5	55 16 23 7 6 7 11 11 33 3 4 5	7 5 5 3  2 8 4 1 1 1 1	152 18 6 21 19 6 120 10 3 42 1 9 35 6 4 73 14 0 25 0 6 15 0 0 47 11 6 8 4 6 9 16 6 51 7 10	·· ·· ·· ·· ·· ·· ·· ·· ·· ·· ·· ·· ··		··· ·· ·· ·· ·· ·· ·· ·· ·· ·· ·· ·· ··	21   1  2  1   2	 1     	.1
NORTH-WESTERN DISTRICT. Bourke. Casino Wingham Port Macquarie Kempsey Grafton Maclean Coonabarabran Coonamble Wilcannia Walgett Hillston	57 13 40 73 71 25 3 19 58 5	3,715 8 4 961 9 0 544 10 3 881 3 7 1,692 0 0 1 2,024 7 9 579 5 11 52 7 6 996 1 8 1 3,227 0 7 314 5 10 1,887 13 9	31 10 2 15 41 37 5 2 2 26 1 17	::	24 9 9 21 20 34 20 1 10 29 4 12	7 2 2 1  3   1	208 22 7 8 21 26 34 20 1 9 29 4 10	20 5 6 19 24 31 14 1 9 20 4 11	33 4 4 3 2 5 3 6	376 16 6 6 72 3 6 111 5 4 41 16 4 83 15 6 223 10 5 23 16 6 4 15 2 5 6 15 6 36 17 6 36 17 6 15 6 18 9	2			33 2  2 4 3  5 7	1	1     
GENERAL TOTAL	7,608	15,875 14 3 216,132 5 3	3,277	7	202 4,156	160	191 3,996	3,608	38 548	1,197 4 0	17		2	29	29	

SUPREME COURT AND EQUITY FEES.

No. 142.—DECENNIAL RETURN of the Amount of Fees collected in the Departments of the Master in Equity and the Prothonotary.

Year.	Curator of Intestate Estates— Commission and Fees on Estates of persons dying Intestate.	Equity.	Prothonotary— Ecclesiastical.	Divorce.	Prothonotary— Miscellaneous.	Total.
	£ s. d.	£ s. d.	£ s. d.	£ s. d.	£ s. d.	£ s. d.
1873	473 3 I	510 7 5	121 14 7	•	1,918 6 0	3,023 11 1
1874	813 4 2	479 6 4	131 5 2		1,826 5, 8	3,250 1 4
1875	395 14 9	547 15 0	106 14 3	111 3 б	1,939 1 11	3,100 9 5
1876	412 7 0	695 19 2	*	68 11 6	2,626 14 8	- 3,803 12 4
1877	428 14 1	465 17 11	*	89 14 7	3,193 10 7	4,177 17 2
1878	448 5 9	573 5 7	*	74 7 3	3,727 r6 6	4,823 15 1
1879	380 9 I	696 13 3	*	83 19 4	3,864 8 9	5,025 10 5
1880	816 8 5	737 6 5	*	145 15 5	3,970 15 8	5,670 5 11
1881	1,227 7 8	712 3 4	**	136 13 11	4,008 11 2	6,084 16 1
1882	1,154 7 2	1,036 15 3	*	100 1 10	5,603 19 3	7,895 3 6

<sup>\*</sup>Included in Miscellaneous.

### INTESTATE ESTATES. No. 143.—DECENNIAL RETURN OF INTESTATE ESTATES.

	Intestate	Estates dealt wi	th by the Curator.	Amount receive	d by the Curator.	Amount paid	y the Curator.
Year.	Nu	ımber.	Estimated Value		On Estates		On Estates
	Fresh Estates.	Estates remaining from previous years.	of fresh Estates.	On frèsh Estates.	remaining from previous years.	On fresh Estates.	on Estates remaining from previous years.
			£ s. d.	£ s. d.	£ s. d.	£ s. d.	£ s. d
1873	125		*	10,148 1 3	3,875 5 8	7,362 6 3	3,875 5.8
1874	133			17,896 17 3	1,551 11 4	15,408 1 3	1,551 11 4
1875	151			8,000 13 9	5,138 4 2	4,626 r r	5,138 4 2
1876	199			13,998 9 5	13,024 10 6	4,168 10 5	13,024 10 6
1877	228			13,188 15 .3		5,679 8 4	
1878	205			16,658 17 .1		4,568 15 9	•••••••••••••••••••••••••••••••••••••••
1879	195			11,421 17 6		10,098 16 1	•
1880	212			23,748 8 11	*33,926 18 10	3,016 9 7	
1881	300			27,702 5 9	*31,352 12 6	3,783 10 10	
1882	280			22,748 13 6		14,330 8 .0,	3,40ў 1 б

<sup>\*</sup> These figures supplied since last publication.

#### INSOLVENCIES.

No. 144.—DECENNIAL RETURN of the Number of Insolvencies in the Colony.

Year.	Nu	nber of Insolver	its.	Amount of Liabilities as shown in the Insolvents'	Amount of Assets as shown	Number of Assignees elected by Creditors to	Amount of Deficiency shown	Amount of Court Fees in Insolvency collected under
	Voluntary.	intary. Compulsory. Total. Schedu		Schedules.	in the Insolvents' Schedules.	act with the Official Assignee.	in the Insolvents' Estates.	the Act of Council and paid at the Treasury.
1873 1874 1875 1876 1877 1878 1879 1880 1881 1882	No. 392 394 462 461 534 652 767 784 664	No. 34 33 38 41 54 64 96 50 60 48	No. 426 427 500 502 588 716 863 834 724 734	£ 8. d. 301,225 8 7 254,641 11 2 536,439 18 6 492,846 12 0 508,352 10 4 664,736 5 4 781,334 4 3 479,289 12 11 307,083 15 10	£ s. d. 120,136 4 5 89,447 5 1 172,181 8 4 169,603 7 8 210,821 4 1 350,176 9 2 306,103 8 7 292,233 0 6 218,211 15 8 167,875 17 8	3 I 2 2	£ s. d. 181,089 4 2 165,194 6 1 364,258 10 2 323,243 4 4 297,531 6 3 314,559 16 2 475,230 15 8 187,630 13 5 161,077 17 3 139,207 18 2	£ 8. d. 1,587 2 0 1,458 16 0 1,764 3 0 1,738 17 0 1,850 4 0 2,326 3 0 2,397 8 8 2,5524 12 4 2,067 11 0 2,303 11 6

#### MINERS' RIGHTS, MINERAL AND BUSINESS LICENSES.

No. 145.—RETURN showing the Number of Miners' Rights, Mineral and Business Licenses, issued at each of the Gold Fields in the Colony in the Year 1882.

Name of (	told Fig	1.1		Miners'	Lice	enses.	Name of Gold F	1-3.4		Miners'	Lice	nses.
	voiu rie			Rights.	Mineral.	Business.	Name of Gold F	leidcontinued.		Rights.	Mineral.	Busines
				No.	No.	No.				No.	No.	No.
Armidale	• • •	•••	•••	75	12		Mudgee	•••		121	22 ·	10
Adelong	•••	• • •	•••	321	2	9	Moruya	•••		89		
Araluen	•••	•••	••••	162	******	3	Maitland	•••				·
Albury	•••	•••	• • • •	116	5	4	Mitchell's Creek	•••		60		
Bulladelah	•••	•••	•••	46	•••	1	Menindie	•••				
Ballina	•••	• • •	••••	18	•••••		Macleay River	•••	•••	- 71	5	
Barmedman	•••		•••	10	••••	8	Montreal	•••	•••	70		8
Bega	•••	•••	••••	15		I,	Milparinka	•••	•••	88o		162
Bingera	•••			159	2	4	Marulan	•••	•••	. 23 .		
Barraba	•••	•••	••••	60	•	1	Nana Creek	•	• • • •	149		2
Bombala	•••	•••	•••	29	I	12	Nerrigundah	•••		55 48		12
Braidwood	•••	•••	•••	59	16	I.	Nowra		•••	48	3	1
Bathurst	•••	•••		134	I	8	Nundle	***	•••	278	6	14
Berrima	•••	•••	•••	•••••	2		Nerriga	, ***	••••	62 .		
Burrowa	•••	• • • •	]	44		I	Nimitybelle	•••	•••	168		:
lowra	•••			52		1 1	Nymagee			3	3	
ooma	•••			2 I			Orange	`		269	2	1 :
Cassilis	•••	• • •	••••	• • • • • • • • • • • • • • • • • • • •	¦		Oberon			40	I	·
orowa	•••	• • •	• • • •	30			Parkes		•••	373	• • • • • • • • • • • • • • • • • • • •	23
obargo	• • •	• • •	•••	I		2	Paterson			14		
ampbelltown	•••					1	$\mathbf{Queanbeyan}\dots$			13		
arcoar	•••	•••		198	2	6	Rockley			163	3	4.5
argo	•••	• • •		77	1	4	Reedy Flat	•••		.92		45
asino	•••	•••		••••			Sofala			539	1	51
loonabarabran	• • •	•••			'		Scone			72		
ootamundra	• • •		•••	85		11	Temora			1,473		192
obar	• • •			39	6	4	Trunkey			128	I	22
Oubbo		•••	•••	133		12	Tuena	,		131	5	
Palmorton	• • •	•••		14	•••••	5	Tumbarumba			218		3
ungog				90	3	4	Tumut			60	1	
den	•••	•••		I	3		Tamworth			16		
orbes				688	1	35	Tenterfield			19		
lundagai				115 .	6	2	Tingha			5	434	1
ulgong				259	8	38	Taralga			5		
rafton		• • • •	• • • •	177	· 2	· · · · · · · ·	Tarcutta		·	13		
lundaroo	•••			2	٠ ،		Uralla			170	5	1
renfell				177		8	Urana			21		
len Innes	•••	• • •	• • • • •	55	92	6	Vegetable Creek			4	- 246	
lunning	• • •	• • •	•••	I	••••		Windeyer			160		33
largraves			]	181		io	$\underline{\mathbf{W}}$ ellington			38 .		
Iill End	• • •	•••	]	482		12	Wagga Wagga			43		
[ay	• • •					2	Wollongong					
Cillston			•••	• • • • • •	•••••	I	Walcha			37	.4	1
ronbarks	• • •	•••		175	•••••	19	Wilson's Downfal			2	151	1:
erong	•••	•••					Wingham	•••		3 8		
Ciandra	•••	•••		178	····.,	4	Wilcannia	•••	• • • •		13	
Boorook	• • •			114		7	Wagonga	•••		55		2
ittle River	•••	• • •	•	224	••••	10	Yarrara	•••		26	9	
opeland	• • •	• • •		279	I	63	Young			355_	2	38
ionsville	•••	• • • •		57			Issued at the Loc			12,079	1,086	1,014
ismore	•••	• • •		7			Issued at the Tre	easury		366	4	16:
Mount M'Donald		•••	•••	212	2	14						
Iajor's Creek				65	1		Total			12,445	1,090	1,175

#### GOLD-MINING MACHINERY.

QUARTZ MINING.

No. 146.—RETURN showing the Number and Description of Machines employed in QUARTZ MINING in the Colony, in the Year 1882.

Mining Districts.	emplo	engines byed in rushing, &c.	Crushing Machines.	Stamp Heads.	Whims and	Water-	Derricks.	Whips.
	No.	Aggregate horse-power.	macinnes.		Pulleys.	wheels.	,	
D. J. D. D. D. D. D. D. D. D. D. D. D. D. D.		.	No.	No.	No.	No.	No.	No.
Bathurst District—								
Rockley	I	- 8	I					•••••
Orange	1	10	I	12	• • • • • • • • • • •	`		
Mount M'Donald	14	105	5	73	*******	•••••	••••	
Tuena	.2	40	. 2		*******			·······
Mitchell's Creek	3	20	3	13				
Trunkey	I	20	1	10		I	·	
Tambaroora and Turon District—	,							
Hill End	10	137	6	72				
Ironbarks	2	30	2	27			•••••	
Sofala	6	32	6	54				
Lachlan District—				1 1				
Forbes	I	· 18	I	10				
Parkes	4	51	2	25	******			
· Cargo,	I	25	I					
Grenfell	2	16	2	15				
Southern District—								
. Major's Creek	2	46	2 .	25	<b>'</b>			
Nerrigundah	I	6	· · · 1	4				
Nowra	5	33	5	45				
, Araluen	Ĭ	12	`2	18				
Little River	5	35	2	22	*******			
Wagonga	2	1 15	2	8	*******	•••••		
Tumut and Adelong District—		-3			***********		,	********
Albury	2	14		l l				
Peel and Uralla District-	_	-4					1	******
Nundle	2	35	I	12		3		
Barraba	Ī	12	í	10				
New England District—		**.	•	1 1		********	*********	
Solferino				10		. r		· .
Boorook	4	1		16			*******	
Dalmorton	4	45 30	4 1	10	******	***:		
Hunter and Macleay District-	1	30	1	10 .				***;*****
Copeland	7	78	7	60				
Clarence and Richmond District—	<b>'</b> .	70	7	"			.,	
M C	2	1 20	2	20	•		j	
Nana Creek		30	2	20	•••		*	
Total	83	903	63 ·	571		· 5		

#### ALLUVIAL MINING.

No. 147.—RETURN showing the Number and Description of Machines employed in Alluvial Mining in the Colony, in the Year 1882.

Mining Districts.	-	Steam-engines employed in Winding, Pumping, &c.  Aggregate horse-power.	Puddling Machines	Whims and Pulleys.	Whips.	Quicksilver, as Compound Cradles.	Sluices and Toms.	Water-wheels,	Hydraulic Hoses.	Pumps.	Sluice-boxes.	Derricks.	Stamp Heads.	Boring Machines.
			No.	No.	No.	No.	No.	No.	No.	No.	No.	No.	No.	No.
Bathurst District-	İ		110.	110.	110.	110.	110.	110.	110.	110.	10.	140.	140.	110.
Rockley	.	ı	1									1		
Tambaroora and Turon District	;	1	_			,	•••	····	•••	•••			•••	
Ironbarks	·	3 120		l	l			·						
Sofala		1 24						12		12		:::		:::
Lachlan District—		- T			1	•••								
Forbes		2 60	4	3	6			5				١		
Grenfell			2									l		
Southern District-			_								;			
Major's Creek	.		1.1									l	l	
Araluen		8 85			l			7	4	24	20			
Braidwood	,						10	2		10	20			
Nerriga		2 47			·			·		1				
Little River								6		6	80		l	
Montreal	.	4	2					l						
Peel and Uralla District—		1 .			Ì									
Nundle		1 10						I					l	
Tumut and Adelong District-		1	-		ł									
Muttama			. 2				2	'						
Total	Ε,	18 350	<u>·</u>	<del>   </del>	6		<del>-</del>						<u>'</u> —	-
rotai	,	18 350	22	3	0	•••	12	33	4	53	120	•••	• • • • •	•••

# PUBLICANS' LICENSES.

No. 148.—RETURN showing the Number of Publicans' Licenses which have been issued during the Year 1882.

-	Nam	e of Lice	nsing Di	strict.			Number issued.	Name	of Licen	sing Dis	strict.			Number issued.
	<u></u> -		•				<u>_</u> <u> </u>	<u> </u>			<del></del>			
A 11														
Albury Armidale	•••	***	•••		•••	•••	69	Milton	•••	•••	•••	•••		.3
	•••	•••	•••	•••	•••		56	Moama	•••	•••	***	•••		10
Balranald Bathurst	•••	. <b>***</b>	•••	•••	•••	•••	16	Molong	•••	. • • •	•••	•••		29
	•••	•••	•••	•••	•••	•••{	5.5	Moree		•••	•••	•••	]	Ţ
Bega	•••	•••	•••	•••	•••		16	Moruya	•••	•••	•••	•••	. ***	II
Berrima	•••	••••	•••	•••	•••	•••	5	Moss Vale	•••	••,•	.:.	•••	•••	12
Bingera	•••	•••	•••	•••	•••	•••	I	Mossgiel	•••	•••	•••	•••		I
Bombala	•••	•••	•••	•••	•••	•••	7	Mudgee	•••	•••	•••	•••		53
Bourke	•••	•••	•••	•••	•••	•…	40	Murwillumbah	•••	•••	•••	•••	•	. 2
Braidwood		•••	•••	•••	•••	•••	20	Murrurundi	•••	•••	* ***	•••		21
Brewarring	•••	•••	·	•••	•••	`	24	Muswellbrook	•••	•••		•••		10
Burrowa	•••	•••	•••	•••	•••	[	16	Narrabri	•••	•••	••••	•••	}	26
Camden	•••	•••	•••		•••		. 9	Newcastle	•••		•••	. •••	}	141
Cannonbar	•••	•••	••• .	•••	•••		1	Nowra	•••	•••		•••		. 13
Carcoar	• • •	•••	•••	•••.			36	Orange			•••	•••	•••	41
Cassilis	•••	•••	•••	•••			7	Parkes	•••	•••	•••	•••	•••	r
Cobar		•••	• • •	•••	·		24	Paterson			•••	•••		5
Corowa	•••	•••					. 1	Penrith	•••		•••	•••		5
Cowra		•		•••			14	Port Macquarie			•••	•••		3
Cooma	•••		•••	•••			22	Queanbeyan	•••					. 18
Coonamble		•••					. 17	Raymond Terrace	e			•••		4
Casino					·		29	Rylstone	•••		•••	***		35
Deniliquin					•		57	Singleton				•••		21
Dubbo							101	Scone			•••	•••		. 7
Dungog		•••		•••			` 8	Stroud	•••					15
Eden			•••	•••	•••		6·	Tamworth						52
Emmaville		•••	•••	•••			8	Tenterfield		•••	•••	•••		52 14
Forbes				•••		•••	66	Tumut						14
Glen Innes					•••		22	Urana	•••	•••	•••	•••	•	10
Gosford		•••		•••	•••		7	Wagga Wagga		•••		•••	•••	
Goulburn				. •••		•••	-	1	•••	•••	•••	•••		91
Grafton		•••		•••	•••	•••	55 62	337 3	•••	•••	•••	•••		38 .
Grenfell		•••	•••	•••	•••	•••		Walgett Wellington	•••	•••	•••	•••		23
Gundagai	•••	•••	•••			•••	19 47	West Kempsey	:	•••	•••	•••	•••	24
Gunnedah		•••	•••		···	•••	47 25	West Kempsey Wentworth	•••	•••	•••	•••	•••	17
Hay	•••			•••		••••	-	Wilberforce	•••	•••	•••	•••	•••	17
Hill End	•••	•••	•••	•••	•••	···	47 2	Wingham		. • • •	•••	•••	•••	2
Hillston		•••	•••	•••	•••		38	3371 3	•••	•••		•••	• • • •	
Inverell	•••	•••		•••	•••	•••		Windsor Wilcannia	•••	•••	•••	•••	•••	Ţ
Kiama		•••	`•••	•••	•••	•••	19	l.	•••	•••	•••	•••	•••	34
Lismore	•••	•••	•••	•••	•••	•••	9	Wollombi	•••	. ***	•••	'	•••	5
Lithgow	•••	•••	•••	•••	•••	•••	I 26	Wollongong .	•••	•••	•••	•••		19
Maitland	•••	•••	•••	•••	•••	•••	26 -0	Yass	•••	•••	•••	•••		19
i '	•••	•••	•••	•••	•••	- •••	58	Young	•••	•••	•••	•••	•••	73
Merriwa Metromolite	•••	•••	•••	•••	•••	•••	4							
Metropolita		•••		. ***	•••	•••	940		Total	••••	•••	•••	•••	3,063
Milparinka	•••			:**	. :	•••	12			٠.				
L														

#### PERMANENT MILITARY FORCES.

No. 149.—RETURN showing the Distribution of the REGULAR MILITARY FORCES of the Colony on the 31st December, 1882.

Corps or Company.	Colonel Comman- dant.	Colonel Com- manding Artillery Forces.	Brigade Major.	Brigade Pay and Quarter Master.	Medical Officer.	Lieu- tenant- Colonel.	Majors.	Captains.	Subalterns.	Sergeants.	Trum- peters.	Rank and File.	Total.
General Staff	1		ı	ı	1			I		5			10
New South Wales Artillery.	•••••	I		•••••• •		ı	2	2	7.	26	9	267	315
Total	I	1	1	I	ı	I	2	3	7	31	9	267	325

#### VOLUNTEER FORCE.

No. 150.—RETURN showing the Distribution of the Volunteer Force on the 31st December, 1882.

Distribution.	Surgeo	ons.	Lieute	nants.	Ch	aplain	s.	Serges	nts.	Corp	porals.	P	rivate	s.	Tot	aL
Permanent Staff		•••			-	••••			9		2			3		14,_
Head-quarters Band		•••	••••						1		1		2	9		<b>3</b> 1
Medical Staff		2	••••	····· '		••••••		•••••		••••	······					2
Honorary Staff		···		·····		1			 			· -		•		Ţ
		2		••••		,	:		10		3		3	2		48
			ARTI	LĽEI	RY.									,		
Distribution.		Lieutenant- Colonel.	Major.	Captains.	1st Lieutenants:	2nd Lieutenants.	Adjutant, Pay, &	Regtl. Sergt		Trumpet Major.	Battery Sergeant-Majors.	Sergeants.	Corporals.	Trumpeters.	Gunners.	Total.
Sýdney	•••••	I		4	4	3	, I	1	ı	I	4	8	12	3	147	190.
	••••••			1	I	. 1		ļ 			I	2	2	I	39	48
Newcastle	;	!				ı		1	1	I	F	i				
Wollongong	······································		 	1		I	 				r	2	r	, I	38	46

VOLUNTEER FORCE—continued.

No. 150 (continued).—RETURN showing the Distribution of the Volunteer Force—continued.

				<del></del>								•			<del></del>			
· :				E	1GII	NEEI	RS.											٠
Distrib	ution.		Major.		Captain.	Lieutenants.	Along Sources	(Staff.)	Quarter-master- Sergeant.		Sergeants.	ıst Corporals.	Ond Comounts	in corporars.	Buglers.	Sappers.		Total.
Sydney			I			2		i			3	. · 3		3	2	44		59
		rorp	EDC	AN	D SI	IGN A	LLI	NG	COR	PS.	<del></del>		<u>. [ </u>					•
Distribution	n.	Major.	Captain.		rst Lieutenants.	2nd Lieutenants.	Serveant-Major	(Staff.)	Colour-Sergt.	2	Sergeanns.	' ist, Corporals.	and Comonals	- Total Control	Buglers,	Privates.		Total.
Sydney		ı	r		2	1		I	I		4	5		f	2	54	4	76
			:	IN	FAN	TRY												
Distributi	on.	Lieutenant-Colonels.	Majors.	Captains.	rst Lieutenants.	and Lieutenants.	Medical Officers.	Quarter-masters.	12 mi l	Regimental E Sergeant-Major.	Regimental:	Bugle-Majors.	Colour-Sergeants.	Sergeants.	Corporals.	Buglers.	Privates.	Total.
	dney	2	2	8	7	8			2 - I	. 2	2	1	8	24	31		561	673
New Organization	orthern District	!	, I	2	. 2	1			- I	1			2	5	8		139	37 <sup>8</sup>
(So)	uthern District	3	4	14	14	1 14				4	3	2		44	59	27	1012	1218
	. ·			G	ener:	al To	tal											168

#### NAVAL BRIGADE.

No. 151.—RETURN showing the Distribution of the NAVAL BRIGADE on the 31st December, 1882.

Corps or Company.	Captain Commanding Brigade, Sydney.	Commanders.	Lieutenants Commanding Companies.	Sub- Lieutenants.	Medical Officers.	Clerk and Accountant.	Warrant and Petty Officers.	Midship- men and Cadets.	A.B's.	Gunnery Instructors.	Total.
										1	
Sydney	ı	2	5	.5	r	I	20	16	230	1	282
Newcastle		r	I	. r	ı	*******	. 4	2	46	ı	57
Total	I	3	6	6	2	. І	24	18	276	2	339

# ARTILLERY GUNS.

No. 152.—RETURN showing the Number and Calibre of ARTILLERY Guns in the Colony on the 31st December, 1882.

Description.						Gur	ns.		•				
Description.		Mount	ed.			Dismount	ted.		Total Guns.	Un	servicea the	ble (no	t included in
	No.	Ca	libre.		No.	Cali	ibre.		. No. ·	No.		· Cali	bre.
25-ton ,					. 2	10-inch	. •••		2 ·	·			
18-ton		10-inch				••••••			6		·		
12-ton	6	9-inch							6.		·		
10-pounders	1				2	7-inch	• • • •		2	.,	·		
10-inch		ro-inch			2	10-inch		•••	. 10	1			
8-inch		8-inch			ا ز			- 1	6		·		
80-pounders	1 /	6.29 inch .			6	6 <sup>,</sup> 29-inch			25 18			• • • • • • • •	
68-pounders	9	8.12-inch		•••	9	8.12-inch				`		• • • • • • • •	
42-pounders	10	6.97-inch .			• • • •				. 10		· ···	• • • • • • • •	
40-pounders (Armstrong)		4.75-inch .					• • • • • • • • • • • • • • • • • • • •		5				
32-pounders	19	6.41-inch			21	6.41-inch			40	3	· ∙6•41	-inch	
32-pounders (siege)		6'41-inch							· 2				
24-pounders		********			3	5.82-inch		••••	3	3		-inch.	
20-pounders (Armstrong)				1	I	3.75-inch			I				• • • • • • • • •
16-pounders (M.L.R.)		3.6-inch .		•••	4	3.6-inch		• • • •	. 10.		l .		• • • • • • • • • • •
12-pounders (How.)	II	4 58 inch					•••••		11				••••••
9-pounders (M.L.R.)		3-inch		]	•••		•••••		3				
9-pounders (S.B.) 6-pounders ,,	1 -	4'2-inch					• • • • • • • • • • • • • • • • • • • •		4				
		3.668-inch							6.				
3-pounder "						2.91-inch		-:-	I ·	I	2 91	i-inch.	
Total													
LOUAL	120				51	General '			171	7	·		
Number and D	<u> </u>			PITULATIO	:	ARTILLERY Calibre.		····			nt of Sh		
Number and D	escript				ON OI	ARTILLERY				Weigh			
Number and D  BRAS 11 12-pounders	escript			4.58-	inch	Calibre.				Weigh	nt of Sh	ot or Sl	nell.
Number and D  BRAS  11 12-pounders 4 9-pounders	escript	ion.	RECA	4·58- 4·2-i	inch	Calibre. Brass.	Guns.			Weigh	ewt.	ot or Si	nell.
Number and D  BRAS  11 12-pounders 4 9-pounders 6 6-pounders	escript	ion.	RECA	4·58- 4·2-i 3·668-	inch	Calibre.  Brass.	Guns.			Weigh	ewt.	ot or Si	lbs.
Number and D  BRAS  11 12-pounders  4 9-pounders	eescript	ion. · ·	RECA	4·58- 4·2-i	inch	Calibre.  BRASS	Guns.			Weigh	ewt.	ot or Si	lbs.
Number and D  BRAS.  11 12-pounders 4 9-pounders 6 6-pounders 2 3-pounders	escript		RECA	4·58- 4·2-i 3·668-	inch	Calibre.  Brass	Guns.			Weigh	ewt.	ot or Si	lbs.
Number and D  BRAS  11 12-pounders 4 9-pounders 6 6-pounders 2 3-pounders IRON	eescript		RECA	4·58-i 4·2-i 3·668-i 2·91-i	inch inch inch	Calibre.  Brass Iron.	Guns.		. T	Weigh Cons 4 12 6	cwt.	ot or Si	lbs. 19 11 16
Number and D  BRAS  11 12-pounders 4 9-pounders 6 6-pounders 2 3-pounders  IRON 2 25-ton	s		RECA	4·58-: 4·2-: 3·668-: 2·91-:	inch inch inch inch	Calibre.  Brass Iron.	Guns.		. T	Weigh cons 4 12 6	ewt.	ot or Si	lbs. 19 11 16
Number and D  BRAS  11 12-pounders 4 9-pounders 6 6-pounders 2 3-pounders  IRON 2 25-ton 6 18-ton	s		RECA	4.58-: 4.2-: 3.668-: 2.91-: 10-:	inch inch inch inch inch	Calibre.  Brass Iron.	Guns		. T	Weight ons 4 12 6	cwt.	ot or Si	lbs. 19 11 16
Number and D  BRAS  11 12-pounders 4 9-pounders 6 6-pounders 2 3-pounders  IRON 2 25-ton 6 18-ton 6 12-ton	s	ion	Reca	4'58-; 4'2-; 3'668-; 2'91-; 10-; 10-; 9-;	inch inch inch inch inch inch	Calibre.  Brass IRON	Guns.		. T	Weight 12 6	cwt. 10 9 6	ot or Si	lbs. 19 11 16
Number and D  BRAS.  11 12-pounders 4 9-pounders 6 6-pounders 2 3-pounders  IRON 2 25-ton 6 18-ton 6 12-ton 2 110-pounders	escript	ion	RECA	4.58-; 4.2-; 3.668-; 2.91-; 10-; 10-; 9-; 7-	inch inch inch inch inch inch inch	Calibre.  Brass IRON	Guns.		T T 22	Weight ons 4 12 6 33 47 37 47	cwt. 10 9 6	ot or Si qrs. 2 2 0	lbs. 19 11 16
Number and D  BRAS  11 12-pounders 4 9-pounders 6 6-pounders 2 3-pounders  IRON 2 25-ton 6 18-ton 6 12-ton 2 110-pounders 10 10-inch (S.B.)	s	ion	RECA	4.58-1 4.2-1 3.668-1 2.91-1 10-1 10-1 7-10-1	inch inch inch inch inch inch inch inch	Calibre.  Brass IRON	Guns.		T 22	Weight We	ewt. 10 9 6	ot or St qrs. 2 2 0	lbs. 19 11 16 23 4 16 14 3
Number and D  BRAS  11 12-pounders 4 9-pounders 6 6-pounders 2 3-pounders  IRON 2 25-ton 6 18-ton 6 12-ton 2 110-pounders 10 10-inch (S.B.) 6 8-inch (S.B.)	s	ion	RECA	4.58-1 4.2-1 3.668-1 2.91-1 10-1 10-1 9-1 10-1 8-1	inch inch inch inch inch inch inch inch	Calibre.  Brass Iron	Guns.		. T	Weight We	cwt. 10 9 6	ot or Si qrs. 2 2 0	lbs. 19 11 16 23 4 16 14 3 5
Number and D  BRAS  11 12-pounders 4 9-pounders 6 6-pounders 2 3-pounders  IRON 2 25-ton 6 18-ton 6 12-ton 2 110-pounders 10 10-inch (S.B.) 6 8-inch (S.B.) 25 80-pounders	escript		RECA	4.58- 4.2-i 3.668-i 2.91-i 10- 9- 7- 10- 8- 6.29-	inch inch inch inch inch inch inch inch	Calibre.  Brass Iron	Guns.		2/2 I	Weigh  'ons  4  12  6	cwt. 10 9 6	ot or SI  qrs. 2 2 0 1 3 1 2 0 0	23 4 16 14 3 5
Number and D  BRAS  11 12-pounders 4 9-pounders 6 6-pounders 2 3-pounders  IRON 2 25-ton 6 18-ton 6 12-ton 2 110-pounders 10 10-inch (S.B.) 6 8-inch (S.B.) 25 80-pounders 18 68-pounders	S	ion	RECA	4.58-; 4.2-; 3.668-; 2.91-; 10-; 9-; 7- 10- 8- 8- 8- 8- 8- 8- 8- 8- 8- 8- 8- 8- 8-	inch inch inch inch inch inch inch inch	Calibre.  Brass IRON	Guns.		22 1,	Weight We	cwt. 10 9 6	ot or Sl qrs. 2 2 0	23 4 16 14 3 5 3
Number and D  BRAS  II 12-pounders 4 9-pounders 6 6-pounders 2 3-pounders  IRON 2 25-ton 6 18-ton 6 12-ton 2 110-pounders 10 10-inch (S.B.) 6 8-inch (S.B.) 25 80-pounders 18 68-pounders 10 42-pounders	S		RECA	4.58- 4.2- 3.668- 2.91- 10- 10- 10- 10- 8- 6.29- 8.12- 6.97-	inch inch inch inch inch inch inch inch	Calibre.  Brass IRON	GUNS.		22 1,	Weight We	it of Short	ot or Si qrs. 2 2 2 0	23 4 16 14 3 5 3 14
Number and D	S		RECA	4.58- 4.2- 3.668- 2.91- 10- 10- 10- 8- 6.29- 8.12- 6.97- 4.75-	inch inch inch inch inch inch inch inch	Calibre.  Brass Iron	Guns.		22 1.	Weigh Vons 4 47 47 93 33 18 66 60 336 88	cwt. 10 9 6	ot or Si qrs. 2 2 2 0	23 4 16 14 3 5 3 14 13 22
Number and D	s	ion	RECA	4.58-; 4.2-; 3.668-; 2.91-; 10-; 9-; 7-; 10-, 8-, 6.29-, 8.12-; 6.97-, 4.75-, 6.41-	inch inch inch inch inch inch inch inch	Calibre.  Brass Iron	GUNS.		22 1.	Weight We	it of Short	ot or Si qrs. 2 2 2 0	23 4 16 14 3 5 3 14
Number and D	ss	ion	RECA	4.58-; 4.2-; 3.668-; 2.91-; 10-; 9-; 7-; 10-; 8.12-; 6.29-; 8.12-; 6.97-; 4.75-; 6.41-;	inch inch inch inch inch inch inch inch	Calibre.  Brass IRON	GUNS.		22 1.	Weigh Vons 4 47 47 93 33 18 66 60 336 88	cwt. 10 9 6	ot or Si qrs. 2 2 2 0	23 4 16 14 3 5 3 14 13 22
Number and D	ss	ion	RECA	4.58-; 4.2-; 3.668-; 2.91-; 10-; 10-; 9-; 7-; 10-; 8-; 8-; 6.29-; 4.75-; 6.41-; 5.82-;	inch inch inch inch inch inch inch inch	Calibre.  Brass IRON	Guns.		22 1.	Weight 447 993 333 447 447 993 3660 3680 815	it of Short	ot or Si qrs. 2 2 2 0	23 4 16 14 3 5 3 14 13 22 23
Number and D	ss	ion	RECA	4.58-4.2-1 3.668-1 2.91-1 10-1 10-1 10-8-6.29-8.12-6.97-4.75-6.41-6.41-5.82-3.75-6.81-1	inch inch inch inch inch inch inch inch	Calibre.  Brass.  Tron.  Tron.  Tron.  Tron.  Tron.  Tron.  Tron.  Tron.  Tron.  Tron.  Tron.  Tron.  Tron.  Tron.  Tron.  Tron.	GUNS.		22 1, 1, 3, 3, 4, 5, 5, 5, 5, 5, 5, 5, 5, 5, 5, 5, 5, 5,	Weight	cwt. 10 9 6	ot or Si qrs. 2 2 2 0 0	23 4 16 14 3 5 3 14 13 22 23
Number and D	ss	ion.	RECA	4.58-; 4'2-; 3'668-; 2'91-; 10-; 9-; 7-; 10-; 8-; 6'29-; 8'12-; 6'97-; 4'75-; 6'41-; 6'41-; 5'82-; 3'75-; 3'6-;	inch inch inch inch inch inch inch inch	Calibre.  Brass.  Iron.	GUNS.		22 1, 1, 3, 3, 4, 5, 5, 5, 5, 5, 5, 5, 5, 5, 5, 5, 5, 5,	Weight 447 993 333 447 447 993 3660 3680 815	cwt. 10 9 6 11 15 16 5 7 4 4 3 8 8 4 4 2 8 8	ot or Si qrs. 2 2 2 0	23 4 16 14 3 5 3 14 13 22 23

# ELECTORS AND VOTERS.—GENERAL ELECTION, 1882.

No. 153.—RETURN showing the Number of Electors on the Rolls of the several Electoral Districts of the Colony, as also the Number of Persons who recorded their Votes at the General Election in 1882.

· .	Electorat	es.	-		Number of Members Elected.	Number of Electors on the Roll.	Number of Persons who voted. (Not including informal votes.)	Number of Persons who recorded informal votes.	Total number of Persons who voted.
-									
Albury	***	***	•••	•••	I	1,136	731	16	747
Argyle		***	•••	•••	2	2,759	1,598	, 12	1,610
Balmain	• • •	,		••••	2	4,354	2,741	- 72	2,813
Balranald	•••	•••	•••	•••	2	3,3 <sup>8</sup> 7	*		
Bathurst	•••		•••	•.••	I	• 1,463	992	23	1,015
The Bogan	•••			•••	2	3,577	2,987	35	3,022
Boorowa	• • •	•••		•••	I	1,291	*		
Bourke	•••	•••	•••	•••	2	3,972	1,309 .	26	1,335
Braidwood	•••		•••	•••	I	1,601	*	****************	***************************************
Camden	• • •		•••	• • • •	2	3,931	2,307	28	²,335
Canterbury	•••	• • •	•••	••••	3	6,737	3,797	124	3,921
Carcoar	• • •	•••	•••	•••	. 2	2,858	1,547	19	1,566
The Clarence		•••	•••	••••	I	1,638	984	11	995
Central Cum	berland	• • • •	•••	• • • •	2	3,860	2,365	39	2,404
Durham	•••	•••	• • •	•••	I	1,489	*		***************************************
Eden	***	•••	•••	•••	2	2,740	*	•••••	***************************************
Forbes	•••	•••	•••	•••	2	2,673	1,500	23	1,523
The Glebe	•••	•••	•••	•••	ī	2,359	1,049	30	1,079
Glen Innes	•••	•••	•••	• • • •	ı,	1,860	*		
Gloucester	•••	•••	•••	•••	ı ı	1,426	<u>*</u> 995	, 12	1,007
Goulburn	•••	•••	•••	•…	I	1,657	*	******************	,
Grafton	•••	•••	•••	•••	ī	1,965	*		
Grenfell Gundagai	•••	•••	•••	•••	ī	1,550	691 . l	15 16	706
Gundagai Gunnedah	•••	•••	•••	•••	1	1,744	935		951
The Gwydir	•••	•••	•••	•••	1	2,085	804	33	837
Hartley		•••	•••	•••	ī	1,684	592	II .	603 1,087
The Hastings	 	··· Tannina	. •••	•••	2	. 2,012	1,062	25	
The Hawkesl	banu m			•••	ī	2,379	1,601	15 48 -	1,649
ens —	oury	•••	•••	•••	2	2,025	, 1,001 *	40	1,049
The Hunter	•••	•••	•••	•••	ī	2,777	#		
The Upper I	Tuntar	•••	•••		.2	1,274	518	19	537 1,667
Illawarra	Tunver		•••	•••	, I	2,668	1,652	15 .	1,007
Inverell	•••	•••	•••		ī	1,711	1,105 988.	23	1,017
Kiama		•••	•••		\ I	1,779		29 12	
The Macleay	•••	•••	•••	•••	ī	1,379 1,894	9 <sup>1</sup> 7 1,046	16	929 1,062
East Macqua			•••	•••	2	2,062	*		1
West Macqu		•••	•••	***	1	1,080	*		***************************************
East Maitlan			•••		ī	984	*	******************	***************************************
West Maitlan		•••	•••		r	1,214			
Molong	•••				1	1,859	944 866	9 17	953 883
Monaro	•••		•••		2	2,736	1,658	29	1,687
Morpeth	•••				. 1	1,162	881	23	904
Mudgee	151	•••			3	4,982	2,424	21	2,445
The Murray	•••		•••		2	2,942	1,705	40	1,745
The Murrum	bidgee		•••		2	4,876	2,632	47	2,679
The Namoi		•••			I	1,987	. 740	20	769
The Nepean			•••	]	I	1,474	1,025	15	1,040
Newcastle		•••	•••		. 2	3,372		-5	***************************************
New England	d	•••	•••		2	3,923	1,907	24	1,931
Newtown	•••	•••			2	3,923 3,812	2,409	20	2,429 5
Northumberl	and .	•••	•••		2	3,563	2,509	21	2,530
Orange	•••	•••	•••	•	2	2,702	841	. 32	873
***	•••	•••	•••	•••	2	4,546	2,648	120	2,768
	•••	•••	•••	•••	1	1,538	1,156	33	1,189
Patricks Plais	ns	•••	•••	•••	I	1,561	r,023	23	1,046
Queanbeyan		•••	•••	••••	I	1,679	809	14	823
Redfern		•••	•••	•••	3	5,947	3,499	34	3,533
The Richmon Shoalhaven		•••	•••	••••	I	2,924	1,732	47	1,779
St. Leonards	•••	•••	•••		·I	1,942	1,509	21	1,530
East Sydney	•••	•••	•••		2	3,082	1,877	49	1,926
South Sydney	···	•••	•••	•••	4	8,045	4,666	53	. 4,719
West Sydney		•••	•••	•••	4 4	7,905	4,523	191	4,714
Tamworth	•••	•••	•••	••	4 2	9,330	5,250	100 21	5,416
Tenterfield	•••	•••	•••	***	1	3,015	1,366 *		1,387
Tumut	•••	•••	•••		ī	1,385	1,119	16	1,135
Wellington	•••		•••		ī	1,054	660	24 ·	1,135
Wentworth		•••	•••		1	2,977	1,020	24 24	1,044
Wollombi		•••	•••	:::	ī	1,347 i	825	24 18	843
Yass Plains		•••	•••		ī	2,002	1,111	. 39	1,150
Young	•••	•••	•••		2	3,518	2,693	39 50	2,743
_				]_		3,3,5	-1-73		-1/43
Genera	al Total		•••		113	196,289			•

\* Not contested.

Not stated in return received from Returning Officer.

# REGISTERED ELECTORS AND VOTERS IN BOROUGHS AND MUNICIPAL DISTRICTS.

No. 154.—RETURN showing the Number of Registered Electors and Voters in the several Boroughs and Municipal Districts of the Colony, for the Municipal Year ending Monday, 5th February, 1883.

Exercise   Property   Exercise   Property   Exercise	and MUNICIPAL			Elector															he de	ii
Bonolouses		Ele	ectors e	ntitled	to	Tota	l Num	ber.	Num	ber wh	o reco	rded	Tota	l Num	ber.	Wards of Alde Election	of War ontester	f Alder cted.	ber of A senting ipality.	f Ward ipality.
Abernardin							resi-		One	Two	Three	Four	Resi-	Non- resi-		Number of for Election at last	Number Election c	Number o	Total Num men repres Munic	Number o Munic
Dash Marithained	Albury Alexandria Armidale Ashfield Balmain Bathurst Burwood Camperdown Central Illawarra Cudgegong Darlington The Glebe Goulburn Grafton Hill End Hunter's Hill Kiama	272 269 958 3,340 1,985 247 170 218 57 304 895 494 219 202 265	258 109 458 600 413 290 129 158 129 621 425 249 621 425 249 86 185	43 39 152 170 135 101 64 50 34 24 249 85 66 7 7 37	20 13 56 90 37 32 19 8 24 7 166 33 21 2 13	584 327 1,100 3,750 2,485 708 465 336 421 167 1,300 1,358 749 199 245	9 103 524 450 84 200 114 21 13 50 40 80 81 49 93 498	593 430 1,624 4,200 2,569 908 579 357 434 217 1,340 1,438 830 248 338 510	132 2,000 786  50 49  71 54 52 90	93  245 199   66 109  86 80 6	27 51 48 20 19 35 22 2 20	10  5 19  9 3  20 12	241 2,251 1,016  145 141 212 168 60 155	21  50 36   39 	262 2,301 1,052  145 180 536 212 168 60 168	3 4 4 4 3 3 1 4 4 3 4 3	3 2 3 2 1 1 1 2 1	333443333244343333	9 9 9 12 12 9 9 9 12 12 9 12 9	3 4 4 3 3 1 4 3 4 3
Municipal Districts.  West Botany.  221 78 10 7 316 10 1 316 2 2 2 2 6 1 2 2 2 6 1 316	East Maitland West Maitland Morpeth Mudgee Newcastle Newtown North Willoughby Orange Paddington Parramatta Petersham Plattsburg Randwick Redfern Richmond Shellharbour Singleton East St. Leonards St. Leonards Tamworth Victoria Wagga Wagga Wallsend Waterloo Waverley Windsor Wollongong	296 940 202 218 1,445 1,000 418 656 792 1,045 387 413 452 164 187 254 452 197 393 472 229 446 237 238	173 295 63 156 1,110 83 26 1,1187 384 313 16 143 500 45 87 106 189 189 186 187 169 186 187 169 186 187 196 214 194	41 76 24 40 200 203 203 101 124 73 200 9 44 37 128 45 50 6 93 70 18 22	26 35 12 30 84 104 19 23 108 37 41 2 55 100 31 243 31 29 46 3 345 7	254 384 2,475 261 1,003 1,382 396 220 1,132 9 239 300 755 711 374 36 497 814 323 361 329	64 	1,346 444 2,605 2,436 1,020 2,350 1,567 864 1,252 245 357 786 499 726 497 490 725 490 725 490 725 491 775 358	96 98 395  123 262 219  141  121  10 92 57.  217 124 102 98	28 88 359  463  28  36  51  564 80  10 216 83 73 53	16 29 114  12 15 147  8  22 23 44  16 29 40 13	 100 57  4 64   1 2 18  16 21 7 21 21 3	145 222 895  152 325 893  176  164 411 142  195. 177  244 639 136 187 168	3 30 24 7 3 3 3 25 11 110	145 225 925  176 332  179  167 411 153  22 195 202  244 650 246 148 168	1 1 4 3 2 3 3 4 4 3 3 4 4 1 2 3 3 3	1 32 22 3 3 3 2 1 1 1 2 2	343343233433313 322333333333	9 12 9 9 12 9 6 9 9 12 9 12 9 12 9 9 12 9 9 12 9 9 12 9 9 9 12 9 9 9 9	1 1 4 3 2 2 3 3 4 4 3
West Botany.   221   78   10   77     316                     2     2     2   6   2     1		23,851	13,189	3,758	2,078	<u> </u>	••	42,876											··-	
General Total 34,992 17,159 4,822 2,589 59,562	West Botany Bourke Broughton Creek and Bomaderry Broughton Vale Campbelltown Canterbury Carcoar Casino Central Shoalhaven Coona Coonamble Deniliquin Dubbo Five Dock Forbes Gerringong Glen Innes Gulgong Hamilton Hay Inverell Lambton Leichhardt Lismore Liverpool Macdonald Town Manly Molong Muswellbrook North Illawarra Nowra Numba Penrith Prospect and Sherwood Ryde St. Peter's Tenterfield Ulladulla Ulmarra Uralla Waratah Wellington Wentworth Wickham Yass	100 117 82 158 620 83 122 55 621 126 131 126 131 127 152 152 152 152 152 152 152 152 152 152	80 63 34 102 98 35 60 32 60 60 126 60 60 60 72 65 60 103 72 65 60 103 72 65 60 103 72 60 60 103 72 60 60 103 103 103 103 103 103 103 103 103 10	28 7 2 17 23 3 10 20 20 22 22 25 26 66 12 12 15 66 27 77 24 22 23 18 66 11 21 16 67 27 27 28 29 29 20 31 31 46 46 20 21 21 21 21 21 21 21 21 21 21 21 21 21	13 1 5 17 5 6 6 2 13 13 3 40 15 5 6 6 5 10 13 3 37 6 6 14 18 8 6 6 15 16 16 5 2 7 7 4 11 17 10	187 91 265 504 99 164 99 211 138 450 176 339 431 260 314 440 470 245 478 380 106 152 200 312 200 312 400 201 313 314 400 200 315 200 316 200 316 200 316 316 200 316 316 316 316 316 316 316 317 317 318 318 318 318 318 318 318 318 318 318	1 27 17 254 31 36 6	221  188 1188 282 282 758 200 99 456 621 244 496 181 561 387 510 323 499 473 1,231 284 280 452 239 473 1,231 284 280 452 239 473 1,231 284 280 229 391 259 109 395 259 109 395 259 210 229 391 235 315	389 32 39 32 39 61 27 75 123 168 227 33 143 31 151 60 51 58 108 184 188 61 88	35	6 6		105 299 55 75 185 58 196 230 217 229 83 180 197 90 130 58 60 94 i13 223	150	105 1899 558 44 1899 588 198 2300 2199 434 95 184 156 810 90 150 588 61 149 113 279	1		2 32 2 2 2 2 2 2 2 2 2 2 2 2 2 2 2 2 2	6 9 6 6 6 6 9 9 9 6 6 6 9 9 9 5 6 6 9 9 9 9	1
	1		-		<del></del> -			<del></del>									<del></del>			

Note.—Many of the returns were incomplete, and did not contain the desired information.

#### VACCINATION.

No. 155.—RETURN showing the Number of Persons Vaccinated by the Government Vaccinators in the Colony of New South Wales during the Year 1882.

	Une	der 1 y	ear of a	ige.	Fr	om 1 te	o 5 yea	rs.	Fre	m 5 to	10 yea	rs.	. (	Over 10	years.			Tot	al.	
Districts.	Males.	Females.	Total.	Successful.	Males.	Females.	Total.	Successful.	Males.	Females.	Total.	Successful.	Males.	Females.	Total.	Successful.	Males.	Females.	Total.	Successful.
SYDNEY AND SUBURBS	49.	81	130	129	84	80	164	163	50	30	80	74	3	3	6	. 6	186	194	380	372
COUNTRY DISTRICTS.					·															
Albury	26	29	55	55	23	40	63	63	12	9	21	21	5	10	15	15	66	. 88	154	154
Bathurst		2	2	2.	8	3	11	11	6	3	9	9	i				14	8	22	22
Bega	5 -	1	6	6	15	17	32	32	23	25	48	48	10	17	27	26	53	60	113	112
Bombala	6	7	13	13	26	26	52	52.	24	24	48	48	32	.39	71	71	88	96	184	184
Burrowa	2	1	. 3	2	12	17	29	20	16	20	. 36	21	١		٠		30	38	68	43
Deniliquin	15	12	27	24	7	6	13	11	1	2	3	3	l				23	20	43	38
Gundagai	3	1	4	4	4	3	7	7	10	11	21	19	50	· 9	59	53	67	24	91	83
Kempsey (West)					1	2	3	- 3	6	4	10	10				l	7	6	13	13
Maclean	4	5	9	9	12	11	· 23	23	8	7	15	15					24	23	47	. 47
Mudgee	100-	93	193	193	123	138	261	261	114	87	201	201	55	60	115	115	392	378	770	770
Murrurundi					1		1	1	5	2	7	7					6	2	8	8
New England and Gwydir	4	14	18	14	32	21	53	48	58	55	113	111					94	90	184	173
Penrith	1	1	2	2	11	6	17	17	19	8	27	27					31	· 15	46	46
Rylstone					5	7	12	12	. 5	4	9	9	<b></b>			Ĭ	10	11	21	21
Tooma and Tumberumba	7	5	12	12	7	5	12	11	5	5	10	8	l	1	1	1	19	16	35	32
Wagga Wagga	10	12	22	22	13	9	22	22	4	12	16	16		l 		l	27-	33	60	60
Wollombi					2	1	3	3	4	3	7	7				ŀ	6	4	10	10
Total for the Country }	183	183	366	358	302	312	614	597	320	281	601	580	152	136	288	281	957	912	1,869	1,816

#### SUMMARY.

· ·	Un	der 1 y	ear of a	ige.	Fŗ	om 1 to	5 year	rs.	Fre	om 5 to	10 yea	113.		Over 10	) years.			Total	i.	
	Males.	Females.	Total.	Successful.	Males.	Females.	Total.	Successful.	Males.	Females.	Total.	Successful.	Males.	Females.	Total.	Successful.	Males.	Females.	Total.	Successful.
Sydney and Suburbs Country Districts	49 183	81 183	130 366	.129 358	84 302	80 312	164 614	163 597	50 320	30 281	80 601	74 580	3 152	3 136	6 288	6 281`	186 957	194 912	380 1,869	372 1,816
Total for the Colony	232	264.	496	487	386	392	778	760	370	311	681	654	155	139	294	287	1,143	1,106	2,249	2,188

#### ADDITIONAL VACCINATION RETURN FOR 1881.

RETURN showing the Number of Persons Vaccinated by the Government Vaccinators in the Colony of New South Wales during the Year 1881—(the reports for which were received too late to be included in the Return for that Year).

	Uno	ler 1 ye	ear of s	ge.	Fr	om 1 to	5 year	rs.	Fre	om 5 to	10 yea	ırs.		Over 10	0 years	• :			tal.	
Districts.	Males.	Females.	Total.	Successful.	Males.	Females.	Total.	Successful.	Males.	Females.	Total.	Successful.	Males.	Females.	Total.	Successful.	Males.	Females.	Total.	Successful.
Grafton	3	1	4	4	22	22	. 44	44	27	41	68	68			l	] ·	52	64	116	116
Muswellbrook and Merton	2.	1	3.	3	7	12	19	19	7	3	10	10	l l			· 	16	16	32	32
Newcastle	29	24	53	49	90	78	168	158	60	57	117	115	ا ا			٠	179	159	338	322
Parramatta	2	3	5	5	10	10	20	20	5	10	, 15	15					17	23	40	40
Penrith	2	2	4	- 4	27	20	47	47	7	6	13	13					. 36	28	64	64
Urana	i.	i	2	2	3	3	6	6		5	5	5	ا ا				4	9	13	13
Tamworth	· 20	12	32	32	78	74	152	152	56	60	116	116	13	12	25	25	167	158	325	325
Wollongong	1		1	1	8	8	16	16	15	14	29	29	25	37	62	62	49	59	108	108
Total	60	44	104	100	245	227	472	462	177	196	373	371	38	49	. 87	87	520	516	1,036	1,020

LAND SALES.

No. 156.—RETURN of Lands Sold in the Colony of New South Wales, otherwise than Conditionally, in the Year ended 31st December, 1882.

Districts.	G		Lo	ts.				Area.		Motal Dries	Deposits
Districts.	Counties	Town.	Suburban.	Country.	Total.	Town.	Suburban.	Country.	Total.	Total Price.	forfeited.
SETTLED DIS	TRICTS.	No.	No.	No.	No.	a. r. p.	a. r. p.	a. r. p.	a. r. p.	£ s. d.	£ s. d.
•••••	Argyle	. 20	25	8	53	4 2 384	142 3 21	296 I O	443 3 0 <sup>3</sup> 4	6,242 17 7	29 19 8
	Bathurst			10	, 10	[		1,295 1 0	1,295 1 0	1,760 6 3	
•••••	Bligh	1		8	8		************	533 I O	533 1 0	615 6 3	
	Brisbane	ĭ	1	бr	63	0 3 14		7,845 3 0	7,846 2 14	9,932 11 3	<b></b>
***************************************	Camden	1 2		. 9	44	18 3 26		492 3 0	511 2 26	1,242 19 6	
	Cook		4	14	79	58 0 37	38 I 30	447 2 4	544 o 31	2,886 12 3	
·····	Cumberland	1		6	39	8 0 331		232 0 0	240 o 33½	781 15 O	
***************************************	Durham			. 54	54	0 0 332		7,869 0 0	7,869 0 0	8,799 12 6	
***************************************	Commission			24		IO I 27		587 0 14½	597 2 1½	884 7 6	
***************************************	Clarenten	1	• • • • • • • • • • • • • • • • • • • •	6	45 6		***************************************	117 3 74	117 3 74	176 1 6	
*****	J 777	•	•			************		, , , ,		•	
	Vina				۳۵	75 2 28	142 0 18	707 I O	865 1 6	1,628 14 7	***********
••••••	36.		9		52 61	15 3 28 18 0 0			•		
••••••	Manna	1 -0	3	22		1 .1	13 0 0	// 0	1,021 3 0 815 2 27 <sup>1</sup> / <sub>4</sub>	2,404 19 6	
	MT111	<b>I</b>	7	9	34	5 3 174 8 o o	39 3 10	, , , , , , , , , , , , , , , , , , ,		1,497 2 4	***********
	Northumberland	6	2	12	30		2 ·2 18	566 o o	576 2 18	807 18 6	***************************************
	Phillip	. 5	42	24	. 71	0 3 36½	443 I 22	144 0 373	588 2 16 <del>1</del>	1,310 9 9	
•••••••••••••••••••••••••••••••••••••••	Roxburgh			. ,7	7		,	176 0 0	176 0 0	265 0 0	
***************************************	St. Vincent			13	24	5 1 24	•••••	52 0 0	57 1 24	450 15 0	
***************************************	Wellington	. 4	I	28	33	I 2 26	18 1 0	706 0 0	725 3 26	972 18 9	
***************************************	Westmoreland	. 9		16	25	4 1 36	***************************************	319 2 0	323 3 36	488 19 6	
Total, Set	TLED DISTRICTS	303	93	342	738	161 2 231	840 1 202	· 24,148 I 23½	25,150 I 27½	43,149 7 6	29 19 8
PASTORAL DI	STRICTS								<del></del>		
1 4 3 3	1 Romono					1	ł				ĺ
	Doone on James					**********		375 0 0	375 0 0	620 15 O	
ł	Dololoh			4.	4	•••••	***************************************	0,0	375 0 0 40 0 0		• • • • • • • • • • • • • • • • • • • •
į	1771		•••••	_		•••••		•	•	40 0 0	••••••
	177	1		•••••			***************************************		******	*******	••••••
<b>.</b>		1 -						740.00	T40 0 0		
	Fitzgerald	• • • • • • • • • • • • • • • • • • • •	•••••	2	2	••••••		140 0 0	140 0 0	152 10 0	********
	Irrara		*******	•••••					,		
	Killara	1		I	I			40 0 0	40 0 0	40 0 0	
	Mootwinge	1	,	2	2		•••••	700 0 0	700 0 0	700 0 0	
	Poole			• •••••	••••••					16 6 -	***************************************
ļ	Ranken		••••	10	10			1,592 1 0	1,592 1 0	. 1,946 6 o	•••••
	Tandora	•			•••••		••••••••••••••••••••••••••••••••••••••				
i	Thoulcannia			. І	I			40 0 0	40 0 0	50 0 0	••••••••
	Tongowoko	•]			• • • • • • • •						*****
	Ularara	• • • • • • • • • • • • • • • • • • • •								*******	
1	Werunda								•••••		•••••
	Woore			1	I			120 0 0	120 0 0	120 0 0	
'	Yancowinna			I	· I			213 0 0	. 513 0 0	266 5 0	
1 '	Yangnulgra			4 ¦	4	· · · · · · · · · · · · · · · · · · ·	••••	231 0 0	231 0 0	231 0 0	••••••••••••••••••••••••••••••••••••••
	Yantara	.[		2	2			190 0 0	190 0 0	195 0 0	**********
i	Young	i	4		14	500	4 0 36		9 0 36	1,326 10 0	
Albert and Warrego	Landsborough										
Bligh	Francis				13			3,591 0 0	3,591 0 0.	4,241 15 0	**********
	Gowen	1 .	4	48	56	2 0 0	28 1 23	10,100 2 0	10,130 3 23	12,478 7 9	*************
	Leichhardt	1 .	·	34 <sup>I</sup>	34 I			86,911 3 30	86,911 3 30	107,401 11 0	
1.	Lincoln			13	13			1,319 3 0	1,319 3 0	1,579 1 0	
	1			- 0				70.7 0 -	/0 / 0	1017 -	

# LAND SALES—continued. No. 156 (continued).—RETURN of Lands Sold, otherwise than Conditionally, &c.—continued.

The Lands	<i>a</i>		Lo	ts.				Area.		matal Daire	Deposits
Districts.	Counties.	Town.	Suburban.	Country.	Total.	Town.	Suburban.	Country.	Total.	Total Price.	forfeited.
PASTORAL DISTRIC	IS—continued.	No.	No.	No.	No.	a. r. p.	a. r. p.	a. r. p.	a r. p.	£ s. d.	£ s. d.
Bligh—continued	Napier			5	5		· 1	320 0 0	320 0 0	400 0 O	
Bligh and Wellington	1 ~ *			229	220			53,576 I O	53,576 I O	64,253 10 9	,
Clarence	l TD 11			5	. 5			263 0 0	263 0 0	263 0 0	•••••
	01	19	13	11	43	9 2 I	24 2 0	749 2 35	783 2 36	1,234 2 5	100
	i m:	1	_	173	. 173	-		15,299 I O	15,299 1 0	16,350 1 3	
	l 10	2	2		129	I 0 0	4 2 25	14,438 0 0			**********
Clarence and Macleay	1 73.4			125	2		4 <sup>2</sup> 35		14,443 2 35 380 0 0	******	*************
	l are	•••••		1		**********	************	•		**************	• • • • • • • • • • • • • • • • • • • •
Clarence and New England	Clive			33	33	••••••	•••••	1,571 0 26	1,571 0 26	•••••	l
•	Drake	•••••		93	93			6,815 3 0	6,815 3 0	•••••	•••••
m	Gresham	• • • • • • • • • • • • • • • • • • • •		2	2	**********	••••••	171 0 0	171 0 0	*******	**********
Darling	Caira	2	•••••	7 I	73	100		20,651 2 0	20,652 2 0	••••••	•••••
	Kilfera	•••••••		52	52	••••		9,765 I O	9,765 r o		•••••
	Manara	•••••	*******	13	13			3,480 3 0	3,480 3 0	3,480 15 0	• • • • • • • • • • • • • • • • • • • •
	Menindie	•••••	•••••	2	2			640 0 0	640 0 0	- 800 0 0	
	Perry			I	I		•••••	228 0 0	228 0 0	285 0 0	
-	Taila			2	2			405 0 0	405 O O	405 0 0	••••••
	Tarn			10	10			2,298 I O	2,298 I O	2,813 12 3	
	Wentworth	18	I	31 .	50	900	2 3 20	7,157 1 0	7,169 0 20	7,915 19 0	
	Windeyer			4	4			780 0 0	, 780 o o	780 0 0	
Darling and Albert	Livingstone			7	7			778 o o	778 o o	882 10 0	
Gwydir	Benarba			213	213	<b></b>		. 43,977 0 0	43,977 0 0	53,373 3 9	
	Burnett	. 29	40	249	318	11 0 36	17 1 10	27,000 3 0	27,029 I 6	36,894 0 11	2 7 0
	Courallie			223	223			42,601 3 0	42,601 3 0	51,837 10 <b>o</b>	
	Murchison		•••••	65	65		***************************************	7,780 0 0	7,780 0 0	9,082 18 9	
	Stapylton		• • • • • • • • • • • • • • • • • • • •	135	135	***************************************		32,586 I O	32,586 I O	39,926 0 0	
Gwydir and New England				63	63	•••••		12,301 0 8	12,301 0 8	13,845 11 0	
T 11	ו ומד	1 .	1	- 103	` 107	1 2 38		19,377 2 0	19,379 0 38	23,727 4 8	
Lachlan	TO1 1 7	4		21	21	_		,,,,,,		700	••••••
	Danislan				100	***********					
	(V)		18	75 80	l .	12 2 I	00	71 2		19,492 11 4	
	Clarendon	5	1		103 86	2 1 35	88 r 7	9,746 2 15	9,837 1 17	11,950 16 7	2 12 9
•	Cooper			86			*************	21,315 3 30	21,315 3 30	22,183 4 5	••••
•	Dowling	45	********	21	66	23 0 19		4,961 0 0	4,984 0 19.	6,389 8 9	
•	Forbes	••••••	•••••	23	23			3,121 3 0	3,121 3 0	3,717 9 9	•••••••
	Franklin		• • • • • • • • • • • • • • • • • • • •	59	59	•••••		25,176 3 0	25,176 3 0	28,927 18 9	
•	Gipps		••••••	55 36	55			10,749 1 0	10,749 1 0	11,937 12 6	•••••
•	Harden	82	13	36	131	38 2 134	83 2 8	1,405 2 0	1,527 2 214	3,495 4 3	*************
	Monteagle	.] 5	14	74	93	2 0 4	26 2 3 I	2,067 0 14	2,095 3 9	2,866 15 5	4 15 0
	Mossgiel	•••••	•••••	44	44			10,566 г о	10,566 г о	11,468 5 0	
	Mouramba			l '9	9			1,680 o o	1,680 0 0	1,680 0 0	
	Nicholson		*******	98	98			23,897 r o	23,897 I O	29,391 7 6	
	Sturt	6	•••••	- 8o	86	300		22,301 2 0	22,304 2 0	27,137 8 2	
	Waljeers			9 r	91			26,425 I O	26,425 I O	31,014 2 6	
Lachlan and Murrumbidgee	l mar " n	22		94	116	5 2 0		27,140 3 0	27,146 I O	33,266 17 11	
Liverpool Plains	i			5 r	51			9,736 1 0	9,736 I O	10,742 1 3	
•	Buckland	I		33	34	0 2 0		3,368 0 0	3,368 2 0	3,890 15 4	
	Darling	37	3	26	66	19 2 12	7 0 35	3,416 0 29	3,442 3 36	4,505 5 1	
•	Denham	3/		51	51	19 2 12	/ 0 33	9,867 3 0	9,867 3 0	11,954 3 9	
	Jamieson		,	56	56			9,406 2 0	9,406 2 0	11,319 4 1	
*	Nandewar		/	51	5°				5.1		
	Parry		1			1 .					
	Parry	. I	*******	23	24	100	*************	6,587 3 0	6,588 3 0	6,642 15 0	

LAND SALES—continued.

No. 156 (continued).—RETURN of LANDS Sold, otherwise than Conditionally, &c.—continued.

ĺ				Lo	ots.		1		Area.		ı	Deposits
	Districts.	Counties.	Town.	Suburban.	Country.	Total.	Town.	Suburban.	Country.	Total.	Total Price.	forfeited.
12	PASTORAL DISTRICTS—continued.		No.	No.	No.	No.	a. r. p.	a. r. p.	a. r. p.	a. r. p.	£ s. d.	£ s. d.
25	Liverpool Plains—continued	Pottinger			119	119		•••••	15,119 3 8	15,119 3 8	17,770 4 6	••••
		White			, 2	2	•••••	************	365 0 0	365 o o	456 5 0	•••••
13	Liverpool Plains and New England	Inglis	1		<u>1</u> 3	I3		*************	867 1 0	867 1 0	1,003 7 6	
H	<b>i</b>	Dudley	1		3	26	12 1 14		90 0 0	102 1 14	1,311 15 0	
	75.	Raleigh			I	2	0 2 0		38 0,0	38 2 0	57 12 6	••••
	Monaro	Auckland		5	6	15	1 2 10	55 1 0	271 2 0	328 1 10	677 2 6	***********
		Beresford	1	20	19	* 39	***************************************	50 0 0	1,324 3 0	1,374 3 0	3,042 17 6	***************************************
		l To 15	1	********	3	3	••••••	******		180 0 0	212 10 0	
	·	Wallage	1		19 21	19 21	***************************************		985 3 0	985 3 0	1,516 1 3	•••••
		Wellesley	-0		26	1	9 0 0		1,387 0 35	1,744 0 0	2,037 18 9 2,343 18 11	***************************************
	Murrumbidgee	n ı *	1		66	44 66	9 0 0		16,165 0 30	16,165 0 30		••••
ì	Murrumbiagee	Buccleuch	1		14	14			1,016 0 30	1,016 0 30	19,930 15 10	
Į		Cadell	_0		45	63	900		11,562 2 0	11,571 2 0	1,214 11 3	106
	, ·	Denison	3		40	57	7 0 11		8,660 3 16	8,667 3 17½	11,065 9 1	
		Goulburn	1		17	46	14 2 0		2,183 2 25	2,198 0 25	2,823 3 6	
	•	Hume			60	79	920		12,510 2 30	12,520 0 30	15,717 1 10	
ı		Mitchell	1 -		38	38			4,883 0 0	4,883 0 0	6,108 I o	
- 1		Selwyn	1	9	17	26		3 <sup>2</sup> 3 35	1,705 0 0	1,737 3 35	2,303 2 0	
		Townsend	22		253	275	10 2 0		52,242 3 344	52,253 I 34 <sup>1</sup> / <sub>4</sub>	60,430 16 8	
		Urana	32		64	96	25 0 12	• • • • • • • • • • • • • • • • • • • •	12,899 0 0	12,924 0 12	16,180 13 5	i
ļ		Wakool	-		171	171			45,920 I O	45,920 I O	55,880 18 6	
ľ		Wynyard	1 .	4	. 25	33	1 3 11	4000	2,101 2 13	2,143 1 24	2,553 0 7	
	New England	Clarke			10	ΪO			1,025 0 0	1,025 0 0	1,099 5 0	
- 1	Ŭ	Gough		11	93	104		277 0 0	9,021 3 27	9,298 3 27	11,285 16 5	
i		Hardinge			II	11	••••••	************	925 1 0	925 1 0	1,155 13 9	
ľ		Hawes			17	17	•••••	• • • • • • • • • • • • • • • • • • • •	1,259 3 0	1,259 3 0	1,610 3 9	
į	' '_	Sandon			. 76	76	••••		3,982 0 0	3,982 0 0	5,312 10 7	
I	New England and Macleay	Vernon			45	45	••••••	•••••	5,649 2 30	5,649 2 30	7,032 4 3	
,	Warrego	Cowper	•••••••		6	6	•••••••	************	1,270 0 0	1,270 0 0	1,270 0 0	
ı		Culgoa			I	I		•••••	. 60 0 0	60 0 o	60 O O	
		Finch			106	106	••••••	******	21,000 0 0	21,000 0 0	23,567 12 6	
I		Gunderbooka	··  4	••••••	I	_5	200	••••••	40 0 0	42 0 0	340 0 0	•••••
		Narran	l .		51	. 51	************	••••••	14,410 0 0	14,410 0 0	17,955 0 0	•••••
ı		Robinson			6	26	10 0 0	•••••	472 0 0	482 0 0	876 0 0	
- 1		Yanda			I	1	**********	******	60 0 0	60 0 0	60 0 0	
•	Warrego and Wellington	Canbelego	,	••••	3	3	26 0 0	6	765 0 0	765 0 0	791 4 0	
- 1	Wellington	Ashburnham	1	12	73	144	26 0 9	61 1 15	846 3 313	934 1 15½	2,629 7 3	2 10 0
- 1		Clyde		••••••	73 85 38	85 38		*************	21,946 3 0	21,946 3 0 9,556 3 0	25,599 I 3 10,881 II I	•••••
- 1		Cunningham	ľ	•••••	36	8	•••••	•••••	9,556 3 0	7,00	'-	***************************************
	•	Q . 11		2	6	8		0 3 30	, ,, ,	-11-2	-, , ,	· • • • • • • • • • • • • • • • • • • •
I		Manusania	1	}	19	19			352 3 0 3,752 2 0	353 2 30 3,752 2 0	395 0 0 4,690 12 6	
ı	•	Onlan	1.		72	72			16,866 3 0	16,866 3 0	20,478 13 0	
1		Kennedy			72	. /-			40 0 0	40 0 0	50 0 0	
		•		<del></del>		6,136	287 2 163		l			i
Ţ	Total, Pastoral Di		1 .	175	5,374	738	161 2 23½	805 I 5 840 I 20½	1,003,755 1 15%	1,004,848 0 372	1,209,447 7 7 43,149 7 6	14 5 3
Ì	Total, Settled Dis	TRICTS	303	93	342	/30	201 2 232	040 1 202	24,148 I 23½	25,150 1 27½	43,149 7 6	29 19 8
	GENERAL T	OTAL	890	268	5,716	6,874	449 I 01	1,645 2 25½	1,027,903 2 394	1,029,998 2 25	1,252,596 15 1	44 4 II

# STATISTICS—1882.

#### LAND SALES—continued.

No. 157.—DECENNIAL RETURN of LANDS Sold otherwise than conditionally.

Year.		, Extent	of Land Sold.	•	Total Price.	Total Amount actually received in
rear.	Town Lots.	Suburban Lots.	Country Lots.	Total.		the Year, inclusive of Conditional Purchases and Interest on same, &c.
	a. r. p.	a. r. p.	a. r. p.	a. r. p.	£ s. d.	£ s. d.
1873	487 2 143	1,834 3 6¾	386,877 3 154	389,200 0 37 <sup>1</sup> / <sub>4</sub>	409,337 12 5	845,410 8 1
1874	621 2 221	2,089 2 35\\\\	700,046 2 33%	702,758 <b>o</b> o	735,766 12 0	*1,111,040 19 2
1875	490 2 312	3,415 0 24½	1,131,368 0 13	1,135,273 3 29	1,171,937 16 3	†1,760,570   9   7
1876	691 o o½	4,358 2 10½	1,868,009 3 114	1,873,059 1 223	1,971,292 8 3	2,513,403 13 0
1877	548 3 14	1,522 2 211	2,148,687 2 36½	2,150,759 0 19	2,196,922 4 8	2,967,857 2 I
1878	710 0 9½	1,586 2 234	1,208,395 3 12½	1,210,692 2 5¾	1,441,004 3 1	2,076,011 7 1
1879	455 I 19 <del>1</del>	2,049 0 223	474,689 3 13	477,194 1 15	590,368 3 7	1,386,687 1 6
1880	$516 \ 3 \ 38\frac{1}{2}$	1,920 2 241	623,674 3 15 <del>3</del>	626,112 1 384	722,732 17 2	1,382,026 3 8
1881	623 0 161	2,769 2 31	1,325,513 3 313	1,328,906 2 <b>3</b> 9 <sup>1</sup> / <sub>4</sub>	1,484,897 10 6	2,483,338 4 3
1882	449 I IO4	1,645 2 25½	1,027,903 2 39 <sup>1</sup> 4	1,029,998 2 35	1,252,596 15 1	2,455,041 1 5

\* This amount is exclusive of refunds to the amount of £52,531 2s. 4d t Do. £57.038 7s. Id.

#### CONDITIONAL PURCHASES.

No. 158.—RETURN showing the number of Acres sold conditionally in the Years 1862 to 1882 inclusive, together with the amount realized for deposit, for balance of purchase money, for interest, and the gross amount realized in each Year.

V	Sold (	Conditionally.	•	Amount realized.		Gross Amount
Year.	Number of Selections.	Area.	For Deposit.	For Balance of Purchase Money.	For Interest.	realized.
1862 to 1872	45,497	a. r. p.	£ s. d. 899,744 8 74	£ s. d.	£ s. d.	£ s. d.
. 1873	13,417	1,391,719 0 0	347,930 0 0	38,354 0 4	54,402 3 3	440,686 3 7
1874	14,510	1,586,282 0 0	396,570 10 0	43,642 14 6	63,344 8 г	503,557 12 7
· 1875	14,517	1,756,678 0 0	439,169 11 1	58,647 2 10	75,918 14 10	573,735 8 9
1876	12,654	1,984,212 0 0	496,053 8 2	68,834 <u>1</u> 5.	99,328 14 8	664,216 4 3
1877.	12,009	1,699,816 0 0	424,954 0 0	71,852 15 6	126,657 8 9	623,464 4 3
1878	12,602	1,588,247 3 18	398,728 11 1	*7°,835 5 5	160,581 1 1	630,144 17 7
1879	7,540	924,136 1 0	232,285 2 9	.†124,161 15 1	171,147 17 11	527,594 15 9
1880	8,583	1,147,001 2 39	293,112 17 7	‡155,452 7 O	204,634 2 7	653,199 7 2
1881	14,220	2,329,202 0 15	592,965 16 1	§221,555 18 10	253,356 14 0	1,067,878 8 11
1882	14,607	2,392,219 3 0	621,617 1 11	239,587 I3 O	287,526 13 9	1,148,741 8 8
Total	170,156	20,398,492 3 4	5,143,131 7 34	1,254,259 13 1	1,687,131 6 11	8,084,532 7 34

\* Includes £23,774 16s. 9d. on account of Instalments

,, £87,131 58. 6d. ,, £113,603 18. 0d. ,, £120,546 178. 1d.

# LANDS GRANTED.

No. 159.—RETURN of Lands set apart for Public Purposes in the Year 1882.

County.	Place.			Grants 0 acres.	100	of Grants acres and over.	County.	Place.	N un	io. of Grant der 100 acr	ts es.	100	of Grants acres and over.
		No.		Area.	No.	Area.	-		Ν̈́ο.	Area.		No.	Area.
SETTLED	DISTRICTS.		a.	r. p			Other parts of t	he Colony-contd.		a. r.	p.		acres.
Argyle	Moid Creek Mullengullenga	1		0 0	l.		Buccleuch Buckland	Brungle			0		
Bathurst	Bathurst	. 1	1	3 30			Burnett	Warialda	١	1			105
	Cowra	1	1	2 0	1		Cadell	Bunaloo	١	2 0		•••	
	Glenlogan Spring Hill	I		0 0				Mathowra Moama		1	8	•••	• • •
	Spring Mount	1		0 0	- 1		jClarence	Brushgrove	···	1	0 0	•••	
Dl: "l.	Walli	I	1	0 0	ł	• • • • • • • • • • • • • • • • • • • •		Lawrence			32 <del>1</del>		
Bligh Brisbane	Wolloman Lower Wybong	I	1	0 0			Clarendon	Sweeney Creek Milla Milla	•••	0 1	I	•••	****
Camden	Fitzroy	1	8	ı 8			Olar Olicion,	Wallace Town		2 0	0		
Cumberland	Wattamolla	I	1	0 0			Ori-	Yathella	Ì	2 0	0	•••	
Cumberiana	Randwick		_	0 8 0 22	- [ ' '		Clive	Stanbrook	•••	1	0	•••	
	do	1		0 23	71		Courallie	Binneguy	١	I O	8		
•	Watson's Bay	I		2 13			Cowper	Bourke		0 2	0		
Durham	La Perouse Aberdeen			0 0 0 17	1	•••	Darling Dowling	Manilla	•••	1	16		
	Musclebrook	1		2 17			Drake	Tabulam		7 2	0	•••	
	Oakendale	l r	1	1 23		•••	Ewenmar	Collie	١	I 2	0		
Georgiana	Jarrilbah Binda	I		0 0 I 39			Forbes	Gooloogong	٠	2 0	0		
	Rockley	1		I 0	1			Morongla	۱		0	• • • •	
Gloucester	Tuena	. 1		2 0	1		Gordon	Cundumbal	١	2 0	0	•••	
Gloucester	Bullah Dellah Glenmore			2 0			Gough	GlencoeInverell	٠	2. O I I 2	0	•••	
	Larry's Flat			0 0				do		6 0	8	•••	
77:	Toucaree	I	_	3 37		***		do		I 2	0		
King Macquarie	Crookwell Landsdowne	I	1	2 0			Goulburn	do Bowna			32	•••	
Murray	Michelago	I		0 0	1		ĺ	Albury	···	8 I 5 0	8		
	Sutton	ı		0 0			Gowen	Bective	١		0		
Northumberland.	Queanbeyan	I		0 0			Harden	Coonabarabran Wallendbeen	٠	1	0	•••	
,	Lake Macquarie	r		1 39			Landon	Burra Creek		2 0	0		
	Murray's Run	I		0 0	<b>\</b>	<b>.</b>		Binalone	l	1 0 3	32		
	Onebygamba Pokolbin	I	1	I 27 O O				East Callinga Murrumburrah		2 0	0	•••	
	Rothbury	1	5	3 36	<u>1</u>		Hume	Quat Quatta		2 0	0.	•••	
Phillip	Gulgong Moolarben	I		0 0		•••	Inglis	Weibo		F .	0		
Roxburgh	Tabrabucca	1	1	0 0			Lincoln	Woolomal		2 0	0	•••	::•
	Box Ridge	\ I	_	0 0	¦			Spicer's Creek		2 0	0		
	Coolamegal Ryde	1 1		3 3 <sup>2</sup>			Leichhardt	Murrumbidgerie Coonamble	•••	i	0	• • •	•••
	Rylstone	1	1	2 20				do			. 1	•••	225
St. Vincent	Reidsdale Bateman's Bay	I		I 2			Monteagle	Boorowa					200
	Nowra	I		2 0				Cudgell Creek   Grenfell		10 O	0	•••	•••
Wellington	Gulgameree	1	2	0 0				Marina		2.0	0	•••	•••
	Wellington Tannabutta	I		2 0			Menindie	Woodonga Menindie		l	٥	•••	
	Towac		_	0 0			Murchison	Green Flat		2 0		•••	320
İ	Wellington	1	1	0 0			i	Hall's Creek		2 0	0		
	'dodo	I		0 4			Nandewar	Eulah Creek		į.	0	•••	110
Westmoreland	Brisbane Valley	ī	2	0 0				do	•••		0		
	Harvey's Flat Mayfield	1	2	0 0			Nicholson Oxley	Hillston North		_	0	•••	•••
' ]	Oberon		I	3 32			OAIOy	. Warrendo			0		•••
	Swallow's Nest	1	2	0 0				do	·	0 2	ŏ		
Total, Seti	tled Districts	61	289*	2 I	l		Parry Pottinger	Hanging Rock			0		•••
					-		000mg0r	Meriwaul			0		•••
Other parts of th	ie Colony—						Richmond	Weetalaba		5 0	0		
Ashburnham	Carrawabong		2	0 0				Coraki		•	0	:::	• • • •
	Coffee Hill		1	2 0			Robinson	Cobar		5 1	8		
	Gorman Hill Molong		2	0 0 2 I			Rous	Casinodo		3 2 1	- 1		,
	Parkes		7	2 0				South Gurdarunba		×	0		
Auckland	Trageree		2	0 Ö		;	Sandon	Dumareque		3 . 3	6		
	D:112		0.			173a. 2r.	Townsend	UrallaBrassi			8		
`	Walgett					147a.		Conargo			0		
Beresford	Cooma		' 6 2	0 0	<i>:.</i>		•	Deniliquin		I 0 20			•••
Bland	Temora		18	3 24	:	(		Tuppal Station		2 0 0	0		•••
Bourke	Malebo		2 2	0 0	<b></b>		TT	South Deniliquin		2 I I	1		•••
				0 20	1		Urana	Colombo	- 1	2 0 0	o l		

# STATISTICS-1882.

#### LANDS GRANTED—continued.

No. 159 (continued).—RETURN of Lands granted for Public Purposes—continued.

County.	Place.		o. of Grants er 100 acres.	100 a	of Grants cres and over.	County.	Place.		o. of Grants der 100 acres.	100	of Grants acres and over.
		No.	Area.	No.	Area.	4		No.	Area.	No.	Area.
	he Colony—contd.  Burrenbucco Church Creek Lord's Hill Nimmitabel		2 0 0			Wynyard - contd.	he Colony—contd.  Wondalga Yaven Yaven  ts under 100 acres	<u></u>	200	7	1280a. 2r.
Wynyard	Alfredtown	 	2 0 0 I 2 0 2 0 0			Total of Set	ts 100 acres and over tled Districts under	61	1280 2 0 289 2 1 1969 0 28		

# LANDS ALIENATED AND UNALIENATED.

No. 160.—RETURN showing the areas ALIENATED and UNALIENATED in each of the following Counties, which comprise the Old Settled Districts of New South Wales, now First-class Settled Districts, on the 31st December, 1882.

Coun	ties (wh	ich com	prise the C	ld Sett	led Dist	ricts of l	New Sou	th Wales	s). 		Area Alienated.	Area Unalienated.
	•		٠					•			Acres.	Acres.
Argyle		•••	•••	•••	•••	· •••	•••	•••	•••		420,812	828,468
Bathurst	•••	•••			•••	•••	•••	•••	•••		503,004	687,396
Bligh			•••	•••	•••	•••	•••		•••	•••	270,192	806,928
Brisbane	•••	•••	•••	•••	•••	•••			•••		460,311	1,040,009
Camden	•••	***	•••	•••	•••	•••	•••	•••	•••	•	432,207	1,048,113
Cook	•••	•••	•••	<b></b>	***	•••	···.	***	***		168,536	881,624
Cumberland	•••	•••	•••	•••	•••	•••		•••	•••		497,282	417,598 -
Durham		•••	•••		•••	•••	•••	· *	•••		889,713	465,487
Georgiana	•••		<i></i>			•••					431,189	800,331
Gloucester	•••		•••	•••		•••		·	•••		738,866	1,155,534
Hunter			•••		•••	•••		•••			85,111	1,230,729
King		•••			•••	• •••	•••		•••		163,964	976,036
Macquarie			•••		.***			·	•••	•••	177,259	1,348,501
Murray			•••	•••	•••	•••	***	•••	•••		408,414	1,028,826
Northumberl	c and	•••	•••	•••	•••	•••	•••	•••	•••		483,000	1,016,040
Phillip	•••	•••	•••	···		•••	•••	•••	•••		135,010	900,040
Roxburgh	•••			•••	•••	***	•••	***	•••		192,715	779,445
St. Vincent	•••	•••	•••	•••		,	• •••	•••			348,461	1,385,299
$\mathbf{W}$ ellington	•••	•••	•••	•••				•••			231,911	828,089
Westmorelan	d	•••	••• .	•••	•••	•••	•••	•••			108,438	1,151,162
			Total			•••		***			7,146,395	18,776,255
								•		Ì	•	

#### LANDS-continued,

#### LANDS ALIENATED AND UNALIENATED.

No. 161.—RETURN showing the areas Alienated and Unalienated in each County in the remaining portion of New South Wales, on 31st December, 1882.

(Comprising of	Count the ro the C		g portion		Area Alienated.	Area Unalienated.	(Comprising the	ounties e remain e Colony	ning porti	on	Area Alienated.	Area Unalienateo
					Acres.	Acres.		,			Acres.	Acres.
	•				98,863	1,252,817	Kennedy				6,261	1,061,570
rrawatta shburnham	•••				57,754	1,447,526	Kilfera				15,387	1,018,853
		•••			65,819	1,101,541	Killara		****	[	1,920	1,697,920
	•••	•••		•••	32,007	1,309,433	Landsborough	•••	•••	•…	2,297	1,185,54
	•••	•••	***	•••	06-	1,361,920	Leichhardt Lincoln	•••		•••	158,067 41,627	1,961,61; 1,328,61
enarba eresford	•••	•••	***	••••	89,265 49,634	1,620,735 851,486	Lincoln Livingstone	•••			4,769	2,340,19
eresiora Sland		•••	•••		161,449	1,425,751	Manara	•••			12,704	2,542,81
laxland			***		31,086	2,536,594	Menindie				2,129	1,513,39
ooroondarr			•••		375	1,455,625	Mitchell	•••		•••	146,806	744,07
ourke	•••	•••	•••	••••	126,511	1,092,049	Monteagle	•••		•••	46,771	837,70 2,190,61
Boyd	•••	•••	•••		499,747	442,333	Mootwinge Mossgiel	•••			750 44,036	2,605,56
Buccleuch Buckland	•••	•••	•••		28,502 387,409	811,178 668,491	Mouramba				1,820	1,507,30
Buller	•••	•••			7,602	901,758	Murchison	•••			72,228	1,136,09
Burnett		•••			163,614	1,124,386	Nandewar				88,871	740,56
adell	•••	•••	•••		272,194	291,006	Napier	•••			64,361	693,39
laira	•••	•••	•••	•••	300,968	1,281,112	Narran			••••	19,433 21,056	2,284.56
Canbelego	•••	•••	•••	•••	4,164	1,531,836 931,428	Narromine Nicholson	•••			175,617	1,163,90
Clarke Clarence			•••		10,652 40,925	788,515	Oxley				48,022	713,57
larendon		•••			168,218	769,182	Parry				370,590	410,77
live	•••	•••	•••		18,854	974,426	Perry			•••	14,953	1,807,76
Olyde	•••	•••	•••		47,030	1,826,890	Poole		•••	•••	-00 -0-	1,351,68
ooper	•••		•••	•••	413,979	1,378,021	Pottinger			••••	388,382 463	1,270,49
Courallie	•••	•••:	• • • •		238,525	1,028,975	Raleigh Ranken		_		2,152	2,527,12
Cowley Cowper			•••	:::	17,539 . 3,181	719,741 2,413,459	Richmond				54,303	642,01
Culgoa	•••				1,060	1,524,700	Robinson				1,025	1,946,97
Junninghan					101,672	1,365,848	Rous		• • • • • • • • • • • • • • • • • • • •		106,313	1,276,08
Dampier	•••	•••		• • • •	25,367	988,693	Sandon				161,309	729,57 1,136,90
Darling	••••	•••	•••	• • • •	53,866	867,734	Selwyn Stapylton			:::	30,455 135,853	1,451,34
Delalah Denham	•••	•••	•••	•••	40 48,826	1,320,920 778,014	Sturt				550,269	446,21
Denison	•••				166,184	633,816	Taila				30,120	1,649,24
Dowling		•••	•••		38,424	1,296,936	Tandora			•••		1,331,20
Drake _	•••	•••	•••		67,067	844,293	Tara			•••	22,843 . 40	1,482,43
Dudley	•••	•••	•••	•••	17,438	959,562	Thoulcannia Tongowoko			•••	. 40	1,658,88
Evelyn Ewenmar	•••	•••	•••	•••	52,627	1,155,373	Townsend				1,247,757	861,68
Farnell	•••		•••	• • • • • • • • • • • • • • • • • • • •		2,121,920	Ularara					1,239,04
Finch		•••		•••	52,762	2,589,158	Urana		• •••		983,465	777,81
Fitzgerald	•••	•••	•••	•••	180	1,566,540	Vernon			•••	90,640	964,08
Fitzro <del>y</del>	•••	•••	•••	•••	10,467 - 11,966	829,213	Wakool Waljeers				772,852 144,781	1,127,53
Flinders Forbes	•••	• • • •		•••	40,344	1,879;234 850,536	Wallace				42,495	1,319,42
Franklin		• • • •		•••	134,278	764,282	Waradgery				498,635	1,337,52
∃ipps		•••	•••		172,909	1,400,851	Wellesley			***	106,590	835,49
Fordon		•••	•••	•••	35,328	896,512	Wentworth				47,559	2,184,76
Goulhum	•••	•••	•••	•••	133,142	1,067,458	Werunda White			•••	6,856	1,262,90
Goulburn Gowen	•••		•••	• • • •	128,784 68,903	751,856	Windever				15,553	1,960,76
Gregory				•••	226,797	1,933,843	Woore	•		• • • •	120	1,725,90
Gresham		•••	•••	•••	6,991	761,009	Wynyard			,	88,043	1,028,1
Gundabook		•••	•••	•••	513	1,504,767	Yancowinna Yanda			•••	2,053 3,432	2,028,3
Harden Hardinge	••• •	•••	•••	 :	117,572 38,419	892,908 1,026,541	Yanda Yangnulgra			•••	2,311	1,799,9
Hawes	•••	•••	•••	• • • • • • • • • • • • • • • • • • • •	29,238	994,762	Yantara				190	2,078,5
Hume	•••			•;.	345,963	606,357	Young				1,760	1,759,5
Inglis	•••	•••	•••		41,277	450,243						<del></del>
Irrara Jamieson	•••	•••		• · ·	40 90,481	2,672,600 1,286,519	m.	otal			12,493,885	157,465,6
								•				
										,		
					:	1				•		
						1	II.				i	1 .

# No. 162.—Return showing the Area alienated in virtue of Volunteer Land Orders, from 1870 to 1882 inclusive.

	nd Dis	Fiet.				County	· ·			1870.	1871.	1872.	1873.	1874.	1875.	1876.	1877.	1878.	1879.	1880.	1881.	1882.	Area in Acre
						•				acres.	acres.	acres.	acres.	acres.	acres.	acres.	acres.	acres.	acres.	acres.	acres.	acres.	acres
lbury					Hume	:		•••	•		150		1,300	1,550	300	50	50	50					2.450
					Selwyn		• • •	• • •	• • •	*****	·		50	700.								•••	3,450
					Goulburn					l . 1 · •••••		1	150	300	150	1		•••••	50	100		•••••	50
,				1	'Urana	•••		•••						50								•••••	750
rmidale	•••	•••		,	Clarke				•••									200				******	200
					Fitzroy	•••		•••					,					50		•	-	•••••	1
					Inglis						1							1	50	150	•••••	•••••	50
^					Hardinge												100	******		-	······· .	•••••	200
					Sandon	,	•			50	100						1 3	*****	50			*****	15C
Balranald	•••	•••	•••		Caira	•••			•••							50	50	150	ì	•••••		******	150
•	-	•			Taila			•••							1	l .		100	150	•••••	100.	•••••	500
Bathurst		•••			Georgiana	•••	•••										•••••		150	•••••		•••••	250
					Roxburgh	•••		•••	•••	*****	50		i .				····••	50				• • • • • •	50
Bega					Dampier	•••	•••						••••	••••		•••••						• • • • • •	50
ŭ				}	Auckland	•••					150	1	•••••	••••	•••••	•••••		• • • • • • • • • • • • • • • • • • • •	50		• • • • • • • • • • • • • • • • • • • •	• • • • • •	50
errima					Camden						1 -	•••••		100	••••	• • • • • • • • • • • • • • • • • • • •		******	•••••	•••••		• • • • • • •	150
Singara			•••		Murchison	•••	• • • • •	•••	•••	•••••	••••	******	50	i			50	50		50	450	50	800
ombala .		•••	•••		Wellesley		•••	•••	•••	• • • • • •					******		100	50	50	50			250
Boorowa					Harden	•••	•••	•••	• • • •	•••••		••••				100		. 200	150	•50	50		55
	•••				771	•••	••	•••	•••	• • • • • •	50	`	• • • • • • • • • • • • • • • • • • • •		•••••	300	50	••		• • • • • •			.400
Bourke		•••		Ì		•••	• • •	. • • •	•••					- ••••					50	·····			50
		、	•••	••••	Clyde Cowper	•••	•••	•••	• • • • •									100	200				300
raidwood				- 1	St. Vincent	•••	•••	•••	• • • •				•••••		•:••••					50			50
71 W.W. 11 OO W	•••	•••	•••	• • • • • • • • • • • • • • • • • • • •	Murray	•••	•••	•••		150	100	50	******			50							359
risbane Wate	er (G	ofond)		i	Northumberla		•••	• • • •	• • • •			50										,	. 50
	•	,	•••	•••			• • •	••• 、										·:	550	100	150		8oc
arcoar	· • • •	•••	•••	•••	Westmoreland	u	•••	•••	••••					50		50							roc
assilis	• • •	•••	•••,	••••	Georgiana	•••	•••	•••	• • • • •									• • • • • • • • • • • • • • • • • • • •		100			- 100
danilla	••••	•••	•••		Bligh	•••	• • •	•••	• • • •	250	. 1,000	200	1,300	. 500	1,600	1,800	600	100	200	200			7,750
laama				- 1	Brisbane	•••	•••	• • •	• • • •	400	• • • • • •	·	••••		200	150	350	50		100			1,250
looma	•••	•••	•••	••••	Beresford	•••	•••	***	•		300	200	400	100	150	50	•••	100		50			1,350
oonabarabrar	_				Wallace	•••	• • •	• • •			50	100	50	.50							,		250
oonaqaragrai	1	•••	• • • •	•••	Napier	•••	• • •	• • •		• • • • • • • • • • • • • • • • • • • •				50	50				50	•••	٠		150
•				!	Gowen	•••	• • •	•••	• •					150						50			200
				. [	Leichhardt	•••		• • •	•••	•••••		50		50									100
oonamble	•••	• • •	• • •	• • • •		. •••	•••		• • • •		•••	•••••								200	250		459
~				.	Leichbardt	•••	•••	•••	[											250			250
				- 1	Gowen	•••					• • • • • •	<b></b>					50						50
owra	•••	•••	•••	••••	Forbes	•••	•••						li	50		50			50				150
				i	Bathurst	***	•••				•••••						••••		50		1		
eniliquin	• • •	•••	•••	··:Ì	Townsend		•••	•••		إ			950	4,350	150	1,900	450	500	50	150	·····		8 550
				ľ	Wakool	•••								300		550	50	- 1		- 1	50	_:···· i	8,550
					Cadell							••••		300		50						:	900
				- 1	Urana			•••			*****		1,000	50		1		•••••		• • • • • • • • • • • • • • • • • • • •			350
				- 1					1				2,000	J~		••••••				• • • • • • •			1,050

, 1.	and Dis	tricts.		j	,	Count	ues.		-	1870.	1871.	1872.	1873.	1874.	1875.	1876.	1877.	1878.	1879.	1880.	1881.	1882.	Area in Acr
	- <del></del>							:				} -					•.						
						•	•	:	•	acres.	acres.	acres.	acres.	acres.	acres.	acres.	acres.	acres.	acres.	acres.	acres.	acres.	acres.
Dubbo	٠ ١		.::		Canbelego												50			250			300
				-	Gregory				٠				, , , , , , ,	400		50	100		650	750	••••		1,950
					Ewenmar.	,		. • • •			·	l	50			50	150	1,150	250	200	100		1,950
			• •	٠ ا	Narromine								100	200	900	150	1	150	50	50	500		2,100
	•	• • •		.	Leichhardt			:•							100	ļ <b></b> .	<b></b>		50.	J		,	150
	••	• •	• · ·	`	Lincoln						·							50					50
			•		Gordon			•••					50									ł	
Forbes			•	٠	Cunningham	. 171	•••							150	750	450	100	50	100	650	• • • • •	•••••	50
	.:.	••••	. * ; *		Kennedy					į.	*****	ì	í		400	150			l .	-	•••••	••••	2,250
		•		.	C:		• • •		•••		•••••	·····		7.750	700		100						550
-					Ashburnham	•••	• • • •	1 .:-	•••		• • • • • • • • • • • • • • • • • • • •	5,0	` 550	1,150		400	1	95.0	100	•••••	. 50		4,050
		•			77		•:•	•••	•••		****:	•••••		50		50	;		••••		•••••	,	100
Ο1 T				٠, ١		• • •	*:*	•:•	• • • •		******			150			· · · · · · · · · · · · · · · · · · ·		•••••		•••••		150
Glen Innes	.::"	.::"	.::		Gough	• •:•	. * ; *	. * : *	. • • •	•••••	50		••••	100	100	150	350	350	- 50		•••••	:	1,150
				i	Gresham	• • •	. • • •	. * : *	• • • •		••••	.****			•••••	- 50		150	•••••			••••	200
					Drake	• • •		•••	• • •			• • • • • •				100	. 200				••••		300
				ŀ	Clarke			• • •		******									100		•••		100
<del>J</del> oulburn	.::•			. :	Argyle			. • • •		200	50			50	300	150		250	150	`	·		1,150
		•			Georgiana					150									50				200
rafton					Drake	• • • •	• • • •	•••		50	400			100	150	200	100			50			1,050
		•		- 1	Fitzroy	• • •					<b></b>		50			100	50	***	50				250
	• • •	•	• · ·	•	Clarence													50			,		50
Frenfell					Bland		.,,,	•••											50			••••	50
Jundagai				1	Clarendon	•••					150	1 '	i	ļ			1		_		100	:	
a amaabar		. ::•	. ·; ·	•:	Harden		.:.	• ; •	. • • •				******		1				50	250		*****	500
					Wynyard	•:•	· · : •	•••	• • • •			******		******									50
					Buccleuch	•;•		•••	. • •			*****			*****			50	50	50		*****	150
Junnedah					Pottinger	•••	•••	• ; •	• • • •	421112	····••	100		••••								••••	100
жиниески	• • •	•••	• • •		Buckland	• • • •	•••	. ***	.:.						50	150		100	50	250	•••••		600
						•••	•••	•••	•••	••••	• • • • • • • • • • • • • • • • • • • •	•••••	******			•••••	. 100	500	200	200			1,000
					Nandewar	• • • •	•••	•;• '	, •••							•••	,	50		150	• • • • • •		200
					Gowen	• • •		•••	. • • •						*****					50	·		50
dunning _		. • <b>:•</b>	. •;•	, •••	King	• • •	• • •		•									100	50	· · · · · · · · · · · · · · · · · · ·			150
Iay				·	Sturt	• • • •	. • • •					100				•••		100			50		250
					Boyd	•••	•••		• • • •		·	150		250	700	1,400	<b>:.</b>	500	450	250			3,700
•	•••			1	Waradgery		•••	•••		1,400		1	250	100	750	50	·	400	250	300			3,500
•		`			Blaxland			• • • •										i	50				50
	•			1	Townsend							1		·	150	50	50					-	250
•					Waljeers		. :::	***							]	400	250	150		100	• • • • • •	•••••	900
					Franklin						1	4	i e	i .	1	250	300	250	100		• • • • • •		
				j	Cooper				•••		;	:	750		200	1		- 1					900
					Nicholson		•••	•••	•••		••••		150	•••••	i		50	•		•••••	•		400
					CC :1	•••	• • •	•••	•••		l ì					•••••		J	50		*****	*****	50
Tartley					A 1- '	•••	- ···	•••	•••	• • • • •	•••						•••••	50	•••••	,	•••••		50
	• • •	• • •			Cook	•••	•••	•••		*******			•••	450	250	200	-500	35°	100		450 .		2,300
nverell	• • •	•••	:		Gough	•••	• • •	•••	• • •			100	150	200	. 50		50	150			• • • • • • •	••••	700
					Hardinge	• • •	•••	` •••	•••				200	••••			••••		,		• • • • • •		200
					Arrawatta								50	•••									50

LANDS—continued.

No. 162 (continued)—Return showing the Area alienated in virtue of Volunteer Land Orders—continued.

Land District.			•	Coun	ty.		ĺ	1870.	1871.	1872.	1873.	1874.	1875.	1876.	1877.	1878.	1879.	1880.	1881.	1882	Area in Acre
			,					acres.	acres.	acres.	acres.	acres.	acres.	acres.	acres.	àcres.	acres.	acres.	acres.	acres.	acres.
Macleay River (West Ken	psev)		Macquarie.				• • •				<b></b>	•••••				50					50
•	1 0,		Dudley					•••••	50		150	•••••		•			·	. 50	·		250
Mitchell (Wilcannia)			Young		• • •		•••			• • • • •				<i>.</i>		50			•••••		50
Моаша			Cadell		·		• • • •	•••••				4,100	400	150	ļ <b>.</b>		Įi	550	50		5,250
			Townsend	•••		• • • •	• • • •			· • • • • • •		•••••	50								`  5°
Molong			Wellington	• • •			[			• • • • • • • • • • • • • • • • • • • •		50	******			·	•••••				50
•		- 1	Ashburnham	•••				•••		•					••••		50	•••••	• • • • • •	••••	50
•			Gordon					• • • • • •		• • • • • • • • • • • • • • • • • • • •		• • • • •	100	•••••	. 50	. 50	•	100	• · · · · ·		300
Moree	•••		Stapylton		•••	•••	•••			• • • • • • • • • • • • • • • • • • • •				•••••	•				50	• • • • • • •	50
: .			Benarba			• • •					• • • • •	•••••	····•	• • • • • • • • • • • • • • • • • • • •					50	•••••	50
	•		Courallie	•••			• • • •	• • • • • •	· · · · · · ·			•••••	•••••				• • • • • • • • • • • • • • • • • • • •	150	50	•••••	200
Mudgee			Philip		• • •			50	′ 50	•••••	550	•••••		150	100	250	150		• • • • • •	. •••••	1,300
•		ŀ	Wellington	•••			• • • • •		• •	• • • • • •	••••		•••••	••••		150	••••	50		•••••	200
Murrurundi	•••		Pottinger			·			1,450		150	50 .	150	. 100		******		• • • • • • • • • • • • • • • • • • • •	• • • • • • • • • • • • • • • • • • • •	•••••	1,900
			Brisbane				•[			•••••	•••••	• • • • • •	• • • • • • • • • • • • • • • • • • • •	.200	100		••••	•••••		••••	300
			Buckland	•••			[	450	300	• • • • • • • • • • • • • • • • • • • •		• • • • • • • • • • • • • • • • • • • •	• • • • • • • • • • • • • • • • • • • •	100	•••••	450			50	• • • • • • • • • • • • • • • • • • • •	1,350
Musclebrook			Durham	• • • '	·	٠	[	200	200	100	100	300	150	200	150	50 ·	•		• • • • •		1,450
			Brisbane		•••			• • • • • •		<b>-</b>		•••••	•••••	100	50			100	• • • • •	• • • • • •	250
			Hunter		•••					•	•••••	50	•••••	650 -	50 .	•			•••••	•	. 750
Narrabri	•••	•	Jamison	•••	•••		ا:	•••••	50		650	200	50	. 50	• • • • • •	450	300	50	150	50	2,000
			Nandewar	•••		•••	]			50	450		50				50		•••••		600
			Baradine		•••		[		l <b></b>	••••	•••••	•••••			•••••	]	<b></b>		50	• • • • • • • • • • • • • • • • • • • •	50
		Ì	Courallie	• • •					) <b></b>				•••••			' 50	•••••		• • • • • •		50
Narrandera	***	•••	Cooper	١					• • • • •	• · · · · · ·		• • • • • •		<b>:</b>	600	300	250	350			1,500
· •		- 1	Mitchell	•••	•••					<b></b>					150		• • • • • • • • • • • • • • • • • • • •	,100			250
			Boyd			•••							•••••	<b>.</b>		100	150	300			550
Newcastle			Northumberla	nd	• • •							·	• • • • • • • • • • • • • • • • • • • •		••••••				350	• • • • •	350
Orange			Bathurst			•••		50		`				<b></b>				• • • • •			50
Paterson			Durham		٠	•••		•••••					100	150	• • • • • •	••••	<b></b>	•••••		`` <b>.</b> ,	250
Patricks Plains			Durham	• • •		•:•.		350	1	100	100	. 50	200.	550		200	200				1,750
			Hunter		·	•••		•••••	50		50	<b>.</b>		.,						••••	100
Penrith	•••		Cook	•••	•••	•••		• • • • •					·		500	1,950	1,100	250	550	200	4,550
Port Stephens:.	•••		Gloucester		•••	•••	•••	• • • • •			•		• • • • • • • • • • • • • • • • • • • •	.50	•				•••••		50
Queanbeyan	•••		Murray		•••	•••		550	200		50		100	******	• • • • • •	50	200		• • • • • • • • • • • • • • • • • • • •	• • • • • • • • • • • • • • • • • • • •	1,150
			Cowley			·		• • • • • • •		•	•		• • • • • • • • • • • • • • • • • • • •	• • • • • • •	50						50
Richmond River (Casino)	• • •		Rous		•••	•••		50	500	50	100	• · · · · ·	50	50	50	200	150	100	• • • • • • • • • • • • • • • • • • • •		1,300
-			Richmond	• • •		• • • •		•••••	100	•••••	50	200	400	. 500	350	2,100	450	100	•••••		4,250
		į.	Drake	•••	•••			•••••	250	450	50	·····	200	600	650	[ 150 ]	100	Į	• • • • • • • • • • • • • • • • • • • •	<b>}</b>	2,450
		ļ.	Gresham	••• ,	•••			••••			•	<b></b>	• • • • • • • • • • • • • • • • • • • •	150	. • • • • •						150
Rylstone	•••	• • •	Philip	•••	•••			50	<b></b>		250	50	650	150		300	50				1,500
			Roxburgh	,	• •••			300			·									·····•	300
Scone		•••	Brisbane					*****	100	50	550	200	200	400	200	50	100				1,850
			Durham		***	•••	• • • •	*****		}		100					50				150
		ŀ							1	1	Ι.	1	i .	1	1	1	1.	1 .	1	1	1 .

STATISTICS—1882

No. 162. (continued).—Return showing the Area alienated in virtue of Volunteer Land Orders—continued.

	Land District.	County.	1870.	1871.	1872.	1373.	1874.	1875.	1876.	1877.	1878.	1879.	1880.	1881.	1882.	Area in Acres.
25—			acres.	acres.	acres.	acres.	acres.	acres.	acres.	acres.	acres.	acres.	acres.	acres.	acres.	acres.
<i>2</i> . □		St. Vincent		٠	•••••	50	50	50								150
		Pottinger	250	400	550	1,500	600	850	••••	••••			••••	•••••		4,150
		Nandewar	1 2	150	400	100		. 50	•••••			}		•••••	·	1,350
		Buckland	50	500	••••	350	1.00	50		1	••••	200	50			1,300
		Parry	1	450	50		50		50	50		50	50	50	· · · · · · ·	800
		Darling	50		••••						•••••			•••••	•••••	50
		Arrawatta			••••		400	· · · · · •	••••	•••••			• • • • • • • • • • • • • • • • • • • •	•••	••••	400
	Urana	Gough Urana										•••••	150		•••••	150
		Dowd	····••		,		• • • • • • • • • • • • • • • • • • • •	100	3,900	3,200	1,150	350	1,200	, боо	100	10,600
		rr '		,				50		******		• • • • • • • • • • • • • • • • • • • •	•••••	•••••	· · · · · · ·	50
		07			50			·	100	******	·	•••••	50	• • • • •		200
	W	Wynyard							100	•••••				•••••	•••••	100
		TTuono	50	350	800	1,400	1,550	700	450	100	350	350	200	100	******	6,400
		Urana	200	850	450	500	850	250	50	50		•••••			•••••	3,200
. (		Mitchell			•••••	100			800				••••		••••	100
		Cooper	250		••••	. 20	350	.50	1	••••	******			•••••	•••••	1,500
		Danisha	·····			50					******			•••••	•••••	- 50
1		LT min a	• • • • • • • • • • • • • • • • • • • •	• • • • • •		••••		•••••		•••••	******		. 50	******	•••••	50
í		Vormon		•••••	. 50		•••••		•••••					•••••		50
j		NT	•••••	•••••	******	••••						950	550		•••••	1,500
•		Di 1.	•••••	•••	•••••	******		```			•••••	100		•••••	•••••	100
- 1		D				••••	50	150	200 -			200	100	•••••	• • • • • • •	700
		Ya	******		••••		7.400		7.50				150	• • • • • •	· ·····	150
ì		D44				500	1,400 250	50	150	100	550	300	400			2,950 .
	I B	Danauha		 	*** · · · ·		1	250 250		200	150	200	400	, 50	• • • • • • • • • • • • • • • • • • • •	2,000
		Stanulton		1	100		•		300	100	300	100	250		******	1,300
		Amorratta	250	100		100	150	100	50			100	50 100	• • • • • • • • • • • • • • • • • • • •	*****	300
į	·   M	Murchison	150	250	150	1,000	, -		••••	150	••••		1	•••••		900 1,700
- 1		Fordon			'		•••	ľ	50	1	•••••	*****			•••••	50
-	, В	Bligh									100	100		•••••	••••	200
1	Wentworth T	Taila										100	50	******	•••••	15Ġ
. 1		Dook									50				••••	50
1	C	Cumberland		****,								50			•••••	. 50
1		Monteagle		.,			300	50	50							400
- 1	H	Harden	50		150											200
4	,		ĭ												•••••	
ì		-						<u> </u>		· · ·	' <u>'</u>		<u> </u>			
1	- '	•		•						<b>†</b>	l , '		.			· ·
1	·	Total	6,650	8,950	4,700	15,800	22,800	14,000	20,250	11,400	17,350	11,450	11,250	4,450	400	149,450
- 1		<u>,</u>		.,,		J.	,	• • • • • • • • • • • • • • • • • • • •	, ,	-,	//35=	-713-	-,50-	773-	4	12773*
ı	•	·		(	٠. ا				1	1	)		1			1

# REVENUE FROM LANDS AND GOLD FIELDS.

No. 163.—RETURN showing the amount of Revenue derived from Lands and Gold Fields in the Colony of New South Wales in the Year 1882, under the Lands Alienation Act of 1861.

	of New South V	Tailos III	1	1002,	direct b		l and the same		1	100 01		· 	
	Description.	No. of Lots.	Area	Sold.	Avera price per		Total Ar of Sa		A	mount rec	eived.	Balar remaining	nce unpa
-	(Town	.	8.	r. p.	. 1	s. d.	£		d.	£	s. d	. £	8.
Sold at	A	890 268 2,474	1,64	5 2 25	6	3 2 1 9 5 0½	13,099 10,022 630,493	19	3 }	549,861	15	103,754	9
prov	ed lots sold to owners of in	n- 934		0 2 14	1	1 1½			4	175,236	18	4	
Proceed	ed lands sold at appraised pri s of sales of unnecessary roa	ce 20 ds o	I	3 I 202 5 2 I4		8 o 0 4	2,219	0	0	2,219 483	0	0	•
cases		7	ı	6 з і	3 1	8 11	65		2	65	8 :	2	
fronta	<u> </u>	3		4 1 1	185 1		790	0		790		0 .	
Provisio	nal pre-emptive rights	2,240	5,18	3 1 0	I	3 5 <del>4</del>	5,484	17	6	414,700 5.484	17	6	
BOIG COI	GENERAL TOTAL	14,607			I		3,644,816					1,770,662	
Balances	s received on Conditional Pu	)	3,421,21	33			3,044,010		_] '	320 507		5 1,874,357	2
Interest										239,597 287,526		9	
			TOTAL A	MOUNT	RECEIVE	D			£	2,297,583	14	2	
	UNDE	R THE	"CROW	N LANI	os occt	PAT	ION ACT	чо т	1861				
Number.			,			•			Est	imated are	эа.	Rent and Assess receive	ment
							`						
4,337	Pastoral Leases in Second-	class Dist	ricts			•••	. ,	•••}	Sq	uare mile: 199,748		.£ 248,721	s. O I
20,662	Annual Leases		•••							28,008		58,227	12 1
24,999					TOTA	LL				227,756		306,948	13
		Ū	NDER T	HE "G	OLD FII	ELDS	ACT."		<u>.</u>			<del></del>	
<del>-</del>	· · · · · · · · · · · · · · · · · · ·	<del></del>		-		*				<del> </del>			
Leases fo	or Mining purposes other the	an Gold							•	•••		£ 7,118	
Miners'	Rights				•••	···	•••			•••		5,195 5,856	5
Mineral	Licenses				•••	·		•	•••			801 1,276	16
Fees for	Escort and conveyance of G	fold, &c.	'	•	•••	•••	•••	•••	:· <b>·</b>			1,807	
		-,				r	OTAL				£	22,055	11
	•		7	ISCEL	LANEOU	Js.							
Wantsita	1 Demonite				,	,						£	s. (
Licenses	d Deposits sto cut Timber				•••							*666 8,893	
Quit Re Fees on	nts	•••				•••	•••			'		494 1,678	I .
Fees on	Deeds Collections											9,009	0
Numury		•••	•••	• •••			, Готаь	•••		•••	€	10,281	·
		* Inclu	ding £622 6	g 3d from	Provision			hta		•••	æ,	31,022	12 1
	• :		•		ULATIC		mpure tug						
	(Under Lands Al	ienation A	Act		•••			·				£ 2,297,583	8. ·
Total R	eccipts ) , Oc	cupation old Fields	Act			***	•••	•••	• • •	•••		306,948	13
	Miscellaneous	,			••		•••					22,055 31,022	
	· •	•		•							£	2,657,610	12
_	**												
Revenue	e received in 1882	n Sales		• •••	•••	•••	•••	٠٠٠ ء		7,610 12			
Balance	e received in 1882 s payable in 1883 for Auctio 1885 for Condit	n Sales ional Pur				•••	***	å	10		. 7		
Balance	s payable in 1883 for Auctio	n Sales ional Pur			  Gene	EBAL	  Готаь		10	3,754 9	7	4,531,967	15

LEASED LANDS.

No. 164.—DECENNIAL RETURN of Lands Leased for Pastoral Purposes.

Year.	].	en Years'		e Years'	Annual	Leases.	Total Area of Land	. Ar	unual Rent Payable	on	Total Annual Re	nt
	No. of Leases.	Area Leased.	No. of Leases.	Area Leased.	No. of Leases.	Area Leased	Leased.	Fourteen Years' Leases.	Five Years' Leases.	Annual Leases.	Payable	
		Square miles.	v	Square miles.		Square miles.	Square miles.	£ s. d.	£ s. d.	£ s. d.	£ s.	. d.
1873			4,070	239,178	14,260	14,648	253,826		176,542 10 3	30,516 15 0	207,059 5	3
1874			4,240	270,321	15,406	15,784	286,105		186,820 8 8	33,020 5 0	219,840 13	. 8
1875			4,219	215,643	16,520	17,076	232,719		182,486 11 11	35,7 <sup>8</sup> 7 9 4	218,274 1	3
1876		*****	4,235	216,174	18,394	21,316½	237,4901		171,157 6 2	44,229 5 8	215,386 11	10
1877			4,279	218,314	18,307	22,946	241,260		176,356 0 0	47,762 12 11	224,118 12	11
1878		<b>;</b> ,	4,321	211,737	16,484	20,208	231,945 <sup>1</sup>		168,327 0 0	43,125 12 11	211,452 12	11
1879			4,323	208,177	18,542	23,233	231,410	·	162,556 0 0	50,020 4 5	212,576 4	5
1880			4,329	208,295	18,176	23,693	231,988		158,805 5 0	49,382 13 9	208,187 18	9
1881			4,336	200,609	19,261	25,474	226,083	••••••••••••	214,499 15 10	53,546 16 2	268,046 12	0
1882			4,337	199,748	20,662	28,008	227,756		248,721 0 10	58,227 12 11	306,948 13	9

Note:—Also leased for special purposes in the year 1881, 279 leases; area leased, 7,716 acres; total annual rent payable, £2,490 18s.

Sydney: Thomas Richards, Government Printer.-1883.





# STATISTICAL REGISTER

OF

New South Wales,

FOR THE YEAR

1883,

COMPILED FROM OFFICIAL RETURNS IN THE REGISTRAR-GENERAL'S OFFICE.

Presented to Parliament by Command.



SYDNEY:

BY AUTHORITY: THOMAS RICHARDS, GOVERNMENT PRINTER, PHILLIP-STREET.

1884.





#### ERRATA.

#### Page 3. Return No. 5. For 16,267 read 15,267. 1883.—Female Births.

Page 4.	Return No. 6	
Imamaiamant	a at their own	France

				Page 4	. neuu	т туо, о.					
	•		1883.—I	nmigra	nts at th	eir own E	xpense.				•
		ADULTS.		J		CHILDREN.			Common		TOTAL.
	Males.	Females.	Total.		Males.	Females.	Total.		CHINESE.		TOTAL.
For	39,946	16,130	56,076		4,661	4,533	9,194		1,936		67,206
$Read \dots$	36,576	13,412	49,988	•••	3,507	3,406	6,913		1,936		58,837
			To	tal·Nur	nber of I	mmigrants	š <b>.</b>				
		ADULTS.				CHILDREN.			_		_
	Males.	Females.	Total.		Males.	Females.	Total.		CHINESE.		Total.
For	43,316 .	18,848	62,164		5,815	5,660	11,475		1,936		75,575
Read	39,946	16,130	56,076		4,661	4,533	9,194	• • •	1,936	•••	67,206
			•			•	,		•		
	_	•		Page 2	7. Retu	rn No. 30.			•	_	
			Syd	ney Me	chanics S	School of A	Arts.				
			Date wl	ien ope	ned. $F$	or $1881~rea$	ıd 1831.				
										_	
			3	Page 16	8. Retu	ırn No. 52					
					Export	s.		•			
		V	ool wash	ed and	scoured	for the yea	rs 1874-5-	6.			
F	or	20,381,204	7,7	93,082	32,	304,254	6,557,		1,711,8		
R	ead			79,308	23,	230,425	4,655,	780	<ul><li>21,711,8</li></ul>	323 lbs.	

Page 321. Return No. 134.

1883.—Preferable Lien on Wool.

Number of Sheep. For 634,981 read 6,349,801.

# THE REGISTRAR-GENERAL'S REPORT TO THE HONORABLE THE COLONIAL SECRETARY.

Registrar-General's Department, Sydney, 15 October, 1884.

The several parts of the Statistical Register for 1883 having been already forwarded to you and presented to Parliament, I now do myself the honor to submit my Report thereon.

# PART I.

### POPULATION, IMMIGRATION, &c.

It was estimated that the population on the 31st December, 1883, was Fopulation. 869,310, namely, 480,497 males and 388,813 females, being an increase of 51,842 since the previous year, or at the rate of 6.34 per cent. The increase during the year ended 31st December, 1882, was at the rate of 4.63 per cent., by which it will be seen that the rate of augmentation of the population last year exceeded the previous twelve months by no less than 1.71 per cent. The natural increase by births over deaths was 19,032, and that by immigration over emigration was 32,810, so far as it could be ascertained; but in this respect there is always an element of uncertainty, inasmuch as thousands of persons cross the borders of the Colony of which no record can be kept. It is believed, however, that the figures given above will be below the actual numbers, and that the population is increasing at even a greater rate than is shown by the tables. The percentage of males over females has increased during the year, the proportions being 55.27 per cent. for the males and 44.73 per cent. for the females, as against 54.71 and 45.29 per cent. respectively at the close of the year 1882. This is accounted for by the large number of male adults who have arrived in the Colony during the year 1883.

# ESTIMATED Population of the Colony of New South Wales for the Year 1883.

	Males.	Females.	Total.	Males.	Females.	Total.
Births during the year Arrivals by sea.	16,014 *46,543	15,267 20,663	31,281 67,206	20 225	07.000	
Departures by sea	7,116 †24,286	5,133 10,110	12,249 34,396	62,557 31,402	35,930 15,243	46,645
Increase during the year Estimated Population, 31st December, 1882	······································	, , , , , , , , , , , , , , , , , , ,	••••••	31,155 449,342	20,687 368,126	51,842 817,468
Estimated Population on 31st December, 1888	3	• • • • • • • • • • • • • • • • • • • •	**********	480,497	388,813	869,310

\* Includes 1,939 Chinese. † Includes 1,402 Chinese.

The Decennial Returns of the Population of the Colony, and of the numbers of Marriages, Births, and Deaths, as also the number of Marriages celebrated by each of the religious denominations and by Registrars, will be found on pages 2 and 3.

596—b

There

Marriages.

There were 7,405 Marriages celebrated in 1883, as against 6,948 in 1882, being an increase of 457 on the previous year. This, however, is a falling off in the rate of increase of marriages, inasmuch as there were 664 more Marriages in 1882 than in 1881, while 1881 exceeded 1880 by 712. The number of celebrations has increased in all the principal Churches, with the exception of the Presbyterian, in which there was a falling off of 5 during the year.

Births

The Births registered in 1883 numbered 31,281, showing an excess of 1,579 over the Births of the previous year. The excess of Births in 1882 over those of 1881 was 709, by which it will be seen that the increase was more than doubled in 1883.

Deaths.

The Deaths registered in 1883 numbered 12,249, while in 1882 there were 12,816, showing a decrease during the year of 567, notwithstanding the increase of the population.

Immigration.

The total number of Immigrants who arrived in the Colony seaward during the year was 67,206; of this number 58,837, including 1,936 Chinese, came to the Colony at their own expense, and 8,369 were introduced at the public expense under the "Regulations for Assisted Immigration." The following numbers show the nationality of the assisted Immigrants, viz.:—England and Wales, 5,382; Scotland, 937; Ireland, 1,903; and other countries, 147. Of these, 6,442 were Protestants, 1,758 Roman Catholics, and 169 belonged to other religious persuasions.

Emigration.

The number of persons who left the Colony by sea during the year 1883 was 34,396, so that the gain to the Colony by excess of Immigration over Emigration was 32,810 persons, as against an excess of the previous year of 19,317. What the Colony may have gained by migration between the other Colonies overland there are no means of ascertaining.

Charitable Institutions Hospitals.

Return No. 8 shows the number of charitable institutions in the Colony. Of the 60 Hospitals, 4 of them have not furnished the information required; but of the remaining 56 the number of persons admitted, discharged, and who died is shown, as also the receipts and disbursements thereof. The number of cases admitted into the Sydney Hospital during the year 1883 was 3,118. There were 2,796 patients discharged, and 309 died. On the 31st December there remained in that Institution 221 persons. 8,904 paupers had received out-door relief during the twelve months. The receipts in aid of the Sydney Hospital during the year were as follows:-From the Colonial Treasury, £30,377; and from voluntary contributions, fees, &c., £4,575, making a total of £34,952. The total disbursements amounted to £37,772, but this included £18,057 expended on the building. The aggregate number of admissions to the other Hospitals from which returns have been furnished was There were also 4,063 discharges and 487 deaths. The receipts for these Institutions during the year 1883 were £45,722; namely, £20,795 from the Treasury, and £24,927 from voluntary contributions, fees, &c. The disbursements amounted to £46,186, which included £10,609 expended on the Hospital buildings. The gross amount received for the Hospitals of the Colony during the year was £80,675, of which £51,172 was paid from the Treasury, and £29,503 from voluntary contributions, &c.

Benevolent Asylums, &c. For Benevolent Asylums the total amount received for the year was £30,407, of which amount £29,012 was contributed from the Public Treasury, and £1,395 was raised from voluntary subscriptions, &c. This shows a falling off in voluntary aid of £1,482 as compared with the previous year. The cost of maintaining the three establishments at Hyde Park (Sydney), Parramatta, and Liverpool amounted to £19,078.

The total number of admissions to the Benevolent Institutions during the the year (including 350 children and births) was 3,476, and the number of discharges (including 488 children) was 3,187. There were 492 deaths, and at the close of the year there were 1,835 persons remaining.

The two Benevolent Societies at Bega and West Maitland were maintained at a cost of £618. The receipts towards their support were £690, of which amount £248 was paid to the West Maitland Institution from the Public Treasury; the remainder was raised by voluntary contributions. The Bega Society afforded out-door relief only, to 27 persons, at a cost of £33. In the Maitland Institutions,

37 were admitted during the year, 33 were discharged, and 1 died. There were 16 remaining at the end of the year. In addition to these, out-door relief was afforded to 218 persons.

То

To the Orphan and Industrial Schools, 9 in number, the Public Treasury Orphan and contributed £27,880, and the sum of £11,104 was the result of voluntary Schools. contributions, fines, fees, &c. Out of the latter sum £210 was received by the Sydney Female School of Industry, which institution does not receive any support from the Treasury. The number of inmates in these institutions on the 31st December, 1882, was 1,999. There were 449 admitted, 633 discharged, and 20 died during the year 1883, leaving 1,735 on the rolls on the 31st December.

At the beginning of the year 1883, the total number of insane persons in the Hospitals for various Hospitals for the Insane was 2,307, namely, 1,430 males and 877 females. the Insane The admissions during the year were 322 males and 325 females. There were 167 males and 231 females discharged, and 111 males and 45 females died during the So that at the end of the year there were 1,274 males and 926 females same period. remaining in the several establishments. These figures show an improvement on those of 1882, inasmuch as last year there were 188 fewer admissions than during the previous twelve months. This improvement was especially apparent in the males, as there were 218 fewer admissions last year than the year before, while the admissions of females increased by 30. There was, however, a falling off in the number of discharged, as only 527 left these institutions in 1883, as against 601 in The total amount received in aid of these institutions was £145,222. sum was expended in maintainance, repairs, alterations, and additional buildings, including £62,821 the cost of erecting a new Lunatic Asylum at Callan Park.

Under the head Miscellaneous there are 7 charitable institutions, 5 of which Miscellaneous. are supported entirely by voluntary contributions; the other 2, Infants' Home, Ashfield, and the Hospital for Sick Children, Glebe, received £1,737 from the Treasury, and £2,108 from voluntary contributions.

The total amount received on account of Charitable Institutions for the year 1883 was £302,117, of which £255,271 was provided by the Colonial Treasury, and £46,846 was raised by voluntary contributions, fees, &c.

On pages 10 and 11 will be found returns showing the number of Suicides Suicides. during the year and the previous nine years, and also the number of cases of disease treated in the various gaols and police gaols during the year 1883. With reference to the Suicides, it will be found that the percentage as compared with the population has been gradually decreasing during the decennial period. The percentage in 1874 was 1.09 in every 10,000 of the population, and in 1883 it had fallen off to 0.68 in every 10,000 persons.

On pages 12 to 14 are given decennial tables of the average rate of wages for Rates of the different classes of labour in the Colony, and the average prices of clothing and Wages, &c., It is remarkable how few changes have been made in the rate of visions, &c. Clothing. remuneration for artisans during the last few years.

### PART II.

#### RELIGION, EDUCATION, AND CRIME.

Table No. 17, Ecclesiastical Return, shows the amounts received as Ecclesiastical. salaries and allowances, and the amounts paid from the Church and School Estates to four of the religious denominations.

The following Abstract gives the sums received by each denomination:—

Denomination.		Salaries and Allowances.	Church and School Estates.	Total.
Church of England Roman Catholic Presbyterian Church of New South Wales Wesleyan Methodist	 	£ 6,082 3,246 1,407 1,324	£ 3,291 2,362 581 321	£ 9,373 5,608 1,988 1,645

The following Table shows the number of Ministers of Religion registered under the Act 19 Victoria Nos. 30 and 34, with the number of their Churches, Chapels, &c., the number of individual sittings, and the average attendance:—

Denomination.	No. of Ministers.	Churches and Chapels.			All other places used for Public Worship.
		No.	No. of individual sittings.	Average attendance.	Average attendance.
Church of England	245	507	80,026	62,517	13,445
Roman Catholic	201	346	49,126	64,576	6,357
Presbyterian Church of New South Wales	96	157	25,058	15,218	6,871
Presbyterian Synod of Eastern Australia	12	20	3,390	1,545	997
Other Presbyterian Churches	1	9	1.095	715	606
Wesleyan Methodist	$11\overline{2}$	308	43,570	27,726	10,674
Congregational	43	50	14,610	9,003	177
Baptist	17	$\frac{30}{21}$	3,700	2,340	587
Primitive Methodist	17	63	9,338	5,950	900
Particular Baptist	3	3	830	345	120
United Methodist Free Church		ğ	1,470	600	40
United Free Gospel Church	1		2,270		٠.٠
Protestant Episcopal Church (U.S.)	ī	*********		••••••	
German Lutheran	î	2	460	340	
Norwegian Evangelical Lutheran	ī		, 100		
German Evangelical	ī	1	60	40	65
Church of Christ	$\hat{f 2}$	3	750	560	1
Indomendant (consequents)	1	i	150	18 <b>7</b>	126
Wolch Commonstional	ī	1	150	50	
Hohmow Chunch	5	$\overset{1}{2}$	58 <b>6</b>	377	
Danner and Level Total Lauren	1	3.	320	230	20
e Total de Side a	1	1	300	370	
Catholia Amertalia	. 1	$\overset{\cdot 1}{2}$	144	200	21
73 (1) 1 (73 )	1	1	250	150	120
	1	1	1 1	130	
A 1 . TC 1	1	•••••		•••••	174
Prosbertonian Church of Castland	1	•••••			
Society of Friends	$\cdot 1$	i	100	20	
Solvetion Aumer	. 1	10			10
Salvation Army	. т	1.0	5,500	9,000	
	•				1
			] .		
			1		1

Sunday Schools. The total number of children on the rolls of the various Sunday Schools throughout the Colony at the end of the year 1883 was 105,162, as against 102,141 in 1882, being an increase of 3,021 or 2.87 per cent. for the year. The average attendance is stated to be 77,815, or 74.0 per cent. of the number on the rolls. The number of Teachers engaged in the Sunday Schools was 9,793, comprising 3,969 males and 5,824 females, being an increase of 240 males and 363 females on the numbers of Teachers in 1882.

Private Schools. The Private Schools have increased in number since 1882 from 491 to 588, and the scholars from 19,746 to 32,107, or at the rate of no less than 62 6 per cent. This extraordinary increase is accounted for by the fact that in the return of Private Schools are included several establishments which in 1882 ranked as Denominational Schools, and were numbered amongst those which received pecuniary aid from the State.

Cost of Public Instruction under the Department. The amount expended under the Department of Public Instruction during the year was £821,853. The sum of £51,427 was received as fees and paid into the Treasury, so that the net cost of education under the Department was £770,426, an increase of £202,938 over the cost for 1882.

Public Instruction. The number of scholars in the various schools under the Department of Public Instruction in 1883 was 155,824, as against 159,490 in 1882. There were also in that year 29,651 pupils in Denominational Schools, making a total of 189,141 under the Department, showing a falling off in the number of pupils in the Public Schools of 3,666 in addition to the Denominational pupils. The note at the foot of Return No. 21 explains the apparent discrepancy:—"Up to and inclusive of 1882 the annual gross enrolment or aggregate of attendances in schools under the Department of Public Instruction was given in the Statistical Return under the head of Numbers of Scholars; but as the attendances of the same scholars at two, three,

or more different schools in the year are counted separately in making up the gross enrolment, it follows that such enrolment must necessarily be largely in excess of the actual number of scholars. To prevent further misconception with regard to the numbers given, it is deemed advisable to furnish for 1883 the actual number of distinct individual scholars attending the schools in the year."

The number of Schools and Scholars under the Department of Public

Instruction in the year 1883 is shown as under:

				No	o. of Schools.	No. of Scholars.
High Schoo	ls and Pu	blic Scl	ools	,	1,360	148,116
Provisional	Schools	•••	•••	• • •	226	4,966
$\mathbf{Half} ext{-time}$	,,	• • •	•••		106	2,008
Evening	,,	•••	• • •	• • •	23	734
	Tota	ds	•••		1,715	155,824

Of these 155,824 scholars there were 80,709 males and 75,115 females, and

they were superintended by 2,987 teachers—1,527 males and 1,460 females.

Taking the number of pupils in the Public Schools and those in the private Number of schools, 32,107, we have a total of 187,931 scholars attending the various educational pupils under tuition. establishments in the Colony. This however does not represent the whole of the children under tuition. In 1881, when the Census was taken, there were 19,792 children being educated at home. Assuming that these children have increased at the same ratio as the population since 1881, there would be at the end of 1883 about 23,000 children being educated at home, making a total of about 212,900 pupils under tuition, exclusive of those who were being educated in the various Benevolent Institutions.

In the Orphan Schools, Asylum for Destitute Children, Deaf and Dumb and Blind Institution, and the Reformatories, there were 1,393 children receiving instruction, the cost of which is paid out of the Government funds contributed for the maintenance of those institutions. In 1882 there were 1,586 of these children, and in 1881 there were 1,592, so that it will be seen there has been a gradual diminution of the number of children in these charities during the last two years. This is particularly observable in the Orphan Schools, as in 1881 there were 548, and in 1883 they had been reduced to 419. In the Asylum for Destitute Children also the falling off during the same period has been from 662 to 612. in the Reformatories have increased from 304 to 362, and in the Deaf and Dumb Institution from 78 to 82.

The total cost to the State of the Sydney University, the Affiliated Colleges, Sydney University, and the Sydney Grammar School during the year 1883 was £20,288, and the sum Affiliated of £16,446 was realized from voluntary contribution, fees, and other sources, making Colleges, and a total of £36,734. At the University there were 128 students, St. Paul's College Grammar 16, St. John's 8, St. Andrew's 23, and at the Sydney Grammar School 402.

At page 21 is given a Decennial Return of the number of students at the University, the number of those who have gone up for examination, and the number of those who have passed. Another return shows the number of graduates during the last ten years; and a third gives the annual receipts and expenditure since the year 1874 inclusive. The receipts for 1883 amounted to £19,649, and the expenditure to £19,769.

On page 22 is given a Return of the National Art Gallery, showing that the Art Gallery. amount received from the Government in aid thereof to the 31st December, 1883, was £37,627. The total amount disbursed for works of art was £32,204. total number of visitors from the day of opening, on the 22nd September, 1880, to the 31st December, 1881, was 140,266; during 1882, 209,468; and in 1883, 265,184; making a grand total of 614,918 visitors in 1,019 days upon which the gallery was The amount expended in wages, repairs, &c., was £3,095. The return shows the number and description of the various works of art purchased, and a column is devoted to a description of the presentations which have enriched the gallery.

The amount received from the Government in aid of the Australian Museum Australian for 1883 was £8,900, and the expenditure was £9,052, of which sum £5,944 was paid for purchases and £3,108 for salaries and wages. The number of visitors during the year was 86,114 on week days and 51,287 on Sundays; total, 137,401; as against 134,041 in 1882. The attendance increased by 4,518 persons on the week days, but decreased by 1,158 on Sundays in 1883, as compared with the previous year. The

Free Public Library.

The number of visits recorded to the Free Public Library during 1883 was 155,431, as against 135,731 in 1882, showing an increase of nearly 20,000. The number of volumes, pamphlets, &c., in the Library at the end of the year was 59,554, being an increase of 4,617 during the twelve months. The number of volumes presented during the year was 404, of the estimated value of £70. This makes a total of 3,933 volumes, of the value of £1,940, which have been given to the institution. The amount received from the Government in aid of the Library, exclusive of salaries and maintenance, was £3,084 during the year.

Schools of Art, Public Libraries, &c. Return No. 30, on pages 24 to 27, shows that there are 125 Schools of Art and Public Libraries in the Colony. At the close of the year 1882 they numbered 79, by which it will be seen that vast strides have been made in this direction during the year 1883. The return gives the names of the institutions, the dates upon which they were first opened, whether the property is freehold or leasehold, the cost of erection of buildings, the amounts received from the Government and from private contributions during the year, the number of volumes in each institution, and the total number of visits paid to them during 1883.

Crime. Gaols. The remaining portion of Part II of the Register refers to the crime of the Colony. Returns Nos. 31 and 32 show the number of prisoners received into the various gaols of the Colony during the year 1883 to have been 18,566, comprising 14,049 males and 4,517 females. Of this number, 28 were debtors—27 males and 1 female; 2,454, viz., 2,128 males and 326 females, were under committal for trial; 679—585 males and 94 females, in transitu; and 15,405—11,309 males and 4,096 females, were under various sentences. Of the total number of males received 86.50 per cent. could read and write, 2.96 per cent. could read only, and 10.54 per cent. were unable to read. Of the females received, 83.34 per cent. could read and write, 3.85 per cent. could read only, and 12.81 per cent. were unable to read. The remaining part of the same table refers to the nationalities and religions of the prisoners, by which it would appear that of the male portion—

Education of prisoners.

Nationalities of prisoners.

4,867 or 34 67 per cent. were Australian-born.
3,793 ,, 27 00 ,, born in England and Wales.
3,079 ,, 21 91 ,, ,, Ireland.
967 ,, 6 88 ,, ,, Scotland.
1,344 ,, 9 54 ,, ,, other countries.

Of the female portion—

1,769 or 39·17 per cent Australians.
779 ,, 17·25 ,, England and Wales.
1,677 ,, 37·13 ,, Ireland.
227 ,, 5·03 ,, Scotland.
64 ,, 1·42 ,, other countries.

When the Census was taken in 1881, the various nationalities in proportion to the total population was as follows:—

Of the male population—

63·05 per cent. were Australian-born.
17·21 ,, England and Wales.
8·88 ,, Ireland.
3·85 ,, Scotland.
7·01 ,, other countries.

Of the female population—

74·25 per cent. Australian.
11·72 ,, England and Wales.
9·60 ,, Ireland.
2·72 ,, Scotland.
1·71 ,, other countries.

Assuming that these proportions have not materially changed in the interim, we find that the Australian-born are by far the least criminal, as will be seen by the above figures, for while they comprise more than two-thirds of the total population they form but little more than one-third of the criminal class. Leaving out decimals, we find that there are:—

Of the males—

		In every 100 c	In every 100		
	•	population	ι. ΄	prisoners.	
Australian-born		63-		` 35	
England and Wales		17		27	
Ireland		9	•	$\boldsymbol{22}$	
Scotland		4		7	
Other countries		7		9	

·Of

Of the females there are—

	In every 100 of the	In every 100
	population.	prisoners.
Australian	 74	39
England and Wales	 12	<b>17</b>
Ireland	 9	37
Scotland	 3	5
Other countries	 2	. 2

While by the above the Australian-born are shown to stand highest in the scale of morality, the natives of Ireland are the lowest.

Of the the religions of the male prisoners-

Religion of prisoners.

7,104 or 50 56 per cent. were Protestants. Roman Catholics. 6,612 ,, 47 06 334 ,, 2 38 belonged to other persuasions.

Of the females-

2,019 or 44.71 per cent. were Protestants 2,471 ,, 54·72 26 ,, 0·57 Roman Catholics. other persuasions.

Taking the whole of the male population-

68:37 per cent. were Protestants. 26 40 Roman Catholics. other persuasions. 5 23

Of the female population—

69:17 per cent. were Protestants. Roman Catholics. ,, " 1.72other persuasions.

Leaving out decimals, we have of the males—

•		In	every 100 of the	In every 100
			population.	prisoners.
Protestants	•••	•••	68	51
Roman Catholics		•••	27	47
Other persuasions	•••	•••	5	<b>2</b>

Of the females—

	In	every 100 of the population.	In every 100 prisoners.
Protestants	 • • •	69	45
Roman Catholics	 	29	54
Other persuasions	 •••	<b>2</b>	1

By the above figures it will be seen that while the Protestants form nearly seven-tenths of the total population, they only contribute about one-half to the criminal class. The Roman Catholics, who comprise about three-tenths of the total population, contribute fully one-half to the criminal class, as shown in table No. 36.

Returns Nos. 37 and 38, on pages 56 to 64, show the number of Supreme and Supreme and Circuit Court cases and Quarter Sessions cases in 1883. In the Superior Courts there were 111 cases of felony and 49 of misdemeanour, against 190 and 57 respectively in of Quarter 1882, being a falling off of 87 cases. The number of cases at the Quarter Sessions Sessions. was 1,507, as against 1,599 in 1882, showing a falling off of 92 cases.

Return No. 39 is a decennial table of the number of convictions for felonies

and misdemeanours. The number in 1883 was 1,012, as against 1,066 in 1881 and

1,065 in 1882, showing an improvement of 53 cases in the last twelve months.

The remaining tables in Part II show the number of executions, the offences reported to the police, the number of summonses, summary convictions, apprehensions, &c.

#### PART III.

#### TRADE AND COMMERCE.

The first Return, No. 48, on pages 74 and 75, shows the total value of the Imports and Imports and Exports of the Colony during the year 1883, by which it will be seen Exports. that the total value of the Imports was £20,960,157, and of the Exports was In 1882 the value of the Imports amounted to £21,281,130, and the £19,886,018. Exports to £16,716,961, so that there was a decrease in the Imports to the value of £320,973, and an increase in the Exports to the value of £3,169,057. The increase

in the value of the total trade of the Colony amounted to £2,848,084. The Imports per head of the estimated mean population was £24 18s. 8d., and the Exports £23 13s. 2d.; so that the total trade per head of the population was £48 11s. 10d.

Imports.

The following table shows the values of the Imports from the United Kingdom, British Possessions, and Foreign States for the years 1881, 1882, and 1883:—

	1881.	1882	1883.
United Kingdom	£8,986,838	£11,155,917	£10,624,081 '
British Possessions	6,633,107	7,924,479	8,196,287
Foreign Countries	1,789,381	2,200,734	2,139,789
		<del></del>	
	£17,409,326	£21,2 $\$$ 1,130	£20,960,157

By the above figures it will be seen that, although there was a small falling off in the value of the Imports between 1882 and 1883, there was an increase of over . three and a half millions since 1881.

Of the value of Imports in 1883 the British Colonies produced £8,409,911. The following Foreign States supplied the greater portion of the remaining Imports:—

	•						£
France			<b>:</b>			·	211,722
Germany						•••	213,709
Belgium						t	31.162
Norway		•••					42.815
United States	•••				***		922,574
China			•••				259,108
Java		•••					115,706
New Caledonia			•••	•••	•••		152,096
South Sea Islan			•••	•••	• • •	***	39,374
Manilla		•••	•••	•••	•••		131,066

Exports.

The following table shows the total value of the Exports for the years 1881, 1882, and 1883 respectively:—

	To the	United Kingdom		. 1881. £7,561,114	1882. £7,309,691	1883. £9,884,20 <b>7</b>
•	"	British Colonies	[	7,189,544	8,200,396	8,409,911
	"	Foreign States	•••	$1,\!298,\!845$	1,206,874	1,591,900
	•	•	•.	£16,049,503	£16,716,961	£19,886,018

Between the years 1881 and 1882 there was an increase of £667,458, and between 1882 and 1883 the increase in value was £3,169,057. The latter amount was made up as follows:—From the United Kingdom by £2,574,516; British Colonies, by £209,515; and Foreign States by £385,026.

From page 76 to 144 are shown the Imports and Exports of all descriptions of merchandise during the year. The Decennial Returns are given on pages 145 to 170.

Produce and Manufacture of the Colony. On page 171, Return No. 55 gives the decennial abstract of the total value of articles exported the produce or manufacture of the Colony, by which it will be seen that there has been a steady increase from year to year, with the exception of the years 1878 and 1879, when there was a slight decrease. In 1874 the value of articles exported was £12,345,603; in 1883 the value had risen to £19,886,018, being an increase in the decade of £7,540,415, or 61 per cent., or at the average rate of over 5 per cent. per annum. The greatest increase has, however, been during the last year, being nearly 19 per cent.

Live Stock.

Tables 56 and 57 are Decennial Returns of Live Stock imported into and exported from the Colony. The total value of the stock imported during the decade was £2,168,422, and of that exported was £8,952,257, the excess of value in favour of exports being £6,783,835.

The Decennial Return No. 58, of the value and quantity of Wool exported from and the produce of the Colony, shows a very large increase in the decade. The quantity has increased from 75 million lbs. in 1874 to over 188 million lbs. in 1883; and the value has nearly doubled, namely, from £5,010,125 to £9,598,761. Of the latter amount Great Britain absorbed Wool to the value of £6,027,919. Victoria was the recipient of £2,496,610 worth, most of which was no doubt sent via Melbourne to Great Britain.

SHIPPING.

#### SHIPPING.

The number of vessels which entered at the ports of the Colony, with their Shipping inwards. tonnage and number of crews, was as follows:—

•	British.		
Sailing Steam	Vessels. 951 1,398	Tons. 525, <b>776</b> 1,175,718	Crews. 12,968 52,330
	2,349 Foreign.	1,701,494	65,298
Sailing Steam	158 80	106,448 127,247	2,040 7,164
	138 Total.	233,695	9,204
Sailing Steam	1,109 1,478	$632,224 \\ 1,302,965$	15,008 59,494
1	2,587	1,935,189	74,502

The number of vessels, their tonnage and crews, entered at the various ports of the Colony, are shown by the following:—

	-		Vessels:	Tons.	Crews.
Sydney	•.••	•••	1,569	1,260,595	54,981
Newcastle	•,• •,	•••	945	656,916	18,491
Grafton		•••	${f 2}$	202	12
Tweed River	•••		35	$3,\!477$	329
Eden			21	$9,\!112$	500
${\bf Wollongong}$	4,4 4,	•.••	` 15	4,887	189
			2,587	1,935,189	74,502

The total number of vessels entered in 1882 was 2,437, and their tonnage 1,686,620. This shows an increase of the shipping inwards of 150 vessels and 248,569 tons.

The number of vessels which cleared at the ports of the Colony, with their shipping outtonnage and number of crews, during the year 1883 was:-

				Vessels	Tons	Crews.
Sailing		•••	• • • •	1,195	671,817	15,064
Steam	• • • •	•••		1,579	1,399,231	62,753
				<del></del>		
	•			2,774	2,071,048	- 77,817

The following shows the number of vessels, &c., which cleared at each port of the Colony:—

		Vessels.	Tons.	Crews.
Sydney		1,370	1,115,411	49,935
Newcastle		1,305	926,956	26,290
Grafton	•••	<b>4</b> .	469	26
Tweed River		35	3,368	323
Eden '		31	16,678	920
Wollongong	•••	29	8,166	323
		2,774	2,071,048	77,817
		2, , , , ,	2,071,010	,01.

The number of vessels which cleared outwards in 1882 was 2,340, and their tonnage 1,610,045, so that there was an increase in the outward trade of the Colony in 1883 of 434 ships, carrying 461,003 tons.

There were during 1883 102 vessels built in the Colony, of an aggregate of vessels built. 7,253 tons, of which 52 were steamers, with a capacity of 5,368 tons, and of the remainder 12 were schooners, 1 barquentine, 4 ketches, 3 cutters, and 30 luggers.

The number of vessels built in 1882 was 65, with a carrying capacity of 4,734

tons, showing an increase in favour of 1883 of 37 vessels and 2,519 tons.

The number of vessels registered in the Colony was 155, and their aggregate Vessels regisregister was 19,972 tons.

Return No. 70, on page 180, gives the stocks of merchandise in bonded ware-Bonded ware-Bonded warehouses at the end of the year 1883.

The

Customs Revenues, &c.

The total amount of Revenue collected by the Customs Department from the 1st January to the 31st December, 1883, inclusive, was £1,527,863, being an increase over the preceding twelve months of £13,600. The largest amounts of Revenue were derived from the following sources: -Wine, beer, and spirits, £814,920; tobacco and cigars, £138,894; tea, £75,719; sugar (refined and raw), £51,580; opium, £14,135; rice, £13,855; dried fruits, £50,597; specific duties, £266,579. For Pilotage, Harbour and Light Rates and Removal Dues, the sum of £49,484 was realized.

# PART IV.

### MILLS AND MANUFACTURES.

Grain mills.

The number of Mills for grinding and dressing grain in the Colony at the close of the year 1883 was 154, of an aggregate of 2,847 horse-power. In these mills there were 685 hands employed, and 390 pairs of stones were in operation. Of these Mills there were 145 steam, of 2,759 horse-power,

and 9 water, of

> 154 2,847

Return 72, on page 184, shows the number and power of Mills for grinding and dressing grain in each Electoral District of the Colony in 1883, and the next is a Decennial Keturn on the same subject.

Manufac-

Return 74, on pages 186 to 189, shows the number of Manufactories, Works, tories, Works, &c., in each of the Electoral Districts, by which it will be seen that there were 20,218 of such establishments at work at the end of 1883. This, however, includes a large number of Reaping machines, Hay-cutting machines, Chaff-cutters, and other machines not absolutely used in manufactures. The Decennial Return bearing upon this subject shows an increase of over cent. per cent. since the year 1874.

The next return, No. 75, on pages 190 and 191, shows the number of Manufactories and Works in the absolute production of manufactures within the Colony. The total number was 3,111, employing 33,399 hands—31,003 males and 2,396 females. This does not, however, show nearly the total number of artisans and mechanics who were employed in the Colony, inasmuch as there are a vast number of both sexes engaged in various trades which are not included in this return.

The following table shows the number of Works and Manufactories in 1883, and the number of hands employed in connection with the various industries included in the Return No. 75:

	Number.	Hands employed.
Connected with or dependent on Agriculture	204	2,777 2,937
Building Materials and Plastic Manufactories  Machine Manufactories, Brass, Lead, and Iron Works  Miscellaneous Works and Manufactories	307 $939$ $215$ $1,139$	2,379 6,859 3,335 15,112
	3,111	33,399

The above shows an increase on the year 1882 of 75 manufactories and works, and 739 hands.

Woollen factories.

Soap and Candles.

There were 9 Woollen Manufactories in operation during 1883; but one of these has declined for the last seven years to furnish me with any information as to the production of that particular establishment. From the other 8 mills the quantity of Cloth and Tweed manufactured was 202,000 yards. The decennial table shows considerable fluctuations in the manufacture of Woollen goods, and a considerable falling off since 1874.

Of Soap and Candles the manufacture of 34 establishments produced 121,794 cwt. of the former and 25,069 cwt. of the latter during the year 1883.

The

The quantity of Tobacco manufactured at 14 factories amounted to 19,452½ Tobacco. cwt.; this shows a falling off, as compared with 1882, of 3,362 cwt.; but it is an increase on the production of any former year of the decade, with the exception of

1879, when 24,654 cwt. was manufactured.

The Sugar manufactured in 1883 amounted to 314,470 cwt. at 93 mills, sugar, &c. 79 of which, with an aggregate of 2,651 horse-power, were worked by steam, and 14 with 44 horse-power, were worked by cattle. The same mills produced 490,138 gallons of Molasses. This shows an increase on the quantity of Sugar manufactured in 1882 of  $103,901\frac{1}{2}$  cwt., and a decrease in the quantity of Molasses of 133,105 gallons.

The two Sugar Refineries at work in the Colony during the year produced Sugar Refineries.

514,500 cwt., an increase of 6,000 cwt. as compared with 1882.

There were 42 Boiling-down Establishments at work during the year 1883, Tallow and at which were slaughtered 333,041 sheep and 21,199 horned cattle, producing 222,485 Lard. 730 pigs were killed, which produced 4,320 lbs. of Lard. A large quantity of Tallow is annually made from the refuse of butchers' shops.

The concluding return, No 83, of this Part of the Statistical Register shows Colonial the quantity of Colonial Distilled Spirits made during the last ten years. In 1883 Spirits. there were 152,766 proof gallons of Rum made from 31,596 cwt. of Molasses.

#### PART V.

#### MONETARY AND FINANCIAL.

From pages 198 to 236 is devoted to returns showing the Duties, Fees, &c., Sources of and all other sources of Revenue specified under the respective laws and authorities Revenue, Rates of Disby which they are derived, also the course of Exchange, showing the rate per cent. count on Bills, per annum Discount on Local Bills and the Rate of Exchange on Bills on London &c. in the year 1883, and the Rates of Interest allowed on Deposits in the Banks.

Return No. 89, on page 236, shows the total value of Coin and Bullion in the Coin and Sydney Branch of the Royal Mint and in the various Banks in the Colony on the Bullion. 31st December, 1883, to have been £2,920,766. Of this sum, £2,861,980 was repre-

sented by Coin and £58,786 by Bullion.

No. 90 is a Decennial Return of the amount of Coin and Bullion in the Mint

and Banks on the 31st December in each year.

Return No. 92 is an estimate of Coin—Gold, Silver, and Bronze—in the Colony Total amount at the end of the year 1883. It is estimated that there was £5,427,444 in Gold, Colony. £401,875 in Silver, and £21,798 in Bronze; making a total of £5,851,117, of which £3,008,016 was in private hands and £2,843,101 in the Banks.

Return No. 93, on page 238, shows the amount of the New Silver and Bronze New Silver Coin issued from the Sydney Branch of the Royal Mint since the year 1868, and and Bronze Return No. 94 shows the quantity and value of Worn Silver Coin withdrawn from

circulation since 1873.

The amount of the Notes of the several Banks in circulation on the 31st Paper December, 1883, as shown by Return No. 95, was £1,812,336, the average for the currency. year being £1,680,472.

Return No. 96 is a General Abstract of the Average Assets and Liabilities, Bank Assets and the Capital and Profits of the various Banks of the Colony for the year 1883.

The following is the aggregate, for each Quarter of the year, of Liabilities,

Assets, and Dividends:

		Liabilities.	Assets.	Dividends. 🥕
1st Quarter	. • • •	 $\dots \pounds 25,449,254$	£32,279,775	£629,650
2nd ,,	•••	 $\dots$ 25,153,296	32,138,903	629,650
3rd "	•••	 25,195,876	32,508,697	648,250
4th ,,		 $\dots 26,154,560$	33,392,652	658,450

Return No. 97, on page 241, shows that there were 45,442 Depositors in the Savings Bank several branches of the New South Wales Savings Bank at the close of the year 1883, of New South with £1,822,319 to their credit. The Sydney Depositors numbered 36,376, with £1,450,821, and the Country Depositors 9,066, with £371,498 to their credit. The total amount at the credit of Reserved Fund was £167,860. At the close of the year 1882 there were 42,274 Depositors, with an amount to their credit of £1,856,641, by which it will be seen that the number of Depositors had increased by 3,168 in

1883, but the amount to the credit of Depositors had decreased by £34,322. The diminution in the amount of deposits is accounted for by the fact that the withdrawals were needed for the purchase of allotments of land and for building purposes. Considerable activity was displayed during the year in this respect by Depositors in the provident desire to become possessed of houses of their own to live in.

The following table gives the number of Depositors, and the amount to their

Credit, under and over certain specified sums:—

•							Number of Depositors.	Amount
• ,					,			£
£20 and under	•••	•••	•••				22,873	128,080
Between £20 and £50	•••	•••	•••	•••	•••		8,627	<b>27</b> 8,188
" 50 and 100		•••	•••	•••	•••	•••	6,734	478,346
"· 100 and 200	•••	'		•••	•••		6,859	762,020
,, 200 and 300	•••		•••		•••		194	47,099
£300 and upwards	•••	•••	•••	•••	• • • •	•••	155	128,586
				•			45,442	£1,822,319

During the year there were 9,464 old accounts closed and 12,632 new

accounts opened.

Government Savings Banks." At the end of 1883 there were 248 Government Savings Banks in the Colony. The number of accounts open at the end of the previous year was 38,853. There were in 1883, 25,009 new accounts opened and 18,141 closed, so that at the end of the year there were 45,721 accounts remaining open, with the sum of £1,183,519 to the credit of depositors. The amount on deposit at the end of 1882, was £1,158,454, by which it will be seen that the number of depositors had increased by 6,868, and the deposits by £25,065.

Gold received and issued at the Mint.

The next return, No. 101, on page 245, gives the weight and value of gold received at the Mint for coinage, and the value of gold coin and bullion issued, as also the revenue derived from Mint charges, &c., from the opening on the 14th May, 1855, to the close of the year 1883. The amount of gold for coinage received in 1883 was 374,141 ozs., of the value of £1,353,665. The gold coin issued was 1,108,000 sovereigns and 220,000 half-sovereigns. 30,895 ozs. gold bullion, of the value of £124,610, was also issued. The total value of gold coin and bullion was £1,342,610.

Mint revenue.

The revenue derived from Mint charges and all other sources was £7,008 during the year 1883.

The gold supplied to the Mint and the value thereof from the various colonies is shown below:—

					$\mathbf{Ozs}.$	£
New South Wal	es		•••		121,777	450,766
Queensland				•••	196,679	679,794
New Zealand		•••	•••	•••	33,764	138,395
Victoria		•••	•••	•••	11	11
Tasmania	•••			•••	72	<b>282</b>
South Australia				****	2,189	7,931

Railways.

At the close of the year 1882 there were  $1,268\frac{1}{2}$  miles of Government Railway open in New South Wales, and at the end of 1883 there were  $1,320\frac{1}{2}$  miles open. The total earnings during the year was £1,931,465. Of this sum, £657,856 was received for carrying passengers, and £1,267,334 for goods. There were miscellaneous receipts amounting to £6,275. The working expenses amounted to £1,117,788, leaving the sum of £753,676 as net earnings over the working expenses. There were 10,272,037 passengers carried during the year, and the weight of goods was 2,796,301 tons.

Return No. 103, on page 247, gives the earnings and expenditure of the various Railways for the last ten years.

Tramways:

There were  $32\frac{1}{2}$  miles of Tramways in use at the end of 1883. The total number of passengers who travelled during the twelve months was 25,713,433 and the gross earnings amounted to £193,929. The working expenses were £183,218, leaving the net earnings £10,711.

The City and Suburban showed earnings over expenditure to the amount of £13,167, while the Camden Trams showed the expenditure to be in excess of the

earnings by the sum of £2,456...

Return

Return No. 104, on pages 248 and 249, shows the number and value of Tele-Electric Telegrams sent from the several stations in the Colony during 1883. The following is an graphs. abstract of the business transacted:—

	Number of Messages.	Value of Transimitted Messages.	Amount due to the Colony.
Colonial Intercolonial balances Do business New Zealand business Receipts for construction of telephone lines Receipts for maintenance of telephone lines	2,093,668 7,138 6,482	£* 118,24743,792 3,237	£ 118,247 4,644 3,049 1,899 4,522 2,282
Totals	2,107,288	165,276	134,643
Business in 1882	1,965,931	153,554	· 120,265
Increase of business in 1883	141,357	11,722	14,378

The number of stations opened for the transmission of telegrams at the end of the year was 368, and the number of miles of wire was 17,272. The total cost of construction of Telegraphs in the Colony amounted to £564,316.

On page 251 will be found a decennial return, No. 107, of the number of Post Offices. Post Offices in the Colony on the 31st December in each year, showing the number of letters, newspapers, &c., transmitted, and the number of persons employed in the service up to the same period. At the close of the year 1883 there were 1,046 Post Offices and 188 Receiving Offices. The number of persons employed was 1,960 and the extent of the postal lines was 25,162 miles. There were 35,426,400 letters transmitted, of which 4,168,100 or 11.8 per cent. were foreign and British, and 31,258,300 or 88.2 per cent. were for delivery within the Colony. This shows an increase in the total number of letters, as compared with 1882, of 6,099,900. There were also 19,577,300 newspapers and 1,648,900 packets in 1883, as against 18,082,300 newspapers and 1,262,800 packets in 1882. The income for the year 1883 was £261,813, but there was a further sum of £24,000 which was transferred to Stamp Duties as the approximate value of Postage Stamps used for Duty Stamp purposes during the year. The expenditure for the year was £326,674, exclusive of outstanding liabilities.

The following is a comparative statement of the business of the Post Office for 1882 and 1883, showing the increase:—

Year.	Number of Post Offices.	No. of Receiving Offices.	No. of persons employed.	Extent of postal lines—miles.	Number of Letters.	Number of Packets.	Number of Newspapers.	Income.
1882 1883	1,005 1,046	169 188	1,824 1,960	23,923 25,162	29,326,500 35,426,400	1,262,800 1,648,900	18,082,300 19,577,300	$\begin{array}{c} \pounds \\ 229,911 \\ 261,813 \end{array}$
Increase on 1883.	41	19	136	1,239	6,099,900	386,100	. 1,495,000	31,902

There were 416 Money Order Offices in New South Wales in the year 1883. Money Orders. The number of Orders issued during the year was 275,592, payable in various parts of the world, representing a total value of £963,698. Orders issued in various parts of the world payable in New South Wales number 239,595, representing the sum of £829,770. The Revenue derived as commission on the various Money Orders amounted to £11,371, being an increase on the revenue of 1882 of £1,344. Return 109, on page 254, is a detailed account of the number and value of the Orders issued in the Colony payable in various parts of the world, and also of those issued in those places payable in the Colony.

places payable in the Colony.

The decennial return No. 110 shows that the business of the Money Order Office has more than doubled in the decade. The value of Orders issued in 1874 was £430,505, as against £963,698 in 1883. The value of Orders payable in the Colony in 1874 was £399,060, as against £829,870 in 1883.

Return

Immigration expenditure.

Return No. 111, on page 255, is a decennial abstract showing the amount of money paid out of the revenues of the Colony on account of Immigration. In 1883 the sum disbursed was £112,319 on account of 8,369 immigrants. The distribution of this sum was as follows: Expenses in England, £58,289; gratuities to surgeons-superintendent, masters, officers, &c., £8,029; lodging, maintenance, &c., of immigrants after arrival, salaries and contingent expenses, £3,461; and passage money of immigrants, £42,539.

Naval and Military expenditure. Return No. 112 gives a detailed account of the money expended on account of the Defences of the Colony and for Military and Naval Services: Military, £73,085; Permanent and Volunteer Forces, £76,435; Naval, £26,880; making a total of £176,400.

Local Revenues, Sydney Municipal Council.

On page 256, Return No. 113 shows the receipts and disbursements of the Sydney Municipality for the year 1883. The total revenue for the year amounted to £225,192. This amount included the sum of £50,000 received from the Colonial Government on account of the city endowment. The disbursements were: Office of Mayor, £9,007; wages, £62,772. City improvements, £15,573 for metal, and £59,958 for various street works. Miscellaneous expenditure, including lighting the city with gas, £33,535. The sum of £44,346 was paid to the Union Bank in liquidation of balances due to that Bank for the years 1882 and 1883.

Municipalities. Return No. 114, on page 257, shows the total estimated value and annual value of ratable property in the various Boroughs and Municipal Districts of the Colony (Sydney excepted), together with the receipts and expenditure, &c., of each Municipality during the municipal year ended 4th February, 1884. The total estimated value of ratable property was £35,101,265, and the estimated annual value was £2,716,449. The total receipts amounted to £331,086, and the total expenditure to £343,596. The total extent of roads and streets under the control of the various Municipal Councils was 3,588 miles.

The concluding return, No. 115, of this Part of the Register shows the receipts and disbursements of the several Road Trusts in the year 1883, and also the number of miles of road under the care of the Commissioners.

#### PART VI.

#### PRODUCTION.

Gold.

The quantity of Gold, the produce of the Colony of New South Wales, received into the Sydney Branch of the Royal Mint for coinage during the year 1883 amounted to 121,777 ounces, of the value of £450,766, averaging £3 14s. per ounce. Of the quantity received, there were 73,198 ounces sent by Escort, valued at £272,755. The following table gives the production of each district:—

District.	Weight.	Gross Value.	Per Ounce.
Western Southern Northern Localities not described	Ozs. 39,587 30,589 9,193 42,408	£ 138,887 117,612 32,177 162,090	£ s. d. 3 10 2 3 16 11 3 10 0 3 16 5
	121,777	450,766	3 14 0

Return No. 118 shows the estimated quantity and value of Gold, the produce of the Colony, from the year 1851 to the end of 1883 to be 9,432,758 ounces, of the value of £34,971,319. But this return can only be taken to be approximately true. The quantity shown must be much below the actual production of the Colony during this period, as thousands of ounces have left the Colony of which no record was obtainable.

Mines : Coal. During the year 1883 there were 59 Coal-mines in operation. The quantity of Coal raised was 2,521,457 tons, valued at £1,201,941. The number of hands employed was 5,481.

The

The Northern Coal-mines produced 1,899,621 tons, of the value of £928,327, while the quantity raised from the Western and Southern Mines was 621,836 tons, valued at £273,614. The average price of the Northern Coal was 9s.  $9\frac{1}{4}$ d. per ton, and of the Southern and Western, 8s.  $9\frac{1}{2}$ d per ton.

The above shows an increase in the production as compared with 1882 of 412,175 tons, of which the Northern Coal-fields contributed 330,104 tons, and the Southern and Western 82,071 tons.

There were 834 more hands employed in Coal-mining in 1883 than in the previous year.

The quantity of Shale raised was 49,250 tons in 1883, as against 48,065 tons shale in 1882, the increase being 1,185 tons. The total value was £90,861, or about £1 16s. 10d. per ton. There were 293 men employed in the Shale-mines.

During 1883 there were  $6,442\frac{1}{2}$  tons of Copper produced, of the value of Copper £368,049. Cobar alone contributed 4,765 tons, valued at £286,819. Tuena came next with 1,030 tons, worth £37,080; Rockley 520 tons, valued at £36,400; and Burrowa  $127\frac{1}{2}$  tons, of the value of £7,750.

Of Tin, the total quantity produced was 6,897 tons, of the value of £341,124. Tin. Tingha produced 2,636 tons, value £178,164; Emmavile 2,509 tons, value £125,450. Wilson's Downfall 450 tons, value £22,500; and Glen Innes 302 tons, value £15,010.

The production of Iron from Lithgow was 3,434 tons, value £26,908. This Iron shows a falling off as compared with 1882 of 4,042 tons.

There were 383 tons of Antimony produced in the Armidale District, valued Antimony. at £3,521.

The following table is a recapitulation of the quantity and value of the various minerals produced in the year 1883:—

•		*		:		*			Quantity.	Value.
Coal									Tons. 2,521,457	£ 1,201,941
Shale	•••	•••	• • • •	,	•••.		•••	···	$\frac{2,321,437}{49,250}$	90,861
Copper		•••				•			6,442	368,049
Tin		• • •			• • •		• • • •		6,897	341,124
Iron	•••	•••	•••	•••	• • •	• • •		•••	3,434	26,908
Antimony	• • •	. •••	•••	•••	• •••	•••	•••		383	2,521
•								, [	2,587,863	2,031,404

Return No. 121, on pages 265 and 266, shows the number of Live Stock in Live Stock. each Electoral District of the Colony on the 31st March, 1884. The Horses numbered 326,964; Horned Cattle, 1,646,753; Sheep, 34,418,488; and Pigs, 189,050. As compared with 1882–3, there was a decrease in the number of Horses of 1,062, and in the number of Horned Cattle of 213,232. This is accounted for by reason of the serious drought which existed in the Colony during the summer of 1883–4 and in the autumn of 1884. Of Sheep there was an increase of 2,622,180, and of Pigs 34,235.

The next return, No. 123, is an abstract of the Agricultural Statistics in each Agriculture. Electoral District of the Colony. This return shows the number of holders of land of one acre and upwards, the extent of land under cultivation, the extent enclosed but not cultivated, the extent unenclosed, and the total extent of holdings, the area and description of the various crops, and the produce thereof.

The total number of holders of land was 40,793. The aggregate area of the land held by them was 29,707,451 acres freehold and 3,645,547 acres leasehold. The total number of acres under crop was 789,082. Land enclosed but not cultivated covered an area of 27,241,009 acres, and the land unenclosed was 5,322,906 acres. In the year 1882 there were 733,583 acres under crop, and 24,977,048 acres enclosed but not cultivated, by which it will be seen that there was an increase of 55,499 acres under cultivation, and of 2,263,961 acres enclosed uncultivated land in 1883 as compared with the previous year.

The following table shows the Acreage and Produce of the various kinds of Crops in the year 1883:—

						Acres.	Produce.	
Wheat	•••	•••	•••	•••	•••	<b>2</b> 89,75 <b>7</b>	4,345,437	bushels.
Maize	•••	•••	•••	•••	•••	123,634	4,538,604	"
Barley	•••	•••	•••	•••	•••	5,081	106,496	"
Oats	•••		***	•••	•••	17,810	376,635	"
$\mathbf{R}$ ye	•••	•••	•••	•••	•••	1,140	16,274	,,
$\mathbf{Millet}$		, • • •	•••	•••	•••	285	4,078	"
Potatoes	•••		•••	•••	•••	14,954	36,977	
Tobacco	•••		•••	***	•••	1,786	20,006	cwt.
Sorghum	and	Imphee	•••	•••	•••	· 64	1,014	"
Arrowro				•••		<b>5</b> .	6,090	
Sugar-ca	na }	Producti	٧e	• • •	•••	7,583	35,220,640	"
				•,••		7,401	• • • • • • • • • • • • • • • • • • • •	
Sown G				, &c.	, for			
Hay	•••,		•••		•••	19,545	229,242	tons.
Sown Gr	asses	for Gree	n Food	ł,	•••	91,601	**************	• • •

In 1882 the Sugar produced from 6,362 acres of productive Cane was 11,650,688fbs., by which it will be seen that the quantity was more than trebled in 1883.

The vineyards in 1883 covered an area of 2,660 acres of Grapes for wine-making purposes, and 1,027 acres for table use. The aggregate quantity of Wine produced was 589,604 gallons; in addition to which there were 4,162 gallons of Brandy manufactured.

There were 17,455 acres devoted to Gardens and Orchards, and 7,268 acres to Orangeries. The quantity of Oranges produced being 8,102,658 dozens, an increase

of no less than 3,123,829 dozens on the previous year's produce.

The average yield of Wheat was about 15 bushels to the acre, of Maize 362 bushels, of Barley 21 bushels (nearly), of Oats 21 bushels, and of Potatoes 2½ tons to the acre.

The yield of wheat was less by  $1\frac{1}{2}$  bushel to the acre than in 1882; of oats, nearly 4 bushels less. Maize, on the other hand, yielded over 2 bushels more than in the previous year.

#### PART VII.

#### MISCELLANEOUS.

The Public Works of the Colony are dealt with in the next Part of the Statistical Register. Return No. 126 occupies from page 272 to 310 inclusive, and shows the expenditure in all branches of the Department to the 31st December, 1883.

The aggregate amount expended on the several lines of Railway finished to the end of the year 1883 was £16,055,264. The sum expended on unfinished lines to the same period was £3,133,200, and the gross amount paid during the year 1883 was £2,411, $\bar{0}$ 57.

The account for Tramways shows that the snm of £579,439 had been expended on the finished lines; a further sum of £104,686 had been expended on lines in course of construction to the 31st December, 1883, and £238,836 was expended during the year.

The sum expended under the head of Electric Telegraphs during the year 1883 was £33,860.

The expenditure for Roads and Bridges during the year was £609,232, and the sum disbursed by the Sewerage Branch of the Department was £105,608.

The Harbours and Rivers Department absorbed the sum of £733,620, of which sum £368,043 was expended on the works for the Sydney Water Supply. The sum of £340,777 was expended on the various public buildings of the

Colony during the year 1883. The amount expended on the Sydney Sewers up to the 31st December, 1883,

Water Supply. was £835,151, and £44,138 was disbursed during the year. On the Water Supply the sum of £1,400,879 was expended up to the end of the year 1883, and £66,776 was spent during the twelve months.

Pages 311 to 319 inclusive are devoted to an abstract of Meteorological Observations taken at the Sydney Observatory, and at various stations throughout the Colony during the year 1883. Return

Railways.

Tramways.

Electric Tele-

Roads and Bridges.

graphs.

Harbours and Rivers.

Public Buildings.

Meteorology.

Return No. 131, at page 320, is a decennial record of the number of Deeds Real and registered at the Deeds Office. They were as follows:— Estates.

	No. of Deed			N	o. of Deed
	' registered.	Year.		1	registered.
		1879	•••		10,556
	9,037	1880			14,364
	\9,503	1881	•••		$24,\!488$
	10,556	1882	•••.		$24,\!136$
•••		1883			19,743
	•••	registered 7,174 9,037 9,503 10,556	registered. Year 7,174 1879 9,037 1880 9,503 1881 10,556 1882	registered. Year 7,174 1879 9,037 1880 9,503 1881 10,556 1882	registered. Year 7,174   1879 9,037   1880 9,503   1881 10,556   1882

The same return sets forth the various descriptions of Deeds registered, with the amount of transactions in Real and Leasehold Estates, by which it will be seen that the business of this Department has increased very largely during the last few Of the 19,743 Deeds registered in 1883, 6,040 were transfers of Conditional Purchases. The total amount represented by these transactions was £11,701,462, exclusive of £46,752, the sum expressed in Leases exceeding a period of three years.

Return No. 132 is a decennial abstract of the number and amount of Mortgages Mortgages. on Land registered in the Colony. The total number registered in 1883 was 4,088, representing the sum of £5,859,472.

No. 133 is a Decennial Return of the number of Discharges of Mortgages on Land and Conveyance under Mortgage. In 1883 there were 1,388 Discharges registered, of the value of £1,433,912. The Conveyances under Mortgage were 132, amounting to £58,749.

The Preferable Liens on Wool and Mortgages on Live Stock are shown in Return No. 134 for the last ten years. In 1883 the Preferable Liens on Wool numbered 1,301, the sum raised being £1,026,574. There were also 1,077 Live

Stock Mortgages, amounting to £2,486,407.

Return No. 135 shows that the number of Discharges of Mortgages on Live

Stock registered in 1883 was 126, representing the sum of £600,426.

The number of Liens on Growing Crops registered in the year 1883 was 814,

for the sum of £50,789.

The total Revenue of the Land Titles Office for the year ended 31st December, Revenue of The Decennial Return No. 137 shows that the number of Office. 1883, was £14,884. applications for Certificates of Title under the Real Property Act (26 Victoria No. 9) in 1883 was 264, representing 406 properties of the aggregate area of 22,006 acres, and of the total value of £803,553. The total number of dealings registered under the Real Property Act during the year was 12,830. The amount represented by Transfers was £2,604,774, by Mortgages, £5,871,167, by Discharges, £1,833,016, and by Encumbrances, £1,000, making a total of £10,220,037. The total number of extra endorsements was 17,802, and 5,916 new Certificates of Title were issued.

The number of dealings registered under the Real Property Act since the

year 1876 inclusive will be seen by the following:—

Year.		No. registered.	Year.		No	o. registered.	
1876	• • •	4.551	1880			8,725	
1877		5,428	1881	•••	• • •	11,008	
1878	•••	6,238	1882			12,579	
1879		6.788	1883	•••		12,830	

The amount of consideration in 1876 was £2,272,170, and in 1883 £10,220,037, by which it will be seen the annual consideration money has more than quadrupled since the first-named period.

There were 8,200 Crown Grants registered in 1883, representing an area of

1,040,558 acres, of the value of £1,301,851.

On page 323, Return No. 140 shows the business of the Supreme and Circuit Civil Justice. Courts and of the Divorce and Matrimonial Causes Court during the year 1883. The next return, No. 141, gives the number of Civil Cases in the Supreme and Circuit Courts during the same period, and No. 142 is a Decennial Return on the No. 143 shows the business done in the several District Courts of the Colony for the year ended the 1st March, 1883. No. 144 is a Decennial Return of the Supreme Court and Equity Fees. No. 145 is a Decennial Return of Intestate Estates, and No. 146 a Decennial Return of the number of Insolvencies in the Colony.

Return No. 147, on page 326, shows the number of Miners' Rights and Mineral Miners' and Business Licenses issued at the various Gold-fields of the Colony. Of these there appear to have been 9,567 Miners' Rights, 1,336 Mineral Licenses, and 1,178 Business Licenses issued in 1883. There was a considerable falling off on the number of Miners' Rights as compared with the two previous years, the numbers being for 1881 and 1882, 15,554 and 12,445 respectively.

Returns of the number and description of the various Machines employed in Gold-mining Quartz Crushing and Alluvial Mining on the several Gold-fields will be found on Machinery. pages 327 and 328. Rəturn

596-d

Publicans' Licenses. Return No. 150, page 328, shows that the number of Publicans' Licenses issued in the Colony during the year 1883 was 3,074, being an increase of 11 on the previous year.

Defences of the Colony.

Pages 329 to 331 are devoted to returns having reference to the Defences of the Colony. Return No. 151 shows the distribution of the Permanent Military Forces. Return No. 152 shows the distribution of the Volunteer Force, Artillery, Engineers, Torpedo and Signalling Corps, and Infantry, and Return No. 153 shows the distribution of the Naval Brigade, on the 31st December, 1883. Return No. 154 gives the number and calibre of the Artillery Guns in the Colony. There were 124 guns of various calibre mounted and 47 dismounted. The weight of shot and shell on hand was 1,429 tons.

Electors and Voters. Return No. 155, on page 332, shows the number of Electors on the Rolls of the various Electoral Districts of the Colony at the General Election in 1882 to have been 196,289.

The total number of Registered Electors and Voters on the Rolls of the various Municipal Districts and Boroughs on the 4th February, 1884, was 63,373, being an increase on the previous year of 3,811.

Vaccination.

Return No. 157, page 334, shows the number of persons Vaccinated by the Government Vaccinators during the year 1883 to have been 658, of which 648 cases were reported as successful. Of these, 289 cases were performed in Sydney and Suburbs, and 359 in the Country Districts. The numbers of those successfully operated upon at different ages were as follows:—

Under 1 year	•••			•••	•••		
1 year to 5 years	•••	•••		•••	•		270
5 years to 10 years	•••	•••	•••	•••	•••	•••	190
		•					648

Land Sales.

Return 158 shows that the quantity of Land sold in the Colony, otherwise than conditionally, during the year 1883 amounted to 168,455 acres, for the sum of £256,982. The number of acres sold conditionally was 1,621,948. There were 10,725 selections made, for which the sum of £424,968 was received.

Return No. 161, page 339, shows the Land granted for Religious and Public purposes during the year 1883. There were 74 grants, each grant comprising less than 100 acres, with an aggregate area of 525 acres, and 3 grants each of 100 acres and over, with an aggregate area of 2,010 acres; making a total of 78 grants, with a total aggregate area of 2,535 acres.

The total area of Land Alienated on the 31st December, 1883, was 20,777,823

acres, and the area remaining unalienated was 175,104,327 acres.

Return No. 164, on pages 341 to 344 inclusive, shows the area of Land Alienated in virtue of the Volunteer Land Orders, from the year 1870 to 1883 inclusive. The total area thus alienated was 153,200 acres, as follows:—

In 1870			6,650 acres.	In $1877$		•••	11,750 acres	š.
,, 1871			9,000 ,,	,, 1878			17,600	
	•••	•••	4,700 ,,	,, 1879	• • • •		12,050 ,,	
,, 1873	•••		15,850 ,,	,, 1880			12,900 ,,	
,, 1874			22,800 ,,	" 1881			4,800 ,,	
,, 1875			14,200 ,,	"    1882…			450	
,, 1876			20,550 ,,	" 1883		•••	Nil.	
			,	,,				

The total receipts for the year 1883 from Lands and Gold-fields, as shown by Return 165, page 345, were:—

,						the second secon
Under Lands	Alienation Act	t	•••	•••	* • •	£1,165,539
·,,	Occupation A		•••			325,129
',,	Gold-fields Ac	t	•••	•••		$19,\!122$
Miscellaneou	s	•••	•••	•••		39,306
						£1 539 096

Return No. 166, on page 346, is a Decennial Abstract of Lands Leased for Pastoral Purposes. In 1883 the Land Leased for five years numbered 4,329 leases, and covered an area of 200,008 square miles, the rent of which was £264,174. There were also 21,626 annual leases, with an area of 29,312 square miles, the rent payable on which was £60,955. The total area leased being 229,320 square miles, and the total annual rent £325,129.

I have the honor to be,

Sir,

Your obedient servant,

EDWD. GRANT WARD, Registrar-General.

## STATISTICAL REGISTER.

## 1883.

## TABLE OF CONTENTS.

		PAGE.
Part I.—Population, Immigration, Vital Statistics, &c. (Embracing Returns numbered 1 to 16.)	•••	<b>1</b>
Part II.—Religion, Education, and Crime (Embracing Returns numbered 17 to 47.)	•••	15
Part III.—Trade and Commerce	•••	73
(Embracing Returns numbered 48 to 71.)		
Part IV.—Mills and Manufactures (Embracing Returns numbered 72 to 83.)	•••	183
Part V.—Monetary and Financial (Embracing Returns numbered 84 to 115.)	•••	197
Part VI.—Production	•••	261
Part VII.—Miscellaneous (Embracing Returns numbered 126 to 166.)		271
(Embracing Returns Mambered 120 to 100.)		
Statistical View of New South Wales from 1821 to 1883	•, •, •	•••••
Australasian Statistics	•••	•••••
Alphabetical Index to Contents	•••	••••
		-

## ALPHABETICAL INDEX TO CONTENTS.

PAG	
ABATTOIRS, GLEBE ISLAND—FEES 23	
ACCOUNTS-KEPT IN STERLING MONEY 23	- 1
AGRICULTURE—	CITY NIGHT REFUGE AND SOUP KITCHEN 7
In each Electoral District 26 Decennial Return 26	, 11
Holdings of various sizes, with acreage under crop, &c. 27	, II
ALE, BEER, AND PORTER, IMPORTED—DUTY ON 19	Cases tried in the Supreme and Circuit Courts 323
APPREHENSIONS BY THE POLICE, AND HOW DISPOSED OF;	Decennial Return 323
together with Ages, Birth-places, &c 6	Cases tried in the District Courts 324
,, and Summonses, &c 6	
ART GALLERY OF NEW SOUTH WALES 2	2 COAL—
ARTILLERY GUNS 33	Raised at the Mines and Value 264 (Decennial Return) 265
ASSESSMENTS ON RUNS 20	(2000222) 111 203
Asylums—	COIN AND BULLION-
	6 In the Branch Royal Mint
Destitute Children's 6-2	
Hospitals for the Insane 7-Government—(Infirm and Destitute)	8   In the Banks
AUCTIONEERS' LICENSES—FEES 20	Estimate of, in New South Wales at close of 1882 237
AUSTRALASIAN COLONIES—STATISTICAL RETURN SHOWING	New Silver and Bronze Coin issued from Sydney
PROGRESS OF	Branch of Royal Mint 238 Worn Silver, withdrawn from circulation 238
The state of the s	
	0-1
	8 Colonial Distilled Spirits—Decennial Return 196
BANKS— Liabilities, Assets, &c.—Abstracts of 23	COMFITS, IMPORTED—DUTY ON 198
Coin and Bullion in 23	6   COMMITMENTS FOR TRIAL—
(Decennial Return)	7 Supreme and Circuit Courts 50
Paper Currency in Circulation 23	
Paper Currency in Circulation 23 Rates of Interest allowed by 23 New South Wales Savings Bank—Deposits, Invest-	
ments, e.c 24	CONVICTIONS— In the Supreme and Circuit Courts 56
" Depositors, Amount of Deposits, &c > 24	In the Courts of Quarter Sessions 57-64
" (Decennial Return) 24 Government Savings Bank—Deposits, &c 24	2 Decennial Return 64
Course of Exchange 24	
BAY-VIEW HOUSE LUNATIC ASYLUM (Licensed House) 7-	11 '
BEER, &C., IMPORTED—DUTY ON 19	Executed—Age, Religion, &c 64
	" (Decennal Keturn) 64
BIRTHS—	Dunance and invances /-0
In each Quarter of the Year	COPPER MINES—QUANTITY RAISED AND VALUE 264
Decennial Return	3 CORDAGE, IMPORTED—DUTY ON 198
Search Fees 22	, 199
BISCUITS, IMPORTED—DUTY ON 19	A
Blue, Imported—Duty on 19	Ages, &c., &c 67
BOATMEN-LICENSES 21	Apprehensions and Summons Cases 65
Boiling-down Establishments 19	Ommitments, Convictions, &c., &c.—In the Supreme
Bonded Distilleries and Sugar-houses—Duties 19	8 and Circuit Courts 56 Commitments, Convictions, &c., &c.—In Courts of
BONDED WAREHOUSES—CHARGES 20	Quarter Sessions 57
Stocks in 18	o Convictions in Supreme and Circuit Courts and Courts
BOROUGHS AND MUNICIPAL DISTRICTS-RECEIPTS AND	of Quarter Sessions (Decennial Return) 64 Executions 64
EXPENDITURE 25	Indictments and Informations in the Supreme and
Electors and Voters 33	2 Circuit Courts and Courts of Quarter Sessions 66
Brands—Fees on Registration of 22	Offences—Number reported to the Police 65
Brandy—	Summary Convictions—Offences and Punishments inflicted 65
Made in the Colony—(See "AGRICULTURE") 26 Imported—Duty on 19	Summary Table of Offences reported to the Police—
Colonial—Duty on 19	Apprehensions, Convictions, and Acquittels 66
CANDLES-MANUFACTURED DURING THE YEAR (Decennial	Gaois and 11150hers 20
Return)	CROPS—LIENS ON 322 , Fees for Registration 221
" Imported—Duty on 19	Crown Grants registered 322
CATTLE— Exported—Fees 23	CUSTOMS CHARGES—(See "DUTIES") 108
. 01	REVENUE0-
Staughtered for Tallow and Lard (Decennial Return) to	Digna Transport Dome and
Slaughtered for Tallow and Lard (Decennial Return) Fees for Slaughtering 23	DATES, IMPORTED—DUTY ON 198
Fees for Slaughtering 23 CEMENT, IMPORTED—DUTY ON 19	D.T. Samoora Samoora
Fees for Slaughtering 23 CEMENT, IMPORTED—DUTY ON 19 CHAPELS, &C.—Number and attendance	8 DAY SCHOOLS AND SCHOLARS 19-20
Fees for Slaughtering	Day Schools and Scholars 19-20 DEAF AND DUMB AND BLIND INSTITUTION 7-20 DEATHS—
Fees for Slaughtering	8 DAY SCHOOLS AND SCHOLARS 19-20 6 DEAF AND DUMB AND BLIND INSTITUTION 7-20 5 DEATHS— In each Quarter of the Year 3
Fees for Slaughtering	8 DAY SCHOOLS AND SCHOLARS 19-20 6 DEAF AND DUMB AND BLIND INSTITUTION 7-20 5 DEATHS— In each Quarter of the Year 3 Decennial Return /

	PAGE.		
DESTITUTE CHILDREN'S ASYLUM	6-20	GAOIS—	PAGE.
DISEASES IN GAOLS	, 11	Prisoners received into, and Education 2	8-35
DISTILLERIES—LICENSED—DUTIES	198	" " Birth-places and Religious " in confinement	36 8-47
DISTILLING SPIRITS—LICENSES	209	Distinct persons received in, together with Education,	
DISTRICT COURTS CASES	324	Ages, Birth-places, and Religions 44 Diseases in	
DIVORCE AND MATRIMONIAL CAUSES COURT—FEES	227	Contract Tours	11
"Business done	323	Crippourry Hoggest von men Terrier	198
Dock Dues	213	G I A F	7-8
Dogs-Registration Fees	234	GOLD—	232
Doors, Imported—Duty on	198	Raised and Value (from 1851 to 1882)	263
DRIED FRUITS, IMPORTED - DUTY ON	198	Received at Mint by Escort from Gold-fields	262
DRUNKARDS PUNISHMENT ACT-FEES	233 .	,, (Decennial Return) Received into the Branch Royal Mint	262 -245
DRY DOCK, COCKATOO ISLAND-CHARGES	212	Charges on	202
Dues-		Coined at the Branch Royal Mint	245
Tonnage	208	Licenses to dig for Mipers' Rights, &c., Issued	208 326
Duties—	212	Revenue from	345
On Goods Imported	198	GOLD-MINING MACHINERY	3 <sup>2</sup> 7
Gold into Branch Royal Mint	202	GOVERNMENT ASYLUMS FOR THE INFIRM AND DESTITUTE	6
ECCLESIASTICAL RETURN	16	GRAIN COLORS OF ALL COLORS	,
EDUCATION—	. •	Grown in the Colony Mills for Grinding and Dressing	267 184
Private Schools and Scholars in each Electoral District	19	(Decembed Potum)	185
Summary of Schools and Scholars, &c., &c (Decennial Return)	20 20	GUNPOWDER-STORAGE FEES	231
Sunday Schools	17	GUNS-ARTILLERY	331
(Decennial Return)	18	HAMS, IMPORTED—DUTY ON	198
University of Sydney — Numbers of Students, Graduates, &c.—(Decennial Return)	21	HARBOUR AND LIGHT RATES	211
The second of th		HARBOUR REMOVAL DUES	211
•	332	HAWKERS' AND PEDLERS' LICENSE FEES	209
ELECTRIC TELEGRAPHS -		Home Institution	7
Number and Value of Telegrams	250 250	Hops, Imported—Duty on	. 198
Revenue received for Foreign and Intercolonial Tele-	- 3-	Hospitals	5
grams, &c. '	250	HOSPITALS FOR THE INSANE—	
Scale of Charges	215	Callan Park	7-8
EMIGRATION SEAWARD	2-4	Cooma	7-8 7-8
" (Decennial Return)	4	Parramatta—Criminal	7–8 7–8
EXCHANGE—Course of	235	"—Convict	7-8
Executions—	6.1	, —Free	7-8
Religion, Age, &c (Decennial Return)	64 64	HOUSE OF THE GOOD SAMARITAN	. 7
Expenditure—		HOUSE RENT—CURRENT PRICES PAID FOR	. 14
Military and Naval	255	Immigration— Arrivals seaward	2-4
Exports—		(Decennial Return)	4
Summary of	74	Expense on account of, &c.—(Decennial Return)	255
Decennial Return—Articles and Value  Decennial Return—Articles and Value	109 154	IMPORTS—	* 0 Q
Decennial Return—(Distinguishing Countries to	-54	Summary of	. 74
which exported) Decennial Return—(the Produce or Manufacture	170	Duty on	5-108
of the Colony, &c.)	171	Decennal Return—(Distinguishing the Countries	169
Live Stock—(Decennial Return)	172	Decennial Return—Articles and Value	145
Tallow— (Ditto)	172	Live Stock (Decennial Return)	171
FEES—	172	Impounding—Fees	234
- Schedule of, taken in the various Public Offices-		1	6–20
Chief Inspector of Sheep (Brands)	223	Insolvencies—Decennial Return	326
Colonial Secretary's Office	220 231	INSOLVENT ESTATES PROCEEDINGS—FEES TAKEN IN	229
Court of Claims	231	INTESTATE ESTATES—DECENNIAL RETURN	325
District Courts Office	230	Iron, Imported—Duty on	198
Divorce and Matrimonial Causes Court Government Printing Office	228 , 230	IRON MINES-QUANTITY RAISED, AND VALUE	264
Insolvency Court Office	229	JAMS AND JELLIES, IMPORTED—DUTY ON	198
Lands Office	220	Kerosene Shale Mines-Quantity raised, and value	264
Marine Board	211 231	Lands— Sold	225
Registrar General's Office	221	(Decennial Return)	33 <u>5</u> 338
Supreme Court Survey Office	224 220	Sold conditionally	338
Sheriff's Office and Fee 22	220 26-229	Set apart for Public purposes Fees on Grants of	339 220
Miscellaneous	232	Fees on Grants of	321
FEES RECEIVED BY MASTER IN EQUITY, &c. (DECENNIAL		Registration Fees	221
RETURN)	325	Discharges of Mortgages on Alienated and Unalienated	321 340
Ferries—Dues	2,10	Average price per acre	345
FISH—IMPORTED—DUTY ON	198	Leased for Pastoral purposes (Decennial Return)	346
FITZ ROY DRY DOCK—DUFS, &c	212	Revenue from, and Gold-fields Crown Grants Registered	345 322
FREE PUBLIC LIBRARY	23	Area alienated in virtue of Volunteer Land Orders,	J
FRUITS, IMPORTED—DUTY ON	198	from 1870 to 1883 inclusive	341
		II	

Tapp-	PAGE.	Mortgages — Page.
. 23222	196	On Land (Decennial Return) 321
Letters Posted	251	Live Stock (Ditto) 321
	23-27	Discharges of (Ditto) 321 Registration Fees 221
LICENSED HOUSE FOR THE INSANE, COOK'S RIVER	7-8 .	MUNICIPALITIES.
LICENSES—FOR VARIOUS PURPOSES—FEES	208 328	Sydney (City)—Revenue and Expenditure 256
Publicans'—Number issued  Fees for issuing	328 208	Other ,, ,, 257 ,, Electors and Voters 333
Liens-On Wool	321	", Electors and Voters 333  Museum—Australian—
" Growing Crops	322	Number of Visitors, &c 23
" , Registration Fees	.221	MUSTARD, IMPORTED—DUTY ON 198
Live Stock— In each Electoral District	265	Nails, Imported—Duty on 198
Decennial Return	26Ğ	Nautical School Ship "Vernon" 6-20
Slaughtered for Tallow and Lard (Decennial Return)  Mortgages on (Decennial Return)	196 321	NAVAL BRIGADE 331
Discharges of Mortgages on (Decennial Return)	321	" Expenditure 255
Registration Fees on Mortgage	221	NEW SOUTH WALES—ART GALLERY OF 22
LOCAL REVENUES—Municipality of City of Sydney Boroughs and Municipal Districts	256 257	NEWSPAPERS POSTED 251
Roads Trusts	259	NUTS, IMPORTED—DUTY ON 198
Lunacy—	7-8	OFFENCES REPORTED TO POLICE 65
Hospital for the Insane, Callan Park	7-8	OILMEN'S STORES, IMPORTED—DUTY ON 198
,, Gladesville	7-8	Oils, Imported—Duty on 198
,, Parramatta (Criminal)	7-8 7-8	OPIUM, IMPORTED—DUTY ON 198
", (Free)	<b>7–</b> 8	ORPHAN SCHOOLS 6-20
Receiving House for the Insane Darlinghurst	7-8	PACKET LICENSES—FRES 209
Licensed House for the Insane, Cook's River  MACHINERY USED IN GOLD-MINING	7-8 327	PAINTS, IMPORTED—DUTY ON 198
MAIZENA, IMPORTED—DUTY ON	327 198	PAPER CURRENCY IN CIRCULATION
MALT, IMPORTED-DUTY ON	198	PAPER, IMPORTED—DUTY ON 198
MANUFACTORIES, WORKS, &C.—		PASTURES AND STOCK PROTECTION ACT—FEES PAYABLE UNDER 232
In each Electoral District In Metropolitan and Country Districts, showing num-	186	PAWNBROKERS LICENSES—FEES 232
ber of hands employed	190	Pepper, Imported—Duty on 198
(Decennial Return)	192	Perry—License Fees 199
MANUFACTURES— Colonial Distilled Spirits (Decembed Return)	*~6	Petty Sessions—Fees 233
Colonial Distilled Spirits (Decennial Return)  Refined Sugar (Decennial Return)	196 195	PILOTAGE AND LIGHT RATES 211
Soap and Candles (Decennial Return)	194	" CERTIFICATES—FEES 211
Sugar from Cane grown in the Colony (Decennial Return Tallow and Lard (Decennial Return)	n) 195 196	Police—
Tobacco (Decennial Return)	194	Apprehensions made by, showing the nature of offence, together with Ages, Birth-places, &c 67
Woollens (Decennial Return)	194	Police Offices—Fees 233
MARINE BOARD—FEES	21]	POLITICAL FRANCHISE
Marriages—Decennial Return	3 221	POPULATION, IMMIGRATION, &C.—CONTENTS I
Measures—		POPULATION ON 3IST DECEMBER 2
In use Examining, Comparing, and Stamping—Fees	235 233	,, (Decennial Return) 2
Meteorology—Abstract of Observations at Sydney Observat		POSTAGE RATES 213
Mean Temperature at Sydney	312	Post Offices, and Letters passing through same, &c.
Readings of Earth Thermometers at Sydney Abstract of Observations at Country Stations	312 313	(DECENNIAL RETURN) 251
Abstract of Observations at Country Stations	J*3	POUNDREEFERS' FEES 234
Permanent Military Forces	329	Powder— Resting and Sporting—Imported—Duty on 100
Volunteer Force Expenditure	329 255	Blasting and Sporting—Imported—Duty on 199 " Storage of—Fees 232
MILLS AND MANUFACTURES—CONTENTS	255 183	PRESERVES, IMPORTED—DUTY ON 199
Mills—	ŭ	PRISONERS IN GAOLS 26
For Grinding and Dressing Grain in each Electoral Distr	10t184	PRIVATE SCHOOLS 19-20
(Decennial Return) MINERALS AND METALS	185 264	PRODUCTION—CONTENTS 261
MINERALS AND METALS	. 326`	PROTESTANT ORPHAN SCHOOL 6-20
Fees	208	PROVISIONS AND CLOTHING—RETAIL PRICES OF 14
Mines—		Publicans—Licenses issued to 328
Coal, Copper, Iron, Tin, &c.—Quantity raised and Value ,, (Decennial Return)	· 264 265	" FEES FOR ISSUING 209
MINT, ROYAL BRANCH, SYDNEY-	_	PUBLIC WORSHIP 16
Gold in	236	Public Schools, &c 20
Gold Received and Issued since its opening Gold Received by Escort	245 262	PUBLIC WORKS 272
Charges	202	QUARANTINE—EXPENSE ON ACCOUNT OF 255
MISCELLANEOUS—CONTENTS	271	QUARTER SESSIONS—COURTS OF—
MOLASSES AND TREACLE IMPORTED—DUTY ON		Committals, Trials, Convictions, and Acquittals 57-63 Indictments and Informations in 66
MONEY PAID FOR IMMIGRATION	255	RAGGED SCHOOLS 7
MONEY— Coin and Bullion in Mint, Banks, &c	236	RAILWAYS AND TRAMWAYS—
Paper Currency in Circulation	238	III?
MONEY ORDERS-ISSUED AND PAID, &c	252	(Decennial Return) 247
(Decennial Return) Commission for Issuing	25 <b>5</b> , 214	RATES OF WAGES—AVERAGE (SEPTENNIAL RETURN) 12

•		٠		
AL AND LEASEHOLD ESTATES-TRANSACTIONS I	N	PAGE. 320	Sugar	PAGE.
11 PROPERTY ACT—TRANSACTIONS UNDER		-	Made in the Colony, and number of Manufactories	195
. Daysana Dassana	DED.	322	Imported—Duty on	199
,, Dealings Registered unity Crown Grants Register		322 322	Refined—(Decennial Return)	195
,, FEES		322 221	SUGAR-CANE GROWN IN THE COLONY—(See "AGRICUL-	265
SEIVING-HOUSE FOR THE INSANE, DARLINGHURS		7-8	TURE")	267
REFORMATORY AND INDUSTRIAL SCHOOLS		6-20	In each Month of the Year	10
REGISTERED ELECTORS, &c		332	(Decennial Return)	10
RELIGION, EDUCATION, AND CRIME—CONTENTS		15	SUNDAY SCHOOLS—	
REVENUE—CUSTOMS		181	Of each Denomination (Decennial Return)	17 18
RICE, IMPORTED—DUTY ON		199		10
Roads Trusts		259	SUPREME AND CIRCUIT COURTS— Criminal Cases	56
ROMAN CATHOLIC ORPHAN SCHOOL		6-20	Civil Cases	323
ROPE, IMPORTED—DUTY ON			, Fees	224
RUM DISTILLED IN THE COLONY—(DECENNIAL RI		199	Indictments and Informations, in the	66
Runs for Pastoral Purposes—Rents and Assess		196	SYDNEY FEMALE SCHOOL OF INDUSTRY	7
		208	SYDNEY FEMALE REFUGE	7
SAGO, IMPORTED—DUTY ON		199	SYDNEY GRAMMAR SCHOOL	20
SALT AND SALTPETRE, IMPORTED—DUTY ON		199	SYDNEY SAILORS' HOME	7
SARSAPARILLA, IMPORTED—DUTY ON		199	TALLOW-	_
SASHES, IMPORTED—DUTY ON		. 199	Made in the Colony (Decennial Return)	196
Schoots-		-99	Taxes, Duties, &c	198
Aboriginal Mission, Maloga		7	TEA, IMPORTED—DUTY ON	199
Under Department of Public Instruction		20	TECHNOLOGICAL, INDUSTRIAL, AND SANITARY MUSEUM	23
Protestant Orphan School Roman Catholic Orphan School Nautical School Ship "Vernon"		6-20	Telegrams—	
Nautical School Ship "Vernon"		6-20 6-20	Number of Messages Received and Issued	250
Reformatory and Industrial Schools		6-20	Charges for Transmission	215
Asylum for Destitute Children	•••		TIMBER—	
Sydney Female School of Industry Deaf and Dumb and Blind Institution	•••	6	Import Duty on	199 209
Ragged Schools	1	7-20	TIN MINES—QUANTITY RAISED, AND VALUE	.264
Summary of Schools, and Scholars and Receipts	3	20	TOBACCO—	, 204
Public		20	Imported—Duty on	199
Denominational		20	1 345	194
(Decennial Return)	•••	19: 20	Grown in the Colony—(See "AGRICULTURE")	267
Sunday		17	Tolls—Fees	210
(Decennial Return)	. •••	18	TONNAGE DUTY	208
Of Art, Public Libraries, &c	-	24	Town Allotments—(See "Land Sales")	335
SHEEPOWNERS—CONTRIBUTIONS PAYABLE BY	***	232	TRADE AND COMMERCE—CONTENTS	73
SHIPPING—STEAM AND SAILING VESSELS—			TRADE MARKS—REGISTRATION FEES	223
Inwards—Countries from whence arrived	•••	173	TRAMWAYS-EARNINGS AND EXPENDITURE, &c	246
Nationality of Ports at which entered	•••	175 -175	TREACLE AND MOLASSES, IMPORTED—DUTY ON	199
(Decennial Return)		175	TURPENTINE, IMPORTED—DUTY ON	
Outwards—Countries to which departed	•••	176		199
Nationality of Ports from which departed	•••	179	University of Sydney—Students	21
(Decennial Return)	•••	179 ´. 180	" Graduates, &c	21
, Built and Registered—Number, Tonnage, and D	escrip-	.	" RECEIPTS AND EXPENDITURE	21
tion		180	VACCINATION	334
(Decennial Return) SHIPPING MASTERS—ENGAGEMENT AND DISCHAR		180	VARNISH, IMPORTED—DUTY ON	199
~ ~			"Vernon"—Nautical School Ship	6-20
(0 T T)	• •••	212	Vessels—(See "Shipping")	171
Strumming Tathonmen Dumy or		199	VINEGAR, IMPORTED—DUTY ON	199
A	•••	199	VINEYARDS—(See "AGRICULTURE")	267
KIAP—	•••	232	Warmer Than an	•
Manufactured during the Year (Decennial Retu	\		<u>.</u>	329
SODA CRYSTALS, IMPORTED.—DUTY ON	,	194	" Expense on account of	255
SPICES, IMPORTED—DUTY ON		199	Wages—Average rates of (Septennial Return)	12
O	`	199	Warehouses, Bonded—Charges on	202
	• •••	209	WATERWORKS /	310
T			Weights in Use	235
Brandy made in the Colony		199 267	Coren invited to the Contraction Thereof	233
Colonial Distilled (Decennial Return)		196	Wrinnian Dimna	203
Colonial Brandy—Duty on	ą.···	199	WINE—	203
Licenses to distil, and for rectifying and compo	unding	200	Imported—Duty on	199
St. Andrew's College		20	Made in the Colony—(See "AGRICULTURE")	267
ST: PAUL'S COLLEGE	•••	. 20	WINE, CIDER, AND PERRY—LICENSE FEES	199
St. John's College	•••	20	Wool-	//
STAMP DUTIES	<b></b>	200	Exported—(Decennial Return)	172
STARCH, IMPORTED—DUTY ON		199	Liens on	321
STATISTICAL VIEW OF THE COLONY FROM EARLIEST	PERIOD		Registration Fees WOOLLENS—	221
STOCKS IN BONDED WAREHOUSES		180	Manufactured (Decennial Return)	194
Succades, Imported—Duty on	•••	199	WOOLPACES, IMPORTED—DUTY ON	199
		~99	,	-77
		ι	· · · · · · · · · · · · · · · · · · ·	

## STATISTICAL REGISTER

OF

NEW SOUTH WALES,
1883.

## AUSTRALASIAN COLONIES.

STATISTICAL RETURN showing the relative positions and aggregate importance of the Australasian Colonies, at the close of the Year 1883.

NAME OF COLONY.	Area in Square Miles.	Estimated Population at the middle of 1883.	Revenue of 1883.	Revenue per head of Population.	Proportion of Revenue of 1883, raised by Taxation.	Rate of Taxation per head of Population.	Value of Imports for 1883.	Value of Imports per head of the Population.	Value of Exports for 1883.	Value of Exports per head of the Population.	Total Value of Trade, Imports and Exports.	Value of Trade per head of the Population.	Miles of Railway Open, 31 Dec., 1883.	Miles of Railway in course of Construction, 31 Dec., 1883.	Miles of Telegraph Lines Open, 31 Dec., 1883.	Miles of Telegraph Wire Open, 31 Dec., 1883.	Mile of Telegration course Construction 31 Dec.,	raph in Note of unaction,	o. of Acres nder Crop in 1883.	No. of Horses in 1883.	No. of Cattle in 1883.	No. of Sheep in 1883.	No. of Pigs in 1883.	Estimated Population on 31 Dec., 1883.	Public Debt on 31 Dec., 1883.	Rate of Indebtedness per head of Population.
			£	£ s. d.	£	£ s. d.	£	£ s. d.	£	£ s. d.	£	£ s. d.					Length of Lines.	Length of Wires.							£	£ s. d.
New South Wales	310,700 120	840,614	6,470,341	7 13 11	1,891,708	2 5 0	20,960,157	24 18 8	19,886,018	23 13 2	40,846,175	48 11 10	†† <b>1,</b> 365 ½	597	9,315	17,272	369	421	789,082	326,964	1,646,753	34,418,488	189,050	869,310	21,632,459	24 17 8
Victoria	87,884	917,310	5,611,253	6 2 4	2,334,255	2 11 7	17,743,846	19 6 10	16,398,863	17 17 7	34,142,709	37 4 5	1,562	130	3,660	7,271	30	86 ‡‡	2,215,923	286,779	1,297,546	10,739,021	233,525	931,790	24,308,175	26 1 9
South Australia	380,070	298,458	2,060,140	6 18 0	637,751	229	6,310,055	21 2 10	4,883,461	16 7 3	11,193,516	37 10 1	9903	$225\frac{1}{4}$	5,0931	8,0703	49	520	2,754,560	164,360	319,620	6,677,067	108,714	304,515	13,891,900	45 12 5
Queensland	668,224	267,865	<b>2</b> ,5 <sup>8</sup> 3,444	9 12 11	929,430	3 9 5	6,233,351	23 5 5	5,276,608	19 13 11	11,509,959	42 19 4	1,038	454	6,654	10,617¾	390	390	157,243	236,154	4,246,141	11,507,475	52,809	287,475	14,917,850	51 17 10
Tasmania	26,215	124,350	562,189	4 10 5	388,406	3 2 5	1,832,637	14 14 9	1,731,599	13 18 6	3,564,236	28 13 3	167	222	*1,273	*1,543	20	20	143,750	26,840	130,525	1,831,069	55,774	126,220	2,385,600	18 18 3
Western Australia	97 <sup>8</sup> ,455	31,233	316,719	10 2 10	126,131	4 0 9	516,846	16 11 0	447,010	14 6 3	963,856	30 17 2	115	68	1,585	1,609	750	750	54,260	32,884	64,558	1,315,155	18,514	31,700	611,000	19 5 6
Total	2,451,548	2,479,830	17,604,096	7 2 0	6,307,681	2 10 10	53,596,892	21 12 3	48,623,559	19 12 2	102,220,451	41 4 5	5,238 <del>1</del>	1,6961	27,5801	46,3831	1,608	2,187	6,114,818	1,073,981	7,705,143	66,488,275	658,386	2,551,010	77,746,984	30 9 6
New Zealand	104,403	†527,752	3,871,267	7 6 8	** 2,080,084	**3 18 7	7,974,038	15 1 3	7,095,999	13 8 2	15,070,037	28 9 5	‡1,480	201	4,074	10,037	18	37 8	1,154,105	¶161,736	¶698,637	13,384,075	¶200,083	†540,877	31,385,411	<sub>5</sub> 8 o 6
Total for the Australasian Colonies	2,555,951	3,007,582	21,475,363	7 2 9	8,387,765	2 15 9	61,570,930	20 9 5	55,719,558	18 10 6	117,290,488	38 19 11	6,7181	1,8971	31,6541	56,420½	1,626	2,224	7,268,923	1,235,717	8,403,780	79,872,350	858,469	3,091,887	109,132,395	35 5 11
																	[	miles in langt				nder green ferrege				1881

<sup>\*</sup> Includes Tasmanian Cable.

<sup>+</sup> Exclusive of Maori Population, 44,097.

<sup>‡</sup> Includes a private line 91 miles in length.

<sup>\*\*</sup> Approximately

<sup>††</sup> Includes a Private Line 45 miles in length.

<sup>‡‡</sup> Including 286,866 acres under green forage, and 174,607 acres of land in fallow.

## PART I.

# POPULATION, IMMIGRATION, VITAL STATISTICS, &c.

## CONTENTS.

Number of •Return.			Page.
1	Population on 31 December	•••	2
2.	" (Decennial Return)	•••	2
3	Marriages—(Decennial Return)	•••	3
4	Births and Deaths—for each Quarter of the year	٠	3
5	" " (Decennial Return)	•••	- 3
6	Immigration—(Decennial Return)	•••	4
7	Emigration—(Decennial Return)		<b>4</b> :
8	Charitable Institutions		5, 6, 7
	Lunacy:—		-,-,-
9 .	Receiving House for the Insane, Darlinghurst	,	8 <b>,9</b>
10	Hospital for the Insone Gladesville		8 <b>, 9</b>
	Downwooddo (Twos)	•••	
<u>.</u>	Demonstrate (Christian IV	•••	8,9
		***	8 <b>, 9</b> .
	" Parramatta (Convict)	•••	8,9
	" Newcastle	•••	8,9
	" Cooma (Temporary)	•••	8,9
	" Callan Park	•••	8 <b>, 9</b>
	Licensed House for the Insane, Cook's River		8,9
11	Suicides—Distinguishing modes of Death and Number in each Month		10
12	" (Decennial Return)		10
. 13	Diseases in the several Gaols and Police Gaols		. 11
14	Average Rates of Wages—(Septennial Return)		12
15	Average Prices of Clothing—(Septennial Return)		13
16	Retail Prices of Provisions &c. and House Bont		14

#### POPULATION.

No. 1.—RETURN of the INCREASE and DECREASE of the POPULATION of the Colony, from the 1st of January to the 31st of December, 1883, and of the total Number on the latter date.

	-		Male	эя.	Fem	ales.	Total.	General Total.
IMMIGRATION AND BIRTHS—						`		
Increase by Immigration (Seaward)	•••		*46,543		20,663		67,206	
Births	i		16,014		15,267	• "	31,281	,
Total Increase	•••			62,557	•••••	35,930		98,487
EMIGRATION AND DEATHS—							•	
Decrease by Departure (Seaward)	•••		<b>†</b> 24,286		10,110	,	34,396	
Deaths		٠,٠	7,116	•	5,133		12,249	
Total Decrease		•••		31,402		15,243	· · · · · · · · · · · · · · · · · · ·	46,645
Net Increase	•••			31,155		20,687		51,842
Estimated Population on 31st December,	1882			449,342		368,126		817,468
Estimated Population on 31st December,	1883			480,497		388,813		869,310

<sup>\*</sup> Includes 1,939 Chinese.

† Includes 1,402 Chinese.

N.B.—There are no means of ascertaining the overland migration between New South Wales and the neighbouring Colonies.

No. 2.—DECENNIAL RETURN of the Population of the Colony.

, i		Population on 31st I	December.		Estimated Population on 31st December.						
Year.	Males.	Females.	Total.	Year.	Males.	Females.	Total.				
1874	321,447	262,831	584,278	1879	409,665	324,617	734,282				
1875	334,461	272,191	606,652	1880	431,461	339,063	770,524				
1876	347,869	281,907	629,776	1881	429,278	3511989	* 781,265				
1877	3 <sup>6</sup> 7,323	294,889	662,212	1882	449,342	368, i 26	817,468				
i878	385,678	308,065	693,743	1883	480,497	388 <sub>1</sub> 813	869,310				

<sup>\*</sup> Figures adjusted from Census.

#### MARRIAGES.

No. 3.—DECENNIAL RETURN of the Number of Marriages registered in the Colony.

DENOMINATION.	1874.	1875.	1876.	1877.	1878.	1879.	1880.	1881.	1882.	1883.
	No.	No.	No.	No.	No.	No.	No.	No.	No.	No.
Church of England	1,572	1,618	1,759	1,869	2,098	2,182	2,252	2,487	2,768	2,949
Roman Catholic	837	953	921	990	1,009	982	1,021	1,171	1,315	1,414
Presbyterian	886	906	761	854	821	722	768	872	955	950
Wesleyan Methodist	518	502	487	509	556	605	618	651	704	712
Primitive Methodist	60	93	101	110	94	111	101	146	134	157
Congregationalist	180	186	232	243	291	331	364	433	516	565
Baptist	52	- 46	39	70	89	90	93	85	79	101
Unitarian	т	r			ī	ī			,,,,	5
Hebrew	10	11	14	20	20	22	17	27	22	24
Protestant Episcopal	5	16	16	3	7	2	2			
The Charles of The last		.,,	·							3
0 77 11 1	14	17	19	20	11	13	9	13	14	10
Obsistions		4	4	3	11	7	9	3	. 14	1
Holy Catholic and Aposto	į.		"	,		<b>'</b>	, ,	3	3	•
Ohumah:	•••••			,	}	••••		2	,,.	,,
Independent (unconnected)	;;				,,,,,,,	.,,.		,,	,,,,,,	12
Welsh Church		,				1	,	.,	2	,,
Free Christian Church		2	2				11111	.2		8
Friends	,,,,,,,					,		.,	;	T
Salvation Army				.,					,.	3
Bible Christians				••••						2
Anglo-Israelites		,			,	******			, <b>.</b>	2
D	208	250	275	303	309	322	318	392	434	486
Totals	4,343	4,605	4,630	4,994	5,317	5,391	5,572	6,284	6,948	7,405

#### BIRTHS AND DEATHS.

No. 4.—RETURN of the Number of Births and Deaths of both Sexes registered in the Colony during each Quarter of the Year 1883.

0		Births.				Deaths.					
Quarter ending—	Males.	Females.	Total.	Quarter ending-	Males.	Females.	Total.				
31 March	3,737	3,641	7,378	31 March	1,822	1,303	3,125				
30 June	4,017	3,738	7,755	30 June ,	ī,793	1,288	3,081				
30 September	4,078	3,922	8,000	30 September	1,630	1,160	2,790				
31 December	4,182	3,966	8,148	31 December	1,871	1,382	3,253				
Total	16,014	15,267	31,281	Total	7,116	5,133	12,249				

No. 5.—DECENNIAL RETURN of BIRTHS and DEATHS registered in the Colony.

. V		Births.		**		Deaths.	
Year	Males.	Females.	Total.	Year.	Males.	Females.	Total.
1874 1875 1876 1877 1878 1879 1880 1881 1882	11,323 11,380 11,791 12,292 13,082 13,840 14,424 14,891 15,087	10,855 11,148 11,557 11,559 12,246 13,093 13,738 14,102 14,615 16,267	22,178 22,528 23,298 23,851 25,328 26,933 28,162 28,993 29,702 31,281	1874 1875 1876 1877 1878 1879 1880 1881 1882	5,022 6,245 6,508 5,877 6,284 6,082 6,638 6,753 7,596 7,116	3,630 4,526 4,685 3,992 4,479 4,118 4,593 4,783 5,220 5,133	8,652 10,771 11,193 9,869 10,763 10,200 11,231 11,536 12,816

#### IMMIGRATION.

No. 6.—DECENNIAL RETURN of the Number of Immigrants who arrived in the Colony Seaward, distinguishing those who arrived at the Public Expense, from the United Kingdom.

	Ir Unit	mmigra ed Kina	nts at the gdom (un Re	e Public der the egulatio	Assisted	from t Immigr	he ation	Ir	nmigrau	țs at thei	r own I	Expense i	rom all	Countrie	·8•		T	otal Num	iber of l	Immigran	ts arriv	ed.		Religion the P	of Immi ublic Exp	grants at pense.	Native (	ountrie he Publ	es of Imn ic Expen	nigrants ise.
Year.		Adult	.a.		Children	<b>.</b>	Total.		Adults.			Children		Chinese,	Total.		Adults.			Children.		Ch !	General	Protest-	Roman Catho-	Other Reli-	England and	Scot-		Other
	Male.	Femal	e. Total.	Male.	Female.	Total.	Total.	Male.	Female.	Total.	Male.	Female.	I I	Cinnese,	Totai.	Male.	Female.	Total.	Male.	Female.		Chinese.	Total.	ants.	lics.	gions.	Wales.	land.	Ireland.	Coun- tries.
1874 1875	427	41			, 00		1080	19,242	5,361	24,603			3,208			19,669		25,441 26,448					29,756	721	359		533	108 163	433 306	6
1876	395 642 2,892	4:	24 719 29 1,071 27 4,519	208	184	392	1463	20,614 20,746	6,345	25,729 26,959 27,766	2,156	1,668	3,824 3,960	696	31,479	21,256	6,774	28,030 32,285	2,364	1,852	4,216	696	30,967 32,942 38,628		375 1,403	 2 61	494 841 3,689	188 418	407 1,446	27 465
1878 1879	2,091 1,906	₹,75	54 3,845 11 4,047	699	646	1,345	<b>†</b> 5190	20,769 23,832	7,427 8,528	28,196 32,360	2,173 2,297	2,134	4,008 4,43 <sup>1</sup>	2,485 1,979	34,689	22,860	9,181 10,669	32,041 36,407	3,137	2,481	5,353 6,115	2,485 1,979	39,879 44,501	3,417	1,716	57 21	2,864 2,808	304 700	1,840 2,125	18:
880 881	929	E,02	25 2,345 29 1,958	327	292	619	2577	25,744 25,783	9,741	35,048 35,524	2,689	2,468	5,157	4,465	45,146	26,894 26,712	10,770	37,482	3,016	2,760	5,776	4,465	47,723	1,649	1,470	50 50	906	211	1,648	7
1882 1883			2,200 18 6,088			1,033 2,281				37,749 56,076			5,300 9,194	1,936	67,200	27,207 43,316	18,848	37,749 62,164	2,755 5,815	2,545 5,660				2,587 6,442	626 1,758	20 169	2,017 5,382	408 937	764 1,903	14

<sup>\*</sup> Includes 761 assisted Immigrants who arrived from New York

Note. -No account is kept of the number of persons who arrive overland from the adjacent Colonies.

#### EMIGRATION.

No. 7.—DECENNIAL RETURN of the Number of EMIGBANTS who departed from the Colony SEAWARD.

		Adults.		·	Children.	,	GN In and	Consul Watel
Year.	Males.	Females.	Total.	Males.	Females.	Total.	Chinese.	General Total.
1874	12,508 12,748 14,089 12,908 13,691 12,853 16,270 15,101 17,683 21,039	3,997 4,401 4,945 5,150 5,393 5,415 7,054 6,704 7,080 8,845	16,505 17,149 19,034 18,058 19,084 18,268 23,324 21,805 24,763 29,884	1,123 1,167 1,162 980 1,409 1,215 1,612 1,424 1,547 1,845	718 825 787 646 860 655 747 667 778	1,841 1,992 1,949 1,626 2,269 1,870 2,359 2,091 2,325 3,110	933 1,209 940 490 1,560 557 876 929 884 1,402	19,279 20,350 21,923 20,174 22,913 20,695 26,559 24,825 27,972 34,396

#### CHARITABLE INSTITUTIONS.

No. 8.—RETURN of the Number of Charitable Institutions in the Colony in the Year 1883, showing the Number of Persons Admitted, Discharged, Died, &c.; and the Receipts and Disbursements.

institutions.			he ment on ., 1882.		Admitting the	Year	during	rged, &c., the Year 883.	du	Died ring the 1883.	Year	Est	aining tablishm st Dec.	ment	receiv Re	Paupe ving o elief du Year	ut-door uring		pts during the Year	1883.	Disbursements during	Amount expended on the building in 1883, and
	M.	<b>F.</b>	Total.	М.	F.	Total.	м. н	Total	М.	F.	Total.	M.	F.	Total.	м:	F.	Total.	From the Colonial Treasury.	Contributions, Fees, Police Fines, and other sources.	Total.	the Year 1883.	included in the previous column.
**St. Vincent's (Sydney)		68	208	2300		·	.	18 2796	230	79	309	162		221			8904	£ s. d. 30,376 14 9	£ s. d.	£ s. d. 34,952 5 9	£ s. d.	£ s. d. 18,056 15 9
Albury  **Araluen  Armidale and New England  Balranald <sup>4</sup> Bathurst  Bombala <sup>‡</sup> Bourke  Braidwood  Brewarrina <sup>5</sup>	. 11 			158  151 42 214  130 23 27	57	207  172 42 271  130 26	 140 32	1		5 3 6 9 7	8  13 6 26  12 2	13  17 6 16 	 1  6	17  18 6 22  13 3			226	2,108 0 2 	1,398 14 11  789 3 7 352 15 1 861 10 5 150 0 0 815 10 5 285 0 4 640 16 0	1,585 8 7 911 14 9 1,868 0 9 150 0 0 1,261 0 4 385 0 4 940 4 2	2,322 17 7 1,515 3 7 824 6 9 2,107 0 10 1,214 18 8 360 10 5 1,668 10 5	1,162 2 9
Carcoar	3	3	6 2 2 3 	37 29 13 42 	3	45 30 15 45 	37 21 9 33  6 .	7 44 21 2 11 2 35 6		4 6 9	5 7 4 9 	3	I	2 4 2 4 	  1		7   1  5	200 0 0 418 5 0 170 10 7 467 11 6	288 13 2 338 17 5 209 4 9 292 14 1	488 13 2 757 2 5 379 15 4 760 5 7	374 12 5 808 9 10 361 17 7 488 5 8	16 14 3 102 4 6 1 1 0 1 9 6
Cowra Deniliquin Dubbo² Forbes Glen Innes Goulburn Grafton Grenfell Gulgong Gundagai	. 5	3	1 14 8 6 5 12 3 1	28 99 112 84 78 219 64 15 43 28	6	36 105 125 95 82 243 66 19 56	60 10 33 24	8 27 5 91 6 109 7, 79 1 75 22 230 2 62 3 13 10 43 2 26		5 2 2 2 5 3 5 1	8 16 18 14 8 16 7 3 20	12 1 5 4 6 	5 3 	2 12 6 8 4 9 	 48 20  37 10 4 9	5  25	62 11 5 14	116 16 3 531 9 5 500 15 6 523 9 0 359 4 4 300 0 0 499 19 8 150 8 8 150 8 8 129 14 7 136 16 4	421 15 2 521 15 2 456 8 6 388 14 6 1,041 18 0 572 7 2 188 5 8 181 13 8 264 7 6 219 10 11	538 II 5 1,053 4 7 957 4 7 912 3 6 1,401 2 4 872 7 2 688 5 4 332 2 4 494 2 I 356 7 3	477 3 11 951 15 9 1,208 6 0 1,095 11 0 1,154 9 7 594 0 3 599 3 1 296 18 10 561 5 10 352 5 0	14 11 6 70 8 5 350 4 0 293 11 11 359 9 0 170 8 6 1 7 0
Gunnedah Hay Hill End Inverell Kempsey Maitland †Little Bay (Coast Hospital and Sanatorium)	1	3 1 2		46 167 18 72 49 130	3 20 10 47	49 193 21 92 59 177	20 68 42 113	3 41 24 174 2 22 20 88 8 50 43 156	21	1 1 1 2 1 5 2 2	8 23 3 5 3 17	1 10  6 5 12	I 2 I 4	10 1 8 6 16	96 5  9	 5 45	 116  14 160	629 15 1 531 11 3 129 15 10 325 10 3 227 13 6 700 0 0	307 8 2 500 5 6 180 11 8 594 4 7 961 14 8 529 19 3	937 3 3 1,031 16 9 310 7 6 919 14 10 1,189 8 2 1,229 19 3	510 2 11 909 19 6 287 14 1 920 18 4 407 8 0 1,168 18 3	129 10 7 11 16 1 2 12 0 38 0 3
Mudgee Murrurundi :	5 17	2 1 5	 2 6 22	87 92 49 35 94 229	41 28 11 12 10 41	120 60 47 104 270	82 43 31 85 212	-1	18	5	1 10 6 3 7 23	4 8 1 2 8 16	3 1 3 1 6	7 9 1 5 9 22	 I 		  	300 0 0 291 1 1 .415 17 0 399 19 10 899 19 10	515 9 6 184 8 7 183 15 0 401 2 3 1,156 7 10	815 9 6 475 9 8 599 12 0 801 2 1 2,056 7 8	815 5 6 466 1 11 529 6 10 633 10 8 2,013 18 4	1179 3 4 *254 5 6 478 14 0
Parramatta Parkes	1 , -			177 31  14	58	<sup>2</sup> 35 43  15	- 1	46 207 11 30  1 14		3	 1	16 4 	7	23  1		•••	•••	249 19 10 330 13 5 	322 15 9 267 11 6  153 8 9	572 15 7 598 4 11 242 10 9	1,334 3 1 612 4 1 203 17 11	145 10 0

New Mortuary built during the year.

2 Includes impounding fees for 1882.

8 Includes £68 138. 3d. for trenching and planting trees, and £110 178. for fencing, erecting gates, &c.

4 Includes £45 128. 7d., laid out on building and grounds, debited to Building Fund.

5 Opened 30 July, 1883.

\* Includes expenditure for furniture, surgical instruments, and other necessary items.

† For a considerable portion of the year the hospital was vacant.

‡ In course of erection.

\*\* No Return.

institutions.		In thablishing to Dec.	nent on	dur	Admiting th	e Year	Disc duri	harge ng the 1883.	l, &c., Year	dur	Died ing the 1883	e Year	Es	tablish	g in the iment c., 1883.	R	elief d	pers out-door luring ir 1883.	Reco	cipts during the Yes	л 1883.	Disbursements during the Year 1883.	'Amount expende on the building in 1883, and
	М.	F.	Total.	М.	F.	Total.	М.	F.	Total.	М.	F.	Total.	М.	F.	Total.	M.	F.	Total.	From the Colonial Treasury.	From Voluntary Contributions, Fees, Police Fines, and other sources.	Total.	the rear 1883.	included in the previous column
Hospitals—continued. Scone (also Asylum) Sofala Tamworth Temora Tenterfield Urana Vegetable Creek* Warialda Wellington Wilcannia Windsor Wollongong Walgett Wagga Wagga Yass Young	7 11 8 2 2 1  5  28 1 4 11 1	    7	8 1 8 2 3 1 6 18 35 1 4 12 2 12	29  90 28 26 40  34 24 171 87 55 147 28 109	156 6 3 6 3 2 58 55 25 25 25 25 25 25 25 25 25 25 25 25	 105 34 32 43  40 27 171 119 60	28 1 81 25 22 38  33 18 158 76 47 51 121 26 93	18 15 5 6 2 6 1 29 4 5 19 4 14	46 1 96 30 28 40  39 158 105 56 140 30	3 3 3 1 5 4 16 13 2 11 26 3 18		4 8 4 4 2 5 5 16 16 3 14 31 5 5 22	5 1 9 2 1 2 1 26 7 3 11 	1	6 1 9 .2 2 3 15 33 7 3 3 13 1 6	14 14 14 14 10	6	53	# 8. d.  154 II 9 21 I 0 233 IO II 299 I9 8 113 .5 8 197 5 5 150 0 0 169 I8 2 52 I5 0 994 0 8 400 0 0 198 9 II 399 I9 8 1,426 I II 42 IO IO 280 3 2	£ s. d. 191 17 11 34 15 10 135 8 5 205 10 11 246 17 9 405 14 2 256 19 4 241 18 8 119 4 7 2,552 3 4 983 4 11 253 19 10 502 11 11 1,165 7 6 270 1 2 376 16 3	£ s. d. 346 9 8 55 16 10 368 19 4 505 10 7 360 3 5 602 19 7 406 19 4 411 16 10 171 19 7 3,546 4 0 1,383 4 11 452 9 9 902 11 7 2,591 9 5 312 12 0 656 19 5	£ 8. d. 504 14 0 48 14 0 630 17 0 499 16 2 466 3 9 583 0 6 1,779 2 3   482 19 5 393 7 1 3,546 4 0 1,241 13 4 278 0 911 11 3 3,212 5 1 260 2 2 1,082 6 4	\$\xi\ 8 \ 18 \ 14 \ 3 \\ \text{\$\frac{848}{81} \ 15 \ 0 \\ \text{\$\frac{82}{82} \ 16 \ 4 \\ \text{\$\frac{81}{81} \ 18 \ 8 \\ \text{\$\frac{21}{12} \ 6 \\ \text{\$\frac{89}{14} \ 6 \\ \text{\$\frac{1}{10} \ 14 \ 7 \ 0 \\ \text{\$\frac{19}{19} \ 5 \ 0 \\ \text{\$\frac{19}{237} \ 7 \ 6 \\ \text{\$\frac{1}{9} \ 16 \ 10 \\ \text{\$\frac{1}{2} \ 37 \ 7 \ 7 \ 6 \\ \text{\$\frac{1}{9} \ 237 \ 7 \ 7 \\ \text{\$\frac{1}{9} \ 237 \ 7 \ 7 \\ \text{\$\frac{1}{9} \ 237 \ 7 \ 7 \\ \text{\$\frac{1}{9} \ 237 \ 7 \ 7 \\ \text{\$\frac{1}{9} \ 237 \ 7 \ 7 \\ \text{\$\frac{1}{9} \ 237 \ 7 \ 7 \\ \text{\$\frac{1}{9} \ 237 \ 7 \ 7 \\ \text{\$\frac{1}{9} \ 237 \ 7 \ 7 \\ \text{\$\frac{1}{9} \ 237 \ 7 \ 7 \\ \text{\$\frac{1}{9} \ 6 \ 10 \\ \text{\$\frac{1}{9} \ 237 \ 7 \ 7 \\ \text{\$\frac{1}{9} \ 6 \ 10 \\ \text{\$\frac{1}{9} \ 237 \ 7 \ 6 \\ \text{\$\frac{1}{9} \ 16 \ 10 \\ \text{\$\frac{1}{9} \ 237 \ 7 \ 7 \ 6 \\ \text{\$\frac{1}{9} \ 16 \ 10 \\ \text{\$\frac{1}{9} \ 10 \\ 10 \\ \text{\$\frac{1}{9} \ 10 \\ 10 \\\ \text{\$\frac{1}{9} \ 10 \\ 10 \\\
Total	437	123	560	6161	1524	7685	5502	357	6859	638	158	796	466	. 128	594	439	216	9785	51,171 17 8	29,502 18 11	80,674 16 7	83,957 7 8	28,665 19 0
Liverpool Sydney (Pitt-street) ,, (Children and births)	 219 733  339	284  244  4	284 219 733 244 203 340 15	 757 969  714 47	316  297  8 18	316 757 969 297 350 722 65	637 772	245  273  9	245 637 772 273 488 716 56	 72 206  78 8	63  5 	63 72 206 5 60 78 8	 267 724  268	292  107  5	292 267 724 107 161 268			  **2888  26	} 19077 19 10 } 4,767 10 0 4,988 6 7 178 2 4	1,167 17 10 	19,077 19 10 5,935 7 10 4,988 6 7 405 2 8	19,077 19 10 8,543 3 8 4,988 6 7 503 19 10	1,156 9 11
	1302	533	203	2487	639	3,126 350	2155	544 	2,699 488	364 	68 	432 60	1270	404 	1,674 161	5	21	2,914 	29,011 18 9	1,394 18 2	30,406 16 11	33,113 9 11	1,156 9 11
Benevolent Societies. Bega† West Maitland Total		3	13	24		37	21	12	33		••••	I	12	4	16	119	15 99		247 18 10	59 19 6 381 17 5 441 16 11	59 19 6 629 16 3 689 15 9	33 8 0 584 4 10	
ORPHAN AND INDUSTRIAL SCHOOLS, &c. Protestant Orphan School Roman Catholic Orphan School Nautical School Ship "Vernon" Industrial School for Girls, Biloela Shaftesbury Reformatory for Girls	149	37 100  114	186 256 186 130	25 29 136 4	22 14  56	47 43 136 60	50 53	37 51  64	87 104 108 71	2 I		2	124 130 213 13	22 63  106	146 • 193 213 119				} 7,095 I IO 4,089 8 3 2,327 IO 8 I,002 IO 2	185 0 3	7,095 I IO 4,274 8 6 2,327 IO 8,	5,027 0 0	1,113 10 4
Asylum for Destitute Children, Randwick‡	387	256	643	77	36	113	105	104	209	1	. 1	2	358	187	545				††12,351 17 9	4,140 14 9	16,492 12 6	14,725 7 2	2,248 7 ro

<sup>\*</sup> Not yet opened. † No building. Being only constituted a Benevolent Society, affording out-door relief only. † The actual cost for maintenance, education, and general management, £20 7s. 8\frac{3}{4}d. per head. § For new fence around Hospital. | No unclaimed poundages received for 1883. ¶ The sum of £238 17s. 6d. was paid in 1883, as balance of contracts for building accepted in 1882. \*\* Cases relieved during the year. †† Includes £5,083 10s. 11d. on account 1882.

No. 8 (continued).—RETURN of the Number of Charitable Institutions, &c., &c.—continued.

nstitutions.			e nent on , 1882.		Admit	ted e Year	Dis	charge			Died ing the 1883	l e Year	Rem	naining stablisl	r in the hment c., 1883.	recei	Paup	ers out-door uring		eipts during the Yea		Disbursements during the Year 1883.	Amount expended on the building in 1883 and included in
	М.	F.	Total.	М.	<b>F.</b> .	Total.	М.	F.	Total.	M.	F.	Total.	М.	F.	Total.	м.	F.	Total.	From the Colonial Treasury.	From Voluntary Contributions, Fees, Police Fines, and other sources.	Total.		the previous column.
ORPHAN AND INDUSTRIAL SCHOOLS, &c.—contd. Sydney Female School of Industry Deaf and Dumb and Blind Institution Industrial Blind Institution Ragged Kent-street, Sydney Harrington-street Aboriginal Mission School, Maloga "Lisgar" Training School for Domestic Servants	43 46 62 55	45 36 52	74 9 88 82 114	 11 4  4 		7 14 4 1 4	 6 3 2  7	,	8 12 3 2 3 12		   7		 42 10 41 50 55	46 33 47	76 10 87 83 102				£ s. d.  450 0 0 313 17 0  20 0 0 230 0 0	£ s. d.  209 17 0 4,186 2 11 1,113 17 2 466 2 2 802 6 11	£ s. d.  209 17 0 4,636 2 11 1,427 14 2 486 2 2 1,032 6 11	£ s. d.  7,844 9 0 1,471 17 3 690 12 5 1,215 13 3	£ s. d.
Total	1146	853	1,999	293	156	449	341	292	633	12	_ 8	20	1086	649	1,735	<u></u>			27,880 5 8	11,104 1 2	38,984 6 10	30,974 19 1	8,658 12 6
Hospitals for the Insane. (See also p. 8.) Gladesville (Free) Parramatta (Criminal) (Convict) Newcastle Cooma Callan Park Receiving-house for the Insane, Darlinghurst Licensed House for the Insane, Cook's River Road Hospitals generally	1430	8 <sub>77</sub>	2307	322	3 <sup>2</sup> 5	647	167	231	398	111	45	156	1474	926	2400	•••			23,029 0 0 23,080 8 10 6,442 19 1 2,659 10 7 5,154 6 6 1,412 4 2 	} +	23,029 0 0 23,080 8 10 6,442 19 1 2,659 10 7 5,154 6 6 1,412 4 2	23,029 0 0 23,080 8 10 6,442 19 1 2,659 10 7 5,154 6 6 1,412 4 2	
Total	1430	877	2307	322	325	647	167	231	398	111	45	156	1474	926	2400				145,222 4 11	1	145,222 4 11	145,222 4 11	
MISCELLANEOUS. The Home House of the Good Samaritan Sydney Sailors' Home Sydney Female Refuge Infant's Home, Ashfield—Children Women Hospital for Sick Children, Glebe City Night Refuge and Soup Kitchen Total	16	20 23 	56 45 47 50 20 39 20	 1100  39  52 	54 31 29 63 		  24  52 	37	146 122  64 41  117 	 45  25  7	 23  9	16 	  20  9 20	I 2 I 2	12 21 20			\$63182 \$63182	·	361 2 3 	361 2 3 	360 3 7	345 17 4 45 4 9
	—— 4436			<u> </u>					11149 488					2272		575 			255,271 6 10	46,845 11 5	302,116 18 3	299,900 19 6	38,928 5 8

† Amounts received from relatives and friends of inmates of the Hospitals for the Insane, and paid into Colonial Treasury, £5,995 18s. 3d. † Viz.—Hospitals generally, £1,902 11s. 10d.; Lunatic Patients, £0,751 15s. 8d.; Official Visitors, £353 6s. 8d.; Master in Lunacy, £1,150; Fees for examining Lunatices, £265 14s. 6d.; Miscellaneous, £223 13s. 4d.; Additional buildings, Gladesville, £13 2s. 3d.; Fire-engine shed, &c., Gladesville, £5,129 1s. 10d.; Event and E

 $\dot{\mathbf{LUN}}$ 

185

							,			•								Patie	ents Di	schar	ged,
	Ren 31 I	naining of December 1882.	Adi	nitted d 1883.	luring		Tota number tients care	r of under	,  -	disc	ecover harged rtificat	l by	disc	Recove charged olice C	from		ischar elieve		Police	urnec	rt an d to Hous
	M.	F. To	tal. M.	· F.	Total.	M.	F.	То	tal.	М.	F.	Total.	M.	F.	Total.	M.	F.	Total	M.	F.	Tot
Under lunacy certificate On remand under Section I.	3		3 178	115	293	181	115	2	96	12	7,	19				1	<u> </u>	I		•••	
Lunacy Act Amendment Act		2	9 205	81	286	212	83	2	95				153	48	201				50	30	80
·	10	2	12 383	196	579	393	198	5	91	12	7	19	153	48	201	I		I	50	30	86
No. 10.—	RETU	${ m IRN}$ s	howing	the A	dmis	sions,	Re-a	ıdm	issio	ns, ]	Discl	ıarge	s, De	aths,	&c., 8	18 W€	ell as	the	Nat	iona	lit
		emaining		A	dmissio	ns in th	e Year	1883.			ransfe			Total				Patie	nts Di	schar	ged,
	3	1 Decemb 1882.	er,		dmitted ie first t		Re-a	dmit	ted.	He	om ot ospital nsed H		Pa:	number tients r care.	of ander		ischar cover			charg dieve	
	M.	F.	Total.	M.	F.	Total.	М.	F.	Totai	M.	F.	Total	M.	F.	Total.	M.	F.	Total	М.	F.	Tot
Hospital for the Insane, Glades- ville	447	423	870	143	118	261	17	22	39	5	2	7	612	565	1177	65	69	134	10	8	18
,, Parramatta Free Criminal Convict	577 44 17	6 3	778 50 20	56 21 	26 3	82 24 		•••		14 	136	150 	648 65 17	363 9 3	74 20	33 4	69 4 	37 4	3		
,, Newcastle, Cooma, Callan Park	130 60 146		239 60 146	13 2 30	 	18 2 30		•••		6	3	9 3	149 62 181	117	266 62 181				I  2	•••	
Cook's River Road	9	-135	144	7	6	13	ı		ı	1	4	5	18	148	166	5	2	7	3		-
Total	1430	877	2307	272	. 158	430	21	22	. 43	29	145	174	1752	1205	2957	119	75	194	19	11	39
																		1	vative	Coun	tries
		,		<del></del>	Britis	h Colon	ies.													G	reat
	Ne	ew South	Wales.	(	Other B	ritish Co	olonies	.			Total.				England.				Scotlar	ıd.	
	М.	F.	Total	.   1	м.	F.	Tota	al.	М.		F.	Tot	al.	М.	F.	Tota	al.	M.	F.	T	otal
Iospital for the Insane, Glades- ville	131	<sup>1</sup> 53	284		10	13 6	2	3	141		166	30	,7	192	131	32	23	28	28	3	56
,, Parramatta Criminal Convict	6	2	. 8		7 3	 	1	3	128 9	$\cdot$	7 <del>1</del> 2		1 	171 18 8	73	24		38 4 1	20	)	56 58
,, Newcastle	107	94	10		8	2	1.	0	115		96 •••	21		21 15	 8	2	29	3		3	5
Licensed House for the Insane, Cook's River Road	49 8	33	'		2	 2		2	51 8	1	35		2	52			52	9			. 9
Total	432	350		¦	31	23	5-		463		373	83	6	48o	251	73	37	4 90		-	147
		· .	•				-	!		ı	<del></del>	1	I	1			1		·	<u> </u>	es of
		1 to 5 ye	ears.		5 to	10 year	s.			10 to	15 ye	ars.		. 15	to 20 ye	ars.	]	.20	to 30 y	ears.	
	М.	F.	Total	. 1	M.	F.	Tota	al.	М.		F.	To	tal.	М.	F.	Tota	al.	M.	F.		otal
Hospital for the Insane, Glades- ville	I		ı		ı			,			6	-									
" Parramatta { Free	•••					•••		.	3 				9.	13 5	17 5		30	124 65 7	29		239 94 7
, Newcastle		2	7		20	12	3	2	 30	İ	 12	4	2	32	 25		57		′ 31		 65
", Callan Park Licensed House for the Insane, Cook's River Road	•••					•••			1	- 1	•••		ı	4	•••	•	4	6 52	•••		52
		1 ***	1 '''	1 '	•••	***		•	• • •	-	I		I	1	2	1	3	3	10	) i	13

ACY.

Rece	eption	-hou	se fo	or the	Insa	ne a	t D	arlin,	ghui	rst, d	lurir	ng th	e Y	ear 1	1883										
Trans	ferred,	Died, á	Ŀс.																	Pe	rcentage	of			
	ferred to itals or d Hous		recapt	and not tured 8 days.		Died.	-	disc	ıl nun charge ed, &	ed,		nainine Decemb 1883.		nuir	Averag aber u care.	e nder	of a	Percenta recoveri issions e year i	les on during	Pati on	ents reli- admission ing the 1 1883.	eved ons	deat	rcentage hs on ave ber resid	erage
М.	F. Tot	al M.	F.	Tota	ı M.	F.	Total	м.	F.	Total	М.	F.	Total	М.	F.	Total	M.	F.	Total.	М.	F.	Total.	м.	F.	Total.
168	103 2	71	.	.		3			113	294		2	2	4	2		, ,		'	0.26	•••	'34		150.0	50.00
-	103 2	71	-	-	3	5			80 193		6		11		·	<del> </del>	ŀ	-	34.21		•••		33,33	100.0	61.23
and	Ages	of ti	he P	APTER	oma ir	the	Ho	SPIM/	A T.S. T	FOR A	TH F	Twga	NOTE:	&c	dur	ing t	ho V	/ <sub>Aan 1</sub>	883					(	
	and Esc		16 1.	AILE	315 11		, 110	51112	2.113	COR	III D	INSE		1	Averag		F	Percenta	ge	Pe	rcentage	of .			
Transf other H Licensed		or	Die	d.	rec	oed an captur in 28 d	ed	discha	l num rged, escap	died,	Ren 31 I	naining Decemi 1883.	g on ber,	n r du	umberesider esider iring t	rs it the	and I	Recove Admis Re-adm luring t Year 188	sions issions the	on and I	ents relie Admission Re-admis ing the Y 1883.	ons sions	avera	rcentage Deaths on age numl resident.	. '
М.	F. Tot	al M.	F.	Tota	м.	F.	Total	М.	F.	Total	М.	F.	Total	M.	F.	Total	М.	F.	Total.	М.	F.	Total.	м.	F.	Total.
II 2	140 I		.8 25 12 10	42				136 70 15	240 17 3	376 87 18	478 578 50	346 6	56	575 45	342 306 6	188 12	57.89 19.04		44.66 44.57 16.66	6·25 5·26	5.71 3.84	6 <sup>,</sup>	10'45 5'56	7.31 3.50	9°11 4°76 
2		2 1		17				 13 2 31	 5 	18 2 31	17 134 60 150		20 246 60 150		 	20 242 59 148	  37 <sup>°</sup> 50		37.5°	 7 <sup>.</sup> 69  6 <sup>.</sup> 25		5.25 6.55	9 <sup>.</sup> 09 3 <sup>.</sup> 39 9 <sup>.</sup> 45	 4 <sup>·</sup> 54 	7 <sup>.02</sup> 3 <sup>.</sup> 39 9 <sup>.</sup> 45
-			3 5 1 45					278	9 274	20 ,552	7		146	1443		145 2347	62·50  40·6			37 <sup>.</sup> 50	6.1 55,55	29.41	37.50	3.62	5'51 6·6
	Patient:	1	- 43	130	1	(			-/4	,332	-4/4	929	-403	-443	904	2347	400		41'0		0 1	6.3	7.6	4.6	
Britain	1.																					-			
	Ireland	l.			Total.				Fran	ce.			Geı	many.				China.	_	Oth	er Coun	tries.		Total.	
м.	F.	Tot	al.	м.	F.	Tot	tal.	м.	F.	. T	otal.	М.	-	F.	Tota	1.	м.	F.	Total.	м.	F.	Total.	М.	F.	Total.
153 185 20 8 6	215 175 5 	36	68 60 25 8	373 394 42 17 30	374 268 7 3 20		47 62 49 20	5 5 1 			6 7 1 	32 16 1 		6 6	38 22 I 	4	15 42 5	•••	15 42 5 	46 63 7 	18 13 	64 76 7 	612 648 65 17	565 363 9 3	1177 1011 74 20 266
19 51		:	19 51 50	37		I	37 12 38	1			I	3			3		3 2	•••	3 2	12		9 12	181		181
444	463	-1	-	9	99 771	-	— -	13	4		17	54		3	- 4 69		57		٠ ن <sup>2</sup> 7	141	42	183	1752	148	166 2957
the Pa	tients.			'		<u>'</u>			•			<u> </u>	•		'	•	!				<u>'</u>				<del></del> .
30	to 40 y	ears.		40	to 50 ye	ars.		50	to 60	years.			60 to	70 yea:	rs.		70 to	80 year	s.	80 yea	rs and u	pwards.		Total.	
м.	F.	Tota	al.	м.	F.	Tot	al.	М.	F.	T	otal.	М. 	1.	F.	Total	.   1	1.	F.	Total.	м.	. F.	Total.	М.	F,	Total.
150 151 14  3 17 48	· 144 86 4  25 		94 37 18 28 17	155 200 19  11 30 46	95 4  3		99 95 23 14 30 46	90 126 17 2 6 9		8 1 3	166 204 17 3 9 9	54 66 7 9 	7 3	40 52 1 3	94 118 8 10 6 	3   .	9 7  6 5 	17 14  1 1	36 41  7 6  2	7 1	6 4	8 II I 	612 648 65 17 149 62 181	565 363 9 3 117 	1177 1011 74 20 266 62 181
3 386	36	-	39	8.	51	·	59	3	18	3	26			20	20	-		4	4		1	I	18	148	166
300	295	00	۱ ۲۰	469	297	7	56	269	19	<b>1</b>	450		'   I	17	268	'   5	59	37	96	. 10	11	21	1752	1205	2957

SUICIDES.

No. 11.—RETURN of the Number of Surcioss in the Colony, during the Year 1883, distinguishing the Modes of Death, and the Number in each Month.

-		1			·		<del></del>		******					· · · · · · · · · · · · · · · · · · ·		
ALL STATEMENT OF THE ST	Totals	December	November	October	September	August	July	June	Мау	April	March	February	January	,	Months.	
	5	:	:	-	:		:	:	н	-	:	:	н		Drowning.	
Ì	44 .	: ,	ш.	:	: .	:	:	:	:	+4	:	1/0	<u> </u>	표		
	16	.150	29	22	1-4	12	:	ш	<u> </u>	10	_:_	:	19	<u> </u>	Hanging.	
	- 63	:	<u>, , , , , , , , , , , , , , , , , , , </u>	:	<u>.</u>	14	<u>:</u>	<u>:</u>	_:	:	:	_:		F. M.		
	<u> </u>	:	<u>:</u>	}~d	:	14	:	H-41	:	<del>-:</del>	<del></del>	<del></del>	:		Shooting.	
	:	:	<u>:</u>	:	_:	_ : _	<u>:</u> _	-:-	:	:	<u>:</u>			<u> </u>		
	- 6	:	12	:	<del></del>		-		-			<del></del> -	:	-F	Cutting Throat.	
	ш	:	_:_	:	:	<u> </u>		:	:	:				<u> </u>		
	:	: .	:	:	:	:	:	:	:	-	:	:	:	, K	Hemorrhage from Wound-	
	:	:	:	:	:	: .	:	:	:	:	:	:	:	F . F	ing, &c.	
	10	<u></u>		:	:	29	:	:	_:	ယ	:	19	<u> </u>	. <u>*</u>	Poisoning.	i
į	4	:	ш,	:		٠: ,	:	щ	<b>1-4</b>	:	:	:	:	<u> </u>		
ĺ	:	:	:	:	:	:	:	:	:	:	:	:	:	×	Throwing	
	:	:	:	:	:	:	:	:	:	:	:	:	:	<u>'</u> #	himself from a window.	
	110	:	:	:	:	:	:	:	:	:	:	:	120	Ä	Wounds on	
	:	:	:	:	:	:	:	:	:	:	:	:	:	'n	body.	Modes
	:	:	:	:	:	:	:	:	:	:	:	:	:	ĸ	Tetanus from	Of.
	· :	:	:	:	:	:	:	:	:	:	<b>'</b> :	:	:	<u>'</u> #	· Cuts.	Death.
	:	:	:	:	:	:	:	:	:	:	:	:	:.	ĸ	Throwing	
	:	.:	:	:	:	:	:	· :	:	:	:	:	:	Ħ	self down open Shaft.	
	:	:	:	:	:	:	:,	:	:	:	:	:	:	M.	Strangula-	
	:	:	:	:	:	:	:	:	:	:	:	:	:	<u> 1</u> 23	tion.	,
	:	:	:	:	:	:	;	:	:	;	: _	:	:	ĸ	Bleeding the	
	:	:	:	:	:	:	:	:	:	:	:	:	:	<b>F</b> .	Arm.	
	.;	:	:	:	:	:	:	:	: '	:	;	:	:	×		
	:	:	:	:	:	:	;	:	:	:	:	:	:	<u>'</u> =1	Stabbing.	٠.
	:	:	:	:	:	:	:	:	:	;	;	:	:	×	Allowing Train to pass	
	:	:	:	:		,	•		:	:	:	:	:	.F9	Train to pass over him.	
	48	မ်ာ	_ o1	44	22	7	ш	ယ	లు	6	Ľ	4	9	¥	, , , , , , ,	
	111	:	ယ	, :	٠٠ــــــــــــــــــــــــــــــــــــ	<b></b>	н	н	1	<b>,</b>	:	ю	:	Ħ	Total.	
	52	ಏ	œ	44	ယ	œ	150	*	4	7	H	6	9	Total.	F	

No. 12.—DECENNIAL RETURN of the Number of Suicities in the Colony.

	<u></u>									,	. 4	_
1883.	1882	1881	1880	1879.	1878	1877	1876	1875	1874		Year.	
67	01	16	ယ	00	00	9	00	8	<b>60</b>	. K	Drowning.	
4	4	12		, <u>-</u>	12	<u> ಅ</u>	ယ	ω				Ì
15	16	24	16	13	00	9	-7	13	22	×	Hanging.	
10	12	ယ	O1		<u>:</u>	13	<u>:</u>	:	19	- E		
6	-7	13	00	. 60	2	6	-44	7	<u>.</u>	- E	Shooting.	
:	<u>:</u>	-:-	<u>:</u>	:	:	:	:	:	:	_	·	
10	=	. 10	7	12	10	<u>`</u> =	15	<u> </u>	. 9	_	Cutting Throat.	
,	:	<b>–</b>	ယ	ш	: .	:	63	<u></u>	<u> </u>	.F		
:	:	:	:	:	:	:	:	:	:	×	Hemorrhage from Wound-	
:	:	:	:	:	:	:	:	:	:	.FJ	ing, &c.	
10	ш		11	10	9	Ħ	17	7	14-	×	l	
44	10	#	<b>6</b> 7.	44	4	O1	<b>О</b> Т	<u> </u>	10	<u>'म</u>	Poisoning.	
:	:	<u></u> ယ	:	:	:	. :	:	H	:		Jumping, &c.,	
:	:	:	:	:	:	:	:	;	:	<b>1</b> 3	from a window or off a wall.	
64	10	:	19	:	22	O.	:	:	:	Ķ	Wounds on	•
:	:	:	:	:	:	щ	:	:	:	F	body.	Mod
:	:	:	:	:	:	н	:	:	:	_ ×	Tetanus from	Modes of Death.
. :	:	:	:	:	:	:	:	:	:	.5	Cuts.	Deg
:	:	:	:	:	:	:	:	. :	:	Ķ	Throwing; self down open	th.
:	:	:	:	:	ļ,	:	:	:	:		Shaft.	
:	:	:	12	,53	ъ.	ю	:	1	:	×	Strangula-	
:	:	:	:	:	:	:	:	:	:	.5	tion	
:	:	:	:	;	:	:	:	;	:	•``	Bleeding the	1
:	:	:	:	:	:	:	:	:	:	দ্র	Arm.	:
:	:	:	:	ъ-	щ	:	:	:	H	ĸ	Gi. 12.	;
:	:	:	:	:	:	:	:	:	H	<u>'</u> #	Stabbing.	
:	:	:	:	:	: '	μ	:	:	:	M.	Opium-	
:	: '	:	:	:	:	:	:	:	:	<b>.</b> 5	smoking.	
:	:	:	ш	:	:_	:	:	:	:	K	Allowing Train to pass	
:	:	_ :_	:	:	:	_:_	<u>:</u>	<u>:</u>	<u>:</u>		over him.	
48	52	8	50	55	4	55	51	&	47	_ <u> </u>	_	
		10	17	-7	-7	Ħ	10·	7	17	.E	Total.	
59	æ	78	67	 23	48		61	55	64	Total	-	

DISEASES IN GAOLS.

No. 13.—RETURN showing the Number of DISEASES that have been most prevalent in the several Gaols and Police Gaols during the Year 1883.

Sydney { In the Hospita Out of In the Hospit	1271 66 439 68 1 7 35 1 18 7 1 6 1 18 7 1 6 1 19 1 10	18 198 1 9 4 14 1 12 1 5 7 83 8 6 1	68 2408 28 396 5 152 22 191 12 122 192	No. Valimentary Canal.	2000 0 North Organs.	O C C C P P P P P P P P P P P P P P P P	No.	Skin.	Gellular Texture.	Children.	Fevers.	Rheumatic.	y.	eal.	ıtic.	e Organs.		Pregnancy and Parturition.	s and Accidents.			ег.	umber of Cases treated.	Greatest Number of Cases treated in any one time.	Day of Month.
Parramatta   Out of       Berrima   Out of       Berrima   Out of       Maitland   Out of       Bathurst   Out of       Goulburn   Out of       Mudgee   Out of       Armidale   Out of       Young   Out of       Albury   Out of       Deniliquin   Wagga Wagga     Yass   Out of         Faration   Out of           Wagarton   Out of             Wagarton   Out of                     Wagarton   Out of                              *Grafton   Out of	1271 66 439 1 68 1 7 35 1 18 7 1 18 7 1 19 1 19 1 10	198 1 9 4 14 1 12 1 5 7 83 8 6 1	2408 396 5 152 22 191 12 122 19	2481 39 565 4 435 3	9 158 2 18	4 10 2	14	_ 1		No.	No.	o.Z.	Z Dropsy.	Z Venereal	Scorbutic	Z Uterine				o. Cancer.	o. Hernia.	All other.	Total Number treated	Greatest N treated i	
Parramatta Berrima Berrima In the Hospita Out of Maitland Bathurst Out of Goulburn Goulburn Armidale Voung Armidale Voung Albury Deniliquin Wagga Wagga Yass Grafton Tamworth In the Hospita Out of In the Hospita	1 66 439 1 68 1 9 68 1 9 68 1 1 35 1 1 1 1 1 1 1 1 1 1 1 1 1 1 1 1	1 9 4 14 1 12 1 5 7 83 8 6 1	28 396 152 22 191 12 122 199	39 565 4 435 3	18 18	10	12	7	22	3	22 56	33 827		24	7	2	7	10	31	2		62	979	53	1883. 11 May.
Berrima .   In the Hospita Out of ', In the Ho	1 9 68 1 7 35 1 13 1 13 1 1 1 1 1 1 1 1 1 1 1 1 1	4 14 1 12 1 5 7 83 8 6 1	152 122 191 12 122 19	435 3	12	1 5	55	363	72 	106	8	4	]	261	11	52	144		201	::	::	240 17	8932 184	70 15	29 Oct. } 20 Aug.
Maitland .	1 9 68 1 35 1 35 1 1 1 1 1 1 1 1 1 1 1 1 1 1 1	1 12 1 5 7 83 8 6 1	191 12 122 19	3	اکموا	2	73 5 37 2 8	26 3	••		35	96 2	1	8	4		22		38	::	::	207	1905 45	27.	10 Dec.
Bathurst . { In the Hospits Out of 'Out of 'In the Hospits Out of 'I	II 7 35 II 13 45 II 18 16 II 19 9 9 11 10 II II II II II II II II II II II II II	1 5 7 83 8 6 1	12 122 19		239		2	33	ï	··· 7	2	60	::	221 7		::	в		37 4	::	::		1272 70 }	15 30	26 June.
Goulburn . { In the Hospits Out of ', In the H	l 13 45 18 19 10 10 11 10 11 10 11 11 11 11	83 8 6 1	19	251 8	51 1 5	41 5 3	2	92 1 6 3	i		1 14	186		15 7	i	4	40	2	117	::	::	965 5	2075 { 80 {	18	26 May.
Mudgee { In the Hospits Out of '', In the Hospits Out of '', Young { In the Hospits Out of '', In the Hospits Out of '', In the Hospits Out of '', In the Hospits Out of '', In the Hospits Out of '', Yass { In the Hospits Out of '', In the H	il 6 16 16 19 11 10 11 11 11 11 11 11 11 11 11 11 11	6 1		78 21 189	4	3	36 2 18 1 27	3	8 5		iö	70 8	3		3	6	1	::	1	::	::	10	380 { 96 }	12	26 Feb.
Armidale   In the Hospits Out of ''.   Young   In the Hospits Out of ''.   Albury   Out of ''.   Deniliquin   Out of ''.   Wagga Wagga   In the Hospits Out of ''.   Yass   In the Hospits Out of ''.   Farafton   In the Hospits Out of ''.   In the Hospits Out of ''.   In the Hospits Out of ''.   In the Hospits Out of ''.   In the Hospits Out of ''.   In the Hospits Out of ''.   In the Hospits Out of ''.   In the Hospits Out of ''.   In the Hospits Out of ''.   In the Hospits Out of ''.	l 2 16 18 19 11 10	1	241	5	46	39	1	<b>4</b> 6 ∵i	32	2		61		2	3	3	4	::	5		::	::	828 f	2	} 1 June.
Young { In the Hospits Out of ", In the Hos	l 16 9 1 10 1 10		13	23 11	3	3	2 1	2	4			4		5		::	::	i	14 2	::			71 44	9 6	18 Dec.
Albury .   Sin the Hospite Out of ', In the Ho	սկ 9 ով 10 ով		3	2	i						1	3		•	••	::	::	::			::		9 }	1 18	24 Dec. 28 Aug.
Deniliquin {	l 10	۱	74	61	10	4	12	7	1	::	::	21		4		2	3	::	4	···	::    :.		$\left egin{array}{c} 253 \ 13 \end{array} ight. \left $	7	2 Jan.
Wagga Wagga Yass	ա	1	13	46 1	2		6	3 4		2	·:	12	::	::		::	1	::	2 2	::	::	14	110 S		} 17 Dec.
Yass . In the Hospite Out of , *Grafton . Out of , Hay . Out of , Tamworth In the Hospite Out of , In the Hospite Out of , In the Hospite Out of ,,	1 49	6	8	11	: <u>:</u>		3		1		1	2	::  ::	4		1	1		8	::	::	::	46	3	} 21 Mar.
*Grafton .	վ] 1	. 2	30	27 1	7	9	7	6	7	1 ,	3	16 1	11	16	3	1	14		7	··   	::		217 6 \	6 7	28 Feb.
Hay . { Out of "," In the Hospits Out of "," In the Hospits Out of ","			23	25		::	7	5	1		2	4		4	2	1	3	::	9	::	] :: ]	2	118 }		
Tamworth { In the Hospits Out of ","	ul .		27	29	2	2	2	6	5		4	15	2	2 1	 		2		4	::	::	2	141	7	24 April.
( Out of ",	ul	4	38	31	5	9	3	16 2 7	23	i	::	52		55		11			19	::	::	41	364 12	10 11	8 Jan. 26 April.
TOTAL GAOLS	12	·	37		19	6	10		8		<u></u>	12 ——	4	7		···	3	1	<u></u>		···		203	11	4 Aug.
	2761	479	3937	4522	597	155	283	635	191	122 .	159	1508	22	643	46	83	259	14	521	2	<u></u>	1574	18513	338	ļ
POLICE GAOLS.																	,		i	1					1883.
Bega	4			2				2				•••	••						1				9	1	
Bingera	••		••	••	•••		••						••	••	••			••	••	••					•••••
Bourke	13	7	16	12	9	12	4		••		2	4				8			2		• •		89	6	20 Jan.
Braidwood	11	1	3	8	••	4	4	2	1			9			••	··.	4	]	1	٠٠.			48	7	19 Nov.
Campbelltown				••			··	••	••	٠	•	••		••	••										
Casino	4	1		7	1				1					1					1				16	5	7 Dec.
Cooma	10	1	6	2	]		:-					1			••	1	1		4	<sub> </sub>			26	3	2 Oct.
Coonabarabran	1		1	•••		1		1	• •	]	••	••	••		••				1			1	6	2	31 Mar.
Coonamble	6		1	4	• •	1	1	••		••		1		1					2	ı :-		1	18	2	14 May.
Dubbo	32	5	30	22	5	2	8	4	2	1		8		13		3	4		11	1			151	7	12 Nov.
Forbes	14	1	2	6	2		1	1				1	;						2			1	31	3	3 Jan.
Glen Innes	16		1	3		1	1	2	•• }		1	1		2	••				1				29	2	24 Dec.
Grenfell	2	• • •		••	٠			1		1								1			.∴		5	1	
Gundagai	2		2.	. 3	1										••		2	••	1				9	2	Nov.
Gunnedah	8	1	6	3		2	2	1			1	••			1	1	3		7			7	43	5	5 Feb.
Inverell	3	1	1	4	1		1												2				13	3	7 July.
Murrurundi	8		1																	,			9	2	18 Oct.
Muswellbrook	4			1					••														5	2	29 Oct.
Narrabri	15	1	10	17	4	1	3	5	4		2	7		5			1		4				79	8	12 Jan.
Orange	14	1	11	21	2		4	1	1			1						٠,٠	11			7	74	5	27 Feb.
Port Macquarie	4		٠٠.	2	2	1						1							1				11	2	13 Feb.
Queanbeyan	3		1	4				٠		'		2	٠.	1					2			4	17	3	31 Mar.
Singleton	1	1		3	1											1			3				10	2	18 Nov.
Tenterfield	3		1	2															2				8	1	21 Dec.
Walgett	6	٠٠.		6	1	1	2				1	1		1			1						20	5	10 Feb.
Warialda	4		1	•••				٠٠				2											7	1	25 Oct,
Wellington	13	1	13	10			1	1				4	,.		٠		2		5	,.		7	57	8	9 Jan.
Wentworth	9		10	20	8	1		1			1	3					1		1				55	7	8 Nov.
Wilcannia	12		7	15	1	2	8	3	1	٠:	4	3		6		1	1		7				71	4	29 Nov.
Windsor	4	7	4	6				3				4					1		1			۱	80	8	80 Dec.
Wollongong	2		<u></u>		1					•••	··	···	<u></u>			<u> </u>	<u></u>						8	1	• . •
TOTAL, POLICE	228	29	126	183							1					_	,					,			4
		1 40	1 140	1130	4U 1	וספו	امدا	90	in		10	ro.		00	,	1 =	9,	۱ , ۱	70	۱ , ۱		90			1
GENERAL TOTAL	2989	·	4063	4705	39 636	29 184	40 323	28 663	10	2	12	53 1561	22	30 673	1 47	15 98	21 280	1 15	73 594	1 3		28 1602	949	98 436	

\* No Hospital at this Gaol.

#### RATES OF WAGES.

No. 14.—RETURN of the Average Rates of Wages of Labouring People in the Colony in the Years 1876 to 1883 inclusive.

Trade or Calling.		1876.	1877.	1878.	1879.	1880.	1881.	1882.	1883.
Waggon-builders. Carriage-builders. Carriage-painters. Sawyers, in mill Compositors Bookwork Stonemasons' labourers. Plasterers Plasterers' labourers Plasterers' labourers Bricklayers' labourers Carpenters. Joiners Painters Shipwrights Labourers Saddlers Tailors (paid by the piece) can average about. Shoemakers (paid by the piece) can average about Shoemakers (paid by the piece) can average about Shoemakers ipbbing Shipsniths Dressers Furnace-men Iron-turners Engine-fitters Blacksmiths Seneral-fitters Blacksmiths Tron-moulders Boiler-makers Boiler-makers Boiler-makers Boiler-makers Boiler-makers Boiler-makers Boiler-makers Boiler-makers Boiler-makers Boiler-makers Boiler-makers Boiler-makers Boiler-makers Boiler-makers Boiler-makers Brass-moulders	per hour  ,,,,,,,,,,,,,,,,,,,,,,,,,,,,,,,,,,,	1/1 to 1/4  10d. to 1/4  10d. 1/4  10d. 1/4  11/ 12/  8/  12/ 8/ 112/ 8/ 112/ 8/ 113  9/ to 10/  45/ to 55/ £3 to £3 10s.  £3 ,£3 10s.  £3 ,£3 10s.  £1/2 , 1/4  1/4 , 1/6  1/2 , 1/4  1/4 , 1/6  1/2 , 1/4  1/3 , 1/5  1/2 , 1/4  1/4 , 1/6  1/3 , 1/5  1/2 , 1/4  1/4 , 1/6  1/3 , 1/5  1/2 , 1/4  1/4 , 1/6  1/2 , 1/4  1/3 , 1/5  1/2 , 1/4  1/4 , 1/6  1/2 , 1/4  1/4 , 1/6  1/2 to 1/4  1/1 , 1/3  11d.	£3 ,, £3 10s.  1/2 to 1/4 1/2 ,, 1/4 1/4 ,, 1/6 1/1 , 1/3½ 1/4 ,, 1/6 1/1 , 1/3½ 1/2 ,, 1/7 9d. ,, 11d. 1/3 ,, 1/5 1/2 ,, 1/4 8d. ,, 11d. 7d. ,, 8d.  1/2 to 1/4 1/1 ,, 1/3 11d.	£2 10s. ,, £3	£1 158.,, £2 108.  £2 108.,, £3 1/ ,, 1/6 83d. ,, 11d. 10d. ,, 1/1 11d. ,, 1/4 11d. ,, 1/4 11d. ,, 1/4 1/1 ,, 1/3 1/ ,, 1/2 1/2 ,, 1/5 8d. ,, 10d. 1/ ,, 1/4 1/ ,, 1/4 1/ ,, 1/4 1/ ,, 1/5 1/ ,, 1/4 1/ ,, 1/4 1/ ,, 1/4 1/ ,, 1/4 1/ ,, 1/4 1/ ,, 1/4 1/ ,, 1/3 1/ ,, 1/4 1/ ,, 1/4 1/ ,, 1/4 1/ ,, 1/4 1/ ,, 1/4 1/ ,, 1/4 1/ ,, 1/4 1/ ,, 1/4	10/ to 11/ 9/ " 10/ 9/ " 12/ 7/ " 9/ 45/ " 55/ £2 10s." £3 10s. £1 15s.", £2 10s. £2 10s.", £3 1/ " 1/6 \$\frac{3}{3}\d. " 11d. 10d. " 1/1 1/ " 1/5\frac{1}{2}\d. " 1/4 1/1 " 1/3 1/ " 1/4 8d. " 10d. 1/ " 1/4 8d. " 10d. 1/ " 1/4 8d. " 10d. 1/ " 1/4 1/ " 1/3 1/ " 1/4 1/ " 1/3 1/ " 1/4 1/ " 1/3 1/ " 1/4 1/ " 1/3 1/ " 1/4 1/ " 1/3	1/ to 1/8 10d. , 1/8 10d. , 1/8 10d. , 1/8 9d. , 1/3 1/ , 1/1 10/ , 11/ 7/ , 8/ 11/ , 9/ 10/ , 12/ 7/ , 9/ 10/ , 12/ 7/ , 9/ 9/ to 11/per day 10/ to 11/ 9/ , 10/ 9/ , 10/ 22 10s. , £3 10s. £1 15s. , £2 10s. £2 10s. , £3 1/ , 1/6 8\frac{3}{4} to 11d. 10d. , 1/1 1/ , 1/3 1/ , 1/4 1/1 , 1/3 1/ , 1/4 1/1 , 1/3 1/ , 1/4 1/1 , 1/3 1/ , 1/4 1/1 , 1/3 1/ , 1/4 1/1 , 1/3 1/ , 1/4 1/1 , 1/3 1/ , 1/4 1/1 , 1/3 1/ , 1/4 1/1 , 1/3 1/ , 1/4 1/1 , 1/3 1/ , 1/4 1/1 , 1/3 1/ , 1/4 1/1 , 1/3 1/ , 1/4 1/1 , 1/3 1/ , 1/4 1/1 , 1/3 1/ , 1/4 1/1 , 1/3 1/ , 1/4 1/1 , 1/3 1/ , 1/4 1/1 , 1/3 1/ , 1/4 1/1 , 1/3 1/ , 1/4 1/ , 1/4 1/ , 1/4 1/ , 1/4 1/ , 1/3 1/ , 1/4 1/ , 1/4 1/ , 1/4 1/ , 1/3 1/ , 1/4 1/ , 1/3 1/ , 1/4 1/ , 1/3 1/ , 1/4 1/ , 1/3 1/ , 1/3 1/ , 1/3 1/ , 1/3 1/ , 1/3 1/ , 1/3 1/ , 1/3 1/ , 1/2	10.' to 12,' 10,' n 12,' 9/, n 12,' 7/, n 9/, 40,' n 50,' £2 10s. n £3 10s. £1 15s. n £2 10s. £2 10s. n £3 1/, 1/6 8\frac{3}{4}, n 11d. 10d. n 1/3, 1/, 1/5 1/1 n 1/3 1/, 1/6 8d. n 10d. 1/, 1/4 1/, 1	£1 15s. ,, £210s. £2 10s. ,, £3 1/ ,, 1/6 \$\frac{3}{4}\t. ,, 1/6 \$\frac{3}{4}\t. ,, 1/3 1/1 ,, 1/5 1/1 ,, 1/5 1/1 ,, 1/6 8d. ,, 10d. 1/ ,, 1/4 1/ ,, 1/4 1/ ,, 1/4 1/ ,, 1/4 1/ ,, 1/4 1/ ,, 1/4 1/ ,, 1/4 1/ ,, 1/4 1/ ,, 1/4 1/ ,, 1/4 1/ ,, 1/4 1/ ,, 1/4 1/ ,, 1/4 1/ ,, 1/4 1/ ,, 1/4 1/ ,, 1/4 1/ ,, 1/4 1/ ,, 1/3 1/ ,, 1/3 1/ ,, 1/3 1/ ,, 1/3 1/ ,, 1/3
Coal-miners Saw-mill hands	per day per hour	10/ to 15/	10/ to 15/	10/ ,, 15/	10/ ,, 15/	10/ ,, 15/ 9d. ,, 1/	10/ ,, 15/ 9d. ,, 1/	10/ ,, 15/ 9d. ,, 1/	10/ ,, 15/ 9d. ,, 1/
stations. Farm labourers Bullock-drivers Horse-team drivers Boundary-riders Stockmen Shepherds Grooms Gardeners (country) Blacksmiths (country) Bakers Cooks (private houses) , (hotels) Laundresses House and parlour maids General female servants Nursemaids Grooms and coachmen (in town) Useful boys on stations Wheelwrights (country) Raiiway labourers Gangers Brickmakers Potters Pipemakers Tinsmiths Galvanized-iron workers Lumpers and wharf	per annum "" "" "" "" "" "" "" "" "" "" "" "" ""	£2 10/	£55 to £65  35	£2 10s. £35 to £65 52 ,, 65 32 ,, 45 26 ,, 35 26 ,, 45 20 ,, 35 45 ,, 65	#60 to £75  30	### ### ### ### ### ### ### ### ### ##	£60 to £75  30 , 45  40 , 52  40 , 65  40 , 52  40 , 65  40 , 52  40 , 60  40 , 52  52 , 60  £1 10s , £3  £1 10s , £3  £3 , 65  26 , 35  26 , 45  27 , 65  22 , 65  22 , 65  25 , 65  26 , 35  26 , 35  27 , 60  £2 10s.  7/  £2 10s.  7/  £2 10s.  7/  £2 10s.  7/  £2 10s.  7/  £2 10s.  7/  £2 10s.  7/  £2 10s.  7/  £2 10s.  7/  £2 10s.  7/  £2 10s.  7/  £2 10s.  7/  £2 10s.	#60 to #80  40 , 52 40 , 52 40 , 52 40 , 65 40 , 62 40 , 62 40 , 62 40 , 62 40 , 62 40 , 62 40 , 62 40 , 62 40 , 62 40 , 62 40 , 62 40 , 62 40 , 62 40 , 62 40 , 62 40 , 62 41 10s. , #3 #1 10s. , #3 #45 , 75 40 , 62 45 , 65 25 , 35  #3 10s. 7/ 8/6 22/6 to 25/ #2 10s. #2 10s. #3 to 11/6 9/ , 10/	#60 to #80  40 " 52 40 " 52 40 " 65 40 " 52 40 " 75 40 " 65 40 " 52 40 " 65 40 " 52 52 " 65 40 " 60 40 " 52 52 " 65 40 " 52 81 10s. " £3 £45 " £60 45 " 75 40 " 52 28 " 45 28 " 45 28 " 45 28 " 45 26 " 35 45 " 65 25 " 35  £3 10s. 7/ 28 " 45 26 " 35 45 " 65 27 " 35  £3 10s. 8/6 22/6 to 25/ £2 10s. 8/ to 11/6 9/ ", 10/
labourers:— Day-work for handling general cargo. Day-work for handling coal. Night-work Plumbers	per hour	1/ 1/3 1/6 10/ 10/	1/ 1/3 1/6 10, 10/	1/ 1/3 1/6 10/ 10/	1/ 1/3 1/6 10/ to 12/ 10/	1/ 1/3 1/6 8/ to 10/ 8/ ,, 11/	1/3 1/3 1/6 8/ to 10/ 8/ ,, 11/	1/ 1/3 1/6 10/ to 13/ 9/ ,, 11/	1/ - 1/3 1/6 10/ to 13/ 9/ ,, 11/
Coopers on odd jobs Do. on piece, as fol-	,,	12/	12/	12/ to 14/	10/	8/ ,, 10/	8/ " 10/	12/	12/
lows:— Wine-casks Oil-casks Tierces Hogsheads Ten-gallon kegs Two ,,,, Two ,,,, Tallow-casks	per tun each'  "" "" per tun	22/6 20/ 3/6 5/6 5/ 5/ 1/9	22/6 20/ 3/6 5/6 3/ 2/ 1/9 14/6	. 22/6 20/ 4/ 6/ 3/ 2/3 1/9 14/6	22/6 20/ 3/old; 3/6 new. 6/ 2/9 2/ to 2/3 1/8 13/6 to 15/	22/6 20/ 3/old; 3/6 new. 6/ 2/9 2/ to 2/3 1/6 13/6 to 15/	22/6 20/ 3/ old; 3/6 new. 6/ 2/9 2/ to 2/3 1/6 13/6 to 15/	22/6 20/ 3/ old; 3/6 new 6/ to 8/ 2/9 ,, 3/2 2/ ,, 2/3 1/6 13/6 to 15	22/6 20/ 3/ old; 3/6 new. 6/ to 8/ 2/9 ,, 3/ 2/, ,2/3. 1/6 13/6 to 15/

### CLOTHING.

No. 15.—RETURN showing the Current Prices of Clothing, &c., paid in Sydney, for persons of the labouring class, in the Years 1876 to 1883 inclusive.

	•	1876.	1877.	1878.	1879.	1880.	1881.	1882.	1883.
			,						
	,		CLOTHING	G—men's.			•		
Boots, strong	1	6/6	6/6	6/6	6/6	6/6	6/6	5/	
Caps	each	2/	2/	2/	2/	2/	2/	2/ .	2/3
Coats, shepherds'	,,	12/ to 16/	12/ to 16/	12/ to 16/	12/ to 16/	12/ to 16/	12/ to 16/	16/	16/ to 20/
Frocks, duck	"	2/9 ,, 3/9	2/9 ,, 3/9	2/9 ,, 3/9	2/9 ,, 3/9	2/9 ,, 3/9	2/9 ,, 3/9	2/9 to 3/9,	7/6 /6
Handkerchiefs, cotton	! "	/4 ,, /6	/4 ., /6	/4 ,, /6	/4 ,, /6 2/ ,, 4/6	/4 ,, /6   2/ ,, 4/6	/4 ,, /6 2/ ,, 4/6	4/	2/6 to 7/6
Hats, felt	,,	2/ ,, 4/6	2/ ,, 4/6 2/6 ,, 6/	2/ ,, 4/6 2/6 ,, 6/	2/ ,, 4/6 · 2/6 ,, 6/	2/6 ,, 6/	2/6 ,, 6/	6/	6/
Do. straw	"	1/ ,, 3/	1/ ,, 3/	1/ ,, 3/	1/ ,, 3/	1/ ,, 3/	1/ ,, 3/	2,6	2/6
Shirts, Crimean	·  " .  "	3/6 ,, 6/6	3/6 ,, 6/6	3/6 ,, 6/6	3/6 ,, 6/6	3/6 ,, 6/6	3/6 ,, 6/6	4/6	7/6
Do, white cotton	,,	3/ ,, 4/6	3/ ,, 4/6	3,' ,, 4/6	3/ ,, 4/6	3/ ,, 4/6	3/ ,, 4/6	4/6	5/
Do. coloured or striped cotton		2/ ,, 3/6	2/ ,, 3/6	2/ ,, 3/6	2/ ,, 3/6	2/ ,, 3/6	2/ ,, 3/6	3/	3/
Do. flannel (under), or merin		3/6 ,, 6/	3/6 ,, 6/	3/6 ,, 6/	3/6 ,, 6/	3/6 ,, 6/	3/6 ,, 6/	5/	. 5/
Shoes, strong	per pr.	4/6 ,, 5/6	4/6 ,, 5/6	4/6 ,, 5/6	4/6 ,, 5/6	4/6 ,, 5/6	4/6 ,, 5/6	4/6	4/6
Socks, cotton	. ,,	· /6 ,, /10	/6 ,, /10	/6 ,, /10	/6 ,, /10	/6 ,, /10	/6 ,, /10	/6 to /10	/10
Do. woollen	. "	1/ ,, 1/6	1/ ,, 1/6	1/ ,, 1/6	1/ ,, 1,6	1/ ,, 1/6	1/ ,, 1/6	1/	1/6 ,
Stockings, cotton	. ,,	1/ ,, 2/	1/ ,, 2/	1/ ,, 2/	1/ ,, 2/	1/ ,, 2/	1/ ,, 2/	1/6	2/
Do. woollen	. ,,	2/ ,, 3/	2/ ,, 3/	2/ ,, 3/ 、	2/ ,, 3/	2/ ,, 3/	2/ ,, 3/	2/	3/6
Trousers, common (tweed) .	٠,,	8/ ,,12/	8/ ,, 12/	8/ ,, 12/	8/ " 12/	8/ ,, 12/	8/ ,, 12/	7/	8/ to 12/
Do. duck	,,	2/6 ,, 3/	2/6 ,, 3/	2/6 ,, 3/	2/6 ,, 3/	2/6 ,, 3/	2/6 ,, 3/	2, 6	7/6 ,, 12/
Do. moleskin'	,,	5/6 ,, 7/	5/6 ,, 7/	5/6 ,, 7/	5/6 . ,, 7/	5/6 ,, 7/	5/6 ,, 7/	5/	6/6
Vests, common (tweed)	. cach	4/ ,, 6/6	4/ ,, 6/6	4/ ,, 6/6	4/ , 6/6	4/ ,, 6/6	4/ ,, 6/6	4/6	. 6/
Suits, drill or moleskin	.,,	35/	35/	35/	35/	7 35/	35/	21/ 35/	25/
Do. tweed or cloth	,,	30/ to 40/	30/ to 40/	30/ to 40/	30/ to 40/	30/ to 40/	30/ to 40/	30/	30/ to 50/
•							-		
			CLOTHING-	-WOMEN'S.					
Blankets	per pr.	7/6 to 15/	7/6 to 15/	7/6 ,, 15/	7/6 ,, 15/	7/6 to 15/	7/6 to 15/	12/6	7/6 to 15/
	each	1/ ,, 3/	1/ ,, 3/	1/ " 3/	1/ ,, 3/ .	1/ ,, 3/	1/ " 3/	1/6	3/
Calico	per yd.	· /3 ,, /6	/3 ,, /6	/3 ,, /6	/3 ,, /6	/3 ,; /6	/3 <b>,,</b> /6	/5,	/3 to /6
Do. white	.,,	/4 ,, /7½	/4 ,, /71/3	/4 ,, /7½	/4 ,, /7½	/4 ,, /7½	/4 ,, /	/	/3 ,, /6
Dresses, merino or alpaca .	each	7/6 ,, 16/6	7/6 ,, 16/6	7,6 ,, 16/6	7/6 ,, 16/6	7/6 ,, 16/6	7/6 ,, 16/6	12/6	25/ ,, 35/
Do. print	., ,,	2/6 ;,, 7/	2/6 ,, 7/	2/6 ,, 7/	2/6 ,, 7/	2/6 ,, 7/	2/6 ,, 7/	7/	3/9 ,, 10/
Do. muslin	,,	4/ ., 7/6	4/ ,, 7/6	4/ ,, 7,6	4/ ,, 7/6	4/ ,, 7/6	4/ ,, 7/6	7/	12/
Flannel		1 1	/10 ,, 1/6	/10 ,, 1/6	/10 ,, 1/6	/10 ,, 1/6	/10 ,, 1/6	1/6	1/ to 1/8
Mattresses	each	12/ ,, 20/	12/ ,, 20/	12/ ,, 20/	12/ ,, 20/	12/ ,, 20/	12/ ,, 20/	15/	12/ ,, 20/
Palliases	"	10/ ,, 16/	10/ ,, 16/ 2/6 4/	10/ ,, 16/ 2/6 4/	2/6 ,, 4/	10/ ,, 16/ 2/6 ,, 4/	10/ ,, 16/ 2/6 ,, 4/	12/ 3/	12/ ,, 18/ 3/ ,, 4/6
Petticoats, calico  Do. flannel	"	2/6 ,, 4/	2/6 ,, 4/ 4/ ,, 7/	2/6 ,, 4/ 4/ ,, 7/		4/ ,, 7/	4/ ,, 7/	7/	5/6 ,, 9
Do. flannel Shawls, woollen or printed .	L	5/ ,, 20/	5/ ,, 20/	5/ ,, 20/	4/ ,, 7/ 5/ ,, 20/	5/ ,, 20/	5/ ,, 20/	15/	7/6 ,, 20
	per yd.		/10 ,, 1/6	/10 ,, 1/6	/10 ,, 1/6	/10 ,, 1/6	/10 ,, 1/6	1/6	/10 ,, 1/6
Do. white		1/ ,, 2/	1/ ,, 2/	1/ ,, 2/	1/ ,, 2/	1/ ,, 2/	1/ ,, 2/	2/	1/4 ,, 2/6
Shifts	. each	2/6 ,, 4/6	2/6 ,, 4/6	2/6 ,, 4/6	2/6 ,, 4/6	2/6 ,, 4/6	2/6 ,, 4/6	4/6	4/ ,, 7/
Shoes	per pr.		4/6 ,, 6/	4/6 ,, 6/	4/6 ,, 6/	4/6 ,, 6/	4/6 ,, 6/	5/	5/
Stays	. each	2/6 ,, 5/6	2/6 ,, 5/6	2/6 ,, 5/6	2/6 ,, 5/6	2/6 ,, 5/6	2/6 ,, [5/6	3/6	2/6 to 5
Stockings	. per pr.	/9 ,, 2/	/9 ',, 2/	/9 ,, 2/	. /9 ,, 2,	/9 ., 2/	/9 ,, 2/	1/6	/10 ,, 1/6
-			*						
•					,				
,	1								
	1	1	•					1	

#### PROVISIONS, &c.

No. 16.—RETURN showing the Retail Prices of Provisions, &c., &c., during the Year 1883.

Retail Prices—Current Rates.

	•										
v						1	) s.	đ.		s.	d.
Bacon						per ib.	1	0	to	1	1
Blue						_	1	10	ю		1
Bread						,, per 2-lb. loaf	0	31			
Butter, fresh					- 1	per ib.	1	6 6			
Do. salt			••			_	1	3			
Candles, mould							0	6			
Cheese, English		•••	••	••		,,	1	6			
Do. New Zealand			• •	••	• •	,,	1	0			
Do. American	.,			••		,,	1	3			
Do. Colonial			••	••	• • •	**	1	0			
Coffee			••	• ;	• •	"	1	6		2	0
Eggs			••	••	• • •	per doz.	1	6	"	1	9
Flour, 1st		••	••	••	• • •	per 100 lbs.	14	0	,,,	-	Ü
Do. 2nd			••	••		<del>-</del>	13	0			
Milk		••		••	••	,, pér quart	0	8			
Meat-beef, fresh		,	••	••	•••	per quart	0	31		0	5
Do. do. salt	••	••	• •	••	*	•	0	3 3		U	9
Do. mutton, fresh			••	••		**	0	3			
Do. do. salt	••	• •	••	••		**	l .				
Do. pork	••	••	••	••		"	0	3			
D	••	••	•• .	••		**	. 0	7			
Marshaud	··	•:	••	• •		**	0	6			
0:1	••	••	••	••		*,	1	2		•	
Ootman1	••	•••	••	••		per gallon	2	0			
n	••	••	••	••		per ib.	0	4			
Potatoon	••	••	••	••	• -	,,	1	2			
m.	••	••	••	••	• •	per cwt.	5	0			•
Como	••	••	••	••		per lb.	0	3			
Sago Salt	••	••	••	••		"	0	4			
	••	••	••	••		per cwt.	6	6			
Soap	••	••	• •	-•		,,	22	0	"	28	0
Starch	••	••	••	••		per ib.	0	7			
Sugar Tea	••	••	• •	••		<b>,,</b> '	0	$3\frac{1}{2}$	,,	0	$4\frac{1}{2}$
	••	••	••	••		"	1	6	,,	2.	6
Tobacco, American Do. Colonial	• •	••	• •	••		,,	6	0			
TT	••	••	••	••		,,	3	0			
***	••	••	• • •	••	• •	,,	0	8.			
Hay—Oaten Do. Lucerne	••	••	••	••		per ton	130	0			
D- 0	••	••	••	••	•••	,,	60	0	,,	80	0
35-1	••	• ••	:•	••		"	40	0			
0.4%	•••	••	• •	••	٠	per bushel	4	6			
Pmm	••	•• .	••	••	• •	, ,	3	6			
	••	••	••	••		. ,,	1	3			
Pollard	••	••	••	••		"	1	3			
G1	••	••	••	• •		per cwt.	4	0			
Coal	••	••	•• ′	••	• •	per ton	20	0	,,	25	0
Wood	••	••	••	••	• • •	"	18	0			
Apples	••	••	• •	• •		per doz.	1	0			
Pine-apples	••	••	••	••		٠ "	3	0	,,	. 7	6
Bananas	••	•• •	••	••		"	1	0			
Oranges	••	••	••	••		,,	1	0			
Turnips	• •	• •	••	••		per doz. bunches	2	0			
Onions	••	••.	•• .	••		per ib.	0	2			
Cabbages	••	••	••	••		per doz.	7	0	•		
Carrots	• •	• •	.:	••	• •	per doz. bunches	2	0	•		
Parsnips	••	••	• •	`	٠٠,	,,	2	6			
						-					

#### HOUSE RENT, &c.

Small cottages in Sydney and in Suburbs, 3 or 4 rooms and kitchen, 10/ to 16/ per week.

Small houses in Suburbs, 3 or 4 rooms with kitchen, &c., 14/ to 18/ per week. In Sydney, larger houses from 18/ per week, and upwards.

Board and lodging for single men, from 18/ to 21/ per week.

## PART II.

## RELIGION, EDUCATION, AND CRIME.

### CONTENTS.

Number of Return.		Page.
17	Ecclesiastical—Expense of Establishment: The Number of Churches and Chapels, and their Sittings, and the average Attendance of Persons at same, &c	16
18	Sunday Schools of the different Denominations—showing the Number of Teachers and the Average Attendance of Scholars	17
19	Ditto ditto (Decennial Return)	18
20	Private Schools, Teachers, and Scholars in each Police District	19
21	Summary of Schools, Teachers, and Scholars—showing the amounts paid by Government and received from Voluntary Contributions	20
22	Schools, Teachers, and Scholars—(Decennial Return)	20
23	University of Sydney—Decennial Return of the number of Students	$\frac{25}{21}$
24	Ditto ditto Graduates	$\frac{-2}{21}$
25	Ditto ditto Receipts and Expenditure	21
26	Art Gallery of New South Wales	22
27	Australian Museum—Number of Visitors, Cost of Erection, Receipts, &c	23
<b>2</b> 8	Technological, Industrial, and Sanitary, Museum	23
29	Free Public Library	23
. 30	Schools of Art, Public Libraries, &c.—Amounts received from Government and Private Contributions; the Number of Volumes of Books in the Institutions; and the Number of Visits paid during the year	24, 25, 26, 27
31	Number of Prisoners received in the several Gaols, and the Education of same	28
32	Ditto ditto Police Gaols ditto	34
33	Birth-places and Religions of Prisoners received in the Gaols and Police Gaols	36
34	Number of Prisoners in Confinement in the Gaols on 31 December	. 38
35	Ditto ditto Police Gaols ditto	44
36	Number of distinct Persons received in the Gaols and Police Gaols, showing the Education, Ages, Birth-places, and Religions	46
37	Supreme and Circuit Court Cases-Commitments for Trial, Trials, Convictions, and	
	Acquittals	5 <b>6</b>
38	Quarter Sessions Cases— ditto ditto ditto	57 to 63
39	Convictions in the Supreme and Circuit Courts and Courts of Quarter Sessions— (Decennial Return)	64
40	Criminals executed—Religion, Age, &c	64
41	Ditto (Decennial Return)	64
42	Offences—Number reported to the Police	.65
43	Apprehensions and Summonses—Number of Persons brought before the Magistrates' Courts, by Arrest, Warrant, or Summons; and how their Cases were disposed of	<b>65</b> ,
44	Summary Convictions—showing the Offences and kinds of Punishments inflicted	65
45	Indictments and Informations in the Supreme and Circuit Courts and Courts of Quarter Sessions	66
46	Summary Table showing the Number of Offences reported to the Police—Apprehensions, Convictions, and Acquittals, in the years 1876 to 1883 inclusive	
47	Apprehensions by the Police, and how disposed of in the Magistrates' Courts; together with the degree of Education, Ages, and Birth-places	l .

#### ECCLESIASTICAL.

No. 17.—RETURN showing the Expense of the Ecclesiastical Establishment in the Year 1883; also, the Number of Churches and Chapels, and their Sittings, with the average Attendance on Sundays, &c.

	Number of Ministers		Expense.		Chu	irches and (	Chapels.	All other
DENOMINATION.	registered under the Act 19 Vic. Nos. 30 and 31.	Salaries and Allowances.	From the Church and School Estates.	Total.	Number.	Total Number of individual Sittings.	Average Attendance.	for Public Worship.  Average Attendance.
Church of England— Diocese of Sydney— City and Suburbs of Sydney	68	£ s. d.	£ s. d.	s. d.	65 88	<sup>2</sup> 5,177	22,709	790
Country Districts	38	,			`	14,804	10,169	1,618
Diocese of Newcastle Diocese of Goulburn Diocese of Bathurst Diocese of Grafton and Armi-	36 45 33	1,500 0 0 766 13 4	3,290 18 2	9,373 8 6	95 120 89	12,832 13,955 12,302	8,937 7,900 7,520	1,903 4,498 1,806
dale	25		J ———		50	6,956	5,282	2,830
Roman Catholic Church—	245	6,082 10 4	3,290 18 2	9,373 8 6	507	86,026	62,517	13,445
Diocese of Sydney— City and Suburbs of Sydney Country Districts	60 28				40 98	14,617 10,422	26,683 10,803	14 959
Diocese of Maitland Diocese of Goulburn Diocese of Bathurst Diocese of Armidale	32 34 26 21	3,245 16 8	2,362 12 0	5,608 8 8	56 51 68 33	6,688 5,818 7,959 3,622	8,085 7,500 7,735 3,770	909 1,164 1,660 1,651
	201	3,245 16 8	2,362 12 0	5,608 8 8	346	49,126	64,576	6,357
Presbyterian Church— Presbyterian Church of New	<del></del>			<del></del>				
South Wales— City and Suburbs of Sydney Country Districts	24 72	} 1,407 I 8	581 10 4	1,988 12 0	18	7,593 17,465	5,350 9,868	390 6,481
Presbyterian Church—Synod	96	1,407 1 8	581 10 4	1,988 12 0	157	25,058	15,218	6,871
of Eastern Australia— Sydney and Suburbs Country Districts	3 9	}		{	19	600 2,790	300 1,245	 997
Presbyterian Church, other	12		***************************************		20	3,390	1,545	997
than above stated— Country Districts	ī				9	1,095	715	606
Wesleyan Methodist Church—	109	1,407 1 8	581 10 4	1,988 12 0	186	29,543	17,478	8,474
City and Suburbs of Sydney Country Districts	32 80	} 1,324 7 6	320 10 11	1,644 18 5	43 265	13,030 30,540	8,455 19,271	1,470 9,204
Congregational Church (In-	I I 2	1,324 7 6	320 10 11	1,644 18 5	308	43,570	27,726	10,674
dependents)— City and Suburbs of Sydney Country Districts	28 15	}		{	35 15	11,730 2,880	7,648 1,355	50 127
Baptist Church—	43	***************************************	*******		50	14,610	9,003	177
City and Suburbs of Sydney Country Districts	7 10	}		{	4 17	1,420 2,280	1,040	100 487
Primitive Methodist Church—	17				21	3,700	2,340	5 <sup>8</sup> 7
City and Suburbs of Sydney Country Districts	13	}		{	12 51	7,413	1,380 4,570	900
Particular Baptist Church—	17				63	9,338	5,950	900
Sydney Country Districts	I 2	}			2 I	700 130	<sup>255</sup>	
United Methodist Free	3	•••••			3	830	345	120
Church— Suburbs of Sydney Country Districts	•••••	}			2 7	250	140 460	 40
·		••••••			9	1,470	600	40
United Free Gospel Church—Country	I	•••••					••••	

#### ECCLESIASTICAL—continued.

No. 17 (continued).—RETURN showing the Expense of the Ecclesiastical Establishment, &c.—continued.

	Number of Ministers registered	-	Expense.		Chu	irches and (	hapels.	All other Places used
DENOMINATION.	under the Act 19 Vic. Nos. 30 and 34.	Salaries and Allowances.	From the Church and School Estates.	Total.	Number.	Total Number of individual Sittings.	Average Attendance.	for Public Worship.  Average Attendance.
Protestant Episcopal Church		£ s. d.	£ s. d.	£ s. d.				
(U.S.)—Country German Lutheran Church—	I			************				
Country Norwegian Evangelical Lutheran—	I				2	460	340	
—City								
German Evangelical—Country Chùrch of Christ—	1				ī	60	40	65
Sydney and Suburbs Country	I	}	***********		3	750	560	
ļ	2			,	3	750	560	
Independent (Unconnected)— Country Welsh Congregational Church—	r	••••••		*********	1	150	187	126
Country	I				1	150	. 50	
Hebrew Church—City of Sydney	5_	***************************************	<u> </u>		2	586	377	•••••
Evangelical Lutheran Church— Country	1			•••••	3	320	230	20
Unitarian Church—City Catholic Apostolic Church	I	************		*******************	I 2	300 144	370	 2 I
Free Church of England—Country	I	•••••	••••••	***************************************	1	250	150	120
Bible Christian Church Anglo-Israelite Church	I I	•••••••••		•••••	•••		•••••	174 .
Presbyterian Church of Scotland	I			•••••		• • • • •	•••••	•••••
Society of Friends (Quakers)	I	***********	************	***********	······	100	20	
Salvation Army	I	***********	************	***********	10	5,900	9,000	
General Total	770	12,059 16 2	6,555 11 5	18,615 7 7	1,521	247,383	202.059	41,310
<u> </u>							243,	369

#### SUNDAY SCHOOLS.

No. 18.—RETURN showing the Number of Sunday Schools of the several Denominations, in the Year 1883, as well as the Number of Teachers, the Number of Children on the Registers, and the Average Attendance of Scholars.

	DENOMINATION,	Number of	Numl	per of Te	achers.		per of Child he Register		Aver: Childre	age Attenda n at Sunday	nce of School.
		Schools.	Male.	Female.	Total.	Male.	Female.	Total.	Male.	Female.	Total.
Church of	Diocese of Sydney  Sydney. Country Districts	66 93 159	349 212 561	671 346 1,017	1,020 558 1,578	6,463 3,043 9,506	7,466 3,137 10,603	13,929 6,180	4,439 2,103 6,542	5,160 2,236 7,396	9,599 4,339
England.	Diocese of Newcastle Diocese of Goulburn Diocese of Bathurst Diocese of Grafton & Armidale	82 110 83 58	199 172 155 87	316 380 305 216	515 552 460 303	2,689 2,435 2,156 1,476	2,922 2,995 2,831 1,966	5,611 5,430 4,987 3,442	2,082 1,747 1,598 1,117	2,256 2,273 2,114 1,590	13,938 4,338 4,020 3,712 2,707
Roman	Diocese of City and Suburbs of Sydney Country Districts	35 80	210 70	325 184	3,408 535 254	3,566 1,521	4,039 1,929	7,605 3,450	2,844 1,213	3,209 1,508	27,715 6,053 2,721
Catholic Church.	Diocese of Maitland Diocese of Goulburn Diocese of Bathurst Diocese of Armidale	135 66 67 65 37	280 68 39 35 26 448	153 69 987	789 190 173 188 95	5,087 1,310 1,457 1,642 640	5,968 1,483 1,790 2,240 823	2,793 3,247 3,882 1,463	4,057 997 1,125 1,248 512	4,717 1,207 1,467 1,798 .671	8,774 2,204 2,592 3,046 1,183
	Presbyterian City and Suburbs Church of New South	370 24	139	217	356	10,136	1,914	22,440 3,502	1,192	9,860	17,799 2,567
	Wales Country Districts	113	235 374	400	635	2,560 4,148	2,940 4,854	9,002	3,003	3,575	4,011 6,578
Presby-	Presbyterian   Sydney & Suburbs   Synod of		374	2	5	17	10	27	9	4	13
terian Church.	Eastern Country Districts	15	23	27	50	202	244	446	151	181	332
	,	16	26	. 29	55	219	254	473	160	185	345
	Presbyterian Church other than above	11	i9	35	54	196	254	450	152	206	358
	stated)	164	, 419	. 68 <sub>1</sub>	1,100	4,563	5,362	9,925	3,315	3,966	7,281

### ${\bf SUNDAY\ SCHOOLS-} continued.$

No. 18 (continued).—RETURN showing the Number of Sunday Schools, &c.—continued.

Privates throst	Number	Numb	er of Tea	chers.		er of Childr ne Registers		Avera Childrer	ge Attendan at Sunday	ce of School.
ĎEŇOMINAŤIOŇ.	of Schools.	Male.	Female.	Total.	Male.	Female.	Total.	Male.	Female.	Total.
Wesleyan Methodist { City and Suburbs of Sydney Church { Country Districts	217	344 685	356 772	700 1,457	3.349 5.73 <sup>8</sup>	3,978	7,327	2,515 4,279 6,794	3,021 4,653 7,674	5,536 8,932
Congregational (City and Suburbs of Sydney	266	221	253	474	9,087 2,564	2,774	5,338	1,866	2,075	3,941
Church (Independents) Country Districts	17	53	55	108	417	539	956	289	402	691
	53	274	308	582	2,981	3,313	6,294	2,155	2,477	4,632
Baptist Church { City and Suburbs of Sydnet Country Districts	4 17	19 47	19 40	38 87	200 395	213 428	413 823	162 287	169 323	331 610
	21	66	59	125	595	641	1,236	449	492	941
Primitive { City and Suburbs of Sydne   Methodist Church   Country Districts	1 .	81 387	57 292	138 679	603 1,853	565 1,707	1,168 3,560	477 1,400	490 1,286	967 2,686
	53	468	349	817	2,456	2,272	4,728	1,877	1,776	3,653
Particular Baptist Sydney Church Country Districts	. 2 . I	6 6	4 4	10	38 35	42 45	80 80	30 28	35 40	65 68
	3	12	8	20	73	87	160	58	75	133
United Methodist Suburbs of Sydney Free Church Country Districts		10 23	9 21	19	55 286	. 78 340	133 626	30 203	80 275	110 478
·	9	33	30	63	311	418	759	233	355	588
United Free Gospel Church-Country							•••••	:		
Protestant Episcopal Church (U.S.)—Country										
German Lutheran Church—Country					•••••					
Norwegian Evangelical Lutheran—Country					•••••		:			
German Evangelical Lutheran—Country		2	3	5	22	26	48	15	20	35
Church of Christ, City and Suburbs of Sydney	. 3	25	13	38	162	170	332	. 123	114	237
Bible Christian Church	. 3	6	7	13	45	49	94	35	40	75
Free Church of England—Country	. r	2	. 6	8	25	40	. 65	20	35	55
Independent (Unconnected)—Country										
Welsh Congregational Church	. 1	4	3	7	27	25	52	25	20	45
Hebrew Church—City of Sydney	. i	6	8	14	98	88	186	75	. 67	142
Evangelical Lutheran Church—Country	. 1	I	·	İ	8	· I2	20	6	10	16
Unitarian										
Genéral Total	1,441	3,969	5,824	9,793	48;881	56,281	105,162	35,205	42,610	77,815
. ,	!		1		(		·	.		, ,,,,,,,,,

No. 19.—DECENNIAL RETURN of the Number of Sunday Schools, Teachers, and Scholars.

		N	Average Attendance.							
Year	Number of Schools.	Number of Teachers.	Male.	Female.	Total.					
1874 1875 1876 1877 1878 1879 1880 1881 1882	1,037 1,012 1,058 1,121 1,196 1,285 1,340 1,405 1,318 1,341	6,679 6,731 7,099 7,615 8,063 8,491 9,027 9,289 9,190 9,190	24,624 25,568 27,443 28,943 29,877 31,802 33,304 34,950 34,393 35,205	27,460 28,900 31,394 33,094 34,699 37,710 39,089 40,722 41,334 42,610	52,084 54,468 58,837 62,037 64-576 69,512 72,393 75,672 75,727 77,815					

#### EDUCATION.

#### PRIVATE SCHOOLS.

No. 20.—RETURN showing the number of Private Schools, Teachers, and Scholars, in each Electoral District of the Colony, in the Year 1883.

ELECTORA	i. distr	LICTS.			Number of	f Schools.		Number of Teachers.			Nun	ber of Scho	lars.
BBBCTCI				Boys.	Girls.	Mixed.	Total.	Male.	Female.	Total.	Male.	Female.	Total.
Albury		•••		2	ı	3	6	7	10	17	322	,140	462
Argyle	•••	.***	•••			I	ī	•••••	2	2	36	23	59 1,486
Balmain Balranald	•••	•••	•••	I	ī	18	20	7	57	64	639	847	
Bathurst		•••	•••		٠٠٠٠٠٠ يــ	9	9	3	12	15	III	204	315
The Bogan	•••	• • • • • • • • • • • • • • • • • • • •	,	5	5 9	15	12	15	24	39	237	512	749
Boorowa						4	27   4	10	31 6	41	194 76	283 98	477
Bourke	•••				, <sub>I</sub>	I	2		7	7 7	23	84	174 107
Braidwood	•••				2	4	6		11	ıı	68	110	178
Camden	•••	•••		r	2	4	7	5	11	16	118	104	222
Canterbury	•••		• • •	4	4	27	35	13	18	94	608	995	1,603
Carcoar	****	•••	•••	•••••	I	4	5	•••••	18	18	141	224	365
The Clarence Central Cumbe	mland	•••	•••		2 6	2 -	4	I	3	4	6	37	43
Durham	manu	•••		3	0	12 ·	21 I	14	40	54	414	364	778
Eden	•••	•••	•••	1		ī	3	,I 2	6	8	16 96	8 66	24 162
Forbes					:	9	9	-Î	14	15	210	278	488
The Glebe				I	3	11	15	3	34	37	397	417	814
Glen Innes (E		.e)	•••	} '1	_	2	3	2	.5				168
Glen Innes	•••	:::	••:	, -	*****		1 1	, 4		7	75	.93	
Gloucester Goulburn	•••	<i>;</i> ···	••.		•••••	1 6	I '		2	2	25	34	59 718
Grafton	•••	•••		3	2	6	9 !	17 .	26	43	357	361	718
Grenfell	•••	•••				1	9	5	9	14 1	177 .29	153	330 62
Gundagai						3	3		8	8	111	33 149	260
Gunnedah	•••	•••	•••			2	.2	•••••	5	5	48	50	98
The Gwydir	•••	•••	•••	•••••		2	. 2	2		2 .	17	16	33
Hartley The Hastings	 d Mar		• • •			I	1	•••••	4	4.	38	62	100
The Hawkesbu	tna mai		•••		I • 2	2 2	3 6		.3	3	. 32	35	67
The Hume		•••	•••			5	5	3	3	15 6	153	196	349 152
The Hunter	• • •		• • •			ĭ	I		3		57 28	9.5 37	65
The Upper H	ınter	<b>.</b>	`		I	11	12	2	14	3 16	197	208	405
Illawarra		•••	•••		1	4	5	I	16	17	112	190	302
Inverell Kiama	•••	•••	•••	••••	1	I	2 `		5	5	80	145	225
The Macleay	•••					4 1	4 2	I	5	5 2	53 28	66	119
East Macquari		•••				1.	ī				16	22 25	50 41
West Macquai	ie					3 6			,3 1 8	3 8	60	59	119
East Maitland		<i>:::</i>	.::	I	;,,		3 7	10	12	22	124	146	270
West Maitland		•••	• • • •	4	4	.4	1,2	12	24	36	290	414	704
Molong Monaro		•••	•••	•••••		3 : 8	3		10	10	70	_94	164
Morpeth	•••		•••		3	6.	6.	4	11,	14 11 :	62 216	104.	166
Mudgee		***		ı			5:	,	19	, 11 ;	171	241 263	457 434
The Murray					1	4 6 8	7	2	6	84	104	102	206
The Murrumb	ıdgee	•••		., і	······ ¹		9	3.	14	17	224	293	517
The Namoi The Nepean	•••	•••	•••			I	Ī		2	2	6	30	36
Newcastle	***	•••	•••	•••••	Ĭ	2	3 :	· ····· (	8 , 5	8,	71	105	176
New England	•••	•••	•••	ı		9	10 10	6	5 .15	5 21	52 176	114 218	166
Newtown		;; . ;;	•••	,	3	.9 17	22	3	45	48	407	698	.394 1,105
Northumberla	nd	•				2	2		1 72	/ 2	11	20	31
Orange	•••	•••	•••	1.	I	4	6	3	21	24	236	272	508
Paddington Parramatta	•••	•••	••••	2	7	22	31	24	70	,94	665	943	1,608
Patrick's Plain	s	•••	•••	3	1	5	9 . 4	23	2I 8	44	313	320	633 163
Queanbeyan	· · · ·	•••			····· I	3	4 4	3 1	5	11 6	110	52 63	162
Redfern	•••	•••		I		23	24	5	35	40	500	544	93 1,044
The Richmond	•••	***	•••		4	3	7 (	••••	, 33	9	45	152	197
Shoalhaven St. Leonards	•••	•••	•••			I	I	I		I	9	7	16
East Sydney		•••	••••	2	3	13 16	18.	8	20	28	356	453	809
South Sydney	•••			9 4	14	25	39 31 (	33 27	102	135	1,296	1,565	2,861
West Sydney		•••		5	1	25 14	20	18	41	114 59	1,556 1,031	1,823 1,036	3,379 2,067
Tamworth	•••	•••			2	2	4		711	71	91	1,030	2,007
Tenterfield	***	•••			<u>,</u>	3	3		8	8	. 65	98	163
Tumut Wellington	*	•••				3	3 1	I	5	6	155	188	343
Wentworth			••••		· I	3	4	•••••	.9	9	90	90	180
Wollombi		•••		т	I	3	4	ı	5	5	33	57	90
Yass Plains		-:::		r'		2	3	1	11	12	9 70	129	9 199
Young		•••				7	7	4	9	13	181	259	440
, G	l Total	• •		68	<del></del>		588		1,159				
					97 l	423	FXX I	314		1,4.73	14,230	17,877	32,107

#### EDUCATION—continued.

#### SUMMARY OF SCHOOLS, TEACHERS, AND SCHOLARS, &c.

No. 21.—RETURN showing the Number of Schools and Teachers, and the Number of Scholars in the Colony, in the Year 1883; also, the Amounts paid by Government, and received from Voluntary Contributions, &c.

	Nu	mber o	of School	ols.		umber 'eacher		Numb	per of Sch	iolars.	Amounts paid by Govern- ment from the Colonial Treasury in the Year 1883.	Amounts received from Voluntary Contributions, Fees, and other Sources,	Total.
	М.	F.	Mixed	Total.	М.	F.	Total.	М.	F.	Total.	the Year 1883.	in the Year 1883.	
Orphan Schools— Protestant Roman Catholic		 	1 1	1	1 1	· 2	3	148 152	29 90	177 242	£ s. d. } •8,208 12 2	£ s. d.	£ s. d. 8,208 12 2
Total of Orphan Schools			2	2	2	4	6	300	119	419	8,208 12 2		8,208 12 2
Asylum for Destitute Children		••	1	1	4	9	13	382	230	612	d12,351 17 9	4,140 14 9	16,492 12 6
Reformatories and Industrial Schools — Nautical School Ship "Vernon" Industrial School for Girls, Biloela		··. ·· 1	 1	1 1 1	14 ·	1 2	14 1 2	206 12	 114 30	206 126 30	4,089 8 3 2,327 10 8 1,002 10 2	185 0 3	4,274 8 6 2,327 10 8 1,002 10 2
Total of Industrial Schools	1	1	1	3	14	3	17	218	144	362	7,419 9 1	185 0 3	7,604 9 4
*Public Instruction— High Schools Public Schools Provisional Schools Half-time Schools and House to House Schools Evening Schools	3  	3  	1,354 226 106 23	6 1,354 226 106 23	1527	1,460	2,987	}76,401 2,526 1,059 723	71,715 2,440 949 11	148,116 4,966 2,008 734	821,852 16 3	b	821,852 16 3
	3	3	1,709	1,715	1,527	1,460	2,987	80,709	75,115	155,824	) .		
Total of Schools under Depart- ment of Public Instruction}	3	3	1,709	1,715	1,527	1,460	2,987	80,709	75,115	155,824	821,852 16 3	b	821,852 16 3
Total of Orphan and Industrial Schools and Schools under Department of Public Instruction	4	4	1,713	1,721	1,547	1,476	3,023	81,609	75,608	157,217	849,832 15 3	4,325 15 0	854,158 10 3
University of Sydney St. Paul's College St. John's College St. Andrew's College Sydney Grammar School Deaf and Dumb and Blind \ Institution \ Private Schools	1 1 1 1  68	97	1 .423	1 1 1 1 1 1 588	17 2 4 2 16 2 314	   4 1,159	17 2 4 2 16 6 1,473	128 16 8 23 402 43 14,230	39 17,877	128 16 8 23 402 82 32,107	°17,288 5 5 5 500 0 0 0 500 0 0 0 1,500 0 0 0 450 0 0	5,306 13 7 1,047 17 1 720 0 0 3,609 3 4 5,762 9 0 4,186 2 11	22,594 19 0 1,547 17 1 1,220 0 0 4,109 3 4 7,262 9 0 4,636 2 11
General Total	77	101	2,137	2,315	1,904	2,639	4,543	96,459	93,524	189,983	870,571 0 8	24,958 0 11	895,529 1 7

\*Includes £1,113 10s. 4d., additions, repairs, &c., Protestant Orphan and Roman Catholic Orphan Schools.

\*School Fees received and paid into the Treasury, £51,427 7s. 10d.

\*Includes £1,500 for scientific apparatus, £3,633 17s. 11d. additions and repairs, £5,000 endowment, and £7,000 additional lecturers and additional endowment; also £154 7s. 6d., lighting lamps.

\*The following statement will explain the apparent discrepancy between the "number of scholars" as returned for 1882, and the same return as furnished for 1883:—Up to and inclusive of 1832 the annual "gross enrolment" or "aggregate of attendances" in Schools under the Department of Public Instruction was given in the Statistical Return under the head of "Number of Scholars"; but as the attendances of the same scholars at two, three, or more different schools in the year are counted separately in making up the "gross enrolment," it follows that, such enrolment must necessarily be largely in excess of the actual "number of scholars." To prevent further misconception with regard to the numbers given, it is deemed advisable to furnish for 1883 the actual number of distinct individual scholars attending the schools in the year.

No. 22.—DECENNIAL RETURN of the Number of Schools, Teachers, and Scholars.

Year.	Number of	<u> </u>	Number of Teachers.		Number of Scholars.					
I Gai.	Schools.	Males.	Females.	Total.	Males.	Females.	Total.			
1874	1,547	1,184	1,254	2,438	58,076	61,057	119,133			
1875	1,586	1,234	1,308	2,542	64,915	59,841	124,756			
1876	1,629	1,267	1,382	2,649	68,802	62,818	131,620			
1877	1,695	1,260	1,528	2,788	72,213	66,054	138,267			
1878	1,744	1,345	1,583	2,928	77,233	71,555	148,788			
1879	1,819	1,416	1,714	3,130	80,575	74,715	155,290			
188o	1,910	1,518	1,875	3,393	86,962	82,479	169,441			
1881	2,066	1,655	2,117	3,772	101,450	95,962	197,412			
1882	2,161	1,799	2,355	4,154	107,957	103,080	211,037			
1883	2,315	1,904	2,639	4,543	96,459	93,524	189,983			

#### UNIVERSITY OF SYDNEY.

No. 23.—DECENNIAL RETURN of the Number of STUDENTS.

				Number of Students	Number of Students		Public Exa	minations.	
	Year	•		qualified for Matriculation.	attending Lectures.	Number of Seniors who came up.	Number of Juniors who came up.	Number of Seniors who passed.	Number of Juniors who passed.
1874	•••			20	46	63	214	40	131
1875	•••	•••		` 22	48	65	297	45	149
1876	•••	•••		34	58	53	356	40	212
1877	•••	•••	•	. 23	61	· 63	303	38	135
1878	•••	•••		24	62	58	364	41	243
1879	•••	•••	•••	58	83	76	333	64	247
1880	•••			64	76	66	381	54	209
1881		•••	,•••	80	81	. 48	392	36	231
1882				101	97	57	398	43	240-
1883				85	128	57	473	36	299

Note.—The Public Examinations are similar to the *Middle Class* Examinations of Oxford and Cambridge. They are held annually, in November, and are intended to test the qualifications of boys attending schools or being instructed privately. They are divided into Senior and Junior, and certificates of competency in the several subjects of examination are given to the successful candidates. These examinations are distinct from the examination for the Civil Service.

No. 24,—DECENNIAL RETURN of the Number of GRADUATES.

Y	ear.		•	B.A.	M.A.	M.B.	M.D.	LL.B.	LL.D.	Total.
1874				14	6	2	2		ı -	25
1875		•••		7	. 11		ı			19
1876		•••		, ii	17	•••		ı		29
1877				I 2·	6	•••	. 2		2	22
1878			•••	İI	8	•••			ı	20
1879				17	10					27
1880				23	4	···				27
1881		•••		10 .	8	I	. 2	ı		22
1882	•••	•••	٠	19 .	20		9	ı	2	51
1883	•••	•••		21	3					24
Г	otal			145	93	3	16	3	6	266

No. 25.—DECENNIAL RETURN of RECEIPTS and Expenditure of the University of Sydney.

Year						E-man dit-ma			
					Government Aid.	College Fees.	Other Sources.	Total.	Expenditure.
1874		•••			£ s. d.	£ s. d. 366 10 9	£ s. d. 2,498 14 6	£ s. d. 7,865 5 3	£ s. d. 8,117 5 9
1875	•••	•••	•••		5,000 0 0	<b>3</b> 66 8 9	1,634 3 10	7,000 12 7	7,232 16 o
1876	•••				5,000 0 0	403 4 6	4,904 13 10	10,307 18 4	10,681 11 8
1877	•••	•••	•••	.:.	5,000 0 0	333 18 0	6,261 15 4	11,595 13 4	9,616 17 3
1878	•••	•••	•••		6,168 0 0	324 6 6	3,556 1 1	10,048 7 7	10,849 14 10
1879		•••			5,114 3 6	476 5 7	3,223 7 10	8,813 16 11	8,661 o g
188o			•••		6,500 0 0	457 9 9	3,960 8 7	10,917 18 4	9,870 16
1881		•••	•••		6,000 0 0	705 15 3	8,577 7 11	15,283 3 2	10,693 4 1:
1882				••,	*12,963 11 0	1,080 3 6	2,105 15 7	16,149 10 1	12,700 19
£88	•••		1	·	†14,342 15 0	1,265 15 8	4,040 17 11	19,649 8 7	19,769 12 1

Note.—In some years the total receipts do not correspond with the figures given in the Statistical Registers.

\* Includes £463 11s., additions, repairs, and furniture.

† Exclusive of £2,791 2s. 11d., additions, repairs, and furniture; and also £154 7s. 6d., lighting lamps, &c.

# NATIONAL ART GALLERY OF NEW SOUTH WALES.

No. 26.—RETURN of the National Art Gallery of New South Wales, for the Year ending 31st December, 1883.

		Amount of Aid from the Government.	,	Number of		
Hours between which it is open.	Date when first opened.	Prior to 31st Dec., 1833. During the twelve mont ending 31st December, 18	oil-paintings.	Water-colour and other Drawings, Engravings, Photographs, &c.	Statuary and other Works.	Presentations.
to 6 p.m.; Tuesday from noon to 6 p.m. Wednesday, from 10 a.m. to 6 p.m.; Thurs	tion with the "New South Wales 'Academy of Art."  Re-opened in present premisesasa "National Gallery," on 22nd Sep- tember, 1880.	-vested in Trustees. £2,000. Museum Votes for 1883. £1.000. additional grant	Seventy-two 18,855 17 Purchased by Trustees.  for  In all Sundry expens  Wages Repairs to gall	Es. d.  Sixty-eight water-colours 5,193 7 6 Autotypes	marble, bronze, or terracotta, £4,925 16s.  Thirty-six vases, plaques, &c., in bronze, iron, and ceramic and glassware, and reproductions of armour, £738 5s.  £ s. d.  £ s. d.  30,538 15 11  1,665 12 6  232,204 8 5  d.  10  8 6	39 oil-paintings. 2 water-colours. 3 Graphic sketches. 1 proof engraving (Doré). 1 crayon. 29 engravings from etchings, by late Jas. Barry, R. A. 3 photographs. A marble statue, "The Seamstress." Statuettes—"Achilles and Lycaon," and "The Council of War." 20 casts from the antique. A bout 200 casts for instruction of Art Students. 2 cases small casts. 2 Sèvres vases. The "Aurora," "Apollo," "Schinkels," and a collection of 15 other European vases, and 30 Japanese vases. Sundry engravings and vases. Collection of British war-medals. 20 vols. works on Art subjects. Ivory brooch. Coronation medal (gold). Of the above, 30 oil-paintings, the "Aurora Vase," with 19 others, were purchased by the Honorable the Colonial Secretary and presented by him to the Art Gallery, together with the donations from the Japanese Commissioners. 2 oil-paintings, presented by Mr. Thos. Rohertson. 1 by Mr. Thos. Walker, Concord. 1 by Mr. Timothy Lark, London. 5 oil-paintings. 2 water-colours. 1 crayon. 1 cast from the antique. 2 cases small casts, &c. 2 Sèvres vases—were originally presented to the "New South Wales Academy of Art," and on the dissolution of that Society were handed over by its members to the "Art Gallery of New South Wales," together with 200 casts, 20 vols. of works on Art subjects, and sundry articles of furniture purchased by that Society, at a cost of about £270. The marble statue, "The Seamstress," by Marshall Wood, was presented by Mr. Thomas Walker, of Concord; the "Council of War," by the late Mr. Jas. H. Williams, Consul for the United States. Photograph of "The Capitol," Washington, by the late Mr. Jas. H. Williams, Consul for the United States. Photograph of "The South Wales, by Mr. J. R. Fairfax. Ivory brooch, by His Honor Judge Josephson. Gold Coronation medal, by Mr. A. H. McCullooh.

	~		٠.	
Total expenditure	35,299	11	0	
Remittances to England not yet appropriated	2,261	11	0	
Cash balance to credit of Trustees	65	12	2	
		20.3		
	£37 626	14	2	

Note.—Total number of visitors recorded during 1,019 days on which the Gallery has been open, between the 22nd September, 1980, and 31st December, 1883, 614,918.

#### AUSTRALIAN MUSEUM.

No. 27.—RETURN of the Australian Museum, for the Year ending 31st December, 1883.

					Expenditure.	
Hours between which it is open:	Number of Visitors during the Year.	Cost of Erection.	Receipts from Government.	Maint	enance.	Total.
				Purchases, &c.	Salaries and Wages.	10001.
Winter—10 a.m. to 5 p.m. Summer—10 a.m. to 6 p.m. (Except on Mondays.) Sundays—2 to 5 p.m.	.   Week-days 86,114   Sundays 51,287   Total 137,401	⊬ £977 108.	£ s: d. 8,900 o o	£ s. d. 5,943 12 6	£ s. d. 3,108 I o	£ s. d. 9,051 13 6

#### TECHNOLOGICAL, INDUSTRIAL, AND SANITARY MUSEUM.

No. 28.—RETURN of the Technological, Industrial, and Sanitary Museum, for the Year ending 31st December, 1883.

					Expenditure.	
Hours between which it is open.	Number of Visitors during. the Year.	Cost of Erection.	Receipts from Government.	Mainte	enance.	Total.
				Purchases, &c.	Salaries and Wages:	10001.
Winter—1'5 p.m. Summer—1'6 p.m. Sundays—2'5 p.m.	(13) *Week-days— 1,581. (3) *Sundays—759 Total—2,340.	Domain.)	£ s. d 4,300 0 0	£ s. d. 2,862 8 11	£ s. d. 937 II I	£ s. d. 3,800 o o

<sup>\*</sup>The Museum was thrown open to the public on December 15th, 1883, without any ceremony.

#### FREE PUBLIC LIBRARY.

No. 29.—RETURN of the FREE PUBLIC LIBRARY, for the Year ending 31st December, 1883.

		Amount of Aid fro	om Government,		Private Co	ntributions.	•		
	God of Domitors	exclusive of Salaries	and Maintenance.	Prio	r to 1883.	Duri	ng 1883.	Number of Volumes, Pamphlets,	Number of Visits during the
Hours between which it-is-open.	Cost of Purchase.	Prior to 1883.	During 1883.	No. of: Vols., &c.	Estimated Value,	No. of Vols., &c.		&c., in the Library.	year.
		Prior to 1883.	During 1883.	Donations.	Estimated varue:	Donations.	Estimated Value.		······································
Reference Library :—	£ s. d.	£ s. d.	£ s. d.		£ s d.	,			
10 o'clock a.m. to 10 o'clock p.m.; Sundays, 2 to 6 p.m	5,570 12 5	27,738 3 9	1,864 2 1	3,470 Copyright 32	1,855 11 0 11 14 6	399 .5	68 12 10 1 6 1	40,520	99,636
L'ending Branch :— 10 o'clock a.m. to 9 o'clock p.m.; Sundays, 2 to 6 p.m Country Libraries		. 3,281 7 10	456 13 9 763 7 10	27	3 0 0			18,188 846	55,795 <sub>-</sub>
	5,570 12 5	31,019 11 7	3,084 3 8	3,529	1,870 5 6	404	69 18 11	59,554	155,431

### SCHOOLS OF ART, PUBLIC LIBRARIES, &c.

No. 30.—RETURN of the Number of Schools of Art, Public Libraries, &c., in the Colony of New South Wales, showing the Date when first Opened, whether Freehold or Leasehold, Cost of Erection, the Amount received from Government and from Private Contributions, the Number of Volumes of Books, and the Number of Visits paid during the Year ending 31st December, 1883.

	Date when first	Freehold	If Freehold,	Receipt	ts during the Year	r 1883.	Private Contributions	Total number of Volumes		Total number
Name of Institution.	opened.	or Leasehold.	cost of erection.	From Government.	From Private Contributions, &c.	Total.	of Books during the Year.	in the Institution.	Hours during which it is open.	paid during the Year.
·			£	£ s. d.	£ s. d.	£ s. d.	No. of Vols.			
Adamstown School of Arts. Adelong Literary Institute Albury Mechanics Institute Anvil Creek School of Arts Armidale Literary Institute	1877 1862 28 Aug., 1877	Freehold Leasehold Freehold Freehold		51 13 6 43 19 4 36 13 0 10 17 6	170 1 6 108 4 3 314 11 10 23 7 6	221 15 0 152 3 7 351 4 10 34 5 0	130 20	345 400 660 350	9:30 a.m. to 9:30 p.m	7,111
Ashfield School of Arts  Ballina School of Arts  Balmain School of Arts		Freehold	4,096	84 7 6 49 19 10	413 14 0 137 12 0 	498 1 6 187 11 10 49 2 8		1,600  550	5 p.m. to 10 p.m.  Daily 7 p.m. to 10 p.m., Sat., 3 p.m.	
Balmain Working Men's Institute  Bathurst Mechanics School of Arts Bega School of Arts Berrima School of Arts	——————————————————————————————————————	Leasehold Freehold Freehold Leasehold	9,000 2,200	204 12 3 73 8 7 10 9 11	404 4 6 248 10 4 69 16 0	608 16 9 321 18 11 80 5 11	4 5 12	7,709 2,140 321	to 11 p.m. 10 a.m. to 10 p.m. 9 a.m. to 10 p.m., Sun., 2 to 5 p.m. 7 30 p.m. to 10 p.m.	10,000 3,204 1,500
Blayney School of Arts Braidwood Literary Institute Branxton Mechanics' Institute Booligal Mechanics' Institute (not opened) Brewarrina School of Arts	——————————————————————————————————————		2,051 280 996	43 4 3 5 2 4 	210 0 0 12 13 4 31 2 0 247 5 0	253 4 3 17 15 8 31 2 0 262 14 4		3,203 300 409	8 a.m. to 10 p.m. Two hours on Wed, & Sat. evenings 7:30 to 9 p.m. on Mon, & Thurs	30
Brushgrove School of Arts Bombala School of Arts and Mechanics' Institute Botany School of Arts and Mechanics' Institute	28 Nov., 1872 7 Aug., 1867	Freehold Freehold		70 8 9	251 6 0 186 13 9	$\begin{array}{cccccccccccccccccccccccccccccccccccc$		880 500	9 a.m. to 10 p.m	
Bourke Mechanics' Institute Bowral School of Arts Burwood School of Arts	5 Sept., 1879	Freehold	1,600 3,483	74 11 4 16 7 11	455 15 0 256 3 9	530 6 4 272 11 8	20	1,100 2,120	8 p.m. to 10 p.m. daily	150
Cambewarra School of Arts Camden School of Arts Candelo School of Arts Carcoar School of Arts Casino School of Arts	26 Oct., 1866 17 Mar., 1881	Freehold Freehold Freehold	1,250	4 9 9 19 15 10 73 11 9	10 17 0 59 16 9 115 9 8	15 6 9 79 12 7 189 1 5 139 2 4	3 19	105 950 300 	7 p.m. to 10 p.m. 9 a.m. to 10 p.m. 7 p.m. to 10 p.m. 9 a.m. to 10 p.m.	797 1,500
Cathcart School of Arts Charlestown Literary Institute Clarence Town School of Arts Clifton School of Arts	18 Sept., 1880 15 Sept., 1877 14 May, 1879 — June, 1880 29 June, 1881 1 Oct., 1875	LeaseholdFreehold Freehold Leasehold Freehold	125 339  1,300 300	4 12 6 6 9 6 	10 0 5 12 19 0 30 9 0 42 0 0 169 13 0 200 0 0 66 13 10	14 12 11 19 8 6 30 9 0 51 19 6 208 12 8 300 0 0 207 9 4	6	160 124 523 24 600 750 340	excepted).  Hours not fixed. All day 10 a.m. to 10 p.m. daily Tues., Thurs., and Sat., 7 to 9 p.m. 9 a.m. to 10 p.m. and 8 to 10 p.m. 9 a.m. to 9 p.m. 10 a.m. to 10 p.m. daily (Sunday 2 p.m. to 5 p.m.)	1,266

No. 30 (continued).—RETURN of Schools of Art, Public Libraries, &c.—continued.

İ					Receip	ts during the Yes	ar 1882.	Private Contributions	Total number		Total number
	Name of Institution.	Date when first opened.	Freehold or Leasehold.	If Freehold, cost of erection.	From Government.	From Private Contributions, &c.	Total.	of Books during the Year.	of Volumes in the Institution.	Hours during which it is open.	of Visits paid during the Year.
596				£	£ s. d.	£ s. d.	£ s. d.	No. of Vols.			
	Corowa School of Arts	- Oct., 1883	Freehold	150	28 12 0	78 1 0	106 13 0	15	483 230	10 a.m. to 10 p.m.	
İ	Cundletown School of Arts		Freehold	1	15 5 0 32 0 0	83 18 10 11 7 0	99 3 10	26 1	· 250 240	7·30 p.m. to 9·30 p.m. Tues., Thurs., 2 p.m. to 10 p.m. Saturday. 6 p.m. to 10 p.m.	750 12
	Deniliquin Mechanics' Institute and School of Arts	• •	Freehold	600	30 10 11	226 4 3	256 15 2	20	600	12 noon to 2 p.m., and 7 p.m. to 10 p.m. daily (Sundays excepted)	6,000
	Denman School of Arts Dubbo Mechanics' Institute Dungog School of Arts	4 Feb., 1867	Freehold Freehold Freehold	1,200	$\begin{array}{cccccccccccccccccccccccccccccccccccc$	52 8 11 600 0 0 46 17 0	60 9 0 1,200 0 0 96 16 10		1,200 1,400 708	10 a.m. to 10 p.m. 9 a.m. to 10 p.m. 8 a.m. to 9 p.m.	3,800
	East Maitland School of Arts	1859	Freehold			93 14 1	93 14 1		1,400	9 a.m. to 10 p.m. every week-day	
	Frederickton School of Arts Forbes School of Arts	1 Oct., 1871 4 Feb., 1867	Freehold Freehold	275 Grant from Government.	$\begin{array}{cccc}3&0&0\\59&3&7\end{array}$	7 8 1 110 15 9	10 8 1 169 19 4		210 1,200	9 a.m. to 6 p.m. 9 a.m. to 10 p.m.	2,000
	Glebe Free Public Library		Freehold	1,500			••••		1,275	8 to 11 a.m., 2 to 3 p.m., 7.30 to 9.30 p.m.	,
j	Goulburn Mechanics' Institute		Freehold	6,500 2,000	150 0 0 50 17 4	300 14 0 108 5 0	450 14 0 159 2 4	37	6,310 3.000	9 a.m. to 1 p.m., 3 p.m. to 5 p.m., 7 to 10 p.m. 8:30 a.m. to 10 p.m.	165 76
	Grafton, South, School of Arts Grenfell School of Arts Gulgong School of Arts	13 Sept., 1877	Leasehold Freehold	••••••		87 3 4 48 0 0	87 3 4 48 0 0		184 200	6.30 p.m. to 10 p.m	
	Gundagai Literary Institute	25 Mar., 1873	Room at rear of Court-house.		. 7 3 9	22 7 6	29 11 3		650	8 to 9 p.m. Wed., 3 to 4 and 8 to 9 p.m. Saturday.	805
	Guntawang School of Arts Gunnedah School of Arts	6 July, 1880	Freehold	1,096	,	134 16 6	134 16 6	22	598	7·30 to 9·30 p.m.	••••••
	Hay Athenæum Hamilton Mechanics' Institute Hinton School of Arts	11 June. 1872	Freehold	250	52 0 0 18 15 0 14 13 0	$\begin{array}{cccccccccccccccccccccccccccccccccccc$	$\begin{array}{ccccc} 210 & 0 & 0 \\ 123 & 4 & 0 \\ 43 & 19 & 0 \end{array}$	270 6	633 760 439	10 a.m. to 10 p.m. 9 a.m. to 9 p.m. 9 a.m. to 10 p.m.	2,343 3,000
	Inverell Public Library and Reading Room	2 Aug., 1875	Freehold		••••••••••	11 0 6	11 0 6.		920	9 a.m. to 9 p.m.	3,800
	Jerilderie Mechanics' Institute	22 April, 1881	Leasehold		27 2 11	54 5 10	81 8 9	80	500	9 a.m. to 10 p.m	3,000
İ	Kiama Free Public Library	*** (***********	••• ••••••	******	•••••		•••••	******	*,*****	419 4 8 99 4 8 4 4 199 4 9 4 4 4 4 8 18 4 7 199 4 9 4 9 4 9 4 9 4 9 4 9 4 9 4 9 4 9	
	Largs School of Arts Lawrence School of Arts	24 Dec., 1867 — May, 1875	Freehold	724 494	35 18 8 24 0 2	87 16 9 48 0 4	123 15 5 72 0 6		1,900 283	8 a.m. to 10 p.m	
	Lismore School of Arts	1 Jan., 1881	Leasehold	•••••	16 17 10	52 8 10	69 6 8	4	320	10 a.m. to 9 p.m. daily (Sundays excepted).	

No. 30 (continued) RETURN of Schools of Art, Public Libraries, &c .- continued.

Freehold Freehold Freehold Freehold Freehold Freehold Freehold Freehold Freehold Freehold Freehold Freehold Freehold Freehold Freehold Freehold Freehold	£ s. d. 683 900	From Government.  £ s. d.  10 7 9  5 9 10	£ s. d.  29 2 8  42 4 4  252 8 10  17 6 0  26 8 3  98 16 9  201 12 0  34 15 6	£ s. d. 39 10 5 47 14 2  271 16 0 25 19 0 38 19 0 123 16 9 251 14 4	No. of Vols.  10  1  29 13 3	587 1,240 127 458 2,194 1,033 1,389	9 a.m. to 6 p.m., 3 nights a week 7 to 10 p.m. 10 a.m. to 6 p.m., and 2 days till 10 p.m. 7 to 10 p.m. 9 a.m. to 10 p.m. 8 a.m. to 10 p.m. 9 a.m. to 6 p.m. 10 a.m. to 10 p.m. 7 to 10 p.m., Saturday 3 to 5 p.m. 10 a.m. to 10 p.m. daily (Sun. ex.)	3,469  6,000
Freehold	683 900 1,264 2,600 63 765 3,580 1,000 1,690 	10 7 9 5 9 10	29 2 8 42 4 4 252 8 10 17 6 0 26 8 3 98 16 9 201 12 0 34 15 6 	39 10 5 47 14 2 271 16 0 25 19 0 38 19 0 123 16 9 251 14 4	10 1 29 13 3	587 1,240 127 458 2,194 1,033 1,389	7 to 10 p.m. 10 a.m. to 6 p.m., and 2 days till 10 p.m. 7 to 10 p.m. 9 a.m. to 10 p.m. 8 a.m. to 10 p.m. 10 a.m. to 6 p.m. 10 a.m. to 10 p.m. 7 to 10 p.m. 5 to 10 p.m. 10 a.m. to 10 p.m. 10 a.m. to 10 p.m.	3,469  6,000
Freehold	900 1,264 2,600 63 765 3,580 1,000 1,690 	5 9 10 	252 8 10 17 6 0 26 8 3 98 16 9 201 12 0 	271 16 0 25 19 0 38 19 0 123 16 9 251 14 4 	1 29 13 3	587 1,240 127 458 2,194 1,033 1,389	7 to 10 p.m. 10 a.m. to 6 p.m., and 2 days till 10 p.m. 7 to 10 p.m. 9 a.m. to 10 p.m. 8 a.m. to 10 p.m. 10 a.m. to 6 p.m. 10 a.m. to 10 p.m. 7 to 10 p.m. 5 to 10 p.m. 10 a.m. to 10 p.m. 10 a.m. to 10 p.m.	3,469  6,000
Freehold	1,264 2,600 63 765 3,580 1,000 1,690	19 7 2 8 13 0 12 10 9 25 0 0 50 2 4	252 S 10 17 6 0 26 8 3 98 16 9 201 12 0 	271 16 0 25 19 0 38 19 0 123 16 9 251 14 4 	1 29 13 3	587 1,240 127 458 2,194 1,033	10 a.m. to 6 p.m., and 2 days till 10 p.m.  7 to 10 p.m.  9 a.m. to 10 p.m.  8 a.m. to 10 p.m.  9 a.m. to 6 p.m.  10 a.m. to 10 p.m.  7 to 10 p.m., Saturday 3 to 5 p.m.  10 a.m. to 10 p.m. daily (Sun. ex.)	3,469  6,000
Freehold Freehold Freehold Freehold Freehold Freehold Freehold Freehold Freehold Leasehold	1,264 2,600 63 765 3,580 1,000 1,690	19 7 2 8 13 0 12 10 9 25 0 0 50 2 4 	252 8 10 17 6 0 26 8 3 98 16 9 201 12 0 	271 16 0 25 19 0 38 19 0 123 16 9 251 14 4 	29 13 3	587 1,240 127 458 2,194 1,033 1,389	7 to 10 p.m	3,469  6,000
Freehold Leasehold	2,500	74 8 7	154 19 0	229 7 7				
	i	••••••		260 11 9		346	10 a.m. to 9 p.m.	9,707
Freehold	3,000	100 10 7	481 14 9	582 5 4		1,850	7:30 to 10:30 p.m. daily (Sunday excepted).	43
Freehold Leasehold	375	125 14 1 31 10 0	266 8 6 63 0 0	$\begin{array}{cccccccccccccccccccccccccccccccccccc$	2	1,350	7 to 10 p.m. daily (Sunday and	4,746
Leasehold		8 2 6	23 13 7	31 16 1	4	373	8 to 10 p.m., Wednesday and Saturday.	
	6,094	57 16 0	190 15 8	248 11 8		740	9 a.m. to 10 p.m. daily (Sunday and holidays excepted).	
				•••••		•••••		•••••
					,			••••••
1.5		·	• • • • • • • • • • • • • • • • • • • •	***********			(Daily 9a m to 3n m · Saturday	,
Council Chambers. \			49 3 1	49 3 1	25	2,200	9 a.m. to 1 p.m.; Tuesday, Thurs-	
	1,549	20 5 9	113 0 9	133 6 6		1,100	7 to 9 p.m	1,600
	300	6 2 4 29 7 2	77 17 2	83 19 6 220 15 2		266 4,055	10 a.m. to 6 p.m. daily, and 10 a.m. to 9 p.m. once a week. 9 a.m. to 9 p.m.	2,000
I I F	reehold	reehold 6,094  Apartment in Council Chambers. Freehold 1,549 reehold 300 reehold 1,000	Apartment in Council Chambers   Freehold	Seasehold   31 10 0   63 0 0	Seasehold	Seasehold   Seas	Seasehold   Seas	Seasehold   Seas

<sup>\*</sup> Building resumed by Government for Educational purposes.

No. 30 (continued) RETURN of Schools of Art, Public Librariel, &c.—continued.

	Date when first	Froehold	If Freehold.	Receip	ts during the Ye	ar 1883.	Private Contributions	Total number		Total number
Name of Institution.	opened.	or Leasehold.	cost of erection.	From Government.	From Private Contributions,	Total.	of Books during the Year.	of Volumes in the Institution.	Hours during which it is open.	of Visits paid during the Year.
	-	• :	£ s. d.	£ s. d.	£ s. d.	£ s. d.	No. of Vols.			
Singleton Mechanics' Institute Sofala Literary Institute	——————————————————————————————————————	Freehold	2,500	42 3 7 11 12 3	216 11 9 25 19 10	258 15 4 37 12 1	5 6	4,600 200	10 a.m. to 10 p.m	100
Stroud School of Arts	1 April, 1859	Freehold	400	12 5 2	53 8 11	65 14 1	·	1,691	Wed. and Sat. 9 a.m. to 9 p.m. daily (Sunday excepted).	909
Sydney Mechanics' School of Arts	•	Freehold	, ,	910 0 0	3,260 0 0	4,170 0 0	35	11,350	8 45 a.m. to 10 p.m.; reading-room 2 to 6 p.m. on Sundays.	•••••
Tamworth Mechanics' Institute Temora School of Arts Tenterfield School of Arts	22 Aug., 1882 ———————————————————————————————————	Leasehold	1,094 700	37 19 10 8 15 4 31 7 4	109 4 0 46 12 6 96 18 2	147 3 10 57 7 10 128 5 6	13	1,050 13 856	9 a.m. to 10 p.m. 10 a.m. to 10 p.m. 9 a.m. to 10 p.m. daily (except Sunday).	4,320
Tighe's Hill School of Arts Tumut Mechanics' Institute Tumberumba Public Library and Reading Room	1 Jan., 1879 — Mar., 1879	Leasehold		$\begin{array}{cccccccccccccccccccccccccccccccccccc$	8 10 0 59 6 0	33 17 9 91 6 0		370 500	9 a.m. to 10 p.m. 9 a.m to 9 p.m.	85 75
Ulmarra School of Arts Uralla Literary Institute	8 Sept., 1874	Leasehold		••••••••	33 4 2	33 4 2		300	8 a.m. to 10 p.m. (Sunday ex-	•••••
Vegetable Creek Mining Institute	Jan., 1882	Freehold	400	19 2 0	49 18 6	69 0 6	68	424	cepted). 7 30 to 10 p.m.; Saturday, 3 to 10 p.m.; Sunday, 3 to 5 p.m.	
Wagga Wagga Mechanics' Institute Walcha School of Arts Wallsend School of Arts Waratah School of Arts Warialda Mechanics' Institute Wentworth Mechanics' Institute West Maitland School of Arts	21 Sept., 1875 — Sept., 1870 ————————————————————————————————————	Freehold Freehold Freehold Leasehold Freehold Freehold Leasehold Freehold	5,000 680	47 13 1 22 7 4 1,666 10 0 50 0 0 35 14 0 50 0 0 300 0 1	120 2 3 33 17 0 3,333 10 0 96 3 8 93 15 10 394 15 7 255 8 4	167 15 4 56 4 4 5,000 0 0 146 3 8 129 9 10 444 15 7 555 8 5	4 15 12 50	1,400 1,200 900 716 200 420 5,727	9 a.m. to 10 p.m. 9 a.m. to 10 p.m. 8 a.m. to 10 p.m. 10 a.m. to 10 p.m. 10 a.m. to 10 p.m. 12 a.m. to 5 p.m., 7 p.m. to 10 p.m. 9 a.m. to 12 noon, 3 p.m. to 6 p.m.,	165
Wickham School of Arts	— Jan., 1881 1 Dec., 1883	Freehold Grant from the Crown.	3,288 1,516	504 19 10 249 6 2	1,024 19 8 154 19 0	$\begin{array}{ccccc} 1,529 & 19 & 6 \\ 404 & 5 & 2 \end{array}$		568	7 to 10 p.m. 6 p.m. to 10 p.m.	3,600
Windsor School of Arts	1861	Freehold	1,500	22 3 4	77 6 0	99 9 4		800	7 to 10 p.m., and on Wednesday and Saturday 4 to 5 p.m.	2,500
Wingham School of Arts			250	20 5 1	45 9 2	65 14 3	2	500	7 to 9 p.m., Monday, Wednesday, and Friday.	
Wolumla School of Arts	30 Mar., 1877	Freehold Freehold	1,328 200 265	$\begin{bmatrix} 3 & 1 & 3 \\ 15 & 0 & 0 \\ 75 & 0 & 0 \end{bmatrix}$	$\begin{array}{cccc} 6 & 15 & 0 \\ 30 & 0 & 0 \\ 150 & 0 & 0 \end{array}$	$\begin{array}{cccc} 9 & 16 & 3 \\ 45 & 0 & 0 \\ 225 & 0 & 0 \end{array}$	2 40	1,322 468 100	2 to 10 p.m. daily	615 120
Woodford School of Arts Wyrallah School of Arts	22 May, 1873	Leasehold		8 5 0	16 10 0	24 15 0		350	9 a.m. to 6 p.m.	,
Yass Mechanics' Institute Young Mechanics' Institute	1869	Freehold	2,800		159 5 0	159 5 0		2,900	9 a.m. to 10 p.m.	
						**** * * * * * * * * * * * * * * * * * *				

GAOLS AND

No. 31.—RETURN of the several GAOLS, and the Number of PRISONERS

		·		Number -			Nu	mber of I	risoners	receive
Prison	ı, where situated.	Respective Ages of Prisoners.	Number of Prisoners the Prison is capable of containing in separate cells.	Number of Prisoners the Prison is capable of containing where more than one Prisoner sleeps in	Debt	ors.	For Tr	ial, &c.	In Tra	ansitu.
			in separave cens.	one cell.	М.	F.	M.	F.	м.	F.
•		io to 20 years		-	•••	•••	130	35	11 62	I
	1: 1	20 to 30 ,, 30 to 40 ,,	1			•••	361	96		•
City of	Sydney	30 to 40 ,, 40 to 50 ,,	346	750		,,	120	. 44	39 12	I
		50 years and upwards					100	13	15	1
		Unknown			12	1		-3		
		Total	346	750	12		930	212	139	3
									-39	
•		Under 10 years			` ····	•••		***	•••	***
		10 to 20 ,,			114"	, •••	11	•••		I
	Parramatta	20 to 30 "	  } * <sub>7</sub> 8	180		***	19	2	t	2
		30 to 40				•••	7	I	I	6
		40 to 50 ,,				***	19			5
	,	50 years and upwards	ر <u>ا</u> 	, (			11			15
		Total	*.78	180			67	3	2	29
• •	. ,			-					<u>.</u>	<u></u>
		10 to 20 years	J	ĺ						
e er	.	20 to 30 ,		.			1	·		
	Berrima	30 to 40 ,,	75	120			<i></i>			
•		40 to 50 ,,	,				1			·
	ļ.	50 years and upwards	<u> </u>				İ			
		Total	75	120			3	•••	114	
Gaol		- 12		<u> </u>	-					<b></b>
		Under 10 years			·				1+1	
		10 to 20 ,,	.				4	4	4	ı
	Bathurst {	20 to 30 ,,	   } 38	123 . {	•••		26	. 2	4	2
•		30 to 40 ,,					16	·	4 .	2
		40 to 50 ,,					6	•••	6	
	<u> </u>	50 years and upwards	Ŋ				28	2	5	1
		Total	38	123			80	. 8	23	6
				<del> </del>		ļ				
-	1.	Under 10 years	1						 	ļ
		10 to 20 ,,	1				13	- 4		
	Maitland	20 to 30 "	110	182			38.	4	2	
	-	30 to 40 ',					25	r	3	1
		40 to 50 "	•		1		ř8	10	.4	I
<u> </u>	. [	50 years and upwards	1	. (	J		13	I	2	
		Total	110	182	ı		106	20	11	2
		İ		-						

<sup>\*</sup> Exclusive of six punishments cells.

PRISONERS.

received therein during the Year 1883; also the Education of same.

lur	ing the							·	Gre	atest			Educati	on.		
_			Under Sente		<del></del>	tary	Total N	umber.	Number at	received any time.	Nu who c	mber an read	who c	mber an read	Num	mber cannot
	Labor	ur.	Imprison	ment.	Confine	ement.					and ·	write.	on	ly.		ad.
_	М.	F.	M.	F.	M.	F.	M.	F.	M.	F.	М.	F.	. М.	F.	M.	F.
	110	47	401	133			652	216	8	2	592	202	ı	2	59	12
	<b>3</b> 88	154	1,546	663		,	2,357	913	15,	6	2,241	873	7	5	109	35
	244	165	1,264	801			1,766	1,011	12	3	1,644	949	10	11	112	51
	157	147	- 891	759			1,180	930	4	9	1,078	86r	   15	16	87	53
	131	7Ì	772	453			1,018	538	5	4	910	453	1.9.	23	89	62
							12	1			. 12	ı				
	1,030	584	4,874	2,809			6,985	3,609	44	24	6,477	3,339	52	57	456	213
				·		· · ·			· · ·		***			•••		·
	14		21	1 -			46	2			45	. 2			ı	
	70		96	1			186	5	8		163	2	2	ı	21	2
	52	***	111	4			171	11	4		147	9	i 7		17	2
	35		133	10			187	15	2		168	8	2	3	17	4
	36		166	5.			213	20	3		157	4	17	1	39	15
	207		527	2 [		i.,	803	53	17		68o	25	28	5	95	23
				ļ			l				<u> </u>				 	
	5		٠.,		•••		5		, 1		5		٠	***		
	65 .		10				76	,	2		70°		Ţ	٠	5	<b>*</b>
	48		5	1			53.	I	5		40	, I	Î		12	
	17		. 4	1			22	1	1		. 19	1	3			
_	13		2				16		3		14	,	ī		t	
	148	•••	. 21	2			172	2	12		148	2	6		18	
<del>-</del>							· · · · · ·	-	<b></b>		<del></del>					
	•••		•••			···•				. *** .				4	•••	
	21	2	5	1	•••	•••	34	8	2		33	4		2	. 1	2
*	76	13	21	3	•••	•••	127	20	5	. 2	111	14	3	1	13	5
	63	18	26	11			109	31	8	. 2	82	23	10	•••	17.	8
	· 49 39	20 4	16 40	14			77	18	3	. 2 I	56 77	26  -   9	9	4 6	14 26	3
<u>.</u>	248	57	108	37			459	108	20	7	359	76	29	13	71	19
_				ļ			137		-					-3		-9
	<b></b>	•••		***			***				•••				'	
	25	- 6	20	2	. 3'		60	12	1		46	7	1 .	•••	13	5
	130	17	100	17		·	270	38	5		214	. 27	10	2	46	9
	67	8	88	2 I			183	31	8	1	, 145	17	17	- 8	21	6
	38	9	76	29			137	49	2		95	24	12	5	30	20
. <u>.</u>	26	7	70	17			111	25	I		72	9	-6	2	33	14
_	286	47	354	86	3		761	155	17	1.	572	· 84	46	. 17	143	54

GAOLS AND

No. 31 (continued) — RETURN of GAOLS and PRISONERS received therein, &c. — continued.

							Nu	ımber of	Prisoner	received
Priso	n, where situated.	Respective Ages of Prisoners.	Number of Prisoners the Prison is capable of containing in separate cells.	Number of Prisoners the Prison is capable of containing where more than one Prisoner sleeps in	Deb	tors.	For Tr	ial, &c.	In Tre	nsitu.
				Prisoner sleeps in one cell.	M.	F.	M.	F.	M.	F.
		Under 10 years		(			·		I	
٠.	·	10 to 20 ,,					· 2		7	I
	Goulburn {	20 to 30 ,,	} 30 .	105	r		15		14	Ţ
	:	30 to 40 ,,				<b></b>	i	····	. 2	.4
		40 to 50 ,,					5	r	6	- I
		50 years and upwards	<i>)</i>				. 2		1	. I
	,	Total	30	105		···	25	1	34	8
	7	Under 10 years	.:							
		10 to 20 ,			•••	••• ···		•••		•••
•	:	20 to 30 ,,				••••	3 14	1		 I
	Grafton {	30 to 40 ,,	13	39	 	] }	9		9	
		40 to 50 ,,			2	<b></b>	3	1	. 2	
	• •	50 years and upwards	J	[			8		 I	•••
					<del></del>					<u> </u>
		Total	13	39	2	•••	37	2	18	<u> </u>
٠,		Under 10 years		١			- 5	2		•••
	. ]	10 to 20 ,,					1	5		
Gaol «	Albury {	20 to 30 "	24	72			9			
		30 to 40 ,,	74				11			
		40 to 50 "				`	7	I		
	Ĺ	50 years and upwards	j .	Ĺ	•••		15			
		Total	24	72			<u></u>	8		
							•			<del></del>
	· · · []	Under 10 years				•••			•••	
	:	10 to 20 ,,			•••	•••	2	•••	•••	I
	Mudgee {		24	72	•••	•••	7	I	ı	
• •		30 to 40 ,,	:		•••	•••	6	•••	3	1
		50 years and upwards	}				5 6	I	 9	1
									<u> </u>	
		Total	24	72		••••	<u>26</u>	3	13	3_
		Under 10 years	}	ا ، را				•••		
		10 to 20 ,,				•••	2			·
	Tamworth	20 to 30 "		64			14	1	1	
:		30 to 40 "	12	64	•••		5	2	1	
		40 to 50 ,,			•••		12	r	I	
	j V	50 years and upwards	j	· \			9			
;	·	Total	I 2	64			42	4	3	•••
<del>_</del> :								7	J	

# PRISONERS—continued.

luring the	Year 188	33.						Gre	atest			Educ	ation.		
		Under Sente	ence to-					Numbe	r received t any		mber	Nu	ımber -	l Ni	ımber
Lab	our.	Impriso	onment.	Sol Confi	litary nement.	Total	Number.	one	e time.	who c	can read write.	who	an read nly.	who	cannot ead.
М.	F.	M.	F.	M.	F.	M.	F.	M.	F.	M.	F.	M.	F	м.	F.
	.[.	,													
			,,.			ı		ľ		,				1	
17	ı	10				36	2	ı		29	. 1	2		5	ı
78		36	2			144	3	12		123	I	5		16	2
. 59	5	22	8			87	17	4		67	14	- 3	ı	17	2
37	8	17	4			65	14			59	; 11	r		5	3
. 51	8	29	ı			83	. 10	2		61	8	4		18	2
242	22	114	15			416	46	19		339	35	15	ı	62	10
5		8		,		17				13			·	4	
13	ı	40				76	3	. 5		57	2	3	r	16	
3	·:	37	ı			54	. I	3		46		2	1	6	
13		20	ı	,		40	2	3		29	2	2		9	
6	ı	19				34	1			29	ı			5	
40	2	124	2			221	7	11		174	5	7	2	40	
	••••	1				6	2						ī	6	1
2		2	ı		ļ <b>.</b>	5	6			2	6		<b></b>	3	
8		19	3			36	3	4	r	34	2	, I	I	ı	
8		. 12	-5			31	, 5	3		31	4		1		
4		. 9	. 3			20	4	2	2	17	4 .	3		  - •••	
6		17	2		····	38	2			34	ı	4	I		
28		бо	14			136	22	9	3	118	17	8	4	10	I
•••••		:								•••••					
7						9	1			·6		ı	,	2	ı
9	5	3	1			20	7	4	3	13	4	I		6	3
10	2	6			<b>.</b>	25	3	4		21	2	1	1	. 3	
5	2	. 8	4			18	8	2	2	. 10	2 -	4	4	4	2
7		14	r			36	2	3		21	I	I	•••	14	1
38	9	31	6			108	21	13	5	71	9	8	5	29	7
		•••••						·		•••••				<b></b> .	•••
2		•••••		,	***	4.		I		3		r		•••	
20	2	5	3			40	6	7	ı	.31	5	2		7	I
9	I	13	. 6			28	9	I		22	6	3	2	3	I
II .	I	25	7	•••	•••	49	9	Î	I	39	. 7	6	Î	4	I.
7		30	2			46	2	I		32	. I	4	I	10	•••
49	4	73	18		···· _	167	26	11	2	127	19	16	4	24	3

No. 31 (continued).—RETURN of GAOLS and PRISONERS received therein, &c.—continued.

				Number of		,	Nu	mber of	Prisoners	receive	ı ·
Pris	son, where situated.	Respective Ages of Prisoners.	Number of Prisoners the Prison is capable of containing in separate cells.	Prisoners the Prison is capable of containing where more than one Prisoner sleeps in	Deb	tors.	For T	rial, &c.	In Tra	ınsitu.	
				one cell.	M.	F.	M.	F.	м,	P.	
		Under 10 years	l. D.					·			
	İ	10 to 20 ,,	İ				7			,,,	
	(Wagga Wagga {	20 to 30 ,,					24	5		,	
		30 to 40 ,,	11	33			9	1	1+1		
		40 to 50 "					. 9	2	1	,,, ·	
		50 years and upwards	J ·	- [			17		1		
		Total	11	33	;,,		66	8	2		
		Under 10 years	,	,		-					
		10 to 20 ,		-		,,,	3		4	,	
	How .	20 to 30 "					19	3	4	.1	
	Hay {	30 to 40 ,,	12	58	1		9	5	5	1	
		40 to 50 ,,							3		
		50 years and upwards	}				6		2		
		Total	I 2	58	1	 	37	8	18	2	
			<u> </u>			<del></del>		<del></del>			
		Under 10 years		[				•…	•••		
		10 to 20 ,,					4	2	I	•••	
	Armidale {	20 to 30 ,, 30 to 40 ,,	24	68			40 26	···	2		
	,	4-4					'	1	3		
		50 years and upwards					17	и	2	ı,	
		•								ļ	
Gaol	·	Total	24	68			103	4	9	I	
	. (	Under 10 years	h		·						
		10 to 20 ,,		ļ .			4	2	•••		
	Yass	20 to 30 "	15	45			. 13	3	5		
	luss	30 to 40 ,,		1 45	1		13	-1	2		
		40 to 50 "	1 1		•		2		1		
		50 years and upwards	J				2		2		
		Total	15	45	I		34	6	10		
,		Under 10 years		,					I		
	.	10 to 20 ,,	.	<u> </u> .				I.	•••		
	Danillani	20 to 30 ,,		80			3	2	•••		
	Deniliquin {	30 to 40 "	i i	" ]	ĺ		3	1	•••		
		40 to 50 "	1.1				2		•••		
	Į Į	50 years and upwards	ν,	1	.,,,		2	•••	3		
		Total	16	80			10 .	4	4		
		Under 10 years									
	[	ro to oo	lj.	' {					1		
		20 to 30 ,,	• •		'''		4		4		
· · · i	Young	30 to 40 ,,	12	42 }			ī	1	1		
	• • • • •	40 to 50 ,,		·			2	ı	1		
-	. []	50 years and upwards	J	. [			4		3		
2		Total	12	42			13	2	10		
	TOTALS OF G	taois	840	2,033	18	I	1,627	293	296	55	

	Year 188							Grea	test received			Education	on.		
Labo		Inder Sente		Soli	tary ement.	Total N	lumber.	at a	ny	Nur who ca	nber in read write.	who ca	nber in read ly.	Nur who c	nber annot id.
M.	F.	M.	F.	м.	F.	M.	F.	M.	F.	м.	P.	M.	F.	M.	F.
															i
•••••			,												
1		5	2			13	2			12	2	1		•••	
2	•••	24	4	,		50	9	2	ı	45.	9	5		•••	
3		21	7			33	8			- 30	3	1	1	2	
2		28	14		•••	40	16	I		33	11	•••	3	7	:
1		46	15		 	65	15	1	•••	47	7	6	5	12	;
9		124	42			201	50	4	I	167	32	13	9	2 [	9
		9	3			9	3		•	3 `				6	;
2		1	1			10	· r			. 8	1			2	<b> </b>
<b>3</b> 8 .	2	27				88	6	11	1	82	4	3		3	
19	I	14	4			48	11			42	8	2	3	4	١
6	`2	19	3			28	. 5	<b></b>		21	4	5	r	2	٠.
19	3	23	5			50	. 8			38	1,	4	. 2	8	;
84	8	. 93	16			233	34	11	1	194	18	14	6	25	1
~ •••···		·			·			,		•••••					
I		ı	2	•		7	4	1		ı	4	5		ı	l
14	1	9	I	I		66	2	6		54	2	2		10	١
3	2	8	10			40	13	3 .		26	11	3	1	11	
· 4	I	12				34	1	1		29	1	1		4	
6	2	17	15			41	19	·I	I	29	ī	7	10	5	;
28	6	47	28	I		188	39	12	1	139	19	18	11	31	9
5		3	3	` :		12	. 5	I		I 2	5				١
17		15	8	•••		50	11	3		42	rı	4		4	٠.
11		17	9	•••		44	10	3		36	7	2	3	6	
9		7	3	•		19	3	2		14	. 1	2		3	
2		32	5			38	5	I 🛬		28	2	4		.6	
44		74	28			163	34	10	•••	132	26	12	31	19	
						. r	,							· 1	
ī	ı		···			1	2	•••	1	•••••				ı	"
9	1	5				17	3	3	,	15	2			2	
9	2	5	4			17	7			15	7		•••	2	٠.
2		13	4			17	4			15	3	·`		2	
7		11	2			23	2			21	1		1	2	
28	4	. 34	10			76	18	3	I	66	13	•••	i	10	
	·					I			,		,			1	۱
I		•••••			•••	3				1				2	
17	9	11	2		•••	36	11		6	24	7		•••	12	4
13	. 5	10	4			25	10			24	. 7		3	1	
7	6	16	7			26	14		3	15	9	4	4	7	
13		20	3			40	3	I	I	34	1	2*	2	4	••
51	20	57	16			131	38	I	10	98	, 24	6	9	27	
2,560	763	6,715	3,150	4.		11,220	4,262	214	56	9,861	3,743	278	147	1,081	37

GAOLS AND

No. 32.—RETURN of POLICE GAOLS, and the Number of

	-	Non-1- 2	Number of					Number o Pr	isoners recei
Prison, where situa	ted.	Number of Prisoners the Prison is capable of containing in separate cells.	Prisoners the Prison is capable of containing where more than one Prisoner sleeps	1	otors.	For	Trial.	In Tr	ansitu.
			in one cell.	м.	F.	м.	F.	м.	F.,
					Ì				Ì
								-	
- :		4	7	·····		ı		4	2
	••• ,••• •	4	20		•••••	3	···········	6	
	••• ···	12	36	2		22	1	3	
	··· ···	12	36	••••		4	•••••	. 9	2
•		8 .	20	••••		12	ī	2	
		5	21 .	••••		13		10	_ I
Cooma		. 5	15.	3		. 17		14	2
•		5	20	•••••		. 6			
		5	20			10	•	ı	
Dubbo	•••	8	35	•••••		61	7	43	2
_		4	12			10	ı	. 16	. 5
Glen Innes	···	4	20	******		12	2	16	5
Grenfell	••	4	12	•••••		3	1	5	2
Gundagai	·	6	20			12	ı	8	
Gunnedah	,	4	16	I		11		6	
Inverell		7	21	·		9		6	ı
Murrurundi	`	4	. 4	•••••	   •••••	10		11	2
Muswellbrook	., '	4	10					14	2
Narrabri		6	36	ı		39	3	12	ı
Orange	. <u>.</u>	5	18			62	5	27	8
Port Macquarie		10	60			3		ı	
Queanbeyan		6	. 24	. I		24	ı	5	ı
Singleton	••	4	20			12	1	•••	
Tenterfield		4	r8	••••		- 38	ı	3	
Walgett	· ·	2	10			. 26	4	11	ı
Warialda	/	4 .	20	•••••		3	·	3	,
777-17:		5	20	•••••		21		8	
Wantananth		12	42			. 9	*****	7	
Wilcomia		5	21	•••••		. 37	4	34	2
Windsor		12	36	*****		5			
Wollongong		12	36	I	••••	6		4	
1			· ·			-			
TOTALS OF POLIC	e Gaols	192	706	9	•••••	501	33	289	39
TOTALS OF GAOLS			2,033	'18	1	1,627	293	296	55
						ļ			
GENERAL TOTAL .		1,032	2,739	27	1	2,128	326	585	94
			,	•			J	} 5-5	34
			: !		!		,		]

 ${\bf PRISONERS}-continued.$ 

PRISONERS received therein during the Year 1883; also the Education of same.

M.         F.           7            3            41         6           42            19            25         4           1            31         1           9            11            9         3           18         2           1            11         1           16         3           26         2           10            21         1           16            26         1           3            17         1	6	Impriso M.	2 2 17 4 9		itary nement.	м.	Number.	M.	any time.	who ca	mber in read write.	who	mber can read nly.	Num who c res M.	nber annot ad.
7 3 41 6 42 19 19 6 110 19 11 31 1 9 11 9 3 18 2 1 11 1 16 3 26 2 10 21 1 16 26 1 3 17 1	 6   4	15 44 125 25 208 18	2 2 17 4			27		м.	F.	M.	<b>F.</b>	м.	F.	М.	] ,
7 3 41 6 42 19 19 25 4 1 6 110 19 11 9 3 18 2 1 11 1 16 3 26 2 10 21 1 16 26 1 3 17 1	6 4	44 125 25 208 18	2 17 4 9						1			1	1	<u> </u>	1 -
7 3 41 6 42 19 25 4 1 6 110 19 11 31 1 9 11 9 3 18 2 1 11 1 16 3 26 2 10 21 1 16 26 1 3 17 1	6 4	44 125 25 208 18	2 17 4 9												
41 6 42	6	125 25 208 18	17 4 9				4	2		23	3			4	
42  19  19  25 4  1  6  110 19  11  9  11  9  11  11 1  16  26  21 1  16  26  21 1  16  26  17 1	4	25 208 18	4 9			56	2	2	1 -	44	ı	9		3	
	4	208	9			193	24	5	2	155	Į įį	7	7.	31	
19  25 4  1  6  110 19  11  31 1  9  11  9 3  18 2  1   11 1  16 3  26 2  10  21 1  16  26 1  3  17 1	4	18		•••		80	6	15		70	6	7		3	ŀ
25	4					222	10	ı	1	196	9	6		20	1
1          6          110       19         11          31       1         9          11          9       .3         18       2         1          11       1         16          26       2         10          21       1         16          26          17       1		23	I			60	2	7		48	1	4	ı	8.	
1          6          110       19         11          31       1         9          11          9       .3         18       2         1          11       1         16          26       2         10          21       1         16          26          3          17       1		1	ı			82	7	3	I	58	2	6	ı	18	
110 19 11 31 1 9 11 9 3 18 2 1 11 1 16 3 26 2 10 21 1 16 26 1 3 17 1		32	3			39	3	7	I	24	•••	10	ı z	5	
11	19	75	4			92	4	3	ı	83	4			- 9	
11   31    1  9     11     9    3  18    2  1     11    1  16    3  26    2  10     21    1  16     26    1  3     17    1	1	51	2			265	30	7		216	21	5	5	44	
31		66	6			103	12	2	2	78	6	2	1	23	
9  11  9 3  18 2  1  11 1  16 3  26 2  10  21 1  16  26 1  3  17 1	1	42	3			101	11.	3	ı	89	10	2		10	
11		17	I			34	4		<b></b>	30	3			4	
18 2 1 11 1 16 3 26 2 10 21 1 16 26 1 3 17 1		57	4		<i>i</i>	88	5	1	r	85	5	3			
18 2 1 11 1 16 3 26 2 10 21 1 16 26 1 3 17 1	3	19	7			46	10	2		31	7	4 -		11	
11 1 1 1 1 1 1 1 1 1 1 1 1 1 1 1 1 1 1		22	ı			55	4	5	1	49	2	I		5	
11		. 10		<b></b>		32	2	2	2	22	ı	9		1	
11		9	3	Ì		23	5	ı	ı	. 18	r	2	ı	3	١.
26 2 10 21 1 16 26 1 3 17 1	1	175	6			238	11	6	1	191	8	13	ı	.34	
10 21 I 16 26 I 3 17 I	3	20	3			125	19	6	1	105	8	5	2	15	
21 I 16 26 I 3 17 I	2	4		<b></b>		34	2	3	<u> </u>	28			1	6	-
16 26 . I 3 17 I		11	3	~****		51	5	7	4	37	3	2	r	12	
26 r r r r r r r r r r r r r r r r r r r	1	5	2			38	4	2		29	3	ı		8	
3 17 1		24	ı			81	2	6		49	ı	21	İ	11	
17 1	r	36	2			99	8	4	·	81	2	<b></b>		18	
17 1		30				39		8	·.;	29	•••	ı		. 9	
8	1	.22	2	٠		68	3	3		58	2			io	
9   1	1	18	ı			42	2	2		33	2	4	·	5	
24 5	5	53	14	• •••	.:.	148	25	8.		115	17	6	3	27	
50 3.	3.	110	10			165	13	14	2	139	6			26	ļ.
26 11	1	66	5			103	16	10	. 12	79	12	8	r	. 16	3
598 64	54	1,432	119			2,829	255	147	35	2,292	157	138	27	399	7
,560 763		6,715	3,150	4		11,220	4,262	214	56	9,861	3,743	278	i47	1,081	37
,158 827	1	8,147	3,269	4	•	14,049	4,517	361	91	12,153	3,900	416	174	1,480	<u>-</u>

GAOLS AND

No. 33.—RETURN showing the BIRTH-PLACES and RELIGIONS of all Prisoners

_								,			Birt	h-plac	es.											
GAOLS.}		ıstrali olonie		l	nglar and Vales		I	reland	1.	Sc	otlar	d.	E	Othe Britis sessi	h	c	hina	a.	Els	ewhe	ere.		Total.	
	М.	F.	Total.	М.	F.	Total.	М.	F.	Total.	М.	F.	Total.	M.	F.	Total.	М.	F.	Total.	М.	F.	Total.	М.	<b>F</b> .	Total.
GAOLS.	9 491	1 410	9 099	1 005	200	0.518	1 100	1 000	0.050	-0-	***	200												
arramatta	260	1,412		1			1,528	i		505	194	699	178					24	Į	24		6,985	3,609	
errima	82	1	83		11 1	· 273	163 8	26	1 <b>8</b> 9	48	1	49	7		8			4	. 59	••	59	803	53	
athurst	188	44	232			127	106	34	140	15 20	 7	15 27	5 11		14		• •	19	8		8	172	2	
Iaitland	205	60	265	į.	21	241	143	67	210	60	3	63	24	3	· 14	i	•	13	111		l	459	108	
oulburn	159	12	171	115	7	122	98	26	124	16	1	17	6		6	8	• •	6	103 19	4		761	155	
rafton	70	2	72	55	3	58	51	20	53	19		19	7		7	3	•	٥		••	19	416	46	
lbury'	46	13	59	}	4	46	19	.4	23	9	••	9	1		. 1	2		2	19 17	•••	19 18	221	7	2
Iudgee	38	9		22	5	27	28	7	35	7		7	1	٠	<u>'</u>	3		3	10	1	10	136	22	]
amworth	55	13	68	1	6	56	37	6	43	16	;	16			•••			2	7	٠.,	1	108	21	]
Vagga Wagga	50	14	64			67	37	. 26	63	23		26	2	••	2	2 6		6	23		8 23	167 201	26 50	1
lay	75		86		4	95	31	15	46	18	4	` 22	6		6		1	5	7		7	233	34	
rmidale	,66	9	75		12	43	. 69	17	86	1	1	2	3		3			11	7		7	188	39	2
ass	69	20	89		2	. 34	41	11	52	13	1	14	8		8					!		163	34	1
eniliquin	20	7	27	17	4	21	17	7	24	13		13	2	; ;	2		•	2		••		76	13	,
oung	35	13	48	33	6	39	37	17	54	12	1	13	5	1	6			4	5		5	131	. 33	,
TOTAL, GAOLS	3,839	1,654	5,493	3,079	742	3,821	2,413	1,590	4,003	795		1,011	265	27	292		-	85		33	777	11,220		
POLICE GAOLS.									-					_					_			<u> </u>		
ega	14	1	15	5		5	5	3	8	l								]	3		3	27	4	
ingera	22		22	19	1	20	9	1	10	2		2	3		3				1		1	56	2	
ourke	46	5	51	61	9	70	52	S	60	13	2	15	. 0		в	4		4	11	۸.	11	193	24	2
raidwood	42		42	16	1	17	13	4	17	3	[	3	1		1	4		4	2		2	81	5	
ampbelltown	71	1	72	52	2	. 54	64	5	69	20	2	22							15		15	222	10	2
asino	15	• • •	15	20	1	21	15	1	16	4		4	1		1				5		. 5	60	2	
ooma	46	. 2	48	22		22	9	5	14	3		3				1		1	1		1	82	7	
oonabarabran	10	3	13	10		10	8		8	7		7	1		1				3		3	39	3	
oonamble	25	••	25	23		23	38	4	42	4		4	1		1				1		1	92	4	
ubbo	97	12	109	65	3	68	59	12	71	21	2	23	2		2	5		5	16	1	17	265	30	2
orbes	39	8	47	29		29	22	3	25	7	1	8				1		1	5		5	103	12	-1
len Innes	31	6	37	22	- 2	24	30		30	4	2	6				7		7	7	1	8	101	11	1
renfell	13	4	17	11		11	5		5	3		3	2		2				]			34	4	
undagai	37		37	19	2	21	18	2	20	8	1	9	2		2	3		3	1		1	88	5	
unnedah	22	3	25	6	1	7	16	6	22	1		1		٠.					1		1	46	10	
verell	18	. 2	20	9		9	19	2	21	2		2				5		5	2		2	55	4	
urrurundi	21	2	23	5	]	5	5	;.	. 5				1		1				}			32	2	
uswellbrook	10	2	12	6		6	. 7	3	10												٠. ا	23	5	
arrabri	91	5	96	62	3	65	44	2	46	15		15	2	1	3	5		5	19	·	19	238	11	2
range	49	13	62	38	3	41	25	3	28	5		5				1		1	7		7	125	19	1
ort Macquarie	16		16	8		8	7	2	9	1		1							2	}	2	34	. 2	
ueanbeyan	22	3	25	11	••	11	10	2	12	2		2	2		2	1		1	3	]	3	51	5	
ngleton	17	2	19	5	1	6	9	1	10	4		4				3	34	3				38	4	
enterfield	20	1	21	16	1	17	28		28	• • •		1	·· [			10		10	7	}	7	81	2	
algett	34	5	39	15		15	32	. 3	35	8		8	1		1	5		5	4		4	99	8	1
arialda	19	•••	19	7		7	6		G	5		5							2		,2	39		
ellington	22	2	24	19		19	19	1	20	3		3	1		1	. 1		1	3		3	68	. 3	
entworth	13	1	14	15	1	16	2		2	3		3	1	• •	1				8		8	42	2	
filcannia	34	12	46		6	59	33	6	39	14		14	2		2	1		1	11	1		148	25	1
indsor	73	g Q	82	ļ		43	35	4	39	4		4							10		10	165	13	1
follongong	39	11	50	22		22	22	4	26	6	·1	7	2		2				12		12	103	16	1
TOTAL, POLICE GAOLS	1,028	115	1,143	714	37	751	666	87	753	172	11	183	31	1	32	57		57	162	3	165	2,830	254	3,0
` [.				3,793			3,079					].			. 1	1	. 1					,		٠,٠

PRISONERS—continued.

received into the several Gaols and Police Gaols during the Year 1883.

,													-:				I	Relig	gions.		,. <del></del>															
	Ch E	urch nglan	of d.	Pres	byter	rians.	We	eleya	ns.	Ind	lepe: ents.	n-	Baj	ptis	tė.	Pre	ther otes nts.			tholic		Je	w8.	F	Pagai	ns.	Otl Pe suas	r-		Re- ion.	1	igio in- owi	- 1	•	Total.	
	М.	F.	Total.	М.	F.	Total.	м.	F.	Total.	м.	F.	Total.	M.	F.	Total.	М.	F.	Total.	м.	F.	Total.	MH	Total	V	4. F.	Total.	M F	Total.	м	Total.	M	F.	Total.	М.	F.	Total.
	2,969 378 89 198 315 194 98 60 40 79 95 130 64 64 30 42	1,383 14  40 44 19 4 7 5 20 14 5 7	4,352 392 89 238 359 213 102 67 54 99 109 135 71 69 32	517 67 11 33 69 24 27 9 12 9 19 27 7 6 15	241 2  11 7   3 7 1 5	758 69 11 44 76 24 27 9 12 9 22 84 8 11 15	145 29 2 13 36 10 3 2 2 4 6 1 7	81 1 5 2 1 3 	176 80 2 18 38 10 4 2 2 7 6 1 7 1	7 4 1 2 14		12 4 119	9 2  5  1 1  2	1	9 2 1 5 2 2	65 1  53 5 5 9  3 1	1	67 1  53 6 5 10  3 1		1,934 35 2 49 102 26 .2 11 16 6 29 21 31 24 16 20 2,524	5,129 354 69 247 369 206 76 61 57 76 99 82 130 110 44 83	37 5 1 1 1 1 1 1 1 1 1 1 1 1 1 1 1 1 1 1	4 4	1 6 1 1	21 1 2	222 2 111 7 2 2 3 2 3 6 7	2	28 7 5 4	4. 1. 9. 3. 2 2 5	4	2		2 1	6,985 803 172 459 761 416 221 136 108 167 201 233 188 163 76	3,609 53 2 108 165 46 7 22 21 26 50 34 39 34 18	10,594 856 174 567 916 462 223 158 129 193 251 267 227 197 94
	12 30 76 44 91 28 35 22 20 14 16 10 97 71 14 30 17 27 34 14 14 15 15 15 16 16 17 17 17 18 19 19 19 19 19 19 19 19 19 19	2 4 4 111 2 1 1 1 2 1 1 7 7 7 85	31 82 44 92 29 122 57 38 13 34 22 101 82 14 32 18 35 14 33 26 80 101	3 18 6 4 6 31 100 5 8 111 1 1 2 2 3 4 4 1 1 15 4 7 7 206	2	3 20 6 6 6 4 6 35 12 1 1 2 1 166 6 2 3 3 4 4 9 6 6 4 4 1 15 4 8	8 3 5 1 1 8 1 1 1 7 1 1 2 1 1 2 2 2					11 11 11 11 11 11 11 11 11 11 11 11 11	1 1 1 1 1 1 1 1 1 1 1 1 1 1 1 1 1 1 1 1		1 1 1 1 3 32	6	4		63 40 1,144	2 3 3 1 7  1 18 6 8	166 377 288 366 15 166 103 51 166 200 139 40 50 133 69 48 111 63 69 48	1 1 1 1 1 1 1 1 1 1 1 1 1 1 1 1 1 1 1 1		. 1 1 1 1 1 1 1 1 1 1 1 1 1 1 1 1 1 1 1	7	3  5   10 7  1  6	2	3 1 3 1 1 1 1 1	2	2 6	1		-	27 56 193 81 222 60 82 30 92 265 103 101 34 88 46 55 32 23 238 125 34 51 39 68 42 148 165 103 104 105 105 105 105 105 105 105 105		31 58 217 56 232 02 80 42 90 295 115 112 38 93 56 59 34 28 249 144 36 56 42 83 107 39 71 44 173 178 119 3,084 18,566

GAOLS AND

No. 34.—RETURN of the several GAOL, and the Number of

ľ	<del></del>			1	TA.	ი. ა	4.—	RE.	LUK	JN 01	the	seve	eral	Gao	L , 8	and t	he I	Vuml	er o
	Prison	, where situated.	Respective			Co	mmit	ted be	fore.		•		;	Emple	oyed d	uring 1	the Y	ear.	
			Ages of Prisoners.	0	nce.	Tv	vice.	or	hree more mes.	T	otal.	ir	bour the ison.	out	abour t of the	e Em	ther ploy- ents.	To	otal.
				M.	F.	M.	F.	м.	F.	м.	F.	М.	F.	M.	F.	М.	F.	M.	F.
			10 to 20 years	53	21	23	13	9	14	85	48	110	47			401	1 12	3 511	180
1			20 to 30 "	. 180	46	82	48	79	57		151		154	1				1	817
	Gaol, D	arlinghurst, in	30 to 40 ,,	139	43	52	35	74	75			1				1264	1	1 1508	
	the Ci	arlinghurst, in ty of Sydney	40 to 50 ,,	103	22	33	32	46	İ		131	ſ	147			891		9 1048	
			50 years and upwards	81	34	40	11	53	56	l	101		71		<b> </b>	772	Ì	3 903	1
-			Unknown																
			Total	556	166	230	1:39	261	279	1047	584	1030	584	-				ļ	3393
	•		to to so wears																-
			10 to 20 years 20 to 30 ,,			5		8		17		42				4	•••	46	
		Parramatta		-0	1	9		II		33	I	120				18		138	
			4 - 4 - 4 -		2	7	I	8	3	33	6	115				12		127	
	٠,		40 to 50 ,, 50 years and upwards	}		27	6	21	7	71	8	76	•••			3		79	
-					I	15	"	79	9	109	16	134		***		10		144	
			Total	73	4	63	8	127	19	263	31	487				47		534	
			10 to 20 years			ı		ı	ļ	2		7	l					7	
			20 to 30 ,,	12		7		15		34		119		ı.		10		130	
		Berrima {	30 to 40 "	. 9		r		20		30		42	ı	.2		7		51	ı
	•		40 to 50 ,,	1	l	6		5		12		28	I	ı		5	•••	34	1
		. (	50 years and upwards	I		2		4		7		19		ı		3		23	
		,						-							<u> </u>				
ľ	Gaol		Total	23	•••	17	•••	45	•••	85		215	2	5		25	•••	245	2
			Under 10 years					í— Í	,						_				
	'		10 to 20 ,,	3				•••						•••	,,,,	•••	•••		
			20 to 30 ,,	7	4	3	···		2	3	2	3	2				•••	.3	2
	i	Bathurst {	30 to 40 ,,	13	I	2	1	7		22	7 1	21	7	2			•••	11	7
	•	r	40 to 50 ,,	9	3	ı	•••	. ' 17	15	27	18	20	18	1			•••	22	1
			50 years and upwards	1				•••	5		5			7	•••	•••		27	18
		,	_							-	ာ 		. 5	···					5
			Total	32	9.	6	ı	25	23	.63	33	53	33	10				63	33′
	;			_		<b></b>										$\dashv$			
			10 to 20 years	4	2	2		ı		7	2	16	5	2		11	3	29	8
		Maitland	20 to 30 "	13	. 2	8	2	6	4	27	8	104	17	43		72	12	1	29
ĺ	,		30 to 40 ,,	11	2	6	3	13	8	30	1.3	52	11	32		35	-	119	25
١.			40 to 50 ,,	10	3	6	2	12	11	28	16	38	11	19	· }	48	1	105	26
		Ų	50 years and upwards	9	I	8	2	17	9	34	12	28	5	, 5		38	7	71	12
			Total	47	10	30	9	49	32	126	51	238	49		j		51		:00
_						l			[	{	- 1	- 1	J				1	1	

PRISONERS—continued.

Prisoners in Confinement on 31st December, 1883, &c., &c.

Gao	l Pur	nishme	ents	s duri												Num	<u> </u>		onfi	nemer	nt o	n 31 D	ece	mber,	188	33.			•••				
	1	the Ye	ar.			ring th	Year.			Felor	ns.				Pet	ty La	rcen	ıy.	•			Assau	 lts.				O	ther O	ffen	ces.			
Solit Confi mer	ine-	Oth Puni men	sh-	Tot	al.	Deaths du	Yea	Trie	d.	Untri	ed.	Tota	J. [	Trie	d.	Untri	ed.	Tot	al.	Trie	d.	Untri	ed.	Tota	1.	Tri	ed.	Untri	ed.	Tota	al.	Gene	
м.	F.	M.	F.	м.	F.	м.	F.	м.	F.	м.	F.	м.	F.	М.	F.	м.	F.	м.	F.	м.	F.	м.	F.	м.	F.	м.	F.	м.	F.	M.	F.	м.	· F.
132	15	22	7	154	22			10	4	5	I	15	5	12	3	I		13	3	11	3	I		12	3	23	9			23	9	63	20
205	39	33	5	238	. 44	5		49	11	. 9		58		21				21			١٦	}		33	4				1	79			
- 95	22	16	3	111	25		2	29	6	2	1	31	7	14	2			14	2	15	I	2	1	17	2	73	37	2		75	37	137	48
30	13	7	2	37	15	. I	3	15	3	. 2		17	3	7	3			7	3	10	1			10	1	34	53	1		35	53	69	60
24	5	9	2	33	7			17	6	•••		17	6	4	I		ļ	4	Ι	2	1		ļ	2	I	33	31	I	Ì;	34	31	57	39
					•••			2		•••		2		•••		•••														•••		2	
486	94	87	19	573	 i13	6	 5	122	<u> </u>	18	3	140	 33	58	12	1		59	12	69	10	5	1	74	11	241	179	5	r	246	180	519	236
2		•		2			_	2			_				-		_		-		-		-						-				
36		2		38				3 78				<sub>7</sub> 8	   					2				•••		'''   ''	•••		•••		'''		•••	88 88	
23	ļ	ı		24				<b>5</b> 9				59		3				3		4				1		3		I		3 4		65	١ . ا
11			ļ	11		ı		36				36		4			. <b>.</b> .	4	ĺ					·		7				7		47	
12		1		13		I		43		1		44		1				1		2				2		9				9	•	56	
8,4		4		88		2		219				220		9		2	 	11		7	 		<u>•</u> 	7	<u></u>	21		2		23	<u></u> -	261	
			_			_							-		_		_	 	-		-		-			_							
21				21				41		•••	•••	47		***		•••		•••	. ; .					-···	•••		•••			•••	•••	2	
24		5		29				38	 			41 38								1	•••		•••		•••						•••	42 38	1
4			ļ	4				13		•••		13		••••					٠	1				. 1						•••		14	
								8				8			ļ	·	 		ļ			·   •••										8	
49	-	5		54				102	-		-	102	_		 		<u> </u> -			2	 		_ 		 				-			104	
-						_	-						_		_		_		_		_		_	-					_		<u>.                                    </u>		
12	3	2	2	14														Δ													т	13	1
42			2	87														1		1													
4	2	16	2	20	4	2		10			ļ	10		!	l		1					 			ļ	18	6			18	6		
6	I	4	ļ	10	I			5				5		2	.2			2	2	4	<b></b>			4	ļ	9	5		ļ	9	5	20	7
								5		•••		5		8	ļ			8					:			11	1		ļ	11	I	24	1
64	9	67	6	131	15	2		36		2		38		41	5			41	5	8	 		 	8		50	15	I	-	51	15	138	20
		-				_									-		_		-											-			
20		İ	l					3								 		Ì				•••					ĺ				2	١	
53	ĺ :						li	<sup>2</sup> 5	· [	1	1	. [															1					١ ,	
11	[											- 1	1		.		l			1					1								
ı	].			1 1	-	Ì	i I					11							1	. т				j .							. 3	_	
102			_	-		_ I		74	4		2	79	6	12	_		_	13	<u> </u> _		_		_			 19		ļ	I		14		] 
																													.				

GAOLS AND

No. 34 (continued).—RETURN of GAOLS and PRISONERS in

Prison	, where situated.	Respective				Coi	mmitt	ed bef	ore.				1	Employ	yed du	ring t	he Ye	or.	
	,	Ages of Prisoners.		One	ce.	Tw	ice.	or 1	ree nore nes.	To	tal.	in	our the son.	Lat out e Pri	our of the	Em	her ploy- ints.	To	otal.
	,			м.	F.	М.	F.	м.	F.	м.	F.	м.	F.	M.	F.	м.	F	м.	F.
•																			
		Under 10 years	••		•••						•••		•••	•••				•••	
		,	•••	7	•••	2				9		31	I	1	····			32	I
	Goulburn {	20 to 30 ,,	•••	31		17	I	23	4	71	5	134	3	3	•••		٠	1·37	3
		30 to 40 ,,	•••	19	I	8	5	14	7	41	13	76	13	2	,	•••		78	13
	.	40 to 50 ,,	ا.ئ	6	2	3	4	11	4	20	10	62	5	2				64	5
•		50 years and upware	ds_	4	•••	2	2	_ 5	2	11	4	69	4	1				70	4
•		Total .		67	3	32	12	53	17	152	32	372	26	9				381	26
														<u> </u>				:	
,	] . [	ļ.	•	•••		•••	•••	•••	•••			2			•••			2	•••
	i	20 to 30 ,,	•••	8	•••			3	•••	11	•••	15		3	•••	3		21	
	Grafton	30 to 40 ,, .	•••	6	•••			•••	•••	6		10		7	•••	5		22	
		40 to 50 ,,	۸.	3	•••			I		4	•••	7	•••	2				9	
	· (	50 years and upware	ds	7				2		9		2				I		3	
		Total .	2	24				6	•••	30	•••	. 36		12		9	٠,٠	57	
•	•							,				_							
	ſ	Under 10 years .	.				.,.	•••				•••							
•		10 to 20 ,,				•••						2		•••		9	I	11	ı
Faol		20 to 30 ,, .		4						4		. 9		2		11	5	22	5
Juoz !!!	Albury			3		1		2		6		7	I	2		5	2	14	3
	.	10 10 70		4				3		7		4	2	2		6	3	12	5
		50 years and upware	Ι,	3	2			5		8	2	4	I	1		2	ı	7	2
			[-	14		 I		10		25		26	4	7		33.	12	66	16
		20.001	-			_				-3	_								
		Under 10 years .																	
	.	-			***		•••		•••		•••		•••	•••	•••		•••	 8	•••
		• "				2	{	2		4		8	•••	•••		•••	•••		
	Mudgee	-				3		2	. 7	5	7	18	13	4		•••	•••	22	13
			···  ·	•••		5	I	4	I	9	2	17	. 3	2		•••	•••	19	3
	•					3	•••	I	4	4	4	12	5	3			•••	15	5
÷		50 years and upward	ds .							13	1	16		•••				16	
		Total .	··· -			15		20	13	35	14	71	21	<u>9</u>	•••			8o 	21
		T 1																	
٠.		-	•••			•••			•••			•••	•••	•••	***	•••	•••	•••	
	_	•	••	•••	•••				•••		•••	3	•••	2		•••	•••	5	
•	Tamworth	,		2					I	2	I	. 4	•••	7	•	7	•••	18	
			••	3			I	3	2	6	3	4	•••	4		6	3	14	3
				8		1	3	. 3	I	12	4	6		2		5	I	13	ı
	L	50 years and upward	ds	4		1		2	_ I	7	1	2		3		1	•••	6	<u> </u>
		Total .		17		. 2	4	8	5	27	9	19		18		19	4	56	4

 ${\tt PRISONERS--} continued.$ 

Confinement on 31st December; &c.—continued.

	G	aol Pı				ing	the										Numb	er i	n Con	fine	me	nt c	on 31 ]	Dec	emb	er,	1883.							
			the Y	ear	:		ring tl	ri.			Felor	ıs.	_			p	etty L	arc	eny.				Assau	ilts.				Ot	her O	ffen	ces.			
	Soli Con me	fine-	Oth Puni men	sh-	To	otal.	Deaths du	Year.	Trie	ed.	Untri	ed.	Tot	al.	Trie	ed.	Untr	ied.	Tota	ıl,	Tri	ied.	Untr	ied.	То	tal.	Trie	d.	Untı	ied.	To	tal.	Gen To	eral tal.
	M.	F.	М.	F.	м.	P.	м.	F.	м.	F.	м.	F.	м.	F.	м.	F	м.	.F.	м.	F.	м.	F.	м.	F.	М.	F.	м.	F.	м.	F.	м.	F.	м.	F.
																					-					_	-	_	-			-		
,	•				! 														•••	ļ				ļ		ļ <sub>.</sub>		: <b>.</b> .	•••					
	6	·	ı	ļ	7			ļ	I		:		I		. 4	ļ			4	ļ	1			ļ	1	ļ. <b>.</b> .	•••	ļ <sub>i</sub>		ļ.ì.			6	
	65			···	65		I		35		r		36		26		···		20		6			 	6	•••	7			ļ	7		69	
	9	7		ļ	9	7	1	¦	6				6		9				9		1	1	···.	ļ,	1	1	2	1			2	1	18	2
	3	•••			3		I		9				9.		I				. 1		2			ļ	2				•	ļ		ļ	12	
	6				6 	<u></u>	1		2				2				<u> </u>		. 1			: 1	···				3	I	•••	<u> </u>	3	1	6	1
	89	7	I	  -	90	7	4		53				54		35	 			35		10			<u> </u>	10	1	12	2	•••	<u> </u>	12	2	111	3
																					·													
	Ι.			٠,٠	I	•••	·	¦···	. 2				2		•••		•••		•••					·	···		•••.		•••		•••		2	
	II.	•••	,		11		I	···	7			•••	7		2		•••		2		2	•••	•••	 	2		•••		•••				11	
	8		•••		8	***			I		I		2		I	ļ	•••		1		2	••••	•••	' İ	2	• • •	•••		•••		•••		5	
,			•••	''	•••	•••			I		•••		I		•••		•••		•••		•••	•••	`			•••	•••	•••	•••		•••		. I	
							···						4							 —		···		' —					•••		•••	 	4	
	20			-	20		I		14	-	2	···	16 ——	-	3		···		3		4				4				•••		•••		23	
	. :									•																								
	•••	*27	2		2				•••		•••		•••					•••	•••				•••	 		•••		•••	•••	[]	•••		•••	
	٠	•••			10										I		•••	•••	·I		•••	•••			•••	•••	•••	•••	:••		•••		I	
	5		5		2		, I		2				2		. 9		•••		9			•••	<b></b> 	 		• • •	·I		•••		I		12	
			4		4				•						2	•••	 I	••••	1	-	I				I			I	•••	•••		I	3	I
	•••		2		2								2		3		1		. 3				•••				2	2	•••		I 	2	4 8	2
	6		14	- 	20			_	 5	 		_			16	-	1		17	-		-		-	I	-	4	3		-		_		_
			<u> </u>				-	-		-		-				_	<del></del>			-		-		-	4	-		_				-	28	3
	·																																,	
	4				4		1 1	İ		1 1		- 1			1			-	- 1		1				1	1	1			1			 6	ŀ
	12	3			12	3 -					r.	-						- 1			i	ı	1		- 1	1				1 1			10	
	· 6	I			6							ı		1				- 1			- 1		- 1	. 1		- 1	- 1						12	
	2				2				I	ı							• • •				1	1				]	ľ	ı					ī	1
į			• • • •		···		ı		4				4		I			¦	1								Ì						8	1
	24	4			24	4	1		20	I	I	-	21	Ι	3				3	-		-	·		3		10	I						2
}																		-								-6		7				 		
	•																		,		.1.	Ì							· ,				٠	
			•••			•••									ı	٠			ı							ا.:.					,		1	
	5				5	•••			14	1	1		15	1										,			2	1			2	ı	17	2
	3				3	•••			5	2	2		7	2	•••												4 .				4		11	2
			•••					[			1		I		1				I			•••					3		•••		3		5	
	I		···		1			- -			I	—¦-			2				2								1	1			1	1	9	1
	9	;			9	•••			22	3	7		29	3	4 -				4	٠٠٠.							10	2			10	2	43	. 5
<u> </u>	· · · ·				- A		<del>- </del>	-				<u> </u>		<u> </u>		_						_						_		1	·	_	<u>`</u>	

GAOLS AND

No. 34 (continued).—RETURN of GAOLS and PRISONERS in

		Respective			Cor	nmitte	ed befo	ore.	-		,	E	mploy	ed dw	ring th	ne Yea	r. ,	
Prise	on, where situated.	Ages of Prisoners.	On	ee.	Tw	ice.		ree nore nes	То	tal.	Lab in Pri	our the	Lab out o Pris	f the	Otl Emp mer	her oloy- ots.	Tot	tal.
		`	M.	F.	м.	F.	м	F.	м.	F.	м.	F.	M.	F.	м.	F.	м.	F.
		10 to 20 years	1						ı									
		20 to 30 "	3				r		4		2		2		-2		6	
	Wagga Wagga	30 to 40 "	ı	I				1	1	2	2	2	2	·	2		6	2
		40 to 50 ,,	. 4					2	4	2		•••						
,	L	50 years and upwards	4		I	2			. 5	2	1			•••			ı	
		Total	13	1	I	2	I	3	15	6	5	2	4		.4		13	2
		10 to 20 years				•••					2	2			I	•••	3	2
		20 to 30 ,,	5		I		4	I	10	1	63	8	24		6		93	8
	Hay	30 to 40 "	4	1			. 2	Ì	6	2	31	7	11		3		45	7
		40 to 50 ,,	5	I			1		6	I	23	4	8		5		36	4
	. (	50 years and upwards	. 4	1			I	•••	5	ı	24	2	3		5		32	2
		Total	18	3			8	2	27	5	143	23	46		20		209	23
	. (	Under 10 years	·		····			`										
:		10 to 20 ,,		-			١								1		1	
:	•	20 to 30 ,,	I		1				2		11	I	8		3		22	1
	Armidale	30 to 40 ,,	2					3	2	3	7	4	1		ı		9	4
		40 to 50 ,,	. 2		2		3		7		5	ı	. 2		2		9	1
		50 years and upwards	2		2		1	2	5	2	1	2			i	<sup>·</sup>	1	2
Gaol <		Total	 7		 5		4	5	16	5	24	8	11		7		42	8
	(	Under 10 years					- <u>·</u> -				· · · ·		<u> </u>				<u> </u>	
		10 to 20 ,,	1	2	<b></b> .	. 1		l	ı	3	2		l				2	
_	·	on to an	5	I	ī				- 6	ı	2				6		8	
	Yass	30 to 40 ,,	7		ı				8						7	•	7	
	-	40 to 50 ,,	5						5		ı				2		3	
		50 years and upwards	l						•						4	•	4	
		Total		3	2		r		23	4	5		<u> </u>	 	19		24	
	(	10 to 20 years			<del> </del>		<u> </u>	<u> </u>			I						2	
	, j	20 to 30 ,,			•••						4		ı		r		6	
	Deniliquin {				•••	•••				т	4		1		-		5	
	· ·	30 to 40 ,,	ı		•••				1	r	3	•••	ī		п п	2	5	2
		50 years and upwards		1	•••					ı	4	•••	2				6	
·		Total	2	2				i		3	16		6		2	3	24	3
	٠. ر				 			<u> </u>			10				<u> </u>		24 I	
			3		2					1	26	2		•••			27	2
	Young		-			•••			5	5	20	I	ı		•••	ĺ	27	1
		4-4	3	2			2	5	3	6	11			•••	•••	•••	11	
		50 years and upwards	ì	2				3	17	Ι,					•••	•••		
		Total	ļ		3 5		7		29	13	61	3		•••			63	3
	TOTAL OF GA	,	<u> </u>	3			<b> </b> -	408		<del></del> -	2801					—		3634
	TOTAL OF GA	OLS	920	200	410	1/0	027	400	1905	/92	2001	/55	<sup>240</sup>		5203	2079	304	3034

PRISONERS—continued.

Confinement on 31st December, &c.—continued.

Ga	ol Pu	s duri:	ne	စ္					-				N	umb	er in	Confir	ıem	ent	on	31	Decen	nbei	, 1	883.									
		he Ye				ring the	ان			Fel	ons.		]		Pe	tty :	Larcer	ıy.				Ass	aults.				Otl	ner Of	fenc	es.			
Solit Cont me:	ine-	Othe Puni ment	sh-	Tot	tal.	Deaths during	x ea	Trie	d.	Unta	ried.	Tota	1.	Tried	1.	Un	tried.	Tota	ıl.	Tri	ed.	Un	tried.	Tot	al.	Tri	ed.	Untr	ied.	Tot	tal.	Gene Tot	
м.	F.	м.	F.	м.	F.	м	F.	м.	F.	м.	F.	М.	F.	M.	F.	м	F.	м.	F.	м	F.	М	F.	м	F.	М.	F.	м.	F.	м.	F.	м.	F.
		•••																								1	1			1	1	ı	I
2		•••		2				3				3														4		•••		4		7	•••
	•••	•••		•••						•••	• • •	•••			•••		•••	•••					•••			4	1	I		5	1	5	I
	•••			•••	•••	I	•••	•••		•••	• • • •	•••		•••			•••	•••					•••		•••	1	i	•••		I	••••	I	
				• •														<del></del>						-		5		, a		6		6	- <u>-</u>
2	<del></del>		-	2							-		···	<u> </u>				<del></del>					<del></del>	-	-	15	_		-	-17	_4	20	4
2	··· ,	•••				1		11		•••		11			•••		•••	 1		•••	•••		•••		•••			···			• • • •	13	
6	,,,	•••		6				6				6														ı				1		7	
. I				I				. 2			· · · · ·	2														1				1		3	
				•••			•••	9		•••		9						•••									1				I	9	ı
 9				9		_ 1	-	29				29									<u> </u>	-		-		2	I	I	-	3	1	33	I
							-								<del>-</del>																		
٠		2		2						•••								•••															
	1	5	1	5	2	ı		4				4		4				4		1				I		3	1	1		4	1	13	1
	I	I		r	1			1				1		1				1										•••			•••	2	
I	2	3		4	2			4		2		6			1			•••	1							• • • • • • • • • • • • • • • • • • • •					•••	6	1
		I	1		2	-	 	•••												2	···		 	2		1	3			I	3	4	3
<u> </u>	5	12	2	13	7	1		9					 —	6				6	I —	3				3	 	4	4	1	-	5	_ <del>-</del>	25 	5
•••	•••					!					•••	•••						••••													•••		
•••		•••		٠	ļ			1	1	•••		1	I					•••					•••	1					,			8	I
1	ľ	,		1				T.				4						•••					•••			Ĭ	l				2		
2								į l										•••								···	1						
	· · · ·							r								1		2												'		3	
—- 4	3		 	4	<u> </u>	-		11	_ I			11	1	ļ		-	`		-	 I		- 		   	 	7	2	1		8	2		3
				1		-			1				r		- 				-			·		- 	-		···						ı
2	1			2	1			3				, 3			ļ									ļ		2			:	2		. 5	
1		,		2				3	ļ	2		5		1	ļ					<b></b>						1	, 1			1	1	6	I
•••										1		1	ļ	I			*	1								r				1		3	
2				2		ļ			ļ			2	<u></u>	I		<u></u>		1				ļ				2			ļ	2		5	
6	I	1		7	<u>'</u>	ı		8	1	3	<u> </u>		1	2				. 2					<u></u>		 	6	j 1			6		19	2
•••					İ	1	1	1							ļ																		
5	l	Ì		1	1	ı		İ	Į.	1		]	4			١,																	
	;																				1												
				l						•••			I	1 .		Ι,					1									١.		ļ '	
15			-	15	·	I I			6	ļ			1 -		-					╢	-			2	2		-	3	-	3	-	<del> </del>	
	157		1-	1161	<b> </b>	-	·		-		·			195	-	- -	<del></del>	200	-	-	-	-1	·	- -	-	-	1236	-l	-	-		1549	
 210	-3/	-9-	- /		-0'	1	ا	, 39	7	13	1 3	1.	17			1	1	`	<u> </u>		-3	13	Ί			"	123	<u> </u>	7	15-3	"	1 379	ľ

GAOLS AND No. 35.—RETURN of Police Gaols, and the Number of

					ed bef				<u></u>			•	ring tl		umo	1
					ou beli	J16.	]			r.	шрюу	eu au	ing ti	ie rea		
Prison, where situated.	·On	ce.	Tw	ice.	orn	ree nore nes.	Tot	al.	in	our the son.	Lab ou Pris	our t of son.	Emp	her bloy- nts.	То	tal.
	м.	F.	м.	F.	м.	F.	м.	F.	М.	F.	м.	F.	м.	F.	м.	F.
Веда	2		•••				2		9		.,,				9	
Bingera	2		I				3		4						4	
Bourke	21	2	2	I	2	2	25	5	30	2					32	2
Braidwood	8	ī	4		. 9		21	I	22	2	18		9		49	2
Campbelltown	10	2	4	•••	4	ī	18	3	•••							
Casino			I	• • • •	2		3									
Cooma	2		9	2	15	2	26	4	17	.4	2				19	4
Coonabarabran			•••	•••	•••			•••	. 30	3					30	3
Coonamble			5		8	1	13	1								
Dubbo	18	I	6	1	18	9	42	11	49	2	2				51	. 2
Forbes								•••	5					••••	5	
Glen Innes	٠		•••										•••			
Grenfell	4	1	2			ļ ,	6	1	٠ ا							
Gundagai	·		2		•••		2		14						14	
Gunnedah	2		I				3		8	3	3				11	3
Inverell	4	1					4	I	19	3	1		19	1	39	4
Murrurundi	11		•••	. <b></b>			. 11		2		.:.		9		11	.:.
Muswellbrook	ı		. I		1	5	3	5				l I				···
Narrabri	11	2	•••	•••	4	^	15	:			11	•••			24	
Orange	9	1	Ŭ		6	Ì				,	5				19	2 .
Queenhaven	3		3		2		8		19		5		I		25	2
Singleton	2				2		4		10						10	
Tenterfield	2		I	•••	4		7	. I				•••		•••		
Walgett	12	2					2 16		17 26	- -			•••	•••	20	I
Warialda			3	i	1		4							•••	33	
Wellington	7		1		3		11		19						33	
Wentworth	2						2	•••			2		2		33	
Wilcannia	18	I	8	4	6	3	32	8					77			19
Windsor	5		4	2	6		15	2	55	3					55	.3
Wollongong	2	•••	5		7	8	14	8			٠					
Totals of Police Gaols	160	14	69	10	101	 38	330	62	382	28		· ·				
Totals of Gaols	928	206	410				1965						150 5263		8304	48 3634
General Total	1088	220	479	188	728	— 446	2295	<sup>854</sup>	3183						8906	
										J	-					-

PRISONERS—continued.

PRISONERS in Confinement on 31st December, 1883, &c., &c.

-	~						je Pe										Num	ber	in C	onfi	inemer	nt or	n 31 I	ece	mber,	188	32.			******				
	Gao	ı Pui t	he Y	men Zear	ts dur	ing	ring th	Year.			Felo	ns.				Pe	tty La	ırce	ny.				Assa	ults				0	ther O	ffen	ices.			
	Solit Conf mer	ině-	Pur	her nish- nts.	Tot	al.	Deaths du	Ye	Trie	đ.	Untri	ed.	Tota	ıl.	Trie	d.	Untr	ied.	Tot	tal.	Trie	ed.	Untr	ied.	Tot	al:	Tr	ied.	Untr	ied.	Tot	al.	Gene Tota	
	м.	F.	м.	F.	м.	F.	м.	F.	м.	F.	м.	F.	м.	F.	M.	F.	м.	F	м.	F	м.	F.	м.	F.	м.	F.	M.	F.	M.	F.	м.	F.	м.	r.
		•••	. 2		2	ļ 			2		.,,	ļ 	2	ļ 	ı				]								 	] <sup>2</sup>					3	
					•••	<b> </b>	1		ı		I	ļ	2			ļ,								ļ			2				.2		4	
	3		16	j	19		1	!	•••		3		3		6	ļ			. 6	ş				ļ			12	·	2		14		23	
	35				35		1		11	1			11	r	7	ļ			7	, 	. 2				2		2			ļ	2		22	I
ļ									•••					ļ		1		ļ	,	. 1			1		ı	}	٠		2		2		3	1
	2				2							ļ					2	ļ	2	ļ			I		1	ļ	4		2		6		9	
	2		•••		2		.,		I		ı		2	ļ	3				3	ļ		.,.		ļ	I	ļ	1				ı		7	
									2		ı		3								. 1				ī		3				3		7	
							·				I		I	ļ	·			ļ			2				2				2		ż		5	
	12				12																												i	
		•••	•••			•••			. 4		10		14		2				2				•••		.:.		9	1	•••		9	I		
	1				I	•••			1		1		. 2										•••		•••		•••	r	•••			1	2	I
,					•••						•••		•••		5		I	ļ	6				1		1		4		•••		4		11	`
				ļ	•••	•••														ļ							1	• • •	•••		I		I	
•	ī	,	•••	ļ	I				•••						4		3		7	ļ					·						•••		7	
	I			 	I				•••		1		1		2		· 1		3	ļ.,					•••	}	1		I		2		6	
		•	3	2	3	2			•••		3		3		. <b>I</b>		•••		1		2				2		2	•••			2		8	
	•••	•••							•••	٠		•••			I	•••	•••	I	I	1			•••	•••	•••	•••	••••	•••			•••		r	I
	23		٠		32						7				6	т.							•••		•••	•••					٠		2.1	
	2				2		1		7				7		2				2		ı				1		2	1			3	1	13	ī
	2		3	 	5	•••			5				5		2				2		4		I		5		3				3		15	
				ļ		• • • • • • • • • • • • • • • • • • • •			•••					·	3				3									ı	ī		1	1	4	1
		•••		ļ					•••						•••		•••										2			1	2	ı	2	1
			•								5		5		···		•••			ļ								• • • • •	2		2		7	
				 	•••	<b>.</b>			•••								2		2					<u> </u>	•••		7			 	7		9	
			-			•••			•••	…				,···			•••						•••		•••			• • • •						
	7				22	1,41	•••		3	[	2	•••	5		3	····	•••		3	_	•••				•••		3	. •••	•••		3	• • • •	11	
	18				18	Ι			3		1		3						3						т			2		1	 6		4	3
	7				7						I		1		15	I			15				1		2		6				6		24	1
•	3				3				r				I	: <b>.</b>	2	r			2								.7				7		10	1
			 	-			-	-				-		-		-		_	<u> </u>	-	 	<b>-</b> -		-										
	121			1	169		4		43	1 1	39	I				Ĭ					15		. 5	 	20		77	1	18	2		• {		- 1
	970	<sup>1</sup> 57	191	27	1161	184	26	5	759	46	43	5	802	51	195	21	5		200	21	123	15	5	I 	128	16	404	236	15	2	419	238	1549	326
	1091	158	239	29	1330	187	30	5	802	47	82	6	884	5.3	263	26	17	1	280	27	138	15	10	1	148	16	481	2   2	33	4	514	246	1826	342
•													•				·			Ċ	·												.	

No. 36.—RETURN showing the Number of Distinct Persons received into the several Gaols and Police Gaols

		Tota	1 ການ	nber				Edi	ucati	on.								-		Λ	ges	š. ´	-	,				
Gaols.	Offences.	of P P rec	Disti erson eiver	nct ns d in	Ca Rea and Wri	ad d	Ca Res	ad	Canr Rea			Total	l.	Un 10 y	der ears.			20 to yea:		30 to year		40 to f	v a	0 yea nd u ward	ıp-	Т	otal.	
		М.	F.	Total.	M.	F.	M.	F.	M.	F.	М.	F.	Total.	M.	F.	M.	F.	М.	F.	м.	<b>F</b> .	M.   F	:	м.	F.	м.	F.	Total.
GAOLS. Darlinghurst	Drunkenness and vagrancy Other offences	856		1048	782	178		3	68	11	3284 856 696		4149 1048 826			339 103 94	29	1014 361 252	56	191	50	107	37	488 1 94 72	20	- 1	192	1048
- Parramatta	Total  Drunkenness and vagrancy Other offences For trial  Total	192 32	30	412 193 35	333 168 30	13 1 3	10 1	_	39 23 2	 14 	382 192 32 606	30 1 3	6023 412 193 35 640			536 6 13 6	1 2	75 68 9	4	113 55 7	8	32 7	6	96 24 3	11	382 192 32 606	30 1 3 34	193 35
Berrima	Drunkenness and vagrancy Other offences For trial Total	161	. 1	162 3	138 2 143		 5 1		18	:	3 161 3 167	. 1	162 3 169			5		2 69 1 72		54  54		19	1	1 14 1 16		3 161 3 167	1 2	4 162 3 169
Bathurst	Drunkenness and vagrancy Other offences For trial Total	257	35 8	292 73	207 47	27 3	13 5		37 13	4 4	257 65	35 8	292 73			3 24 4 31	2 4	12 77 18	8 2 —	69 10	6 10	45 1 10	-	28 42 23 93	2	74 257 65 396	32 35 8 75	106 292 73 471
Maitland	Drunkenness and vagrancy Other offences For trial Total	341		373 98	256 65	22 9	13 5	 5 	72 16	5 3	<b>341</b> 86	32	268 373 98 739			16 32 12 60	2	63 162 34 259	9 5	78 16	2	38 14	8	41 31 10	3	211 341 86 638	57 32 12	268 373 98 739
Goulburn	Drunkenness and vagrancy Other offences For trial Total	273	19	292 32	237 29	16	6		30			19	32			2		13 158 15 15		39 6	6	28 6	6 5 1	23 15 2 40	3 1	79 273 31 383	17 19 1	96 292 32 420
Grafton	Drunkenness and vagrancy Other offences	94 21	3	97 23	72 15	3	1	 1	<u> </u>		31 94 21 146	2	97 23			1 14		13 34 .9	1 1 	18 5			1 1 2	6 15 _ 6	1	31 94 21 146	1 3 2	32 97 23 ———————————————————————————————————
Albury	Drunkenness and vagrancy Other offences For trial Total	36 34	5	39 39	31 28	3	3		3	2		5	. 39 39	2	2		2			· 8	.:	6	2	11 6 11	2	34 36 34	9 3 5	43 39 39 ———————————————————————————————
Mudgee	Drunkenness and vagrancy Other offences For trial Total	29 49 22	12 4	41 53 25	14 36 17	6 2	2 5	2 1	13 8	4 1 2	29 49 22	12 4 3	41 53 25			7	1	4 11 5 —20	6 1	3 14 6	1 1	4 8 5	4 2 1 . 7	18 9 5	1	29 49 22	12 4 3	41 53 25
Tamworth	Drunkenness and vagrancy Other offences For trial	28 60 29	4 5 3	32 65 32	15 51 24	1 4 2	5	2 1	8 3	1	28 60 29	4 5	32 65 32		<u> </u>	1			1 2 1	6 9 3	1 2 2	8 15 9	1	10 12 10	1	28 60 29	4 5 3	32 65 32
	10001	111	12	129	90		15	4	1.2	1	111/	12	1.2)	]		2		32	4	18	5	32	2	32	1	117	12	129

 ${\tt PRISONERS--} continued.$ 

during the Year 1883, together with the Degree of Instruction, Ages, Birth-Places, and Religious Persuasions.

			-		-			3irt		_	•							EE (													eligio									-				
Aus lia Colo	an		Eng lan an Wal	d d	Irela	nd.	Scalar	ot- nd.	Bri Pos	her itisi sses	h	hin	a.   (	Othe Cour tries	1-	т	otal.	,	Chu of En	g-	Pres teria:		We:		In pe	nd-	Bapt	ists.	Oti P: testa	ro	Ror Cath	nan olics	Jew	vs ga	Pa- ns.	Other	Fersuasions	No Reli gion	i-	Religion	прикломи.	7	<b>Fotal</b>	; I.
М.	F	7.	М.,	F.	M.	F.	м	F.	М.	F	. М	I. E	. 1	M.	7.	М. (	F.	Total.	м.	F.	М.	F.	м.	F.	M.	F.	M.	F.	М.	F.	М.	F.	м	F. M.	F.	м.		M. ]	F.	м.	F.	M.	F.	Total.
1068 263 268 1599	1	71	867 301 170	26 17	131 113	46 31	50 41	12	26	6 7	3	5 6		80 81	4	3284 856 696 4836	130	4149 1048 826 6023	423 293	86 56	57 40	9	47 36 26 109	5	1 		5		40 8 14		1566 309 302 2177	513 89 59 661	2 10	1	6 1 7 4 7 1	8 7							192 130	4149 1048 826 6023
99 97 13		6 3	134 50 8		25 6		1			6 . 2 .		1 1	: -	22 11 4	1	382 192 32 606	30	193	91 17	1	11 2		3 2	1				•			155 84 11 250	19 1 1 21	3	.	1			2		···		382 192 32 606	3	193 35
78		1	2 47 2	1	8		16	-		5 .						3 161 3	1		2 87		11										1 58 2	1										3 161 3	1 1	4
23 124 10	3	1 13 14 5	51 13 60 27	4	45	18	12	-	2 :	5 .		3 6 4		8 3 5	3	74 257 65	32 35 8	292	110	11	19	3		 1 1	l			1			42 116 17	17 17 4			3	2 2 2 1	2					74 257 65	32 35 36 8	106
168 56 88	3	32 26 15 4	100 64 102 30	5	50 37	28	16	3 .	2 10	5 .		3		11 15 73	3 1 1	396 211 341 86	75 57 32 12	471 268 373 98	83 136	17 10	19 27		4 20	1	-		4	' '	51		91 98 24	38 36 19	  1		1 4 3	5	2	2 1				396 211 341 86	-	268 373
178 21 114	3	45 3 2		17	94	34	3 7	- 7		- 1 .	1	6		99	2		101	739	264	34	54	8	29	_	-				57		213	53	-		7	1		4	;;			638 79 273	101	739
158		5 -	111		85	16	3 19		2	5	1	2		8		31	37	420	15	12	22		9	 					2		175	•••		_	2			1			_	383	37	420
50		2	33	1 2	34	. 2	12 12	2 .	-	2	-	· ·   -   -		15		21 146	6	23 ————————————————————————————————————	54	3	27		-	 1			_		6		44	 2				3		9		 		146	6	97 23 152
15	3	4 1 4 9	. 9	1	a		2	2 .		1 .		2		2 7	1	34 36 34 104	3 5	39 39	18 12	2			_					.:		1	15 12 13 -40	2		-	2			1	: .			36	3 5	39 39 121
7 22 7	2	6 1 2	10	1	ŀ	1	2 3	2 .						3		49	4	53 25	24 10	1	3		1 1								10 21 8	3										49 22	4 3	41 53 25
25	5	2 2 2	10 17	2	7	2	2 1	1 . 3 .		- -		2	-	2		28 60	 4 5	32 65	14 28	3	1 5		-	_ <b>-</b> -							13 23 9	3			2			2		••		28 60	5	65
46			36	3	20	2	2 8					2		4	1	117	12	129	59	8	7		2								45	4			2			2	••			117	12	129

No. 36 (continued).—RETURN showing the Number of Distinct Persons received

<u> </u>		110.		(00	1		~ <i>y</i> .	<del>-,</del>										01 01		)ISTI		_	13101				· vou
			ıl nu Disti	mber nct			1	Ec	lucati	ion.		· 				ı			<u>1</u>	Age	s. 1						
Gaols.	Offencer.	rec	erso eive e ye	ns 1 in	Ca Re an Wri	ad id	Ca Re onl	ad	Canr. Read			Total			der ears.		20 rs.	20 to 2 years	30 3	0 to 40 years.	40 to yea		50 ye and war	up-	7	Cotal.	
		М.	F.	Total.	м.	F.	М.	F.	м.	F.	М.	F.	Totàl.	М.	F.	М.	F.	м. [ F	7.	м.   F.	M.	F.	М.	F.	M,	F.	Total.
	Drunkenness and vagrancy	73	27	100	60	19	1	5	12	3	73	27	100			1	1	13	3	14 3	13	7	32	13	73	27	100
Wagga Wagga	Other offences	43	9	52	35	8	3		5	1	43	9	52			5	3	10	1	5 2	12	3	11		43	9	52
	For trial	57	6	63	50	4	1		6	2	57	/ 6 <sup> </sup>	63			5	1	26	3	6 1	7	1	13		57	6	63
	Total	173	42	215	145	31	5	—. 5	23	6	173	42	215			11	 5	49	7	25 6	32	11	56	13	173	42	215
]	Drunkenness and vagrancy	49	18	67	38	10	3		- 8	4	49	18	67	3	1		_	12	2	8 2	10		14	. 8	49	18	67
Hay	Other offences	109	5	114	91	4	11	1	7		109	5	114			5	1	43	1	25 3	15	٠	21		109	5	114
1	For trial	. 33	5	38	25	8	• • •	1	8	1	33	5	38			. 3	• •	17	2	9 3			4	••	33	5	38
	Total	191	28	219	154	17	14	6	23	—- 5	191	28	219	- 8	1	10	1	72	5	42 8	25	5	39	8	191	28	219
	Drunkenness and vagrancy	29	- 8	37	22		2	2	5	1	29	8	37	<u> </u>		1		5 .	-	1 5	11	<u>                                     </u>	11	<u>3</u>	29	8	37
Armidale	Other offences	41	. 7	48	31		4	1	в		41	7	48		'	1	2	16	2	11 1	4	1	9	1	41	7:	
	For trial	43	3	46	29	2	4	1	10		43	3	46			1	1	17		10 1	8	٠.	7	1	43	3	46
	Total	113	18	131	82	13	10	 4	21	1	113	18	131			3	3	38	2	22 7	23	1	27	5	113	18	131
,	Drunkenness and vagrancy	48	14	62	40	8	-	 1	 8	4	48	14	62			1		4	3	10 5	12		21	4	48	14	62
Yass	Other offences	71	14	85	59	δ	5	2	7	3	71	14	85			5	3	31	5	18 3	7	1	10	2	71	14	85
	For trial	17	2	19	15	1			2	1	17	2	19			2		7	2	6	1	••	1		17	2	19
·	Total	136	30	166	114	19	 5	3	17		136	30	166			-8	3	42 1	10	34 8	20	3	32	6	136	30	166
] ,	Drunkenness and vagrancy	39	<del></del> 7	46	34	- 5		 1	5	1	39	7	46				_	. 6 .	-	8 3	11	3	13	1	39	7	46
Deniliquin	Other offences	20		20	16				4		20		20			1		6 .		4	3		6		20		20
. (	For trial	10	4	14	10	2			•-	2	10	4	14				1	3	2	3 1	2	٠.	2		10	4	14
	Total	69	11	80	60	7		• 1	9	3	69	11	80			2	1	15	2	15 4	16	- <u>-</u> 3	21	1	69	11	80
,	Drunkenness and vagrancy	40	15	 55	28	9	 3	 4		2	40	15	55		· •			8	2		10	 6			40	15	55
Young	Other offences	53	12	65	42	8	2	1	9	3	53	12	65	1		1		15	8	16 1	9	3	11		53	12	<b>6</b> 5
. (	For trial	11	1	12	5	1			6		11	1	12			1		5 .	•	1	3		2		11	1	12
	Total	104	28	132	75	18	 5	5	24	5	104	28	132	;		2		28 1	10	24 7	22	—-! 9;	27	 2	104	23	132
		!	!						-	ᆉ	-	-			_	-	¦	{-				_		-			
	Totals of Gaols	8279	647	9926	7106	1303	200	106	973 2	38 8	279	1647	9926	9	4	7.57	156 5	2781 43	36 19	997 431	1406	378' 	1329	242	8279	1647	9926
					Ì			.																			
Police Cacls.											İ																
	Drunkenness and vagrancy	6	1	7	4	1			2		6	1	7			1		1 .		1	2	1	1		6	1	7
Bega	Other offences	20	3	23	18	2		•-	- 1	1	20	3				7	1		1	4	3	l		•	20	3	23
. (		_ _		1	1						_ .							1 .							1		1
	Total	27	4	31	23	3	••	•	4	1	27	4	31	••		8	1	8	1	5	5	2	1		27	4	31
	Drunkenness and vagrancy	18	2	20	13	1	3	•	2	1	18	2					-	2 .		3	2		11	2	18	2	20
Bingora	Other offences			31	30		1				31					2		10 .		6	9		4				31
	  -	_	··	!	_			_:	_ _	_ _	3	_				_  _	- -	1 .	- -		1			_			
	Total	52	2	54	45	1	4	••	3	1	52	2	54			3		13 .		9	12	••	15	2	52	2	51
Do who	Drunkenness and vagrancy	59	8	67	49	4	3	3		1	59	8	- 1		••	- 1		8 .	-	16 2	11	••	24	6	59	8	67
Bourke	Other offences	80 22	3	83 23	65 13	2	2	1	13	1	80 22	. 1	- 1	••		. 1	1	24 .	1	17 2	20		18		80	3	83
		_	_!_		!_		_	_	_		_ _	1	-	!	···	_	-	7	_ _	7 1	2		5		22	1	23
	Total	161	12	173	127	6	7	4	27	2 ]	161	12	173			2	1	39	·	40 5	33	••	47	6	161	12	173
		14	2	16	13	ľ			1		14	2	16		••	- 1		3	-	3	4	1	4	1	14	2	16
Braidwood	Other offences  For trial	42	1	43	37	1	4		1	••	42	1				2		11		8	8	1	13		42	1	43
	<u>_</u>	_ _	_ _	_	[_	_ _	_ _	<u>.</u>	_	_ _	4		_			2		1	_ _	1					_		4
	Total	60	3	63	54	3	4	$\cdot \mid$	2		60	3	63	••		4		15	1	12	12	2	17	1	60	3	63
						·		١		Ľ	·	·	Į,	1			_ \				!		(			<u>         l                           </u>	

PRISONERS—continued.

into the several Gaols and Police Gaols, and other particulars—continued.

							Birt	h-pl	lace	s.					,						·							R	eligio	ns.	-		,				·					
Aus lia Color	n	En lar ar Wa	ng- nd nd les.	Irel	and		ot- nd.	Bri	her itish sses ons.	1 CIL	ina	. Co	her un- ies.		Total		Chu o En lan	f g-	Pre teri	sby- ans.	W	es- ins.		de- nd- its.	Bapi	ists.	Otl Pr testa	0-	Roi Cath	nan iolics	Je		Pa- gans.	Other	ersuasions	No Rel gio	li-	Religion	unknown.		Total	l.
М.	F.	М.	F.	M.	F.	M.	F.	М.	F.	М.	F.	М.	F.	м.	F.	Total.	М.	F.	м.	F.	М.	F.	м.	F.	M.	F.	М.	F.	М.	F.	M	F. 1	м. F	1 1		м.	F.	м.	_	М.	F.	Total.
11 12 24	6 4 4		1	4	3		1			3	1	12 6		73 43 57	27 9 6	İ	35 23 26	3	3	1 2 1	1 2	1 1					3 1 1		25 11 21	4			1			1 2		1		73 43 57		100 52
47	14	52	8	33	18	15	2	2		4		20		173	42	215	84	12	15	4	4	2		••	1		5		57	23	1	-	2			3	1	1	-	173	42	215
8 32 19	2 4 2		2	7 20 4	1	.8	1	1 2 2		2 2		6		49 109 33	18 5 5	114	29 54 17	2	9	4	1 3						 1		9 41 10	3			3			1			••	49 109 33	18 5 5	114
59	8			31		<u> </u>	4			4		7 		191	28		100	_		4	5			••			1		60				5			1		••	•	191	28	219
16 17	2 5 1	10 8 6		10 13 11	1		1	1		3		1 1 2		29 41 43	8 7 3	37 48 46	12 17 14	3		1	1		 1	 			: :	·: ::	15 18 21			1	3			1				29 41 43	8 7 3	37 48 46
39	8	24	L	34	L					9		4		113	18 ——	131	43			1 	1		1		1				54	12	1		7			1		•••	••	113	18	131
39 9	7 8 2	15 11 4	1	14 17 4			ļ	3						48 71 17	14 14 2	62 85 19	22 32 5	4	1 4 	1  2	2 		•••		: :	:			25 ·33 12	12 10 	11	· .   . · .   .					•••			48 71 17	14 14 2	62 85 19
63	17	30	2	35	10	2	1	5				1		136	30	166	59	5	5	3	2							•••	70	22						•		-	-	136	30	166
7 10 2	4	6 4		15  1		7 1 1		1		2		3  2		39 20 10	 4	46 20 14	14 10	• •	6 3 2		1				·· ·· ··				18 5 `2	6  3			1 1							39 20 10	 4	46 20 14
19	5	16		16		_				2		5 	··  	69	11	80	30	2	11		1								25	9			2	•						69	11	80
20 6	5 1	16		13 10 2	5	2		. 1		2		3		40 53 11	15 12 1	55 65 12	17 21 2	2	6 3 	1 2 	 2 1						 1		16 21 7	8	1		2	1		1	İ			40 53 11	15 12 1	55 65 12
30	10	30	4	<b>2</b> 5	12	7	1		1	3	 	5		104	28	132	40 	9		3 	3						1	:	44	16	1	••	3	1	_ - _ -	2		••	[	104	28	132
2799	709	2331	273	1609	561	595	74	200	10	71	3	674	17	3279	1647	9926	3582	580	643	100	196	22	8		. 19	1	142	2	3529	,934	41	4 6	32 1	31	2	25	1	1		8279	1647	9926
2 12	- 1	3	٠.	4	2				٠.,			1		20	1	23	7	1			2								1 1	2	1 1	- 1	1	•••			- 1	- 1	- 1	00	1 3	7 23
14	1		 											[	4			!					L		••		$\dashv$			:			-						••			1
			1			L								18											·· 	_			13 						- -		-			27		
14	,	1										1		31 3		31 3	15 3		3	••	2		1						9	••								1		31 3		31 3
19			1 3	9 					'			3		52 59			26	_			2 	<u>.                                    </u>	1 		·· 			···	30			_ _			_ -	··  - -	-	_	_	52 59		54 
22 12	1	22 6		22 1				1		2		2		80 22	3	88 23	29 10	••	8		2	1	:.						38 5	2			5	1						80 22	3 1	83 23
45	2		3  1	40	_	11				<u>_</u>	 		-	161		173		3 	12  1	_	_								73 —		1	_ _	7	1	_ -	•-				161		173
17		9				2								42 4		43 4	20 4		1	:	1								18				1						••	42 4	1	43 4
24		16	1	12	. 2	3		1	-	2		2		60	3	63	30		2		1				1				23	3	1		2			•				60	3	63

No. 36 (continued).—RETURN showing the Number of DISTINCT PERSONS received

			0. 0	) 00		vicu	cuj		lucat			11 2	1011				ш.	-	-		ges	-					eiveo
			Disti	nct				1								<u> </u>			Т				- 1		ī	<del></del>	
Police Gaols.	Offences.	rec	ersor eived e yea	iin [	Ca Rea an Wri	ad id	Re onl	ad	Cani Rea		,	Fotal			der ears.	10 to yea		20 to year:	30 3 s.	0 to years	40 3.	10 to 50 years.	Jar.	year id uj ards	p-	Tot	al.
		м.	F.	Total.	М.	F.	м.	F.	М.	F.	М.	F.	Total.	М.	F.	м.	F.	м.	F.	м.	F.	M. F.	M	f. F	.   A	1. F	Total.
Police Gaols—contd. (	Drunkenness and vagrancy	117	4	121	100	4	5		12		117	4	121			5		38	1	27	2	29 .		18	1 1	117	4 121
Campbelltown	Other offences	60		60	55		1		4		60		60			6		26		.11		9 .	$\cdot$	8		60	. 60
· ·	For trial	12	1	13	12					1	12	1	13			1	•	5	1	4		1 .	$\cdot$	1		12	1 13
· -	Total	189	5	194	167	4	6	<u>.</u>	16	1	189	5	194			12	:	69	2	42	2	39	-	27	1	189	5 194
	Drunkenness and vagrancy	6		6	5		1				в		6							2		2 .		2		6 .	.   ε
Casino	Other offences	29	2	31	23	1	4		2	1	29	2	31			1		15		. 4	1	6.	·	3	1	29	2 31
	For trial	13	••	13	12			••	1		13		13			2		6		3	••	1	1	1		13	. 13
	Total	48		50	40	1	5	 	3	1	48	2	50			8		21		9	1	9 .		6	1	48	2 50
٠٠٠	Drunkenness and vagrancy	21	2	23	17		2	٠.	2	2	21	2	23					2		7	1	6.		6	1	21	2 23
Cooma	Other offences	29	4	33	20	2	4	1	5	1	29	4	33	1		8	2	2		8		3	2	6		29	4 33
	For trial	14	1	15	7		2	•••	5	1	14	i	15			3		5		4		2 .	-		1	14	1 15
,	Total	64	7	71	44	2	8	1	12	4	64	7	71			12	2	9		19	1	11	2	12	2	64	7 71
(	Drunkenness and vagrancy	25	8	28	11	1	10	٠.	4 4	2	25	3	28				١	2	••	3	2	8	1	12		25	3 29
Coonabarabran	Other offences	7		-7	4			••	3		7		7	1				3		1				3		7	. 7
(	For trial	7		7	6			••	1	••	7		7					2	••	2		1	+	2	•-	7	. 7
	Total	39	3	42	21	1	10	••	8	2	39	3	42					7		6	2	9	1	17	-	39	3 42
(	Drunkenness and vagrancy	71	1	72	62	]			9		71	1	72					8		11	1	19 .		33		71	1 72
Coonamble	Other offences				·			٠.				'										.			••		
,	For trial	10	٠.	10	10					٠٠	10		10			4		3				3 .	-			10 .	. 10
	Total	81	1	82	72	7			9		81	1	82			4		11		11	1	22 .		33		81	1 82
. (	Drunkenness and vagrancy	95	18	118	80	10	1	4	14	4	95	18	118	3			3	19	4	20	4	17	5	39	2	95	18 113
Dubbo	Other offences	1	7	113	87	؛ ا	.2	1	17	2	106	7	118	3 8	3	10	ļ	43	4	28		9	2	13	1	106	7 113
<b>.</b> .	For trial	39	3	42	33	1	• •	٠٠	6		39	3	42	2		4	٠.	2		8	••	19	2	6	1	39	3 42
	Totáls.:::::	240	28	268	200	17	3	E	37	e	240	28	268	3 - 2	3	14	3	64	8	56	4	45	9	58	4	240	28 268
	Drunkenness and vagrancy	46	G	52	31	,	١	1	15	1	46	6	52	2			ι	4	1	6	2	12	2	23	1	46	6 52
Forbes	Other offences	1	5	28	18	]	1		4	4	23	5	28	3	]	ւ  ։	3 2	6	1	6	1	4 .		4		23	5 28
	For trial	12	, 1	13	11	;	٠. ا	٠.	1		12	1	18	3		:	<u>ا</u>	1		5	1	3 .		2		12	1 18
	Total	81	12	99	60	-	1	1	20	5	81	12	98		1	1 -	5 2	11	2	17	4	19	2	29	1	81	12 98
		-	<u> </u>	<u> </u> -	<u> </u>	<u></u>			<u> </u>	ŀ	-			-		-						-	-		-		<u> </u>
<u> </u>	Drunkenness and vagrancy	ł	l	1	l	l	ì		2		-	1		1	··			3		4	2			4	1	22	3 25
Glen Innes::	Other offences	12	ŀ		i		2		1		58 12	1					3 2	20	İ		1		1	8	1	58	3 61 2 14
-, '	·					_	-			<u> </u>	<u> </u>	_			Ë	_	<u> </u>	5				<u> </u>		1	_ _	12	
	Total	92	8	100	85		2	 	5	1	92	8	100		··	10	) 	28	2	15	3 —-	26	1	13	2	92	8 100
ſ	Drunkenness and vagrancy	18	2	20	16	]	٠.		2	1	18	2	20					1	1	7	1	6		4		18	2 20
Grenfell	Other offences		ł	7		1	ļ				7		7			]	1	. 3		1		-		2	••	7 .	. 7
1	For trial	3	1	4	3	]					3	1	4			'	1		-:	2	• •			···		3	1 4
-	Total.:	28	3	31	28	, ,			2	1	28	3	81				2 1	4	1	10	1	6		6	-	28	3 31
(	Drunkenness and vagrancy	27	1	28	27	, ;	١	٠.		١.,	27	1	28	3				2	• •	10		io .		5	1	27	1 28
Gundagai	Other offences	1		1		l	8				45	l				1::	1	8	••	8	-	l i	2	- 1	1	45	3 48
]. · ·	For trial :	12	1	18	12	] 	٠٠.			••	12	1	18	3		-[ -	2	2	•	8	1	3		2	•	12	1 18
	Total:	84	5	89	81		8		··	•••	84	5	88		.:	1	2	7	•	21	1	21	2	33	2	84	5 88
The state of the s	magnetic Side (23) Section of the Section Sect	۱.,		pa		١.,	J		<u>۔ ۔ ۔ ۔ </u>	ļ	<u></u>	بعجوا	A		ļ						v	_  _	<u>. l</u>	ا.	- 1	ساند	. F . San 3

 ${\bf PRISONERS--} continued.$ 

ınto the several Gaols and Police Gaols, and other particulars—continued.

	• •				4.4			h-p		_	-,			-		her	<u>.</u>											J	Religi	ons.			tie-								
Aus lia Colo	n	En lai ar Wa	ıd	Irela	ınd.	Scla	ot- nd.	Bri Pos	her itish sses ns.	la.	ina.	Otl Co tri	un-		Tota	1.	Chu o En lan	f g-	Pres teri	by- ans	We leys	es-	Inc per en	ıd-	Bapt	ists.	Otl Pr test	her o- ints.	Ron Cath	nan olics	Jev	vs Pa	ı- ns.	Other Persuasions	R gi	To eli- on.	Religion	unknown.		Tota	1.
М.	F.	М.	F.	M.	F.	M.	F.	М.	F.	М.	F.	М.	F.	м.	F.	Total.	М.	F.	м.	F.	м.	F.	M.	F.	м.	F	М.	F.	м.	F.	м	F. M.		м. Е	1	F.	M.	F.	М.	F.	Total.
32 30 4	1	33 9 1	ļ	35 11 2	٠.	10 7 2	١.					3 3		117 60 12	1	60	24		10 5 2		3 2				 1		1 2 		52 25 4		1					5 			117 60 12	1	121 60
66	1	43	1	48	2	19	1					13	:	189	5	194	75		17	1	5		:		1		3		81	3	1				. 6	3			189	. 6	194
6 5 11	•••	2 11 3 16		2	l	į		1	L			2 1 5		6 29 13	 2  2	13	14	;· 1 	1 1 2 4		 1 						:	 	1 13 5 19	1				1.	. 1			  	6 29 13 48	  	6 31 13 50
5 19 . 8	 2	7 7 4		5 1 2	2 2							 1	.:	21 29 14	2 4 1	33 15	14 8	1 2				::							12 13 6	1 1 1		. 1		1.		 1		·· ··	21 29 14	2 4	23 33 15
32	2	18	-	8	5	4		··		1		1		64	7	71 ——-	29	3	2								·		31	3	- 	. 1	  -	1		1			64	7	71
3 4 4	 	9 1 				3 ·: 1		2				 2		25 7 7		28 7 7	12 4 4		4 2 1								•:		9 1 · 2	 									25 7 7	 	28 7 7
11	3	10	 	- 8 		4	 	2				4		39	3	42	20		 					··					12	3	·· ·		- -		· ·		·:  		39	3	42 
21  8 		23	  -	22	1   1			1	 		:-	:		71  10 81		72  10 82	29  3		5				•••						37  7	1  					::				71  10	1	72  10
22 50 17	8 3 2 	26 5		16 5	2	5 4		1			••			95 106 39	18 7 3	113 42	42 45 14 101	_	5	_	2						1 1	1	34 39 15	ł	1.	. 5 		2	3 1		1		95 106 39	3	113 113 42
13 15	2	16 4		10		 5 	1		_ <del>-</del> -		<u>-</u>	 2		46 23 12	6	52 28	22 12	1 3	5 2 2	1 1	1			•••				_	15 9	4	1	-	- -		2				46 23 12	6	
32	6	24	1	14	4	`5	1			1		5		81	12	93	41	 5	9	2	1	•		•				••	27	5	1				2				81	12	93
2 23 4	1	11	1	12		3	••			3		5	' ĺ	58	3 3 2	61	20		1 4 	2	1				1				12 26 4	- 1	1.	. 5		1	،، ا			••	22 58 12	3	25 61 14
29	5	20	2	25	 	4	1			7		7		92	8	100	_		5					:. 	1				42	3	1.	. 8		2 .	-		· · ·		92	. 8	100
5 4		1		.1			1					1		3		4	2		1 1				1				  		6 4 										18 7 3 	<sub>.</sub>	20 7 4 31
22	••	9	2	7 9		8	3	 l 2	2	. 2		1		45		48	19	1	1	1	4			l l					15 13 4			2							45	8	48
35		18	2	17	2	7		1 8			_			84	5	89	81	2	11	1	7				•••		••		32	2		8							84	б	89

GAOLS AND

No. 36 (continued).—RETURN showing the Number of Distinct Persons received

	_			<u> </u>	1				ducat				)	- 8		•				DIST Age						-	1
		of	Dist				<u> </u>	- 1		1							1		1		]	_		<del>-</del>			
Police Gaols.	Offences.	rec	Perso ceive ne ye	d in	Re Re ar Wr	ead 1d	Re on	ad	Canı Rea			Total	.	Un 10 y	der ears.	10 to yea		20 to 2 years		0 to 40 years.	40 to year	50 s.	50 yea and u ward	ıp-	7	<b>Fota</b> l	
		М.	F.	Total.	М.	F.	M.	F.	M.	F.	м.	F.	Total.	M.	F.	M.	F.	M. F	F. 1	м. ] F.	М.	F.	м.	F.	М.	F.	Total
POLICE GAOLS—contd.	Drunkenness and vagrancy	10	5	15	7		1		2	1	10	5	15					3	2	2 1	ا			2	10	5	15
Gunnedah	Other offences	20	1	Į	l	1			1		20	1	21	ł		1		7		7	4		1		20	1	21
į.	For trial	6		6	5		1				6		6				٠			1			5		6	.,	6
	Total	36	- 6	42	30	5	3		3	<u>-</u>	36	-6	42			1	_ <del>-</del>	10	2	10 1	8	1	7	2	36	6	42
	Drunkenness and vagrancy	21	3	24	17	3	1		3	_ <b></b>	21	3	24		 	1		1		6	4	2	9	1	21	3	24
Inverell	Other offences	21		21	15		1		5		21		. <b>21</b>			2		5		5	6	٠.	3		21	.:	21
V	For trial	9		9	. 8			•	1	••	8	••	9	•••		••	• •	5	• •	3		••	1		9		9
	Total	51	3	54	40	3	2		9	:	51	3	. 54			3		11	-	14	10	2	13	1	51	• 3	54
	Drunkenness and vagrancy	7		7	6		1				7		7					1		2	2		2		7		7
Murrurundi	Other offences	٠.	)	l		1	1		4	1	12		14		2	2		2		3	2	•••	1		12	2	14
	For trial	9		9	7			••	2		9		. 9			1		2		3	3	• •	<u> </u>		9		9
	Total	28	• 2	30	20	1	2	-:	6	1	28	2	30	2	2	3	 	5		8	7	·	3		28	2	30
·	Drunkenness and vagrancy	13	3	16	10	1	2		1	2	13	3	16			1		1		4 3	4		3		13	3	16
Muswellbrook	Other offences	8		8	7.		1			••	8		8			3		2			3	٠.			8		8
	For trial		••				<u> </u>			-			••	···					••			• •		••			 
	Total	21	3	24	17 	. 1	3		1	2	21	3	24					3		4 3	7		3		21	3	24
(	Drunkenness and vagrancy	75	2	77	59		3		13	2	75	2	77			. 1	1	15		17	12	1	30		75	2	77
Narrabri	Other offences	96				١.	4	• •	23	2	96		103			5	1 1	30	3	30 2	1 1	2			96	7	103
1	For trial	38	2	40	32	••			6	2	38	2	40			4		20		6 1	4	1	4	•	38	2	40
	Total	209	11	220	160	5	7		42	6	209	11	220		:	10	1	65	3	53 3	35	4	46		209	11	220
	Drunkenness and vagrancy	33	7	40	24	4	3		6	3	33	7	40	1	1	1	1		2	10 1	. 5	1	16	1	33	7	40
Orange	Other offences	39	4	43		4			4	• -	39	4	43		1	3	_		1	10 1	1 1		8		39	4	43
	For trial	33		37	28	1	1		4	2	33	4	37			3	1	12	••	6 1	6	1	6	1	33	4	37
·	Total	105	15	120	87	9	4	1	14	- 	105	15 —	120	1	2	7	3	22	3	26 3	19	2	30	2	105	15	120
	Drunkenness and vagrancy	3	1	4	3					1	3	1	4							. 2	1	1			3	1	4
Port Macquarie	Other offences	25				l		1	2		25	li	26	ĺ		7					4		5	1	25	1	26
	For trial	4	••	4	1				3				4	•••		1		2	••	1		•••			4		4
ļ	Total	32	2	34	27	٠.		1	5	1	32	2	34			8		11		3	5	1	5	1	32	2	34
	Drunkenness and vagrancy	8		8	6				2		8		8							1	3		4		8		—— 8
Queanbeyan	Other offences	15	ľ			i			1	1	15	l 1	18	į į		3			1	3 2	1 1		3	;.	15		18
4	For trial	18	1	` 19	13			٠٠.	5	1	18	1	19	••		4	1	3	$\cdot \cdot  $	5	3		3		18	1	19
	Total	41	4	45	32	2	1		8	2	41	4	45	٠.		7	1	. 7	1	9 2	8		10		41	4	45
	Drunkenness and vagrancy	11	3	14	7	2	1		3	1	11	3	14			2		1	1	2	3	1	3	1	11	3	14
Singleton	Other offences	9		9	7				2		9		9			3		. 3			1		2		9		9
1	For trial	10	••	10	8				2	••	10	;:-	10	••		1		9				••			10		10
	Total	30	3	33	22	2	1		7	1	30	3	33			6	:	13	1	2	4	1	5	1	30	3	33
	Drunkenness and vagrancy	17	1	18	10	1	5		2		17	1	18					6	[	3	4		4	1	17	1	18
Tenterfield	Other offences	20		20	16		3		1		20		20					7		9	3		1		20		20
,	For trial	19	1	20	15		1	1	3		19	1	20	<i>;</i> ··	1			12		4	1		2		19	1	20
	Total	56	2	58	41	1	9	1	6		56	2	58		1			25		16	8	-	7	1	56	2	58
		l	Į			(	l	ŀ		<u> </u>	.								l			_		-		-	

PRISONERS—continued.

into the several Gaols and Police Gaols, and other particulars-continued.

	-		Italiu Treland Scot- British China Coun   Moto												14. (	VIIIO	 	OT O	.cu.	ar		-00		iue		<del></del>	- 1/	F	teligions	S.								-	<del></del>			
Aus li Colo	an	ιl	Er lai an Wal	ıd	Irel	and	S	cot	B P	Oth riti	sb es	Chi	na.	Ot Co tri	un-		Tota		Chu O En lan	f	Pres teri	sby- ans.	We leya	es-	Ine per en	nd- [	Bapt	ists.	Oth Pr tests	ro-	Roman Catholic	Jew	's ga	a- ns.	Other Persuasions	N Re	eli-	Religion	nknown.		Tota	 ↓1.
М.	I	F.	M.	<u> </u>	М.	F.	_ M	. F	- -	1		м.	F.	М.	F.	м.	F.	Total.	M.	F.	м.	F.	м.	F.	м.	F.	м.	F.	м.	F.	<u>м.</u>   F.	 	г. <u>м</u> .	Τľ	M. F	,	F.	м.	-	м.	F.	Total.
13	1	1	2							<u>,</u>				1		10	5					!	1	١,								2				1		1		10		15
19		2	5			1 .	<u> </u>		- -							6	 6	6	2				1		·· 	·· ··		 			4	3								١,		6
2	-	1	6	-	10	-	-	1 .	-	-				2	 	21				_					 	·· —			· · 		-	2						-		21	-	-
E .	1					5 . 2 .	1	1 .	1			4		1	 	<b>21</b> 9		21 9	5			•:									12 5		4	1						21 9		21 9
15	5	1	8		1'	7 !	2	2 .	-	-		5	 	3		51	3	54	14	1	2	-: 	-		 	-: 					30	2	1	5				 	 	51	8	54
8	3	 2	3 1 1			1 . 3 . 1 .									 	7 12 9	 2	7 14 9		2	1			  							7									12	2	7 14 9
17	/	2	5		_	5 .	- -			1		 				28	2	30	13	2	1		 		-:						14							-	-	28	3 2	30
1 8	3		5		1	5 2 .	2 .			••				 		13 8	3	16 8	ľ	1						   •••					7 4	2					.  .				1	16 8
	3	1	···	3		7	2 .	- -	- -							21	3	24	10	1						·· ··					11	2						-		21		3 24
21	1	1	27 19		1 2	ì						  5		9	ļ	75 96	l .	77 103	1		5						1				30 38	2 4		5	1	10				1 00		7 103
86	_	5	.52	.		4 .	- -	- -	- -		1	 5		18		209		220		_	15		2		 						86	7		5	1	15	2	-	-		-	2 40
10	- 5 6	5				1	- 1	4			•••	1		2		33		40			1		1	1				::			8	3 2						1	1 1	0.0		7 40 4 43
3	-	10		_	3 2	_ _	- -	-	_ _	1		1		-			<u> </u>				-6			L		·· 				<u> </u>	34	7	 	_	1		_	_	<u> </u>	_	_	37
1:	1 3		1	1 .	1	1		- 1		- i			ĺ	1			1	ł	1	1	2	ĺ	. 1			ļ						1	-  .		2				1	_,	1	1 4
<u> </u>	2			1 .	- _	1 .	_ _						_	_	2				1 1	.	2				_				 		13	2	_ _	-	-	_ _			-	_	4 2	2 34
i	1 7	2		1 .	1	ь	-	Ų	- 1		- 		-		L .			1	3 1	2 .	1					1				 	6 .	·							1	i i	8	8 18
<u> </u>	9	3		4 .		_ _	_ _	_ _	_ _		_	]	ļ.	. :	ı .	18	-	19	1	ı :	1					··	-	ļ	··		-  -	2		-			_ _	-		_		1 19 4 45
1		1		1	1	3	1	2				2	2		-	1		1	1	1	1						1			]		3	1		-	-			1 .	. 1		3 14
1	.0			-	· -	_ _		<u>. </u>				<b>.</b>	ĺ		-  -	10		10	0	3 .		1		-			.,	.,	ļ		7 .			-		<u> </u>				. 1	_	10
-	-		-	5	-	9		-	- -			-	-  -	-		-	7		-			-		-	-		-		-			1	-			<b>'</b>    	- -		1	-	-	3 33
_	6			2 .	_	6 .	_					]			1 .	1		2	0	7 .	·   ·	1									8	1		8.	. 2		1 .			. 1	_ _	20
1	2	1	1:	2	1 2	20 .		[	•-		••			-	3 .	. 5	3 :	2 5	8 2	0 .											23	2	.	9 .	. 2		2 .	• -		5	56	2 58

No. 36 (continuea).—RETURN showing the Number of DISTINCT PERSONS received

								~		_																1115		ived
		of	Dist				1		duca l	HOT	i. T			-	·	1		1	<del></del> 1		Age	l s.		1		1		· 
Police Gaols,	Offences.	re	Perso ceive he ye	d in	Re	an ead nd rite.	Re	an ad ily.		not ad.		Tota	1.	U <sub>1</sub>	nder ears.	10 to yea	o 20 rs.	20 to yea	30 rs.	30 to yea	o 40 ars.	40 to yea	50 rs.		ears up- rds		Total	l <b>.</b>
,	·	M.	F.	Total.	M.	F.	M.	F.	-м.	F.	M.	F.	Total.	M.	F.	M.	F.	М.	F.	М.	F.	М.	F.	M.	F.	M.	F.	Total.
POLICE GAOLS—contd.						Ì				Ī		Ì			Ì			<u> </u>				]			Ì	T		
	Drunkenness and vagrancy	1		i	3 29				2	2 :	2 31	1 2	2 3	3				6		9		9	1	7	7 1	31	2	33
Walgett .,	Other offences		ĺ				니 …	1	9	1			1				1			. 7	İ				2	. 20	1	
	For that .v			29	9 22	<u></u>				5 2	2 27		2 2		<u> </u>	2	···	13	1	4	1	2	٠٠.	6	3	. 27	2	29
	Total	78	6	84	4 67	. :	ւ եւ		11	1	78	3 6	8	1 1		2	1	27	1	20	2	13	1	15	5 1	78	6	84
		-		ļ	<del>                                     </del>	-	╟	_		-	-	-		-				_			_		_		-	-		
(	Drunkenness and vagrancy	17		17	7 12		1		4	١	17	,	17	,				2		. 4		3		8	3	17		17
Warialda	Other offences	1		19	16			;	8	٠.	19		19	··-		1		9		. 3		3		3		19	••	19
	For trial	3		1	3 2			٠٠	1	٠.	3	3	8	₃	٠,		•••	3					••			3		3
	Total	39		38	30		1		8	3	39		39			1		14	_	7	-	6		11	-	39		39
		-	_		-	ļ	ļ <u>.</u>	Ļ.	_	ļ		<u>                                     </u>		<u>                                     </u>	<u> </u>					_	<u> </u>				<u> </u>			
	Drunkenness and vagrancy	15	1	16	13			١	2	1	15	1	16	3		1		2		1	1	4		7		15	1	16
Wellington	Other offences	27	2				1	1	3		07		l	1				9		8		2				O>7	1 (	1 1
(	For trial	15		15	12				3		15		15			1		8		4		1		ĵ		15	٠.	15
	Total	57	3					-	<u> </u>	-		_		-			-		-				_	_	-			
	10001			60	49	2		_	8	1	57	3	60	<u></u>	···	2		19		13	1	7	2	16		57	3	60
,	Drunkenness and vagrancy	12	1	18		١,				ľ	10		١.,													10		
Wentworth	Other offences	ì	1	1	i	i	ì	ì	2   3	ì	1	ì	ì	i .	·· 	l		2	1	3 6		3	i	4	1	10		13 19
	For trial	l l		٤		Į						l	1					6	- 1			1		2	·:		l i	9
		<u> </u>			-		<u> -</u> -				_					_	_		-					_			<u> </u>	—
	Total	39	2	41	30	2	4		5	••	39	2	41		`			10	1	9		7		13	1	39	2	41
										<u> </u>		_												-	-			
	Drunkenness and vagrancy	Į	12		i		1		1				İ			1	:-	5	5	9		14	2	12	2	1 1	` 1	
Wilcannia	Other offences	ľ				_			3 10	-	28 46	Ĭ	01	-		1	1	7 19		10 15	- 1	7	••	3	•	28 46	"	31
										<u> </u>				<u>.</u>					_		ا؛	4					_	49
	Total	115	18	133	87	12	7	1	21	5	115	18	133	. 1		2	1	31	5	34	8	25	2	22	2	115	18	133
		_			<u> </u>	_		_		-		_				-		_	-	-		_						
	Drunkenness and vagrancy	!	5	69	50	4			14	1	64	5	69	1		1	.:	14	1	16		10	1	22	3	64	5	69
Windsor	Other offences					l			10	6						24	2	25	1	. 9	3	10	1	18	1	1	8	94
	For trial	5	••	5	5		$ \cdot $	• •		•••	5		5		•	2		2	•		••	1	•			5	•	5
	Total	155	13	168	131	в			24	7.	155	13	168	1		27	2	41	2	25	3	21	2	40	4	155	13	168
		·				_	_	_	_		_	_		_	-		-	_	- -	_								
	Drunkenness and vagrancy	22	5	27	17	5	3		2		22	. 5	27					10	2	2	2	2	. 1	8		22	5	27
Wollongong	Other offences	28	8	31	28	1		1	••	1	28	3	31			2	•	12		9		3	2	2	1	28	3	31
Ġ	For trial	10		10	8	••			2		10		10			3	••	6	••	1				::		10		10
	Total	60	8	68	53	6	3		 4	1	60	 8	68			5	-	28	2	12	2	5	3	10	. 1	60		68
		<u></u>						_		_							_ .		_ _				_				.	
TOTAL POLICE GAOLS		2398	186	2594	1968	117	100	16	330	63	2398	196	2594	10	6	169	19	648	37	537	53	464	42	570	39	2398	196	2594
					_			-							<u></u>		-				_	_				_	_	
GENERAL TOTAL	***************************************	10677	1848	12520	9074	1420	300	122	1803	301	10677	1843	12520	19	10	926	175	429	£73 2	534	484	1870	120	1899	281	10677	1843	12520
																								·				5
				}																.								ŀ
(																												ŀ
A CONTRACTOR OF THE PARTY OF TH		_			٠		<del>:</del>	<u> </u>				<u> </u>		<u> </u>		<u> </u>			<u> </u>	<del></del>		<u> </u>				<del> \</del>	<u></u> `	

 ${\tt PRISONERS--} continued.$ 

into the several Gaols and Police Gaols, and other particulars—continued.

							Birt	h-p	lace	s.											•								Relig	rions		2,	<del></del> -					-	,		
Aus lia Colo	ın	Er la: ar Wa		Irela	ınd.		ot- nd.	Pos	her itish sses ons.	. ~"	ina	, Co	her un- ies.		[otal		Chu O En lan	f	Pre	sby- ans.	W	es- ans.		de- nd- ts.	Bapt	ists.	Otl Pr tests	ner 0- ints.	Ron Cath	nan olics	Jew	/s P	a- ns.	Other	rersuasions	No Re- igior	1.	unknown.	,	l'otal	•
М.	F.	М.	F.	M.	F.	М.	F.	М.	F.	M.	F.	М.	F.	М.	F.	Total.	М.	F.	M.	F.	М.	F.	М.	<b>F</b> .	м.	F.	м.	F.	м.	F.	м	F. M	. F.	M.	_  _	м.] F	-  -	F.	М.	F.	Total.
2 5 16	2			15		2 1 1		1		4		2	1	31 20 27	2 2 2	22	8 4 10	1	2 3 2			: :					 1		20 7 10	2	1	1	: 4  2			1 . 2 .	· · · · ·		31 20 27	2	23 22
23	4	14		27	2	4		1	- -	5		4		78	6	84	22	1	7								1		37	5	1		6			4			78	6	84
12 3		4		5 1		3 1						١,		17 19 3	: :	17 19 3	5 9		3 2 			 							5 7 2							4 .			17 19	.:	17 19 3
19	·.	8		6		4	 	<u> </u>	 		_	2	 	39		89	15 —		5							••			14			.				5	. _ _		39		39
3 9 8	1 1	١.		8 6 4	ł	3		.:		1		<b>.</b> .		15 27 15	1 2	16 29 15	11 11 6	1											3 11 7	1	:. 1 1	:: ::	i	1					15 27 15	2	"
20	2	17	·	13	1	3		1	 	1		2		57 ——	3	60	28 —	2	4								 	:. 	21	1	2	::  : - -	1	1		  -			57	3	60
6 4		5 7		.:	   	2		1				١.		12 18	1	13 19 9	9 7 7		 		 1						1 1	1	1 7 1	1	::	.	:			1 .			18	1	1
12	1	15	1	1		2		1				. 8		39	2	41	23	1	1		2	••			1	,, 	2		9	i			<u>.</u>			1			39	2	41
6 15	_	10	1	7	1	1		1		1		. 3		41 28 46	12 3	31	16		1			::			1				17 8 11	2			1			1 2 1	2 .		41 28 46	3	
28	8	38	4	27	5	10		2		1		9	1	115	18	_133	60	4	10	 					1		3		36	12			1			4	2 .	·  ·	115	18	133
18 44 4	_	22		12	2	3						. 4		86	8	94	34 48 3	5	3		l I									_		.		1					86	i	69 94 5
66	9	41		35	4	4					Ŀ	. 9	 	155	13	168	85	7	4	••	2				1			<u></u>	62	6	:.	.:  .	-	1					155	13	168
8 11 8	1	7	· · ·	1.	2		٠.	٠.	١			. 3	٠.,		3	31	8 15 8	2		••				••	1			.:	l	ŀ				.:			.   .	· · ·	28		27 31 10
27	5	14		10	2	3	1				Ŀ	. 6	 		8	68	31	3	3	1	2								23	4		- -	1						60	8	68
884	91	616	29	534	65	149	8	23		L 52		. 140	2	2398	196	2594	1059	70	177	11	45	1	1	••	8		18		965	109	8	б	4	17		47	4	4 1	2398	196	2594
8683	800	2947	302	2149	626	744	82	2229	11	1 128		814	19	10677	1843	12520	4641	650	 820	111	241	23	9		27	1	155	2	4494	1043	49	4 11	.6 1	48	2	72	5	5 1	10677	1848	12520
												-																											-		

# SUPREME AND CIRCUIT COURT CASES.

No. 37.—RETURN showing the Number of Supreme and Circuit Court Cases during the Year 1883.

							<del>.</del>			,																																						$\overline{}$		
•	1 c	Centra Frimin Court	al	1	Albu	ry.	A A	Armi	dale.		Bath	urst.		Den	iliqui	in.	:	Dubl	bo.		Goul	lburn	. ]	G	raftor	1.	Ma	itla	nd.	y y	Iudg	gee.	T	amwo	rth.	Wa	gga V	Wagg	a.	Ya	ss.		Нау	<i>7</i> .	3	Youn	g.	Gen	ıeral	Total.
OFFENCES. ,	Committals.	Trials.	Acquittals.	Committals.	Trials.	Convictions.	Committals.	Trials.	Convictions.	Acquittals.	Trials.	Convictions.	Acquittals.	Trials	Convictions.	Acquittals.	Committals.	Trials.	Convictions.	Committals	Trials.	Convictions.	Acquittals.	Committals.	Convictions.	Acquittals.	Committals.	Triais.	Acquittals.	Committals.	Trials.	Convictions. Acquittals.	Committals.	Trials.	Acquittals.	Committals.	Trials.	Convictions.	Committals.	Trials.	Convictions.	Acquittals.	Trials.	Acquittals.	Committals.	Trials.	Acquittals.	Committals.	Trials.	Acquittals.
Felonies.									ľ							] ]												].																					, 1	
Murder	1 3	2 2 1 1 3 3	. ::				. 2	2	2	1	1 1 2		1 1 2	1 1		1	1 2 2	1 2 2	1 2	2	2	1	1	1 : i :												. 1	1		1						1	1 1		. 10 2 3 7 2	- 1	6 4 2 1 2 6 1 2
Shooting with intent to do grievous bodily harm Arson Stealing from the person	i	 i i					i	i i	i					i		   1				1	1 1 1	 1 1		 1			i :	i i								2	1 2  2	1 1 2	i			. i	1	i				1 2 1 5 3	1 2 1 5	1 1 1 1 5 8 4 1
Larceny Bigamy Receiving stolen property Forgery and uttering Embezzlement Horse-stealing	i	i i					1 2	1 2	i 1  2	1	2 1 1	1  2 1		3 3  i i	3		2 1 10	i	2  1 7	1 2 1 1	1 2 1 1	1 2 1 1 1	1	2			1	5 8	i				1	i :		11	11 1	ii i	2	2 2 1	2 2 1	. i	1	1				27 1 3 5 6 19	1 3 5 6 19	26 1 1 3 4 1 6 15 4
Cattle-stealing		1 1 2 2		::   -:  	:: :: 	::  : ::  :	6	6	6	11	11	7	4	3 6	4		3	3	i	3 .	12		2	6	3 6	::	8	2 7	1	::	- -		1	1 1	i :	. 19			3 5					2	1	1 1		1 4 1 3	3	1 1 3 1 3 91 20
Misdemeanors.			-								-	-	-		- -		_			- -	-		-		- -	-		-	+-	늗	-		-					-	- -	-	<u>-</u> -	- -				- -	-			
Assault Attempting to commit suicide Assault with intent to commit	t ı	1 1	::	1	1	1 .	. i	i - I	i. 2	::   i	i	i		i i	i			::		:: : :: :		::														:									1	1 1		2 3	2 3	2 3
Assault on female children under 12 years of age Inflicting grievous bodily harm Indecent assault Attempt to commit felony	a	:: :					. 2 	2 	2 	i	3	2  1	i							1	1	1		i :	i i		i :	i i					i	i					2	2	2		    					1 6 1 4	1 6 1 4	1 5 1 1 4
Obtaining money or goods under false pretences Concealing birth Unlawfully using cattle Unlawfully wounding Perjury	. 1	1 1								1	1	1		1 1	1 1		  i	 i		1 	1 2	1 2		1 2	4 4  1 1 2 2		1 1 	1 1					i	i i		2	2	2	1	1	1	i	i :	i	i :	i i		12 2 2 4 3	12 2 2 4 3	12 2 2 4 2 1
Conspiracy Accessory before fact to felony Removing beacon False registration	y	2 2						 		i	1	i						- - -		i	i	i	::	2	: :		::																					2 1 2 1	2 1 2 1	2 1 2 1
Total number of Mis demeanors		4 4		1	1	1 .	. 5	5	5	7	7	в	1 :	3 3	3		1	1	:	L 5	5	5	1	10 1	0 10		3	3 2	<u>.</u>				2	2 2	2 .	. 2	2	2 .	3	3	3	1	1	1	2	2 2		49	49	47 2
Total number of cases	. 15	15 15	:-	1	1	1 .	. 11	11	11	18	18	13	5	9 8	7	2	23	23 1	14 .	17	17	15	2 1	16 1	в 16		11 1	1 10	1		[	[	4	4 4		. 21	21 1	18 8	3 8	8	8	3	3	3	3	3 3		160	160 1	38 22

# QUARTER SESSIONS CASES.

No. 38.—RETURN showing the Number of Quarter Sessions Cases within the Metropolitan and Hunter District, during the Year 1883.

		Syd	ney.			Mait	land.		ľ	luswel	llbrool	k.		Singl	eton.			Parra	natta.			Win	dsor.		C	Campb	elltow	n.		T	otals.	
OFFENCES.	Committals.	Trials.	Convictions.	Acquittals.	Committals.	Trials.	Convictions.	Acquittals.	Committals.	Trials.	Convictions.	Acquittals.	Committals.	Trials.	Convictions.	Acquittals.	Committals.	Trials.	Convictions.	Acquittals.	Committals.	Trials.	Convictions.	Acquittals.	Committals.	Trials	Convictions.	Acquittals.	Committals.	Trials.	Convictions.	Accountable
Bigamy Receiving stolen property Forgery and uttering Embezzlement Horse-stealing Manslaughter Assault with intent to rob Feloniously wounding Do do cattle Perjury Being found by night in a dwelling-house with intent t	21 1 1 3 3 559 7 7 140 4 4 4 2 2 2 2 2 2 0 6 6 1 1 1 1 5 5 2 4 6 6 6 6 6 6 6 6 6 6 6 6 6 6 6 6 6 6	19 1 1 3 3 51 7 16 9 127 4 21 21 15 6 1 15 20 1	13 1 1 1 4 13 4 4 777 3 21 119 8 4 4 12 9 1	6	2	2	2		::::::::::::::::::::::::::::::::::::::	     			3	I					4						  1 2  4  1 				23 1 4 2 63 11 19	21 1 1 4 2 55 11 17 14 149 4 2 25 18 12 4 1 15 21 	15 1 1 1	5
commit felony	. 2 5 19 3 2 1	2 5 14 2 3 1 1 1	1 5 9 2 1 1 	1 5 2 1 1			 					::		::: ::: ::: :::			 I  I	 I  I 	 I 	  I				::	 I 	 i	I		2 5 21 3 3 3 1 1	2 5 16 2 3 2 1 1	5 11 2 1 1 1	
Total Number of Felonies	413	368	239	129	38	34	21	13	ı	ı	1	•••	9	6	5	1	10	8	7	1	8	7	4	3	10	9	7	2	489	433	284	1.

No. 38 (continued).—RETURN showing the Number of Quarter Sessions Cases within the Metropolitan and Hunter District during the Year 1883—continued.

		Syd	ney.			Mait	land.		1M	[uswe]	lbrook	τ.		Singl	eton.			Patrar	natta.			Wine	lsor.		C	ampbe	lltowi	n.	<u>.</u>	Tot	tal.	
OFFENCES.	Committals.	Trials.	Convictions.	Acquittals.	Committals.	Trials.	Convictions.	Acquittals.	Committals.	Trials.	Convictions.	Acquittals.	Committals.	Trials.	Convictions.	Acquittals.	Committals.	Trials.	Convictions.	Acquittals.	Committals.	Trials.	Convictions.	Acquittals.	Committals.	Trials.	Convictions	Acquittals.	Committals.	Trials.	Convictions.	Acquittals.
Misdemeanours.																,			•	,												
Assault  Assault on constables  Attempting to commit suicide  Assault with intent to commit a rape  Assault on female children under 12 years of age  Inflicting grievous bodily harm  Uttering counterfeit coin  Indecent assault  Illegally pawning  Escape  Keeping a bawdy-house  Attempt to commit felony  Distaining money or goods under false pretences  Forcible entry and detainer  Concealing birth  Unlawfully wounding  Perjury  False statement to Registrar of Births  Personating at an election  Being found by night with housebreaking implements  Conspiracy  Conspiracy  Breach of section 2 of the Navigation Laws Amendment	3  15 10  6  5 12 29 19 1 18 3 2 9 3 1	20 22 29 2  15 10  5 11 23 10  18 1 2 3 1 1 2 2	19 2 26 1 9 3 1 5 5 8 16 12 2 6 3 2	1 3 1 6 7 1 6 1 6 1 1 1	2 2 r 4	2		2 I									        	I I	         		     	    	I I				      		22 2 32 3 1 15 10 3 6 1 7 13 37 19 1 23 4 4 2 9 3 1	22 2 31 2 . I 15 10 	19 2 28 1 1 9 3 3 5 1 7 7 9 20 16 1 2 6 3 2	
Act of 1881	I	1		I					• • • • • • • • • • • • • • • • • • • •						••••	****				•••		•••							r	1		
Act)	2 1 1 1	2 I I I 	 I I 	2 I  	  I I	 I I I	 I I I									:::::::::::::::::::::::::::::::::::::::													2 1 1 2 1 1	1 1 2 1 1 1	 I I 2 I I I	
Total Number of Misdemeanours	199	178	124	54	17	16	12	4					1	I	1		6	4	4		2	.2	2		2	2	2		227	203	145	
Total Number of Cases	612	546	463	183	55	50	43	17	·	I	ı		10	7	6	ı	16	12	11	1	10	9	.6	3	.12	11	.9	2	716	636	429	2

QUARTER SESSIONS CASES—continued.

No. 38 (continued).—RETURN showing the Number of Quarter Sessions Cases within the Southern District, during the Year 1883.

	Wollongong.	Yass.	Queanbeyan. Bega.	Goulburn.	Braidwood.	Cooma.	Total.
OFFENCES.	Committals.  Trials.  Convictions.	Committals. Trials. Convictions.	Committals.  Trials.  Convictions.  Acquittals.  Committals.	Committals. Committals. Trials. Convictions.	Committals.  Trials.  Convictions.	Committals.  Trials.  Convictions.	Conmittals.  Trials.  Convictions.
FELONIES.							3 3 3
Robbery with violence	I I I	3 3 3 1 1 1 1	I I I II	I I I	 	311 311 334	2 2 I I 3 3 I 2
Burglary	2 I I 5 5 5 3 2	3 3 I 2		2 2 2 2 I I I I	I   I     ,I     4   3   3	3 3 2 I	4 3 3 ··· 22 20 13 7
Bigamy		 4 4 3 1		I I		3 3 3	2 2 2 4 4 4 7 5 4 1 1 1 1
Embezzlement	I I I	2 2 2 	2 2	4 4 4	2 2 I I 2 2 2	5 4 I 3 I I I	13 12 8 4 6 6 2 4 3 1 1
Sheep-stealing Feloniously wounding	I I I I			I F F		1 1 1	1 1 1 1 1 1 1 4 4 3 1
Stealing a letter sent by post Obtaining money or goods by false pretences Attempt to commit buggery			I I	I 2		I I I	3 I I I
Perjury		13 13 10 3	-	5 1 12 10 9 1	11 10 6 4	19 15 7 8	82 71 47 24
Assault		ı ı ı	I I I	I I I		2 2 I , I	3 3 3 2 2 1 1 2 2 1 1
Inflicting grievous bodily harm Indecent assault Escape		2 2 2 	I I	I		 I I I	2 2 2 I I I I I I
Obtaining money or goods under false pretences Unlawfully using cattle Unlawfully wounding		2 2 I I		I , I		I I I	4 3 2 I I I I I I I
Perjury		 I I I		I 3 3 2 I			4 ' 4   2   2   3
False statement to a Minister of Religion Obstructing Insolvency Messenger Fradulent Insolvency			I I	I			I
Voting twice at an election Doing bodily harm by furious riding		6 6 5 1		3 2 12 8 7 1+		4 4 3 1	I     I     I        3     3     3        32     27     21     6
Total Number of Misdemeanours  Total Number of Cases			-	3     2     12     8     7     1+       8     3     24     18     16     2	11 10 6 4	23 19 10 9	114 98 68 30

QUARTER SESSIONS CASES—continued.

No. 38 (continued).—RETURN showing the Number of Quarter Sessions Cases within the South-Western District, during the Year 1883.

,		Young	•	_	Gre	nfell.			Gund	agai.			Albur	y.		Denili	quin.		W	7agga	Wagga	a.		H	ay.			Tota	al.	
OFFENCES.	Committals.	Trials.	Acquittals.	Committals.	Trials.	Convictions.	Acquittals.	Committals.	Trials.	Convictions.	Acquittals.	Committals.	Trials.	Convictions. Acquittals.	Committals.	Trials.	Convictions.	Acquittals.	Committals.	Trials.	Convictions.	Acquittals.	Committals.	Trials.	Convictions.	Acquittals.	Committals.	Trials.	Convictions,	Acquittals.
FELONIES.  Robbery with violence Arson Stealing from the person		I :						1	1		4	1 2 9 2 2 4 1 1 1 1 1 1 1	I		     	1	1       		4 1 6 1 10 6 3 4 1 4 1 1 1 1	4 6 9 1 2 1 1 1 1 1 1	2 6 8 8 1	2	2	2	1	1	8 2 6 2 8 4 1 2 2 10 4 17 4 5 1 1 1 2 1 1 1 1 2 1 1 1 1 2 1 1 1 2 1 1 1 1 2 1 1 1 1 2 1 1 1 1 2 1 1 1 1 2 1 1 1 1 1 2 1	8 1 6 1 8 8 36 2 2 9 3 15 4 5 5 11 3 1 1 2 1 1 1 1 1 1 1 1 1 1 1 1 1	2 2 9 3 12 4 2 2 I	30
MISDEMEANOURS.  Assault  Attempting to commit suicide  Assault with intent to commit a rape  Inflicting grievous bodily harm  Uttering counterfeit coin  Indecent assault  Abduction  Escape  Keeping a bawdy-house  Attempt to commit felony  Obtaining money or goods under false pretences  Concealing birth  Unlawfully using cattle  Unlawfully wounding  Perjury  Attempting to break prison  Assault occasioning actual bodily harm  Total Number of Misdemeanours  Total Number of Cases	2	1			      	      3		2		I			1		   4    	    4   3   8	    3    		1 1 1 4 2 1 1 1 1 1 1 1 1 1 1 1 1 3 555	1 1 1 4 2 1	1 1		I I I I I I I I I I I I I I I I I I I	1 1 1 1	1 1 1				z I 3 3 4 I 2 2 4 4 2 34	3 3 3 1 1 1 1 1 1 1 1 1

QUARTER SESSIONS CASES—continued.

No. 38 (continued).—RETURN showing the Number of Quarter Sessions Cases within the Western District, during the Year 1883.

		Mud	gee.			Bath	urst.			Orai	nge.	-		Forl	oes.			Wellin	gton.			Dul	bbo.			Tot	al.	
offence's.	Committals.	Trials.	Convictions.	Acquittals.	Committals.	Trials.	Convictions.	Acquittals.	Committals.	Trials.	Convictions.	Acquittals.	Committals.	Trials.	Convictions.	Acquittals.	Committals.	Trials.	Convictions.	Acquittals.	Committals.	Trials.	Convictions.	Acquittals.	Committals.	Trials.	Convictions.	Acquittals.
Felonies.		.			"																							
Robbery with violence Shooting with intent to do grievous bodily harm Stealing from the person	2 2  I 	 3 1 1 1 1 1 1 1	3 1 1 1			1 9 2 I		I I 2				I	1 1 2	I I 2 4 I I I	1 2 3 1 1 1	I I					1 6 1 9 2 6 1 6 5 3 1 1	6 1 7 7 2 6 1 6 4 4 1 1 1	2 1 4 1 5 3	4	1 3 14 1 1 3 37 2 2 5 8 7 19 9 6 1 1 8 8 1 1 1 2 1 1 1 1 1	1 1 1 3 3 3 2 2 5 5 8 8 6 16 5 5 1 1 7 7 1 1 1	I 8 I 3 3 225 I 4 4 7 7 3 8 8 I I I I 6 6 I I	 5  7 1 1 3 8 4 1 1    
Total Number of Felonies	14	10	5	_ 5	18	14	10	4	32	27	. 23	4	17	15	10	5	10	9	_7	2	45	37	17	20	136	112	72	40
MISDEMEANOURS.  Assault  Attempting to commit suicide  Assault on female children under 12 years of age Inflicting grievous bodily harm  Indecent assault  Escape  Attempt to commit felony Obtaining money or goods under false pretences Unlawfully wounding Perjury Libel Personating at an Election  Total Number of Misdemeanours		 I  	 I   		 I I   4 I  I	 1 1  4 1  1	 I  1  4   I	 I  1 	1 4	1	I I	: : : : : : : : : : : : : : : : : : :	1 2 I 4	1 2 I 4	3	···· ··· ··· ··· ··· ··· ··· ··· ··· ·	 I  I  I	  I   I 	   I 	 I  	5 2 1 1   1  1	5 2 1 1 1 1 1 1 1 1 1	2 1 1   1  1	3 r · · · · · · · · · · · · · · · · · ·	7 6 1 2 3 2 1 5 2 2 1	7 6 1 2 2 2 1 5 2  1	4 5 1 2 1 5 1 1 1 21	3 1  2 1 1  1 
Total Number of Cases		-	6	5	27	23	17	6	36	30	25	5	21	19	13	6	12	11	8	3	58	48	24	24	33 169			49

No. 38 (continued).—RETURN showing the Number of Quarter Sessions Cases within the Northern District, during the Year 1883.

PRIONIES   Robery with violence	· Bingera.	Port Macquarie. Tenterfield.	Grafton. Tamworth.	Warialda. Armidale.	Casino. Glen Innes.	Inverell. Taree:	Total.
Robbery with violence	Committals. Convictions.	Committals.  Trials.  Convictions.  Acquittals.  Trials.  Convictions.  Acquittals.	Trials. Convictions. Acquittals. Trials. Convictions.	Committals.  Trials. Convictions. Acquittals. Trials. Convictions. Acquittals.	Committals. Trials. Convictions. Acquittals. Committals. Trials. Convictions.	Acquittals.  Trials. Convictions. Acquittals. Committals. Trials. Convictions.	Committals. Trials. Convictions. Acquittals.
Assault	y with violence						4 4 4 1 1 1 3 1 1 9 9 5 4 1 1 2 2 2 9 8 7 1 25 21 14 7 3 3 3 2 2 1 1 17 9 8 1 1 1 1 2 2 2 1 1 1 2 1 1 2 2 2 1 1 1 88 69 49 20
Total Number of Misde- meanours 4 4 3 1 5 3 2 1 4 2 1 1 3 3 3 1 1 1 1 1 1 3 2 2 1 1 1 5 5 5 5 1	i on constables		I I I 3 3 3		I I I I I I I I I I I I I I	x x x	4 4 4 2 2 2 1 1 2 3 2 1 1 8 7 6 1 1 1 3 2 2 3 1 1 1

#### QUARTER SESSIONS CASES-continued.

No. 38 (continued).—RETURN showing the Number of Quarter Sessions Cases within the North-Western District, during the Year 1883.

	Wilcannia.	Bourke.	Wentworth.	N	arrabri.		Gunn	nedah.	T	Coonab	arabran.		Coon	amble.	,		Walge	ett.		Mu	rruru	ıdi.		To	tal.	
OFFENCES.	Committals. Convictions.	Committals. Trials. Convictions.	Committals. Trials. Convictions	Committals.	Convictions.	Acquittals.	Trials.	Convictions.		Committees.	Convictions,	- Common Port	Committals.	Convictions.	Acquittals.	Committals.	Trials.	Convictions.	Acquittals	Committals	LTials.	A consistale	Committals.	Trials.	Convictions.	Acquittals.
Receiving stolen property Forgery and uttering Embezzlement Horse-stealing Cattle-stealing Sheep-stealing Assault with intent to commit a rape Feloniously wounding Feloniously wounding cattle	I I 7 7 4 1715 9 3 3 3 2 2 2 1412 10 I I I I I I I I I I I I I I I I I I 2 2 2	3 3 2 1	4 3 2 1	3 16 1 1		I I 2 I 2 I 2 I	   5  1   		44				3 3 3		1	I I	I I	I 2 4 I		5 4	3		. I I I I I I I I I I I I I I I I I I I	17 2 54 10 3 22 36 2 4 1 2 1 1	 11 1 3 29 1 9 2 15 1 3 	1 1 6 1 2 25 1 1 7 7 2 3 1 1 1 1 1 1 1 1 1 1 1 1 1 1 1 1 1 1
MISDEMEANOURS.  Assault Attempting to commit suicide Assault with intent to commit a rape Inflicting grievous bodily harm Indecent assault Escape Attempt to commit felony Obtaining money or goods under false pretent concealing birth Unlawfully using cattle Unlawfully wounding Perjury Conspiracy to prevent the course of justice Attempting to dissuade a witness from givi	I I I	1 1 1 1 1 1 1 1 1 1 1 1 1 1 1 1			2 2	15 III	2     		· · · · · · · · · · · · · · · · · · ·				7 6	-4 		    	15    			I	I	· · · · · · · · · · · · · · · · · · ·	31 11 11 11 11 11 12 12 14 11 12 14 15 16 16 17 17 18 18 18 18 18 18 18 18 18 18 18 18 18	7 3 1 1 1 1 4 1 2 5 3 3 5	80 6 3 1 1  1 4 1 2 1 1 2	1 4 2 3
Attempting to commit rape Fraudulently winning money by gaming Tampering with a witness Total Number of Misdemeanours	I	2 18 15 9 6 49 37 21 16		2	2 2	  5	  5		· · · · · · · · · · · · · · · · · · ·	7 6	5	· .	 2 2 9 8			  I 20	  1		I		5	·   · ·	. 2 . 1	36	  23 103	2   13 72

Memo.—It will be observed that the proportion of felonies to misdemeanours is larger in the Return for the year than in that for last year. This is to a great extent accounted for by the fact that, in the Criminal Law Amendment Act, which came into force on 1st July of last year, a large number of offences formerly classed as misdemeanours are now classed as felonies.

#### QUARTER SESSIONS CASES.

No. 38 (continued).—RETURN of QUARTER SESSIONS CASES—continued.

				•	SU	MMA	RY.				
	Dis	tricts.						Committals.	Trials.	Convictions.	Acquittals
Metropolitan and Hunte	r Distri	ct	•••	•••				716	636	429	207
Southern District	•••	•••		•••		•••		114	98	429 68	30
Western District	•••	•••	•••			•••		169	142	93	
South-western District	•••	•••	•••	•••	•••	• • •		177	159	113	49 46
Northern District	•••	•••			•••	•••		116	91	68	23
North-western District	•••	•••	•••	•••	***	•••	•••	215	175	103	72
Gener	al Total		•••	•••	•••	•••		1,507	1,311	874	427

#### CONVICTIONS.

No. 39.—DECENNIAL RETURN of the Number of Convictions in the Supreme and Circuit Courts and Courts of Quarter Sessions.

		Felonies.			Misdemeanours.		Total Numbe
Year.	Supreme and Circuit Courts.	Courts of Quarter Sessions.	Total.	Supreme and Circuit Courts.	Courts of Quarter Sessions.	Total.	of Convictions.
1874	127	360	487	65	148	213	700
1875	116	385	501	40	166	206	707
1876	163	439	602	58	150	208	810
1877	133	418	551	51	215	266	817
1878 -	188	465	653	88	245	333	986
1879	176	572	748	. 66	276	342	1,090
1880	142	674	816	58	. 278	336	1,152
1881	116	618	734	66	266	332	1,066
1882	127	587	714	44	307	351	1,065
1883	· 91	611	702	47	263	310	1,012

#### EXECUTIONS.

No. 40.—RETURN of the Number of CRIMINALS EXECUTED during the Year, commencing 1st January and ending 31st December, 1883.

Where Executed.	Religion.	Age.	Offence.	Where Born.	Number.
Armidale	Protestant	28	Murder	Victoria, supposed China	·

No. 41.—DECENNIAL RETURN of the Number of CRIMINALS EXECUTED.

Number.	Year.	Number.
3	1879	ı
2	1880	4
4	1881	2
2	1882	3
I	1883	I
	3 2 4	3 1879 2 1880 4 1881 2 1882

## OFFENCES REPORTED TO THE POLICE.

No. 42.—RETURN showing the number of Offences reported to the Police during the Years 1876 to 1883 inclusive.

		•	Year.	,	,		Total Number of Offences reported.	Offences against the Person.	Offences against Property.	Other Offences (excluding Drunkards).
1876	•••	•••	•••	***	•••	•••	19,111	No. 3,863	No. 7,294	No. 7,954
1877	•••	•••	•••	•••	•••	•••	21,604	4,405	7,629	9,570
1878	•••	***	•••	•••	•••	 	24,649	4,407	8,740	11,502
1879	•••	•••	*** .,	•••	•••		23,479	3,759	7,452	12,268
1880	•••	•••	•••		•••		26,127	3,864	8,046	14,217
1881	•••	•••		•••	•••	•••	28,806	4,355	8,374	16,077
1882		•••	•••				29,125	4,157	9,018	15,950
1883	•••			•••	•••		31,162	4,619	7,697	18,846

## APPREHENSIONS AND SUMMONSES.

No. 43.—RETURN showing the number of Persons (including cases heard ex parte) brought before the Magistrates' Courts, by Arrest, Warrant, or Summons, not including Civil Cases, and how their cases were disposed of in the Magistrates' Courts, in the Colony of New South Wales, in the Year 1883.

	Total number		Number of	Persons.	
Nature of Offences.	of Persons brought before the Magistrates' Courts.	Discharged for want of prosecution, or for want of Evidence.	Whose cases were dismissed on the merits.	Summarily convicted.	Committed for Trial.
Offences against the Person	10,669	2,546	1,402	6,257	464
Offences against Property	6,894	1,380	1,078	3,395	1,041
Other cases (Not including cases brought up for Lunacy.)	54,668	5,396	3,360	45,811	101
Total number of persons summoned or apprehended	72,231	9,322	5,840	55,463	1,606

#### SUMMARY CONVICTIONS.

No. 44.—RETURN showing the number of Summary Convictions for various classes of Offences, and the kind of Punishments inflicted by the Benches of Magistrates in the Colony of New South Wales, in the Year 1883.

Punishments	Total Number of Offences.	Offences against the Person.	Offences against Property.	Other Offences.
Fine	33,948	4,137	1,497	28,314
Fine with Imprisonment	3	, I		2
Imprisonment, in lieu of Fine or Surety	15,900	1,118	540	14,242
Peremptory Imprisonment	3,884	604	1,200	2,080
Whipping	· I	•	***********	r
Imprisonment with Whipping		••••••	***************************************	***********
Bound over with or without Sureties	555	259	29	267
Other Punishments	. 1,172	138	129	905
Total	55,463	6,257	3,395	45,811

## INDICTMENTS AND INFORMATIONS IN THE SUPERIOR COURTS.

No. 45.—RETURN of Indictments and Informations in the Supreme and Circuit Courts and Courts of Quarter Sessions of the Colony, in the Year 1883.

			and	· · · · ·		t	he Ind	ictme	nts for	Retur Atten the sev	apts ar	nd Cor	ispirac	eies to	comm	nit
How the cases tried in the Superior Courts ended.		Total.	Murder other than Wife and Child Murder.	Manslaughter.	Attempt at Murder:	Wife-murder.	Child-murder.	Concealment of Birth.	Abortion.	Rape.	Unnatural Crimes.	Other Offences against the Person.	Malicious injuries to Property.	Robbery with violence.	Other Offences against Property.	Miscellaneous Offences.
Supreme and Circuit Courts—					!		]									-
Judgment for the Crown		134	6	6	5			2		4		15	5		5	86
Judgment for the Prisoner		23	3	ı		•••				2.		ı	1	2		13
Cases fell through for want of prosecution	•••				,,,				7				::.	·		
Prisoner found insane	•••	·I	1													
		158	10	7	5			2		6		16	6	2	. 5	99
Courts of Quarter Sessions—								į.		Atten	ptsat					
Judgment for the Crown	<i>::</i> .	874	.,.	I	1.1	:		3	٠	5	ı	191		35	563	75
Judgment for the Prisoner	•••	427		2	I		<i></i> .			4	3	92		10	278	37
Cases fell through for want of prosecution	•••	203	•••			•••		I	•••	2		21	ī	3	154	21
Prisoner found insane	•••	3			•••				•••	•••	•••				3	
4		1,507		3	I			4		ıı	· 4	304	I	48	998	133
				,							(					
SUMMARY :		,		,						Atten	ptsat					
Judgment for the Crown		800,1	6	7	. 5			5		9	$\sum_{1}$	206	5	35	568	161
Judgment for the Prisoner	,	450	3	3	I					6	3	93	I	12	278	50
Cases fell through for want of prosecution	•••	203						1		2	] 	21	1	3	154	21
Prisoner found insane		. 4	ı	•••					•••						3	
General Total	• • •	1,665	10	10	6			6		17	4	320	7	50	1003	232

Note.—Where two or more prisoners have been committed for the same offence, they have been entered as separate cases.

## OFFENCES, APPREHENSIONS, CONVICTIONS, &c.

No. 46.—RETURN showing the number of Offences, Apprehensions, Convictions, and Acquittals, in the Years 1876 to 1883 inclusive.

	1876.	1877.	1878.	1879.	1880.	1881.	1882.	1883.
·	Number.	Number.	Number.	Number.	Number.	Number.	Number.	Number.
The number of Offences reported to the Police  The number of persons apprehended by the Police, or sum-	19,111	21,604	24,649	23,479	26,127	28,806	29,125	31,162
moned before the Magistrates	45,105	47,739	53,325	53,870	57,784	66,600	65,936	72,231
The number of Sum- (1. For Offences against the Person	0.70	4,567	5,014	4,885	5,151	5,239	5,350	6,257
mary Convictions 2. For Offences against Property	2,694	2,788	3,087	3,217	3,286	3,453	4,014	3,395
(3. For other Offences	23,779	25,648	29,823	30,726	33,768	42,438	40,762	45,811
The number of Con 1. For Offences against the Person	184	228	188	210	204	164	188	239
victions in the Su- 2. For Offences against Property	430	448	555	651	772	669	589	608
perior Courts (3. For other Offences	208	153	216	229	172	225	288	161
The number of per 1. In the Inferior Courts	5,575	5,431	5,178	5,688	5,223	5,569	5,514	5,840
sons Acquitted } 2. In the Superior Courts	377	369	549	418	404.	400	521	450

## APPREHENSIONS, &c.

No. 47.—RETURN showing the number of Persons of Both Sexes taken into Custody and Summarily dealt with, Committed for Trial, or Discharged, specifying the various Offences, together with the Degree of Instruction, Ages, Birth-Places, and Religions, for the Year ending 31st December, 1883.

	13.			Ī	1	egree	of E	ducatio	n.						٠	A	geš.			,,					How	disp	osed o	of.			÷. •.		.Bi	rth-p	laces.				l.e	ng.
OFFENCES.	al Apprehensions	Se	x.	Neither read	nor write.	Read only.		Read and write.		Education.	Under 15	years.	15 to 20 years		20 to 30 years		30 to 40 years		40 to 50 years	50 to 60 moond	3	Over 60 years		Discharged.		Summarily		Committed	IOF LFIBA.	New South Wales.	er Australian Colonies.	England.	Ireland.	Scotland.	ssessions.	France.	Germany.	na. er Foreign	Countries. Additional cases	hich proceeding ken by Summo
	Total	M.	F.	M.	F.	M.   F	·.   :	м.   F	.   м.	F.	М.	<b>F</b> . ] 1	м. ] н	F.   M	. F	. M.	F.	М.	F.	М.	F.	М.	F.	м.   1	r.	м.	F.	M.	F.	New	S. I	Eng	Irel	Sco	38	F.F.	Ger	Other J	Add	≱.\$
Offences against the Person.																		2																						
Murder Attempt to murder Manslaughter Shooting at, stabbing or wounding, with intent to	*39 13 24	10 20	0 4	14	1 1	2 1	1	8 17	8i 1i 3		1		3		8	3 1 1 3	1	1 3		1 1		1		3		r	::	17 9 17	3	17 2 8	1	3 7 11			.1		1	- 1		
do bōdily harm Sodomy and bestiality, and assaults with intent to commit Rape Assault with intent to commit rape	14 19	14	4 9	25 4 7 6		.	1	10 .			1 1	::	6	::	5 . 6 .	. 1	3 4 6			2		1		11 .		18 	::	10	::	59 5 15 14	19	32 6 2	45 	1				12		8 2 
Carnally abusing girls under the age of 10 years  Attempt at  Carnally abusing girls between the ages of 10 and  12 years	36 3 2	1	8 2					27	:   :::				. 1		1 :	:   ::					::	1		2 .				1		1		2		:-		::	::]	••		
Assault with intent to ravish and abuse Bigamy	41 5 14	1			: : : :	1		33 . 33 . 10				::	::		16 . 2 .	.	5 3 4	2 1		 	:-	2	::	12 . 2 1	1	  1		26 3 9	2	13 3 5	  2 2 3	9	5 1	2	2		1		4	6 
Conceaing the birth of mishts Assaults—aggravated Assaults—common Assaulting, resisting, or obstructing police. Attempt to commit suicide	77	70 72 104	8 23	7 11 8 68 8 97	 4 4 1	1 13 26	4	924	8 7 50 18 12	2 3 1	 4		8 57 78 2	6 3 5 4	27 46 53	3 4 1 20 15 9 28	9	1 7 11 5 17 2 1	12	53	 2 1 1	2 14 47 7	1	13 195 51 9	2 26 5 4	35 527 976 2	5 32 18	22 2 21 39		27 307 373 13	3 52 64 1	20 161 209 23	18 164 272 17	3 31 67 3	20 15 1	 9 6	9 24 1		40	8' 377 106
	2404	224	7 157	7 248	.16	61	7	1929 1	34	9	8		182	25 9	62	64 49	9 3	9 38	23	124	4	88	2	375	55	1559	58	313	44	871	157	500	537	119	41	19	46	41	73 1	509 <sup>1</sup>
OFFENCES AGAINST PROPERTY WITH VIOLENCE.																										:										:				,
Robbery by persons armed Assault and robbery and garrotting Assault with intent to commit robbery Burglary and attempts Breaking into a dwelling and attempts with intent	10 92 19	) 1	0 4 9	8 14				- 4		::	3	::	1		49 14 .	4 ]	6 4 1 	1	5 1 2			1			1	1 2 2		50 9 15	·· <sub>7</sub>	8 42 3 14	5	1	1 19 7 4	 1 2	 1 1			9	1 .	
to steal	1 39	] -	21	1 4					1	1 '	2		7 2		8 .	1	5 .		3	2 2		1		11		5		.16 .17	1	14 5	1 4	7 3	5 6			1			3 . 2 .	
	208	3 19	94	9 25		4	[	165	9	-	6		27	2	94	5 3	35	1 1	8 1	10		4		69	.1	.13	· ·	112	8	86	.19	29	42	4	4	1	2	9	7 .	

<sup>\*</sup> These 39 arrests for murder are accounted for as follows:—
9 cases of murder.
3 cases of homicide by aborigines killing others.
4 cases of infanticide.
23 cases of arrest on suspicion, not implicated, discharged or acquitted.

No. 47 (continued).—RETURN showing the number of Persons of Both Sexes taken into Custody and Summabily dealt with, &c.—continued.

	ns.				Ľ	egree	of Ed	ucati	on.				•				Age	s.							Н	ow dis	pose	l of.					·	3irth	-place	es			1	gs ons.
OFFENCES.	l Apprehensions.	Sex	τ.	Neither read	nor write.	Read only.	,	Read and write.		Superior Education.		Under 15 years.		15 to 20 years	6	zo to so years	30 to 40 years		40 to 50 years		50 to 60 years		Over 60 years		Discharged.	Summarily	Convicted.		Committed for Trial.	South Wales.	Other Australian Colonies.	England.	Ireland.	Scotland.	Other British Possessions.	France.	Germany.	na.	Other Foreign Countries.	itional cases hich proceedin ken by Summ
. ,	Total	М.	F.	М.	F.	м. ] ғ	.   M	[. ]	F.   A	1. F	. М	.   F.	] M.	F.	М.	F.	М.	F.	М. [	F.   1	vI.   1	F.   M	1. F	M	. F.	M.	F.	М.	F.	New	o e	Hg.	Irel	Scol	P. C. C.	F	Ger	China.	30 F	ta Ta
OFFENCES AGAINST PROPERTY WITHOUT VIOLENCE.  Cattle-stealing	37 218	35 217	2 1 1	9 45	2	9.	. 1 :	25 162	,	1 .		6	2	7		1	7 44 7	::	19	1	3		1	. 1	.2 64 9		7	2 14	23	2 2 15	2 1	2 4	4 4 6 15	1 3 5 4				1 2	1	6
Sheep-stealing Feloniously killing or wounding cattle or horses Having possession of stolen animal, or any part thereof Illegally using cattle or horses. Larceny—simple Larceny from a shop, dwelling, or other building.	20 15 17 41 1469	19 14 17 41 1291	1  178 109	1 7 139 54	 22 6 3	1 .	:	15 7 15 83 114 542 271 46		3 .	:   :	1)		1 .;	4	"1	7		1	21 25 8 4	2 .	.   .	48		6	1	8 30 37 £ 70 1		3	1 2 4 59 8 29	0 :	2 2	2 2 7 1	2	  3 27 2 16 3 2	12	  27	4	28	4 4 6 42 162 18
Larceny from the person Larceny by balee or servant Embezzlement Fraud by agents, &c. Obtaining goods or money by false pretences Illegal disposal of and possession of goods Having house-breaking implements in possession Being unlawfully on premises Being in a public place with intent to steal Accessory to felony Arson, or attempts to commit, or setting fire to crops	66 104 3 225 166 10 173 61	104 3 213 137 10 165 58 4	74 13  12 29  8 3	13 10 1 16 4	   5  2	8	1	92 2 190 127	12 23 6 3	1 . 8 . 1 . 10			1 1	4 0 7 9	74 34 5 38 24	4	27 2 72 36 3 44 13	 4 6 	15	2 7	11 11 11 3	::   .	10 2 18 11 6 2 2	2 5 4 5	1 47 7 17 6 17 8 10 6 17 10 6 17	3 4	2 2 7 3 1	4 11 21 2		2 2 3 2 6 5 5	3 0	3 78 7 36 9 42 3 16	3 17 9 20 2 3 42 3 41 3 2 46 3 6	14 3 3 12 5	3 2 2 2	1  4 10	1 5  5	 2 1	1 8 10 	4 7 4  14 124 1 18
Arisin, of accempass of comming of secting interesting in the others.  Careless use of fire  Wiful or malicious damage to property  Receiving stolen property  Breach of Customs laws.	461 29 17	381 25 17	 80 4			5 	<u>:</u>	6 347 17 2	72 4	4	:   :	7	3	2 1 6	2 146 6	27		27 1	2 73 2		1 15 2	5 1 		2 4	2 7 9 1 2 5	32	4 7 6 	1	7 8	2 1	1	82	1 111 4 4 	33	82	4	3 2	3 3 14	15 1 	231 1 
	4280	3759	221	386	44	79	28 37	254	449	30 .		)Z 1	48	3 0	1547	104	808	114	-	52	-	30 1	-		10,	100	2	102			01	-		-						
Forgery AND OFFENCES AGAINST THE CURRENCY.  Forgery or uttering forged instruments	92			2				82	5	3 .				8	40		24	1	11	2	2		2		5 2	1	3	. 6		3 2		1	1 9	1	3			1	4	2
coin	20 112		!——!			1 .	_	91	14	3 .		<u> </u>	3 1	0 4	43	<u> </u>	24		13		-]-		3	-	20 8		3	7	4 1		-	-	-	<u> </u>	-		-:-  -:-	1		2
						<u>-</u>  -	-		-	- -	-	-	-	-	-			-	_		- -	- -	- -	_			1	1	1	1	┢	_	$\vdash$							
Offences against Good Order.																																								
Furious or negligent driving or riding Drunkenness Drunkenness, habitual Drunkenness, with disorderly conduct Riotous or indecent behaviour Lunacy		82 4067 1122	2957 59 918 168 159	6 1028 2 333 89 51	280 2 53 18 20	254 1 254 1 88 20 25	25 13' 223 30 2 10 8	57 766 20 79 316 511	552 55 841 153 129	2 57 1 20 2 12	1 2	6 23	17 24	8 4 70 2 5 35 4 77 9 16	34 3684 13 21367 455 4 150	583 13 298 47 40	13 4527 23 1063 187 221	887 18 284 27 47	7 3521 23 840 138 141	823 20 20 214 14 34	4 18 18 136 57 54	352 11 63 1 8 17	11 28 3 70 2 18	36 170 4 30 27 30 6 3 32	7 150 2 14 24 24 26 20 67	1339 1339 8 1 376 3 106	30 6 30 6 30 89 32 16 37 8	07 58 94 92		347 3 144 61	4 47	11 9.4	76542	1661	∛ 2.	36	246  55 4 14	14 7	2 161 37	316 476 17 725 1341
				1							1.																							<u> </u>				i		

STATISTICS—1883

Second   Part		ns.			·	Deg	ree of	Educa	ion.							Age	es						How	dispo	sed of					Bir	th-pla	ces.			.g
Part   Part	OFFENCES.	d Apprehensions.	Sex.	.	Neither read nor write.		Read only.	Read and		Superior Education.	7 m	years.	\$		\$	40		to 50	to 60		Over 60 years.	Discharged.		Summarily Convicted.	-	Committed for Trial.	w South Wales.	er Australian Colonies.	gland.	and.	tland. ier British	ssessions.	manŷ.	na.	ountries. Jitional cases
Seeping sommon brothed of disorderly house   4   8   1   1   2   1   0   1   1   1   2   1   0   0   1   1   1   0   0   0   0		Tota	м.	F.	м.   1	г.   <b>м</b> .	F.	м.	<b>F.</b>	м.   F	. М.	F.	м.	F.   M	.   F.	М. ]	F. ]	м.   F.	М.	F. M.	F.	м.	<b>F</b> .	м.	F. M	1.   F	. Š	0	뗣	를	S 5	의 품	Ger	ਤੌਂ	A G
Perjury  Person Navigation Act  10 8 2 1 2 5 2	ndecently exposing the person leign an idle and disorderly person leign a common brothel or disorderly house breach of Sunday Observance laws lambling lambling life and child desertion lagrancy, and persons taken charge of for protection ndustrial Schools Act leserting from lawful service  legally pawning  leligally pawning  leligally pawning  leligand pawning	803 266 4 18 163 208 342 1800 287 395	3 18 163 208 335 1233 214 385 6	1  7 567 73 10	1 4 21 65 17 251 48 27	2 1 8 110 4 19 6	1 1 4 3 57 25 5 2 33 4 5	696 66 2 11 141 138 315 904 161 324 6 391	32 162 1  7 432 52 10 1 28	2	. 10	1 1 4 2 4 .57 4 .56 1 3	34 4  26 · 27 5 31 13 111 174	1 15 2 1 46 1 17 4 1 7 1	60 25 4  67  91  09 74 18 7  47 5 38 1	7 200 2 14 1 7 28 48 4115 32 200 4 58 1 78	8 57   105 	180 1 24 4 2 3 25 27 73 184 8 26	122 10  8 8 23 185  9	8 10  1 58 35	3 5 5 5 3	3 39 85 577 76 103	  5 223 23 6 1 9	736 66  16 160 169 246 656 138 278 2 363	35 152  1 344 50 4	1	14: 11: 11: 11: 11: 11: 11: 11: 11: 11:	9 25 4 12 5 6 7 7 7 4 20 2 15 1 50 3 13 8 24 6 20	2 240 2 42 1 3 5 7 35 9 23 5 92 9 463 1 1 9 98	241 75  1 24 11 53 490 2 19  61	93 10 2 5 8 22 142 3 20	8 1 4 43 2 11 1	2 17 2 3 3 10	7 1 3 1 1 2 10 1 59 5 4 0 17 	30 1 7 1 3 2 2 2 1 13 4 57 2 3 72 2 29 42
Perjury		35311	29196	6115	2458	596 65	241	25973	5275	138	3 42	1 125	1276	363 79	43 148	7819	1685	218 145	3463	594 205	6 409	3608	571	25562	5542	26	2 899	2 1269	8578	11158 2	796 4	13 27	4. 440	168	1228 114
	Breach Navigation Act  Dog  Hawkers  Railway  Licensing  Chinese Restriction Act  Master and Servants  Impounding  Public School  Scamen's Laws  Crown Lands  Trespass  Sheep  Electoral  Tramway  Refusing to pay fares Disobeying a summons Contempt of Court  Stretched Court  Stre	34 6 11 72 80 2 17 1 32 331 1 1 5 48 27	66 9 70 64 17 32 831 1 1 5 48 27 1112 2 2 1 1 1 1 5 5	2 2 2 16	1 9 5 2 2 3 1 35	1 1 5 5 5 5 5 5 5 5 5 5 5 5 5 5 5 5 5 5	2	6 70 76 76 76 76 76 76 76 76 76 76 76 76 76	11 11       			22	6 1	66	17	5 1 19 19 21 		4 3 4 1	2 12 3 3		2 4 4    1  5 1 	3 2 9 19 1 1 1000 1  1  2 1   1 	32	3 77 611 45 11 9 311 231 1 1 1 1 1 1 2 2 1 1 1 1 2	2 2 9      		33	99 3 1 1 2 1 1 1 1 1 1 1 1 2 2 1 1 1 1 1 1	2 2 3 17 3 24 126 1 126 1 131 6 6 2 26 2 1 1 2 2	1 21 24 1 1 31 1 2 18 3 40 1 21 1 1 1 1 1 1	1 1 7 7 6	1		2 1 1 2 3 1 1 2 1 1 2 1 1 1 1 2 1 1 1 1	1 14 14 14 15 14 15 15 15 15 15 15 15 15 15 15 15 15 15
867 795 72 66 7 10 713 65 6 3 59 6 354 28 224 14 104 15 36 8 15 1 250 39 582 31 13 2 179 40 240 161 72 28 12 30 11 94 6	ı																																		

## APPREHENSIONS, &c .- continued.

No. 47 (continued).—RETURN showing the Religions of the persons apprehended by the New South Wales Police in the Year 1883.

	1	Police in	. ые	1 ear	1000	), 							
Offences.	Church of England.	Presbyterians.	Wesleyans.	Independents.	Baptists.	Other Protestants.	Roman Catholics.	Jews.	Pagans.	Other Persuasions.	. No Religion.	Religion unknown.	Total.
Offences against the Person.								L.	#4		4.		
Murder	5 14 69	2 1 9	1 1 		2	   2	8 4 7 80	1	. 4 1 1	2	12 ··1 7	::-	39 13 24 188
to commit  Rape  Assault with intent to commit rape  Carnally abusing girls under the age of 10 years  Attempt at  Carnally abusing girls between the ages of 10 and 12 years	9 - 22 3 2	3	2 1 	::			4 8 10 		1  		  	  1	14 19 36 3 2
Indecent assault Assault with intent to ravish and abuse Bigamy Concealing the birth of infants Assaults—aggravated Assaults—common Assaulting, resisting, or obstructing Police	20 1 10 7 27 294 395	2 1 1 4 45 77	2  1 16 13		8 2	   7	14 4 1 2 39 370 532	1 2 1 1 2	   3 13	18 11	2   2 14 17		41 5 14 10 77 782 1,071
Attempt to commit suicide	934	148	41	1	12	27	1102	9	39	28	58	5	2404
Robbery by persons armed Assault and robbery, and garrotting Assault with intent to commit robbery Burglary, and attempts Breaking into a dwelling, and attempts with intent to steal Breaking into a shop, warehouse, store, office, and attempts at, with intent to steal	18	2 1 3 2		  1	1	 1  1	6 48 9 14 7		<sub>1</sub>	 9  1	 2 2 2 2	:: :: :: ::	10 92 19 28 33
OFFENCES AGAINST PROPERTY WITHOUT VIOLENCE.	74	8	2	1	. 1	3	94		2	10	8		203
Cattle-stealing Horse-stealing Sheep-stealing Feloniously killing or wounding cattle or horses Having possession of stolen animal, or any	17 95 9 6	7 12 2		  	 	 1 	13 100 11 3	::	 2  4	<sub>1</sub>	 4 	 2 	37 218 20 15
part thereof Illegally using cattle or horses. Larceny—simple Larceny from a shop, dwelling, or other building Larceny from the person Larceny by bailee or servant. Embezziement	16 676 306 152 26 53	1 96 43 21 9	3 34 10 13	 2  	 6 9  1	1 33 10 2 1	5 22 560 309 185 23 32	10 9 3 1	21 12 1 1 1 2	1 13 1 1 1	2 16 4 4 3	 2 3 	17 41 1,469 716: 382 66 104
Fraud by agents, &c.  Obtaining goods or money by false pretences.  Illegal disposal of and possession of goods  Having housebreaking implements in possession Being unlawfully on premises  Being in a public place with intent to steal.  Accessory to felony	3 124 71 2 72 32 1	10 7 1 15 3	10 1  2	  1 	 .3 	4 3 3 4	68 80 3 74 23 2	 5 1 	  		 2  4 3	:: :: 1 ::	3 225 166 10 173 61 4
Arson, or attempts to commit, or setting fire to crops.  Careless use of fire Wilful or malicious damage to property Receiving stolen property Breach of Customs laws.	19 2 179 12	2 1 29 3	  7 2	:: :: ::	 1	  3 	19 3 222 9	 6 	 3 3 16		8	  3 	40 6 461 29 17
7	1880	272-	82	4	21	71	1766	37	67	18	51	11	4280
FORGERY AND OFFENCES AGAINST THE CURRENCY.  Forgery or uttering forged instruments  Coining, uttering, having, or putting off counterfeit coin	51	9 2			1		20	2			5		92
Offences against Good Order:	62		4		1		27				5		112
Furious or negligent driving or riding Drunkenness Drunkenness, habitual Drunkenness, with disorderly conduct Riotous or indecent behaviour Lunacy Using obscene, threatening, or abusive language Indecently exposing the person Being an idle and disorderly person Keeping a common brothel or disorderly house. Breach of Sunday Observance laws. Cruelty to animals Gambling Wife and child desertion Vagrancy, and persons taken charge of for protection Industrial Schools Act Deserting from lawful service Illegally pawning Other offences against Police Acts	30 6,828 4,794 507 315 1,932 81 1 6 67 49 160 814 129 184 1	1,676 7 357 85 77 416 85 13 8 9 26 123 21 34 3 3 3 3 2	3 337 1 48 26 11 78 16  3  6 24 9 8	2 16  5 1 3 8  1  1 		298 2 85 20 8 50 13  2  2  2	24 8,486 83 2,620 619 328 2,611 346 164 71 134 70 106 107	1 32 2 8 4 1 7 1 	1 31  2 6 13 2 1  10 60 		1 248 1 105 12 9 80 13 4  2 7 4	31 10 4 11 2 4 2 1	66 18,062 141 4,975 1,290 778 5,241 803 266 4 183 163 208 342 1,800 287 395 7
Perjury Breach Navigation Act , Dog ,, , Hawkers ,, , Railway ,, , Licensing ,,	210 4 14 2 8 24 21	2 6 10	    4 5			   2	192 6 18 4 1 34 42		  2 1		5 2		405 10 34 6 11 72 80

## APPREHENSIONS, &c.—continued.

No. 47 (continued).—Return showing the Religions of the persons apprehended by the New South Wales Police in the Year 1882.

Offences.	Church of England.	Presbyterians.	Wesleyans.	Independents.	Baptists.	Other Protestants.	Roman. Catholics.	Jews.	Pagans.	Other Persuasions.	No Religion.	Religion unknown.	Total.
Breach of Chinese Restriction Act  , Master and Servants , , Impounding , , Public School , , Seamen's Laws , , Crown Lands , , Trespass , , Sheep , , Electoral , , Tramway Refusing to pay fares Disobeying a summons Child-stealing Resisting and obstructing a bailiff Contempt of Court Sureties of the Peace Unwilling witnesses Tampering with a witness Failing to answer bail Accusing of crime Abduction Attempt to steal Breach of Gaol Regulations Having possession of a forged £5 note Offences not included in preceding	30 150 1 1 1 24 13 68  4 1 1 2 2 2 3	27 	3  1  1    	3 3		1	8 1 1 699 3 15 9 779, 1 1 1 2 1 1 1 1 2 1 16,935	2	2	111	5		2 17 1 32 331 1 1 1 5 48 27 161 1 1 7 2 2 2 1 1 1 1 2 2 3 3 1 1 1 1 2 1 1 1 1
GENERAL TOTAL	16,812	3,482	730	50	127	709	19,924	130	292	179	651	91	48,177

# PART III.

# TRADE AND COMMERCE.

## CONTENTS.

Number of Return,		Page.
48 49 50 51 52 53 54 55 56	Total Value in Sterling of the Imports and Exports of the Colony, from and to each Country  General Imports—Quantities and Values  *Decennial Return of the Quantities and Values of Articles Imported  *Decennial Return of the Quantities and Values of Articles Exported  Decennial Return of the Total Value of Imports into the Colony, distinguishing the Countries from whence Imported  Decennial Return of the Total Value of Exports from the Colony, distinguishing the Countries to which Exported  Decennial Return of the Total Value of Articles Exported, the produce or manufacture of the Colony, &c.  Decennial Return of Live Stock Imported into the Colony, Seaward and Overland—Number and Value  Decennial Return of Live Stock Exported, Seaward and Overland—the Produce of the	74,75 76 109 145 154 169 170 171
58	Colony—Number and Value  Decennial Return of the Quantity and Value of Wool Exported, Seaward and Overland—the Produce of the Colony	172 $172$
59	Decennial Return of the Quantity and Value of Tallow Exported, Seaward and Overland—the Produce of the Colony	172
60 61 62 63 64 65 66 67 68 69 70 71	Shipping— Vessels Inwards, distinguishing Steam from Sailing Vessels, and the Countries from whence arrived  "Nationality of "Decennial Return  Vessels Outwards, distinguishing Steam from Sailing Vessels, and the Countries to which departed "Nationality of "Ports from which departed "Decennial Return  Vessels Built and Registered—Description, with Number and Tonnage Decennial Return  Return of Stocks in Bonded Warehouses at the end of the year Revenue collected by the Customs during the years 1877 to 1883, inclusive	173 175 175 175 176 179 179 180 180 180 180

 $<sup>\</sup>boldsymbol{\ast}$  Exclusive of the Overland Trade from 1873 to 1876 inclusive.

## IMPORTS AND EXPORTS.

No. 48.—RETURN showing the Total Value in Sterling of the Imports and Exports of the Colony of of New South Wales, from and to each Country, in the Year 1883.

				•					Exports thereto.		-	
	c	ountrie	es.		2. 2.		al Imports erefrom.	Produce and Manufactures of the Colony.	British, Foreign, and other Colonial Produce and Manufacture.	Total.	Excess of Imports.	Excess of Exports.
		-		•							٠ .	
TT 20.1 370 1	•					ļ	£	£	£	£	£	£
United Kingo	lom	••	•••	٠. ٠	•••		,624,081	8,592,914	1,291,293	9,884,207	739,874	
	Britis	н Со	LONIES.					!	1			
Victoria	. •••			Sear Ove	ward rland	I,	,745,938 ,266,330	917,589	297,202 35,397	1,214,791 2,955,808	531,147	1,689,47
						3:	,012,268	3,838,000	332,599	4,170,599		1,158,33
Queensland		•	••	Sear Ove	ward .	2,	,301,715 87,159	427,464 134,852	1,317,350 58,166	1,744,814 193,018	556,901	105,859
						2	,388,874	562,316	1,375,516	1,937,832	451,042	
South Austral	lia	•	·• ···		ward .		436,787 404,322	110,149 781,187	76,382 1,365	186,531 782,552	250,256	378,230
							841,109	891,336	. 77,747	969,083	•••••	127,97
New Zealand		•••		Se	award.		583,056	242,970	115 657	358,627	224,429	
Tasmania							666,399	46,199	74,463	120,662	545,737	
Western Aust			•••	•••	. ,, .		1077	4,637	5,637	10,274	343737	10,27
Point de Galle	e						3,793		3,-37		3,793	
Hong Kong							229,093	186,232	22,473	208,705	20,388	
Mauritius	* • • •		•••	•••			117,780	17,666	1,839	19,505	98,275	<b></b>
Madras					,,			18,440	21	18,461		18,46
<b>A</b> den	•••	•••	•	•••	,, .		192	,2	30	32	160	<b></b>
Calcutta	•••	•••	•••	•••	"			183,416	116	183,532	······································	183,53
Ceylon		•••		•••	,,		6,447	2,456	. 85	2,541	3,906	
Bombay	•••	•••		•••	,,			105,548	220	105,768	•••••	105,76
Nagapatam	•••				,, .			2,847		2,847	•••••	2,84
Singapore	•••		•••	•••	"		33,886	43,175	140	43,315	••••••	9,42
Port Natal				•••	,, .			203		203	********	20
Fiji Islands	***	•••	•••		,, .		128,253	50,374	198,006	248,380		120,12
Norfolk Island	i	•••	•••		,, .		409	225	1,061	1,286		87
British Colum	bia		•••	•••	,, .		75,734	······		•••••	75,734	· · · • • • · · ·
Cape Town	•••	•••	•••	:	?	:-	io	******			10	
India	•••	•••	•••		,, .		108,154	1 /***	• • • • • • • • • • • • • • • • • • •	· · · · · · · · · · · · · · · · · · ·	108,154	*******
Rangoon	***	•••	•••	•••	"			7,434	***************************************	7,434	·····	7,43
Burmah	•••	•••	•••	•••	ÿ ·	:-	;	825		825	********	82
Lord Howe Is	land	•••		•••	. <b>"</b>		30				30	*******
Malta	•••			•••	" .		, 800		,,		800	
	T	otal	Seaw Over	ard land		6,	438,476 757,811	2,367,851 3,836,450	2,110,682 94,928	4,478,533 3,931,378	1,959,943 	2,173,56
	Total :	Britisl	h Coloni	es .		8,	196,287	6,204,301	2,205,610	8,409,911		213,62
						1			<b></b>			

## IMPORTS AND EXPORTS—continued.

No. 48 (continued).—RETURN of the IMPORTS and EXPORTS from and to each Country—continued.

									Exports thereto.		_	
	Ď	ountrie:	s.	•		,	Total Imports therefrom.	Produce and Manufactures of the Colony.	British, Foreign, and other Colonial Produce and Manufacture.	Total.	Excess of Imports.	Excess of Export
For F	TON S	n's mme	(80	award).			£	£	£	<b>£</b>	£	£
PORE		PATES	(Dea	awaru).			, æ		. 35	J.	, D	
France				•••			211,722	15,851	8,935	24,786	186,936	
Germany	•. •		•••	•••	•••	•••	- 213,709	***********	•••••		213,709	
Belgium			• • •	•••	•••	•••	31,162			•••••	31,162	
Norway			•••	•••	•••	•••	42,815			**********	42,815	,
Sweden				•••	•••	•••	7,961			······································	7,961	•••••
	- 1	Franc		•••	•••	•••		797,618	14,336		******	
TT .''. 1 Ct. t.		tland . v York		•••	•••	•••		9,122		00-		•••••
United States	1			· •••	•••	•••	922,574	4,220	1,330	872,983	49,591	
	1		• • •	•••	•••	•••		42,847	2,860		********	******
China	-		•••		•••	•••	1-	650	**************************************	نا	000 050	
,	• •		•••	•••	•••	•••	259,108 115,706	20,841	510	21,351	237,757 68,370	•••••
Java New Caledon			•••	•••	•••	•••	152,096	45,392	1,944	47,336 212,528		60.4
South Sea Isl			•••	•••	•••	•••		54,442 18,126	66,202	84;328		60,4 44,9
Honolulu				•••	***	•••	39,347 303	60,214	3,617	63,831		63,5
Japan .:				•••	•••	•••	5,900	2,676	300	2,976	2,924	
Bremen			•••		•••	•••	5,900	350		350		3
Chili			···		•••	•••		24,574		24,574		24,5
Manilla			•••	***		•••	131,066	21,298		21,298	109,768	,
Venice			···		•••	•••	132,000	700	118	818		8'1
Buenos Ayre						•••		2,590		2,590		2,5
Antwerp .:						-		160,310	80	160,390		160,3
Mexico				•••	•••			3,790		3,790		3,7
Bankok			•••		•••	•••		1,273		1,273		1,2
Rotterdam				•••				15,390		15,390	••••	15,3
Italy					•••	•••	85				85	
Saigon (Coch	nin Chi	na) .	•••	•		•••		160		160		;
Panama				•••		•••	ii.,	2,303		2,303		.2,3
Humboldt B	ay .			•••				832		832		8
Peru				•••				7,865		7,865	•••••	7,8
Guam			•••	***	•••	•••		1,109		ì;to9		1,1
Hamburg		•	•••	•••	•••	•••		6,917	680	7,597		7,5
Egypt			•••	• • •		•••	3,535		!::		3,535	
Penang			•••	•••	•••	• • •	2,700				2,700	<b></b>
Diego Garcia	•		•••	•••	•••	•••		1,410		1,410		1,4
Genoa	• •		•••	•••	•••	•••	•••••	1,238	50	1,288		1,2
Amsterdam			•••	•••	•••	•••		4,372		4,372	••••	4,3
San Diego		•	•••	•••	•••	••:		1,768	**********	1,768	••••••	1,7
Padang	• •	•	•••	***	•••	•••		2,404		2,404	********	2,4
Trieste	• . • .	•	•••	•••	•••				200	200		
	Total	Forei	gn S	Štates	•••	•••	2,139,789	1,332,652	259,248	1;591;900	547,889	
		m. e r	( 8	Seaward			19,202,346	12,293,417	3,661,223	15,954,640	3,247,706	<b></b>
		Total	10	Overland			1;757,811	3,836,450	94,928	3,931,378		2,173,5
	Genei	RAL TO	OTAI	; 5		,	20,960,157	16,129,867	3,756,151	19,886,018	1,074,139	•••••
								,	1			
							I	Ī	1		i	I

## IMPORTS.

No. 49.—GENERAL IMPORTS into the Colony, in the Year 1883.

Articles.	Countries	Importation	s.	Entered for		ıty.
AI licies.	whence Imported.	Quantities.	Value.	Home Consumption.	Gross Amount received.	Rate, and when imposed
			£		£ s. d.	at Wie Ne
٠٠,	Great Britain	•			£ 8. d.	34 Vic. No. 21
	Victoria	1	11,230	•		
	Queensland South Australia	· I "	13 260	, ,		
Acids	United States	1 "	170			
	New Caledonia Fiji	"	28			
Ų	Germany		94			
		1,720 cases	12,851	***************	•••••	Free.
ſ	Great Britain		8,079			•
	Victoria Queensland		3,788			
Aerated Waters and	South Australia	897 "	1,079		•	
other Summer { Beverages.	Tasmania New Zealand	1 . "	5 7			
	United States	` 156 ,,	324			
, .	France Germany	l 6 "	370		,	
	-	11,096 pkgs.	13,864		•••••	Free.
· .	Great Britain	6,310 pkgs.	58,288			
	Victoria South Australia	3,176 "	35,858	,		İ
Agricultural Imple:	Queensland		5,515 147	Ì		
ments.	New Zealand Hong Kong	177 "	937			4
	United States	3,249 ,,	19,211	Ì		1
	Germany		104			-
		13,582 pkgs.	120,075		. *************************************	Free.
(	Great Britain Victoria		1,316			
Anchors }	New Zealand	ı,	15			
	Germany	1,002 No.	1,398		٠	Free.
Antimony Ore	Queensland	ri ton.	16		**********	Free.
					**********	rree.
. [	Great Britain Victoria	9,276	202,806 110,936	2		
	South Australia	408 "	8,995		•	
11	Tasmania	125 "	2,742 968			
. []	New Zealand Hong Kong	ă	2,301 967	[·		
Apparel, Wearing	Honolulu	ı "	10	,		
-	Fiji United States	1 "	295 563		,	
,	South Sea Islands China	16 ,,	90 346			
İ	New Caledonia	7 ,, -	53			ļ
.	France Belgium	81 ,,	5,660 915		. •	
Ų	Germany	1 "	770		,	
		15,793 pkgs.	338,417		••••••••••••	Free.
. (	Great Britain Victoria		27,367			,
	South Australia	28 ,,	1,687 386			
.	Queensland New Zealand	2 "	214 122			
%, Guns	Fiji	14 "	170			
g Guns {	United States Hong Kong		1,211 160			
▼	New Caledonia	2 ,,	16			
.	France Belgium		52 1,123	.		,
, , , , , , , , , , , , , , , , , , , ,				i 1		i
	Germany	184 "	2,433		•	

Auticica		Countries	Importation	3.	T-410	Duty.	
	Articles.	whence Imported.	Quantities.	Value.	Entered for Home Consumption.	Gross Amount received.	Rate, and when imported:
				£		£ s. d.	34 Vic. No. 21.
	Gun-caps {	Great Britain Victoria	209 cases	4,592 11			
	(	South Australia Germany	16 ,, 119 ,,	67 1,573			
d.			346 cases	6,243			Free.
Arms and Ammunition—contd.		Great Britain Victoria	669 cases	7,041			
ioi.		South Australia	42 ,, 55 ,, 36 ,,	154 324 - 27	•		
l in	Cartridges	Fiji Hong Kong	30 ,, I ,, 4 ,,	12 30			
Amı		United States South Sea Islands	72. " I "	326 7		•	,
and		Germany	33 ,,	370		٠	
Arms	-		913 cases	8,291	***************************************	••••••••	Free.
	Shot {	Great Britain Victoria	6,066 cwt. 3 <sup>2</sup> 5 "	7,290 555			
	)	South Australia Queensland	127 ,, 18 ,,	. 182 . 36			
			6,536 cwt.	8,063	6,464 cwt.	1,616 0 0	5s. per cwt.
	Swords {	Great Britain Germany	, 4 cases	31 20	. ,		17 Mar., 1871.
			5 cases	51	***************************************	***********	Free.
	· ·	Great Britain	38 cwt.	72	<u>-</u>		·
		Victoria South Australia	92 ,,	153 10		•	
Arro	wroot {	Queensland New Zealand	1,906 ,, 20 ,,	3,949		•	
		Hong Kong China South Sea Islands	80 ,,	116 47 226			
	. <sup>i</sup>	Honolulu	107 ,, 41 ,,	60			
			2,329 cwt.	4,661	•••••	*************	Free.
		Great Britain Victoria	955 doz. 30,847 ,,	399 11,678	,		
Bags	and Sacks	South Australia Queensland	9,288 ,, 395 ,,	3,954 156			
		Tasmania India		68 29,705			
	Υ,	Germany	10 .,,	45,966	86,580 doz.	4,329 0 0	is. per doz.
	, .	Great Britain	5,263 doz.	2,014	,	יי עייניד ∨. ע	17 Mar., 1871.
Bow.	, Gunny {	Victoria South Australia	3,490 ,, 1,500 ,,	777 33 <sup>2</sup>			
Tags.	, Gumy {	Queensland New Zealand	9 " 1,500 "	625			
	U	India	10,916 ,,	3,180			
		Victoria	22,678 doz.	6,930 8,240	17,280 doz.	432 0 0	6d. per dozen. 17 Mar., 1871.
Bark		Tasmania	921 tons 3,513 ,, 2 ,,	31,302			
	Ų	New Zealand	35 "	340			
,	•		4,471 tons	39,895		*********	Free.
		Great Britain Victoria	337 pkgs.	- 3,034 986			
		South Australia Queensland	47 ,,	90 3		-	,
Bask wa	ets and Basket-	Tasmania Hong Kong	1,135 ,, 9,57 <sup>2</sup> ,,	827 2,136	,		
		Singapore China	3,671 ,, 3 <u>5</u> ,,	864 86			,
,	,.	United States Java	6 ,, 1,337 ,,	15			
-	Ų	Germany	21 ,,	354			Timos
			16,281 pkgs.	8,515	*************	······································	Free.

	Countries	Importations	3.	Entered for .	Du	ty.
Articles.	Countries 11.1 whence Imported.	Quantities.	Value.	Home Consumption.	Gross Amount received.	Rate, and when imposed.
Bêche de mer $\; \Bigg \{ \;$	Victoria New Zealand Fiji South Sea Islands New Caledonia	30 ;, 2 ,,	£ 20 20 615 2,275 150		£ s. d.	34 Vic. No. 21.
Beer in Bottle {	Great Britain Victoria South Australia Queensland New Zealand Fiji United States Belgium Germany	434 tons  951,892 gallons 45,528 " 21,195 " 1,973 " 558 " 160 " 4,125 " 816 " 46,536 "	3,080 203,833 11,588 5,451 439 117 30 955 134 10,328			Free.
Beer in Wood {	Great Britain Victoria South Australia Queensland Tasmania New Zealand United States Germany	1,072,783 gallons 451,932 gallons 38,516 ,, 25,129 ,, 1,111 ,, 503 `,, 618 ,, 12 ,, 509 ;;	232,875 51,384 3,855 2,167 159 62 44 2 58	937,653 gallons	35;162 0 0.	9d. per gallon. 9 Mar., 1871.
Biscuits {	Great Britain Victoria South Australia Queensland New Zealand Germany	518,330 gallons  60,718 lbs. 358,493 " 23,443 " 1,597 " 140 " 535 "	57,731 1,254 10,069 746 52 8 21	472,400 ,,	11,810 <b>0 0</b>	6d. per gallon. 9 Mar., 1871.
Blacking $\left\{  ight.$	Great Britain Victoria South Australia Queensland United States New Caledonia France	1,669 pkgs. 469 ; 22 ; 13 ;; 1,736 ; 3 ;; 1 ;;	6,349 1,068 36 16 3,678 6 38	417,600 lbs.	1;740 ò o	id. per lb. 17 Mar., 1871.
Ëlùe {	Great Britain Victoria South Australia Queensland New Caledonia	3,913 pkgs.  206,244 lbs. 62,571 ;; 2,191 ;; 288 ;; 560 ;;  271,854 lbs.	5,654 1,880 79 13 10 7,636	301,200 lbs.	1;255 0 0	Free,
Boats {	Great Britain Victoria South Australia Queensland Tasmania New Zealand United States Belgium	14 No. 15 ,, 5 ,, 3 ,, 2 ,, 1 ,, 5 ,,	1;082 902 111 99 35 60 22 500		. 33	17 Mar., 1871.
$\left\{egin{align*} & & & \\ & & \\ & & & \\ & $	Victoria South Australia Queensland	4,000 ,,	2,811 327 15 696 1,038	-		Free.
Fire {	Great Britain Victoria South Australia Norway	747,893 No. 1,750 ,, 1,000 ,,	3,571 20 10 12 3,613	-		Free.

er in ig de dien en en gebruik in de de de de de de de de de de de de de	Countries	Importation	s.	Entered for	Duty.	
Artieleş.	whence Imported.	Quantities.	Value.	Home Consumption.	Gross Amount received.	Rate, and when imposed
Brushware $\left\{ \begin{array}{ccc} & & & & & & & \\ & & & & & & \\ & & & & $	Great Britain Victoria South Australia Queensland Hong Kong China United States Germany France	1,353 pkgs. 562 " 143 " 5 " 30 " 11 " 999 " 12 " 7 "	£ 31,236 2,731 620 34 229 49 7,360 331 269		£ s. đ.	34 Vic. No. 21
ſ	Great Britain	3,122 pkgs.	42,859			Free.
Butter {	Victoria South Australia Queensland Tasmania New Zealand Fiji United States New Caledonia France Germany	6,913 " 665 " 84 " 225 " 6,688 " 11 " 964 " 3 " 1 "	34,882 3,715 585 1,369 38,066 58 5,630 24 3			
		16,192 cwt.	88,860		•••	Free.
Candles {	Great Britain Victoria South Australia Queensland Fiji Hong Kong	1,473,502 lbs. 358,250 ,, 161,050 ,, 44,144 ,, 25 ,, 1,742 ,,	44,599 12,494 5,885 1,436 1			
	China	190 ,, 150 ,, 58,550 ,, 104,236 ,,	18 6 2,026 3,310 	2,364,000 lbs.		
Carriages	Great Britain Victoria South Australia Queensland Tasmania New Zealand United States New Caledonia Germany	43 No. 89 ", 10 ", 8 ", 14 ", 664 ", 1 ",	5,841 4,168 316 406 30 590 30,686 50 50	2,304,000 IDS.	9,850 0 0	id. per lb. 17 Mar., 1871.
Carriage-makers' Materials.	Great Britain Victoria South Australia	831 No.  29 pkgs.  1,153 ",1 100 ",	42,137 1,295 2,417 135			Free.
	United States  Great Britain Victoria	3,951 ,, 5,233 pkgs. 21 No. 117 ,,	21,921 25,768 706 2,983		;;;;;;;;;;;;;;;;;;;;;;;;;;;;;;;;;;;;;;	Free.
Carts and Waggons {	South Australia Queensland	20 ,, 6 ,, 2 ,, 3 ,, 155 ,,	642 96 37 138 5,057			
Çement {	Great Britain Victoria' South Australia Queensland New Zealand New Caledonia France Germany	324 No.  111,900 barrels 3,432 ,, 2,104 ,, 1,068 ,, 1,500 ,, 184 ,, 195 ,, 16,513 ,,	9,659 91,653 3,118 1,886 3,197 1,180 150 150 13,924	······································		Free.
Chain Cables {	Great Britain Victoria New Zealand	136,896 barrels  166 tons 2 ,, 2 ,,	2,636 39 25	140,830 barrels	14,083 o o	28. per barrel. 17 Mar., 1871.
		170 tons	2,700		1	Free.

		Importations	3.		, Du	ıty.
Articles.	Countries whence Imported.	Quantities.	Value.	Entered for Home Consumption.	Gross Amount received.	Rate, and when imposed.
Cheese	Great Britain Victoria South Australia Queensland Tasmania New Zealand United States	62,811 lbs. 36,318 ,, 23,509 ,, 282 ,, 260 ,, 26,086 ,, 514 ,,	£ 3,402 1,527 1,104 18 12 1,174 28		£ s. d.	34 Vic. No. 21.
	China  New Caledonia  France  Belgium  Germany	337 " 1,055 " 3,117 "	1 7 127 166 476			
Chicory {	Great Britain Victoria Belgium	161,753 lbs. 259,476 lbs. 2,250 ,, 5,600 ,,	2,741 40 50	135,720 lbs.	1,131 0 0	2d. per lb. 17 Mar., 1871.
Chinese Goods {	Victoria	267,326 lbs. 347 Pkgs.	2,831	266,640 lbs.	3,333 ° °	3d. per lb. 9 March, 1871.
Chinese Goods {	South Australia Queensland	8 ,, 45 ,, 400 pkgs.	638			Free.
Chocolate and Cocoa	Great Britain Victoria South Australia Queensland Tasmania New Zealand New Caledonia France	337,832 lbs. 18,157 ,, 8,529 ,, 1,967 ,, 180 ,, 394 ,, 336 ,, 5,170 ,,	22,610 1,226 572 97 33 30 30 454			
	Germany	1,666 ,, 374,231 lbs.	25,132	338,880 lbs.	4,236 0 0	3d. per lb. 17 Mar., 1871.
Chromite Ore	New Caledonia	1,805 tons	9,130	· -		Free.
Cobalt Ore	New Caledonia  Victoria Queensland  New Zealand  Fiji  South Sea Islands  New Caledonia	80 No. 3,000 " 30,698 ", 260,892 ", 8,488 ", 2,575 "	2,230 3 10 201 1,219 41 18		······································	Free.
		305,733 No. Tons'ewt. qrs. lbs.	1,492			Free.
Coffee	Great Britain Victoria South Australia Ceylon Hong Kong Fiji Aden Singapore New Caledonia South Sea Islands United States Queensland	78 7 2 10 19 15 2 3 7 19 2 10 0 1 0 0 9 19 2 13 0 11 1 21 0 0 3 24 47 17 3 18	2,721 5,251 1,618 5,690 1,230 695 6 1,060 49 5 5,220 3,435			
		304 7 0 18	26,980	584,400 lbs.	7,305 0 0	3d. per lb. 9 Mar., 1871.
Gold {	Victoria South Australia Queensland United States	7 " 9 "	405,000 7,809 21,250 10		-	
Coin	Great Britain Victoria South Australia Queensland Tasmania New Zealand Fiji United States	4 " 5 " 4 " 3 " 7 " 3 " " 3 " "	434,069 45,000 3,600 530 1,350 1,600 1,640 951 1,245			Free.
		143 boxes	55,916			Free.

	Countries	Importation	S.	Turkens de su	Du	ıty.
Articles.	whence Imported.	Quantities.	Value.	Entered for Home Consumption.	Gross Amount received.	Rate, and when imposed.
$\begin{array}{cccc} \text{CoinCopper} & \dots \Big\{ \end{array}$	Great Britain Queensland	150 boxes	£ 1,500 2		£ s. d.	34 Vic. No. 21:
-		151 boxes	1,502	************	, <b>, , , , , , , , , , , , , , , , , , </b>	Free.
Confectionery {	Great Britain Victoria South Australia Queensland	193,227 lbs. 221,858 ,, 23,661 ,, 1,528 ,,	9,607 6,419 782 80			·
	China United States France	360 ,, 1,560 ,, 5,524 ,,	15 107 477			
		447,718 lbs.	17,487	438,400 lbs.	2,740 0 0	1½d. per lb. 17 March, 1871.
Copper, Refined	Victoria	á tons	, 135			Free.
Copper Ore $\ldots$ $\bigg\{$	South Australia New Zealand New Caledonia	15,375 tons 27 ,, 2,786 ,,	146,430 270 27,390			
		18,188 tons	174,090	***************************************		Free.
Copra {	Queensland Fiji South Sea Islands New Caledonia	31 tons 144 ,, 2,223 ,, 1,363 ,,	390 1,691 31,236 19,885			
-		3,761 tons .	53,202		************	Free.
	Great Britain Victoria Queensland Tasmania	10,439 cwt. 4,285 ,, 40 ,, 4 ,,	37,646 13,773 149 15			
Cordage and Rope	New Zealand Point de Galle India United States New Caledonia	607 ,, 630 ,, 968 ,, 193 ,,	1,171 1,130 1,580 438 16			
-	France Germany	4 ,, 19 ,, 177 ,,	235			•
	a	17,366 cwt.	56,235	19,120 cwt.	1,914 0 0	28. per cwt. 17 Mar., 1871.
Corks and Bungs	Great Britain Victoria South Australia Queensland United States France Germany	1,715 bales 210 ,, 46 ,, 8 ,, 43 ,, 2 ,, 6 ,,	15,724 1,761 403 30 368 40 83			
		2,030 bales	18,409	•••••••		Free.
Cotton (Raw) {	Victoria Queensland New Zealand Fiji New Caledonia	59 bales 1 ,, 8 ,, 969 ,, 8 ,,	311 3 138 12,649 50			
		1,045 bales	13,151		······································	Free.
	Great Britain Victoria South Australia Queensland New Zealand	1,158 cases 91 ,, 95 ,, 4 ,,	57,423 1,190 741 80 83			
Cutlery	Fiji Hong Kong United States	5 ,, 2 ,, 1 ,, 17 ,,	60			
	New Caledonia France Belgium Germany	1 ,, 11 ,, 1 ,, 9 ,,	657 100 405			F
(	Great Britain	1,395 cases 376,817 lbs.	4,060	***************************************	***************************************	Free.
Dates {	Victoria South Australia Hong Kong India Singapore China	51,462 ,, 11,882 ,, 4,527 ,, 12,228 ,, 75,886 ,, 2,182 ,,	935 121 121 150 970 50			
. <u>.</u>	France	6,186 ,, 541,140 lbs.	50 80 6,487	555,120 lbs.	2,313 0 0	1d. per lb. 17 Mar., 1871.

		mportation	S.		D	uty.
Articles.	Countries whence Imported.	Quantities.	Value.	Entered for Home Consumption.	Gross Amount received.	Rate, and when imposed.
Doors {	Great Britain Victoria South Australia Queensland New Zealand United States	1,701 No. 1,729 ,, 1,049 ,, 36 ,, 8,266 ,, 39,801 ,,	£ 1,136 1,262 1,147 32 5,951 23,214	N.	. ·	34 Vic. No. 21.
	Great Britain Victoria South Australia Queensland Tasmania New Zealand Fiji	83,488 pkgs. 14,618 ,, 1,182 ,, 738 ,, 76 ,, 113 ,, 17 ,,	32,742 3,371,112 322,650 36,036 28,229 1,896 3,891 239	51,900 No.	2,595 O O	18. each. 17 Mar., 1871.
Drapery {	Hong Kong India China United States South Sea Islands Honolulu Mauritius New Caledonia France Belgium Germany	454 " 7 " 33 " 172 " 9 " 2 " 1 " 58 " 1,466 " 133 "	11,355 75 1,555 4,304 142 120 80 1,079 72,428 7,195 13,004			
		102,866 pkgs.	3,875,390	-	***************************************	Free.
Drugs, Medicines, &c.	Great Britain Victoria South Australia Queensland Tasmania New Zealand Fiji Hong Kong China United States South Sea Islands New Caledonia France	24,834 pkgs. 9,217 " 972 " 207 " 23 " 87 " 5 " 495 " 109 " 3,127 " 3 " 9 "	156,731 31,526 5,352 1,320 70 363 26 2,423 614 17,878 60 34			
	Belgium Germany  Great Britain	10 ,, 1,124 ,, 40,294 pkgs. 22,266 pkgs.	220,470	- - -		Free.
Earthenware and China.	Victoria South Australia Queensland Tasmania New Zealand Hong Kong China United States New Caledonia France Belgium Germany	2,894 ", 1,078 ", 34 ", 2 ", 3 ", 682 ", 53 ", 278 ", 3 ", 33 ", 14 ", 136 ",	11,568 1,796 303 75 127 10 2,617 172 577 9 435 265 1,642			
	Great Britain	27,500 pkgs.	135,917			Free.
Felt {	Victoria South Australia	16 ,,	3,753 455 35	-	_	
Fibre {	Great Britain Victoria South Australia Queensland New Zealand Fiji Point de Galle United States New Caledonia	1,027 bales  355 bales  14 ,,  1 ,,  2,531 ,,  55 ,,  1,668 ,,  3,200 ,,  4 ,,  1,807 ,,	4,243 175 58 20 943 143 458 905 20 1,733			Free.
		9,635 bales	4,455	<u> </u>		Free.

		T	-	1	· n.	
Articles.	Countries	Importations	S.	Entered for	Dt	ıty.
Al actes.	whence Imported.	Quantities.	Value.	Home Consumption.	Gross Amount received.	Rate, and when imposed.
			£		£ s. d.	34 Vic. No. 21.
TX:	Great Britain	96 pkgs.	730			34
Fireworks	Hong Kong China	, ,,,,,,,,,,,,,,,,,,,,,,,,,,,,,,,,,,,,,	2,756		. :	:
			311	-		
		1,883 pkgs.	3,797	•••••••••••••••••••••••••••••••••••••••		Free.
	Great Britain	3,065,145 lbs.	93,128	ŀ		
	Victoria	176,587 ,,	7,055	-	-	
·	South Australia Queensland		4,148 451			,
	Tasmania	50 ,,	2			
	New Zealand Fiji	13,994 ,,	298 65			
Fish—Salt, Dried,	India	223 ,,	12			
and Preserved.	Hong Kong British Columbia	107,753 ,,	4,689			
,	China	1 2 2	705 522			
	United States	2,524,115 ,,	70,306			
	New Caledonia France	1 . 7 . 7	77 175		-	
	Germany	135 ,,	12			
	Norway	200 ,,	15			,
		6,083,168 lbs.	181,660	5,384,160 lbs.	22,434 0 0	1d. per. lb.
	C Charact Parity:	0.11				
1	Great Britain Victoria	80 bales	469 189			
Flax and Hemp	New Caledonia	-	280			
	Mauritius Manila	1	40			
		ļ	37,041			
		6,498 bales	38,019		•••••	Free.
1	Great Britain	1,607 pkgs.	22,449			
	Victoria	00 -	1,660			
Floor-cloth and Oil- cloth,	3   0	1 "	342			
CIOUII.	United States	1	214			
	France	1 -	83			
		1,877 pkgs.	24,750	- -		Free.
	Great Britain	60 tons				
-	Victoria	20,591 ,,	737 237,342			
•	South Australia	18,389 ,,	229,617			
Flour	Queensland	1 55. "	2,655 652	-		İ
	New Zealand	737 "	7,309		-	'
	New Caledonia United States	· ·	22 150			
			ļ	-		
		40,048 tons	478,484	-		Free.
	Great Britain	6044 40-	2.456			;
	Victoria	6,054 doz.	2,496 164			
(Bottled	South Australia	456 ,,	284			
Downed	Queensland   India	4 ,,	5			
	United States	20 ,,	. 12		:	[
	France	6 "	3	.	. 1	1 miles
		6,760 doz.	2,966	6,220 doz.	622 0 0	2s. per doz. qts. 1s. , pts.
'	Great Britain	Tons cwt. qrs. lbs.	700-	1		17 Mar., 1871.
	Victoria	2,097 13 1 23 405 17 2 25	73,352 15,446			
	South Australia	166 16 1 15	8,044			
	Queensland New Zealand	6 14 0 26	452 102			
Emit Data	Hong Kong	0 4 3 3	23			
Fruit   Dried	Malta   Aden		650 186			
	Egypt	86 12 3 3	3,535			
	United States	0 3 3 0	20 8,547			
	New Caledonia	0 19 2 26	58		] "	ľ
	France	28 14 3 17	1,847	_		
		3,006 2 2 0	112,262	6,071,640 lbs.	50,597 0 0	
<u>                                     </u>	<u>.</u>	<u>                                     </u>	<u> </u>	<u> </u>	l	17 Mar., 1871.

## STATISTICS—1883.

## ${\bf IMPORTS-} continued.$

		Importation	s.		Dı	ıty.
Articles.	Countries whence Imported.	Quantities.	Value.	Entered for Home Consumption.	Gross Amount received.	Rate, and when imposed
Fruit—contd.	Victoria South Australia Queensland Tasmania New Zealand Norfolk Island United States South Sea Islands New Caledonia China Fiji	47,405 pkgs.  864 " 7,901 " 182,231 " 4 " 50 " 8,028 " 2,307 " 10,282 " 12 " 126,309 "	# 18,006 504 4,744 65,221 3 5 4,389 347 2,363 10 20,052		£ s. d.	34 Vic. No. 21.
Fungus	New Zealand Fiji Hong Kong China	385,393 pkgs.  1,471 bales 13 ,, 59 ,, 3 ,,	6,301 11 242 16	-		Free.
	South Sea Islands New Caledonia Great Britain	1,711 bales 8,295 pkgs.	57 175 6,802			Free.
Furniture {	Victoria South Australia Queensland Tasmania New Zealand Hong Kong China United States South Sea Islands New Caledonia France Belgium	203 ", 5 ", 98 ", 1,459 ", 146 ", 10,985 ", 5 ", 60 ", 10 ",	27,676 6,267 1,428 9 764 1,374 126 23,516 400 77 633 165			
Fuze {	Great Britain Victoria South Australia Queensland Germany	27,742 pkgs.  669 casks 41 ,, 4 ,,, 2 ,,	14,993 247,526 5,702 374 42 10 91			Free.
Gas-fittings {	Great Britain Victoria United States	23 ,,	6,219 20,333 830 198	-		Free.
Ginger (Dried) {	Great Britain Victoria South Australia Queensland Fiji Hong Kong China	1,101 ,, 296 ,, 3,538 ,,	21,361 2,119 606 125 27 10 103 34	-		-
(Looking	Great Britain Victoria South Australia Queensland Germany	104,055 lbs.  494 cases 26 ,, 10 ,, 1 ,,	3,024 7,589 282 36 12 27	- 321,360 lbs. -	1,339 0 0	1d. per lb.
88   Plate }	Great Britain Victoria South Australia Germany	2 ,,	7,946 12,932 1,060 50 979	-		Free.
Window {	Great Britain Victoria South Australia New Zealand France Belgium Germany	15,810 boxes 438 ,, 87 ,, 1 ,, 2 ,, 21 ,,	24,898 1,360 216 2 35 96 345 26,961			Free.

 ${\bf IMPORTS-} continued.$ 

			Ġ.	Importations	,		Dı	ity.
Δ.	Articles.		Countries whence Imported.	Quantities.	Value.	Entered for Home Consumption.	Gross Amount received.	Rate, and when imposed.
					£	-	£ s. d.	34 Vic. No. 21.
Glasswa	are		Great Britain Victoria South Australia Queensland Tasmania New Zealand Fiji Hong Kong	13,554 pkgs.  1,410 ,,  3 <sup>2</sup> 5 ,,  271 ,,  9 ,,  16 ,,  4 ,,	54,044 4,787 1,327 434 27 3 55			
			United States South Sea Islands New Caledonia France Belgium Germany	791 ", 1 ", 3 ", 2 ", 20 ", 493 ",	2,518 17 16 89 2,363			
				16,901 pkgs.	65,699		***********	Free.
Glue	•••	{	Great Britain Victoria South Australia Queensland United States France	203 pkgs. 24 " 10 " 2 " 12 " 1 "	1,040 201 25 20 110 20	-		
				252 pkgs.	r,416		************	Free.
Gold	•••	{	Queensland New Zealand	167,100 ozs. 34,015 ,,	610,148 144,156			
				201,115 ozs.	754,304	******************		Free.
Gold-lo	eaf	{	Great Britain Germany	33 cases 6 ,,	1,943 950			T
	Barley	{	Victoria Tasmania New Zealand United States	39 cases  14,580 bushels 12,017 ,, 5,732 ,, 30,585 ,,	2,893 3,103 1,838 1,288 5,588	-		Free.
	Beans	{	Victoria New Zealand Tasmania New Caledonia	62,914 bushels 1,260 bushels 464 ,, 550 ,, 124 ,,	273 116 139 36	-		Free.
	Bran	}	Victoria South Australia Tasmania New Zealand		4,152 1,273 514	_		Free.
			New Zealand	322,895 ,, 426,128 bushels	18,613 	_		Free.
	Maize		Victoria Queensland South Australia	2,452 bushels 74,368 ,, 24 ,,	467 15,610 5	-		
-		. (	Fiji New Caledonia	745 » 37,33 <sup>8</sup> »	7,958	_		-
			Victoria	114,927 bushels	24,184	_ ·······	•	Free.
Grain	Oats	{	Victoria South Australia Tasmania New Zealand	33,119 ,, 45,530 ,,	18,420 5,789 6,213 58,718			
and Pulse	1		•	621,955 bushels	89,140	-		Free.
	Pease (Split Drie		Great Britain Victoria South Australia Queensland Tasmania New Zealand	145 ,, 156 ,, 130 ,, 451 ,,	1,789 83 . 349 96 287 95 650			
	ļ	Ĺ	India	3,805 barrels		-		Free.
				3,005 barrels	3,349			F166.

			Importation	s.	· ·	Duty.	
,	Articles.	Countries whence Imported.	Quantities.	. Value.	Entered for Home Consumption.	Gross Amount received.	Rate, and when imposed.
				£		£ s. d.	34 Vic. No. 21.
	$\left\{egin{array}{c} \mathbf{Pearl} \\ \mathbf{Barley} \end{array} ight.$	Great Britain Victoria South Australia New Zealand New Caledonia United States	175 "	684 407 239 161 1 40			Free.
Grain and Pulse—contd.	Pollard {	Victoria South Australia Queensland New Zealand New Caledonia	1,271 bushels 4,671 ,, 330 ,, 11,091 ,, 1,890 ,,	87 392 25 1,033 94			
Grain and	Sharps {	Victoria Tasmania New Zealand	19,253 bushels 1,168 bushels 393 " 17,311 ", 18,872 bushels	1,631 82 30 1,497		***************************************	Free.
	Wheat	Victoria South Australia Queensland Tasmania New Zealand India	154,561 bushels 36,777 ,, 179 ,, 11,969 ,, 43,565 ,, 48 ,,	38,794 9,195 43 3,062 9,576			
Grease		Great Britain Victoria South Australia Tasmania United States	83 ,,	823 <sup>-</sup> 190 52 20 1,496			Free.
Grinder	ry{	Great Britain Victoria South Australia Queensland New Zealand United States France Germany	1,502 pkgs. 229 ,, 29 ,, 4 ,, 3 ,, 1,419 ,, 2 ,, 44 ,,	2,581 28,883 3,594 123 10 85 4,059 193 580			Free.
Guano	*;; **;	Victoria	3,332 pkgs.	37,527	-		Free.
Gum	{	Great Britian Victoria South Australia Queensland New Zealand Hong Kong India New Caledonia	140 pkgs. 248 ,, 10 ,, 1 ,, 5 ,, 8 ,, 16 ,,	1,364 2,165 14 3 31 31 75 20			
			440 pkgs.	3,703		••••••	Free.
Hardwa	are {	Great Britain Victoria South Australia Queensland Tasmania New Zealand Fiji Hong Kong United States South Sea Islands New Caledonia France Belgium Germany	\$3,354 pkgs. 17,622 ,, 2,281 ,, 450 ,, 28  ,, 168  ,, 27  ,, 53  ,, 4  ,, 20,170  ,, 18  ,, 67  ,, 186  ,, 279  ,, 488  ,,	593,626 65,267 15,442 3,619 137 1,489 104 146 9 102,001 63 334 1,578 2,805 7,002			-
İ		•	125,195 pkgs.	793,622		••••••	Free.

	Countries	Importation	ıs.	Fortunal form	Du	ıty.
Articles.	whence Imported.	Quantities.	Value.	Home Consumption.	Gross Amount received.	Rate, and when imposed.
			£		£ s. d.	34 Vic. No. 21.
Hay	Victoria South Australia Queensland	20,246 tons 2,084 ,, 27 ,,	107,970 13,030 162		j b	
	Tasmania New Zealand New Caledonia	522 ,, 16 ,, 16 ,,	1,800 79 60			
	_	22,911 tons	123,101	***************************************		Free.
Hoofs and Bones $\left. \left\{ \right. \right. \right.$	Victoria Queensland Fiji	22 cwt. 4,489 ,, 79 ,,	10 1,758 37		,	_
	New Caledonia	119 ,,.	64	_	. ~	
	Great Britain	4,709 cwt.	1,869			Free.
Hops	Victoria South Australia Queensland	160,592 lbs. 79,243 ,, 9,025 ,, 1,860 ,,	20,824 12,961 1,361 96	•		
110ps	Tasmania New Zealand United States Germany	275,990 ,, 209,586 ,, 109,901 ,, 22,658 ,,	40,568 34,710 10,891 1,699			
	-	868,8 <sub>55</sub> lbs.	123,110	712,960 lbs.	8,912 0 0	3d. per lb.
- Horns	Victoria Queensland Tasmania	450 No. 140,410 ,, 7,000 ,,	5 1,459 75			17,3141011,1071.
	New Zealand Fiji New Caledonia	8,100 ,, 2,800 ,, 2,450 ,,	100 27 23			
	-	161,210 No.	1,689	**************		Free.
. (	Great Britain Victoria South Australia	553 pkgs. 59 "	14,484			
India-rubber Goods	Queensland United States	, <sup>14</sup> ,, 3 ,, 94 ,,	105 14 1,226			
Ĺ	France Germany	26 ,, 8 ,,	868 391	,	,	<u> </u>
		757 pkgs.	17,556	***************************************	*************	Free.
	Great Britain Victoria South Australia	2,677 cases 448 ,,	101,706 14,083			
	Queensland Tasmania	46 ,, 74 ,, 4 ,,	1,360 2,107 130			
(Musical	New Zealand Fiji	50 <i>"</i> ,	955 51			
	Cape Town United States New Caledonia	753 "	18,194			:
	France Belgium	3 » 4 » 11 »,	37 174 470			
ا ا	Germany	826 ,,	28,670	-	•	_
ents.	Great Britain	4,900 cases 63 cases	2,610		***************************************	Free.
Instruments, Optical	Victoria South Australia	24 ,, I ,,	583 3	,		
operes	Queensland France	ı " 7 »	37 520			
	Germany	y cases	3,757			Free.
1	Great Britain	308 cases	16,875			
	Victoria South Australia Queensland	128 ,, 5 ,, 12 ,,	3,297 ,23 148			
Scientific	New Zealand	5 ,, 12 ,,	148 31 91			
	United States New Caledonia France	13 ,, 3 ,, 5 ,,	165 35 114	•		
	-	491 cases	20,779	-	······································	Free.
l	1		<u> </u>		· ·	· · · · · · · · · · · · · · · · · · ·

## STATISTICS—1883.

		Countries.	Importations	i.	Entered for	Dı	ıty.
	Articles.	whence Imported.	Quantities.	Value.	Home Consumption.	Gross Amount received.	Rate, and when imposed.
Instru- ments.		Great Britain Victoria	104 cases 32 ,,	£ 3,914 524		£ в. d.	34 Vic. No. 21.
In	Surgical	South Australia Queensland United States Germany	I ;; 2 ;; 12 ;; 10 ;;	5 20 511 523			` .
,			161 cases	5,497		*****	Free.
	Castings	Great Britain Victoria South Australia Queensland United States France	2,779 tons  219 ,,  16 ,,  1 ,,  169 ,,  7 ,,	42,079 2,820 437 46 3,896 148	•		
	•		3,191 tons	49,426			Free.
	Galvanized {	Great Britain Victoria South Australia Queensland France Germany	16,645 tons 667 ,, 517 ,, 39 ,, 13 ,, 44 ,,	335,738 15,056 12,702 1,171 250 796		,	-
			17,925 tons	365,713	16,906 tons	33,812 0 0	40s. per ton. 17 Mar., 1871.
	Galvanized Manu- factures	Great Britain Victoria South Australia Queensland United States South Sea Islands Germany	357 tons 97 " 47 " 1 " 4 " 4 "	12,106 4,589 2,152 36 52 120 40	·		17 22011, 10711
ľ			509 tons	19,095	14,340 cwt.	2,151 0 0	3s. per cwt.
	Old	Great Britain Victoria South Australia Queensland	58 tons 20 ,, 35‡ ,,	259 80 1,405 596			17 Mar., 1871.
Iron		Tasmania New Zeuland Fiji New Caledonia	43 " 72 " 40 " 1 ",	142 204 40 4			
			759 tons	2,730			Frec.
	$oxed{ ext{Pipes}} \dots igg\{$	Great Britain Victoria South Australia Franco Germany	7,436 tons 188 ,, 47 ,, 20 ,,	55,890 2,638 1,113 400 27		,	
			7,693 tons	60,068	-		Free.
	Tanks	Great Britain Victoria South Australia Queensland New Zealand	963 ,, 608 ,,	4,308 926 3,450 2,321 91			
	1	-	2,929 No.	11,096	-		Free.
	Wire, Plain	Great Britain Victoria South Australia Queensland New Zealand United States Belgium Germany	1,530 ,, 1,699 ,, 14 ,, 9 ,, 2 ,, 420 ,,	77,302 22,999 27,673 276 146 30 5,222 2,051			
			10,672 tons	135,699	8,558 tons	8,558 0 0	20s. per ton.
	Wire, Galvanized	Great Britain Victoria South Australia Queensland Germany	45 » 3 » 13 »	5,675 857 94 246 205			17 Mar., 1871.
			. 318 tons	7,077	Included in galvanized iron.		-

	Importations.		s.	7. 10	Duty.	
Articles.	whence Imported.	Quantities.	Value.	Entered for Home Consumption.	Gross Amount received.	Rate, and when imposed.
Iron and Steel	Great Britain Victoria South Australia Queensland Tasmania Honolulu United States New Caledonia France Norway Belgium Germany	27,737 tons 1,018 " 272 " 355 " 370 " 2 " 2 " 100 " 100 " 22 " 592 "	£ 257,568 11,205 4,209 1,843 2,916 16 99 41,506 450 170 5,798		£ s d.	34 Vic. No. 21
Jams and Jellies $\dots igg\{$	Great Britain Victoria South Australia Queensland Tasmania New Zealand India Hong Kong United States France	30,677¼ tons  1,112,606 lbs. 505,954 " 584,588 " 7,366 " 2,097,091 " 186 " 624 " 1,896 " 394 "	285,784 17,346 12,931 16,703 256 59,292 10 25 10 57 17			Free.
	Great Britain	4,310,945 lbs. 605 pkgs.	106,647	3,385,200 lbs.	14,105 0 0	1d. per lb. 17 Mar., 1871.
Jewellery {	Victoria South Australia Queensland Tasmania New Zcaland Hong Kong United States South Sea Islands New Caledonia France Germany	193 ", 18 4", 23 ", 1 ", 16 ", 1 ", 17 ", 1 ", 2 ", 1 ",	30,753 6,538 3,433 10 4,674 40 627 30 525 80			
		879 pkgs.	183.724	-		Free.
Lampwarc {	Great Britain Victoria  Victoria  South Australia Queensland  New Zealand  Fiji  Hong Kong  United States  South Sea Islands  New Caledonia  France  Germany	1,890 pkgs. 193. " 48 " 18 " 10 " 11 " 3 " 1,841 " 1 " 3 " 1,5 " 43 "	15,181 1,207 316 250 50 161 43 6,263 10 12 181 274			
	Cont. P. it	4,076 pkgs.	23,948		,	Free.
$\operatorname{Rolls} \ldots \left\{ egin{array}{c} \operatorname{Rolls} & \ldots \end{array} \right.$	Great Britain Victoria South Australia Queensland Germany	49,674 cwt. 2,160 ,, 49 ,, 19 ,, 266 ,,	41,647 1,923 63 16 200			
Piping {	Great Britain Victoria South Australia	52,168 cwt.  1,612 cwt.  955 "	43, <sup>8</sup> 49 1,405 949			Free.
Leather Unmanufactured.	Great Britain Victoria South Australia Queensland Tasmania New Zealand United States New Caledonia France Belgium Germany	2,568 cwt.  891 pkgs. 959 " 168 " 150 " 121 " 43 " 202 " 5 " 62 " 2 " 8 "	2,355 34,307 13.642 3.501 1,600 5,086 580 9,576 51 3,495 150 766			Free.
		2,611 pkgs.	72,754			Free.

i .			Importations.		Duty.	
Articles.	Countries whence Imported.	Quantities.	Value.	Entered for Home Consumption.	. Gross Amount received.	Rate, and when imposed.
<i>d.</i>	Great Britain	30,958 pkgs. 3,385 ,,	£ 486,922 41,887		£ s. d.	34 Vic. No. 21.
Leather — contd.  s stood	South Australia Queensland   Tasmania   New Zealand	386 ,, 628 ,, 35 ,,	6,080 8,292 588 2,092			
Boots & Shoes	Fiji   Hong Kong   China	3 ,, 67 ,, 12 ,,	22 715 109	. ,		
	South Sea Islands   New Caledonia   France	4 " 3 " 15 " 1,137 "	53 47 276 17,374			
	Germany	534 ,, 37,342 pkgs.	6,925 571,402			Free.
T	Great Britain Victoria South Australia	3,624 gallons 2,783 ,, 2,150 ,,	485 445 719		. •	
Lime-juice	Queensland New Zealand South Sea Islands New Caledonia	32 " 7,016 ", 4,974 ", 20 ",	1,006 250 2			
		20,599 gallons	2,912		••••••	Free.
Lithographic Materials	Great Britain Victoria Germany	94 pkgs. 36 ,, 31 ,,	1,410 498 155			
		161 pkgs.	2,063			Free.
Cattle -	Victoria	3,322 No. 2 " 9 " 24 " 98 "	36,028 14 1,310 495 1,388 84			
		3,460 No.	39,319		••••••	Free.
Dogs	Great Britain Victoria Tasmania	13 No. 506 ,, 1 ,,	529 429 5			·
Goats .	Queensland	520 No.	963			Free.
Goals .	Great Britain Victoria	28 No.	8,640 38,272			Free.
Horses -	South Australia Queensland Tasmania New Zealand United States New Caledonia	27 ", 64 ", 19 ", 1,492 ", 2 ", 3 ",	886 1,908 762 33,691 400 30			
Live Stock <		3,067 No.	84,589 .			Free.
Sheep	Victoria South Australia Queensland Tasmania United States	201,002 No. 1,990 ,, 48 ,, 1,973 ,, 545 ,,	216,626 - 22,035 1,138 52,700 9,750			
Pigs	Great Britain	205,558 No. 2 No. 286 ,,	302,249 4 326		······································	Free.
	Queensland New Zealand	2 ,, 2 ,, 291 No. 10 coops	3 335 102			Free.
	Victoria South Australia Queensland Tasmania New Zealand	124 ,, 1 ,, 3 ,, 7 ,, 2 ,,	290 3 13 14	·		
\ Poultry	Fiji South Sea Islands United States	1 ,, 1 ,, 4 ,, 153 coops	5 1 - 55 486			Free.

IMPORTS—continued.

		Importation	S.		Dı	ıty.
Articles.	Countries whence Imported.	Quantities.	Value.	Entered for Home Consumption	Gross Amount received.	Rate, and when imposed.
Machinery	Great Britain Victoria South Australia Queensland Tasmania New Zealand Fiji Hong Kong China United States South Sea Islands Mauritius France Belgium Germany	28,959 pkgs. 8,375	£ 342,152 76,923 14,851 5,177 55 1,417 37 20 55,515 10 -212 1,000 12,336		£ s. d.	34 Vic. No. 21.
		43,714 pkgs.	509,760			Free.
Sewing {	Great Britain Victoria South Australia Queensland Tasmania New Zealand Fiji Hong Kong United States South Sea Islands New Caledonia Belgium	14,458 pkgs. 1,837 " 193 " 68 " 1 " 3 " 3 " 4 " 2,535 " 1 " 3 " 1,108 "	46,472 8,102 1,230 605 5 19 15 30 14,406 10 20 3,970			
Weighing	Great Britain Victoria South Australia Queensland United States	258 ,, 20,472 pkgs.  1,110 pkgs. 34 ,, 61 ,, 3 ,, 695 ,,	1,848 76,732 3,571 138 223 20 2,912			Free.
		1,903 pkgs.	6,864		************	Free.
Maizena	Great Britain Victoria South Australia Queensland Fiji United States	8,512 lbs 17,642 ,, 12,542 ,, 704 ,, 80 ,, 138,450 ,,	225 535 360 25 3 3,189	•		
		177,930 lbs.	4,337	119,040 lbs.	496 o <b>o</b>	ıd. per lb.
Malt {	Great Britain Victoria South Australia Queensland Tasmania New Zealand United States Germany	222,560 bushels 54,664 ,, 5.534 ,, 756 ,, 8,551 ,, 34,479 ,, 8 ,, 1,080 ,,	88,313 18,119 2,072 264 2,558 11,336			17 Mar., 1871.
		327,632 bushels	123,024	334,160 bushels	8,354 o o	6d. per bushel.
Marble }	Great Britain Victoria South Australia Queensland Tasmania United States Belgium France Germany	3,447 pkgs. 419 ,, 22 ,, 2 ,, 1 ,, 61 ,, 114 ,, 24 ,, 229 ,,	17,842 2,569 216 80 20 342 160 425			17 Mar., 1871.
`		4,619 pkgs.	22,809		••••••	Free.
Matches	Great Britain Victoria South Australia Queensland Tasmania New Zealand Fiji United States Belgium	17,073 pkgs. 4,284 ,, 3 <sup>22</sup> ,, 177 ,, 5 ,, 2 ,, 5 ,, 1 ,,	38,622 8,617 1,435 550 8 10 8			
	Germany	73 " _	454			-
		21,944 pkgs.	49,731			Free.

## STATISTICS—1883.

		Importations.			Duty.	
Articles.	Countries whence Imported.	Quantities.	Value.	Entered for Home Consumption.	Gross Amount received.	Rate, and when imposed.
Mats and Matting {	Great Britain Victoria South Australia Queensland New Zealand Fiji Point de Galle Hong Kong China United States Mauritius	133 pkgs.  831 58 10 30 4 3 5,314 467 2 545	£ 1,744 1,281 314 16 144 4 55 7,625 705 17	(A) COLT	£ s. d.	34 Vic. No. 21.
	New Caledonia France; Germany	7,416 pkgs.	13,301	-		Free.
Metal (Old) {	Victoria South Australia Queensland Tasmania New Zealand Fiji South Sea Islands New Caledonia	10 tons 5 " 5 " 10 " 26 " 5 " 2 " 3 "	275 175 166 236 615 182 73			
William and March		66 tons	1,886	-	************	Free.
Military and Naval Stores	Great Britain	6,939 pkgs.	39,253	_		Free.
Mustard {	Great Britain Victoria South Australia Queensland New Caledonia	303,930 lbs.  24,762 ,,  7,886 ,,  822 ,,  432 ,,	16,401 1,135 502 40 43	,	·	
		337,832 lbs.	18,121	330,720 lbs.	1,378 0 0	ıd. per lb.
Nails {	Great Britain Victoria South Australia Queensland Fiji United States South Sea Islands	25,800 cwt. 1,657 ,, 850 ,, 49 ,, 6 ,, 1,142 ,, 2 ,,	28,691 2,277 1,214 94 10 2,797 21			17 Mar., 1871.
	New Caledonia France Belgium Germany	2 ,, 205 ,, 231 ,, 1,133 ,, 31,077 cwt.	164 198 1,295 36,763	32,840 cwt.	3,284 0 0	40s. per ton. 17 Mar., 1871.
Naphtha {	Great Britain Victoria	1,335 galls. 60 ,,	229 20			,
		1,395 galls.	249		******	Free.
Nickel Ingots	New Caledonia	309 tons	62,850	,		Free.
Ore	New Caledonia	95 tons	1,430	_	********	Free.
Nuts {	Great Britain Victoria South Australia Tasmania Hong Kong China United States France	228,975 lbs. 15,013 ,, 10,673 ,, 1,204 ,, 20,568 ,, 3,101 ,, 113,167 ,, 2,448 ,,	5,266 497 365 35 599 98 2,094			·
Oakum {	Great Britain Victoria South Australia Tasmavia France,	395,149 lbs.  1,402 bales 27 ,, 21 ,, 122 ,, 5 ,,	9,094 1,236 29 23 120 7	404,880 lbs.	1,687 0 0	1d. per lb. 17 Mar., 1871.
		1,577 bales	1,415			Free.
Oars {	Great Britain Victoria South Australia United States	52 ,, 192 ,,	422 57 53 2,797	`` :		
		14,391 No.	3,329	•		Free.

Articles.		Countries	Importations.		Entered for	Duty.	
		whence Imported.	Quantities.	Value.	Home Consumption.	Gross Amount received.	Rate, and when imposed
- Oațmea	1	Great Britain Victoria South Australia Queensland Tasmania New Zealand	438 cwt. 15,860 ,, 233 ,, 275 ,, 7,410 ,, 8,045 ,,	£ 418 418 14,338 284 278 7,213 6,790		£ s. d.	34 Vic. No. 21.
			32,261 cwt.	29,321		· .	Free.
	Black	Queensland New Zealand Norfolk Island United States New Caledonia	1½ tuns 53½ " 10 " 26 " 5 "	70 1,728 320 1,043 240		ч	
-		Great Britain Victoria South Australia Queensland	96 tuns 9,303 galls. 88,121 ,, 17,328 ,5	3,401 3,670 14,454 2,437 9	••••	<u> </u>	Free.
·	Castor	Hong Kong India China Singapore United States	8,467 ,, 152,412 ,, 4,500 ,, 2,100 ,, 5 ,,	1,339 22,840 700 450 1			
			282,256 galls.	45,900	Included in oil—all other.		6d. per gallon 17 Mar., 1871
	China	Victoria Queensland New Zealand Hong Kong China	568 galls. 406 ,, 3,000 ,, 66,385 ,, 12,100 ,,	85 106 420 11,185 2,031		• 	
			82,459 galls.	13,827	Included in oil—all other.		6d. per gallor
	Cocoa-nut	Great Britain Victoria New Zealand South Sea Islands New Caledonia	1½ tuns : 22½ ,, 2 ,, 4 ,, 16 ,,	37 655 70 135 556			
	,		46 tuns	1,453	-	************	Free.
oii <	Colza {	Great Britain Victoria South Australia New Caledonia	20,133 galls. , 2 ,, 205 ,, 119 ,,	3,610 1 41 25		·.	
		Victoria	20,459 galls.	3,677	Included in oil—all other.		6d. per gallo 17 Mar., 187
	$\mathbf{K}$ erosene $\left\{ \right.$	Victoria South Australia Queensland United States	54,375 galls. 29,176 ,, 14,616 ,, 494,040 ,,	3,725 2,132 852 27,016			
		Great Britain	592,207 galls.	33,725	515,480 gallons	12,887 0 0	6d. per gallo 17 Mar., 187
	Liṇseed {	Victoria South Australia Queensland United States	199,874 galls. 11,037 ,, 6,156 ,, 124 ,, 250 ,,	26,994 1,942 1,203 26 49			-
	, ,		217,441 galls.	30,214	Included in oil—all other.		6d. per gallo
	Olive {	Great Britain Victoria South Australia New Caledonia France	12,123 galls. 85 ,, 13 ,, 2 ,, 2,662 ,,	3,367 33 7 1			
			14,885 galls.	4,614	Included in oil— all other.		6d. per gallo
	Palm	Great Britain	5,200 galls.	838	Included in oil— all other.		17 Mar., 187 6d. per gallo 17 Mar., 187
	Salad	Great Britain Victoria South Australia Queensland United States	20,149 galls. 1,055 ,, 820 ,, 15 ,, 28 ,,	9,564 515 414 18			
•			22,067 galls.	10,546	Included in oil—all other.		6d. per gallo 17 Mar., 187

## STATISTICS—1883.

	Countries	Importations.		Tentana di San	Duty.	
Articles.	whence Imported.	Quantities.	Value.	Entered for Home Consumption.	Gross Amount received.	Rate, and when imposed.
Oil — Sperm {	Great Britain Victoria New Zealand United States	1 tun 1 ,, 6 tuns 3 ,,	£ 74 19 540 166		£ s. d.	34 Vic. No. 21.
		10½ tuns	799		- ***	Free.
	Great Britain Victoria Queensland Tasmania	44,839 galls. 10,000 ,, 224 ,, 2,518 ,,	8,106 2,230 79 238			
All other	New Zealand Fiji Hong Kong British Columbia United States China New Caledonia	90 ,, 24 ,, 22,394 ,, 250 ,, 52,463 ,, 1,004 ,, 933 ,,	25 6 4,286 50 6,388 180 239			
	France Belgium Germany	6 ,, 8 ,, 1,125 ,,	2 4 140			
	Overeland.	135,878 galls.	21,973	707,200 gallons	17,680 0 0	6d. per gallon. 17 Mar., 1871.
Oil-cake {	Queensland New Zealand	9 pkgs.	99		·	
· . (	Great Britain	268 pkgs.	239 13,816			Free.
Oilmen's Stores	Victoria South Australia Queensland United States France	2,085 ,, 292 ,, 21 ,, 2,356 ,, 27 ,,	4,552 1,091 27 3,664 105			
	Great Britain	8,011 cases	23,255		•••••••	Free.
Opium	Victoria  Queensland  Hong Kong  China  Penang	16,256 lbs. 1,797 ,, 199 ,, 12,670 ,, 4,989 ,, 1,352 ,,	31,946 3,700 468 29,214 11,900 2,700			-
	Victoria	37,263 lbs.	79,928	28,270 lbs.	14,135 0 0	10s. per lb. 17 Mar., 1871.
Oysters (Fresh) {	Queensland New Zealand	79 bags 2,743 ;, 3,387 ;, 6,209 bags	97 2,728 			Free.
Paint {	Great Britain Victoria South Australia Queensland Hong Kong United States South Sea Islands France Belgium Germany	31,886 cwt.  1,730 664 35 71 40 3,889 5 12 62 297	44,751 3,580 1,387 86 72 78 12,077 6 25 70 558			
		38,691 cwt.	62,690	2,142 tons	4,284 0 0	40s. per ton. 17 Mar., 1871
Painters' Materials	Great Britain Victoria Queensland United States Belgium	2,671 pkgs. 127 " 1 " 412 " 31 "	3,651 210 1 822 73			
	Contract	3,242 pkgs.	4,757			Free.
Paper-hangings	Great Britain Victoria South Australia Queensland United States Germany	1,532 pkgs. 209 " 24 " 1 " 7 " 1 ",	13,130 1,205 305 5 142			
	 	1,774 pkgs.	14,789			Free.

		Importation	s.		Du	ty.
Articles.	Countries whence Imported.	Quantities.	Value.	Entered for Home Consumption.	Gross Amount - received.	Rate, and when imposed.
$\text{Pearl-shell} \qquad \left\{ \right.$	Queensland Fiji Hong Kong China South Sea Islands	345 tons 1 ,, 1 ,, 3 ,, 14 ,,	£ 45,087 65 158 360 1,238		£ s. d.	34 Vic. No. 21.
		364 tons	46,908		•••••••••••••••••••••••••••••••••••••••	Free.
Pepper and Spices	Great Britain Victoria South Australia Queensland New Zealand Fiji India Hong Kong Singapore China United States South Sea Islands	65,830 lbs. 84,049 ,, 15,201 ,, 4,059 ,, 360 ,, 70 ,, 2,079 ,, 22,275 ,, 89,806 ,, 8,580 ,, 569 ,, 183 ,,	3,207 4,616 804 104 40 1 158 793 3,820 275 42		~	
. ,		293,061 lbs.	13,869	264,840 lbs.	2,207 0 0	2d. per lb. 17 Mar., 1871.
Phormium	New Zealand	2,462 bales	7,621			Free.
Photographic Materials	Great Britain Victoria South Australia Queensland New Zealand Fiji	500 pkgs.  143 " 1 " 23 " 5 " 1 "	6,864 1,124 8 81 38		, .	
	United States France Germany	22I ,, 6 ,, 10 ,,	7 2,484 98 386		•	
		910 pkgs.	11,090		i	Free.
Pickles and Sauces	Great Britain Victoria South Australia Queensland Tasmania New Zealand India Hong Kong China	120,599 doz.  4,670 ,,  11,091 ,,  384 ,,  1 ,,  227 ,,  178 ,,  2,979 ,,  323 ,,	43,870 2,071 4,740 271 1 122 183 1,920			
·	United States South Sea Islands France	122 ,, . 6 ,, 70 ,,	62 4 30			
		140,650 doz.	53,468	144,480 dọż.	3,612 0 0	1s. per doz. qts. 6d. per doz. pts.
-	Great Britain Victoria South Australia Queensland Tasmania	1,522 pkgs. 454 ,, 28 ,, 26 ,,	27,937 . 8,659 562 332			17 Mar., 1871.
Pictures & Paintings {	New Zealand Hong Kong China United States New Caledonia France Belgium	8 ", 19 ", 4 ", 75 ", 2 ", 35 ", 1 ",	274 375 87 2,296 2,660			
	Germany	2,227 pkgs.	543		••••••••••••	Free.
Pipes (Tobacco) {	Great Britain Victoria South Australia Queensland Tasmania Fiji Hong Kong China New Caledonia	2,119 pkgs. 162 ,, 83 ,, 33 ,, 1 ,, 1 ,, 11 ,, 8 ,, 18 ,,	25,345 1,360 632 690 18 14 43, 30			
	France Germany	3 ", 45 ", 2,484 pkgs.	104 1,038 29,287			Free.

### ${\bf IMPORTS--} continued.$

		Importations.			Du	aty.
Articles.	Countries whence Imported.	Quantities.	Value.	Entered for Home Consumption.	Gross Amount received.	Rate, and when imposed.
Pitch, Tar, and Rosin	Great Britain Victoria South Australia Queensland United States Germany	1,672 barrels 1,209 ,, 751 ,, 34 ,, 4,400 ,, 1 ,, 8,067 bārrels	£ 1,755 1,157 518 36 4,293 1 7,760		£ s. d.	34 Vic. No. 21.
	Great Britain Victoria South Australia Queensland Tasmania New Zealand Fiji	177 pkgs. 2,613 ,, 28 ,, 133 ,, 461 ,, 1,785 ,,	2,601 6,271 99, 360 719 2,284			
Plants and Seeds {	Norfolk Island India Point de Galle Lord Howe Island Hong Kong China United States	431 ,, 32 ,, 21 ,, 2 ,, 3 ,, 296 ,, 34 ,, 43 ,,	476 40 76 25, 30 420 51			-
	Mauritius Monolulu New Caledonia France Belgium Germany	22 ,, 4 ,, 1 ,, 18 ,, 6 ,, 2 ,, 10 ,,	71 12 1 68 104 75 86			Thus
Potatoes {	Victoria South Australia Tasmania New Zealand Queensland	6,122 pkgs.  21,222 tons  1,545 ,,  10,655 ,,  9,338 ,,  128 ,,	92,545 7,870 37,891 31,028 666	``		Free.
Blasting	Great Britain Victoria South Australia Queensland Germany	42,908 tons  2,091,475 lbs. 70,917 2,660 288 30,000 ,	75,019 6,427 151 14 1,648			Free.
Powder {	Great Britain Victoria	2,195,340 lbs. 135,344 lbs. 2,764 ,,	83,259	2,223,600 lbs.	9,265 0 0	1d. per lb. 17 Mar., 1871.
Sporting	South Australia Queensland	2,704 ,, 3,717 ,, 145 ,,	374 525 21 13,513	113,200 lbs.	1,415 0 0	3d. per lb. 17 Mar., 1871.
Preserves {	Great Britain Victoria South Australia Queensland Tasmania New Zealand Fiji India Hong Kong China Singapore United States	151,010 lbs. 48,365 ,, 88,915 ,, 541 ,, 1,008 ,, 3,499 ,, 728 ,, 281,305 ,, 1,928 ,,	4,807 1,741 3,099 21 24 100 2 16 8,647 489			
	United States France	286,207 ,, 4,300 ,, 882,975 lbs.	7,381 180 26,547	633,360 lbs.	2,639 0 0	1d. per lb. 17 Mar., 1871.
Printing Materials {	Great Britain Victoria South Australia Queensland New Zealand France United States Germany	1,890 pkgs. 603 " 21 " 28 " 22 " 1 " 525 " 235 "	28,119 6,439 221 285 152 20 4,465 2,165			
		3,325 pkgs.	41,866			Free.

	-		· Importations	S. '		Du	ıty.
	Articles.	Countries whence Imported.	Quantities.	Value.	Entered for Home Consumption.	Gross Amount received.	Rate, and when imposed
	Bacon and Hams {	Great Britain Victoria South Australia Queensland Tasmania New Zealand Hong Kong China United States New Caledonia France	1,744 ,, 2,087 ,, 146,954 ,, 186 ,, 15 ,, 20,777 ,,	£ 22,214 5,049 2,112 79 73 6,051 9 1	:	£ s. d.	34 Vic. No. 21.
		France	807,284 lbs.	36,773	761,520 lbs.	6,346 o o	2d. per lb.
	Beef {	Great Britain Victoria South Australia Queensland New Zealand Fiji New Caledonia	58 ,, 166 ,, 1,901 ,, 2 ,,	335 518 69 300 3,458 3		_	17 March, 1871
			2,502 cwt.	4,703	-	***************************************	Free.
,	Chinese {	Hong Kong China	1,333 pkgs.	1,710 344			
			1,568 pkgs.	2,054	-	••••••	Free.
	Pork {	Great Britain Victoria Victoria Queensland New Zealand Hong Kong United States New Caledonia France	113 ,, 2 ,, . 10 ,, 4 ,,	289 1,154 484 386 5 24 9			
			918 cwt.	2,491		······································	Free.
Provisions.	Preserved {	Great Britain Victoria South Australia Queensland New Zealand Hong Kong United States New Caledonia France Germany	315 " 99 "	74.558 458 25 477 125 1,360 208 236 20 3,878			
			62,190 cases	81,350	······	***************************************	Free.
	Preserved Meats	Great Britain Victoria South Australia Queensland New Zealand Hong Kong United States France Belgium	1,713 cases 532 " 128 " 61,547 " 399 " 62 " 596 " 3 " 5 "	3,928 1,131 471 93,148 985 203 1,268 25 43			
			64,985 cases	101,202			Free.
	Vegetables (Preserved)	Great Britain Victoria South Australia Queensland New Zealand Fiji Hong Kong China United States France Germany	2,740 cases 140 ,, 571 ,, 68 ,, 6 ,, 1,008 ,, 125 ,, 193 ,, 98 ,, 1 ,,	5,692 231 1,453 75 2 16 1,027 104 180 472 5			
	. (	, , , , , , , , , , , , , , , , , , ,	4,952 cases	9,257		•••••	Free.

### ${\bf IMPORTS-} continued.$

	<u>,,,,,,,,,,,,,,,,,,,,,,,,,,,,,,,,,,,,,</u>	Countries	' Importation	s.		Dut	ty.
	Articles.	whence Imported.	Quantities.	Value.	Entered for Home Consumption.	Gross Amount received.	Rate, and when imposed.
Provisions—continued.	Vegetables (Green)	Victoria South Australia Queensland Tasmania New Zealand Fiji Hong Kong China United States New Caledonia	55,655 pkgs.  807 " 60 " 3,725 " 4,343 " 12 " 1,783 " 368 " 892 " 2 "	£ 26,990 414 57 2,176 2,420 12 1,444 311 497 1	·		34 Vic. No. 21.
Prov	Game {	Great Britain Victoria New Zealand	67,647 pkgs.  19 pkgs. 990 ,, 1 ,,	34,322 180 1,024 2		•••••	Free.
Quic	eksilver	Great Britain Victoria United States	1,010 pkgs.  239 bottles  11 ,, 600 ,,  850 bottles	2,152 87 4,750 6,989		••••••	Free.
	Buffers Carriages	Great Britain United States Great Britain	1,053 No. 2 No. 100 No.	1,053 7,392			Free. Free.
	Fastenings Fish Plates Locomotive Engines	Great Britain  Great Britain  Great Britain	1,736 cases 582 boxes 28 No.	4,291 848 77,810			Free. Free. Free.
Railway Plant.	Pipes-CastIron	Great Britain Great Britain Queensland	19,160 No. 48,914 No. 1,443 ,,	37,155 64,557 1,782			Free.
Rai	Railway Chairs Springs	Great Britain Great Britain	50,357 No. 20,190 No. 4,514 pkgs.	66,339 811 9,834			Free. Free. Free.
	Switches Turntables	Great Britain Great Britain	841 sets. 3 No.	4,729			Free.
	Waggons Wheels & Axles	Great Britain  Great Britain  Great Britain	1,316 No. 73 No. 3,444 No. prs.	8,593 4,460 57,099			Free. Free. Free.
Rice		Great Britain Victoria South Australia Queensland New Zealand India Ceylon Hong Kong Singapore China Japan Honolulu	Tons cwt. qrs. lbs. 93 16 0 2 690 0 1 21 20 0 0 0 67 2 2 19 0 19 2 16 25 0 3 16 10 18 3 25 2,244 13 1 0 1,285 1 0 11 209 6 0 4 400 17 3 0 4 8 1 6	1,598 11,095 312 1,330 12 270 200 38,189 15,686 3,603 5,797 96		·	
Saddi	ery and $f Harness$	Great Britain Victoria South Australia Queensland Tasmania New Zealand United States New Caledonia France Germany	5,052 5 0 8°  2,073 pkgs. 1,869 ", 207 ", 37 ", 2 ", 9 ", 266 ", 8 ", 27 ", 2 ",	78,188 61,378 15,869 5,542 288 17 61 9,233 133 665 100	4,618 tons.	13,855 0 0	£3 per ton. 17 Mar., 1871.
			4,500 pkgs.	93,286			Free.

·	Countries	Importations		Tratama I for	Du	ıty.
Articles.	Countries whence Imported.	· Quantities.	Value.	Entered for Home Consumption.	Gross Amount received.	Rate, and when imposed.
Saddlers' Ware	Great Britain Victoria South Australia New Zealand United States France Germany	1,258 pkgs.  85 " 5 " 1 " 61 " 23 " 6 "	£ 29,500 2,070 130 2 865 1,075 44		£ s. d.	34 Vic. No. 21.
Sago {	Great Britain Victoria South Australia Queensland Hong Kong Singapore	1,439 pkgs.  1,028 lbs. 12,298 ,, 6,159 ,, 160 ,, 32,820 ,, 19,042 ,,	33,686 13 171 105 9 300 105	27,360 lbs.	114 0 0	rd. per lb.
Salt (in Bags) {	Great Britain Victoria South Australia Queensland New Caledonia France	7,049 tons 747 " 720 " 158 " 1,547 "	18,427 2,798 2,643 552 13 5,911	,		17 Mar., 1871.
Salt (Rock) {	Great Britain Victoria Queensland	10,221½ tons  863 tons 278 ,, I ,,	30,344 1,481 835 7	13,062 tons.	13,062 0 0	20s. per ton. 17 Mar.,1871.
Saltpetre	Great Britain Victoria South Australia India Germany	305 cwt. 76 ,, 4 ,, 60 ,, 20 ,,	2,323 409 112 6 60 25	Included in Salt.		
Sarsaparilla	Great Britain Victoria South Australia Queensland New Zealand United States	80 galls. 397 " 290 " 1 " 11 " 3,501 "	135 331 220 2 25 3,017	Included in Salt.		
Sashes {	Great Britain Victoria South Australia Queensland New Zealand United States	4,280 galls.  2 No.  2,725 "  955 "  72 "  6,427 "  1,452 "	3,73°  1 77° 1,678 47 2,578 441	3,715 galls.	743 0 0	34 Vic. No. 5. 4s. per gallon. 1 Jan., 1874.
Shutters {	Great Britain Victoria	11,633 No. 14 No. 3°3 ,, 317 No.	5,5 <sup>1</sup> 5 228 400 628	10,800 No. 450 No.	540 0 0	15. each. 17 Mar., 1871. 15. each.
Ship Chandlery	Great Britain Victoria South Australia Queensland New Zealand Hong Kong United States Germany	605 pkgs. 29 ,, 1 ,, 14 ,, 1 ,, 1 ,, 96 ,, 9 ,,	15,370° 208 100 82 1 10 956 183			17 Mar., 1871.
Shooks and Staves {	Great Britain Victoria South Australia Queensland Tasmania New Zealand Fiji United States New Caledonia	756 pkgs.  2,650 bundles  10,590 ,,  10 ,,  32 ,,  3,864 ,,  720 ,,  501 ,,  1,458 ,,  3,307 ,,	917 3,939 32 10 1,288 240 167 486 1,101			Free.
		23,132 bundles	8,180			Free.

			Importation	g.	-	Du	ity.
	Articles.	Countries whence Imported.	Quantities.	Value.	Entered for Home Consumption.	Gross Amount received.	Rate, and when imposed.
	ver Plate and Plated Ware.	Great Britain Victoria South Australia Queensland Tasmania New Zealand United States New Caledonia France Germany	1,066 pkgs.  173 ,,  53 ,,  16 ,,  2 ,,  1 ,,  741 ,,  1 ,,  2 ,,  1 ,,	60,540 10,520 1,581 541 25 5 20,134 9 180		£ s. d.	34 Vic. No. 21.
		.,	2,056 pkgs.	93,575	. ,		Free.
Sil	ver	Queensland	4,144 oz.	1,000			Free.
Sil	ver Ore {	Queensland New Zealand		2,237 60	-		
	,		1,316 pkgs.	2,297	••••••	************	Free.
	Horned Cattle	Victoria Queensland Tasmania New Zealand Fiji Norfolk Island United States New Caledonia	226 No. 115,700 ,, 4 ,, 3,883 ,, 1,015 ,, 14 ,, 3,311 ,, 6,000 ,,	148 114,523 4 3,797 982 14 3,000			·
		11017 Calcuonia	130,153 No.	5,735			Free.
	Horse	Queensland	33 No.	11	-		Free.
Skina	Kangaroo {	Victoria Queensland Tasmania	6 pkgs. 46 ,, 3 ,,	17 158 195			Frce.
	Sheep	Victoria South Australia Queensland New Zealand Fiji New Caledonia	247 bales 48 " 2,718 ", 40 ", 74 ",	1,991 288 26,253 275 500 622			110
			3,204 bales	29,929	*************	************	Free.
Slates	Unmanu- factured	Great Britain Victoria South Australia Queensland United States	855,975 No. 2,837 ", 100 ", 32,276 ", 1,002,585 ",	10,057 51 1 250 9,142			Free.
	Slabs {	Great Britain Victoria South Australia	629 No. 2,164 ,, 479 ,,	391 1,242 417 2,050			Free.
Sos	ap	Great Britain Victoria South Australia Queensland New Zealand Hong Kong United States France Germany	2,684 cwt. 6,211 ,, 2,221 ,, 61 ,, 1,023 ,, 128 ,, 304 ,, 13 ,, 54 ,,	9,195 8,421 2,548 84 945 94 504 74 268			Free
Soc	da (Crystals) {	Great Britain Victoria	12,699 cwt. 1,082 tons 33, "	5,841 299		······································	Free.
		South Australia Queensland	10½ ,, 1½ ,, 1,126¾ tons	6,272	1,293 tons	1,293 0 0	20s. per ton. 17 March, 1871.

Articles, whe		Countries -	Importation	g.	T. ( ) 10	Du	ıty.
		whence Imported.	Quantities.	Value.	Entered for Home Consumption.	Gross Amount received.	Rate, and when imposed.
Speci N	mens of atural History	Great Britain Victoria South Australia Queensland Tasmania New Zealand Tiji India Point de Galle Japan Mauritius United States South Sea Islands New Caledonia France Germany	41 pkgs.  8 " 4 " 125 " 8 " 1 " 4 " 1 " 2 " 1 " 36 " 1 "	£ 640 163 40 482 40 315 1 79 10 50 10 40 100 305 5		£ s. d.	34 Vic. No. 21.
			241 pkgs.	2,285	-	•••••	Free.
	Brandy	Great Britain Victoria Queensland Tasmania New Zealand New Caledonia France Germany United States South Australia	254,997 galls. 31,753 ,, 2,727 ,, 427 ,, 1,014 ,, 19 ,, 141,088 ,, 2,306 ,, 478 ,, 9,325 ,,	154,636 16,712 1,481 150 475 31 63,664 630 400 9,558			
	٠.		444,134 galls.	247,737	379,070 galls.	227,442 0 0	43 Vic. No. 16. 128. \$\Proof gall 11 Dec., 1879.
	Rum {	Great Britain Victoria Queensland New Zealand Mauritius United States France New Caledonia South Australia	265,224 galls. 5,695 " 9,918 ", 720 " 3,992 ", 5,139 " 2,002 ", 58 ", 1,127 ",	54,747 1,419 2,053 190 300 2,078 520 10 1,039			11 200, 1079.
			293,875 galls.	62,356	347,833 galls.	208,700 0 0	12s. P proof gall 11 Dec., 1879.
	Geneva	Great Britain Victoria Germany Belgium South Australia Queensland New Zealand	166,607 galls. 5,209 ,, 29,482 ,, 346 ,, 1,621 ,, 434 ,, 654 ,,	41,171 1,643 14,692 50 1,312 112 300		,	11 Dec., 1879.
Spirits.			204,353 galls.	59,280	155,178 galls.	93,107 0 0	128. P proof gall
Spir	Gin {	Great Britain Victoria Queensland Gormany South Australia Hong Kong	12,489 galls. 407 ,, 119 ,, 928 ,, 540 ,, 19 ,,	4,843 265 28 205 445 5			11 Dec., 1879.
		Great Briterie	14,502 galls.	5,791	15,649 galls.	9,389 6 0	12s. \$\P\$ proof gall 11 Dec., 1879.
	Whiskey	Great Britain Victoria Queensland South Australia Tasmania New Zealand United States France	238,228 galls. 41,178 ,, 3,165 ,, 9,447 ,, 80 ,, 2 ,, 670 ,, 515 ,, 293,285 galls.	95,075 16,191 1,236 7,406 45 3 703 550	253,642 galls.	152,185 0 0	125. # proof gall
	Liqueurs {	Great Britain Victoria Queensland Hong Kong United States Germany France New Caledonia China South Australia	1,686 galls. 688 ,, 88 ,, 5,372 ,, 818 ,, 1,166 ,, 767 ,, 174 ,, 204 ,, 820 ,,	1,514 533 90 2,427 772 1,019 877 141 71 642			11 Dec., 1879.
			11,783 galls.	8,086	9,242 galls.	5,545 0 0	128. \$\Proof gall 11 Dec., 1879.

		Countries	Importation	g.	Entered for	Du	ıty.
	Articles.	whence Imported.	Quantities.	Value.	Home consumption.	Gross Amount received.	Rate, and when imposed.
ntd.	Perfumed	Great Britain Victoria South Australia New Zealand United States Germany France Queensland	4,738 galls.  291 ,,  33 ,,  30 ,,  1,745 ,,  111 ,,  26 ,,  59 ,,	£ 13,001 754 170 56 2,155 221 . 145 105		£ s. d.	43 Vic. No. 16.
Spirits—contd.	$egin{aligned} \mathbf{Methylated}_{} & \end{aligned}$	Great Britain Victoria Germany	7,033 galls.  13,836 galls.  2,081 ,,  299 ,,	2,700 706 70	5,818 galls.	3,491 0 0	128. P proof gall 11 Dec., 1879.
	All other	Great Britain Victoria Queensland Hong Kong United States Germany	16,216 galls.  9,073 galls. 1,897 ,, 216 ,, 84 ,, 844 ,, 4,146 ,,	1,672 1,747 520 74 2,736 980	17,760 galls.	1,776 0 0	34 Vic. No. 21. 28. \$\P\$ gall. 9 Mar., 1871.
Starc	eh{	Great Britain Victoria South Australia Queensland Hong Kong United States New Caledonia Germany	16,260 galls.  792,396 lbs. 20,549 " 6,932 " 1,695 " 120 " 6,169 " 1,120 " 110,740 "	7,729  12,222 378 394 33 6 94 18 1,994	28,218 galls.	16,930 0 0	43 Vic. No. 16. 12s. \$\P\$ gall. 11 Dec., 1879.
	Paper, Print- ing	Great Britain Victoria South Australia Queensland New Zealand Fiji New Caledonia Germany	939,721 lbs.  10,580 bales 398 ,, 9 ,, 14 ,, 13 ,, 1 ,, 39 ,,	15,139 114,414 2,847 112 226 138 10 5 417	1,078,080 lbs.	4,492 O O	34 Vic. No. 21. 1d. per lb. 17 Mar., 1871.
	Paper, Brown and Wrapping	Great Britain Victoria South Australia Queensland New Zealand Hong Kong United States China	11,055 bales  11,858 cwt.  1,505 ,,  122 ,,  142 ,,  56 ,,  46 ,,  4 ,,  12 ,,  13,745 cwt.	118,169 17,412 3,080 235 221 84 90 17 25 21,164	14,652 cwt.	2,442 0 0	Free.
Stationery.	Paper, writing and Fancy	Great Britain Victoria South Australia Queensland Hong Kong United States France Germany	242,686 lbs. 12,643 " 531 " 473 " 537 " 27 " 866 " 300 " 258,063 lbs.	11,165 906 25 52 32 3 39 21	263,040 lbs.	1,096 0 0	
	Books and Periodicals	Great Britain Victoria South Australia Queensland Tasmania New Zealand Fiji Hong Kong United States China South Sea Islands New Caledonia France Belgium Germany	5,439 pkgs. 1,813 ,, 36 ,, 40 ,, 5 ,, 3 ,, 59 ,, 388 ,, 10 ,, 16 ,, 6 ,, 18 ,, 22 ,, 10 ,, 7,917 pkgs.	136,204 33,172 300 527 14 530 18 281 14,984 52 75 30 149 153 96			17 Mar., 1871.

IMPORTS—continued.

			Gtu'	IM.PORIS—			D	aty.
	icles.		Countries whence imported.	Quantities.	Value	Entered for Home Consumption.	Gross Amount received.	Rate and when imposed.
Stationery—contd.	Sundries		Great Britain Victoria South Australia Queensland Tasmania New Zealand Fiji Hong Kong China	7,487 pkgs. 3,792 " 160 ", 57 " 4 ", 118 ", 2 ", 217 ", 38 ",	£ 141,392 18,223 1,313 330 20 980 11 684		£ s. d.	34 Vic. No. 21.
	•		United States New Caledonia France Belgium Germany	1,187 ,, 4 ,, 61 ,, 1 37 ,,	4,565 14 617 40 3,606		: .	
	(Ballast		Victoria	13,265 pkgs.	171,890	-	***********	Free.
	Building	{	Victoria South Australia Queensland New Zealand	2,571 blocks 102 ,, 68 ,, 139 ,,	4,252 167 68 130			Free.
				2,880 blocks	4,617	•	**********	Free.
	Flag	{	Great Britain Victoria South Australia	490 No. 13,738 ,, 345 ,,	350 5,883 230		,	
Stones.		(	Great Britain	14,573 No. 5,180 No.	6,463 864	-	•••••••••	Free.
	Grind	{	Victoria South Australia Queensland United States	239 ,, 189 ,, 321 ,, 317 ,,	140 83 · 79 50		,	-
				6,246 No.	1,216			Free.
	MiU	{	Great Britain Victoria	16 No. 32 ,,	458 108			-
			<del></del> -	48 No.	566		*************	Free.
Sulp	Paving	{	Victoria  Great Britain  Victoria  Queensland	8,390 tons 11,506 cwt. 128 ,, 1,018 ,,	3,524 125 500	••••		Free.
			Great Britain Victoria South Australia Queensland Tasmania	12,652 cwt.  27,798 pkgs. 14,709 ,, 2,301 ,, 4,620 ,, 1,307 ,,	4,149 148,270 47,290 5,163 7,028 1,871		······································	Free.
Suno	dries	•••	New Zealand Fiji Hong Kong Point de Galle Norfolk Island China United States Singapore Mauritius South Sea Islands	4,266 ,, 1,553 ,, 2,545 ,, 1,866 ,, 13 ,, 2 ,, 378 ,, 9,527 ,, 69 ,, 21 ,, 86 ,,	3,875 2,008 9,387 5,372 460 30 1,159 19,578 650 168 615			-
			New Caledonia France Belgium Germany	980 ,, 607 ,, 33 ,, 968 ,, 73,649 pkgs.	890 3,630 702 2,439 260,585			Free.
Suga	ar (Raw	}	Great Britain Victoria South Australia Queensland Tasmania Fiji	Tons. cwt. qrs. lbs. 206 5 2 14 1,612 7 3 12 769 4 3 0 8,651 13 0 11 88 2 0 4 3,397 2 0 26	6,787 45,195 24,833 247,738 2,747 81,960		•	
			Carried forward	14,724 15 2 11	409,260			

		Countries	Importations	3.	Entered for	Du	ty.
Ar	ticles.	whence Imported.	Quantities.	Value.	Home Consumption.	Gross Amount received.	Rate, and when imposed.
	-	Brought forward	Tons cwt. qrs. lbs. 14,724 15 2 11	£ 409,260		£ s. d.	34 Vic. No. 21.
	Raw	Hong Kong United States South Sea Islands Java Mauritius Manilla China India Germany	197 19 1 19 95 8 0 8 0 2 3 20 4,270 3 0 7 3,983 11 1 16 4,158 0 1 11 69 13 2 0 3 5 1 15 24 0 0 0	5,305 1,828 5 114,800 115,765 94,020 1,847 85 459			
		, ·	27,526 19 2 23	743,374	203,496 cwt.	50,874 0 0	5s. per cwt. 9 March, 1871.
Sugar	$\mathbf{Refined}$	Great Britain Victoria South Australia Queensland Hong Kong China United States New Caledonia Germany	0 I I 20 5 5 3 I5	806 1,648 619 1 236 3 244 28			
	,		98 0 3 21	3,715	2,118 cwt.	706 o o	6s. 8d. per cwt. 9 March, 1871
	$egin{aligned} \mathbf{Molasses} \ \ \ \ \ \ \ \ \ \ \ \ \ \ \ \ \ \ \$	Great Britain Victoria South Australia Queensland New Zealand United States New Caledonia Germany	1 16 0 27 0 1 2 0 15 7 1 20 0 4 2 16	12,524 7,878 100 26 1 453 3 21			
			769 3 I 7	21,006	15,570 cwt.	2,595 O O	3s. 4d. per cwt. 9 March, 1871.
Tallow		Victoria South Australia Queensland Tasmania New Zealand Fiji New Caledonia	92,034 " 142 ", 45 " 82 ", 281 ",	3,264 1,095 140,876 121 89 116 378		1	
	ſ	Great Britain	95,475 cwt.	145,939	-		Free.
Tapioca	{	Victoria South Australia Fiji Hong Kong Singapore China	5,154 ,, 28 ,, 56,180 ,, 909,887 ,,	797 90 1 553 6,909 210		٠	
		;	1,071,879 lbs.	8,582	-	***************************************	Free.
Тев		Great Britain Victoria South Australia Queensland New Zealand Fiji India Ceylon Hong Kong China New Caledonia South Sea Islands	151,832 ", 18,339 ", 2,721 ", 1,592 ", 48,117 ", 5,205 ", 397,179 ", 3,949,589 ", 78 ",	1,923 74,620 9,593 1,479 129 120 3,484 458 27,395 226,024			
an .		Great Britain	J . O. O. I	345,238 7,528	6,057,520 lbs.	75,719 0 0	3d. per lb. 9 Mar., 1871.
Telegrap Ma	hic terials	Victoria South Australia Germany	73 <sup>2</sup> ". 6 "	1,834 125 290			
			6,421 pkgs.	9,777			Free.

		Countriès	Importation	s.	Entered for	· Du	nty.
Α:	rticles.	whence Imported.	Quantities.	Value.	Home Consumption.	Gross Amount received.	Rate, and when imposed
	(Dressed {	Great Britain Victoria South Australia Queensland Tasmania New Zealand British Columbia Fiji United States	3,387,978 feet 414,756 ,, 446,283 ,, 7.595 ,, 200 ,, 2,602,020 ,, 2,129,987 ,, 15,043 ,,	£ 36,002 5,367 5,647 123 3 27,230 23,068 50		£ s. d.	34 Vic. No. 21.
		Norway	2,859,410 ,, 4,374,027 ,, 215,340 ,, 1,349 ,, 2,712 ,,	34,843 42,120 1,750 136 40			
,	,	Great Britain Victoria	1,259,026 feet 1,593,534 ,,	9,544 12,453	16,221,000 feet.	16,221 0 0	2s. per 100 ft. superficial.
	Un- dressed	South Australia Queensland Tasmania New Zealand Hong Kong British Columbia Fiji India United States Germany Sweden Norway China	358,098 ,, 490,398 ,, 341,591 ,, 10,495,194 ,, 3,000 ,, 8,045,305 ,, 117,423 ,, 15,000 ,, 8,156,933 ,, 252 ,, 772,327 ,, 24,101 ,, 2,575 ,,	4,084 4,711 2,459 66,116 46,945 680 130 60,243 10 6,065 218			
		-	31,674,757 feet	213,724	31,344,000 feet.	15,672 0 0	is. per 100 ft. superficial. 17 Mar., 1871.
Timber	Shingles {	Victoria British Columbia Fiji United States	20,500 No. 45,000 ,, 285,000 ,, 483,900 ,,	41 225 143 1,270			17 mm., 1071.
		Victoria	834,400 No.	1,679		**************	Free.
	Palings {	South Australia Tasmania New Zealand British Columbia United States Sweden	54,975 No. 1,000 ,, 471,100 ,,, 18,148 ,, 400,442 ,, 121,017 ,, 12,750 ,,	505 18 3,069 53 1,626 761			
		·	1,079,432 No.	6,108		••••••	Free.
	Laths	Great Britain Victoria South Australia Queensland New Zealand British Columbia United States Sweden	712 bdles. 131 ", 616 ", 2,256 ", 846 ", 28,152 ", 8,588 ", 560 ",	243 23 147 614 30 3,115 1,174			
			41,861 bdles.	5,416	************	••••••	Free.
	All other	Victoria	13,306 pièces	241		•	Free.
Ing	gots {	Victoria Queensland Tasmania	4 tons 787 ,, 3,3 <sup>2</sup> 3 ,,	373 68,110 314,681			
Tin { Or	e	Queensland	4,114 tons 4,666 tons	383,164 	••••••	***********	Free.
Pla	ates	Great Britain Victoria Queensland United States Germany	28,240 boxes 357 " 447 " 75 " 10 ";	36,109 585 526 150 26			
			29,129 boxes	37,396			Free.
To the second of		96—O		<del></del>		y	

		Importations	J.		Du	ity.
Articles.	Countries whence Imported,	Quantities.	Value.	Entered for Home Consumption.	Gross Amount received.	Rate, and when imposed.
Tinware {	Great Britain Victoria South Australia Queensland Tasmania United States Germany	734 pkgs.  1,141 ,,  126 ,,  33 ,,  9,377 ,,  14 ,,  2 ,,	£ 8,119 3,157 769 28 1,958		£ s. d.	34 Vic. No. 21.
	Great Britain Victoria South Australia Queensland Tasmania New Zealand	306,667 lbs. 181,030 ,, 36,750 ,, 3,664 ,, 219 ,,	14,211 22,141 12,028 2,501 396 20 20			Free.
Manufactured	Hong Kong Fiji Malta United States China Germany	109 ,, 5,357 ,, 108 ,, 73 ,, 412,766 ,, 2,017 ,, 628 ,,	394 10 10 22,278 117 50	334,110 lbs.		28. per lb.
Leaf {	Great Britain Victoria South Australia United States Hongkong South Sea Islands New Caledonia Germany	949,440 lbs.  101,807 lbs.  14,523 ,, 200 ,, 724,060 ,, 2,020 ,, 4,322 ,, 6,873 ,, 2,261 ,,	59,965  6,312  . 1,145	334,110 105	33,411 0 0	28. per 16. 9 Mar., 1871.
		856,066 lbs.	35,108	834,780 lbs.	41,739 0 0	is. per lb. 9 Mar., 1871.
Cigars	Great Britain Victoria South Australia Queensland Tasmania New Zealand Ceylon India Hong Kong Malta	49,297 lbs. 18,750 ,, 2,095 ,, 1,190 ,, 652 ,, 411 ,, 1,199 ,, 153,244 ,, 394 ,,	19,985 7,612 1,400 483 150 253 99 245 31,888			
	Singapore	14,747 " 10,017 " 5.551 " 12 " 12 " 984 " 13,048 " 64,142 "	3,030 2,445 1,820 128 5 4 234 2,420 16,664		,	
Snuff {	Great Britain Victoria South Australia	336,267 lbs.  715 lbs.  39 " 20 "	89,005 162 7 5	214,976 lbs.	53,744 0 0	5s. per lb. 9 March, 1871.
Tortoise-shell $\ldots \Big\{$	Fiji South Sea Islands	774 lbs. 496 lbs. 2,063 ,, 2,559 lbs.	174 264 1,304	factured Tobacco.		Thus
	Great Britain Victoria South Australia Queensland Tasmania New Zealand Fiji	5,727 pkgs. 1,317 ,, 358 ,, 72 ,, 26 ,, 16 ,,	1,568 156,908 15,273 6,485 1,834 628 118 66	-		Free.
Toys and Fancy Goods	Hong Kong China United States South Sea Islands Japan New Caledonia France	509 ", 124 ", 584 ", 5 ", 10 ", 26 ", 223 ",	6,049 1,082 5,422 50 53 468 6,388			
· ·	Belgium Germany	597 ,, 59609 pkgs.	383 8,395 209,602			Free.

Articles.	Countries	Importation	s.	Entered for	Du	ity.
Articles.	whence Imported.	Quantities.	Value.	Home Consumption,	Gross Amount received.	Rate, and when imposed
;			£		£ s. d.	34 Vic. No. 21
Turpentine	Great Britain Victoria South Australia Queensland	7,207 galls. 3,078 ,, 2,515 ,,	1,425 822 369			•
	United States	43,834 ,,	7,099			•
C	Great Britain	56,680 galls.	9,735	51,960 galls.	2,598 0 0	18. per gall. 17 Mar., 1871
Turnery and Wood- ware	Great Britain Victoria South Australia Queensland New Zealand Hong Kong China United States Germany	316 pkgs. 3,569 ", 784 ", 49 ", 23 ", 120 ", 31 ", 14,163 ",	6,111 3,748 1,041 27 275 333 104 17,228			
	•	19,107 pkgs.	29,823		************	Free.
Upholstery {	Great Britain Victoria South Australia Queensland Tasmania Fiji	334 pkgs. 4,683 ,, 162 ,, 301 ,, 4 ,, 18 ,,	5,543 10,151 653 1,136 28 30			
	Point de Galle Hong Kong Singapore United States Java Germany	339 " 160 " 61 " 1 " 377 " 2 "	1,258 850 302 5 786 250		, .	
	·	6,442 pkgs.	20,992	<b></b>	**********	Free.
<b>V</b> arnish {	Great Britain Victoria South Australia Queensland Tasmania United States France Germany	18,655 galls. 6,524 ", 500 ", 39 ", 48 ", 2,059 ", 87 ", 9 "	10,682 3,676 289 40 50 1,086 28			
		27,921 galls.	15,858	27,720 galls.	2,772 0 0	2s. per gall. 17 Mar., 1871.
Vermicelli and Macaroni	Great Britain Victoria South Australia Queensland Hong Kong China France Germany	273 pkgs. 94 " 26 " 10 " 133 " 23 " 240 "	1,237 113 34 3 177 23 538 145			
	•	819 pkgs.	2,270	,	•••••	Free.
Vinegar	Great Britain South Australia Queensland Tasmania Germany	97,980 galls. 12,006 ,, 6,228 ,, 611 ,, 5 ,, 4,717 ,,	11,006 1,303 995 82 2 258			
	_	121,547 galls.	13,646	124,920 galls.	3,123 0 0	6d. per gall. 17 Mar., 1871.
. Watches and Clocks {	Great Britain Victoria South Australia Queensland Tasmania New Zealand Fiji India United States	1,030 pkgs.  153 " 41 " 60 " 51 " 31 " 1 " 2,875 "	65,203 8,954 1,253 418 4,001 476 1			
	New Caledonia France Germany	3 " 25 ", 10 ", 4,281 pkgs.	60 4,875 389 120,903			Freé.

		Countries	Importation	s.	Entered for	Dı	ıty.
	Articles.	whence imported.	Quantities.	. Value.	Home Consumption.	Gross Amount received.	Rate, and when imposed.
Whitin	g and Chalk	Great Britain Victoria South Australia Germany	5,178 casks 365 ,, 58 ,, 5 ,,	£ 2,368 325 53 3		£ s. d.	34 Vic. No. 21.
			5,606 casks	2,749		**************	Free.
	Sparkling	Great Britain Victoria South Australia Queensland New Zealand United States France Belgium	26,560 galls. 2,064 ,, 661 ,, 13 ,, 149 ,, 63 ,, 663 ,,	42,742 3,636 1,102 18 211 135 1,361		,	,
Wine			30,179 galls.	49,215	22,020 galls.	11,010 0 0	43 Vic. No. 16. 10s. per gall.
·	Still	Great Britain Victoria South Australia Queensland Tasmania New Zealand Fiji China Italy	178,464 galls. 11,075. " 38,362 ", 548 ", 6 ", 36 ", 52 ", 147 ",	74,332 5,885 11,622 361 3 15 21 15 85			11 Dec., 1879.
		New Caledonia France Germany	465 ,, 6,532 ,, 1,787 ,,	4,088 489	,		
			237,478 galls.	97,058	160,592 galls.	40,148 0 0	5s. per gall. 11 Dec., 1879.
	$Washed \dots \left\{ \begin{array}{c} \\ \\ \end{array} \right.$	Victoria South Australia Queensland New Zealand Fiji	32,548 lbs. 1,800 ,, 1,433,577 ,, 6,289 ,, 230 ,,	2,100 120 91,041 396	-		
Wool {			1,474,444 lbs.	93,672		••••••	Free.
	Greasy	Victoria            Queensland            Fiji            Tasmania            New Zealand            New Calcdonia	1,249,514 lbs. 14,010,470 ,, 1,330 ,, 1,634 ,, 4,886 ,, 23,168 ,,	53,801 516,794 52 75 156 1,099			
			15,291,002 lbs.	571,977		***************************************	Free.
Woolpa	cks {	Great Britain Victoria South Australia Queensland India	49,777 No. 183,959 ,, 50,693 ,, 1,652 ,, 299,100 ,,	6,081 24,284 8,072 246 39,684		,	
		Great Britain Victoria	585,181 No.  1,506 cases 2 ,,	78,367 24,780 39	511,360 No.	6,392 0 0	34 Vic. No. 21. 3d. each. 17 Mar., 1871.
Yellow	(Shcets) {	New Zealand France Germany	19 ,, 30 ,, , 3 <sup>1</sup> ,,	301 456 400			
Metal		Guest Britain	1,588 cases	25,976	•••••••••••••	*************	Free.
	(Nails) {	Great Britain Victoria	1,905 pkgs.	5,383 35			
			1,914 pkgs.	5,418		************	Free .
Zinc	:	Great Britain Victoria South Australia Queensland Tasmania New Zealand France Germany	1,932 cwt. 145 ,, 61 ,, 30 ,, 4 ,, 114 ,, 30 ,, 128 ,,	2,240 166 109 25 6 200 30			
			2,444 cwt.	2,916			Free.
		Total value of I	mports: £	20,960,157		/	

 ${\rm E\,X\,P\,O\,R\,T\,S}.$  No. 50.—GENERAL EXPORTS from the Colony of New South Wales in the Year 1883.

Acrated Waters { S. S. S. S. S. S. S. S. S. S. S. S. S.	Countries to which Exported.  Victoria South Australia New Zealand Queensland South Sea Islands  Victoria South Australia Tasmania New Zealand New Zealand South Australia Tasmania New Zealand Queensland New Zealand Queensland South Sea Islands South Sea Islands South Australia Tasmania New Zealand Queensland New Zealand Queensland New Zealand Queensland New Zealand Queensland New Caledonia Fiji Islands South Sea Islands	Produce and Manufacture of the Colony.  16 cases 1 ,, 41 cases 908 ,, 10 ,, 11 ,, 259 ,, 419 ,, 62 ,, 10 ,, 23 ,, 31 ,, 1,120 pkgs.  I pkg.	British, Foreign, and other Colonial Produce and Manufacture.  3 cases 6 ,, 8 ,, 193 ,, 75 ,, 8 ,, 2 ,, 295 cases  4 pkgs. 86 ,, 119 ,, 34 ,, 1,291 ,, 129 ,, 39 ,, 7 ,, 40 ,, 17,49 pkgs.  5 pkgs. 381 ,, 151 ,, 126 ,, 126 ,, 126 ,, 126 ,, 964 ,, 964 ,,	Total.  16 cases 4 " 6 " 49 " 1,101 " 85 " 19 " 3 "  1,283 cases  248 pkgs. 144 " 133 " 293 " 1,710 " 191 " 49 " 30 " 71 "  2,869 pkgs.  6 pkgs. 381 " 151 " 126 "	Produce and Manufacture of the Colony.  £  24 2	British, Foreign, and other Colonial Produce and Manufacture.  \$\prescript{\prescript{\subseteq}} \frac{5}{55} \frac{28}{28} \frac{202}{16} \frac{6}{6} \frac{133}{181} \frac{14}{49} \frac{2,129}{204} \frac{55}{55} \frac{11}{160} \frac{6}{6} \frac{2,831}{87}	Total.  £  24 7 55 90 1,940 228 36 8 2,388  440 200 203 389 2,766 291 72 34 111 4,506
Acids <td< td=""><td>South Australia Tasmania New Zealand Queensland New Caledonia Fiji Islands South Sea Islands Victoria South Australia Tasmania New Zealand Queensland South Sea Islands South Sea Islands Fiji Islands South Sea Islands South Sea Islands South Sea Islands South Sea Islands South Australia Tasmania New Zealand Queensland Victoria South Australia Tasmania New Zealand Queensland New Zealand New Zealand New Caledonia Fiji Islands</td><td>1 ,,  41 cases 908 ,, 10 ,, 11 ,, 1 ,, 1 ,, 988 cases  244 pkgs. 58 ,, 14 ,, 259 ,, 419 ,, 62 ,, 10 ,, 23 ,, 31 ,,  1,120 pkgs.  1 pkg.</td><td>6 "8 "193 "75 "8 "2 "75 "8 "75 "8 "75 "8 "75 "8 "75 "8 "7 "749 "7 "749 "740 "749 "740 "749 "740 "749 "740 "749 "740 "749 "740 "740 "740 "740 "740 "740 "740 "740</td><td>4 " 6 " 49 " 1,101 " 85 " 19 " 3 "  1,283 cases  248 pkgs. 144 " 133 " 293 " 1,710 " 191 " 49 " 30 " 71 "  2,869 pkgs.  6 pkgs. 381 " 151 "</td><td>24 2 2 3 1,412 26 20 2 1,548 434 67 19 340 637 87 17 23 51</td><td>55 55 28 528 202 16 6 840 6 1333 184 49 2,129 204 555 11 60</td><td>24 7 55 90 1,940 228 36 8 2,388 440 200 203 389 2,766 291 72 34 111 4,506</td></td<>	South Australia Tasmania New Zealand Queensland New Caledonia Fiji Islands South Sea Islands Victoria South Australia Tasmania New Zealand Queensland South Sea Islands South Sea Islands Fiji Islands South Sea Islands South Sea Islands South Sea Islands South Sea Islands South Australia Tasmania New Zealand Queensland Victoria South Australia Tasmania New Zealand Queensland New Zealand New Zealand New Caledonia Fiji Islands	1 ,,  41 cases 908 ,, 10 ,, 11 ,, 1 ,, 1 ,, 988 cases  244 pkgs. 58 ,, 14 ,, 259 ,, 419 ,, 62 ,, 10 ,, 23 ,, 31 ,,  1,120 pkgs.  1 pkg.	6 "8 "193 "75 "8 "2 "75 "8 "75 "8 "75 "8 "75 "8 "75 "8 "7 "749 "7 "749 "740 "749 "740 "749 "740 "749 "740 "749 "740 "749 "740 "740 "740 "740 "740 "740 "740 "740	4 " 6 " 49 " 1,101 " 85 " 19 " 3 "  1,283 cases  248 pkgs. 144 " 133 " 293 " 1,710 " 191 " 49 " 30 " 71 "  2,869 pkgs.  6 pkgs. 381 " 151 "	24 2 2 3 1,412 26 20 2 1,548 434 67 19 340 637 87 17 23 51	55 55 28 528 202 16 6 840 6 1333 184 49 2,129 204 555 11 60	24 7 55 90 1,940 228 36 8 2,388 440 200 203 389 2,766 291 72 34 111 4,506
Acids <td< td=""><td>South Australia Tasmania New Zealand Queensland New Caledonia Fiji Islands South Sea Islands Victoria South Australia Tasmania New Zealand Queensland South Sea Islands South Sea Islands Fiji Islands South Sea Islands South Sea Islands South Sea Islands South Sea Islands South Australia Tasmania New Zealand Queensland Victoria South Australia Tasmania New Zealand Queensland New Zealand New Zealand New Caledonia Fiji Islands</td><td>1 ,,  41 cases 908 ,, 10 ,, 11 ,, 1 ,, 1 ,, 988 cases  244 pkgs. 58 ,, 14 ,, 259 ,, 419 ,, 62 ,, 10 ,, 23 ,, 31 ,,  1,120 pkgs.  1 pkg.</td><td>6 "8 "193 "75 "8 "2 "75 "8 "75 "8 "75 "8 "75 "8 "75 "8 "7 "749 "7 "749 "740 "749 "740 "749 "740 "749 "740 "749 "740 "749 "740 "740 "740 "740 "740 "740 "740 "740</td><td>4 " 6 " 49 " 1,101 " 85 " 19 " 3 "  1,283 cases  248 pkgs. 144 " 133 " 293 " 1,710 " 191 " 49 " 30 " 71 "  2,869 pkgs.  6 pkgs. 381 " 151 "</td><td>1,412 26 20 2 2 1,548 434 67 19 340 637 87 17 23 51 1,675</td><td>5 55 28 528 202 16 6 840 6 133 18 1 49 2,129 204 55 11 60 2,831</td><td>7 55 90 1,940 228 36 8 2,388 440 200 203 389 2,766 291 72 34 111</td></td<>	South Australia Tasmania New Zealand Queensland New Caledonia Fiji Islands South Sea Islands Victoria South Australia Tasmania New Zealand Queensland South Sea Islands South Sea Islands Fiji Islands South Sea Islands South Sea Islands South Sea Islands South Sea Islands South Australia Tasmania New Zealand Queensland Victoria South Australia Tasmania New Zealand Queensland New Zealand New Zealand New Caledonia Fiji Islands	1 ,,  41 cases 908 ,, 10 ,, 11 ,, 1 ,, 1 ,, 988 cases  244 pkgs. 58 ,, 14 ,, 259 ,, 419 ,, 62 ,, 10 ,, 23 ,, 31 ,,  1,120 pkgs.  1 pkg.	6 "8 "193 "75 "8 "2 "75 "8 "75 "8 "75 "8 "75 "8 "75 "8 "7 "749 "7 "749 "740 "749 "740 "749 "740 "749 "740 "749 "740 "749 "740 "740 "740 "740 "740 "740 "740 "740	4 " 6 " 49 " 1,101 " 85 " 19 " 3 "  1,283 cases  248 pkgs. 144 " 133 " 293 " 1,710 " 191 " 49 " 30 " 71 "  2,869 pkgs.  6 pkgs. 381 " 151 "	1,412 26 20 2 2 1,548 434 67 19 340 637 87 17 23 51 1,675	5 55 28 528 202 16 6 840 6 133 18 1 49 2,129 204 55 11 60 2,831	7 55 90 1,940 228 36 8 2,388 440 200 203 389 2,766 291 72 34 111
Acrated Waters Single Sing	South Australia Tasmania New Zealand Queensland New Caledonia Fiji Islands South Sea Islands San Francisco  Great Britain Victoria South Australia Tasmania Tasmania New Zealand Queensland New Caledonia Fiji Islands	244 pkgs. 58 " 14 " 259 " 419 " 62 " 10 " 23 " 31 "  1,120 pkgs.  1 pkg.	4 pkgs. 86 ,, 119 ,, 34 ,, 1,291 ,, 129 ,, 39 ,, 7 ,, 40 ,,  1,749 pkgs.  5 pkgs. 381 ,, 151 ,, 126 ,, 44 ,,	248 pkgs. 144 " 133 " 293 " 1,710 " 191 " 49 " 30 " 71 "  2,869 pkgs.  6 pkgs. 381 " 151 "	434 67 19 340 637 87 17 23 51 1,675	6 133 184 49 2,129 204 55 11 60	440 200 203 389 2,766 291 72 34 111
Acrated Waters Single Sing	South Australia Tasmania New Zealand Queensland New Caledonia Fiji Islands South Sea Islands San Francisco  Great Britain Victoria South Australia Tasmania Tasmania New Zealand Queensland New Caledonia Fiji Islands	58 " 14 " 259 " 419 " 62 " 10 " 23 " 31 "  1,120 pkgs.  1 pkg.  35 pkgs.  5 "	86 ", 119 ", 34 ", 1,291 ", 129 ", 39 ", 7 ", 40 ",  1,749 pkgs.  5 pkgs. 381 ", 151 ", 126 ", 44 ",	144 " 133 " 293 " 1,710 " 191 " 49 " 30 " 71 "  2,869 pkgs.  6 pkgs. 381 " 151 "	67 19 340 637 87 17 23 51 1,675	133 18 t 49 2,129 204 55 11 60	200 203 389 2,766 291 72 34 111 4,506
Agricultural Implements S  Anchors S  Antimony   Metal C	Victoria South Australia Tasmania New Zealand Queensland New Caledonia Fiji Islands	1 pkg.	5 pkgs. 381 ,, 151 ,, 126 ,,	6 pkgs. 381 " 151 "	12		
Agricultural Implements S  Anchors S  Antimony   Metal C	Victoria South Australia Tasmania New Zealand Queensland New Caledonia Fiji Islands	35 pkgs. 5 "	381 ,, 151 ,, 126 ,, 44 ,,	381 "	1 .	87	99
Anchors \ \ \ \ \ \ \ \ \ \ \ \ \ \ \		I ,,	73 » 80 "	44 ", 999 ", 78 ", 81 ",	211	5,547 488 927 370 6,546 206 422 20	5.547 488 927 370 6,757 222 426 20
Anchors \ \ \ \ \ \ \ \ \ \ \ \ \ \ \		42 pkgs.	1,831 pkgs.	1,873 pkgs.	243	14,613	14,856
Antimony }	South Australia Tasmania Queensland New Caledonia Fiji Islands South Sea Islands		.8 No. 4 ,, 67 ,, 62 ,, 145 ,, 30 ,,	8 No. 4 " - 67 " 62 " 145 " 30 ",		12 31 217 63 117 44	12 31 217 63 117 44
Antimony }			316 No.	316 No.		484	. 484
	Great Britain  Great Britain	369 cwt.	ne ewt	369 cwt.	679		679
ļ [] V	Great Britain Victoria South Australia	7,142 cwt. 6 pkgs. 5 "	75 cwt. 82 pkgs. 868 "	7,217 cwt 82 pkgs. 874 ,,	4,876	1,457 3,841	4,936 1,457 3,996
Apparel   T	Tasmania New Zealand Queensland Western Australia Fiji Islands South Sea Islands New Caledonia Hong Kong	17 pkgs. 165 ,, 1 ,, 3 ,, 3 pkgs.	31 " 12 " 48 " 641 " 2 " 30 " 37 " 40 " 1 " 9 "	36 ,, 12 ,, 65 ,, 806 ,, 3 ,, 33 ,, 37 ,, 43 ,, 1 ,,	115 5,129 10 189	470 121 1,027 21,557 102 527 340 1,240 20	512 121 1,142 26,686 112 716 340 1,285 20
	Bombay			ı "		60	60
	Great Britain	200 pkgs.	1,802 pkgs.	2,002 pkgs.	5,685	30,792	36,477
Arms and Ammuni.	Great Britain Victoria South Australia Tasmania New Zealand Queensland Western Australia Nouth Sea Islands New Caledonia Fiji Islands	A	2 cases 11 ,, 1 ,, 5 ,, 240 ,, 1 ,, 47 ,, 7 ,, 90 ,, 5 ,, 1 ,,	2 cases  II "  I "  5 "  240 "  I "  47 "  90 "  5 "  1 "		32 128 6 2 66 3,402 26 578 166 959 50 12	32 128 6 2 66 3,402 26 578 166 959 50 12

-				Quantities.			Value.	
Arti	icles.	Countries to which Exported.	Produce and Manufacture of the Colony.	British, Foreign, and other Colonial Produce and Manufacture.	Total.	Produce and Manufacture of the Colony.	British, Foreign, and other Colonial Produce and Manufacture.	Total.
		Great Britain Victoria		I case	I case	£	£ 60 45°	£ 60 450
	Caps {	South Australia New Zealand Queensland South Sea Islands	••••••	2 ,, 9 ,, 99 ,,	2 ,, 9 ,, 99 ,, II ,,		89 1,058 43	1 89 1,058
,		New Caledonia Fiji Islands		9 ", 7 ", 168 cases	9 ", 7 ", 168 cases		98 50 1,849	43 98 50 1,849
,		South Australia Tasmania		22 Cases	22 Cases		180	180
	Cart- ridges	New Zealand Queensland South Sea Islands New Caledonia		2 ,, 256 ,, 23 ,, 26 ,,	2 ,, 256 ,, 23 ,, 26 ,,		8 1,955 192 199	8 1,955 192 199
		Fiji Islands		38 ,, 368 cases	38 ,, 368 cases		<sup>2</sup> 37 <sup>2</sup> ,773	<sup>2</sup> 37 <sup>2</sup> ,773
Arms and	Litho- fracteur & Dyna-	South Australia New Zealand Queensland		6,300 lbs. 19,200 ,, 73,988 ,,	6,300 lbs. 19,200 ,, 73,988 ,,		473 1,825 6,550	473 1,825 6,550
Ammuni- <	mite	New Caledonia Fiji Islands		13,640 ,, 500 ,, 113,628 lbs.	13,640 ,, 500 ,, 113,628 lbs.		1,072	1,072 42 9,962
		Victoria South Australia		75 lbs.	75 lbs. 6,920 ,,		9,962 3 120	3
-	Powder (Blasting)	Queensland · New Caledonia · Fiji Islands ·	•••••••••••••••••••••••••••••••••••••••	63,615 ,, 20,475 ,, 1,930 ,,	63,615 ,, 20,475 ,, 1,930 ,,		1,602 459 47	1,602 459 47
		Victoria		93,015 lbs. 6 lbs.	93,015 lbs. 6 lbs.		2,231	2,231
	Powder (Sporting)	South Australia Queensland Western Australia South Sea Islands		1,200 ,, 24,104 ,, 480 ,, 10,701 ,,	1,200 ,, 24,104 ,, 480 ,, 10,701 ,,		121 2,082 48 1,074	121 2,082 48 1,074
		New Caledonia Fiji Islands		2,544 ,, 8,243 ,,	2,544 ,, 8,243 ,,		242 531	242 531
		South Australia Queensland		47,278 lbs.  1 cwt. 421 ,,	47,278 lbs.  r cwt. 421 ,,		4,099 738	4,099 2 738
ļ	Shot	Western Australia South Sea Islands New Caledonia Fiji Islands		7 ", 194 ", 95 ", 128 ",	7 " 194 ", 95 " 128 ",		335 153 198	335 153 198
		Great Britain Victoria		846 cwt. 6,288 lbs. 7,916 ,,	846 cwt. 6,288 lbs. 7,916 ,,		1,438 101 118	1,438 101 118
Arrowroot		South Australia Tasmania New Zealand Queensland	224 lbs. 3,360- ,,	224 ,, 224 ,, 448 ,, 1,120 ,,	224 ,, 448 ,, 3,808 ,, 1,120 ,,	4 57	3 4 7 19	3 8 64 19 6
	Į.	New Caledonia Fiji Islands	3,696 lbs.	35 <sup>2</sup> ,, 1,150 ,, 17,722 lbs.	35 <sup>2</sup> ,, 1,26 <sup>2</sup> ,, 21,418 lbs.	63	275	338
		Great Britain Victoria		30 bales 82 ,,	30 bales 82 ,,		270 802	270 802
Bags and Sa	acks	South Australia Tasmania New Zealand Queensland	2 bales	25 ,, 10 ,, 400 ,,	11 ,, 25 ,, 10 ,, 402 ,,		116 250 96 4,241	116 250 96 4,296
		South Sea Islands New Caledonia Fiji Islands	ı bale	40 ,, 441 ,, 239 ,,	40 ,, 442 ,, 239 ,,	12	408 4,124 2,593	408 4,136 2,593
D //		Victoria	3 bales	1,278 bales 7 bales	1,281 bales 7 bales	67	12,900	12,967 
Bags (Gunn	ıy) {	New Caledonia	*************	6 ,,	6 ,,		50	<u>5</u> 0
				13 bales	13 bales	••••••••••••••••••••••••••••••••••••••	97	97

### ${\tt EXPORTS-} continued.$

			Quantities.			Value.	
Articles,	Countries to which Exported.	Produce and Manufacture of the Colony.	British, Foreign, and other Colonial Produce and Manufacture.	Total.	Produce and Manufacture of the Colony.	British, Foreign, and other Colonial Produce and Manufacture.	Total.
Bark (Ground & Chopped)	Great Britain Victoria Tasmania New Zealand Queensland	140 cwt. 20,745 ,, 2,711 ,, 383 ,, 4,970 ,, 28,949 cwt.	8,695 cwt. 1,210 ,, 720 cwt. 11,249 ,, 21,874 cwt.	8,835 cwt. 21,955 ,, 2,711 ,, 1,103 ,, 16,210 ,, 50,823 cwt.	£ 60 7,812 679 156 1,764	£ 3,403 458 288 4,802 8,951	£ 3,463 8,270 679 444 6,566 19,422
Baskets & Basketware	Victoria South Australia Tasmania New Zealand Queensland Western Australia South Sea Islands New Caledonia Fiji Islands	10 pkgs.  1 ,,  2 ,,  20 ,,  189 ,,  3 ,,  19 ,,  44 ,,	359 pkgs. 161 ,, 243 pkgs. 1,307 ,, 1 pkg. 48 ,, 20 ,,	369 pkgs. 162 ,, 2 ,, 263 ,, 1,496 ,, 4 ,, 67 ,, 64 ,,	6 1 5 5 239 3 3 24 39	194 60  716  2 47 25	200 61 5 78 955 3 5 71 64
Beche-de-mer {	Victoria Hong Kong	291 pkgs.	2,139 pkgs. 7 cwt. 1,126 ,,	2,430 pkgs. 7 cwt. 1,126 ,,	325	38 3,468	38 3,468
(In bottle	Great Britain Victoria South Australia Tasmania New Zealand Queensland South Sea Islands New Caledonia Fiji Islands Norfolk Island Honolulu	367 galls.	2,977 galls. 9,268 ,, 6,165 ,, 1,009 ,, 51,008 ,, 7,190 ,, 19,170 ,, 7,904 ,, 53 ,, 76 ,,	1,133 cwt.  2,977 galls. 9,268 ., 2,883 ., 6,165 ., 1,009 ., 51,008 ., 7,190 ., 19,170 ., 8,271 ., 53 ., 76 .,	73	3,506  904 2,203 760 1,654 264 12,097 1,601 4,730 1,956 15 20	3,506 904 2,203 760 1,654 264 12,097 1,601 4,730 2,029 15
Beer {	San Francisco	367 galls.	1,555 ,, 109,258 galls.	1,555 ,, 109,625 galls.	73	450 26,654	450 26,727
In wood	Victoria South Australia New Zealand Queensland South Sea Islands New Caledonia Fiji Islands Honolulu	928 galls. 90 ,, 702 galls. 6,824 galls. 12,500 ,, 540 ,,	110 galls. 50 ,, 1,550 .,, 12,811 ,, 67 ,,	1,038 galls. 140 ,, 1,550 ,, 13,513 ,, 67 ,, 6,824 ,, 12,500 ,, 540 ,,	93 6  80  519 1,014 50	14 6 196 1,590 9	107 12 196 1,670 9 519 1,014 50
Beeswax	Great Britain Victoria New Zealand Queensland New Caledonia Hong Kong Genoa	21,584 galls.  30,819 lbs.  23 ,, 1,702 ,, 360 ,, 70 ,, 481 ,, 300 ,,	14,588 galls.	36,172 galls.  30,819 lbs. 23 ,, 1,702 ,, 360 ,, 70 ,, 481 ,, 300 ,,	1,762 1,506 1 81 16 3 20 13	1,815	3,577 1,506 1 81 16 3 20 13
Biscuits $\left\{ egin{array}{cccccccccccccccccccccccccccccccccccc$	Victoria South Australia New Zealand Queensland South Sea Islands New Caledonia Fiji Islands Hong Kong Norfolk Island	33,755 lbs.  2,206 lbs.  112 ,, 6,784 ,, 122,000 ,, 58,003 ,, 27,930 ,, 2,000 lbs.	1,101 lbs. 99 " 5,095 lbs. 285 ", 17,114 ", 2,200 ", 11,636 ",	33,755 lbs.  1,101 lbs. 2,305 " 112 " 11,879 " 122,285 " 75,117 " 30,130 " 11,636 " 2,000 "	1,640 56 3 129 1,422 864 496	54 3  160 8 314 20 200	1,640 54 59 3 289 1,430 1,178 516 200 18
Bismuth (Ore)	Great Britain	219,035 lbs.  74 cwt.		74 cwt.	2,988 650	759	3,747 650
Blacking	Victoria Tasmania South Australia New Zealand Queensland New Caledonia Fiji Islands		1 pkg. 11 pkgs. 4 " 6 " 131 " 10 " 8 "	I pkg. II pkgs. 4 " 6 " 131 " 10 " 8 "		2 52 29 13 518 31 22	2 . 52 29 13 518 31 22
			171 pkgs.	171 pkgs.		667	667

Blue {  Gr Vic Soi Ne Fij  Boats {  Gr Vic Soi Ne Fij  Soi Ne Fij  Bone-dust {  Gr Vic Ne Fij  Re Qu	Countries to which Exported.  Treat Britain ictoria outh Australia outh Sea Islands iji Islands  Victoria outh Australia iji Islands  Victoria outh Australia iji Islands  Victoria outh Australia iji Islands  ew Caledonia iji Islands  reat Britain ictoria asmania ew Zealand ueensland iji Islands	Produce and Manufacture of the Colony.  I No. I , , , , , , , , , , , , , , , , , , ,	British, Foreign, and other Colonial Produce and Manufacture.  40,572 lbs. 28 " 184 " 9,578 " 1,596 " 4,144 " 3,140 " 59,242 lbs.	Total.  40,572 lbs. 28 " 184 ", 9,578 " 1,596 ", 4,144 ", 3,140 ",  59,242 lbs.  1 No. 1 ", 26 ", 2 ", 4 ",	Produce and Manufacture of the Colony.	British, Foreign, and other Colonial Produce and Manufacture.  £ 1,117 1 5 283 48 123 102 1,679	Total.  £ 1,117 1 5 283 48 123 102 1,679 45 30
Blue   Vison   Soi   Soi   Soi   Ne   Fij	ictoria outh Australia ueensland outh Sea Islands ew Caledonia iji Islands  Victoria outh Australia ueensland ew Caledonia iji Islands ew Caledonia iji Islands ew Caledonia iew Zaland ew Zealand ew Zealand ueensland	1 No. 1 ", 22 ", 1 ", 4 ", 29 No. 23 tons	28 " 184 " 9,578 " 1,596 " 4,144 " 3,140 "  59,242 lbs.	28 ,, 184 ,, 9,578 ,, 1,596 ,, 4,144 ,, 3,140 ,, 59,242 lbs.	45 30 1,458 200	1,117 1 5 283 48 123 102 1,679	1,117 1 5 283 48 123 102 1,679 45
$\begin{bmatrix} \text{So} & \text{Qu} \\ \text{Ne} \\ \text{Fij} \end{bmatrix}$ $\begin{bmatrix} \text{Bone-dust} & \dots & \dots \end{bmatrix} \begin{bmatrix} \text{Gr} \\ \text{Vis} \\ \text{Ta} \\ \text{Ne} \\ \text{Qu} \end{bmatrix}$	outh Australia ueensland ew Caledonia iji Islands reat Britain ictoria asmania ew Zealand ueensland	1 ,, . 22 ,, 1 ,, 4 ,, 29 No. 23 tons	4 No.	I No. I ,, 26 ,, 2 ,,	45 30 1,458 200	101	45 30 .
$\begin{bmatrix} \text{So} & \text{Qu} \\ \text{Ne} \\ \text{Fij} \end{bmatrix}$ $\begin{bmatrix} \text{Bone-dust} & \dots & \dots \end{bmatrix} \begin{bmatrix} \text{Gr} \\ \text{Vis} \\ \text{Ta} \\ \text{Ne} \\ \text{Qu} \end{bmatrix}$	outh Australia ueensland ew Caledonia iji Islands reat Britain ictoria asmania ew Zealand ueensland	1 ,, . 22 ,, 1 ,, 4 ,, 29 No. 23 tons	4 No.	I ,, 26 ,, 2 ,,	30 1,458 200	101	30 .
$egin{array}{cccccccccccccccccccccccccccccccccccc$	ictoria asmania ew Zealand ueensland	23 tons	5 No.		130	400	1,559 600 130
$egin{array}{cccccccccccccccccccccccccccccccccccc$	ictoria asmania ew Zealand ueensland	•		34 No.	1,863	501	2,364
( F1)	-3	522 ,, 2,613 ,, 2 ,, 2 ,,	158 tons.	23 tons 25 ,, 522 ,, 2,771 ,, 2 ,, 2 ,,	115 140 2,887 13,787 10	818	115 140 2,887 14,605 10
		3,187 tons	158 tons.	3,345 tons	16,949	818	17,767
$\left\{ egin{array}{ll} \mathrm{Building} & \ldots \end{array} \right\} \left[ egin{array}{ll} \mathrm{Ta} \\ \mathrm{So} \end{array} \right]$	asmania outh Sea Islands	477,750 No. 1,400 ,, 1,000 ,, 122,254 ,,		477,750 No. 1,400 ,, 1,000 ,, 122,254 ,,	922 4 3 311		922 4 3 311
Bricks {	•	602,404 No.	***************************************	602,404 No.	1,240		1,240
$egin{array}{cccc}  ext{Fire} \dots &  ext{So} \  ext{No}$	Pasmania  Tew Zealand  Queensland  Outh Sea I-lands  Tew Caledonia  Fiji Islands	1,035 No. 4,000 No.	28,500 No. 1,000 ,, 51,985 ,, 300 ,, 11,664 ,, 5,100 ,,	28,500 No. 1,000 ,, 53,020 ,, 300 ,, 15,664 ,, 5,100 ,,	7	182 8 366 2 96 37	182 8 373 2 117 37
		5,035 No.	98,549 No.	103,584 No.	28	691	719
So   Tr   No     So   Tr   No     So     No     No     No     No     No     No     No     No     No     No     No     No	Victoria  Jouth Australia  Lasmania  Vew Zealand  Vestern Australia  Justenstand  Vestern Australia  Justenstand  Vew Caledonia  Tiji Islands	1 pkg. 4 pkgs. 541 pkgs. 31 pkgs.	114 pkgs. 3 " 56 " 1,745 " 8 " 47 " 38 "	114 pkgs.  4 " 9 " 56 " 2,286 "  8 " 78 " 52 "	667	231 6 24 20 2,907 2 22 308 207	231 8 36 20 3,574 2 22 347 227
		591 pkgs.	2,017 pkgs.	2,608 pkgs.	740	3,727	4,467
Building Material So Ta Q Q So N	Victoria South Australia 'asmania New Zealand Queensland South Sea Islands Vew Caledonia Fiji Islands	203 pkgs. 19 ",	9 pkgs. 27 " 11 " 348 " 420 pkgs. 451 "	203 pkgs. 28 ,, 27 ,, 11 ,, 1,999 ,, 441 ,, 678 ,,	91 21  2,560 123 30 403	86 440 . 12 673 	91 107 440 12 3,233 123 232 1,553
		2,198 pkgs.	1,266 pkgs.	3,464 pkgs.	3,228	2,563	5,791
V   Sc   T: N   Q   Sc   N   F   H   B   M   M	Freat Britain Victoria Victoria Couth Australia Couth Australia Couth Zealand Couth Sea Islands New Caledonia Fiji Islands Honolulu Bombay Mauritius Venice	106,591 lbs. 8,412 ,, 140,181 ,, 12,390 ,, 298,864 lbs. 3,073 ,, 30,789 ,, 15,842 ,, 19,640 ,, 720 ,, 2,640 ,,	41,776 lbs. 16,088 ,, 1,400 ,, 4,715 ,, 3,536 ,, 55,742 ,, 422 ,, 3,993 ,, 12,621 ,,	148,367 lbs. 24,500 ,, 141,581 ,, 17,105 ,, 3,536 ,, 354,606 ,, 3,495 ,, 28,463 ,, 19,640 ,, 720 ,, 2,640 ,, 100 ,,	3,280 345 5,993 355  13,117 188 1,888 914 560 70 132	1,750 646 1119 256 230 3,474 25 233 895	5,030 991 6,112 611 230 16,591 213 2,121 1,809 560 70 132 8
		639,142 lbs.	139,493 lbs.	77,8,635 lbs.	26,842	7,636	34,478

			Quantities.			Value.	
Article .	Countries to which Exported.	Produce and Manufacture of the Colony.	British, Foreign, and other Colonial Produce and Manufacture.	Total.	Produce and Manufacture of the Colony.	British, Foreign, and other Colonial Produce and Manufacture	Total
		,	. ,		£	£	£
	Victoria Tasmania South Australia New Zealand	••••••	3,687 lbs. 45,000 ,, 37,500 ,,	3,687 lbs. 45,000 ,, 37,500 ,,		140 1,531 1,277	140 1,531 1,277
Candles {	Queensland South Sea Islands New Caledonia Fiji Islands	300 lbs.	2,175 ,, 36,437 ,, 1,775 ,, 36,388 ,, 5,225 ,,	2,175 ,, 36,437 ,, 1,775 ,, 36,688 ,, 5,225 ,,		81 1,272 67 1,170 190	81 1,272 67 1,177
	Norfolk Island	300 lbs.	5,225 ,, 300 ,, 168,487 lbs.	5,225 ,, 300 ,, 168,787 lbs.	7	5,738	190- 10 5,745
Canvas	Victoria South Australia Tasmania New Zealand Queensland South Sea Islands New Caledonia		12 bales 1 ,, 15 ,, 34 ,, 116 ,, 29 ,,	12 bales 1 ,, 15 ,, 34 ,, 116 ,,		383 38 437 1,210 2,294 40	383 38 437 1,210 2,294 40
	Fiji Islands	***************************************	29 ,, 59 ,, 267 bales	29 ,, 59 ,, 267 bales	••••••	790 1,510 6,702	790 1,510 6,702
Carriages	Victoria South Australia Tasmania New Zealand Queensland South Sea Islands New Caledonia Fiji Islands	3 No. 5 No. 11 ,, 97 ,, 1 ,, 2 ,, 1 ,,	8 No. 3 " 1 " 15 " 101 ", 3 No.	11 No. 3 " 6 " 26 " 198 " 1 " 5 " 1 "	269 570 5,521 30 84 64	413 200 45 450 4,656	537 200 314 1,020 10,177 30 279 64
	Great Britain	120 No.	131 No.	251 No.	6,662	5,959	12,621
Carriage and Cart Makers' Materials	Victoria Victoria South Australia Tasmania New Zealand Queensland South Sea Islands New Caledonia Fiji Islands	2,000 pkgs. 29,737 " 79,505 " 21 " 135,364 " 2,726 " 93 " 171 " 185 "	2 pkgs. 47 " 1,090 " 88 " 448 " 7,210 " 40 " 527 " 560 "	2,002 pkgs. 29,784 ,, 80,595 ,, 109 ,, 135,812 ,, 9,936 ,, 133 ,, 698 ,, 745 ,,	40 353 853 800 3,694 2,988 95 197 302	7 230 182 425 95 6,998 143 328 1,898	47 583 1,035 1,225 3,789 9,986 238 525 2,200
		249,802 pkgs.	10,012 · pkgs.	259,814 pkgs.	9,322	10,306	19,628
Carts and Waggons	South Australia New Zealand Queensland South Sea Islands New Caledonia Fiji Islands	3 No. 115 " 149 " 58 " 51 " 16 "	13 No.	3 No. 115 ,, 162 ,, 58 ,, 51 ,, 16 ,,	39 1,456 4.772 567 883 211	531	39 1,456 5,303 567 883 211
	٠.	392 No.	13 No.	405 No.	7,928	531	8,459
Cement {	South Australia New Zealand Queensland South Sea Islands New Caledonia Fiji Islands		250 casks 4 ,, 2,634 ,, 64 ,, 64 ,, 756 ,,	250 casks 4 ,, 2,634 ,, 64 ,, 756 ,,		20.4 4 2,214 54 60 665	204 4 2,214 54 60 665
,			3,772 casks	3,772 casks		3,201	3,201
Chain Cables {	Victoria Tasmania Queensland New Caledonia Fiji Islands		97 cwt. 4 ", 309 ", 45 ", 68 ",	97 cwt. 4 " 309 " 45 " 68 "		92 5 361 51 76	92 5 361 51 76
			523 cwt.	523 cwt.		585	585
Charcoal {	Great Britain Victoria New Zealand Fiji Islands	159 tons 263 ,, 20 .,, 9 ,,		159 tons 263 ,, 20 ,, 9 ,,	605 1,052 62 26		605 1,052 62 ,26
		451 tons		451 tons	1,745		1,745

			Quantities.			Value.	
Articles.	Countries to which Exported.	Produce and Manufacture of the Colony.	British, Foreign, and other Colonial Produce and Manufacture.	Total.	Produce and Manufacture of the Colony.	British, Foreign, and other Colonial Produce and Manufacture	Total.
	Great Britain	34 lbs.	and the	430 lbs.	£	£	£
	Victoria	15,072 ,,	396 lbs. 1,626 ,,	16,698 ,, .	2 402	16 58	18 460
,	South Australia New Zealand	36,487 ,,	9,138 "	45,625 ,,	1,100	334	1,434
	Queensland	255,070 ,,	9,594 ,,	26 ,, 264,664 ,,	8,398	431	1 8,829
Cheese {	South Sea Islands New Caledonia	53 <sup>1</sup> ,,	882 ,,	1,413 "	21	43	64
	New Caledonia Fiji Islands	22,919 ,, 1,922 ,,	3,286 ,,	26,205 ,, · 2,303 ,,	780 . 75	146	926 92
	San Francisco		80 ,,	80 "	•••••	. 4	4
	Mauritius Calcutta	1,176 lbs. 1,120 ,,		1,176 ,, 1,120 ,,	52 40		52 40
		334,359 lbs.	25,383 lbs.	359,742 lbs.	10,871	1,049	11,92ò
Chicory	Queensland	······	448 lbs.	448 lbs.	<i>i</i>	6	6
(	Tasmania		16 pkgs.	16 pkgs.		24	24
Chinese Goods	New Zealand Queensland		7 ,,	7 ,,		31	31
Uninese Goods	South Sea Islands		147 ,, 3 ,,	147 ,, 3 ,,		6	221 6
(	Fiji Islands		4 "	4 ,,		13	13
			177 pkgs.	177 pkgs.		295	295
	Victoria		4,085 lbs.	. 4,085 lbs.	*** . * * * * * *	251	251
	South Australia Tasmania		7,348 ,, 3,054 ,,	7,348 ,, 3,054 ,,		519 208	519 208
Chocolate and Cocoa	New Zealand		1,064 ,,	1,064 ,,		138	138
, , ,	Queensland South Sea Islands		12,999 ,,	12,999 ,,		1,392	1,392
	New Caledonia		1,812 ,,	1,812 ,,	*******	99 112	99 112
, (	Fiji Islands		1,627 ,,	1,627 ,,		119	119
•			33,471 lbs.	33,471 lbs.		2,838	2,838
Chrome Ore	Great Britain	••••••	2,530 tons	2,530 tons		- 13,986	13,986
	Great Britain Victoria	3,630 tons 488,978 ,,		3,630 tons 488,978 ,,	2,147 253,908		2,147 253,908
	South Australia	488,978 ,, 128,764 ,,		128,764 ,,	66,463		66,463
	Tasmania New Zealand	29,992 ,,		29,992 ,,	14,807		. 14,807
	Queensland	155,272 ,, 46,979 ,,	***************************************	155,272 ,, 46,979 ,,	24,571		85,411 24,571
	Western Australia	5,719 ,,		5,719 ,,	3,196		3,196
1	South Sea Islands New Caledonia	11,989 ,,	***************************************	2,221 ,, 11,989 ,,	1,307 6,618		1,307 6,618
}	Fiji Islands	12,185 ,,	<b> </b>	12,185 ,,	6,706		6,706
-	Ceylon Bankok	3,154 » 2,303 »		3,154 ,, 2,303 ,,	1,734 1,273		1,734 1,273
	Hong Kong	106,496 ,,		106,496 ,,	58,995		58,995
	Mauritius Manilla	4,384 ,,		4,384 ,,	2,380	•••••	2,380
	Honolulu	1		37,3 <sup>12</sup> ,,	4,406		21,123 4,406
	Singapore	32,990 ,,		32,990 ,,	18,277		r8,277
	Padang Rangoon	4,380 ,, 11,778 ,,		4,380 ,,	2,404 7,434		2,404 7,434
Coal	Madras	2,200 ,,		2,200 ,,	1,675		1,675
	Bombay Guam	1		11,627 ,,	1,109		6,298
ļ	Port Natal	370 ,,	***************************************	370 ,	203		203
*	Japan	2,0		8,593 ,, 4,815 ,,	6;240 2,676		6,240 2,676
	Java	67,814 ,,	***************************************	67,814 ,,	37,243		37,243
	China Panama	32,421 ,,		32,421 ,, 4,187 ,,	20,841		20,841
	Peru	10,499 "		10,499 ,,	6,115		6,115
	San Francisco	. 191,184 ,, . 1,190 ,,	***************************************	191,184 -,,	115,821		115,821 650
	Saigon	200 ,,	***************************************	200 "	160		160
	Nagapatam Diego Garcia	5,126 ,, 2,280 ,,		5,126 ,, 2,280 ,,	2,847 1,410		2,847 1,410
•	Portland (U.S.A.).	. 16,291 ,,		16,291 ,,	9,122		9,122
, ,	Chili Mexico	1 2 00 ~ "		43,480 ,, 6,889 ,,	24,574 3,790		24,574 3,790
	Humboldt Bay	. 1,072 ,,		1,072 ,,	832	*** *****	832
	Burmah San Diego	. 1,100 ,,		1,100 ,, 2,685 ,,	1,768		825 1,768
	,	1,512,445 tons	\	1,512,445 tons	829,662	•••••	829,662
					-1		r
Cobalt { Metal	. Great Britain		200 cwt.	200 cwt.		2,000	2,000

#### ${\bf EXPORTS-} continued.$

				Quantities.	· . · · · · · · · · · · · · · · · · · ·		Value.	
	Articles.	Countries to which Exported.	Produce and Manufacture of the Colony.	British, Foreign, and other Colonial Produce and Manufacture.	Total.	Produce and Manufacture of the Colony.	British, Foreign, and other Colonial Produce and Manufacture.	Total.
Cocoa-nu	its	Victoria South Australia Tasmania New Zealand Queensland		28,380 No. 19,640 ,, 13,640 ,, 1,200 ,, 23,708 ,,	28,380 No. 19,640 ,, 13,640 ,, 1,200 ,, 23,708 ,,	£	£ 204 134 91 6	£ 204 134 91 6 155
				86,568 No.	86,568 No.		590	590
Coffee (I Ground		Victoria South Australia Tasmania New Zealand Queensland South Sea Islands New Caledonia Fiji Islands Norfolk Islands		15,319 lbs. 1,327 ", 6,761 ", 32,572 ", 35,148 ", 5,273 ", 41,219 ", 4,803 ", 48 ",	15,319 lbs. 1,327 ,, 6,761 ,, 32,572 ,, 35,148 ,, 5,273 ,, 41,219 ,, 4,803 ,, 48 ,,		618 71 331 1,455 1,445 266 1,738 280	618 71 331 1,455 1,445 266 1,738 280
				142,470 lbs.	142,470 lbs.	••••••	6,206	6,206
	(Gold	Great Britain Victoria South Australia Tasmania New Zealand Queensland Fiji Islands Singapore Madras Bombay Ceylon Hong Kong San Francisco Honolulu	118 boxes 10 ,, 4 ,, 1 ,, 5 ,, 39 ,, 7 ,, 3 ,, 7 ,, 112 ,, 106 ,, 13 ,,	ı box	118 boxes  11. ",  4 ",  1 ",  5 ",  39 ",  5 ",  7 ",  3 ",  7 ",  112 ",  106 ",  13 ",	543,842 50,000 10,000 5,000 25,000 167,450 13,000 24,500 15,000 679 121,742 493,465 55,000	5,229	543,842 55,229 10,000 5,000 25,000 167,450 13,000 24,500 15,000 679 121,742 493,465 55,000
Coin			432 boxes	ı box	433 boxes	1,559,678	5,229	1,564,907
	Silver	Great Britain Queensland South Sea Islands Fiji Islands France		1 box 12 boxes 4 " 17 " 3 "	1 box 12 boxes 4 " 17 " 3 "		3,665 1,245 6,425 458	3,665 1,245 6,425 458
	Copper	Queensland Fiji Islands		20 boxes	20 boxes		195	12,013
				21 boxes	21 boxes	********	205	205
Coke		Victoria South Australia Tasmania New Zealand Queensland Western Australia New Caledonia	38 tons 148 ,, 40 ,, 40 ,, 26 ,, 7 ,, 4,624 ,,		38 tons 148 ,, 40 ,, 40 ,, 26 ,, 7 ,, 4,624 ,,	76 239 84 106 45 18 7,114		76 239 84 106 45 18 7,114
	•		4,923 tons		4,923 tons	7,682		7,682
Confectio	oner <b>y</b>	Victoria  Tasmania  New Zealand South Australia  Queensland  South Sea Islands  New Caledonia  Fiji Islands	40 lbs.  224 " 3,055 " 100 " 3,359 " 652 " 7,430 lbs.	192 lbs. 672 ,, 1,119 ,, 1,390 ,, 14,055 ,, 688 ,, 1,422 ,, 171 ,, 19,709 lbs.	192 lbs. 672 ,, 1,159 ,, 1,614 ,, 17,110 ,, 788 ,, 4,781 ,, 823 ,, 27,139 lbs.	1 10 114 3 126 24 278	10 45 90 58 714 27 59 6	10 45 91 68 828 30 185 30
Copper -	(Raw	Great Britain Victoria South Australia New Zealand Queensland New Caledonia Calcutta Bombay Singapore Honolulu Madras	117,408 cwt. 1,782 ,, 87 ,, 594 ,, 459 ,, 10 ,, 53,364 ,, 3,273 ,, 60 ,,	21,420 cwt.	138,828 cwt.  1,782	381,881 5,758 277 1,953 1,472 33 171,014 10,585 66 1,263	70,006	451,887 5,758 277 1,953 1,472 33 171,014 10,585 195 66 1,263

	<u> </u>			Quantities.			Value.	•
	Articles.	Countries to which Exported.	Produce and Manufacture of the Colony.	British, Foreign, and other Colonial Produce and Manufacture.	Total.	Produce and Manufacture of the Colony.	British, Foreign, and other Colonial Produce and Manufacture.	Total.
	Regulus	Great Britain	1,690 cwt.		1,690 cwt.	£ 2,704	£	£ 2,704
Copper— contd.	Sheets {	Victoria Queensland New Caledonia Fiji Islands		10 cases 41 ,, 7 ,, 2 ,,	10 cases '41 ,, 7 ,, 2 ,,	••••••	229 227 108 13	229 227 108 13
	•			60 cases	бо саѕеѕ	******	. 577	577
Copra	`{	Great Britain South Sea Islands		78,359 cwt. 6,740 ,,	78,359 cwt. 6,740 ,,	55,995 5,060		55,995 5,060
	_	Great Britain		85,099 cwt.	85,099 cwt.	61,055		61,055
Cordage a	and Rope {	Victoria South Australia Tasmania New Zealand Queensland Western Australia South Sea Islands New Caledonia Fiji Islands Hong Kong Norfolk Island	8 cwt. 35 ,, 36 ,, 703 ,, 39 ,, 27 ,, 39 ,, 174 ,, 173 ,,	24 cwt. 299 " 19 " 44 " 116 " 901 " 112 cwt. 404 " 355 " 139 " 4 "	24 cwt. 307 " 54 " 80 " 819 " 940 " 27 " 151 " 578 " 528 " 139 " 4 "	45 84 106 1,666 90 80 97 417 420	62 811 70 198 384 2,548  281 1,122 896 405	62 856 154 304 2,050 2,638 80 378 1,539 1,316 405
	. (	•	1,234 cwt.	2,417 cwt.	3,651 cwt.	3,005	6,787	9,792
Corks and	l Bungs {	Great Britain Victoria South Australia Tasmania New Zealand Queensland South Sea Islands New Caledonia Fiji Islands		3 bales 38 ,, 11 ,, 6 ,, 4 ,, 158 ,, 8 ,, 25 ,, 17 ,,	3 bales 38 " 11 " 6 " 4 " 158 " 8 " 25 " 17 "		12 506 118 12 38 1,409 80 223 143	12 · 506 118 12 38 1,409 80 223 143
	_			270 bales	270 bales		2,541	2,541
Cotton (I	Raw) {	Great Britain Victoria France		979 bales 28 ,, . I ,,	979 bales 28 ,, 1 ,,		13,057 328 22	13,057 328 22
Cutlery		Great Britain Victoria South Australia Tasmania New Zealand Queensland South Sea Islands		1,008 bales  1 case 9 cases 3 " 5 " 2 " 75 "	r,008 bales  r case 9 cases 3 '' 5 '' 75 ''		30 305 58 57 11 1,353	30 30 58 - 57 11 1,353
	;	New Caledonia Fiji Islands Honolulu Norfolk Island		5 " 15 " 117 " 1 "	5 " 15 " 17 " 1 " 1 "		394 3,185 40 30	394 3,185 40 30
	,	Viotoria		234 cases	234 cases	•	5,569	5,569
Dates		Victoria South Australia Tasmania New Zealand Qucensland New Caledonia Fiji Islands		4,452 lbs. 343 " 236 ", 2,452 ", 28,472 ", 64 ",	4,452 lbs. 343 " 236 ", 2,452 ", 28,472 ", 241 ", 64 ",	······································	60 9 7 48 468 4 2	60 9 7 48 468 4 2
	_			36,260 lbs.	36,260 lbs.		598	598
Doors and	d Sashes	Victoria South Australia Tasmania Queensland South Sea Islands New Caledonia	94 No.	190 No. 65 ,, 20 ,, 1,055 ,, 11 ,, 18 ,,	190 No. 65 ,, 20 ,, 1,149 ,, 11 ,, 18 ,,	80	151 56 15 693 16	151 56 15 773 16
,	Ĺ	Fiji Islands	16 No.	65 ,, 1,424 No.	7,534 No.	91	973	1,064
·				/ I =	,,,,,,,,,,,,,,,,,,,,,,,,,,,,,,,,,,,,,,	J*	l 9/3	/T

			Quantities.			Value.	
Articles.	Countries to which Exported.	Produce and Manufacture of the Colony.	British, Foreign, and other Colonial Produce and Manufacture.	Total.	Produce and Manufacture of the Colony.	British, Foreign, and other Colonial Produce and Manufacture.	Total.
Drain-pipes $\left\{ \right.$	Queensland Fiji Islands	13,727 No. 19,886 "	•••••	13,727 No.	£ 272 187	£	£ 272 187
		33,613 No.		33,613 No.	459		459
ſ	Great Britain	ı pkg.	130 pkgs.	131 pkgs.	45	7,173	7,218
	Victoria South Australia	4 pkgs.	1,018 ,, 152 ,,	1,022 ,,	262	23,980 4,736	24,242 4,736
	Tasmania New Zealand	2 pkgs.	392 ,, 508 ,,	392 ,, 510 ,,	30	10,823	10,823 17,449
	Queensland Western Australia	24 ,,	7,968 ,, 7 ,,	7,992 ,,	636	244,891 444	245,527 444
Drapery	South Sea Islands New Caledonia		684 ,,	684 "		17,293	17,293
Drapery	Fiji Islands	*************	1,360 ,, 2,094 ,,	1,360 ,, 2,094 ,,	*******	32,053 59,258	32,053 59,258
-	Honolulu Hong Kong	*******************	29 " 3 "	29 ,, 3 ,,		1,242 36	1,242
	San Francisco	***************************************	Ι΄,,	Ι,,		75	36 75
	Norfolk Island France		4 ,, 5 ,,	4 ,, 5 ,,		160	160 111
	Hamburg		4 "	4 ,,	•••••	195	195
	Antwerp	***************************************	I "	I ,,		.80	 
		31 pkgs.	14,360 pkgs.	14,391 pkgs.	973	419,969	420,942
- {	Great Britain Victoria	10 pkgs.	22 pkgs. 588 "	32 pkgs. 830 "	69 867	227 2,447	296 3,314
	South Australia Tasmania	60 ,,	74 ,,	134 "	224	751	975
	New Zealand	92 ,,	553 <i>"</i> 681 "	579 <i>,,</i> 773 <i>,,</i>	101 331	2,978 3,972	3,079 4,303
	Queensland Western Australia	135 ,,	1,998 ,, 9 ,,	2,133 ,,	597	10,623	11,220
Drugs, Medicines, and	South Sea Islands	2 pkgs.	48 "	9 » 50 »	5	215 317	215 322
Apothecaries' Ware	New Caledonia Fiji Islands	6 " 11 "	3 <sup>22</sup> ,,	328 ,, 322 ,,	12 52	1,557 3,232	1,569 3,284
<u> </u>	Mauritius	•••••	8 ,,	.8 "		36	36
	Hamburg Honolulu		6 " 3 "	6 ,,		18 28	18 28
	San Francisco Hong Kong	5 pkgs.	- <sup>25</sup> "	30 ,,	40	96	136
	France	•••••	i "	I ,,		· 14 45	14 45
	Java		24 ,,	24 ,,		·100	100
C	Great Britain	589 pkgs.	4,674 pkgs.	5,263 pkgs.	2,298	26,656	28,954
	Victoria	136 pkgs.	12 pkgs.	12 pkgs. 237 "	50	154 1,041	154 1,091
	South Australia Tasmania		21 ,, 47 ,,	21 ,, 47 ,,		283 476	283 476
	New Zealand		28 ,	28 ,,		266	266
Earthenware and	Queensland Western Australia		1,761 ,, 11 ,,	1,761 ,, 11 ,,		15,201	15,201
Chinaware	South Sea Islands New Caledonia		61 ,,	61 ,,		444	444
	Fiji Islands		90 ,, 160 ,,	90 ,, 160 ,,	••••••	776 1,402	776 1,402
	Honolulu Norfolk Island		20 ,, 5 ,,	20 ,,		130 32	130 32
		136 pkgs.	2,323 pkgs.	2,459 pkgs.	50	20,313	20,363
ر	Victoria	13 pkgs.	41 pkgs.	54 pkgs.	29	15	44
į į	South Australia New Zealand	Ι,,,		Ι,,	ī		ı
Eggs	Queensland	4 », I "	************	4 ,, I ,,	10 5		· 10
,	New Caledonia Fiji Islands	26 ,,	••••••	ı "	3 105		3 105
		46 pkgs.	41 pkgs.	87 pkgs.	153	15	168.
	Great Britain	36 pkgs.		36 pkgs.	529	<del>-</del>	5 <sup>2</sup> 9
Exhibits	Victoria		ı pkg.	Ι,,		25	25
(	Amsterdam	270 pkgs. 305 ,,	ı "	271 ,, 305 ,,	5,394 4,372	. 50	5,444 4,372
		611 pkgs.	2 pkgs.	613 pkgs.	10,295	75	10,370
ſ	Great Britain Victoria	30 pkgs.	30 pkgs.	30 pkgs.	103	100	100 103
	New Zealand	30 ркдз.	13 pkgs.	, 30 ,, 13 ,,		57	57
Felt	Queensland South Sea Islands		50 ,, I ,,	50 ,, I ,,	*********	<sup>2</sup> 37 3	<sup>2</sup> 37 3
,	New Caledonia		5 ,,	5 "		27	27
	Fiji Islands	30 pkgs.	41 ,, 140 pkgs.	41 ,, 170 pkgs.	103	138 562	138 665
	<u> </u>	2. 1.2	T, E	/ - F~6~,		J-~ [	

			Quantities.			Value.	
Articles.	Countries to which Exported.	Produce and Manufacture of the Colony.	British, Foreign, and other Colonial Produce and Manufacture.	Total.	Produce and Manufacture of the Colony.	British, Foreign, and other Colonial Produce and Manufacture.	Total.
Fibre {	Victoria South Australia New Zealand Queensland Fiji Islands		641 pkgs. 15 ,, 203 ,, 3,395 ,, 20 ,,	641 pkgs. 15 ,, 203 ,, 3,395 ,,	£	£ 179 19 40 1,589 15	£ 179 19 40 1,589
,			4,274 pkgs.	4,274 pkgs.	•••••	1,842	1,842
Fireclay $\left\{ \right.$	Tasmania Queensland	498 cwt.	8 cwt.	8 cwt. 523 "	8o	9	2 89
		498 cwt.	33 cwt.	531 cwt.	80	II	91
Firewood	Victoria	8,853 tons		8,853 tons	2,033		2,033
Fireworks	Victoria Tasmania New Zealand Queensland South Sea Islands New Caledonia Fiji Islands		1 pkg. 7 pkgs. 24 " 39 " 9 " 30 ", 2 ",	1 pkg. 7 pkgs. 24 " 39 " 9 " 30 " 2 "		1 49 50 214 64 73 6	1 49 50 214 64 73 6
			112 pkgs.	112 pkgs.	······	457	457
Fish* (Fresh) {	Victoria New Zealand New Caledonia	1,637 pkgs. 23 ,, 3 ,,	***************************************	1,637 pkgs. 23 ,, 3 ,,	1,948 24 - 4	••••••	1,948 24 4
		1,663 pkgs.		1,663 pkgs.	1,976		1,976
Fish (Salt, Dried, and Preserved)	Victoria South Australia Tasmania New Zealand Queensland Western Australia South Sea Islands New Caledonia Fiji Islands San Francisco Hong Kong	15,038 lbs. 120 ,, 3,268 lbs. 560 lbs. 27,818 ,,	547,656 lbs. 65,188 ,, 48,651 ,, 28,413 ,, 328,686 ,, 48 ,, 19,440 ,, 79,758 ,, 49,977 ,, 28,752 ,, 144 ,,	562,744 lbs. 65,308 ,, 48,651 ,, 28,413 , ,, 331,954 ,, 48 ,, 19,440 ,, 80,318 ,, 77,795 ,, 28,752 ,, 144 ,,	224 I	15,623 2,167 1,461 1,005 9,681 1 682 2,611 1,848 900	15,847 2,168 1,461 1,005 9,715 1 682 2,618 2,149 900 5
		46,854 lbs.	1,196,713 lbs.	1,243,567 lbs.	567	35,984	36,551
Flax and Hemp $\ldots iggl\{$	Tasmania New Zealand Queensland		520 bales 221 ,, 1,456 ,,	520 bales 221 ,, 1,456 ,,		2,730 1,112 6,215	2,730 1,112 6,215
	. ,		2,197 bales	2,197 bales		10,057	10,057
Floor-cloth and Oil-	Victoria South Australia Tasmania Queensland Western Australia South Sea Islands New Culedonia Fiji Islands		r pkg. 4 pkgs. 7 " 38 " 1 " 1 " 12 " 14 "	1 pkg. 4 pkgs. 7 " 38 " 1 " 1 " 12 " 14 "		4 37 144 408 14 4 150 166	4 37 144 408 14 4 150
~			78 pkgs.	78 pkgs.		927	927
Flour	Great Britain Victoria South Australia Tasmania New Zealand Queensland South Sea Islands New Caledonia Fiji Islands Hong Kong Norfolk Island Java	6,150 cwt. 25,186 ,, 6 ,, 6 ,, 6,472 cwt. 1,920 ,, 5,442 ,, 887 ,,	2,869 cwt. 446 ,, 1,238 ,, 14 ,, 4,994 ,, 225,128 ,, 606 ,, 16,189 ,, 7,711 ,, 700 ,, 60 ,, 3,000 ,,	9,019 cwt. 25,632 ,, 1,244 ,, 14 ,, 4,994 ,, 231,600 ,, 2,526 ,, 21,631 ,, 8,598 ,, 700 ,, 60 ,, 3,000 ,,	3,280 13,785 4  4,391 1,208 3,311 542	1,543 284 793 8 2,593 143,903 375 10,491 4,775 480 38	4,823 14,069 797 8 2,593 148,294 1,583 13,802 5,317 480 38 1,740
	•	46,063 cwt.	262,955 cwt.	309,018 cwt.	26,521	167,023	193,544
		* 7	ns included.	ł	<u> </u>	<u>, , , , , , , , , , , , , , , , , , , </u>	

<sup>\*</sup> Prawns included.

Articles						Quantities.			Value.	
Piour (Corn)   Victoria   S.300 lbs   So lb	A	rticles.			and Manufacture	and other Colonial Produce and	Total.	and Manufacture of	Foreign, and other Colonial Produce and	Total.
Flour (Corn)								£	£	£
Bottled   South Australia   10 doz.   10 doz.   38   8   8   1	Flour (Co	rn)		South Australia Tasmania New Zealand Queensland South Sea Islands New Caledonia	5,126 ,, 52,518 ,, 43,404 ,,	120 ,, 40 ,, 1,600 ,, 15,372 ,, 80 ,, 120 ,,	8,400 ,, 5,166 ,, 54,118 ,, 58,776 ,, 80 ,, 270 ,,	99 974 879 4	4 1 40 434 2 3	147 100 1,014 1,313 2 7
Bottled					113,354 lbs.	19,364 lbs.	132,718 lbs.	2,163	537	2,700
Fust		Bottled	:	Tasmania Queensland South Sea Islands New Caledonia		6 ,, 853 ,, 30 ,, 22 ,,	6 ,, 853 ,, 30 ,, 22 ,,		1,093 21 15	4 1,093 21 15
Fruit					***************************************	1,077 doz.	1,077 doz.		1,237	1,237
Great Britain	Fruit {	Dried	:	Victoria South Australia Tasmania New Zealand Queensland South Sea Islands New Caledonia Fiji Islands San Francisco		58,317 ,, 48,450 ,, 1,218 ,, 2,571 ,, 522,973 ,, 8,512 ,, 8,464 ,, 19,157 ,, 72,262 ,,	58,317 ,, 48,450 ,, 1,218 ,, 2,571 ,, 522,973 ,, 8,512 ,, 8,464 ,, 19,157 ,, 72,262 ,,		1,041 897 37 94 11,737 238 215 506 1,687	1,041 897 37 94 11,737 238 215 506 1,687
Victoria   216,379   854 cases   217,233   65,124   538   65,672   500th Australia   8,567   28   3,595   2,279   22   2,301     Carean						743,339 lbs.	743,339 lbs.		16,493	16,493
Fungus { Victoria Queensland Queensland G., G., G., G., G., G., G., G., G.,		_Green		Victoria South Australia Tasmania New Zealand Queensland New Caledonia Fiji Islands San Francisco Hong Kong	216,370 ,, 8,567 ,, 9,595 ,, 62,482 ,, 76,611 ,, 764 ,, 405 ,, 3,039 ,,	28 ,, 15 ,, 693 ,, 19,063 ,, 118 ,, 8 ,,	217,233 ,, 8,595 ,, 9,610 ,, 63,175 ,, 95,674 ,, 882 ,, 413 ,, 3,039 ,,	65,134 2,279 3,502 17,702 26,915 375 169 1,114	- 538 22 6 505 6,905 57 4	65,672 2,301 3,508 18,207 33,820 432 173 1,114
Fungus					377,925 cases	20,779 cases	398,704 cases	117,224	8,037	125,261
Furniture \begin{bmatrix} \text{Great Britain } \times	Fungus		{	Queensland		6 ,,	6 ,, 1,130 ,,	********	36 4,725	36 4,725
Fuse { Victoria 1 pkg 1 pkg 11 11 South Australia 2 pkgs. 2 pkgs 23 23 23 Queensland 120 ,, 120 ,, 120 , 1,208 1,208 New Caledonia 18 ,, 18 ,, 169 169	Furniture			Victoria South Australia Tasmania New Zealand Queensland Western Australia South Sea Islands New Caledonia Fiji Islands Hong Kong Honolulu	24 ,, 2 ,, 7 ,, 242 ,, 40 pkgs. 65 ,, 147 ,,	13 pkgs. 286 ", 48 ", 200 ", 61 ", 2,565 ", 52 ", 98 ", 274 ", 202 ", 7 ",	13 pkgs. 336 ,,, 72 ,, 202 ,, 68 ,, 2,807 ,, 52 ,, 138 ,, 339 ,, 349 ,, 7 ,, 1 ,,	156 128 3 110 1,624  131 209 422	191 1,152 358 1,462 953 22,515 363 1,795 1,471 20 26	191 1,308 486 1,465 1,063 24,139 325 494 2,004 1,893 20 26
Fuse South Australia 2 pkgs. 2 pkgs 23 23 23 Queensland 120 ,, 120 ,, 120 ,, 169 169	•	•			590 pkgs.	3,807 pkgs.	4,397 pkgs.	3;033	30,631	33,664
Fiji Islands 3 ,, 3 ,, 22 22	Fuse	•••	{	South Australia Queensland New Caledonia		2 pkgs. 120 ,, 18 ,,	2 pkgs. 120 ,, 18 ,,		23 1,208 169	23 1,208 169
						144 pkgs.	144 pkgs.	15	12433	1,433

				Quantities.			Value.	
	Articles.	Countries to which Exported.	Produce and Manufacture of the Colony.	British, Foreign, and other Colonial Produce and Manufacture.	Total.	Produce and Manufacture of the Colony.	British, Foreign, and other Colonial Produce and Manufacture.	Total.
٠.		Great Britain		895 lbs.	895 lbs.	£	£ 20	£ 20
		Victoria South Australia Tasmania New Zealand		14,759 .,, 12,224 ,, -	14,759 ,, 12,224 ,, 1,323 ,,		458 446 56 1	458 446 56
Ginger	(Dried) {	Queensland South Sea Islands New Caledonia		24 ,, 11,609 ,, 20 ,, 550 ,,	24 ,, 11,609 ,, 20 ,, 550 ,,		44I I 21	. 44I I 21
•		Fiji Islands China		680 ,, 6,720 ,,	680 ,, 6,720 ,,		25 180	25 180
				48,804 lbs.	48,804 lbs.	********	1,649	1,649
	Looking	Tasmania Queensland South Sea Islands New Caledonia		1 pkg. 30 pkgs. 1 ,, 1 ,,	r pkg. 30 pkgs. r r,, r ,,		359 20 8	359 20 8
	-	Fiji Islands		44 pkgs.	44 pkgs.		512	512
	Plate (	South Australia   New Zealand		6 pkgs.	6 pkgs.		102	102 52
Glass <	(	Queensland Fiji Islands	,	33 » 7 »	33 » 7 »		760 66	760 - 66
				49 pkgs.	49 pkgs.	······································	980	980
٠	`.	Victoria South Australia Tasmania New Zealand		574 pkgs. 17 ,, 94 ,	574 pkgs 17 ',, 94 ',		833 46 125 13	833 46 125 13
	Window	Queensland South Sea Islands New Caledonia	***************************************	3 ", 298 ", 12 ", 107 ",	3 ,, 298 ,, 12 ,, 107 ,,	••••••	889 19	889 19 197
		Fiji Islands		87 ,,	87 ,,	***************************************	172 .	172
	. (	Great Britain		1,192 pkgs. 65 pkgs.	1,192 pkgs. 65 pkgs.		175	2,294 175
	ĺ	Victoria South Australia Tasmania	95 pkgs.	932 ,, 52 ,, 64 ,,	1,027 ,, 52 ,, (64 ,,	91	1,776 302 254	1,867 302 254
Glassw	are {	New Zealand Queensland Western Australia South Sea Islands	4 pkgs. 51 ,,	35 " 1,520 ", 4 ",	39 ,, 1,571 ,, 4 ,,	26 203 	170	196 10,990 16
	•	New Caledonia Fiji Islands Honolulu	2 pkgs.	23. ,, 107 ,, - 66 ,, 6 ,,	23 ,, 109 ,, 66 ,, 6 ,,	5	153 809 600 48	153 814 600 48
		Norfolk Island San Francisco		I ,, 2 ,,	I ,, 2 ,,	********	9	9
			152 pkgs.	2,877 pkgs.	3,029 pkgs.	325	15,109	15,434
		Great Britain Victoria South Australia Tasmania	99 pkgs. 4 ,,	r pkg. 2 pkgs.	99 pkgs	273 32	4	<sup>2</sup> 73 3 <sup>2</sup> 4
Glue		New Zealand Queensland New Caledonia	1 pkg. 19 pkgs. 10 "	2 page. 4 ", 13 ", 3 ",	3 " 23 " 23 " 3 "	5 201 49	9 24 54 6	14 225 103
		Fiji Islands	ı pkg.	2 ,,	3 "	561	8	666
Glue-p	pieces {	Great Britain San Francisco	8,593 cwt.	25 pkgs.	159 pkgs. 8,593 cwt.	4,4°3 80		4,4°3 80
• • •	· ·	San Francisco	8,753 cwt.		8,753 cwt.	4,483		4,483
`	Bars {	Great Britain Bombay San Francisco	ozs. dwts. grs. 479 4 0 12,585 11 11 18,196 6 7		ozs. dwts. grs. 479 4 0 12,585 11 11 18,196 6 7	1,845 53,287 70,851		1,845 53,287 70,851
Gold -			31,261 1 18		31,261 1 18	125,983		125,983
	$\left\{egin{array}{ll}  ext{Quartz} &  ext{and} \  ext{Tailings} \end{array} ight\}$	Great Britain Victoria San Francisco	225 ,,		1,693 pkgs. 225 ;, 245 ;,	3,105 651 100		3,105 651 100
		1	2,163 pkgs.	·	2,163 pkgs.	3,856	<del></del>	3,856

				Quantities.		***************************************	Value.	
	Articles.	Countries. to which Exported.	Produce and Manufacture of the Colony.	British, Foreign, and other Colonial Produce and Manufacture.	Total.	Produce and Manufacture of the Colony.	British, Foreign, and other Colonial Produce and Manufacture.	Total.
	Barley {	Victoria Queensland New Caledonia	1,571 bushels 16 ,, 34 ,,	12,134 bushels 75. " 7 "	13,705 bushels 91 ,, 41 ,,	£ 335 2 8	£ 1,841 15	£ 2,176 17 9
			1,621 bushels	12,216 bushels	13,837 bushels	345	1,857	2,202
	Bran and Pollard	Victoria South Australia Queensland New Caledonia Fiji Islands	28,702 bushels 14,291 ,, 56,289 ,, 12,489 ,,	360 bushels 3.950 ,, 64,611 ,, 7,348 ,, 112 ,,	29,062 bushels 18,241 ,, 120,900 ,, 19,837 ,, 112 ,,	1,625 921 3,084 692	19 208 3,670 389 7	1,644 1,129 6,754 1,081
			111,771 bushels	76,381 bushels	188,152 bushels	6,322	4,293	10,615
	Maize , {	Victoria South Australia Tasmania New Zealand Queensland New Caledonia Fiji Islands	237,082 bushels 11,545 ", 748 ", 260 ", 51,141 ", 2,566 ", 52 ",		237,082 bushels 11,545 ,, 748 ,, 260 ,, 51,141 ,, 2,566 ,, 52 ,,	1,827 1,827 135 42 8,392 399		38,065 1,827 135 42 8,392 399
			303,394 bushels	•••••	303.394 busbels	48,868		48,868
Grain and { Pulse	Onts {	Victoria South Australia Queensland South Sea Islands New Caledonia	86 bushels 208 ,, 3,015 ,, 20 ,, 429 ,,	120 bushels 578 ,, 16,378 ,, 56 bushels	206 bushels 786 ,, 19,393 ,, 20 ,, 485 ,,	17 30 394 3 69	2,353 7	32 116 2,747 3 76
		:	3,758 bushels	17,132 bushels	20,890 bushels	5r3	2,461	2,974
	Pease (Dried and Split)	Great Britain Victoria South Australia Queensland South Sca Islands New Caledonia Fiji Islands	59 pkgs.	20 pkgs. 21 ", 539 ", 9 ", 26 ", 751 ",	59 pkgs. 20 ,, 21 ,, 554 ,, 26 ,, 751 ,,	 15	45 34 693 10 51 731	60 45 34 7c8 10 51 731
	į		74 pkgs.	1,366 pkgs.	1,440 pkgs.	75	1,564	1,639
	Pearl Barley	Victoria South Australia Queensland New Caledonia Fiji Islands		1 pkg. 1 ,, 211 pkgs. 13 ,, 23 ,,	1 pkg. 1 ,, 211 pkgs. 13 ,, 23 ,,		1 1 152 14 19	1 1 152 14 19
	Wheat {	Great Britain Victoria South Australia Tasmania Queensland New Caledonia Fiji Islands San Francisco	8,093 bushels 11,334 ,, 16 ,, 104 ,, 1,134 ,, 4 ,, 86 ,,	249 pkgs.  39,532 bushels 3,417 ,, 56 ,, 7,745 bushels	249 pkgs.  47,625 bushels  14,751 " 72 " 104 ", 8,879 " 4 " 86 ", 440 "	1,728 2,552 4 30 300 1 24	8,944 1,112 16  2,047 	187 10,672 3,664 20 30 2,347 1 24
			20,771 bushels	51,190 bushels	71,961 bushels	4,639	12,229	16,868
Grinde	vy{	Great Britain Victoria South Australia Tasmania New Zealand Queensland South Sea Islands New Caledonia Fiji Islands	5 pkgs. 1 ,, 7 pkgs. 5 pkgs. 1 pkg. 2 pkgs.	5 pkgs. 23 ,,, 2 ,,, 1 ,,, 17 ,, 521 ,, 4 ,,, 3 ,,	10 pkgs. 24 " 2 " 8 " 17 " 526 " 1 " 5 " 5 "	17 18 	208 701 13 6 36 7,640 7 31 25	225 719 13 41 36 7,702 7 41 35
٠			21 pkgs.	577 pkgs.	598 pkgs.	152	8,667	8,819
~	{	Victoria Queensland		40 cwt.	40 cwt.		27	27
Guano	(	Queensianu	*************	241 ,,	241 ,,		174	174

,			Quantities.			Value.	
Articles.	Countries to which Exported.	Produce and Manufacture of the Colony.	British, Foreign, and other Colonial Produce and Manufacture.	·Total.	Produce and Manufacture of the Colony.	British, Foreign, and other Colonial Produce and Manufacture.	Total.
	Great Britain Victoria Queensland South Sea Islands	3,051 pkgs.	25 pkgs. 2 ,, 44 ,, 2 ,,	3,076 pkgs.  2 ,,  45 ,,  2 ,,	£ 7,680	£. 43 24 204 6	£ 7,723 24 219 6
Gum {	New Caledonia France Venice San Francisco Genoa	47 pkgs. 5 ,, 13 ,, 1 ,,	I 3,	1 ,, 47 ,, 5 ,, 13 ,,	118 10 28 6	2	2 118 10 28 6
		3,118 pkgs.	74 pkgs.	3,192 pkgs.	7,857	279	8,136
Hair (Horse & Cow). {	Great Britain Victoria New Zealand Queensland New Caledonia Fiji Islands Genoa	37,647 lbs. 20,442 ,, 500 ,, 6,672 ,, 1,448 ,, 125 ,, 350 ,,	1,456 lbs. 952 ", 674 ", 2,976 ",	39,103 lbs. 21,394 ,, 1,174 ,, 9,648 ,, 1,448 ,, 125 ,, 350 ,,	1,756 908 28 125 47 8	62 35 60 87	1,818 943 88 212 47 8
		67,184 lbs.	6,058 lbs.	73,242 lbs.	2,889	244	3,133
	Great Britain Victoria South Australia Tasmania New Zealand Queensland	48 pkgs 8 ,, 1,715 pkgs.	63 pkgs. 372 " 360 " 327 " 239 " 18,550 "	63 pkgs.  372 " 408 " 335 " 239 " 20,265 "	59 15 2,661	512 2,440 2,189 2,454 1,088 93,691	512 2,440 2,248 2,469 1,088 96,352
Hardware	Western Australia South Sea Islands New Caledonia Fiji Islands Norfolk Island Honolulu	2 ,, 84 ,, 124 ,, 126 ,, 4 ,,	52 ,, 1,150 ,, 2,812 ,, 3.959 ,, 4 ,,	54 " 1,234 ", 2,936 ", 4,085 ", 8 ",	3 111 165 227 63	1,144 5,502 12,182 17,484 94 203	1,147 5,613 12,347 17,711 157 203
	San Francisco Hong Ko France Aden		1 ,, 10 ,, 4 ,, 2 ,,	I ,, 10 ,, 4 ,, 2 ,,		23 84 76 30	23 84 76 30
Hay	Victoria South Australia New Zealand Queensland New Caledonia Fiji Islands	2,111 pkgs.  1,005 cwt. 382 ,, 1,142 ,, 30,427 ,, 4,060 ,, 181 ,,	27,913.pkgs.  510 cwt.  8,335 cwt.  120 ,,	30,024 pkgs.  1,005 cwt. 892 ,, 1,142 ,, 38,762 ,, 4,180 ,, 181 ,,	3,304 243 121 203 6,401 793 32	139,196  138  2,082 30	243 259 203 8,483 823 32
Honor	Victoria South Australia	37,197 cwt.	8,965 cwt. 528 lbs.	46,162 cwt. 175 lbs. 528 ,,	7,793	2,250	10,043 6 16
Honey {	Queensland New Caledonia Fiji Islands	640 lbs.  48 lbs.  863 lbs.	17,607 ,, 192 ,, 528 ,, 18,855 lbs.	18,247 ,, 192 ,, 576 ,,	19 1 1	490 4 15 525	509 4 16 551
Hoofs and Bones	Great Britain Victoria New Zealand	12,432 cwt. 2,140 ,, 160 ,, 14,732 cwt.	1,874 cwt.	14,306 cwt. 2,140 ,, 160 ,, 16,606 cwt.	4,701 - 3 <sup>2</sup> 5 40 - 5,066	857  857	5,558 3 <sup>2</sup> 5 40 5,9 <sup>2</sup> 3
Норз <	Victoria South Australia Tasmania New Zealand Queensland South Sea Islands New Caledonia Fiji Islands		31,814 lbs. 17,887 ,, 108 ,, 150 ,, 60,774 ,, 180 ,, 356 ,, 480 ,,  III,749 lbs.	31,814 lbs. 17,887 ,, 108 ,, 150 ,, 60,774 ,, 180 ,, 356 ,, 480 ,, 111,749 lbs.	3,500	5,147 3,085 12 30 7,846 25 68 64 16,277	5,147 3,085 12 30 7,846 25 68 64
Horns	Great Britain Victoria	636,416 No. 8,350 ,, 644,766 No.	86,953 No. 86,953 No.	723,369 No. 8,350 ,, 731,719 No.	8,769 3 <sup>2</sup> 8,801	1,580	10,349 32 10,381
Houses	Queensland Fiji Islands	3 No.	1 No.	4 No.	147 130	125	272 130
	-	4 No.	ı No.	5 No.	-	-	

### ${\bf EXPORTS-} continued.$

				Quantities.			Value.	
,	Articles.	Countries to which Exported.	Produce and Manufacture of the Colony.	British, Foreign, and other Colonial Produce and Manufacture.	Total.	Produce and Manufacture of the Colony.	British, Foreign, and other Colonial Produce and Manufacture.	Total.
Indi	a-rubber Goods	Great Britain Victoria New Zealand Queensland New Caledonia Fiji Islands		17 pkgs. 6 ,, 1 ,, 46 ,, 3 ,,	17 pkgs. 6 ,, 1 ,, 46 ,, 3 ,,	£	£ 682 121 4 633 164	£ 682 121 4 633 164
	(	Fiji Islands	,	83 pkgs.	83 pkgs.		1,697	93 1,697
ents.	$egin{pmatrix} \mathbf{Musical} & \dots \end{pmatrix}$	Great Britain Victoria South Australia Tesmania New Zealand Queensland Western Australia South Sea Islands New Caledonia Fiji Islands		14 cases 143 " 24 " 25 " 49 " 321 " 19 " 34 " 46 "	14 cases  143 "  24 "  25 "  49 "  321 "  19 "  12 "  34 "  46 "		866 3,941 985 654 1,823 11,053 752 417 1,376 1,447	866 3,941 985 654 1,823 11,053 752 417 1,376
Instruments				687 cases	687 cases		23,314	23,314
Ins		Great Britain Victoria South Australia Tasmania		10 cases 38 ,, 4 ,, 1 ,,	10 cases 38 ,, 4 ,,		341 699 132 8	341 699 132 8
	Scientific	New Zealand Queensland Western Australia New Caledonia Fiji Islands		15 ,, 93 ,, 1 ,, 17 ,, 16 ,,	15 ,, 93 ,, 1 ,, 17 ,, 16 ,,		262 2,103 10 227 275	262 2,103 10 227 275
		Hong Kong Mauritius		I ,,	I ,, 2 ,, ·		24	24 20
				198 cases	198 cases		4,101	4,101
	Galvanized	Victoria South Australia Tasmania New Zealand Queensland		914 cwt. 948 ,, 20 ,, 275 ,, 27,836 ,,	914 cwt. 948 ,, 20 ,, 275 ,, 27,836 ,,		1,110 1,157 24 335	1,110 1,157 2 <u>4</u> 335
		Western Australia South Sea Islands New Caledonia Fiji Islands		27,030 ,, 40 ,, 1,079 ,, 3,574 ,, 3,5 <sup>1</sup> 5 ,,	40 ,, 1,079 ,, 3,574 ,, 3,5 <sup>1</sup> 5 ,,		33,962 50 1,290 4,151 4,171	33,962 50 1,290 4,151 4,171
	, ,			38,201 cwt.	38,201 cwt.		46,250	46,250
	Galvanized Manufactures	Victoria Tasmania New Zealand Queensland South Sea Islands New Caledonia Fiji Islands		266 cwt.  3 ,,  75 ,,  1,064 ,,  21 ,,  214 ,,  56 ,,	266 cwt. 3 " 75 " 1,064 " 21 " 214 " 56 "		590 12 165 1,852 41 475 146	590 12 165 1,852 41 475 146
				1,699 cwt.	1,699 cwt.		3,281	3,281
	Old {	South Sea Islands Hong Kong	***************************************	130 cwt. 3,070 ,,	130 ewt. 3,070 ,,		16 789	16 789
el.		Victoria		3,200 cwt.	3,200 cwt.		805	805
Iron and Steel.	Pipes {	South Australia Tasmania New Zealand Queensland South Sea Islands New Caledonia Fiji Islands		1,073 No.  36 " 247 " 606 " 7,460 " 30 " 1,075 " 364 "	1,073 No. 36 ,, 247 ,, 606 ,, 7,460 ,, 30 ,, 1,075 ,, 364 ,,		291 34 111 648 4,496 70 778	291 34 111 648 4,496 70 778 153
		·		10,891 No.	10,891 No.		6,581	6,581
,	Tanks {	Great Britain Victoria South Australia Queensland South Sea Islands		1 No. 10 ,, 5 ,, 157 ,, 87 ,,	I No. 10', 5 ,, 157 ,, 87 ,,		4 38 20 618 292	· 4 38 · 20 618 292
		New Caledonia Fiji Islands Hong Kong		12 ,, 304 ,, 2 ,,	304 ,, 2 ,,		36 1,103 7	36 1,103
				578 No.	. 578 No.		2,118	2,118

				Quantities.			· Value.	
	Articles.	Countries to which Exported.	Produce and Manufacture of the Colony.	British, Foreign, and other Colonial Produce and Manufacture.	Total.	Produce and Manufacture of the Colony.	British, Foreign, and other Colonial Produce and Manufacture.	Total.
Iron—continued.	Wire, Black	Victoria South Australia Tasmania New Zealand Queensland New Caledonia Fiji Islands Norfolk Island		3,382 cwt. 10 ,, 140 ,, 504 ,, 28,179 ,, 335 ,, 418 ,, 100 ,,	3,382 cwt. 10 ,, 140 ,, 504 ,, 28,179 ,, 335 ,, 418 ,, 100 ,,	£	£ 2,466 8 8 88 291 21,717 241 290 75	£ 2,466 8 88 291 21,717 241 290 75
-Iron-	Wire, Galvanized	Victoria New Zealand Queensland New Caledonia Fiji Islands Norfolk Island		33,068 cwt.  59 cwt.  2 ,,  972 ,,  40 ,,  153 ,,  10 ,,	33,068 cwt.  59 cwt.  2 "  972 "  40 "  153 "  10 "		25,176 60, 2 980 46 173	25,176 60 2 980 46 173
Iron	and Steel	Victoria South Australia Tasmania New Zealand Queensland South Sea Islands New Caledonia Fiji Islands Java Norfolk Island	22 cwt. 174 cwt. 4,416 cwt. 20 cwt.	1,236 cwt.  124,886 cwt. 186 ,, 1,198 ,, 4,361 ,, 44,296 ,, 173 ,, 4,648 ,, 6,967 ,, 160 ,, 35 ,,	1,236 cwt.  124,908 cwt. 186 ,, 1,372 ,, 4,361 ,, 48,712 ,, 173 ,, 4,668 ,, 6,967 ,, 160 ,, 35 ,,	80 	1,271  42,672 143 977 2,358 24,591 128 2,827 3,651 80 18	1,271  42,682  143 1,057 2,358 27,016 128 2,837 3,651 80 18
Iron	, Oxide of	Victoria South Australia New Zealand	4,632 cwt. 3,240 cwt. 1,505 ,, 530 ,, 5,275 cwt.	186,910 cwt.	3,240 cwt.  3,240 cwt.  1,505 ,, 530 ,,  5,275 cwt.	2,525 487 229 80 796	77,445	79,970 487 229 80 796
Ivor	y Nuts	Great Britain		85 cwt.	85 cwt.		. 35	35
Jam	s and Jellies	Great Britain Victoria South Australia Tasmania New Zealand Queensland South Sea Islands New Caledonia Fiji Islands	1,540 lbs. 56 ,, 29,440 ,,	19,985 lbs. 1,008 ,, 360 ,, 2,538 ,, 149,452 ,, 11,035 ,, 13,946 ,, 23,227 ,,	112 lbs. 19;985 " 1,008 ", 1,900 ", 2,594 " 178,892 ", 11,035 ", 15,170 ", 25,059 "	28 1 589	523 30 10 72 4,175 305 390 692	4 523 30 38 73 4,764 305 415 735
Jew	ellery	Great Britain Victoria South Australia Tasmania New Zealand Queensland Western Australia South Sea Islands Fiji Islands Honolulu Trieste	2 Cases	221,551 lbs.  25 cases 75 " 6 " 14 " 6 " 353 " 1 " 1 " 1 " 1 " 1 "	255,755 lbs.  25 cases 76 6 14 6 355 I I I I I I I I I I I I I I I I I I I	110	7,486 14,152 748 1,835 676 14,923 60 41 100 300 200	7,486 14,262 748 1,835 676 14,944 60 41 100 300 200
Lar	mpware	Victoria South Australia Tasmania New Zealand Queensland Western Australia South Sea Islands. New Caledonia Fiji Islands	33 pkgs.	484 cases  80 pkgs. 8 " 16 ", 20 ", 250 ", 11 ", 38 ", 131 ", 1 ",	487 cases  106 pkgs.  8 " 64 " 20 " 283 " 11 " 38 " 131 " 1 "	131 79 165 96	40,521 209 125 193 134 1,700 146 69 321 1,111	40,652 288 125 358 134 1,796 146 69 321 1,111 13
		frong Kong .	107 pkgs.	566 pkgs.	673 pkgs.	340	4,021	. 4

•		,	Quantities.	,		Value.	
Articles:	Countries to which Exported.	Produce and Manufacture of the Colony.	British, Foreign, and other Colonial Produce and Manufacture.	Total.	Produce and Manufacture of the Colony.	British, Foreign, and other Colonial Produce and Manufacture.	Total.
Lard {	New Zealand South Sea Islands New Caledonia Fiji Islands	1 cwt. 189 ,, 14 ,,	16 cwt.	16 cwt. 1 ,, 362 ,, 14 ,,	£ 3 694 44	£ 54651	£ 54 3 1,345 44
Lcad	Victoria	204 cwt.	189 cwt.  2 cwt.  122 ,,  70 ,,  3,001 ,,  12 ,,  61 ,,  71 ,,	393 cwt.  2 cwt.  122 ,,  70 ,,  3,001 ,,  12 ,,  61 ,,  71 ,, *	741	705 5 120 56 2,776 12 66 70	1,446 5 120 56 2,776 12 66 70
(Old) (	Hong Kong		1,609 ,, 4,948 cwt.	1,609 ,, 4,948 cwt.	•••••	4,397	4,397
Tead Ore	Great Britain  Great Britain  Victoria  South Australia  Tasmania  New Zealand  Queensland  South Sea Islands  New Caledonia  Fiji Islands  Mauritius  Java  Hong Kong  Hamburg  Venice  France	607 cwt.  4,395 pkgs.  85 " 26 " 35 " 93 " 176 " 5 " 136 " 18 " 37 " 4 " 15 " 15 " 4 "	5 pkgs. 31 ", 12 ", 89 ", 139 ", 5 pkgs. 2 ", 1 pkg.	607 cwt.  4,400 pkgs.  116 ,, 38 ,, 37 ,, 182 ,, 315 ,, 5 ,, 141 ,, 28 ,, 18 ,, 37 ,, 4 ,, 3 ,, 15 ,, 4 ,, 4 ,,	2,516 3,100 2,132 360 642 2,516 3,100 29 1,881 156 394 863 21 61 440 60	169 1,779 134 5 5,107 5,845	85,738 3,911 494 647 7,623 8,945 29 2,050, 174 394 863 21 71 440 60
Le		5,057 pkgs.	286 pkgs.	5,343 pkgs.	98,224	13,236	111,466
Boots and Shoes	Great Britain Victoria South Australia Tasmania New Zealand Queensland Western Australia South Sea Islands New Caledonia Fiji Islands Honolulu Norfolk Island	23 pkgs. 276 ,, 274 ,, 29 ,, 1,314 ,, 31 ,, 11 ,, 172 ,, 137 ,, 3 pkge.	15 pkgs. 1,083 ,, 797 ,, 940 ,, 236 ,, 3,826 ,, 21 ,, 111 ,, 172 ,, 1 ,,	15 pkgs. 1,106 ,, 1,073 ,, 1,214 ,, 265 ,, 5,140 ,, 40 ,, 283 ,, 309 ,, 1 ,, 3 ,,	350 9,249 5,679 557 31,000 602 122 2,705 2,321	156 13,570 17,029 10,598 3,570 52,443 306 334 1,963 2,178 13	156 13,920 26,278 16,277 4,127 83,443 908 456 4,668 4,499 13 25
	Victoria Tasmania	2,270 pkgs.	7,231 pkgs. 594 galls. 106 ,,	9,501 pkgs. 594 galls. 106 ,,	52,610	102,160 61 17	154,770 61 17
Lime-juice {	New Zealand Queensland Fiji Islands		406 ,, 5,290 ,, 134 ,, 6,530 galls.	406 ,, 5,290 ,, 134 ,, 6,530 galls.		53 712 18	53 712 18 
Horned Cattle	Victoria South Australia Tasmania New Zealand Queensland New Caledonia Fiji Islands Madras San Francisco	39,231 No.  910 ,, 14 ,, 1,222 ,, 2 ,, 2 ,, 1 ,, 6 ,,	799 No. 69 ,, 4 No.	40,030 No. 69 ,, 910 ,, 14 ,, 1,226 ,, 2 ,, 2 ,, 1 ,, 6 ,,	6,196 226 12,982 87 40 13 260	6,604 1,656  505	223,397 1,656 6,196 226 13,487 87 40 13
Live Stock.	Victoria Tasmania Queensland New Caledonia Calcutta San Francisco	41,388 No.  4 No.  1 " 6 " 1 " 1 " 2 "	872 No.	42,260 No.  4 No.  1 ,,  8 ,,  1 ,,  1 ,,  2 ,,	236,597 11 5 36 2 5 4	8,765 5	245,362 II 5 41 2 5 4
		15 No.	2 No.	17 No.	. 63	5	68

				·. Quantities.	<del></del>		Value.	<del></del>
	Articles.	Countries to which Exported.	Produce and Manufacture of the Colony.	British, Foreign, and other Colonial Produce and Manufacture:	Total.	Produce and Manufacture of the Colony.	British, Foreign, and other Colonial Produce and Manufacture.	Total
	Horses	Victoria South Australia New Zealand Queensland South Sea Islands New Caledonia Fiji Islands Madras	1,197 No. 5 " 2 " 1,280 ", 4 ", 154 ", 108 ",	10 No. 5 " 18 No. 8 No.	1,207 No. 10 ,, 2 ,, 1,298 ,, 4 ,, 162 ,, 108 ,,	£ 24,400 730 225 29,677 85 3,706 2,820	£ 1,200 500  940  580	£ 25,600 1,230 225 30,617 85 4,286 2,820
	Malara J.A.		7 » 2,757 No.	41 No.	2,798 No.	61,773	3,220	64,993
Live Stock—contd.	Mules and Asses	Queensland  Victoria South Australia Tasmania New Zealand Queensland New Caledonia Fiji Islands Hong Kong	22 No.  987,897 No.  \$2 ,,  500 ,,  10,677 No.  5,292 ,,  1,416 ,,  120 ,,	22 No.  4 No.  18 No.  23 " 198 ",	987,901 No. 82 ,, 518 ,, 23 ,, 10,875 ,, 5,292 ,, 1,416 ,, 120 ,,	376 475,712 85 250	2,293 460 3,590	376 475,854 85 2,543 460 7,802 2,931 903 101
	Pigs {	Victoria South Australia Tasmania Queensland	1,005,984 No.  1,145 No.  2 " 13 ", 7 "	243 No.	1,006,227 No.  1,145 No.  2 ,, 13 ,, 7 ,,	2,620 5 30 38	6,485	2,620 5 30 38
-	Poultry	Victoria New Zealand Queensland South Sea Islands New Caledonia Fiji Islands	7 coops 1,167 No. 7 coops 1,14,1, 2,1, 2,1, 9,1, 35 coops		7 coops 1 ,, 14 ,, 2 ,, 2 ,, 9 ,,	2,693 39 4 44 5 19 39		2,693 39 4 44 5 19
	Birds }	Victoria New Zealand Queensland San Francisco	133 pkgs.  1		35 coops  133 pkgs.  1 ,, 63 ,, 15 ,, 212 pkgs.	263 263 129 55		263 2 2 129 55
Mac	hinery {	Great Britain Victoria South Australia Tasmania New Zealand Queensland South Sea Islands New Caledonia Fiji Islands Hong Kong San Francisco Hamburg Mauritius Singapore Honolulu	4 pkgs. 4 " 3 pkgs. 4 " 145 " 13 pkgs. 11 "	59 pkgs. 483 " 96 " 33 " 309 " 6,467 " 34 " 102 " 885 " 2 " 2 " 4 " 8 " 11 "	63 pkgs. 487 " 96 " 36 " 313 " 6,612 " 34 " 115 " 896 " 2 " 2 " 4 " 8 " 11 "	70 106 	1,460 9,219 1,354 834 4,987 62,836 226 1,482 13,146 84 51 100 186 90 50	1,530 9,325 1,354 854 5,062 64,088 226 1,686 13,224 84 51 100 186 90 50
			184 pkgs.	8,500 pkgs.	8,684 pkgs.	1,805	96,105	97,910
Mac	hines—Sewing	Great Britain Victoria South Australia Tasmania New Zealand Queensland South Sea Islands New Caledonia Fiji Islands Norfolk Island San Francisco		641 pkgs. 186 ,, 8 ,, 11 ,, 162 ,, 1,900 ,, 34 ,, 87 ,, 57 ,, 1 ,, 4 ,,	641 pkgs. 186 ',, 8 ', 11 ', 162 ', 1,900 ', 34 ', 87 ', 57 ', 1 ', 4 ',		1,526 1,461 79 114 1,619 9,077 216 487 415 8	1,526 1,461 79 114 1,619 9,077 216 487 415 8
,				3,091 pkgs.	3,091 pkgs.	,	15,152	15,152

			Quantities.			Value.	
Articles.	Countries to which Exported.	Produce and Manufacture of the Colony.	British, Foreign, and other Colonial Produce and Manufacture.	Total.	Produce and Manufacture of the Colony.	British, Foreign, and other Colonial Produce and Manufacture.	Total.
Machines—Weighing {	Victoria South Australia Tasmania Queensland		3 pkgs.	3 pkgs.	£	£ 45 5 50	£ 45 5 50
- Visigning	South Sea Islands New Caledonia Fiji Islands		143 ,, 13 ,, 2 ,, 10 ,,	143 ,, 13 ,, 2 ,, 10 ,,		818 74 10 40	818 - 74 10 40
			173 pkgs.	173 pkgs.		1,042	1,042
Malt }.	Queensland		14,706 bshls.	14,706 bshls.		5,082	5,082
(	Victoria	61 cwt.		бі cwt.	. 10		10
Manure {	Great Britain South Australia New Zealand Queensland Mauritius	48 cwt. 40 ,, 60 ,, 274 ,, 19,140 ,,		48 cwt. 40 ,, 60 ,, 274 ,, 19,140 ,,	13 18 28 84		13 18 28 84
		19,562 cwt.		19,140 ,, 19,562 cwt.	10,330		10,330
	Victoria		292 pkgs.	292 pkgs.		372	372
Marble	South Australia Tasmania	*************	14 ,, 2 ,,	14 ,, 2 ,,		61 15	61 15
	New Zealand Queensland		5 <sup>2</sup> ,, 36 ,,	5 <sup>2</sup> ,, 36 ,,		268 187	268 187
	New Caledonia	******	5 ."	5 ,,		15	15
	Victoria	***************************************	401 pkgs.	401 pkgs.		918	918
-	South Australia	*************	502 pkgs. 208 ,,	502 pkgs. 208 "		1,102	1,102 1,318
Matches	Tasmania New Zealand	* *************	135 ,,	135 ,,		394 457	394 457
	Queensland South Sea Islands	,	1,635 ,,	69 ,,		7,845 277	7,845 277
	New Caledonia Fiji Islands	*************	271 ,, 231 ,,	271 ,, 231 ,,		1,223 984	1,223 984
			3,211 pkgs.	3,211 pkgs.		13,600	13,600
(	Victoria South Australia	***************************************	4 No.	4 No.		5	5
	Tasmania New Zealand	************	I ,,	I ,,		3 3	3 3
Mats and Matting	Queensland	24 No.	3º7 ,, 199 ,,	307 ,, 223 ,,	- 98	394	249 492
	South Sea Islands New Caledonia	ı No.	9 » 15 »	9 ,, 16 ,,	5	14 37	14 42
C	Fiji Islands	Ι "	49 "	50 ,,	4	123	127
Metal (Old)		26 No.	585 No.	611 No.	107	828	935
· · · · · · · · · · · · · · · · · · ·	Hong Kong Great Britain		4,085 cwt.	4,085 cwt.	`	9,773	9,773
Mohair	Great Britain	620 cwt. 3,380 lbs.	740 lbs.	620 cwt. 4,120 lbs.	160		160
	Victoria	21,600 cwt.	740 155.	21,600 cwt.	10,492	70	252
ļ	South Australia Tasmania	301 "		301 "	172	l	10,492
Molasses and Treacle	New Zealand Queensland	1,716 ,,	08 amt	1,716 ,,	1,089		1,089
and I could	South Sea Islands	142 ,,	98 cwt. 81 ,,	240 ,, 91 ,,	130	92	276 98
	New Caledonia Fiji Islands	10 "	1 ,, 4 ,,	4 "	6	8	8 8
	Norfolk Island	ı cwt.	794 omt	I ,,	2		
C	Victoria	23,806 cwt.	184 cwt. 50,137 lbs.	23,990 cwt. 50,137 lbs.	11,912	248	12,160
,	South Australia Tasmania		288 "	288 ,,		2,527	2,527 13
Mustard	New Zealand Queensland		96 "	96 "		6	10 6
	South Sea Islands	,,,,,,,	14,922 ,, 354 ,,	14,922 ,, 354 »		883 18	883
. [	New Caledonia Fiji Islands		2,140 ,, 2,052 ,,	2,140 ,, 2,052 ,,		104	104 103
			70,133 lbs.	70,133 lbs.		3,664	3,664

\* Not classified.

Articles				Quantities.			Value.	
Naila	Articles.	Countries to which Exported.	and Manufacture	and other Colonial Produce and	Total.	and Manufacture of	Foreign, and other Colonial Produce and	Total.
Naphilia	Nails {	South Australia Tasmania New Zcaland Queensland Western Australia South Sea Islands New Caledonia Fiji Islands		207 ,, 46 ,, 44 ,, 5,341 ,, 29 ,, 139 ,, 577 ,, 945 ,,	207 ,, 46 ,, 44 ,, 5,341 ,, 29 ,, 139 ,, 577 ,, 945 ,,		1,813 202 47 61 5,859 29 .157 612 1,093	1,813 202 47 61 5,859 29 157 612 1,093
Nickel	Naphtha {			15 galls. 60 "	15 galls. 60 ,,	•••••	3 12	3 12
South Australia   4,790   1,790   65   65   65	Nickel }			6,940 cwt.	6,940 cwt.		69,400	69,400
Oakum	Nuts {	South Australia New Zealand Queensland South Sca Islands New Caledonia		4,790 ,, 435 ,, 30,304 ,, 126 ,, 3,173 ,,	4,790 ,, 435 ,, 30,304 ,, 126 ,, 3,173 ,,		65 12 900 4 149	65 12 900 4 149
Oars	Oakum {	Qucensland South Sea Islands New Caledonia		5 bales 105 ,, 5 ,,	5 bales 105 ,, 5 ,,		3 103 5 116	3 103 5 116
Oatmeal	Oars {	Tasmania New Zealand Queensland South Sea Islands New Caledonia Fiji Islands	50 No.	1,150 No. 162 " 45 " 957 " 201 " 618 " 1,509 " 20 "	1,150 No. 164 ,, 45 ,, 1,007 ,, 201 ,, 618 ,, 1,561 ,, 20 ,,	26 	200 91 12 505 101 220 528 10	200 93 12 531 101 220 545
Black	Oatmeal {	South Australia New Zealand Queensland New Caledonia		2 cwt. 3 " 80 " 4,470 " 10 "	2 cwt. 3 " 80 " 4,470 ", 10 ",		3 3 72 4,354 11	3 3 72 4,354
Oil       Castor       Great Britain       402 galls. 402 galls. 6,126       81 81 81 81 81 81 81 81 81 81 81 81 81 8	$\left\{ egin{array}{ll} { m Black} & \dots \end{array}  ight\}$	Queensland		23½ tuns 16¼ "	23\ tuns 16\ \\ 1,	*******	814 560	814 560
53,463 galls. 53,463 galls 9,841 9,841	Oil   Castor {	Victoria		402 galls. 6,126 ,, 183 ,, 29 ,, 1,864 ,, 29,272 ,, 8,683 ,, 346 ,, 2,952 ,, 280 ,, 751 ,, 2,575 ,,	402 galls. 6,126 ,, 183 ,, 29 ,, 1,864 ,, 29,272 ,, 8,683 ,, 346 ,, 2,952 ,, 280 ,, 751 ,, 2,575 ,,		81 1,252 35 14 335 5,305 1,547 74 523 45 149	81 1,252 35 14 335 5,305 1,547 74 523 45 149

					Quantities.			Value.	
	Articles.	·	Countries to which Exported.	Produce and Manufacture of the Colony.	British, Foreign, and other Colonial Produce and Manufacture.	Total.	Produce and Manufacture of the Colony.	British, Foreign, and other Colonial Produce and Manufacture.	. Total.
	,		Great Britain	·	150 galls.	150 galls.	£	£.	£ 28
			Victoria	•••••	2,504 ,,	2,504 ,,		455	455
			South Australia Tasmania	******	630 ,,	630 ,, 200 ,,		115	115
			New Zealand	************	2,760 ,,	200 ,, 2,760 ,,		37 509	37 509
	China	{	Queensland	*******	11,380 ,,	11,380 ,,		2,191	2,191
		- 11	South Sea Islands New Caledonia		490 ,,	490 ,,	. ,	83	83
		-	New Caledonia Fiji Islands		2,860 ,, 1,080 ,,	2,860 ,, 1,080 ,,		528	528 202
		- 11	Norfolk Island		10 ,,	10 ,,	*******	2	2
		Ų	France		710 ,,	740 ,,		144	144
					22,804 galls.	22,804 galls.		4,294	4,294
	Cocoa-nut	- {	New Caledonia Fiji Islands	•••••	$6\frac{1}{2}$ ,, $3\frac{1}{2}$ ,,	$6\frac{1}{2}$ ,, $3\frac{1}{2}$ ,,		214 100	214 100
	,				10 tuns	10 tuns	,	314	314
		$\mathcal{C}$	Victoria		2,815 galls.	2,815 galls.		211	211
	}	Ì	South Australia	••••••	3,336 ,,	3,336 ,,		253	253
			Tasmania New Zealand	***********	1,768 ,,	1,768 ,, 592 ,,		131	131 42
	Kerosene	∤	Queensland		29,679 ,,	592 ,,		2,232	- 42 2,232
			South Sea Islands	*******	15,928 ,,	15,928 ,,		1,173	1,173
			New Caledonia Fiji Islands	440 galls.	36,088 ,, 19,216 ,,	36,088 ,, 19,656 ,,		2,686 1,448	2,686 1,480
0il $$ $<$ $contd.$		ŀ	Norfolk Island		19,210 ,,	19,050 ,,	32	8.	8
		:	. •	440 galls.	109,526 galls.	109,966 galls.	32.	8,184	8,216
		(	Victoria		235 galls.	235 galls.		103	103
	! 		South Australia		10 ,,	10 ,,		6	6
	ļ		Tasmania New Zealand		18 ,,	18 ,,		11 10	. , 11
	Salad	}	Queensland		767 ,,	767 ,,		372	. 372
	Salad	∫	South Sca Islands		73 "	73 "		24	. 24
		1	New Caledonia Fiji Islands		1,174 ,,	1,174 ,,		392 102	392 102
	· .		San Francisco		1,774 ,,	1,774 ,,		562	562
		Ĺ	France		489 "	489 "′		120	120
					4,765 galls.	4,765 galls.		1,702	1,702
	Sperm		Great Britain		r½ tun	ı½ tun		90	90
		(	Great Britain	110 galls.	1,891 galls.	2,001 galls.	25	-269	294
	!	ı	Victoria	2,389 ,,	6,956 ,,	9,345 ,,	164	1,394	1,558
	]		South Australia Tasmania		<sup>295</sup> ,,	<sup>295</sup> ,,	,	60	60 43
	All other		New Zealand	270 galls.	1,619 ,,	1,889 .,	56	370	426
	(An other	j	Queensland	748 ,,	11,036 ,,	11,784 ,,	126	2,319	2,445
			South Sea Islands New Caledonia	100 galls.	2,182 ,,	2,182 ,, . 2,623 ,,	20	444 447	444 467
		1	Fiji Islands	37 ,,	5,665 ,,	5,702 ,,	. 8	1,068	1,076
		Ĺ	Honolulu	***************************************	13 ,,	13 ,,		12	12
				3,654 galls.	32,415 galls.	36,069 galls.	399	6,426	6,825
Dil-cal	TA	§	Victoria		186 pkgs.	186 pkgs.		180	180
J11 0002		··· {	Queensland		20 ,,	20 ,,		11	
					206 pkgs.	206 pkgs.	*******	191	191
		(	Great Britain Victoria	, 9 pkgs.	16 pkgs.	16 pkgs. 1,198 "	30	50 1,791	50 1,821
			South Australia	, g pags.	197 ,,	1,198 ,,	50	322	372
			Tasmania	15 ,,	101 ,,	116 ,,	23	168	191
			New Zealand   Queensland	84 ,, 699 ,,	74 ,,	158 ,, 5,628 · ,,	1,409	8,760	192 10,169
Dilmer	n's Stores	∤	Western Australia	699 ,,	4,929 ,,	5,026 ,,	1,409	11	10,109
		İ	South Sea Islands	12 pkgs.	422 ,,	434 "	25	1,810	1,835
			New Caledonia Fiji Islands	28 ,, 65 ,,	670 ,, 897 ,,	698 ,, 962 ,,	186	1,447 2,077	1,509 2,263
			Norfolk Island	05 ,,	897 ,,	902 ,, 25 ,,		60	60
		Ĺ	Antwerp	r pkg.		i ",	4		4
				924 pkgs.	8,525 pkgs.	9,449 pkgs.	1,879	16,598	18,477
			l	J 7 1 1 5 5 5 5 5 5 5 5 5 5 5 5 5 5 5 5 5	-,J-J Lm60.	21TT2 E'"b''	1 -,-/7	1,0,5~	->+//

	-		Quantities.			Value.	
Articles.	Countries to which Exported.	Produce and Manufacture of the Colony.	British, Foreign, and other Colonial Produce and Manufacture.	Total.	Produce and Manufacture of the Colony.	British, Foreign, and other Colonial Produce and Manufacture.	Total.
Onions {	Victoria South Australia New Zealand Queensland South Sea Islands New Caledonia Fiji Islands Mauritius	3 cwt. 400 ,, 2,729 ,, 24 ,, 1,015 ,, 68 ,,	100 cwt. 152 ,, 2,738 ,, 9,040 ,, 1,563 cwt. 312 ,, 25 ,,	100 cwt. 155 ,, 3,138 ,, 11,769 ,, 24 ,, 2,578 ,, 380 ,, 25 ,,	£	£ 28 51 649 2,667  589 102 5	£ 28 52 737 3,567 6 926 123 5
	Wi-to-i-	4,239 cwt.	13,930 cwt.	18,169 cwt.	1,353	4,091	5,444
Opium {	Victoria South Australia Tasmania New Zealand Queensland South Sea Islands New Caledonia San Francisco		48 lbs.  193 " 116 " 680 " 3,359 " 40 " 64 " 1,211 "	48 lbs.  193 " 116 " 680 " 3,359 " 40 " 64 " 1,211 "		110 455 275 1,680 7,563 98 168 2,400	455 275 1,680 7,563 98 168 2,400
		***************************************	5,711 lbs.	5,711 lbs.		12,749	.12,749
Oysters (Fresh) {	Victoria South Australia Tasmania New Caledonia	6,815 bags 106 ,, 62 ,, 20 ,,	1,808 bags	8,623 bags 106 ,, 62 ,, 20 ,,	7,111 108 - 82 22	1,858 	8,969 108 · 82 22
		7,003 bags	1,808 hags	8,811 bags	7,323	1,858	9,181
Paint	Victoria South Australia Tasmania New Zealand Queensland Western Australia South Sea Islands New Caledonia Fiji Islands Norfolk Island San Francisco		571 cwt. 40 ,, 19 ,, 80 ,, 2,620 ,, 2 ,, 192 ,, 266 ,, 949 ,, 1 ,, 14 ,,	571 cwt.  40 ,, 19 ,, 80 ,, 2,620 ,, 2 ,, 192 ,, 266 ,, 949 ,, 1 ,,		824 90 77 159 4,7c8 3 332 581 1,590 2 35	824 90 77 159 4,708 3 332 581 1,590 2 35
			4,754 cwt.	4,754 cwt.		8,401	8,401
Painters' Materials {	Victoria Queensland South Sea Islands Fiji Islands		73 pkgs. 70 ,, 1 ,, 7 ,,	73 pkgs. 70 ,, 1 ,, 7 ,,		264 379 4 9	. 264 379 4 9
			151 pkgs.	151 pkgs.		656	656
Paper-hangings $\left\{  ight.$	Victoria South Australia Tasmania New Zealand Queensland Western Australia New Caledonia		56 pkgs.  1 " 20 " 41 " 16 " 3 " 2 "	56 pkgs.  1 ,, 20 ,, 41 ,, 16 ,, 3 ,, 2 ,,		483 2 162 117 92 41 28	483 2 162 117 92 41 28
			139 pkgs.	139 pkgs.		925	925
Paraffine Wax $\left\{\right.$	Great Britain Victoria	435 cwt.	34 cwt.	435 cwt. 34 "	675	82	6 <sub>75</sub> 82
		435 cwt.	34 cwt.	469 cwt.	675	82	757
Pearl-shell {	Great Britain New York France Hamburg San Francisco Victoria		866,970 lbs. 23,520 ,, 448 ,, 5,600 ,, 8,960 ,, 905,498 lbs.	866,970 lbs. 23,520 ,, 448 ,, 5,600 ,, 8,960 ,, 905,498 lbs.		. 49,075 1,330 30 330 580 51,345	49,075 1,330 30 330 580 51,345
Pepper and Spices {	South Australia Tasmania New Zealand Queensland South Sea Islands New Caledonia Fiji Islands		20,753 lbs. 1,062 ,, 3,897 ,, 3,752 ,, 9,193 ,, 66 ,, 9,071 ,, 9,156 ,,	20,753 lbs. 1,062 ,, 3,897 ,, 3,752 ,, 9,193 ,, 66 ,, 9,171 ,, 9,156 ,,		748 79 155 180 502 5 286 355	748 79 155 180 502 5 286 355
	Hong Kong		57,070 lbs.	57,070 lbs.		2,315	2,315

÷		_	Quantities.			Value.	
Articles.	Countries to which Exported.	Produce and Manufacture of the Colony.	British, Foreign, and other Colonial Produce and Manufacture.	Total.	Produce and Manufacture of the Colony.	British, Foreign, and other Colonial Produce and Manufacture.	Total.
Phormium Tenax	Queensland		204 bales	204 bales	££	£ 531	£
	Victoria South Australia Tasmania	······································	162 pkgs.	162 pkgs.		1,234	1,234 77
Photographic Materials	New Zealand Queensland Western Australia South Sea Islands		94 " 977 " 3 " 4 "	94 " 97 " 3 " 4 "		949 1,473 12 30	949 1,473 12 30
	Fiji Islands France		15 ,, 12 ,, 1 ,,	15 ,, 12 ,, 1 ,,		115 104 30	115 104 30
	Victoria		494 pkgs. 235 dozen	494 pkgs.	•••••	4,138	4,138
Pickles and Sauces	South Australia Tasmania New Zealand Queensland South Sea Islands New Caledonia Fiji Islands		572 ,, 9 ,, 153 ,, 6,800 ,, 304 ,, 501 ,, 973 ,,	235 dozen 572 " 9 " 153 " 6,800 " 501 " 973 "		180 336 6 81 3,100 129 223 474	180 336 6 81 3,100 129 223 474
·			9,547 dozen	9,547 dozen		4,529	4,529
Pictures and Paintings {	Great Britain Victoria South Australia Tasmania New Zealand Queensland Western Australia New Caledonia Fiji Islands	8 pkgs. 3 " 1 ", 8 pkgs. 24 ", 1 pkg.	3 pkgs. 129 " 28 " 14 " 26 " 146 " 2 " 1 "	11 pkgs. 132 " 29 " 14 " 34 " 170 " 2 " 2 "	80 42 11  239 283	529 4,017 529 194 231 2,057 27	609 4,059 540 194 470 2,340 27
	San Francisco Hong Kong	I ,, 2 ,, I ,,	8 ,,	9 » 2 » I »	16 15 5	68	-84 -15 -5
	Victoria	49 pkgs.	357 pkgs. 4 pkgs.	406 pkgs.	693	7,662	8,355
Pipes (Tobacco)	South Australia Tasmania New Zealand Queensland South Sea Islands New Caledonia Fiji Islands Honolulu		6 ", " 10 ", " 12 ", 532 ", 256 ", 330 ", 179 ", 26 ", 1,355 pkgs.	4 pkgs. 6 , 10 ,, 12 ,, 532 ,, 256 ,, 330 ,, 179 ,, 26 ,, 1,355 pkgs.		21 6 19 114 1,242 213 221 158 24 2,018	21 6 19 114 1,242 213 221 158 24
Pitch, Tar, and Resin	Great Britain Victoria South Australia Tasmania	41 pkgs. 50 pkgs.	263 pkgs. 9 " 5 "	41 pkgs. 263 ,, 59 ,,	150	393	150 393 21
12000, 141, 414	Queensland South Sea Islands New Caledonia Fiji Islands	342 pkgs. 16 ,, 21 ,, 121 ,, 591 pkgs.	421 ,, 9 ,, 168 ,, 47 ,, 922 pkgs.	763 ,, 25 ,, 189 ,, 168 ,, 1,513 pkgs.	148 17 26 77 433	392 11 172 85 1,061	540 28 198 162
	Great Britain Victoria South Australia Tasmania New Zealand	146 pkgs. 568 ,, 135 ,, 56 ,,	167 pkgs. 168 " 96 pkgs.	313 pkgs. 736 ,, 135 ,, 152 ,, 211 ,,	883 1,968 542 197 753	65 535 87 37	948 2,5°3 542 284 79°
Plants and Seeds	Queensland Western Australia South Sea Islands New Caledonia Fiji Islands Honolulu	1,161 ,, 6 ,, 2 ,, 31 ,, 28 ,, 1 ,,	14 ,, 11 pkgs, 9 ,,	1,175 ,, 6 ,, 2 ,, 42 ,, 37 ,, 1 ,,	3,659 16 4 97 87 2	42  40 25	3,701 16 4 137 112 2
	San Francisco France Madras Ceylon Mauritius Hong Kong Calcutta	41 ,, 30 ,, 12 ,, 2 ,, 9 ,, 2 ,, 10 ,,	29 pkgs. 3 pkgs. 1 ,,	70 " 30 " 12 " 5 " 10 "	253 206 95 13 32 7 29	130  20 10	3 <sup>8</sup> 3 206 95 33 42 7
	Venice	2,442 pkgs.	508 pkgs.	2,950 pkgs.	8,853	991	9,844

South Sea Islands   349 "   60 "   409 "   69   13   82				Quantities.			Value.	•
Polatoes	Articles		and Manufacture	and other Colonial Produce and	Total.	and Manufacture of	Foreign, and other Colonial Produce and	Total.
Preserves	Pateton	South Australia Tasmania New Zealand Queensland South Sea Islands New Caledonia Fiji Islands	80 ,, 96 ,, 	419 ,, 198 ,, 906 ,, 75,200 ,, 60 ,, 10,580 ,, 1,786 ,,	499 " 294 " 906 " 93,856 " 409 " 17,168 " 2,136 ",	42 20 40  4,045 69 1,399	14 84 65 188 14,967 13 2,068	56 104 105 188 19,012 82 3,467 411
Preserves		•	26,254 cwt.	89,269 cwt.	115,523 cwt.	5,696	17,739	23,435
Printing Materials	Preserves {	Victoria South Australia Tasmania New Zealand Queensland South Sea Islands New Caledonia Fiji Islands San Francisco		5,712 ,, 3,168 ,, 1,540 ,, 22,504 ,, 4,668 ,, 3,148 ,, 7,680 ,, 4,368 ,,	5,712 ,, 1,540 ,, 1,540 ,, 22,504 ,, 4,668 ,, 3,148 ,, 7,680 ,, 4,368 ,, 4,368 ,,		154 112 - 59 828 2,856 163 107 261	154 112 59 828 2,856 163 107 261 162
Printing Materials				144,619 lbs.	144,619 lbs.		4,853	4,853
Bacon and Hams.	Printing Materials	Victoria South Australia Tasmania New Zealand Queensland New Caledonia	2 pkgs.	159 ». 22 » 7 » 142 » 597 » 9 »	170 ,, 22 ,,, 7 ,, 142 ,, 599 ,,	25  8	1,297 290 26 1,610 5,173 37	1,322 290 26 1,610 5,181 37
Bacon and Hams.								
Beef   Second   Sec		South Australia Tasmania Queensland South Sea Islands New Caledonia Fiji Islands	60 ,, 34,034 lbs. 1,627 ,, 10,152 ,, 2,276 ,,	2,731 ,, 1,097 ,, 31,565 ,, 3,955 ,, 12,368 ,, 2,632 ,,	2,791 ;, 1,097 ;, 65,599 ;, 5.582 ;, 22,520 ;, 4,908 ;,	1,356 49 368 87	134 54 1,515 194 612	136 54 2,871 243 980 222
Beef			48,498 lbs.	55,007 lbs.	103,505 lbs.	1,876	2,676	4,552
Chinese   South Australia   South Australia   South Australia   South Australia   South Australia   South Sea Islands   Sout	Beef	Queensland South Sea Islands New Caledonia Fiji Islands Java Mauritius	1,336 ,, 1,260 ,, 1,071 ,, 635 ,, 65 ,, 1,393 ,,	807 cwt.	1,336 ,, 1,260 ,, 1,071 ,, 635 ,, 65 ,, 2,200 ,,	1,656 1,513 1,342 -791 106 1,933	I,300	1,656 1,513 1,342 791 106 3,233
Pork	· sg	.		1,029 cwt.	<del></del>	7,683	1,522	9,205
Pork     Queensland   31 cwt.   31 cwt.   80   17   17   17   17   17   17   17   1	Chinese	Queensland New Caledonia		122 ,, I ,, 5 ,,	122 ,, I ,,		177	177 3
Pork	Ì	·		139 pkgs.	139 pkgs.		202	202
Preserved Meats and Extracts.    Great Britain   127,536 cases   59,599 cases   187,135 cases   203,765   86,675   290,440   2   2   2   2   2   2   2   2   2	Pork {	South Sea Islands New Caledonia Fiji Islands	8 ,, 68 ,, 18 ,,	80 cwt.	8 ,, 68 ,, 18 ,, 80 ,,	17 169 45	200	169 45 200
Queensland 291 ,, 291 ,, 754 754	Preserved Meats and	Victoria South Australia Tasmania	127,536 cases 1 ,, 107 ,, 10 ,,	59,599 cases 2 cases 1 ,,	187,135 cases 1 ,, 109 ,, 11 ,,	203,765 2 181 36	86,675 4 4	290,440 2 185 40
	1 1	Queensland	291 ,,		291 ,,	754		754

### ${\bf EXPORTS--} continued.$

			· · · · · · · · · · · · · · · · · · ·	Quantities.			Value.	
	Articles.	Countries to which Exported.	Produce and Manufacture of the Colony.	British, Foreign, and other Colonial Produce and Manufacture.	Total.	Produce and Manufacture of the Colony.	British, Foreign, and other Colonial Produce and Manufacture.	Total.
Provisions—continued.	Preserved Meats and Extracts	Brought forward South Sea Islands New Caledonia Fiji Islands Hong Kong Singapore Mauritius Java France Genoa	127.972 cases 1.745 ", 1.792 ", 2.151 ", 2.480 ", 18 ", 45 ", 22 ", 186 ",	59,602 cases  2,871 cases	187.574 cases 1.745 ,, 1.792 ,, 2.151 ,, 2.480 ,, 18 ,, 45 ,, 2 ,, 2,893 ,, 186 ,,	£ 204,786 3,850 3,513 4,682 4,587 36 59 4 42 353	£ 86,683	\$291,469 3,850 3,513 4,682 4,587 36 59 4 7,042 353
	Meat (Fresh & Frozen)	Great Britain Victoria Java	29,141 cwt. 1,870 ,, 3,900 ,,		29,141 cwt. 1,870 ,, 3,900 ,,	35,3°4 2,224 5,57°2	93,003	315,595 35,304 2,224 5,572
	Vegetables { (Preserved)	Victoria South Australia Queensland South Sea Islands New Caledonia Fiji Islands	34,911 cwt.	10 pkgs. 23 ", 1,015 ", 17 ", 22 ", 7 "	34,911 cwt.  10 pkgs. 23 " 1,015 " 17 " 22 " 7 "	43,100	35 43 1,511 49 50	43,100 35 43 1,511 49 50 19
	Vegetables (Green)	Victoria South Australia New Zealand Queensland South Sea Islands New Caledonia Fiji Islands Maaritius	50 pkgs. 34 " 3 " 213 " 14 " 91 ", 197 ",	1,094 pkgs.  20 pkgs.  150 pkgs.  35 pkgs.  73 " 5 "	70 pkgs.  70 pkgs.  34 "  363 "  14 "  126 "  270 "  5 "	73 33 8 121 47 206 214	1,707 5 	78 33 8 207 47 279 256 20
Pyri	tes {	Great Britain Victoria	602 pkgs.  1,339 cwt.  1,40 ,,  1,479 cwt.	283 pkgs.  830 cwt.  830 cwt.	2,169 cwt. 140 ,, 2,309 cwt.	702 1,840 130 1,970	430	928 2,270 130 2,400
Quio	cksilver{	Victoria South Australia Tasmania Queensland Hong Kong		250 bottles  1 ,, 2 ,, 285 ,, 15 ,,	250 bottles 1 ,, 2 ,, 285 ,, 15 ,,		1,900 · 8 15 2,289 115	1,900 8 15 2,289 115
Rice		Victoria South Australia Tasmania New Zealand Queensland South Sea Islands New Caledonia Fiji Islands Hong Kong Norfolk Island		553 bottles  1,749 cwt. 539 " 931 " 1,895 " 12,038 " 2,162 " 11,220 " 12,575 " 167 " 19 "	553 bottles  1,749 cwt. 539 " 931 " 1,895 " 12,038 " 2,162 " 11,220 " 12,575 " 167 " 19 "		4,327 1,665 397 750 1,549 8,458 1,430 7,582 9,095 137 13	4,327 1,665 397 750 1,549 8,458 1,430 7,582 9,095 137 13
€add	llery and Harness	Great Britain Victoria South Australia Tasmania New Zealand Queensland Western Australia South Sea Islands New Caledonia Fiji Islands Honolulu Norfolk Island Java Ceylon Bombay	6 pkgs. 23 " 39 " 38 " 31 " 502 " 15 " 38 " 72 " 50 " 1 " 7 " 1 " 1 "	43,295 cwt.  2 pkgs. 15 " 14 " 9 " 3 " 472 " 3 " 17 " 68 " 15 " 6 " 9 "	8 pkgs. 38 " 53 " 47 " 34 " 974 " 18 " 55 " 140 " 16 " 1 " 1 " 1 "	39 616 633 635 355 9,309 636 525 973 862 28 90 15	31,076  32 195 170 189 30 7,826 50 208 908 176 119 43	31,076  71 811 803 824 385 17,135 686 733 1,881 1,038 147 133 15 21
		•	825 pkgs.	633 pkgs.	1,458 pkgs.	14,752	9,946	24,698

			Quantities.			Value.	
Articles.	Countries. to which Exported.	Produce and Manufacture of the Colony.	British, Foreign, and other Colonial Produce and Manufacture.	Total.	Produce and Manufacture of the Colony.	British, Foreign, and other Colonial Produce and Manufacture.	Total.
	Victoria South Australia		40 lbs.	40 lbs.	£	- £	£
Sago	Queensland South Sea Islands New Caledonia		224 ,, 15,417 ,, 448 ,, 576 ,,	224 ,, 15,417 ,, 448 ,, 576 ,,		142 8 9	4 142 8 9 18
	C Fili Islands		1,232 ,, 17,937 lbs.	1,232 ,, 17,937 lbs.		183	183
	Great Britain Victoria South Australia		1,936 ewt. 610 ,, 205 ,,	1,936 cwt. 610 ,, 205 ,,		.317 74 38	3 <sup>1</sup> 7 74 38
Salt	South Sea Islands		4 <sup>2</sup> ,, 7,167 ,, 293 ,,	7,167 ,, 293 ,,	********	7 1,571 83	7 1,571 83
	New Caledonia Fiji Islands Norfolk Island		<sup>2</sup> ,933 ,, 848 ,, 30 ,,	<sup>2</sup> ,933 ,, 848 ,, 3° ,,		548 198 5	548 198 5
	Victoria		14,064 cwt. 	14,064 cwt.		2,841	2,841
Salt (Rock)	South Australia		160 ,, 4 ,, 324 ,,	90 cwt. 160 ,, 4 ,, 324 ,,		21 24 1 52	21 24 1 52
	Fiji Islands		603 ewt.	324 ,, 25 ,, 603 cwt.		5	5
Saltpetre	Queensland New Caledonia		24 cwt.	24 cwt.		38	38 25
	( Fiji Islands		1 ,, 41 cwt.	1 ,, 41 cwt.		65	65
•	South Australia Tasmania		129 galls.	129 galls.		138	138
Sarsaparilla	South Sea Islands	•••••	4 <sup>6</sup> 5 ,, 4 ,, 25 ,,	465 ,, 4 ,, 25 ,,		406 4 · 21	406 4 21
	New Caledonia Fiji Islands		73 ,, 756 galls.	29 ,, - 73 ,, 756 galls.		30 55 680	30 - 55 - 680
-	Great Britain Victoria	5,330 tons 4,643 ,,	7,30 Baran	5,330 tons 4,643 ,,	11,066		11,066
Shale (Kerosene)	New Zealand Queensland	342 ,, 84 ,, 99 ,,		342 ,, 84 ,, 99 ,,	865 210 268		865 210 268
Share (Rerosene)		1,834 ,, 780 ,, 588 ,, 7,695 ,,		780 ,, 588 ,, 7,695 ,,	3,672 1,750 1,194 15,390		3,672 1,750 1,194 15,390
-	Buenos Ayres Genoa	1,260 ,,		1,260 ,, 2 ,,	2,590 4	••••••	2,590
ar ar	South Australia .r. Tasmania	22,657 tons	3 pkgs. 48 ,,	22,657 tons 3 pkgs. 48 ,,	47,345	34 168	47,345 34 168
Ship Chandlery	Queensland   South Sea Islands   New Caledonia   Fiji Islands		169 ,, 1 ,, 18 ,, 124 ,,	169 ,, 1 ,, 18 ,, 124 ,,		1,392 20 194	1,392 20 194
			363 pkgs.	363 pkgs.		2,278	2,278
	Victoria South Australia New Zealand	49 pkgs.	773 pkgs. 18 ,,	822 pkgs. 18 ,,	105	601 9	706 9
Shooks and Staves	Queensland South Sea Islands Fiji Islands	4,380 pkgs. 300 ,, 2,310 ,,	9 ,, 619 ,,	4,999 ,, 300 ,, 2,310 ,,	3,449 90 1,550	506	40 3,955 90 1,550
		7,039 pkgs.	1,419 pkgs.	8,458 pkgs.	5,194	1,156	6,350
Silver	Great Britain Victoria Queensland	ozs.`dwts. 52,025 15 7,352 3 17,688 0	ozs. dwts. 29,507 18	ozs. dwts. 81,533 13 7,352 3 17,688 o	11,355 1,593 3,540	6,500	17,855 1,593 3,540
		77,065 18	29,507 18	106,573 16	16,488	6,500	22,988

#### ${\tt EXPORTS-} continued.$

				Quantities.			Value.	
	Articles.	Countries to which Exported.	Produce and Manufacture of the Colony.	British, Foreign, and other Colonial Produce 'and Manufacture.	Total.	Produce and Manufacture of the Colony.	British, Foreign, and other Colonial Produce and Manufacture	Total.
Silve	r Lead Ore	Great Britain	2,117 cwt.	238 cwt.	2,355 cwt.	£ 1,625	£ 325	£ 1,950
	r-plate & Plated- re	Great Britain Victoria South Australia Tasmania New Zealand	. 3 pkgs.	21 pkgs. 166 ,, 12 ,, 6 ,, 17 ,,	21 pkgs. 169 ,, 12 ,, 6 ,, 17 ,,	96	1,950 10,317 466 95 513	1,950 10,413 466 95 513
		Queensland New Caledonia Fiji Islands Ceylon	ı pkg.	8 pkgs.	108 ,, 1 ,, 8 ,, 1 ,,	13	4,435  119 65	4,445 13 119 65
			5 pkgs.	338 pkgs.	343 pkgs.	. 119	17,960	18,079
•	Horned Cattle	Great Britain Victoria South Australia Tasmania New Zealand Queensland Fiji Islands San Francisco	68,645 ,, 2,912 ,, 1,034 ,, 1,391 ,, 4,135 ,, 3 ,, 7,965 ,,	21,408 No. 3,277 ,, 952 No. 50 ,,	182,179 No. 71,922 ,, 2,912 ,, 1,986 ,, 1,441 ,, 4,135 ,, 7,965 ,,	149,934 61,412 1,961 994 1,580 2,168 3 8,658	21,565 3,177  952 60	171,499 64,589 1,961 1,946 1,640 2,168 3 8,658
		,	246,856 No.	125,687 No.	272,543 No.	226,710	25,754	252,464
	Horse	Great Britain	81 No.		81 No.	20		` 20
	Kangaroo	Great Britain Victoria South Australia Queensland	19 bndls. 171 ,, 1 ,, 1 ,,		19 bndls. 171 ,, 1 ,, 1 ,,	251 2,168 1 4		251 2,168 1 4
Skins.		San Francisco	2 ,,		2 ,,	33		33
SI	Sheep {	Great Britain Victoria South Australia Queensland Venice France	194 bndls.  1,404 bndls. 4,177 ,, 278 ,, 139 ,, 1 ,, 11 ,, 6,010 bndls.	125 bndls.	194 bndls.  1,529 bndls. 4,177 ,, 278 ,, 139 ,, 1 ,, 11 ,, 6,135 bndls.	2,457 20.582 13,747 948 803 15 58 36,153	1,643	2,457 22,225 13,747 948 803 15 58 37,796
	All other	Great Britain Victoria San Francisco Bombay Madras France	650 bndls. 558 ,, 186 ,, I ,, I ,,	4 bndls.	654 bndls. 558 ,, 186 ,, 1 ,, 7 ,,	28,965 994 198 20 3 83	55	29,020 994 198 20 3
			1,403 bndls.	4 bndls.	1,407 bndls.	30,263	55	30,318
Slate	es {	Victoria Queensland		roo No. 25,500 ,, 25,600 No.	100 No. 25,500 ,, 25,600 No.		318	318
Soar		Victoria South Australia Queensland South Sea Islands New Caledonia Fiji Islands Norfolk Island Mauritius Hong Kong	1 cwt. 15 ,, 142 ,, 3,441 ,, 1,491 ,, 339 ,, 20 ,, 2,240 ,, 240 ,,	19 cwt. 370 cwt.	20 cwt.  15 ,,  512 ,,  3,441 ,,  1,491 ,,  339 ,,  20 ,,  2,240 ,,  240 ,,	2 18 153 3,946 1,414 398 25 2,210 248	320 18 551	20 18 704 3,946 1,414 398 25 2,210 248
		. •	7,929 cwt.	389 cwt.	8,318 cwt.	8,414	569	8,983
Soar	o-stock	San Francisco	5,643 cwts.		5,643 cwt.	7,400	·	7,400
Soda	a Crystals	Victoria South Australia Queensland South Sea Islands New Caledonia		9 cwt. 10 ,, 218 ,, 3 ,, 502 ,,	9 cwt. 10 ,, 218 ,, 3 ,, 502 ,,		4 4 82 1 187	4 · 4 82 1 187
		Fiji Islands		808 cwt.	66 ,, 808 cwt.		27	27
			l	1 000 0110.	000 0110.		305	305

				Quantities.			Value.	
	Articles.	Countries to which Exported.	Produce and Manufacture of the Colony.	British, Foreign, and other Colonial Produce and Manufacture.	Total.	Produce and Manufacture of the Colony.	British, Foreign, and other Colonial Produce and Manufacture.	Potal.
		·				£	£	£
	·	Great Britain	ıı pkgs.	3 pkgs.	14 pkgs.	135	36	171
		Victoria : Queensland	Ι,,		Ι,,	3		3
	mens of Natural	New Caledonia	5 " r ",		5 " I "	162		162 12
	istory	San Francisco	r ,,	2 pkgs.	3 ,,	5	30	35
		Venice Madras	2 pkgs.	2 ,,	2 ,,	50	70	70 50
	•	Boston	r "		ı "	15		15
	Į	Mauritius Antwerp	ļ , , , , , , , , , , , , , , , , , , ,	1 pkg.	3 ,, I ,,	80 20	12	92 20
	i e		25 pkgs.	8 pkgs.	33 pkgs.	482	148	630
	. (	Great Britain		948 galls.	948 galls.		313	313
		Victoria South Australia		16,201 ,,	16,201 ,, 4,866 ,,		8,512	8,512
		Tasmania	•••••	622 ,,	622 ,,		3,740	3,740 394
,	$\{B_{randy}, \dots \}$	New Zealand Queensland		2,431 ,,	2,431 ,,		1,664	1,664
	Brandy 3	South Sea Islands		53,986 ,, 734 »	53,986 ,, 734 <i>,</i> ,		32,199 465	32,199 465
		New Caledonia		2,029 ,,	2,029 ,,		1,165	1,165
		Fiji Islands San Francisco		1,518 ,, 147 ,,	1,518 ,, 147 ,,		1,091	1,091
i	· (	Honolulu		1,036 ,,	147 ,, 1,036 ,,		503	503
				84,518 galls.	84,518 galls.		50,155	50,155
l	(	Victoria		838 galls.	838 galls.		270	270
	, , , , , , , , , , , , , , , , , , ,	South Australia Tasmania		756 ,	756 . "		140	140
		New Zealand	I	2,283 ,,	2,283 ,, 1,991 ,,		847 824	847 . 824
	Geneva and	Queensland		13,601 ,,	13,601 ,,		5,488	5,488
j	Schnapps	South Sea Islands New Caledonia	1	4,388 ,, 3,889 ,,	4,388 ,, 3,889 ,,		879 769	879 769
		Fiji Islands		1,969 ,,	3,009 ,, 1,969 ,,		411	709 411
		Honolulu Norfolk Island		361 ,,	361 ,,		74	74
Ì		Java		4 ,, 195 ,,	4 ,,		1 24	1 24
				30,275 galls.	30,275 galls.		9,727	9,727
İ		Victoria		24 galls.	24 galls.		10	10
		South Australia Tasmania		51 ,,	51 "	••••••	22	22
	· α:-	Queensland		98 ,,	98 ,,		333	:333
its.	Gin	South Sea Islands		71 ,,	71 "		31	31
Spirits.		New Caledonia Fiji Islands		53 » 49 »	53 <i>,,</i> 49 <i>,,</i>		22 19	22 19
02	İ	Honolulu		348 "	348 "		103	103
	•			1,605 galls.	1,605 galls.		569	569
		Great Britain		33 galls.	33 galls.		20	20
i		Victoria   South Australia	}	112 ,,	112 ,,		I22 III	122 111
	T:	Tasmania		16 ,,	ī6 ,,		15	15
	Liqueurs	New Zealand Queensland		642 ,,	110 ,, 642 ,,		122 819	122 819
ļ		South Sea Islands		52 ,,	52 ,,		82	82
		New Caledonia Fiji Islands		69 ,,	69 ,, 47 ,,		64	64 39
				1,197 galls.	1,197 galls.		1,394	1,394
		( Victoria	,	313 galls.	313 galls.		90	90
. Ì	Mathelata 3	South Australia		82 "	. 82 ,,		17	17
	Methylated	Tasmania		29 ,, 133 ,,	<sup>29</sup> ,,		6 27	27
		Queensland		62 ,,	62 ,,	;	12	12
				619 galls.	619 galls.		152	152
		Victoria Tasmania		34½ galls.	34½ galls.		34	34 12
	Perfumed	Queensland		921,,	92½ "		250	250
	( · · ·	Western Australia.   South Sea Islands		6 ,,	6 ,,	••••••	12	1:2
		Fiji Islands		27½ ,, 27½ ,,	27½ ,, 27½ ,,		46 107	107
		7 0	1					

	•		,	Quantities.	the same of the sa		Value.	
	Articles.	Countries to which Exported.	Produce and Manufacture of the Colony.	British, Foreign, and other Colonial Produce and Manufacture.	Total.	Produce and Manufacture of the Colony.	British, Foreign, and other Colonial Produce and Manufacture.	Total.
						£	£	£
		Great Britain Victoria South Australia	*************	143 galls. 4,630 ,,	143 galls. 4,630 ,, 2		30 958	30 958
	Rum	Tasmania New Zealand	••••••	286 ,, 924 ,,	286 ", 924 ",	••••••	59 420	59 420
-		South Sea Islands New Caledonia		19,648 ,, 468 ,, 542 ,,	19,648 ,, 468 ,, 542 ,,	*********	5,050 100 124	5,050 100 124
		Fiji Islands Honolulu		542 ,, 408 ,, 117 ,,	542 ,, 408 ,, 117 ,,		119	119
				27,168 galls.	27,168 galls.		6,902	6,902
		Great Britain Victoria		1,484 galls.	1,484 galls. 14,817 ,,		3 <sup>8</sup> 4 5,5°3	384 5,503
	-	South Australia Tasmania	**************	5,255 ,,	5,255 ,,		2,322	2,322
Spirits—continued.		New Zealand	***************************************	77° ,, 5,216 ,,	778 ,, 5,216 ,,		2,119	370 2,119
tin	Whiskey {	Queensland South Sea Islands	•••••	22,179 ,,	22,179 ,,		9,299	9,299
-c01		New Caledonia		565 ,, . 731 ,,	565 ,, 731 ,,		276 361	276. 361
ts-		Fiji Islands Honolulu		1,627 ,,	1,627 ,,	******	670	670
piri	· ·	San Francisco		5 <sup>2</sup> ,,	52 ,, 290 ,,	********	139	20 139
<b>∞</b> `				52,994 galls.	52,994 galls.		21,463	21,463
		Victoria	•••••	1,434 galls.	1,434 galls.		465	465
	433 -43	Tasmania New Zealand		29 ,,	29½,,		3 <sup>2</sup> 28	32 28
	All other {	Queensland	••••••	1,04112 ,,	1,0411 ,,		712	712
	. (	South Sea Islands New Caledonia		87½ ,, 61½ ,,	$87\frac{1}{2}$ ,, $61\frac{1}{2}$ ,,		34	34 21
				2,683 galls.	2,683 galls.		1,292	1,292
	75:471 7:41	Victoria South Australia	16,930 galls.		16,390 galls.	1,943 315		1,943° 315
•	Distilled in the Colony	New Zealand	2,369 ,,		2,369 ,,	273		273
	,	South Sea Islands New Caledonia	173 ,, 26,551 ,,	************	26,551 ,,	3,014	******	20 3,014
			48,802 galls.		48,802 galls.	5,565	,,,,,,,,,,,,,,,,,,,,,,,,,,,,,,,,,,,,,,,	5,565
	(	Victoria	******	168 lbs.	168 lbs.		3	3
		South Australia Tasmania	112 lbs.	112 ,, 4,144 ,,	4,256 ,,	2	7 I	2 73
- a:	,	New Zealand	3,286 ,,		3,286 ,,	37		73 37
Star	ch {	Queensland South Sea Islands	208 "	22,064 lbs.	22,272 ,,	3	397	400
		New Caledonia		504 ,, 10,360 ,,	504 ,, 10,360 ,,	********	184	9 184
	ĺ	Fiji Islands ′		4,536 ,,	4,536 ,,		81	81
			3,606 lbs.	41,888 lbs.	45,494 lbs.	42	747	789
	ſ	Victoria South Australia	250 bales	115 bales	365 bales	2,404	1,496 16	3,900 16
		Tasmania	5 bales	3 <sup>1</sup> ,,	36 ,,	50	348	398
		New Zealand Queensland	201 ,,	235 ,,	436 ,,	1,781	2,909 1,809	4,690
ſ	Paper (Printing)	Western Australia	43 "	<sup>1</sup> 57 ,,	200 ,, 9 ,,	453	1,809	2,262 186
İ		South Sea Islands	•••••	Ι. ,,	Ι ,,		9	9
		New Caledonia Fiji Islands	4 bales	90 ,, 14 ,,	94 » 14 »	34	1,026	1,060 158
		Norfolk Island	************	ī "	Ι,,		12	12
ery.			503 bales	654 bales	1,157 bales	4,722	7,969	12,691
Stationery.	(	Victoria	***************************************	64 cwt.	64 cwt.		145	145
ž	[ ]	South Australia Tasmania	130 cwt.	4 ,,	4 ,,	202	6	6
	Paper (Brown &	New Zealand	119½,,	219 ,, 340 ,,	349 ,, 459½ ,,	203 160	275 909	. 478 1,069
İ	Wrapping)	Queensland	318 ,,	433 "	751 ,,	498	777	1,275
		Western Australia New Caledonia	5 »	352 cwt.	5 ,, 5 <sup>2</sup> 5 ,,	6 249	620	6 869
1	L	Fiji Islands	173 ,, 81½ ,,	48 "	5 <sup>2</sup> 5 ,,	109	83	192
			827 cwt.	1,460 cwt.	2,287 cwt.	1,225	2,815	4,040

		,		Quantities.			Value.	
	Articles.	Countries to which Exported.	Produce and Manufacture of the Colony.	British, Foreign, and other Colonial Produce and Manufacture.	Total.	Produce and Manufacture of the Colony.	British, Foreign, and other Colonial Produce and Manufacture.	Total.
	Paper (Writing and Fancy)	Victoria New Zealand Queensland Honolulu		97 lbs. 560 ,, 1,296 ,, 375 ,,	97 lbs. 560 ,, 1,296 ,, 375 ,,	£	£ 6 30 61 24	£ 6 30 61 24
d.				2,328 lbs.	2,328 lbs.		121	I2I
Stationery-continued.	Books and Periodicals	Great Britain Victoria South Australia Tasmania New Zealand Queensland Western Australia South Sea Islands New Caledonia Fiji Islands San Francisco Hong Kong Singapore Calcutta Ceylon Madras Bombay Honolulu France Mauritius  South Australia Mauritius  Modern Australia  South Sea Islands  Ceylon Madras  Madras  Madras  Madras  Mauritius  Mauritius	23 pkgs. 28 " 9 " 7 " 7 " 42 " 1 " 9 pkgs. 4 " 1 pkg. 6 " 2 " 3 " 2 " 144 pkgs.	37 pkgs. 484 " 66 " 375 " 1,343 " 19 " 27 " 2 " 4 " 4 pkgs.  13 " 1 " 2,461 pkgs.	60 pkgs. 512 " 73 " 382 " 1,385 " 6 " 38 " 19 " 36 " 4 " 1 " 10 " 2 " 1 " 13 " 1 " 2,605 pkgs.	339 155 50 38 31 535 5	1,296 12,599 1,808 1,940 5,385 27,629 67 325 292 314 27 14	1,635 12,754 1,858 1,978 5,416 72 325 292 390 57 14 5 91 - 9 14 13 10 51 4
	Stationery	Great Britain Victoria South Australia Tasmania New Zealand Queensland South Sea Islands New Caledonia Fiji Islands Honolulu Norfolk Island	23 pkgs. 3 pkgs. 28 ,, 47 ,,	9 pkgs. 203 " 38 " 198 " 709 " 1,562 " 66 " 98 " 155 " 3 "	9 pkgs. 226 " 38 " 201 " 737 " 1,609 " 66 " 98 " 166 " -3 " 3 "	307 	119 1,927 663 3,023 10,572 26,760 228 1,212 2,015 93 23	119 2,234 663 3,065 10,913 27,226 228 1,212 2,226 93 23
	$\left\{ egin{aligned} \operatorname{Building} \end{aligned}  ight.$	Victoria South Australia New Zealand Queensland	112 pkgs.  613 blocks 737 " 106 ", 155 "	3,044 pkgs.	3,156 pkgs.  613 blocks 737 " 106 ", 155 "	1,367 1,803 -772 56 76	46,635	48,002 1,803 772 56 76
Stone	$\left\{ \begin{array}{c} G_{\mathrm{rave}} & \dots \end{array} \right\}$	Victoria South Australia New Zealand Queensland South Sea Islands New Caledonia Fiji Islands		45 pkgs.  2 ,,  9 ,,  32 ,,  9 ,,  2 pkgs.	1,611 blocks 45 pkgs. 4 " 9 " 45 " 31 " 6 " 15 "	2,707 10 	412 25 70 411 85	2,707 412 35 70 504 345 90 135
	$egin{pmatrix} G_{ m rind} & \end{Bmatrix}$	Victoria South Australia Queensland South Sea Islands New Caledonia Fiji Islands		99 pkgs.  2 No. 6 ,, 753 ,, 80 ,, 26 ,,	2 No. 6 ,, 753 ,, 80 ,, 26 ,,	578	379 34 44 25	1,591 4 1 379 3 44 25
Suga	r – Raw {	Victoria South Australia Tasmania New Zealand Queensland South Sea Islands New Caledonia Fiji Islands Norfolk Island		870 No.  3,034 cwt. 1,277 ", 1,528 ", 1,582 ", 2,071 ", 1,225 ", 4,544 ", 206 ", 23 ",	870 No.  3,106 cwt. 1,277 " 1,528 " 1,582 " 2,071 ' " 1,225 " 4,544 " 206 " 23 "	66	4,012 1,690 1,997 2,232 3,557 1,743 6,267 304 34	4,078 . 1,690 1,997 2,232 3,557 1,743 6,267 304 34
		-	72 cwt.	15,490 cwt.	15,562 cwt.	66	21,836	21,902

### ${\tt EXPORTS--} continued.$

			Quantities.	· · · · · · · · · · · · · · · · · · ·		Value.	
Articles.	Countries to which Exported.	Produce and Manufacture of the Colony.	British, Foreign, and other Colonial Produce and Manufacture.	Total.	Produce and Manufacture of the Colony.	British, Foreign, and other Colonial Produce and Manufacture.	Total.
					£	£	£
Refined	South Australia New Zealand Queensland South Sea Islands New Caledonia Fiji Islands	38,627 cwt. 610 ,, 110 ,, 542 ,,	2 cwt. 21 ,, 73 ,, 18 ,, 267 ,,	2 cwt. 38,648 ,, 683 ,, 128 ,, 809 ,, 15 ,,	58,584 935 169 857 24	6 49 174 38 593	6 58,633 1,109 207 1,450
	,	39,904 cwt.	381 cwt.	40,285 cwt.	60,569	860	61,429
Sulphur Ore	Great Britain		1,055 cwt.	1,055 cwt.		527	527
Sundries	Great Britain Victoria South Australia Tasmania New Zealand Queens!and Western Australia South Sea Islands New Caledonia Fiji Islands Hong Kong San Francisco Venice Madras France Hamburg Norfolk Island Japan Honolulu Calcutta	637 pkgs.  3,657 " 28 " 111 ", 179 ", 556 ", 10 ", 24 ", 199 ", 438 ", 144 ", 101 ",  1 pkg. 2 pkgs.	262 pkgs.  1,367 ,,  132 ,,  371 ,,  187 ,,  1,513 ,,  9 ,,  123 ,,  523 ,,  1,385 ,,  2 ,,  1 ,,  4 ,,  2 ,,  1 ,,  6,428 pkgs.	899 pkgs. 5,024 " 160 " 482 " 366 " 2,069 " 19 " 147 " 722 " 1,823 " 683 " 103 " 2 " 1 " 2 " 5 " 4 " 2 " 2 " 2 " 1 " 2 " 2 " 2 " 2 "	3,486 6,625 203 118 730 2,483 9 61 294 620 249 679	2,724 5,116 713 254 1,285 5,587 75 630 1,381 2,392 507 7 20 21 7 13 23 39 11 3	6,210 11,741 916 372 2,015 8,070 -84 691 1,675 3,012 756 686 20 21 17 23 23 39 16 8
		6,089 pkgs.	0,428 pkgs.	12,517 pkgs.	15,587	20,808	36,395
Tallow {	Great Britain Victoria  South Australia Queensland South Sea Islands Fiji Islands Bombay Java Singapore Manila France Hong Kong Genoa	208,260 cwt. 5,641 ,, 469 ,, 713 ,, 19 ,, 57 ,, 140 ,, 280 ,, 47 ,, 120 ,, 4,367 ,, 149 ,, 100 ,,	31,081 ewt. 600 ,,	239,341 cwt. 6,241 ,, 469 ,, 713 ,, 19 ,, 57 ,, 140 ,, 280 ,, 47 ,, 120 ,, 4,367 ,, 149 ,, 100 ,,	339,424 8,557 544 1,013 28 89 240 300 70 175 8,034 240 200 358,914	55,711 900 	395,135 9,457 544 1,013 28 89 240 300 70 175 8,034 240 200
Tapioca {	Victoria South Australia New Zealand Queensland New Caledonia Fiji Işlands		11,200 lbs. 112 ,, 10,080 ,, 34,892 ,, 266 ,, 2,878 ,, 59,428 lbs.	11,200 lbs. 112 ,, 10,080 ,, 34,892 ,, 266 ,, 2,878 ,, 59,428 lbs.		118 1 90 315 3 27	118 1 90 315 3 27
Tea	Great Britain Victoria South Australia Tasmania New Zealand Queensland South Sea Islands New Caledonia Fiji Islands San Francisco Hong Kong China Mauritius Norfolk Island		3,012 lbs. 440,758 ", 102,968 ", 13,462 ", 46,750 ", 395,788 ", 11,006 ", 19,656 ", 21,787 ", 2,347 ", 1,925 ", 6,468 ", 400 ", 387 ", 1,066,714 lbs.	3,012 lbs. 440,758 " 102,968 " 13,462 " 46,750 " 395,788 " 11,006 " 19,656 " 21,787 " 2,347 " 1,925 " 6,468 " 400 " 387 " 1,066,714 lbs.		196 25,131 6,805 870 3.453 26,425 781 1,492 1,628 144 130 330 36 35	196 25,131 6,805 870 3,453 26,425 781 1,492 1,628 144 130 330 36 35

#### ${\bf EXPORTS-} continued.$

	· · · · · · · · · · · · · · · · · · ·			Quantities.			Value.	
	Articles.	Countries to which Exported.	Produce and Manufacture of the Colony.	British, Foreign, and other Colonial Produce and Manufacture.	Total.	Produce and Manufacture of the Colony.	British, Foreign, and other Colonial Produce and Manufacture	Total.
Teleg	raphic Material	Great Britain Victoria South Australia Queensland New Caledonia		5 pkgs. 4 " 17 " 69 ", 2 ",	5 pkgs. 4 " 17 ", 69 ", 2 ",	£	£ 50 46 150 432 24	£ 50 46 150 432 24
	Dressed	Victoria South Australia New Zealand	21,662 sup.ft. 750 ,, 16,250 ,,	97 pkgs. 35,992 sup. ft. 2,500 ,,	97 pkgs. 57,654 sup. ft. 3,250 ,, 16,250 ,,	210 . 8 . 156	702 424 20	702 
	Diesseu	Queensland New Caledonia Fiji Islands	149,578 ,, 17,277 ,, 13,000 ,, 218,517 sup. ft.	81,593 sup. ft. 30,021 ,, 34,984 ,, 185,090 sup. ft.	47,298 ,, 47,984 ,,	1,214 222 150 1,960	1,031 330 473 2,278	2,245 552 623 
	Undressed	South Australia Tasmania New Zealand	1,000 sup. ft. 4,896,882 ,, 321,713 ,, 42,876 ,, 1,204,520 ,, 1,320,855 ,, 149,335 ,, 22,818 ,, 650,068 ,, 450 ,, 720 ,,	102,039 sup. ft. 196,448 sup. ft. 4,952 ,, 2,198 ,, 4,269 sup. ft. 8,097 ,,	321,713 ,, 42,876 ,, 1,204,520 ,, 1,517,303 ,, 154,287 ,, 25,016 ,,	9 27,301 4,018 663 10,758 8,795 1,163 202 4,856 3	1,649 60 25 46 120	9 28,222 4,018 663 10,758 10,444 1,223 227 4,902 123 7
oer.	Sandalwood	Hong Hong	8,611,237 sup. ft.	318,003 sup. ft.	8,929,240 sup.ft.	57,775	2,821	60,596
Timber.	Shingles : {	Victoria New Zealand South Sea Islands Fiji Islands	2,300 No. 41,700 ,, 10,000 ,, 75,000 ,,	15,000 No. 5,000 ,,	2,300 No. 41,700 ,, 25,000 ,, 80,000 ,,	3 8.1 20 133	34 8	3 84 54 141
			129,000 No.	20,000 No.	149,000 No.	240	42	282
	Palings {	Victoria Queensland South Sea Islands Fiji Islands	300 No. 8,770 ,,	8,798 No. 1,124 ,, 7,000 ,,	300 No. 17,568 ,, 1,124 ,, 7,000 ,,	66 	77 8 56	3 143 8 56
	Laths {	Victoria New Zealand	9,070 No.	16,922 No. 17,558 bndls.	25,992 No. 17,558 bndls, 120 ,,	69	2,851 18	2,851 18
	Posts, Rails, and Spars	Victoria New Zealand Queensland South Sea Islands Fiji Islands	1,224 No. 589 ,, 376 ,, 50 ,, 462 ,,	17,678 bndls.  15 No.	17,678 bndls.  1,224 No. 589 ,, 391 ,, 50 ,, 462 ,,  2,716 No.	3,340 1,705 1,084 3 973	2,869	2,869 3,340 1,705 1,311 3 973
	(Ingots {	Great Britain South Australia New Zealand Queensland New Caledonia Fiji Islands San Francisco Honolulu	147,525 cwt. 303 " 249 " 13,882 " 1 " 8 " 11,613 ", 20 ",	55,616 cwt.	203,141 cwt. 303 " 249 " 13,882 " 4 " 8 " 11,613 ", 20 ",	680,390 1,420 1,172 65,404 5 36 54,343 97	257,637	938,027 1,420 1,172 65,404 19 36 54,343
Tin <	Ore {	Great Britain Victoria	173,601 cwt.	55,619 cwt.	229,220 cwt.	802,867	257,651	1,060,518
	Ore {	*Queensland	*155 ,, 8,720 ,, 8,904 cwt.	5 cwt.	8,720 ,, 8,909 cwt.	21,570 21,685	15	70 21,570 21,700
	<del> , </del>			Inferior.				-//

<sup>\*</sup> Inferior

			Quantities.			Value,	
Articles.	Countries to which Exported.	Produce and Manufacture	British, Foreign, and other Colonial Produce	Total.	Produce and Manufacture	British, Foreign, and other Colonial	Total.
		of the Colony.	and Manufacture.		of the Colony.	Produce and Manufacture.	
o l	,				£	£	£
Plates	Victoria Tasmania New Zealand Queensland Fiji Islands		752 boxes 1,478 ,, 1,223 ,, 5,286 ,,, 10 ,,	752 boxes 1,478 ,, 1,223 ,, 5,286 ,,		850 1,298 1,318 6,768	850 1,298 1,318 6,768
		***************************************	8,749 boxes	8,749 boxes		10,249	15
	Victoria South Australia Tasmania	7 pkgs.	51 pkgs.	58 pkgs.	28	42	70 7
Tinware {	Qucensland South Sea Islands New Caledonia Fiji Islands	76 ,, 2 ,, 2 ,, 8 ,,	78 pkgs. 6 ,, 8 ,,	1 ,, 154 ,, 8 ,, 10 ,, 21 ,,	15 702 5 26 66	522 67 39 178	15 1,224 73 65 244
		.97 pkgs.	158 pkgs.	255 pkgs.	844	853	1,697
Manufactured	Great Britain Victoria South Australia Tasmania New Zealand Queensland South Sea Islands		1,139 lbs. 48,811 ,, 9,953 ,, 675 ,, 11,420 ,, 185,351 ,, 132,591 ,,	1,139 lbs. 48,811 ,, 9,953 ,, 675 ,, 11,420 ,, 185,351 ,, 132,591 ,,		97 3,690 819 54 1,040 14,967 9,602	97 3,690 819 54 1,040 14,967 9,602
	New Caledonia Fiji Islands Calcutta Norfolk Island		70,831 ,, 36,841 ,, 250 ,, 21 ,,	70,831 ,, 36,841 ,, 250 ,, 21 ,,	••••••	5,523 2,647 25 2	5,523 2,647 25 2
	<u>.</u>		497,883 lbs.	497,883 lbs.	••••••	38,466	38,466
Topacoco	Victoria South Australia Queensland New Caledonia		5,739 lbs. 1,863 ,, 33 <sup>1</sup> ,, 10,719 ,,	5,739 lbs. 1,863 ,, 331 ,, 10,719 ,,		310 96 17 513	310 96 17 513
		••••	18,652 lbs.	18,652 lbs.		936	936
(Cigars {	Great Britain Victoria South Australia Tasmania New Zealand Queensland South Sea Islands New Caledonia Fiji Islands San Francisco Calcutta Hong Kong		978 lbs. 7,844 ", 2,813 ", 1,862 ", 8,855 ", 13,644 ", 385 ", 5,398 ", 3,146 ", 533 ", 66 216 ",	978 lbs. 7,844 " 2,813 " 1,862 " 8,855 " 13,644 " 385 " 5,398 " 3,146 " 533 " 66 " 216 "		357 1,835 1,092 691 2,385 4,250 126 1,731 1,006 223 8	357 1,835 1,092 691 2,385 4,250 126 1,731 1,006 223 8 45
			45,740 lbs.	45,740 lbs.		13,749	13,749
Sheepwash	Great Britain		2,244 lbs.	2,244 lbs.		112	112
Tortoise-shell $\left\{ \begin{array}{ccc} \end{array} \right.$	Great Britain San Francisco Japan France		2,434 lbs. 154 ,, 356 ,, 336 ,,	2,434 lbs. 154 ,, 356 ,, 336 ,,		1,396 105 261 250	1,396 105 261 250
			3,280 lbs.	3,280 lbs.		2,012	2,012
Toys and Fancy Goods {	Great Britain Victoria South Australia Tasmania New Zealand Queensland Western Australia South Sea Islands New Caledonia Fiji Islands Norfolk Island Singapore Genoa Honolulu	11 pkgs. 17 pkgs. 58 "	39 pkgs. 404 " 81 " 140 " 120 " 2,137 " 24 " 78 " 171 " 235 " 8 " 1 " 8 "	39 pkgs. 415 81 " 140 " 137 " 2,195 " 24 " 78 " 171 " 235 " 8 " 1 " 8 "	343 613	1,313 6,443 1,766 5,072 1,973 52,527 1,171 944 4,765 7,643 249 50 50 358	1,313 6,665 1,766 5,072 2,316 53,140 1,171 944 4,765 7,643 249 50 50 358
-		86 pkgs.	3,454 pkgs.	3,540 pkgs.	1,178	84,324	85,502

### ${\bf EXPORTS--} continued.$

			Quantities.			Value.	
Articles.	Countries to which Exported.	Produce and Manufacture of the Colony.	British, Foreign, and other Colonial Produce and Manufacture.	Total.	Produce and Manufacture of the Colony.	British, Foreign, and other Colonial Produce and Manufacture.	Total.
Turpentine {	Great Britain Victoria South Australia New Zealand Queensland South Sea Islands New Caledonia Fiji Islands		38 galls.  2 "  88 "  1,630 "  45 "  826 "  536 "	38 galls. 2 " 21 " 88 " 1,630 " 45 " 826 " 536 "	£	£ 8 1 5 21 368 10 176 111	£ 8 1 5 21 368 10 176 111
			3,186 galls.	3,186 galls.		700	700
Turnery & Woodware	Victoria South Australia Tasmania New Zealand Queensland Western Australia South Sea Islands New Caledonia Fiji Islands Norfolk Island San Francisco	1 pkg. 219 pkgs. 159 pkgs. 90 ,, 29 ,,	3,081 pkgs. 3 " 27 " 17 " 816 " 6 " 46 " 185 " 625 " 1 pkg.	3,081 pkgs.  7 " 27 " 18 " 1,035 " 6 " 205 " 275 " 654 " 1 " 1 "	30 	253 6 62 277 1,596 15 179 491 1,714	253 36 62 287 1,774 15 634 749 1,803 2
-		503 pkgs.	4,807 pkgs.	5,310 pkgs.	1,022	4,596	5,618
Upholstery	Great Britain Victoria South Australia Tasmania New Zealand Queensland Western Australia South Sea Islands New Caledonia Fiji Islands Bombay Honolulu Hong Kong	3 pkgs.  2 " 1 " 1 " 59 " 4 " 8 " 10 " 44 "	3 pkgs. 25 " 13 " 4 " 41" 220 " 5 " 3 " 31 " 1 " 4 "	6 pkgs.  27 "  14 "  15 "  42 "  279 "  13 "  13 "  75 "  1 "  4 "  1 ";	44 5 4 40 9 287 53 20 41 203	43 168 126 47 146 1,364 110 16 11 221 160 30	87 . 173 130 87 . 155 . 163 . 36 . 52 . 424 . 160 . 30 . 8
		144 pkgs.	355 pkgs.	499 pkgs.	714	2,442	3,156
Varnish {	Victoria South Australia Tasmania New Zealand Queensland South Sea Islands New Caledonia Fiji Islands		37 galls. 80 ,, 10 ,, 5 ,, 630 ,, 97 ,, 68 ,, 192 ,,	37 galls. 80 " 10 " 5 " 630 " 97 " 68 " 192 "		25 34 3 2 497 · 31 54 130	25 34 3 2 497 31 54
			1,119 galls.	1,119 galls.	•• ·····	776	776
Vermicelli, Macaroni, and Tapioca	Victoria Queensland South Sea Islands New Caledonia Fiji Islands		1 pkg. 24 pkgs. 1 ", 71 ", 2 ",	1 pkg. 24 pkgs. 1 ", 71 ", 2 ",		3 99 2 160 8	3 99, 2 160 8
			99 pkgs.	99 pkgs.		272	272
Vinegar {	Victoria South Australia Tasmania New Zealand Queensland South Sea Islands New Caledonia Fiji Islands Norfolk Island	603 galls. 70 galls. 70 ,,	712 galls. 383 ., 495 ., 276 ., 2,690 ., 453 ., 669 ., 838 ., 48 .,	712 galls. 383 - " 495 " 276 " 3,293 " 453 " 739 " 908 " 48 "	36	138 45 101 31 390 58 62 159 3	138 45 101 31 426 58 66 162
	,	743 galls.	6,564 galls.	7,307 galls.	43	987	. 1,030

:			Quantities.			Value.	
Articles.	Countries to which Exported.	Produce and Manufacture of the Colony.	British, Foreign, and other Colonial Produce and Manufacture.	Total.	Produce and Manufacture of the Colony.	British, Foreign, and other Colonial Produce and Manufacture.	Total.
					£	£	· £
	Great Britain Victoria	••••••••••	3 pkgs.	3 pkgs.		150 3,716	150 3,716
	South Australia Tasmania		14 ,, 60 ,,	60 ,,		588 1,126	588 1,126
Watches and Clocks	New Zealand Queensland		12 ,,	12 ,,		473 5,039	473
	Western Australia South Sea Islands	•••••	4 ,,	4 ,,		43	5,039 43
	New Caledonia	••••••	37 "	2 ,, 37 ,,		295	295
,	Fiji Islands Venice	***************************************	36 ,,	36 ,, r ,,		5 <sup>1</sup> 7	517
	•		646 pkgs.	646 pkgs.		11,977	11,977
Wax (Japan) {	Victoria Queensland		205,757 lbs.	205,757 lbs.	•••••	4,282	4,282
(	Queensiand	***************************************	70,705 ,, 276,462 lbs.	70,705 ,, 276,462 lbs.		5,782	5,782
Whale-bone	Great Britain		70 cwt.	70 cwt.		1,695	1,695
. (	Victoria		13 casks	13 casks		43	43
7771:::::	South Australia New Zealand		3 ", 41 ",	3 ,, 41 ,,		. 2 18	18
Whiting and Chalk {	Queensland		76 -,,	76 ,,	•••••	71	71
. [	Fiji Islands	•••••	<sup>27</sup> ,,	27 ,, 13 ,,		21 11	2 I I I
			173 casks	173 casks		166	166
	Great Britain Victoria	25,256 galls.	802 galls.	26,058 galls. 3,712 ,,	6,401 578	278 1,060	6,679 1,638
•	South Australia	6 ,,	134 ,,	140 "	4	59	63
	Tasmania New Zealand	164 ,, 7,272 ,,	1,784 ,,	1,948 ,, 8,732 ,,	88 3,688	641 655	729 4,343
	Queensland South Sea Islands	3,054 ,,	20,082 ,,	23,136 "	1,962	10,112	12,074
	New Caledonia	420 ,, 3,296 ,,	1,261 ,, 3,853 ,,	1,681 ,, 7, <sup>1</sup> 49′ ,,	172 749	1,010	628 1,759
	Fiji Islands Hong Kong	445. »	1,376 ,,	1,821 ,,	204	807 16	1,011
(Still \	Honolulu	,	20 ,,	20 ,,	**********	16	16
	San Francisco Antwerp	38 galls.	440 ,,	440 ,, 38 ,,	15	294	294
	Madras	588 ,,		588 ,,	197		197
	Bombay Java	68 ,,		68 ,,	95	•••••	20 95
:	Norfolk Island		4 galls.	320 ,,	95	2	2
	France Calcutta	50 galls. 256 ,,	74 , ,,	124 ,, 256 ,,	20 156	110	130 156
	Hamburg	42 ,,	4 galls.	46 ,,	21	2	23
Wine }	Mauritius Aden	94 <i>,</i> ,	**************	94 ,,	58		58
		43,288 galls.	33,109 galls.	76,397 galls.	14,430	15,518	29,948
اً ا	Great Britain		114 galls.	114 galls.		188	188
	Victoria	***,*********	1,488 ,,	1,488 ,,	•	2,580	2,580
	Tasmania	************	139 " 118 "	139 ,,		243 218	243 218
Sparkling	New Zealand Queensland	***************************************	388 ,,	388 "	•••••	688	688
	South Sea Islands	*************	2,096 ,, 43 ,,	2,096 ,,	********	3,814 64	3,814 64
	New Caledonia Fiji Islands		246 ,,	246 ,,	•••••	398	398
į	San Francisco	************	108 ,,	194 ,,		309 178	309 178
	A		4,934 galls.	4,934 galls.	••••••	8,680	8,680
[]	Great Britain Victoria	29,237,836 lbs. 5,877,211 ,,	2,360,721 lbs.	# Q== a==	2,131,806 441,192	146,640	2,278,446 441,192
	South Australia	5,107,833 ,,		5,107,833 "	468,218		468,218
(Washed	New Zealand Queensland	6,625 ,, 237,461 ,,		6,625 ;, 237,461 ;,	575 19,395		575 19,395
	Hamburg	4,017 ,,		4,017 ,,	260	•••••	260
	Antwerp Bremen	263,165 ,, 1,152 ,,	***************************************	263,165 ,, 1,152 ,,	18,974 80		18,974 80
Wool	France	6,848 ,,	,	6,848 ,,	560	********	560
,		40,742,148 lbs.	2,360,721 lbs.	43,102,869 lbs.	3,081,060	146,640	3,227,700

			•		Quantities.		;	Value.	,
1	Articles.	-	Countries to which Exported.	Produce and Manufacture of the Colony.	British, Foreign, and other Colonial Produce and Manufacture.	Total.	Produce and Manufacture of the Colony.	British, Foreign, and other Colonial Produce and Manufacture.	Total.
•		ì		·		, .	£	£	£
Wool— ontinued				90,490,598 lbs. 43,383,468 ,, 7,446,137 ,, 323,309 ,,		99,284,013 lbs. 43,510,868 ,, 7,446,137 ,, 323,649 ,,	3,896,113 2,055,418 309,339 13,435		4,273,161 2,061,013 309,339 13,452
	Greasy		San Francisco Hamburg France Venice	964,130 ,, 158,544 ,, 136,967 ,, 5,400 ,,	127,559 ,,	1,091,689 ,, 158,544 ,, 136,967 ,, 5,400 ,,	40,460 6,565 6,660 <sup>22</sup> 5	5,323	45,783 6,565 6,660 225
			Bremen Calcutta Genoa Boston New York	6,466 ,, 5,067 ,, 20,836 ,, 880,009 ,, 88,560 ,,	67,750 lbs.	6,466 ,, 5,067 ,, 20,836 ,, 947,759 ,, 88,560 ,,	270 222 645 42,832	2,860	270 222 645 45,692
		.ل	Antwerp	3,510,071 ,,	······································	3,510,071 ,,	4,220 141,297	••••••	141,297
•	•		,	147,419,562 lbs.	9,116,464 lbs.	156,536,026 lbs.	6,517,701	390,843	6,908,544
Woolpac	ks		Tasmania  New Zealand  Queensland  South Sea Islands  New Caledonia		11,000 No. 5,200 ,, 10,524 ,, 50 ,, 250 ,,	11,000 No. 5,200 ,, 10,524 ,, 50 ,, 250 ,,		1,450 576 1,705 8 30	1,450 576 1,705 8
	•	Ч	Fiji Islands		27,324 No.	300 ,, 27,324 No.		3,812	43
					2/,324 110.	2/,324 110.		3,012	3,812
	(Sheets		South Australia Tasmania New Zealand Queensland South Sea Islands New Caledonia Fiji Islands		60 cases 7 " 29 " 189 " 10 " 17 " 15 "	60 cases 7 " 29 " 189 " 10 " 17 " 15 "		964 113 484 3,081 88 298	964 113 484 3,081 88 298
Yellow Metal					327 cases	327 cases		5,225	5,225
	Nails	}	Tasmania New Zealand Queensland New Caledonia Fiji Islands		7 pkgs. 7 " 26 ", 5 ", 7 "	7 pkgs. 7 26 7		34 49 209 30 38	34 49 209 30 38
					52 pkgs.	52 pkgs.		360	360
Zinc			Victoria Tasmania Queensland		45 cwt. 5 ", 205 ",	45 cwt. 5 ,, 205 ,,		57 6 234	57 6 234
	-11		South Sea Islands New Caledonia Fiji Islands	••••••	5 » 79 » 61 "	5 ,, 79 ,, 61 ,,		6 99 69	234 6 99 69
		-			400 cwt.	400 cwt.		471	471
Spelter	····	{	Great Britain Queensland	1,247 cwt.	40 cwt.	1,247 cwt. 40 ,,	762	24	762 24
				1,247 cwt.	40 cwt.	1,287 cwt.	762	24	786
			TOTAL VALUE	OF EXPORTS	•••	£	16,129,867	3,756,151	19,886,018

#### IMPORTS.

No. 51.—DECENNIAL RETURN of IMPORTS into the Colony.

,	1					1110 1110	ī	olony.	i		
Articles	Quantity and Value	1874.	1875.	1876.	1877.	1878.	1879.	1880.	1881.	1882.	1883.
Acids {	Cases	262	33	615	1769	2156	2601	1511	2157	2316	1720
1	£ Packages	863	2000	3450 1638	8185	10634 4872	11093	8460	14670	15415	12851
Agricultural Implements $\dots \Big\{$	£	1034 13163	15541	16737	4109 32411	43144	45435	2948 32061		7700 73277	
Aerated Waters {	Galls. Cases & pkgs.	259 3054	1112 6963	833 4251	60 8973	6727	9344	 6417	13570	 16907	
(	£ No.	1805	5668	2768	6529	7253	8430	5195	9997	13433	13864
Anchors	£	626 1885	. 879 3125	300 745	183 425	873	837	450 520		1000	1 _
Antimony Ore {	Tons £	•••••	21 378	. 60	118 543	113	16 308	. 38 <del>1</del>			1 <sup>1</sup> / <sub>4</sub>
Apparel and Slops }	Packages	7991	9911	12776	10411	18793	15039	329 10807	15053	16074	15793
Arrowroot (and Sago (	Packages	336014	405365 1733	514389	398036	643287	460272	272608	319584	357105	338417
from 1870 to 1875 inclusive.)	Cwt. £	2159 3789	3119	1156 2532	1519 3155	1841 3452	1479 2673	2341 4242	1970 3350	2176 4240	
Arms and Ammunition—	Cases				ļ						,
Guns	£	333 9693	450 11926	. 382 11564	644 16530	908 22005	1396 24263	1045 16431	952 18099	1084 29263	
Battery Guns {	No. £		•••••						••••		
Powder (Sporting and Blasting)	lbs.	295925	732312				````	•••••			******
Damilan (Dlastin a)	£ lbs.	8300 8850	22468 16300	565383	627576	: 1211719	477158	 1542922	 1489022	 2288101	 2195340
· .	£ lbs.	576	2105	16805 .136443	48097 51628	34731	16371	39966	44757	67856	83259
Powder (Sporting) }	£			7703	5458	11515	94607 7854	146649 11177	17016	233987 19313	13513
Cartridges {	Cases £	501 5850	764 5394	502 2690	1137 - 6637	2353 7838	673 4616	559 4788	848 5877	847 8654	913
Shot	Cwt. £	1864	2634	4406	4499	.7778	5837	5299	8064	9199	6536
Shot for Cannon {	No.	2587	3547	6024	5389	9 <sup>8</sup> 74	6778	6709	9108	10776	8ირვ 
Grands (	£ Cases	ı			2	6	2	8	т	4	,,, <sub>E</sub>
}	£ Cases	10	• • • • • • • • • • • • • • • • • • • •	217	67	151	10	139	11	. 24	51 51
Bullets {	£			•••••	******	•••••				******	
Caps {	Cases £	29 511	45 1055	37 824	69 1234	60 1134	80 1856	119 2902	140 2638	412 6512	346 6242
Shells	No.	825		•••••						6513	6243 
	£ Doz.	400	•••••	•••••		 57936	72888	 35248	 87265	 119968 <del>}</del>	109924
Bags and Sacks {	Bales £	12838 49134	13941 26590	1777 14158	18170 13330			16676			
Bogs (Guivar)	Doz.	•••••		• • • • • • •		23596 2789	27201 953 <sup>8</sup>	12579	37545 11579	54297 14536‡	45966 22678
Bags (Gunny) {	Balcs £		·	54 196	102 1019	 927	2519	 3482	3090	3736	 6930
Bark {	Tons	2523 12937	2587 18666	4251 30007	13061 25904	4491 30961	2892 18009	5733	6371	41574	4471
Raskate and Raskat-	Bundles	1158	834	696	755	•••••		38696	42204	35180	
Baskets and Basketware {	Packages £	227 2146	129 1574	89 1558	557 2412	2588 3785	8398 3308	19742 4264	57297 5752	<sup>2</sup> 7375 8212	16281 8515
Beche-de-mer {	Tons £	607 39655	632 27937	128 8412	636 12315	284 19181	151 8491	111	124	76	434
Beer-								5023		3977	3080
In wood {	$\mathbb{E}_{\mathbb{E}}$	1227333 141669	718371 91050	973614 126242	893085 109381	453730 55640	631225 79491	585655 68433	510384 62447	397275 44508	518330 57731
In bottle {	Galls. £	517467 117958	630784	351011	549542 122196	649784	762031 166174	678172	562958	926075	1072783
Biscuits {	lbs.	227310	253102	73335 318104	519428	562536	389338	113481 434271	123054 447780	195440 431972	232875 444926
\ \ \ \ \ \ \ \ \ \ \ \ \ \ \ \ \ \ \	£ Packages	6103	6898 2476	8564 1539	14839 1787	14916 1353	10935 3194	12715 2244	11296 3721	11644 4573	12150 3913
. }	£ lbs.	3038	5705	4735	4695 184887	3618 249964	7094	5826	9503 320899	12827 406879	11191
Blue }	£			259442 7810	5984	6798	391138	314408 8963	8804	11180	271854 7636
Boats	No. £	481	10 332	722	33 1127	33 737	60 1857	34 847	35 2941	47 2083	46 2811
Bone Dust	$ ext{Tons}   ext{$\mathfrak{L}$}$							•••••	•••••		
Bran	Bushels	39997	196550	257203	257270	246406	115544	393183	304176	524826	426128
Bricks-	£	3160	12478	17924	16619	17121	5780	20918	15681	37405	24552
Fire	No. £	164515 964	707417 3902	698432	314089	647952	311953	264625	421701	685546	758143
Building }	No.	303937		3974 1770	1776	2728 47071	- 2917 144600	1736 336150	2761 138822	3619 118375	3613 295753
D min 1 - min	£ Packages	1864 904	1009	17 1245	299 2124	201 2527	<sup>2</sup> 35 3 <sup>0</sup> 53	930 2574	553 3286	232 2993	1038 3122
<u>,</u>	£ Cwt.	12704	18083 2898	19700	22802	25045	24745	22370	33895	36141	42859
Butter and Cheese {	£	7789	15288			•••••	,				
Butter {	Cwt. £	••••		6500 44014	6373 39809	4035 21379	938 3919	2037 7063	5 <sup>8</sup> 94 30741	14768 90422	16192 88860
Candles		3558139 126870	2410392	1660676	3194512	1788882	2296316	1303982	2877471	3024256	2201839
Candle-nuts	Cwt.		60421	58313	112952	72624 	74820	37678 	80031	79806	69902
	£		•••••	٠٠٠٠٠٠	•••••	•••••	:			•••••	
	Note _T	he venra ri	72 to 1826	are evelue	ive of the	Overland t	<u>'</u>	· · · ·			

Articles.	Quantity and Value.	1874.	1875.	1876.	1877.	1878.	1879.	1880.	1881.	1882.	1883.
Carriages {	No.	114	109	190	980	_533	362	205	238	503	831
Carriage and Cart Makers'	£ Packages	8608 1588	8601 1410	14002 1301	31474 9919	26971 3580	23406 6573	15678 2500	14545 4205		42137 5233
Materials }	£ No.	12461 27	8295 18	17135	39686 483	13280 286	21964 193	7945 160	15275		25768 . 324
Carts, Drays, and Waggons	£	800	542	6682	18868	5373	5961	7086	4007	6835	9659
$\begin{array}{cccccccccccccccccccccccccccccccccccc$	Barrels £	19014 14348	23769 18154	41464 34793	43565 33320	39642 128236	66274 57548	49196 41855		156144	136896 115258
Chain Cable $\left\{\right.$	Tons £	198 4058	271 5753	· 260 3716	338 2508	485 4345	113 1804	145 <del>2</del> 2105	200	246 3726	170 2700
Cheese }	lbs. £			386623 18018	711240 29519	541919 20112	246139 8240	115678 4462	171544 5687	331944 12428	161753 8042
Chicory	lbs. £	370296	297670	233408 2627		313010		450993 6211		168931	267326
	lbs.	4327	3403	153876	292803	268526	274815	206093	349807	375430	2831 374231
Chocolate and Cocoa }	Cases £	1054 6379	1709 9987	9015	 18436	15961	 16402	13723	23745		25132
Chinese Goods $\left\{  ight.$	Packages £			•••••		128 325	213 307	113	126	491	400 638
Chromite Ore {	Tons £						90 845	278 1080		3466 17490	1805 9130
Coal and Coke {	$egin{array}{c}  ext{Tons} \  ext{\pounds} \end{array}$									 	
Cobalt Ore	Tons £	•••••				146	5	179 1194		326	115
Cocoanuts {	No.	223254	87670	135930	167870	1,555 345239	317652	249124	439477	490923	2230 305733
Coffee	£ Tons	643	394 263	665 220	1270 324	1881 239	1388 195	1139 292½	352 <sup>3</sup> / <sub>4</sub>	3143	
Confections and Preserves	£ Cases	24376 31173	22215 89012	. 25155	37106	27462 	21317	33386	28396	30047	26980 
Confortion	£ lbs.	60435	64651	330479	421352	233067	 295745	 316690	351586	448260	 447718
Coin—	£			12914	16089	12428	11042	13203		.16399	17487
Gold {	Boxes £	13 60008	28 114360	29 111130	38 106291	27 118533	86 1953 <u>5</u> 6	11 28240	19 5045	41 148852	58 434069
Silver	Boxes £	148 57835	3 410	137 55002	168 67622	38 8739	469	189 65477	93 31164	174	143 55916
Copper }	Boxes £	. 8	250	12	265	50 1000	1000	1 1	61	201	151
Copper Ore	Tons	290 23602	5000 24778	26179	1505 26669	24875	17641	17426		26607	1502 18188
Copper (refined) {	£ Tons	196144 1755	1327	238920 1673	1708	186645 425	461	142083 289½	31	194929	174090 3
Corks and Bungs	£ Bales	147106 1241	105459 767	129972 1136	116206 1549	24213 1518	33813 1461	20944	1540 1504	1995	135 2030
Corns and Dungs (	$_{ m Tons}$	7695 948	5593 1339	9798 2139	12086 5908	12583 4216	10954 3741	9569 5052	11529 3879		18409 3761
Copra	$_{\pounds}^{\mathrm{Bags}}$	 8984	 15989	29504	 39366	 51527	 56389	68553			 53202
(	Bales Packages		•							•••••	
Cordage and Rope	Cwt.	8432	12290	11601	17487	15904	12607	10416 31811	14181	16146	17366
Cotton (raw) {	Bales	25250 3644	38506 2841	32825 743	32670 1121	45960 · · 259	35 <sup>6</sup> 79 600	· 86 <sub>2</sub>	1032	1318	56235 1045
Gu41	£ Cases	54690 434	38199 549	11089 630	13713 880	3691 940	11157 774	15503 761	1067		13151
To Louise	£ Tons	21915	33411	36897 	37232	39080	32964	29703 	43539	57603	61023
}	£ Bales	 2544	 2561	 1738	2185						
Drapery, general (including ) Woollens)	Packages £	32667 1877156	42991	38651	50432	65349 2717028	60708 2515048	66740		103493	102866 3875390
Drugs and Medicines {	Tons Packages	1546 11581	1474 20439	356 18307	3690 14289	23856	20363	24106			40294
Drugs and Medicines {	£ ૅ	94226	137410	116747	154443	122259	11:5734	124707	190856	200445	220470
Earthenware and China }	Packages £	5162 52671	5386 56842	8517 84973	9660 67308	11359 74270		14643 80524	94543	132488	27500 135917
Eggs	Packages £		•••••		21 37						
Felt {	Bales £	221 2044	305 2686	274 1451	426 1931	281 1139	465 1416			2353	1027 4243
Fireworks	Cases £	826 1520	809. 930	772 1770	1385 2154	1173 1652	895 2030	1772 3369		5547	1883 3797
Flooreloth and Oilcloth $\ldots$ $\Big\{$	Packages £	714 12982	795 14532	515 7972	1317	1034 14842	810 10871	1055 14305			1877 24750
Fuse $$	Casks £	174 1339	208 1654	228	270 2651	231 . 1851	376 3284	429 4498	915	889	721 6219
Flax and Hemp $\left. \begin{array}{cccccccccccccccccccccccccccccccccccc$	Bales £	2990 13423	2360	2539	1562 6382	· 4344	5520	2520	5184	5970	6498 38019
Fibre $\left\{ \begin{array}{cccccccccccccccccccccccccccccccccccc$	Bales	4885	9951 6020	9598 3628	8512	6572	4229	10483	4958	4621	9635
Fish—	£	2886	3174	4286		3249			· .		4455
(Salt, Dried, and Preserved)	lbs. Packages	4797	7210		4207394		3427626			····•	6083168
(	£	9808	16118	77320	_		ì	71172		157159	181660
Flour and Bread $\ldots$ $\left. \ldots \right. \left. \left\{ \right. \right. \right.$	Tons £	17394 242709	25902 313141	23993 301774	21378 339149	33 <sup>1</sup> 74 411007	' 28165 . 311907 .	37150 392029		48986 643551	40048 478484
		1-1-9	U U T	5 - 114	007-17	, ,		5/	3.1.43		

Aı	rticles.		Quantity and Value.	1874.	1875.	1876.	1877.	1878.	1879.	1880.	1881.	1882.	1883.
TD'4-												<u> </u> 	]
Fruits— Dates			Tons. £		••••	98	107	213	182	83	192	130	241
D :-3			Tons	1386		3366 1621	3308 2640	6111 2201	5570 1874	3975 1916½	3616 3616	_	
Dried		•• •••	Packages	45859	71208	62814	 98454	74063	53798	67802		116187	112262
Bottled			Oases	3383		35°5	5067	543 <sup>6</sup>	9937	3860 ·	4932 		6760
Green			£ Cases	78383	88283	3052 107873	4816 93283	2997 132695	5327 142376	2035 174541		4965 225184	2966 385393
Preserved			£ Cases	33497	33989	· 49229	51705	55810 	55878	65461	71048	88767	115644
Furniture			£ Packages	12697	9023	13894	13801	 24620	15328	10414			27742
			Packages	63347	71211	81652 2688	105435	144303	108178	78700 	145452	224470	247526
Fungus			Bags Bales		1815			2755	2212	3311	3646		1711
Gasfittings		••	£ Packages	4569 1299	827	9428 8227	6468 1579	5896 4907	4806 2348	11128 1447	14937 3525	1527	6802 999
Ginger (Dried			£ lbs.	9035	9 <sup>6</sup> 57	12935	17308	14704 127232	20318 120590	12430 94142		178231	21361 104055
Glass—	•) •		£	******	******	••••••	•••••	3911	3137	2691	2556		3024
$\mathbf{Window}$			Boxes £	10073	18026	10331 16056	9094 16650	9426 13659	13500 17056	10000 10010	19306 27345	35421	16401 26961
Looking			Cases	4306	4064	364 6715	394 . 6351	553 9655	488 7700	544 . 73 <sup>6</sup> 7	886 11826		532 7946
Plate			{ Cases £	8176	3215	9161	261 5249	279 8233	237 8656	270 9437	267 8680	631 19255	538 15021
Glassware			Packages £	5926 32290	32657	8873 42841	11565 54358	12105 51407	17045 60682	9278 48143	15903 70734	77294	16901 65699
Glue			Packages £	92 325		35 551	113 1359	160 · · 740	149 751	136 960	257 1141	268 1640	252 1416
Gold— Dust			Ozs.	341458	347068	303565	314564	<del>2</del> 73999				253984	201115
Leaf	•••	•••	} £ { Cases	1303529	21	1175373 15	1098592 1 26	1064877 50	30	1120994 31	1198518 28	978902 46	7543°4 39
Grain and Pu			£ S	776	1273	540	1042	1788	1676	1566	1368	2734	2893
Wheat			Bushels	740019	1083773	918005		780604	442849	422473	260118	698518	247099
Barley			€. } Bushels	214851 35273		225052 72044	271218 20840	213835 35104	109245 132564	94345 62248		192523 49198	60680 62914
Oats			£ Bushels	·8237 50283		20899 186480	3127 215193	7210 110736	26376 168363	13684 239039	5601 339020	10612 853983	11817 621955
Maize			£ Bushels	10749 567	4380	28677 51839	43 <sup>8</sup> 35 49747	22921 33862	28140 78337	29142 15966	20629		89140 114927
Maiga Flann	on Mo	iaana	£ lbs.			8953 112241	12443 157859	7920 117832	13078 90131	2493 132790	3841 149796		24184 177930
Maize Flour	, or bin	ızena	Cases £	676 930	629	 2583	 3836		2205	 2984	 3731	4370	4337
Rice			{ Tons £	4879 89825			3576 69465	6080 90036	4710 77306	4619 80826	68013 117707	6480 <u>1</u> 101434	5052 <del>1</del> 78188
Beans			Packages Bushels			48	104 	 1490	 118í	 54 <sup>8</sup> 7	 1775	3914	2398
			Bags £	234		107	181	 334	 182	 336	 295	970	· 564
Pease (Dried	and Sp	olit)	Packages Bags			1345	15 <sup>8</sup> 9				•••••		
	_		Brls. & keg	494	976	1153	1511	1855 2491	1740	1163 1195	1498	1556	3805 3349
Pollard			Bushels £	53 <sup>2</sup> 7 397	2176	. 37088 2367	7362 527	38102 3137	17993 1313	55151 2865	24839 1369	4698	19253
Sharps		••	Bushels Tons		•••••	•••••	5	3 <sup>1</sup>	11409 893	12820			18872
	•		£ Packages				48	215		886	839	1861	1609
Grindery			Packages £	1138	14402	921 14919			1300 25846	1880 28017	32765	36263	333 <sup>2</sup> 375 <sup>2</sup> 7
Guano			Tons £	317	2278	50 200	70 70	572	2727	219½ 1680	2928		5
Gum	··· ´ ·		$\left\{\begin{array}{c} \text{Packages} \\ \pounds \\ \text{Tons} \end{array}\right.$	. 929	734	185 1631	176 1999	372 2871	340 3141	1267 6097	5279	6060	5703
Grease .		••	fons £ No.	346 346	571	34 504	593	105 1043	39 856	72 1293		3947	2581
Hardware			Packages Casks	344 30944	44245		292 64690			62011	96948	134068	125195
TT 1.61	œ	ř	£ Tons	246861	373572	360159	357634 35734	462198		372761	542969	737840	793622
Hay and Char			£ Cwt.	1143	24086	87455					67021	153789	123101
Hoofs and Bo			£ Tons	462		585	989	1051	<b>3</b> 99	1055	749	656	4709 1869
Hoofs, Horns,	and Bo	ones	£ No.	829	995	16620	28311		 			06512	
Horns		•• •••	€ £			183	496	43810 442		10319			161210
			1 .	1	1	<u> </u>	1	L		ı	<u> </u>	1 '	١

Articles.	Quantity and Value.	1874.	1875.	1876.	1877.	1878.	1879.	1880.	1881.	1882.	1883.
	lbs.	283008	308573	570088	F7F264	698686	474906	559364	803290	868000	868855
Hops	£ ,	17056	26465	36864	575364 37535		26136				123110
Instruments—	Cases	1498	1710	1978	3459	2858	2181	2067	3691	5167	4900
Musical {	£ Cases	43468	51306 74	63398 82	111425	117430	77627 119	72764 135	) >		167947 161
Surgical }	£	55 1366	2501	2034	3780	3933	3441	4404	4397	5668	5497
Scientific $\left\{ \right.$	Cases £	197 6493	138 4286	130 6327	645 17138	272 8629	338 11960	269 7012	00	334	20779
Optical {	Cases £	19 940	20 1303	42 2855	27 1200	61 2676	180 6499	61 2975	1 1	96 3447	97 3757
India-rubber Goods $\left. \begin{array}{cccccccccccccccccccccccccccccccccccc$	Packages £	747 18424	1114 25551	395 14422	368 8287	537 12453	337 5983	672 8022	762	540	757 17556
Iron and Steel $\left\{ \right.$	Tons	18780	40568	10445	30999	23953	18522	16619	21162	307581	30677
Iron—	£	265065	488538	119851	304530		151498	141717		262015	285784
Castings $\cdots$ {	Tons £	******		353 5608	1678 19086		2346 27392	1438 20860			3191 49426
Tanks {	No. £	998 4444	429 1759	233 960	649 2527	1368 4778	1219 4193	1348 4035			11096
Pipes	Tons No.	841	1054	1016	<sup>2</sup> 577	2378	4139	2870			7693
Fipes	£	15838	14662	12401	22601	20176	31457	25260	37467	72263	60068
Galvanized Manufactures $\dots \Big\{$	Cwt.		******	4185 7699	8308 35861	9600 19207	7240 14393	7000 13994			19095
Bridges $\left\{ \right.$	No. £		•••••				******	******			•••••
Galvanized $\left. \left. \right. \right. \right\}$	Tons £			· 4488	7725 . 227934	8649 214235	7477 164128	10661 <del>1</del> 245279	13937 276266	16608 <del>1</del> 355272	17925 365713
Old	Tons £	994	719 3620	582	1389	1165 4368	1294	867 2867	1376	1191	759 2730
Wire (Galvanized) $\left\{\right.$	Tons	5329		20	5054 259	701	3354 355	437	678 <del>1</del>	3181	318
T11	£ Cases	309	424		7410 1466	672	491	8024 500	690	921	7077 879
}	£ lbs.	92439	135268	131045 1753585		120658   2738561		76129 2499585	121376 3156769	166220 4664455	183724 4310945
Jams and Jellies $\cdots$ $\left\{ \begin{array}{cccc} & & & & \\ & & & \\ & & & \end{array} \right.$	£ Packages	213		48832	77686		69243	65949			106647
Lamps }	£ Packages	2897	1560		•;••••		1884	1482	2857	2924	4076
Lampware {	£	8 <sub>73</sub> 5755	13682	1536 13426	2234 18300	2531 17782	15210		16769		23948
Lead—	Cwt.	9992	12621	12199	15455	21651	24541	15091	36032	40838	52168
Rolls	No. £	 12966	 16119	 14636	 25463	 23680	 23350	 20564	33360	37477	43849
Piping $\left. \left. \right. \right. \right. \left. \left. \right. \right. \left. \left. \right. \right. \right. \left. \left. \left. \right. \right. \left. \left. \right. \right. \right. \left. \left. \left. \left. \right. \right. \right. \right. \left. \left. \left. \left. \right. \right. \right. \right. \left. \left. \left. \left. \left. \left. \right. \right. \right. \right. \right. \right. \left. \left. \left. \left. \left. \left. \left. \left. \left. \right. \right. \right. \right. \right. \right. \right. \right. \left. \left. \left. \left. \left. \left. \left. \left. \left. \left. \right. \right. \right. \right. \right. \right. \right. \right. \right. \right. \left. \left. \left. \left. \left. \left. \left. \left. \left. \left. \left. \right. \right. \right. \right. \right. \right. \right. \right. \right. \right. \left. \left. \left. \left. \left. \left. \left. \left. \left. \left. \left. \left. \left.$	Cwt. £	1080 1579	1506 2114	2121 3012	1555 2131	991 1243	2071	1238 1408	1794	1972 2090	2568
Ore }	Bags										
Leather—	Paskagaa	6				-066				25.00	2611
Unmanufactured $\left\{ \right.$	Packages £	670 31416	787 35799	743 29718	2027 47874	1866 45438	45664		66798	78197	72754
Boots and Shoes $\ldots$ $\left\{ \right.$	Packages £	15141 233222	16176 259475		20744 312847	21213 296767	28128 408368	28002 375181	33449 439409	48733 635796	37342 571402
Chamois {	Packages £				6 316						
Lime-juice	Galls. £	7876 1801	17652 2040	16987 1308	22608 2118	19544 2823	17880 2331	26144 2724	22743	29013	20599 2912
Lime	Barrels £					′			,		
Lithographic Materials {	Packages		•••••	103		97	269	152		60	161
Live Stock—	£			757		424	649	1103			
Horses $\left\{ \right.$	No. £	308 19397	224 1921 t	251 245 <sup>8</sup> 7	1563 - 28951	792 29922	1522 28326	1034 26862	40071		3067 84589
Goats {	No. £	63 191	37. 31	5 38	8 146	7 34	30 150	52 104		2 20	2
Cattle $\left. \left. \left. \left. \left. \left. \left. \left. \left. \left. \left. \left. \left. \left$	No. £	238 5567	241 6949	209	3563 15419	5453		3 <sup>2</sup> 53 14535	9602	5530	3460 39319
Deer	No. £	40									
Sheep	No. £	3037	2643	18155		495868		81742		207538	205558
Camel {	No.	8273 	•	• • • • • • • • • • • • • • • • • • • •							302249
Dogs {	£ No.	43			24		82	<del>.</del>			520
Doubton	£ Coops	217 1	95 15		850 144			606 89			963 153
Mala	£ No.	5	35	35	3 <sup>1</sup> 7	347	216				486 
Mules {	£ No.				10						
Turtles }	£ No.								<b></b>		
Pigs {	£	6	5	20	28 80	103 423	921	266 480	263	946	335
Matches {	Packages £	7657 28014	11086 35997	13600 45281	12515 43391	14251 48760		16208 46111	19726 54611	21975 54755	21944 49731
· · · · · · · · · · · · · · · · · · ·			30771	,,,	.007	. ,	J 75T	,	31	01733	] .,,,

### ${\bf IMPORTS-DECENNIAL\ RETURN-} continued.$

Articles.	Quantity and Value.	1874.	1875.	1876.	1877.	1878.	1879.	1880.	1881.	1882.	1883.
Machinery	Packages £	8214 124893	5058 140050	8365 138688	20572 266097	14742 191352	22141 228860	13398 164223	28473	29690 388761	43714 509760
Machines for weighing	Cases	313	546	353	1248	724	905	624	1536	2092	1903
Sewing	£ Cases	1814 3692	277 <sup>1</sup> 3984	2010 4376	4649 3704	3879 4669	3598 5503	2560 8736	3847 14742	6670 17337	6864 20472
36.11	} £ Bushels	3 <sup>8</sup> 745	3949 <sup>1</sup> 138039	39560 176241	36752 235324	3 <sup>8</sup> 354 227270	41258 282475	51745 262795	87120 262705	96135 368129	76732 327632
Malt	£	50703 214	61891	75819	100818	102057 1216	124686 1486	110592	99094	132752	123024
Marble	}  £	1720	1622	35 <sup>2</sup> 2831	856 6334	9171	6570	1455 6287	2254 12950		4619 22809
Mats, Matting, and Rugs	Pkgs. & bales	8748 9757	8491 10595	14068	3395 7900	17967 207 <b>7</b> 6	7953 12838	11194	24829 26471		
Manganese	Tons		180 1800	990 3630	278 1390	60 250	16 80		100		
Metal—	Tons	2229	4899		38						
Galvanized	Cases £	65915	 132086								
Old	{ Cwt. £	620 1158	980 980	540 - 1081	2200 793	7460 3099	2080 2509	4120 3786	680 865		1320 1886
Military and Naval Stores	Packages	6306	2712	916	2660	10421	4529	14290	11969	14660	6939
Mustard	£ lbs.	27123	22433	14190 228405	5459 302005	40394 285729	15866 333195	32158 244908		399806	39253 337832
Mustara	Cwt.	13921	 31154	10630 29835	14202 42440	14020 38929	16887	13119			18121 31077
Nails	Packages							•••••		,	
	Kegs £	33861	43006			I		37068			36763
Nickel-ingot	{ Tons			•••••				121 24200	623 114100	797½ 154800	309 62850
Nickel Ore	{ Tons £	38 347	597 8769	2183 92674	643 26005	527 19970		92 18200	193	55 <sup>1</sup>	
Nuts	lbs. £	******		196736	249128	327778	160487	143972	330594	322589	395149
	Bundles			4488	5914			4509 			9094
Oakum	} Rales £	906 783	2776	798 761					1	1	1577
Oars	No. £	5483 1249							1	0.00	14391 3329
	Cases Cwt.	9184						18878		•••••	
Oatmeal	√ Casks								24362	27447	32261
	Bags £	14168			 16990	21640	21178	17950	20646	28821	29321
Pearl Barley	Cwt. Kegs	1070	1187	I 337	591	1134	2362	 1630	1524	1379	1485
Oil	<b>(</b>   £ ,	1144	1457	1399		1307		1697			1532
Black	$\{ egin{array}{c} \mathbf{Tuns} \\ \mathbf{\pounds} \end{array} \}$	122 4731				· ~ ~					96 3401
Castor	Galls. £	58749 14936	96712	83276	122287	207930	192649	151068	249132	265028	282256
Linseed	Galls.	106612	125081	83857	139283	157496	107242	148352	203928	191123	45900 217441
	£ Tuns	17596 42		1							30214 10½
Sperm	Galls.	3229		931	4028		322	123	221		799
Cocoanut	{ Tuns £	587 15334	13036	76			30	191	19½	671	1453
Olive	Galls.	16193	28177	4525	7337	14124	7255	7448	6592	6767	14885
Colza	Galls.	6713	29532	14010	17290	12432	22983	25798	24632	33078	20459
China	£ Galls.	1280	53745	12865	26761	64390	28988	60865	63563	37449	3 <sup>6</sup> 77 82459
D.L.	} £ Galls.	3829 4777	3861	2356 6497	5803 11339			14435	10022	5301	13827 5200
	€ Galls.	818 530	642			2293	2558	2273	3333	1361	838
Naphtha	£ Galls	128 372359	<u> </u>	1	37	198	260	98	419		249
Kerosene	£ Galls.	45202	13785	29616	45716	47963	35001	32094	30737	39516	33725
Salad	{  £	·····		25784 12806	13334	11384	11674		15209	12072	10546
All other	{ Galls. £	20943 5862	50073 9433	7022	23432		9887			114914 20067	21973
Oilman's Stores	Cases	36357 75636	69831	11559 18247	9330	3920		3305	4179	10077	8011 23255
Oil Cake	Casks Packages	797 	392	337			26 	44	143	I	268
Oysters (Fresh)	£ Bags	945 4750	415 6507	359 4198			4082	46 2753	3047	7783	239 6209
	} £ lbs.	2890 16760		3160 23416	22426	19098	24234	2348 37589	2815	8651	5169 37263
Opium	£ Cwt.	36296 10613		52556 22890	52784	. 46691		82791 27957	58185	69174	79928
Paint	£ Packages	17815	25018			60048		50389	65074	84782	62690
Painters' Materials	{  £	5054	68695	1953		3161				3739 4108	3242 4757
	<u> </u>				<u> </u>					<u> </u>	

Articles.	Quantity and Value.	1874.	1875.	1876.	1877.	1878.	1879.	1880.	1881.	1882.	1883.
· · · · ·	Bales	896	1462		•••••			1653	2338	3146	1774
Paper Hangings }	Packages £	 8166	 14260	1704 15402	1464 12592	1446 13282	1298 11810	14659	19338	******	14789
Pearl Shell {	Tons £	126 21705	349 60606	515 57707	1200 33194	565	444 54784	398½ 47942	406 49226	420½	364 46908
Pepper and Spices	lbs. Packages	2694		346106			155834	314197	418601	412059	293061
	£ Doz.	11187	6895	14124	9900		7557	14883	22815		13869
Pickes and Sauces }	Cases	9341	19991	36757	37274	89650		108920		171747	140650
Pictures and Paintings {	£ Cases	12773 413	28439 295	47882 446	45118 927	1229	45059 1795	42325 897	68959 1780	2278	53468
Pitch, Tar, and Resin {	£ Barrels	31517 4561	6667 6153	10174 4697	19982 5654	20284 9188	37584 5304	12516 8848	43270 9427	15039	41887 8067
Phormium	£ Bales	7874 3751	, 6508 3125	5144 3030	6269 3417	8773 2488	5355 2187	10430 2315	10677 2784	14050 3833	7760 2462
Pipes (Tobacco)	£ Cases	7415 3527	6141 4231	7269 7048	6926 5309	477 <sup>8</sup> 3 <sup>6</sup> 47	4393 3957	5918 5773	6730 6345		7621 2484
Plants and Seeds	£ Packages	15851 2630	15629 1992	12659 2014	26037 8118	28784 3339	25862 3294	20720 3536	30747 3714	25718 4805	29287 6122
Plate (Silver) and Plated Ware {	£ Packages	8618 419	9640 466	8810 710	21483 700	12416 1163	11867	9320 983	` 10735 1579	14059 2025	14204 2056
Betstern }	£ Tons	22071 13996	27111 17433	38416 26456	30236 41900	45555 26018	63220 16997	44306 33207	73712	96530 45738	93575 42908
)	£ lbs.	61581	77877	118411 861504	141829	127274 371672	81948 429471	102506 300175	110660 614145	213578	170000 882975
1.	£ Pkgs. or cases	1273	1145	25410 1487	35343 2755	11231	12634 2678	10252	19487	35636 2498	26547 3325
Printing Materials {	£ Pkgs. or cases	9998	9605 72	14475 142	33803	26789 261	34726 457	21580	25009 768	30376	41866
Photographic Materials { Provisions—	£ Cwt.	2006 464	1182 8172	1908	2212	4664 1166	5074 613	6852	9374	937 10999 1669	11090
Beef {	£ Cwt.	1047	12305	99. 214 266	425 845	1768	788	700 743	1321	2483	2502 4703
Pork	£ Cwt.	725	361	735	772 1975	2249	776 1289	543 972	188 363	937 2561	918 2491
Bacon and Hams	£	1419 7926	2280 12831	1776 9755	4472 22447	4072 20520	4262 20109	2637 13677	2641 13757	5247 27490	7208 3 <sup>6</sup> 773
Game $\left\{ \right.$	Packages £					268 689	295 363	47 <sup>1</sup> 568	906 906	700 891	1010 1206
Chinese	Packages Cwt.		3929	2015	623	1624	54 <sup>8</sup>	787	1515	576 	1568 
Extract of Meat {	£ Cases	854	3822	2018	716	1045	780	1025	1911	2120	2054
Preserved {	£ Packages	6142	977	 3933	6218	 9394	11206	14432	 27929	33995	: 62190
110501700	£ Cases	11139	1875	8079	11287	13550	15925	20996	37357	44384	81350
Tongues }	Casks Cwt.					,					
Preserved Meats {	£ Pkgs. or cases		 16666	 36599	22030	3892	 4687	 29648	 8033	29427	 64985
}	£ Packages	44522 3220	26837 3605	82473	43750	6772 3367	9788 5435	52261 1942	14094 2788	49793 5449	101202 4952
Vegetables (Preserved) {	£ Packages	4530 2368	8788 2789	3474 5702	3354 3514	4791 24390	8574 28816	2701 47880	3 <sup>2</sup> 45 375 <sup>1</sup> 7	94 <sup>22</sup> 73953	9 <sup>2</sup> 57 67647
Vegetables (Green) } (Including Onions.)	Tons £	45 <sup>2</sup> 8137	16597	2141	1197	17987	16438	19636	20825	31469	34322
Pulu	Bales £	903	2339	1449	1508	1874 5066	1361	374	660 1605	,	
Quicksilver	Bottles	48	5512 396	2753 903	3375 1097	584	33 <sup>2</sup> 7 893	793 963	1173	1231	850
Rattans and Canes }	Bundles £	922 28204	5658 43136	7700 914	10043 3890	5116 21157	7423	7406	9260	9461	6989
Railway Plant— Buffers	No. £	4464	2351	300		4572	•••••			1644	1053
Fish-plates	Boxes £		······			4706	1256	5682	7125	1666 7699	582
Locomotive Engines {	No. £					5825 20	1455	8492	9722	<sup>1</sup> 3735	848 28
Railway Chairs {	No. £					53000	15207	72195	52620 3738	62523	77810 20190
Carriages {	No.						14				811
Waggons {	£ No. ₽						36	50		125	7392 73
Rails	£ No.					67776	2760 46960	4000 80426	153132		4460 50357
Locomotive Boiler {	No.					87919	68562	119614	200160		66339
	£ No.					1625					
Springs }	Cases £					 1096		294 2233	. 79 1195	1959 8417	4514 9834
Switches {	No. £					225 3516	100	701 9160	180 999	300 3273	841 4729
Fastenings {	Cases £						1446 3835	3242 8218	5792 14244	2736 6343	1736 4291
Turntables $\left\{\right.$	No. £						1384			19	3 1185
							- J-T			, ,	

Articles.	Quantity and Value.	1874.	1875.	1876.	1877.	1878.	1879.	1880.	1881.	1882.	1883.
Railway Plant—continued.	}	<u>'</u>	·- [								
Pipes (Cast iron)	No. £							.,			19160 37155
Buffers $\left. \begin{array}{cccccccccccccccccccccccccccccccccccc$	No. £						2		*****	1644 . 1666	1053
Wheels and Axles $\left \right\}$	No. of pairs					1717	1362	833	651 10090	1453	3444
Crank Axles $\left. \begin{array}{cccccccccccccccccccccccccccccccccccc$	Cases £					31974 		14246	10	23043	57099
Crossings	Ño. £	•••••						750 443	1322	1508 655	100
Tyres $\left\{ \right.$	No.			•••••				6688 112	712	9915 1216	1417 1316
Saddlery and Harness {	£ Packages	1826	2467	2096	2427	 2639	2770	532 2798	5510 3252	5729 3768	8593 4500
Saddlers' Ware $\left\{\right.$	£ Packages	59590	75579	62866	69147	53289 866	56122 678	53697 802	62113 885	82631 1165	93286 1439
Sago	£. lbs.			 168790	 227513	21651 96170	18427 53743	14661 62647	22086 . 31784	28580 35602	33686 71507
Salt (In Bags) {	£ Tons	 6397	10585	2390 9123	2769	2133 10228	8460	806 16148	.538 18549	508 15048	703 10221 <del>1</del>
Call and Callman	£ Tons	17007	36548 	28840	 16124	28035 29		46837	49803	41632	3°344
G-14 (T)1-)	£ Tons	1188		 1699	34975	842		3404½	5758	2289	
Saltmatus .	£ Cwt.	2965 141	10200	4892 730	5035			8889	11763	5077 983	2323
Saltpetre {	£ Bales	. 189 768	*	392 934	1217	842 	504	2298	1786	1322	612
Ship Chandlery {	Packages £	1206 41939	1514	1098		1191	422	295 6288	392 7298	856	756
Silk (Grain)	Packages £	17 330		34073				·····		7509	
Silver Ore	Pkgs.						337	449	1697	34	
Shooks and Staves	Bundles No.	68869	64127			10834		5680 16220	••,	44 25261	2297 23132
)	£ Galls.	2196 9281	2480		3169			6297	7133	8955	8180
Sarsaparilla	£ Ozs.	6892		4395		5114		4857 4204	4050 3725	5492 5066	
Silver   Skins—	£						<sup>2175</sup> 433	3332	1365	400 68	1000
Horned Cattle {	No. £	49573 48078	1	54026 54020		50002	58339	85561 78214	100730	96066	130153 128203
Sheep }	Bales Bundles	3270	2094	2796	 3492	3195		 1439	1490	1521	3204 
Horse {	£ No.	19073	1290	22541 454	3 <sup>6</sup> 934 516	28798 254		75	286	12682 119	29929 33
Kangaroo {	Packages	858	54	274 31	231 152	96 65		36 112	82	43 63	55
	No.	1589	436	551	1198	484 	1381	946	760 	405	370 
Calf	Bundles Cases				24			•••••			
	£ Bundles				46			• • • • • • • • • • • • • • • • • • • •			
Opossum	Case £				•••••					*****	
Chamois	Cases £	9 314	9 373								
Morocco {	Cases £	2 168									
$\mathbf{U}_{\mathbf{n}}$ $\mathbf{U}_{\mathbf{n}}$	No. £	282705 2907	1187333 12966		2499165 27229	2040174	1017081 11801	2117984 24841	2751845	4583201 46116	1893773
Slabs	No. £	1250 591	378	127	280	52614	796	768		1013 786	3272
Soap {	Cwt. £	4223 7603	3206	20,68		13023				12867 20208	12699
Soda (Crystals) $\left \right.$	$ ext{Tons} \  ext{\pounds}$			653 4093	1291 8299	881	1351	1298 6904	2047	1189	11263
Specimens of Natural History	Packages £	8 <sub>7</sub> 359	80	68 488	8ó	183	329	206 797			241
Starch (1870 to 1875 includes { Blue) }	Cases £	10836 9792	19942	988357 15222	1085064 9445	906563 15450	967703	1336457 23267	1422128	806423	939721
Spirits— Brandy {	Galls.	542374		544944							444134
B	£ Galls.	218200	176228	239255		252343	270215	243617	266081	248485	247737 293875
Clamaria	£ Galls.	41298 207605	41734	41658		49160	46510		53511	70225	62356
din (	£ Galls.	47901 4714	61381 15502	44479 14928	66686	44096 10774	63948	51657 9114	48644	59260	59280
,	£ Galls.	1468 43075	5620 61258	5689 72112		4227 156667	5491	3911	4565	5605 357 <sup>8</sup> 57	5791
Tiguanya	£ Galls.	15385 4512		25866 6205	48276 7363	65872 7432	82395	73779 5827	140950 7454		121209
Pourformed	£ Galls.	3622 3339	3134	4207 6804	5616 3337	5700 5635	4813	3939	4988 7819	7809	8086
Perfumed {	£	7027	11421	14758	6320	12811	12162	11330	15720		16607
	<u> </u>								1		

Articles.	Quantity and Value.	1874.	1875.	1876.	1877.	1878.	1879.	1880.	1881.	1882.	1883.
Spirits—continued.							1				
Methylated (	Galls.	110	291	478	876	1739	8522	8505	8849	17585	16216
<b>\</b>	£	35	70	101	360	785	1515	1614	1928	3863	3476
(	Galls. £	25068 9146		19774 6437	28193 8743	31922 11158	24701 10610	23262 13881	37005 14157		16260 7729
Stationery—	Bales		}				ł	l	ļ		
Paper (Printing) $\left\{\right.$	£	******	•••••	6700 84508		6119 64626				13130	118160
Books and Periodicals {	Cases or pkgs.	5115	4989	6387	8146	7891	7499	74,00	6750	7759	7917
Paper (Brown and Wrapping	Cwt.	111706	123277	169776 14313	163359 11831	180155 14049				189079	186585
	£ Packages	 6264	10167	21224	37794	22697	24190	19649	38499	23129	21164
Paper {	£	74305	,	•••••	*****						
Sundries {	No. Packages	 1521	 2715	2938	71266 4506	t	7241	 8289	12924		
, , , , , , , , , , , , , , , , , , ,	£	20868		50712	69667	62949		99077	166987	181893	13265
Paper (writing and fancy) {	l lbs. £			191534 8920	418445 27897	. 323517 15883	238113 11715	205749 9912		314582 14241	258063
Stones-	N.			,			, , ,	[		' '	
Mill: {	No. £	41 537	10 92			64 618	186 800				48 566
Building {	Blocks Tons	104		283	1630	1669	3120		2127	1912	2880
Винапа	£	6o		411	1725	2146		2179	2778	2882	4617
Grinding $\left \right.$	No. £	1960 338	υ,	1366 472	2811 1072	2976	4288 876	3758	5844	6703	6246
Stoneware	Packages	177	9	174	261	924 1457		642	1007	1336	1216
}	£ Tons	395 122	8o	1046	- 859 410			1825	 6130	672	188
Stone-ballast }	£ No.	103		•••••	323	320	636	1102	3710	291	25
Stone-flags {	£ Ko.	711 269	388 127	1336 913	905 426	1218 1704	5405 6233	10804 7239			14573 6463
Paving	Tons £	•					3624	4577	.4197	13119	8390
$\left\{ \begin{array}{cccccccccccccccccccccccccccccccccccc$	Cwt.	2015	•••••	33	 3347	5990	4864 4287	4629 5901		15210	10843
Sugar—	£	862		25	2450		1358				4149
Raw {	Tons	20950		21254	22841	27458	35108	19765	27164	324914	27527
Refined $\left\{ \right.$	£ Tons	585542 81	505178   61	538669 175	570818 317	б97234 215	834916 233	539953 157	655722	838256 142 <del>1</del>	743374 98
Renned	£ Tons	3132	2592	6356	12277	7457	8422	5435	11948	5285	3715
Molasses $\left. \dots \right. \left. \left\{ \right. \right. \right.$	£	301	14	87	64 918	57 1360	197 4909	602 17195	835 21938	7864 22427	769 <del>1</del> 21006
Sugar-cane	Bundles £					••••	• • • • • •				
(	Bales	270	505	380	` 616		•••••	•••••			
Sundries $\}$	Casks Packages	90 6157	 7423	 15272	 42870	 35 <sup>8</sup> 99	 40583	 48946	07674	 117266	73649
\$	£	29558	33806	58508	146362	91457	159623	167338	204833	275405	260585
Tallow	Cwt. £	23772 31708	23580 31230		27855 57236	24680 50581	45447 81537	92330 148068	79059	61655	95475 145939
Tapioca {	lbs. £			···		329312	215219	658328	717397	853964	1071879
Telegraph Materials	Packages	5359	285	 1506	 321	4430 1828	2963 4535	9122 380			8582 6421
	£ lbs.	15171	6498	16343 4999599	3794	15744 5370406	15645	2288	22681	88óo	9777
$egin{array}{cccccccccccccccccccccccccccccccccccc$	£	329813	334423	315740	414313	362883	480464	479680	545508	464860	5733011 345238
	Feet £				•••••	489.1272 65478	5981923 61295	5565006 61620		14739853 183862	16456700 176379
	Feet . £	•••••			•••••	12747926	20933969	14529055	17140040	30392919	31674757
}	No.	 16625	 1461	205	 140	106144	146049	106301	131200	231197	213724
Dressed and Undressed $\dots$ $\left. \left\{ \right. \right.$	Feet £	6159224 54342	5915258 43166	7942686 64410	10974901			•••••			
Shingles {	No.	685200	203700	20000	421250	632500	499825	 1130335			834400
{	£ Bundles	457 	241	14 88o	356	806 10599	735	1335 4808		2323 13674	1679 41861
Laths }	No. £	72040	••••							• • • • • • • • • • • • • • • • • • • •	·
	Bundles	350		55		969 	1456	656 	719 	1505	5416
Battens $\left. \begin{array}{cccccccccccccccccccccccccccccccccccc$	No. £					·····			*****		
Shutters {	No.		·			180	1414	205	92	171	317
}	No.	•••••		••••		88 22046	572 23652	395 27027	85 38765	109 48250	628 52582
<b>i</b>	£ No.			734665		14522	15703	15187	22719	29397	32742
$\mathbf{Palings}$ $\left. \begin{array}{cccccccccccccccccccccccccccccccccccc$	£	°49995 4648	1200245 7836	4084	709852 4928	932538 6079	750419 4771	837317 6025	766522 4700	843402 5949	1079432 6108
Sandalwood $\left\{ \right.$	Tons £	32 404	51 825	969	16	86 800					
Saghas and Doors	No.			11454	35346					•••••	
Sashes and Doors }	Pairs £			 7697	 18660					•••••	
Pieces {	No. £				· · · · · · · · · · · · · · · · · · ·			21283	29490	12697	13306
(	æ	•••••	••••					135	861	260	241
											l

Articles.	Quantity and Value.	1874.	1875.	1876.	1877.	1878.	1879.	1880.	1881.	1882.	1883.
					l						
Timber—continued.	Feet	3131754	672687	<b>562270</b>	1473464	103062	31332	21283	29490	12697	X2206
All other }	£ No.	26822	5204	5232	18396	778	485	135	861	260	13306
Sashes }	£					5499 2094			5939 2253		11633
Tin {	Boxes £						•••••				
Tin Ore {	$ ext{Tons}$					4334 178352	2753 103719			4073 <sup>2</sup> 214975	4666 250167
Tin Ore & Ingots & Spelter	Tons £	4518 211301	4285 200027	3994	7456 289442						
Tinware	Packages	365	247	498	1460	1616	2540	4721	6644		11427
Tin-plates }	£ Boxes £	5581 12553	4328 16342	7353 21934	9404 16705	10637 15143 18660			19270 55706	38685	29129
Tin Ingots	Tons £	27518	30991	3,1406	25745 	773 39608	710	3150½	3341	34371	37396
Tobacco—		765690			-				l 	339072	383164
Manufactured }	lbs. £	48465	27711	31209	47331	1030063 81088	51594	34629	45909		949448 59965
Unmanufactured {	lbs. £	2115628 92038	36410	20571	1610989 73292	2448104 92645	7617	17368		45849	856066 35108
Cigars {	lbs. £	78331 25746	54886 18116	45685	38950	184149 52501			250960	220623	336267 89005
Snuff {	lbs. £		483 123	768 152	4 <sup>2</sup> 33	502 74	1227	903		744	774
Sheep-wash {	lbs. £				191			2244	80	301	
Tortoise-shell {	lbs.	4274	4229	6565	2961	3100			405 <u>3</u>		2559
Toys and Fancy Goods {	£ Pkgs. & cases		9319	1726 9262	2334 , 6400	2355 7096	5312	5725	7161	.8237	1568 9609
/m	£ Pkgs. or cases	88652 11922	165817 9841	159832 8883	112171 11462	128763 14063	10402	97682 10398		157912 21318	209602
,	∉ Galls.	15934	13019	10841 24718	24587 35606	23088	22238		30492	36734	29823 56680
Turpentine	£ Galls.	17570		3793	5991	4341	4556	4983	6801	13208	9735
Turpentine and Varnish	£	7460	39552 12449								
Varnish	Galls.	,		12550 6632	9174	19737 11976	21635 13710		19758		27921 15858
Vermicelli, Maccaroni, and { Tapioca {	Pkgs.	1004 1604	1365 2141	1290 1669	2235 3570			*****	•••••		
Upholstery	Bales Pkgs.	902 307	1158	739 419	1858 478		2286		 5572		6442
Vincent	€ Galls.	33090 52362	33334 70218	28332 79601	37358 96434	24464 101790	14975	12035	24029		20992
Vinegar }	£ Pkgs.	5322	6421	8627	9941	12880 1256	11022	11501	11783	20118	13646
Vermicelli and Maccaroni {	Pkgs. or cases					2423	2073	1408	3088	3282.	2270
Watches and Clocks }	£	44395	2196 39327	2023 36131	43427	2446 56244	6597.6		2903 66860	89343	4281 120903
Whiting and Chalk {	Casks £	1481 498	2710 1618	5381 2506		3977 1872	10421 3804	7920 4201	8276 4855	3008	5606 2749
Whalebone	cwt. Pkgs.	8	104	54	37	•••••			•••••		•••••
Wine (Sparkling) $\left\{\right.$	£ Galls.	<sup>1</sup> 75	1728	1000 13965		 18928	17127	 10442	 19092	10803	30179
THE COURT	£ Galls.			22786 199669	29934	29012 246763	26561 184520	17792	28972		49215 237478
Wine	£ Galls.	210028	 177388	69162	98162	83072	69110	56881	73859		97058
Wine	£ -	69971	69032	5149	12285	10728	6701	818g	•••••		10672
Wire }	Bundles £	37511 82607	42222	81079	ĭ				159942		
Wool {	lbs.	7823899	8357279	6765995	4646262	149823 	91277	116431	210662 	•••••	135699
Wool	£	431644	441856	331,606	"						••••
Washed and Scoured $\dots $	lbs. £	 				134971	100918	2216716 145310	53454	48899	1474444 93672
Greasy {	lbs. _£		•••••			3621586 150422	4955699	8729220	7288307	7503264	15291002 571977
Woolpacks and Bagging }	Dozen Bales	 3078	 2834	 2587	 4616	30918		34084	513390		585181
Vama	£ Pkgs.	30701	22668 	22260	38557	51819		62287	68560	74439	78367 
Yams	. £					******				******	•••••
Metal (Sheets) {	Cases £	1520 33816	1479 29131	938 16356	830 12367	902 16706	965		1149	1262	1588
Nails	Pkgs.	•		313	13367	550	353	20595 515	18451		25976 1914
INALIS	Kegs.	494 4334	937 5966	2407	144 854	 3088	 19 <u>5</u> 8		4305		 5418
Zinc	cwt. Cases	2431	3429	1554 	1395	5133	3180		595 <sup>2</sup>	5541	2444
	£	4065	4796	2507	2588	5632	3689	3336	7481	6770	2916
596[T							•				

#### EXPORTS.

No. 52.—DECENNIAL RETURN showing the Quantities and Values of Articles Exported, distinguishing the Produce and Manufactures of the Colony from British, Foreign, and other Colonial Produce and Manufactures.

.•	Quantity	187	′4∙	182	75· ·	187	76.	187	77.	18	78.	18	79•	18	38o.	18	81.	188	B2. ·	18	83.
. Articles.	and Value.	Produce of the Colony.	Other Produce.	Produce of the Colony.	Other Produce.	Produce of the Colony.	Other Produce.	Produce of the Colony.	Other Produce.	Produce of the Colony.	Other Produce.	Produce of the Colony.	Other Produce.	Produce of the Colony.	Other Produce.	Produce of the Colony.	Other Produce.	Produce of the Colony.	Other Produce.	Produce of the Colony.	Other Produce
		-														1			,		
Acids {	Pkgs.	212 319	196 616	232 325	224 634	804 907	152 370	917 1204	117 530	913	150 662	702 839	169 889	665 978	1130	559 878	194	1095	253 951	988 1548	295 840
Aerated Waters (	Gallons								33 688												
and other	Pkgs.	440	1101	54	805	492	919	2178		1969	802	1584	1028	1168	1057	1495	1103	1129	2048	1120	1749
Summer Beverages	£	575 8	922	<sup>154</sup>	732	634	829	1838	596	2021 26	904	1935	1041	1643	1048	1963	1316	1622	2945	1675	2831
Agricultural Impl- {	Pkgs. £	46	140 1276	77	41	71 222	265 1487	11 71	291 2650		224	63	53 <sup>2</sup> 3581	78	519	78	979	90	1467	42	1831
5	No.		276	77	547 300		302		246	149	7439 251		324	1 -	4253 329	522	5609	447	7974	243	14613 316
Anchors }	£		639		1013		1031		674		509		747		329 461		527 882		336 714	•••••	484
	Cwt.		245			132		1119	200	468	.40	1389	610	1746		6053		20914	636	7142	
Antimony Ore {	£		122			53		581	100	249	26	746	344	1132		5028		15563	512	4876	75 60
Antimony Metal	Cwt.			<b>.</b>				<sup>2</sup> 73		821		147		253		47314		464		369	
Antimony metal	£							553		1715		300		520		12318		1169		679	
Apparel and Slops $\{$	Pkgs. £	10 68	550 <sup>.</sup> 17581	6 69	905 26997	30 451	1064 27862	25 384	1608 41520	50 670	2124 64046	2I 203	1573 42116	16 117	2169 19350	139 5402	1655 14362	379 11548	2360 21041	200 5685	1802 30792
Arms and Ammunition			ì			ı İ															
Guns (Small Arms) $\left\{ \left  \right. \right.$	Pkgs. £		390 5079		226 3252		224 5501		4 <sup>1</sup> 5 73 <sup>2</sup> 4		450 7446		471 6469		524 8274		474 6172		545 7335		411 5427
Cartridges {	Pkgs.		70		235		109		256		367		174		218		350		352		368
, ,	£		: 467		1126		739	· · · · · ·	1375		1290	•••••	1005		1181		2222		2025		2773
Lithofracteur and {	lbs.		7453		11230	•	7775	•••••	14280		29360	••••••	31754		37160		54182		71546		113628
Dynamite }	£		1106	•••••	1757		1116	•••••	1979		3700		3385		3550	•••••	4076	••••	5691	*****	9962
Percussion Caps	Pkgs. £		81	•••••	66	•••	75		69		658	*****	119		156	••••	178 1619		296		168
~	Cwt.		295 449		333		787	•••••	411 749		572	******	722 7721	•••••	995 946	•••••	823 <del>1</del>		3238 841	*****	1849 846
Shot }	£		718		563		1336		1405		1044	.,	1374		1684		1417		1421	•••••	1438
· } }	Pkgs.		,		J		5														1430
Swords }	£		7		2		150	•••••													
Gunpowder {	fbs.				, j		18689	• • • • • • • • • • • • • • • • • • • •	22078		35753		36006		36152		51303		58524		47278
Gumbowger \	£			• • • • • • • • • • • • • • • • • • • •		•••••	1463		1987		2348	******	2967	••••	3179		4620		5260		4099
Powder (Blasting)	lbs.			•••••			80256	• • • • • •	321561		142298		432869		143368	-,	88972		114176		93015
Powder (Gun and	£ lbs.			•••••	0-0-	******	1981	•••••	7990		3866		9485		3442		2248		3343		2231
Diagram (	10s. £		130341	*****	198385	· · · · · •		*****	•••••	*** 5,4 1	•••••	******	******			•••••		*****			
Diasting) (	lbs.	719	3782 60718	1971	5470 17543	280	8376	112	31088	13848	 36419	4679	19295	3248	26814	8904	21148	3936	24572	3696	T77700
Arrowroot* }	£	18	746	38	315	5	196	3	635	182	501	65	354	3240	371	123	331	3930 54	34512 539	63	17722 275
Asbestos	Cwt.									•••				248				150			
}	£								0.					323				75		•••••	
Bags and Sacks {	Bales £	58	446	80	495	178	1089	110	1184	5	683	6 60	432	28	709	25	598	17 162	1282	6 <sub>7</sub>	1278
<u> </u>	Pkgs.	755	3747	1143	4649		8241	1353	12079	119	6636		4667	389	6391	201	6761	-			12900
_ (	No.		226064	•••••	341292		******				1445				••••	•••••			• • • • • • • • • • • • • • • • • • • •	•••••	,
Bags (Gunny) }	Bales		-2004	,			232	· · · · · · ·	485								27		75	*****	13
· . ()	£		4044		5020		1413		759		1756						525		623		97
Paul	Cwt.	4266	1140	6228	17143	8801	37063	3061	8674	4934	20394	2624	27270	4516	50340	2435	35085	22355	19180	28949	21874
Bark }	£	1282	344	2179	8918	2879	15814	1074	3234	1615	78ó6 l	894	8668	1389	16476	767	11845	7324	8123	10471	8951

Baskets and Basket- { ware {	£	135 253	1265	322 245	137 203	185 249	686 556	278 266	260 596	265 316	5408 1806	299 238	1640 500	127 136	1523 707	161 221	1587	401 404	3527 1203.	291 325	2139 1117
Beche-de-mer {	Cwt. Pkgs.		13607		6446		3398	•••••	2623		4359		2966		1640		1849 5178		1681	*****	3506
[ 20020 10 200 ]	£		51406		23766		11232		10663		15294		6712		3899			31088	4 <sup>2</sup> 57		
Bees-wax {	ibs. £	24511 1896		24385 1549		21060 1313		26568 1481			33882 1725	30034   1440		28263 1400		16125 737		1364	••••	33755 1640	
Beer-	Gallons	200#			86193		00056	0704	* 40077		84725	650	80771	446	94837	200	123645	446	87007	367	109258
In bottle $\left. \dots \right. \left. \left\{ \right. \right. \right.$	£	3005 577 5586	25595	1217 231	21288	500 91	99376   24851	2194 . 423	τ42255 34941	1791 326	84735 21825	650 130	19351	80	22539	309 69	30339 16843	87	22399	73	26654
In wood {	Gallons £	5586 536 2856	96129	7670 699	45045 5680	14929	48512 6471	33935 3075	48739 6074	32787 2831	52819 6131	29578 2331	39140 5193	28296	48817 5906	1839	2037	24679 1962	76481 8674	21584 1762	14588
Biscuits and Bread	Cwt. £	2850 3848	148 403	3430 4159	83 266	2362 2885	70 301						•••••	.,							
Biscuits (Fancy and )	ibs.							192690	37226	483472	84114	205222	25940	231288	24833	135564	26932	171474	12770 328	219035 2988	37530
Navy) { Bismuth {	Cwt.							2370	750	4723	1071	<sup>2435</sup> ,	484 	2691	57°	1482	455	54		74	759
1 5	£ Pkgs.	*				·					 87		·			1520	129	162	226	650	171
Blacking	£		32 84		· 35		33 109		92 275		307	, 	155 443		139 419		454		738		667
Blue	lbs. £								38894 1374		21590 682	*	22760 618		66088		53440 1597		31074		59242 1679
Boats	No.	36		.43	3	34		. 16	3	19	5	21	. т	22	2	26	1	35	4	29	5
1 *}	£ Cwt.	1047 25216		4039 28112	240	4114 31585		1037 35430	230	853 33220	250 580	1898 41600	30	966 43225	230 605	808 2972 <del>3</del>	40 67	2308 †2493	184	1863 3187	501 158
Bone Dust	£ Pushala	7236		8411		9337		10754		10130	190	12579		12475	206	14645	306	13044	467	16949	818
Bran	Bushels £	47791 3071	1324 76	38639 2491	3890 241	•••••		······													
Bran and Pollard	Bushels £			,		49991	34825 2558	72602 4167	66396 3646	55 <sup>8</sup> 97 35 <sup>8</sup> 1	32239 2141	62215 3389	31990 1696	62589 2886	45991 2257	53394 2898	47596 2737	73º73 53º4	73 <sup>8</sup> 94 53 <sup>9</sup> 7	6322	76381 4293
Bricks-						3439											i		İ	_	i I
Fire and Building {	No. £	16350 51	23824 207	9680 47	3300 42	3 <sup>8</sup> 743 167	41012 305	2898 27	55°35 367	60107 368	8765 59	38982 84	750 51	28170 51	18138 165	114129	7382	77700	131501	607439 1268	98493 691
Brushware {	Pkgs. £	164 211	139	111	134 1164	83	209 1561	172 266	524 2246	67 140	317 1832	923 820	480 -1850	2010 1707	· 387	826 816	934 1903	306	1869 3673	591 740	2017 3727
Building Materials	Pkgs.	920	1053 67°	458	795	149 524	11	327	121	171	114	220	101	65	280	110	240	1752	649	2198	1266
1	. £	1241 8799	153 295	909 8381	724 172	545	200	443	211	332	255	366	129	141	493	307	368	1288	1145	3228	2563
Butter and Cheese {	£	36382	1396	46755	1058														••		
Butter {	( Cwt.   £					2842 19586	245 1700	5349 28302	1056 4900	5578 33780	376 1884	1098522 39431	••••••	1222609 35708	4450	740870 24672	1002	18041	120105	639142 26842	139493 7636
Candle Nut	Cwt.		1433		2889		1328		810		17		250						15		
Candles	£ lbs.		104 366708		260 308671		804 211769	150	677 329628	 440	12 231365	2246	302658	125	429765	5668	266385	1765	244453	300	168487
Сацию	£ Bales	• • • • • • • • • • • • • • • • • • • •	14325		12947		8069	6	12709 161	18	8687	79	10567	4	14509 245	` 160	8869 242	39	7909	7	573 <sup>8</sup>
Canvas	,Pkgs.	,	91		126				•••••	}	156	₹									
Carriages, Gigs, and	£ No.		1897 8	146	3914	157	3020 17	158	3247 19	113	5572 36	 64	7371	97	6838 41	99	6203	178	7900	120	6702 131
Bicycles Carriage and Cart	£ Pkgs.	5825	430	7560	1750	7263	893 1889	8401	976	6951	1576	3580	722	5411	1612	4905	542	10946	1823 6472	6662 249802	5959 10012
Makers' Materials	£	1216 1023	1474 734	1003 1975	1937 1057	3135 1602	1889	3466 1777	2026 1430	2093	3798 1162	384655 4714	2757 1124	173589 3107	2505 1614	123773 3251	5553 2554	5200	4275	9322	10306
Carts, Drays, and Waggons	No. £	458		434 6097	120	340		354		381	8 225	212	2 20	130 1814		116 2670		<sup>2</sup> 53 4549	62 1017	392 7928	531
Coment	Casks	7380	260		1068	4979 	1719	47 <sup>8</sup> 3	3397	4755	407	<sup>2</sup> 555	718½		2795		2215	4549	5254		3772
1 5	£ Cwt.		250 193		946 626		1579 566	•••••	2969 216		339 559		677 814		2517 772		2025 1497		4443		3201 523
Chain Cables {	£		225		805		644	•••••	271		559 646		789		819		1710		1138		585
l	4. , 1	1	!			•	·			Į			<u>'</u>				l	1	<u> </u>		

	Quantity	187	4.	187	75•	187	76.	187	77•	18	78.	18	79•	18	80.	18	81.	188	82.	18	83.
Articles.	and Value.	Produce of the Colony.	Other Produce.	Produce of the Colony.	Other Produce.	Produce of the Colony.	Other Produce.	Produce of the Colony.	Other Produce.	Produce of the Colony.	Other Produce.	Produce of the Colony.	Other Produce.	Produce of the Colony.	Other Produce.	Produce of the Colony.	Other Produce.	Produce of the Colony.	Other Produce.	Produce of the Colony.	Other Produ ce
(	Pkgs.	235	<b></b>																		
Charcoal }	Tons Bags									406	••••	84		6		514		200		451	
	£ lbs.	23	•••••			39128		 39568	38113	1344 52546	29245	294 122698	18440	24 155578	18251	1971	22461	565 103880	59498	1745 234359	25383
Cheese {	£ Ma.	•••••				1467	1477	1428	1929 38180	I 744	1289	3648	686	4308	774	3669	912	3944	2272	10871	1049
Chicory {	£		28448 3 <sup>6</sup> 7	******	29798 394		67028 862		495	2197 5	32556 413		43510		4032 54		15456		12432		448
Chinese Goods {	Pkgs. £	•••••	1851 5546		1383 6561		878 4842		5375		665 2892		539 1974		396 1282		286 524		239		295
Chocolate and Cocoa {	lbs. £		11178 631		20020		12080 681		23902 1407		21974 1384		23117 1636		43454 3161		21950 2056		29609 2766		33471 2838
Coal }	Tons £	872980 632247		927007 671483		868817 625211		915727 648977		1006420 708406		998049 694707		753356 425299		1029844		1261545		1512445 829662	
Cocoa-nuts }	No. £		66364 689		23030		54216		65724 716		153367		53968		95540		149528		230098		86568
Cobalt (Metal) {	Cwts.	,			235		577				<sup>1</sup> 454		509		929				1359		200
Cobalt {	£ Tons	•••••							51		55		79½		123		53		1761		157
Coffee (Raw and)	£ lbs.	21110	89587	16310	326979	21932	85482	 14437	1010		824 152620		757 158739		155014		28 157881		1665		1575
Ground) \	£ Boxes	1129 397	4711	962 461	15998	1231 370	4119	757 415	6555	400	8206	196	8148	247	8428	424	7808	388	7079	 432	6206
Gold {	£ Boxes	1719888	44	2082591	39	1575876	28	1814491	2004	1653911	 69	690040	5263 352	829515	1000	1632928	530 38	1530147	15000	1559678	5 <sup>22</sup> 9
Silver {	£ Boxes		11620	•••••	11024	•••••	8772		26430		18136		88544		24583		9709		38269	******	12013
Copper · {	£		20 420		545		280		165		5				10		275		485		205
Coke {	${f Tons}$	1163 2514	•••••	2927		1836 3827		1344 2207		751		1736		2313		3435 6075		3601 5491		. 4923 7682	
Confectionery {	fbs. £					20004 846	35952 1589	13265 531	23603 1059	12355 545	22174 919	14077 629	22317 944	19062 798	27043	392	27143	11555	<sup>2</sup> 5935	7430 278	19709
Confectionery and { Preserves {	Pkgs.	213 1027	3758 8954	226 955	3576 8259																
Copper—	Cwt. £	72761 311519	35579 147340	7º394 297334	49442 204038	55829 219384	42146 165348	83056 307181	41785 157926	99664 337409	19856 67675	82135 256437	36667 116973	105250 359260	18965 67646	107220 350087	280322 92025	97303 321887	16007 52747	177457 574497	21420 70006
Sheet	Pkgs.				•••••	*****	74		186		23		45		49.	•••••	84 670		72		60
Ore {	Cwt	140	100	341	1935	166	700 760			710	191 6640		7482	340½		20			912	•••••	577
Manufactured	£ Cases		150 16	890 	3 <sup>1</sup> 35	210	925 			850	7055		4549	642		25					
	£ Cwt.	,	193 9624		137 30563		38261		63615		 66624		62164		101344		80398	•••••	76152		85099
Copra }	£ Bales		5212		20658		28127 170	*****	47949 56		51417		48787		71749		43140		40863		61055
Corks and Bungs	Pkgs.		152		52 288			•••••		····	•,•••	,					2168				
Cordage and Rope,	Cwt.		902			2525	1720	1328	359 1584	1851	517 1670		699	1623	909 1472	1508		1650	2943	1234	254I 24I7
and Twine and {   Thread	Pkgs. £	1425   3634	1452 4603	1304 2925	1529 4268	4247	42 4486	2671	4035	4288	4451	16564 3852	1885 <del>}</del> 4738	3775	4409	353I	4557	3736	7320	3005	6787

Caller   Dale   Figure   Could	Cotton— {	Bales	•	3745	•••••	2103		774		841		215		518		902	]	1646	] 3	1301		1008,
Outlety   See	Raw }	£ Rales		70943	1	40343		11462		15179		5068		9982	ł	19975	i	27751	15	21234	1	F3407
Outlear   Figs. cas   \$\sides 4 \	Gun {	1 -	l								ł :	ł	l			i	1	ı	!	ł	l	
Drain pipes	Cutlery {		1			98		65			1	)	1				ľ	218	₹	1	l	
Departy (General)   \$\frac{\	}			1	:	l i							•	3991		, ,		3761	l	3819		5569
Dragery (General)   Pales	Drain-pipes {		1 - 1		!	l i					ſ		ŀ	1		1		l	ł	ľ		
Danger   Company   Pigs   18   8504   19   6009   35   6662   21   9082   13   10090   20   11134   6   13605   24   14460   35   15632   31   14360	1		l .		1	1		1 1	-		ſ	_	1		_			1	l .			1 1
Druge & Madicines   Crts	Drapery (General) }	Pkgs.				6009	35	6662	21		13	10209	20	11134	6	13605	24	14460	35			14360
mid Apotheories* Wave 2	Drugs & Medicines	Cwt		1 '	1											1		r		1		419969
Ware			ł .														_		i			1671
China   Chin	Ware (			)		23640											,					
China ( \$\frac{E}{x}\$ 9   1775   1642   17968   21113   19820   16   15879     17950   60   22032   34   22113   50   22313   Eggs	Earthenware and			-	ì	1 - 1		1313		1657	I Y	1850	29	I 334		1462	14	2103	19	1938	136	2323
Eggs	China (											_		1				l .		1		
Eshibits   Fig.   Fire   Felt   Eshibits   Fire   Fire   Fire   Eshibits   Fire   Eshibits   Fire   Eshibits   Fire	Eggs				1			1 1		_			1				1		81	_		
Fire clay   Fire	2660 ( )												595		304		786		289			
Fig.   Bales	Exhibits {			ĺ		1		1 1					l :			1	ļ	ı	1	1 .		
Felt   Figs   18		Bales	l	1		1 - 1		1 ' 1					1			1		li .	l	1 -		
Bales	Felt }	Pkgs.	i		ı						1 1			_			1	_				
Fibre			ı		i							129	(					ľ	1			
Fire-olay \$\begin{array}{c c c c c c c c c c c c c c c c c c c	Fibre }		l		ì			1 1			}	1956	15				1		1	1		i E
Fire-clay   Color	(	1 £	1	1263	i			1			´	1014	,				I			1 -		
Fire-tiles	Five elev	Pkgs.	1	1							1								0,1			
Fire tiles { No.   401   240   .	Fire-clay			1														ľ				
Fireworks   Tons   .	Fire-tiles			1						_					•	1	ł .			1		1 1
Fireworks \begin{array}{c c c c c c c c c c c c c c c c c c c	Fire-ones				5	4	••••			•••••		••••							••••	i		l l
Fireworks {	Firewood }			I .				1						1		i		1				i I
Flax and Hemp	Finamoula									_			î l			E	_		1			
Flax and Hemp   Pkgs   152	Fireworks	£	• • • • • • • • • • • • • • • • • • • •	1 - 1										280					l			
Fish (Salt, Fresh, Original Preserved	Flay and Hemn		1	1	i											632		1353	i			
Fish (Salt, Fresh, Dried, and Preserved	raxand Hemp	± ±		1	1						- 1											
$ \begin{array}{c ccccccccccccccccccccccccccccccccccc$					1	- 1	- 1		_			_					<b>.</b>		l			
$ \begin{array}{c ccccccccccccccccccccccccccccccccccc$							_		_	1.2	59				573	ľ	846	•••••				
Flour (Corn) { £	1		,												•	1						
$ \begin{array}{c ccccccccccccccccccccccccccccccccccc$	rish (Fresh) {	.  £			i									i			i i		2186			
Flour (Corn) {	Flour {								23461	86890				43319					44489	288891	46063	262955
Flour (Corn) { Pkgs. 2544 460 1132 195	}				_								10766									
$ \begin{array}{c ccccccccccccccccccccccccccccccccccc$	Flour (Corn)			1 -					•		1			- 1						1 - 1	1	19304
Fruit—	(	£		549		228	1549	509	472	835		519		449		1		596		551	- 1	537
$ \begin{array}{cccccccccccccccccccccccccccccccccccc$	Floor and Oil Cloth {	Pkgs.									·					-						
$ \begin{array}{c ccccccccccccccccccccccccccccccccccc$	}	Cases				1 1					1											
$ \begin{array}{cccccccccccccccccccccccccccccccccccc$		£		1 1		i i				9 1	ı ı							788				J
Dates { lbs	Bottled)			1					•••••		1	,	1	1	•••••	•••••	•••••		••••		•••••	
Dried Fruits \ \ \ \ \ \ \ \ \ \ \ \ \ \ \ \ \				1		i I	İ			1 1		- 1	1									
Dried Fruits \ Cwt.     4725     5984     3401     5631     4495     5768     4845  lbs.   604424  lbs.   673793  lbs.   743339	Dates {	£				i I															l l	
( ±     10597     14318     9900     15534     10976     12258     10914     14131     14768     16493	Dried Fruits {	Cwt.	•••••	4725		5984		3401		5631	i	4495		5768						673793		
		.  #	•••••	10597	•••••	14318	•••••	9900	•••••	<sup>1</sup> 5534	•••••	10976	•••••	12258	••••••	10914				14768		16493
	<u> </u>			·		`			· · · · ·						· · · · · · · · · · · · · · · · · · ·							

,	·,·····	Quantity	187	4.	187	'5∙	187	6.	187	7-	18	78.	18	79-	18	80.	18	81.	188	32.	188	3.
Articles.		and Value.	Produce of the Colony.	Other Produce.	Produce of the Colony.	Other Produce.	Produce of the Colony.	Other Produce.	Produce of the Colony.	Other Produce.	Produce of the Colony.	Other Produce.	Produce of the Colony.	Other Produce.	Produce of the Colony.	Other Produce.	Produce of the Colony.	Other Produce.	Produce of the Colony.	Other Produce.	Produce of the Colony.	Other Produce.
Green Fruit	{	Pkgs.	173125 54171	1978	160907 51451	3114	94159 43319	10904 5542	194061 64486	14394 7358	174253 71189	8886 4808	223920 86667	4998 2416	237041 90381	6296 3167	309247 106185	11195 5515	214773 88198	14287 7553	377925 117224	20779 8037
Fungus	,{	Pkgs.		1960 4866		1992 8142		2228 6030		1900 5970		2292 4912		1630 4993		3808 13204		3160 15827		1791 8731		1138 4769
Furniture	{	Pkgs.	415 2574	11439	552 5354	12407	477 2606	1664. 8693	407 2738	2578 16290 80	265 1608	2773 20054	1587	13549	283 1951	2806 17716	435	2763	792 6306	4377 35342	590 3033	30631
Fuse	}	Pkgs.		95 705		63 530		76 686		884		77 727		94 879 17836		121 1294 16935		228		230 2406 16104		144 1433 48804
Ginger Glass—	}	lbs. £ Pkgs.		23		25		 17		31		38		560		616		14031 626 38		623		1649 1444
Looking	{	£ Tons		261		311		223		331		443		201		187		247		8 <sub>55</sub>		512
Broken	}	│ Pkgs. │ £		215 233		176 273																
Window	{	Pkgs.			;					464 610		154 463	·····	165 229		249 432		396 592		629 936		2294
Plate	{	Pkgs.	 			207		227		23 299		428		10 211		33 542		767		774	******	980 
Window & Pla	ate {	Pkgs. £ Pkgs.		318 802 1127		3º7 553 811		454 1047	5	1393	4	1334		1088		1380	·	1846	284	2448	152	
Glassware	{	£ Pkgs.	503	7848 8	397	6941 22	 478	9245 6	30 575	10538	25 555	8775	692	8171	1025	14646 6	98 1016	14852	653 1693	19624	3 <sup>2</sup> 5 134	15109
Glue Glue (Pieces)	{	£ Cwt.	2321	26	1016	68	1892	24	1400		2520	208	2789	9	3555	20	2414		3799	78	561 8753	`
Gold—	). ··· )	£ Ozs.	37075	17002	1372		1930	16169	1618	10179	10851	23854	. 848 <del>1</del>	3849		2100	oz. dts. gs. 71522 17 7	oz. dts. gs 8458 17 11	ozs. dwts 36162 7		4483 ozs. dts. gs. 31261 1 18	
Bars	{	£ Ozs.	142896 3296	64045 859	5595 1731		7765 1081	65113	5520 1164	42243	41613 1154	91868	3461 740½	16000 1514		7600	281224 54	32983	149123		125983 	
Dust	· }	£ Pkgs.	12053 562	3200	6319	•••••	3966		4177		4429 158 80	710	2826	553	304 185	•••••	193 149 678		849	256	2163	
Tailings Quartz	{	Pkgs.	2045 16 2700		700 38 775		350 17 2250		110 2520		122		476		957				3331	190	3856 	
Grain and Puls Barley	se— {	Bushels	4719 1087	1400	5855 1163	4026 716	26	53311	5764 888	4004	6215 1265	40613 8836	3457 582	112621 2153	383 64	20503 3053	523 107	344 55	, 770 163	2399 516	1621 345	12216
Pease Dried, Split)	and {	Bushels Pkgs.&kgs	105	562	1636 	483		154		403		,609		 552		387		396	•••••	617	 74	1366
Oats	{	£ Bushels	48 23789	163 48023	574 23851	28550	7125	16542	5552	744 12902	14888	894 28616	11822	18186 2572	2230	15821	4167	525 23616 3684	11731	52536	75 3758	1564 17132 2461
Maize	{	Bushels £	4601 1025182 211593	9546	4602 611360 119738	5608	1349 594303 89244	2893	1026 834107 136583	1996	2941 722632 142968	5959	1992 834873 114160	3572 824 126	256 757104 85257	2277	709 675641 102540	1 3004	176662 46870	9567 2627 642	513 303394 48868	
Rice	{	Cwt. £		27755 24081		27764 24591		26434 22229		27220		37336 32939		50662 40257		31599 26488		24727 19671		33333 26288		43 <sup>2</sup> 95 31076
Sharps	{	Tons £	63 619	9 88	66 582	16 163	128 1103	101	26 239	20 188		,,									•••••	
Wheat	{	$\mathcal{E}$ Bushels	687 270	27214 7176	120 30	230559 573.14	70 16	48705 13258	22594 5461	103959 31078	21829 5025	44287 11389	37684	14647	102055 21102	19798	21153	11897 2847	42115 9606	26562 7828	20771 4639	51190

Pollard	Bushels	2318		3947							····	}		·		[. <b></b>		)	]		
	Kegs	169									117				145		282		256		 249
Pearl Barley	Cwt.			.,			94		247		· · · · · · ·				••••						
Grindom	Packages	69	70	39	47	51	109	43	274	34	141	22	296 279	43	192 286	36	350 210	30	300 802	21	187
Grindery	£	1166	582	824	373	583	713	898	1690	533	2153	375	3205	508	4143	357	3708	482	5835	152	577 8667
Guano	{ Tons £		841 75 <sup>8</sup> 7		35 513		53 709		143 644		62 811		44 612		163	-1	1092		96		14
	Packages							20			13	25	2	26	983	6	704 - 400	548	793 289	3118	201 74
Gum	} Cwt. £	26 31	1487 1344	4 6	416 603	178	•••••	48							2182						
Grease	Cwt.		-344			390					35	55	7	120		55	1641	1204	947	7 <sup>8</sup> 57	279 
	Cwt.	14135		8878	146	383 9663	677									• • • • • • • • • • • • • • • • • • • •				·····	
Hay and Chaff	{  ´£	3299	•••••	3108	55	3341	677 286	25974 6604	3583 846	34840 7725	5115 1314	11641 2291	500 157	2544	33	21899 4299	7261 1705	13951 3992	6916	37 <sup>1</sup> 97 7793	8965 2250
Hardware	No.	10	175	3	102	13 688	130	3	140				••••								
Liaruware	Packages	754 1894	14487 62735	754 1715	72521	1595	16147 7,6086	996 2057	77092	560 979	14542 64723	742 1442	14590 65063	1110	15762 85686	1655 3052	22020 96070	2082 3679	24727	2111	27913
Honey	lbs.	4584	•••••	3082	,	4810	,,,,,,,,,	2144	200	5956	1852	12199	9645	12040	14818	7689	16664	2008	23384	3304 . 863	139196 18855
	£ Cwt.	· 113 10826		88 8150		9218		77 9426	7 20	166 8032	55	259	. 262	12925	369 621	151	450 860	39	620	26	525 1874
Hoofs and Bones	£	4732		3784		4023		4746	7	3120		7364 3084		5418	292	4017	366	12424 4450	403 142	14732 5066	857
Hops	lbs. €		20395 1046		14356		74167		99151 6022		127006		72870		50744		69624	•••••	161807		111749
Horns	No.	276826		292970		327472	4107	243592		354823	5986	349743	2960	491471	3579 39217	359872	4498 32800	510349	14559 14000	644766	16277 86953
	£ lbs.	3744 96812		3792		3627		3742		5869		5089		6393	420	4027	492	6016	210	8801	1580
Hair <	£ 108.	7589	780 46	101831 8267	780 51	77557 5317	3137 243	86478 4809	2444 168	51629 2525	994 61	41050 1726	3307 162	56660 2676	1270	73 <sup>8</sup> 59 3916	9154 339	55942 2771	2629 132	67184 2889	6058 244
Houses (Wooden)	No.	14		17	·····	I		3		2		1/20 1		1 20,0		2				2009	244 I.
	Packages	1290 16		2498	,	150		421		307	• • • • • •	200	•••••	120		220	•••••	••••		277	125
Ice	(  £°	65					·						•••••		•••••						
India-rubber Goods	Packages £		23 852	•	32 393		28		37 1027		19		49		29		40	•••••	_39		83
Instruments— Musical	Packages		164		162		555 248		359		578 603		468 385		827 312		559 438	******	662 689		1697 687
	£ Packages		4886 36	20	5556		7345		13716		20472	•••••	13668		10752		15424		22452		23314
Scientific	(  £		843		72 1952		76 1445		212 3446		86 1757		91 1962		116 2330		158 2880		171 4137		198 4101
Iron and Steel	No. Cwt.		8188	543	287		702		50												
(includes Rails.)	£ S	872 485	26046 41206	797 940	13973	482 3436	785 11451	1562	20131 12495	427 258	22218 12116	920. 378	26424 14198	6246	38252 20636	2149	51478	2809 1378	80362	4632	186910
(0-1	Cwt.						8860		11602		11332		9491	2494	20130 20199½		27426 19711 <del>1</del>	1376	45052 29029	2525	77445 38201
Galvanized	Pkgs.		607 10032		743 11703		13404		17360			•			••••						
Galvanized Manu-	Cwt.						13494 204		226.		15949 415		12568 469		26357 5414	4 <sup>1</sup> / <sub>4</sub>	24496 844	73	34544 2323		46250 1699
factures	Cwt.		2922			!	316	•••••	329		700		991		977	4 <del>1</del> 8	1775	157	3927		3281
Old {	:   £		813	,	1364 513	******	2845 792		2694 740		1510 287		1093 323		6749 1623		1982		2855 695		3200 805
Ore {	Cwt.	700								*****											
Pines	No.	<sup>1</sup> 75	1464	6	676		65	•••••	1277	* **,*,***	2249	•••,•••	2226	• •••••	4214		4405		10000	*	10891
Pipes {	. £   No	77 84	749	25	480.		42	*****	953		1423		1377		2089		1994		6306		6581
Tanks $\left\{ \right.$	No. £		265 1125		152 629		25 99		203 772		554 2003		303 1020		147	I	III	1	395		578
Iron (Oxide of) {	tons.										2003	72		16	476 	7 Cwt. 4024	447	3 3689	1473	263 <del>3</del>	2118
' ' ' ' ' ' '	£		•••••	•••••				*****				180		41		421		634		796	
	<u> </u>	j	{						•	1									ŀ		ł
							· ·		· · · · ·	· · · · · ·		·			<del></del>	·	<del></del> ;		<del></del>	1	

	Quantity	187	74.	. 187	'5 <b>·</b>	187	76.	187	77-	18	78 <b>.</b> '	. 18	79-	18	80.	18	8r.	188	2.	188	3.
Articles.	and Value.	Produce of the Colony.	Other Produce.	Produce of the Colony.	Other Produce.	Produce of the Colony.	Other Produce.	Produce of the Colony.	Other Produce.	Produce of the Colony.	Other Produce.	Produce of the Colony.	Other Produce.	Produce of the Colony.	Other Produce.	Produce of the Colony.	Other Produce.	Produce of the Colony.	Other Produce.	Produce of the Colony.	Other Produce.
Ivory Nuts {	Cwt.			·		******					231 82							•••••			8 <sub>5</sub>
Ivory (Polish) }	Pkgs. £	8 <sub>7</sub>		5																	
Jams and Jellies $\}$	lbs. £						205137 6478	8 <sub>4</sub>	244716 8181	. 1116 31	227805 7186	3280 69	179875 5576	18640 366	183633 5385	7920 196	176950 5516	14695 366	276404 8130	· 34204 690	221551 6197
Jewellery }	Pkgs. £		56 5740		98 14892		71 13399		125		230 35055	200	198 45873		196 44659		252 37541		248 38821	3 131	484 40521
Lämpware $\left. \ldots \right\}$	Pkgs. £		202		213 1506		250		1523		207 1524		244 1560	I 20	256 2386		245 1692	29 108	291 2388	107 340	566 4021
Lamps {	Pkgs. £		175		13													•••••	•••••	•••••	
Lard {	Cwt. £	432 1240		527 1672		402 1420		284 1068		403 1221		681 1830		704 1741		850 2153	30	, 351 1159	543	204 741	189 705
Lead	Cwt.		2117	118 140	2058 2365	366 433	1845 2207	<sup>2</sup> 57 345	1464 1706		1619 1703		2036 1980	23 24	2154 2145	,	2922 <del>1</del> 2505		5670 5283		4948 <sup>1</sup> 4397
Lead Ore {	Cwt. £			,		•••••	 				••••••							******	•••••	607 450	
Leather— Unmanufactured {	Pkgs. £	3890 94938	44 967	4465 108347	124 2593	4183 93305	120 3535	4378 91466	7848	4186 90133	125 4953	3202 62870	96 4773	4930 102437	173 6548	6068 134895	10803	6416 142473	273	5057 98224	286 13236
Boots and Shoes $\left. \left. \right. \right. \right\}$	Pkgs. £	1665	1632	1592	2172 34881	1959 59404	2072	2083 58258	2369 32934	1875 46763	3 <sup>2</sup> 73 44192	2106 47759	3983 55447	2205 48097	4777 69026	2192 45150	5890 81039	2383 48578	8947 125149	2270 52610	7231 102160
Lime-juice }	Galls. £		3947 648		5102 686		8850 1068		5011		6003 841		5634 802		14650		8141	•••••	6474 765		6530 861
Live Stock— Horned Cattle {	No. £	2491 33580	1390	2975 37137	12 1210	2518 37016	4 560	62875 427294	5114 35841	51155 395220	3871 26452	58050 405051	. I	86127 450344	.630	55540 256929		52137 282044	948 7,282	41388 236597	872 8765
Calves $\left\{ \right.$	No. £	9 16		31 96							•••••										
$\mathbf{Dogs}$ $\left\{  ight.$	No. £	7 59	33	12 44	15	69 177	20	43 278		22 96	5	19	3 25	34	25	88		127 10	17	63	5
Goats $\left\{ \right.$	No. £	*80 250		†39 69		3	****	14				280	27 130	58	55 308	5 5	20	, 4	131		41
Horses {	No. £	2298 49808	538	1998 47651	3720	38230	3850	5147 84339	1778	3679 66441	42 420	33449		3952 61191 11212	98 1470	3498 56868 5647	1200	65018	3992	2757 61773 1167	3220
Pigs {	No. £	4032 6695		3381 5704 122	I	2546 4790		1213 1997 98		903 1258 42		5952 10526 38		14705		8410	300	3176 6763 35		2693 35	
Poultry {	Coops £ No.	99 296		447	3	93 407 7		320		151		159		279		243		130		150	
Mules }	No.	9 170 7011	67	10 8285	399	102 8128	30	751412	304	578457	   30	978537	7	14		235 1068362	16	50 856190	 42	376 1005984	243
Sheep }	£ No.	4878	525	5952 44	1110	6559	400	380489	2032	272060	250	466582	1660	452756		452867	1100	389851	538	484194	6485
$\mathbf{Rams}  \dots  \dots \left\{ \right.$	£ No.	1116		270	285	•••••															
Birds {	Pkgs. £	15	12	7 28	10	15 38		2 11		7 16		19 82		12 61		49 182		204 727	5	449	
Machinery $\left\{ \right.$	Pkgs. £	1995	1907	1028 5726	848 8666	930 4085	1389	370 2299	1471	425 5413	1266 22223	204 2085	1746	791	27229	181	7672 60530	907 3924	6785 74916	184	

- 1	•														, .		, 1				. 1		1
- 1	Machines—	ci	Pkgs.	1	582		490		588		521		726		406		1534		2781		3311		3091
- 1	Sewing	- 3	1 .g.	•••••	502		4178		5538		-4806		7883		3789		11429		23711		21218	••••	15152
- 1	J	C I	DI		5198					•••••	71		17		102		218		189	•••••	181		173
- 1	Weighing	. {	Pkgs.		81		53		77	•••••	1	•••••	140	•••••	418		1952		1659		1077	•••••	1042
		C)	. ₺ .	******	594		376		619	• • • • • • •	478	•••••		•••••	1 - 1	•••••					15398		14706
	Malt		Bushels	•••••	753		5002		827		1003	•••••	5462	******	7647	•••••	9217		12947	•••••			5082
- 1	Micelo	- Cl	£		289		1874		352		437		2380	• •••••	2854		3213		4374		5943		
- 1	Managanasa	5	Tons					• • • • • • •	530	• • • • • •	250	•••••	542		30	• • • • • •		10	I	24	10	_3	
. !	Manganese	. []	£				• • • • • •		2741		1000	••••	2377	····••	150	•••••		20	4	9	40	10	
52.1	7/CL1.	5	Pkgs.		I		I		8	• • • • • •	22	10	12	• • • • • • • • • • • • • • • • • • • •	28	• • • • • •	305	•••••	278	•••••	193 878	• • • • • •	401
596	Marble	. {	£		5		4		102		200	101	219	•••••	364	• • • • • •	1168	•••••	1130	• • • • • • •		•••••	918
11	20.1	(1)	Pkgs.		968		1812		2647		2756		2314	******	2577	•••••	2660	•••••	2455		2506	•••••	3211
×Ι	Matches	· [ ]	.ĕ ∣		5437		9190		13086		14457		12294		12326		12341	•••••	11896	· · · · · ·	10515	•••••	13600
′ 'I		6	Bales	[				12	354	26	987						•••••			,			•••••
- 1	Mats and Matting		Pkgs.	5	2076		1657					20	1894	12	1277	10	433 1148	3	1115	. 15	1389	26	585 828
- 1	minn and minner.	71	8	34	3079		2147	47	635	67	1504	52	2928	59	2094	36	1148	24	1820	57	2144	107	828
I		7	Cwt.		3861		3218		4286		1845		3429		3647		3970		3514		3359		4085
ĺ	Metal (old)	. }	€.		10853		8646		10006		5115		6100	*****	6398		7850		7157		7087		9773
	Military and Nava	ול נ	Pkgs.		130		'		888		342		265		281		10						
- 1		~ {	£ E		128				1667		831		1321		997	•••••	1 .		·				
- 1	Stores	: }	Tons							231	, °3*	77		500		21	43 8	154	2	. 94		31	
- 1	Minerals (not classi	- }	£		•••••		•••••			7725		1082		525		795	100	1020	170	970		160	
- 1	fied)	. }		7000				48	•••••	7725 8701	1	4830	360	18700		6180		4343		. 8716		19562	
٠ إ	Manure	. {	Cwt.	1020		200	••••;	48	•••••	•		1591	105	5841		3974		2181		5943		10473	
1		묏	£	308	}	60		l 20	******	2525 1224		360 j		1984		2355		5286	800	3794		3380	740
J	Mohair	. {1	lbs.	`		*****		******	•••••	1224			•••••			140		292	40	246		182	70
- 1		51	્ર£						,		280	40		230	1026	25381		15272	· 2363	18980	91	23806	184
. 1	Molasses & Treact	e {	Cwt.	36767	157	25889	161	13257	17	13728		15927	236	27933	1 1		257 <del>3</del> 267	8898	292	10653	120	11912	248
- 1	MICHAGOO & MICHAGO	٠ ١١	£	22318	70	12243	80	6577	9	7390	140	10617	198	15132	591	12976		- 1	28813		40161		70133
- 1	Mustard	{	lbs.				*****		19197	••••	30260	•••••	25170	•••••	30225		37134	******	1689		2222		3664
1	HICEOUNICE	. (	£				.,		819		1510	• • • • • •	1112	•••••	I 574		2092					•••••	
ı			Cwt.			• • • • • • • • • • • • • • • • • • • •			3605	• • • • • • •	2592	•••••	3894	• • • • •	4270	•••••	6829 <del>1</del>		8763		6576	• • • • • •	9175
	Nails	. } [	Pkgs.		2535		3367			• • • • • • •						******				, , , , , , , ,	7707	•••••	0804
- 4			£		3639		4134		4032	• • • • • • •	3185	• • • • • •	4627		4963	• • • • • •	6647		10003		7305		9894 2880
1	Nickel Ore	51	Cwt.		400	•	.12195		39026		17389	• • • • •	7964		1500	• • • • • •			3120		1702	•••••	
- 1	Nickel Ore	. []	£		400		14858		81862		33753		14128	•••••	880				3110		1458		2500
ı	NT:-11 N/L-4-1	. 3	Cwt.				• • • • • • •						[		1830	•••••	3814		$12877^{\frac{1}{2}}$		15736	••••	6940
	Nickel Metal	. []	£	i									••••	•••••	9150	••••	38150		128720	•••••	157360	******	69400
- 1	Nuts (of all kinds	3, (	lbs.						18598		27246		106491		52500		21143	· · · · · · · ·	35734 881		29369		50959
ı	except Cocoa-nuts		£	·		••••			621		898		2516		1092		621	•••••			907	•••••	1481
- 1	E	[ ]	Bales					<b>7</b> .	·	<i>§</i>	165		177	• • • • • • • • • • • • • • • • • • • •	175		341		277		366		265
1	Oakum	• •	Pkgs.		148		218	·····	311	<b>\</b>													
إ		(	£		185		183	ĺ	285	`	130		168		168		336		338		423		287
		6	No.	479	1277	423	2282		2128	16	1851	76	2051	26	2751	21	2950	201	2237	103	2959	104	4662
- 1	Oars	. }	£	209	580	165	880		832	9	820	26	924	13	1140	8	1073	81	916	73 16	1290	45	1667
			Cwt.		1097		1431		1325		1550		1656	134	2150	174	2668	69	3041	16	3940		4668
j	Oatmeal and Groat	s {	£		1403		1804		1422		1773		2138	117	2897	147	2727	66	3025	15	4082		4546
ı	Oil—		~		-7-3			]			','3		ŭ	,						_	[		
ļ	-		Tuns		13		35		. 13		52		8		67		8월		8 <del>1</del>		26 <del>3</del>		43
ŀ	Black	. }	£		478		1350		508		1934		266		2043		286		304		929	••••	1484
Į		{	Tuns		480		403	F	133	******	37		52		30 <del>1</del>	•••••	134		41/2	******	134	• • • • • •	10
- 1	Cocoa-nut	. } [	£						3827		1499		1563		1026		56		147		436		314
· [		>		'·····	<sup>1</sup> 3555	******	12241	i	3027		28				1020						6		$I^{\frac{1}{2}}$
- 1	Sperm	. {	Tuns		38	******	13		1						80						400		90
ļ	1		£		3117		1176	2060	690	25040	2380		119096	440	115776	464	139720	780	108423	80	73590	440	109526
- 1	Kerosene		Gallons	42504	44472	15972	60312	l	80496	35040	142540	17936	9608	440 36	9186	38	10643	57	8325	7	5742	32	8184
- 1		- Cl	⊋ £	3199	4633	1220	5735	193	8424	2656	15367	1348		_	25806	_	20566		37270½		37710		53463
1	Castor		Gallons	•••••				•••••	••••	• • • • • •	11597	••••	13404	•••••		•••••		******			7212		9841
ı			ຸ £	•••••		•••••		•••••	• • • • • • • • • • • • • • • • • • • •	••••	2762	•••••	2970	*****	5399	•••••	4291	••••	7042 1805		1841		4765
j	Salad		Gallons		• • • • • •				, <b></b>	•••••	1083	•••••	1147	*****	1328	•••••	1556½ 882	•••••		•••••	832		1702
- 1	Newart	. (	£							******	602		608	•••••	683	•••••	002	•••••	923	*****	32		1/02
- 1			<u> </u>		. 1		l						· · · · · · · · · · · · · · · · · · ·		<u> </u>								
٠.																							

· · · · · · · · · · · · · · · · · · ·	Quantity	18	74.	187	75-	187	76.	187	77•	18	78.	18	79•	18	80.	18	881.	181	82.	181	83.
Articles.	and Value	Produce of the Colony.	Other Produce.	Produce of the Colony.	Other Produce.	Produce of the Colony.	Other Produce.	Produce of the Colony.	Other Produce.	Produce of the Colony.	Other Produce.	Produce of the Colony.	Other Produce.	Produce of the Colony.	Other Produce.	Produce of the Colony.	Other Produce.	Produce of the Colony.	Other Produce.	Produce of the Colony.	Other Produce
Naphtha and { Gasoline {	Gallons £	43 <sup>2</sup> 34	8 1	208 16	34	904 68		*3506 273		*3602 325	•••••	1070		1511 198	244 56	3212 288	2956 476		119	••••	
All other	Gallons £	217 58	16534 3487	465 107	24220 5051	549 129	34534 7939	755 186	28227 6118	2695 498	34114 6994	5663 447	21742 4281	4770 496	23541½ 4623	6595 782	29782	13848	33794 6700	3654 399	32415 6426
China {	Gallons £	•••••						•••••					13820 2769		13616 2691		22430 4311		3683		22804 4294
Naphtha $\left\{ \right.$	$\mathcal{E}$																				75 15
Oilmen's Stores {	Pkgs. £	370 925	11086 23727	476 1094	13056 26403	. 35 <sup>2</sup> 917	6744 15204	358 809	3859 10835	279 584	3088 7822	283 750	2787 6609	299 668	3163 7253	510 786	3 <sup>2</sup> 95 6746	569 1016	3910 8374	924 1879	8525 16598
Oil-cake $\left\{ \left[ \right] \right.$	Pkgs. £	******						3 8				I	67 100	•••••	20 17		25 23				216 191
Onions {	Cwt. £	333 <sup>1</sup> 3133	437 368	5546 3422	1600 967	5144 2185	3060 1134	4390 2479	5683 2698	4162 3143	3055 2333	3261 1713	4189 2131	5074 1570	6770 1961	3659 1755	7955 3972	4262 1296	9250 2376	4239 1353	13930
Opium {	lbs. £		4050 10654		8180 16696		2961 7466		2842 6674		3134 8147		6190 15112		6675 15858		13773		6028 13168		5711
Ore (Chrome) $\left\{ \left  \right. \right. \right.$	Cwt. £	•••••					835 123								2060 500		786 <u>1</u> 3945		3267 16360		2530 13986
Oysters }	Bags Pkgs.	12518	 40	13060	154	14513	1291	16585	8	14457		13119	. 85 80	11043		8787	1474	8 <sub>755</sub>	1666	7003	1808
$\mathbf{P}_{\mathbf{aint}}  \dots  \{$	£ Cwt.	8070	23 780	10187 23	126 764	12589 4 8	275 1101	15126	9 1362	12566 37	 1593		1657	9355	77 2750 <del>1</del>	8136	1458 32234	10368	1896 5781	7323	1858 4754
Painters' Materials {	£ Pkgs.		1216 67	44	1356 42		1769		2524	102 100	2724	4	2990 20	••••	4685 39		5268		9546 4		8401
Paper-hangings {	Pkgs.	•••••	30		124 43		91	•••••	 54		68		91 21		126 32		36		35 156		656 139
Printing Materials	Pkgs.	•••••	203 177	•••••	325 208		898 162	······	3 <sup>8</sup> 5 407	6	425 771	3	781	29	<sup>255</sup> 7 <sup>2</sup> 3	396	163	27	686 996	15	925 1019
. (1	fbs.		1499	•••••	1821		1397 43925	•••••	4951 65956		9211 21725	21	8353 24646	329	8312 40450	302	7 <sup>1</sup> 59 33950	206	10041 62334	71	10784 57070
Pepper and Spices	Pkgs.	•••••	162 666	•••••	400 1643	•••••	1932		2630		895 895		1027		2044		1789		,2,849		2315
Pearl-shell }	fbs. £ Cwt.	••••	241058 19755	•••••	533472 44086		952492 61872		693980 38931		1080788 64627		1016143 58521	•••••	867777 .51809		92477° 53541	•••••	903054 54299		905498 51345
Pea-nut	£ Cwt.								174 156		151 141	318		720		 660		500			
Paraffine Wax {   Photographic   }	£ Pkgs.		 80	•••••		•••••		355 300		170	 64	281 T	 бі	850		900	505	боо	288	435 .675	34 82
Materials	£ Bales		466	•••••	76 569		51 431		53 440 664		540 407		453 287	•••••	305 1701 487		277I 402		2583 327	******	494 4138 204
Phormium Tenax	Pkgs.	•••••	34	•••••		•••••	93  216	•••••	1289	•••••	 795		 484		1085		1033		706		531
	Cases £		90			•			3871 6626		795 3799 6481		3977 7020		3933 7054		3995 7208	•••••	4160 7243		
Pickles and Sauces	Dozens £			•	•••••									*****		•••••					9547 4529
Pictures and Paintings	Pkgs. £	32 361	37 657	 5 36	38 626	34 363	88	22 350	99 1467	15 233	2345	16 74	146 3050	28 468	195 4203	52 1300	5554	29 647	491	49 693	357 7662

Pipes (Tobacco) {	Pkgs.		1237 819	<b></b>	873		1519		1561		830		823 1866	) ······	. 1100	)	1393		1548		1355
Pitch, Tar, & Resin	Pkgs.	433	456	518	372 380	405 246	973 504 629	391	1725 576 822	890	1505 364	1136	1174	800	1530 866	684	2555 1090	419	2258 930	591	2018 922 1061
Plants and Seeds {	Pkgs.	334 1906	498 267	345 2067	380 503	1552	251	249 3062	1293	643 3477	414 480	75 <sup>1</sup> . 2709	1182	425 2628	1285 672	423 2680	1079	416 2933	746 374	433 2442	508
Plate—	£	5054	1523	5470	2832	4813	1613	8924	3833	l 9802	2424	8045	3458	7590	1372	8454	1287	11041	2443	8853	991
Silver {	Pkgs.		***,***	•••		•••••			11			ļ						•••••			
Silver and Plated	Pkgs.	•••••				•••••			579		92,		128		166		163	2	227	5	338
Ware {	£				<b> </b>	· · · · · · · · · · · · · · · · · · ·			,		3645		6069		8857	61	7141	36	10644	119	17960
Plated-ware {	Pkgs.		30 1391		1327	•••••	53 1511		2100												
Potatoes {	Cwt.	36652	14710	49032	25254	1441	1576	23448'	51298	32490	64563	24273	50789	25278	59801	22375	71947	27650	96807	26254	89269
2000000	£ lbs.	9270	3758.	12344	5837	7194	7073	6600	13085	11409	18144	7326	14199	5200	11250	4980	14034	7302	22598	5696	17739
Preserves }	£ 108.					•••••	63081	2406 70	97821 4654	11712 210	95735	16540	67829 2816	6583	73539		68657	*****	96608		144619
Provisions—	Cwt.	1238	115	1520	194	 896	2359 150	774	190		4340	354			2999		2694		3526		4853 
Bacon	£	4186	601	5765	1090	3771	159 881	3163	1039											*****	
Beef {	Cwt.	7020		8121	2	6581	<b> </b>	7410		8129		10730	108	8525	. 300	7760		4756	119	5998	1029
Deer {	∬ _£.	8652		10160	3	9605		9802		10591		11846	110	8223	250	8247		6055	146	7683	1522
Meat (Fresh) {	Cwt.		******	· ·····		•••••	•••••	•••••	•••••	•••••	******	520						•••••		••••	•••••
1	Qrs.					•••••						520 313	•••••		•••••				•••••	• • • • •	
Beef (Fresh)	£											541								•••••	
Chinese	Pkgs.		599		313		89		266	••••	252		172		235		163		158		139
Chinese	£		749		619		162		373		364		205		265		154	••••	162		202
Bacon and Hams {	lbs. £					******		•••••		76454 2822	80764 4022	158723 4771	112360	249619 6539	111840 5453	224344 6157	116151 3366	75255 2747	44881 2248	48498 1876	55007 2676
Hams {	Cwt.	53 214	398 2372	52 268	394 2441	47 236	367 2448	16 77	417 2658						*						
Mutton {	Cwt.	36	-3/-	10		-30															
Mutton {	£	46		15							•••••										
Pork {	Cwt. £	698	•••••	467	•••••	332		313		550	••••	688		276		. 5254	114	128	35	125	8 <u>,</u> o
Preserved Meats	Cwt.	1298	*****	1031		733		721 20		1246		1506		493		917	244	285	90	311	200
and Extracts, in-	Pkgs.& cas.	25 49817	17520	25540	20413	30 33308	32471	64479	20426	21524	876	64076	1651	78626	26288	91961	4904	81487	36929	136413	62473
cluding Tongues	£	92939	36055	56473	35100	83954	62760	126382	40546	42581	1863	134010	2603	171162	42722	176721	7358	143601	63431	221912	93683
Meat (Fresh and )	Cwt.															9980		13782		34911	
Frozen) }	£					••••							• • • • • • •			8554		22910		43100	
Marrow	Pkgs.	171		232		309	• • • • • • • • • • • • • • • • • • • •	72		415	•••••		•••••	•••••			••••	• • • • • •	•••••		
Vegetables (Pre-	Pkgs.	1270	 1216	740	1069	901	530		996	1569	898	•••••	1044		866		1356	r8	1239		1094
served) {	£		3214		3219		1273		1778		1587	•••••	1881				2407	20	1933		1707
Vegetables (Green)	Pkgs.	250	I	232		287	19	245		438	34	325	89	577	1550 87	724	278	679	205	602	283
, ceommics (Oleen)	L £	196	2	166		232	7	224		643	70	414	128	601	120	715	259	679	243	. 702	226
] <sub>Dulu</sub>	Bales		•••••			•••••	235	******	205	******	, <sup>1</sup> 47	•••••	197		376		90		5		
Pulu {	Pkgs.				480 837		334		 496		426		 604		616		 293	•••••	20		
Printer (Clais)	Cwt.	180		541				332		194		1543		2513		1211		604		1479	830
Pyrites (Gold) {	£	1390		3009				1980		478	•••••	4103		5945		3918		1065		1970	430
Quicksilver {	Bottles		121		355		524		767		539		1000		584		670	••••	789		553
1	£ Cwt.	2660	1818	•••••	5256		6901	7007	7260	4004	4436		7468	8	4314	2626	5°33	1861	5923		4327
Regulus (Copper)	£ E	4296				2285 5451		7207 17045		4004 6899		727 915		2298 4157		2636 4950		. 2840		1690 2704	
Saddlery and Har-	Pkgs.	512	296	630	345	597	249	687	184	805	242	622	154	725	250	642	316	739	579	825	633
ness {	£	12263	5689	12155	5789	14074	5229	13830	3279	20260	4073	15849	2317	14066	4703	12202	5497	14879	7316	14752	9946
Sago {	lbs.						24514		21931		32562		29483		17426		16084		8869		17937
1	£						401	•••••	357		453	•••••	461	••••	264	•••••	231	••••	135	******	183
·	1 '	. 1		<u></u>	<u>'                                      </u>				± 37-	nhtha	Togoli	. '			`		'				
									▼ Na	phtha and (	arsonne.										

	Quantity	18	74• •	. 187	75	187	76.	187	77•	. 18	78.	18	79.	18	80.	18	81.	18	82.	18	883.
Articles.	and Value.	Produce of the Colony.	Other Produce.	Produce of the Colony.	Other Produce.	Produce of the Colony.	Other Produce.	Produce of the Colony.	Other Produce.	Produce of the Colony.	Other Produce.	Produce of the Colony.	Other Produce.	Produce of the Colony.	Other Produce.	Produce of the Colony.	Other Produce.	Produce of the Colony.	Other Produce.	Produce of the Colony.	Other Produce
Silver, Lead Or (Galena)	. {   €					171 516		400 310		102 258		373 535		531 866	1218	1054 1625	1255	239 360	348 670	2117 1625	238 325
Salt	Cwt.		6106		13958 2532		9899		43062 6751		10719		2320		16640 3690		11677½ 2504		8271 1865		14064 2841
Salt (Rock)	( =		3239 558		315 50		173 32		2694 409		1984 315		121 28		426½ 93		2142 385		310 47		603 103
Saltpetre	. {  Cwt. £		12 22		27 40	•••••	. 63 94		<sup>27</sup> 45		55 65		29 42		94 147		` 50 86		149		41 65
Sarsaparilla	$\cdot \left\{ egin{array}{l} Gallons \ \pounds \end{array}  ight.$	217 137	1148 889	88 72	810 711	112 91	1396 1367	13	2138 2265		1483 1328	24 19	1443,	46 24	860∄ 719	<b>6</b> 1	1280 <del>1</del> 1216	4 2	925 871		756 680
Shale (Kerosene)	. { Tons £	3690 11584		35 <sup>2</sup> 7 10383		8154 21314		4667 14163		12202 34063		11436 29275		10880 24189		17846 38231		35978 79715		22657 47345	
Ship Chandlery	Pkgs. £		177		412 2892	•••••	317 1449		455 3806		282 2246		238 2021		260 1665		423 2531	10 155	455 3142		363 2278
Shooks and Staves (and Casks)	No. Tons Pkgs.	1460 502 853	589 628	100 1099 1973 2961	937 220 607	1103  270 860	170 539 1244	1244  2121	739  205 600	 1538 - 759	 1489 1110	1484 1014	 1274 1161	 2458 1697	861 660	 3294 2044	 1992 1236	2099 1691	828 680	7º39 5194	1419
Silver Skins—	£ Ozs. £ No.	33 <sup>2</sup> 7 780 <sup>2</sup> 7 18880 42185	356	52553 12794 54259	3759	69179 15456 76411	130 32 967	1575 31409 6673 104783	5586	60564 13291 75724		83164 18071 140917		91419 21878 179887	13608 2893 8946	57254 14 13026 191283	52050 11617 10531	38618 <del>1</del> 9024 249976	9106 2000 4422	77065 18 16488 246856	
Horned Cattle	£ No.	46540	381	61387	4081	76251 2558	967	97315 2629	5600	62665 103	898	121679	867	160888	8626	177645 347	10370	222726 238	4255	226710	25754
Horse	£ Bundles			•••••		1068 403	187	1044 9326	 44	26 3124	127	2306	 69	299 2146		105 3657		76 9733	1	20 6010	125
Sheep	TOI.	132	57 881	151	63 700	337 <sup>1</sup>	1865	34100 1570	66o 5	24080 396	1102	15676	869	 15194 657	1364	18304 892	445	34245 456	 15	36153 194	1643
Kangaroo	Direc			5 15		<sup>T</sup>		1761	 61	914	160	352 901		2786		4273		3569		2457	
Pelts	Cwt. £	. 10		· 244 355			·								•••••		•••••		••••		
Opossum	$\left\{\begin{array}{c} \text{Bundles} \\ \text{Pkgs.} \\ \pounds \end{array}\right.$	3 18		 2 15		6 45 -		6 24	5	•••••		•••••		•••••	•••••		•••••				
All other	Bundles No. Pkgs.	3807	r	2755	ı	 { 570		  540-	4	28			бі 	1665 	•••••	1083	23 	611 		1403 	4
Slates	£ No.	1562 	16 7000 . 70	1025	17 2400 44	<sup>2</sup> 95	2500 43	405 	135 14515 , 206	196 	 10000 131	183	180 3500 49	3933	 3500 45	7 <sup>6</sup> 94 	176 16000 160	3240	200 148800 1430	30263	55 25600 320
Slates (Slabs)	Pkgs.								•••••				6  50	•••••	 22 17						•••••
Soap	Cwt.	3024 3652	173	4368 5140	68 106	3410 4110		4738 5610	4	6408 7231	16 22	4735 5264	27 34	7124 8033	57 <sup>1</sup> 84	9127 9574	211 292	7550 7344	185 245	7929 8414	389 569
" Stock	} Cwt. £														•••••		•••••			5643 7400	******
oda (Crystals)	€ Cwt.						1452 676		1005		1034 402		1632 636		2769 1152		1591 689 l		1363 537		808 305

Natural History	Pkgs. £	42 154	57 335	28	97	59 617	<sup>25</sup> 498	55 335	18	554	101	151	186	79 708	47 324	90 892	24 223	318	16 273	25 482	8 148
Brandy {	allons £		132196 69366		110303 59874	r35057 72055			117863 68940		62038		96435 55231		89509 53452		86209 52197		91760 56528		84518 50155
Rum {   G	allons £		29546 4822		18996 3659		27567 4430		13638 3381		12546 3022		13069 2432		17951 3392		19512 3883		21211 4996		27168 6902
1	allons £		38352 11445		34 <sup>1</sup> 55 1 <sup>1</sup> 53 <sup>2</sup>		46185		49985		41486 12700 .		33687 10864		31131 9035		27635 8154		29151 9468		30275 9727
Gin $Gin$	allons		5495		1305		2135		1535		925		1803 659		1897 687	<b>.</b>	1479 587		1243	•••••	1605 569
} G	£ Fallons		2090 1716		493 1489		1289		559 2930		333 878		1041		1364		15464		1476		1197
ી વ	£ Fallons		1361		1290		1085		2284 92		825 408		1055		1176   234		1455		1580 1802		1394 619
Methylated {	£allons		260		 161		5 169		20 334		70 166		309 <del>1</del>		55 250		251		459 491		152 102
Perfumed {	£		594		364		534		655 14876		- 433 15288		460 21686		489		544 44602		894 51480		461 52994
Whiskey $\left\{ \mid G \mid G \mid G \mid G \mid G \mid G \mid G \mid G \mid G \mid $	Hallons   £		9248 3070		10096 3614		9700 3712		6079		6536		9839		33147 15546		19973		22125		21463
Distilled in the Colony	Fallons £	28203 3831		78616 10854		118346 14978		109421		87171 9842		113939		113265 12665		59250 6662		88005 10236		48802 5565	,
All other	Fallons		1923 712	5	1507 676		2055 989		1413 925		1184 599		573 483		2008		3242½ 1359		3014 1292		2683 . 1292
Steam Launches	No.	2				. 3												•••••	<i>.</i>		
[ ]	£ lbs.	618				1050			58238		142504	1600	108784	1680	140198	1256	76852	1176	130546	3606	41888
Starch {	£ lbs.						82244	******	1089		2483	20	1871	24	2389	20 '	1363	21	2127	42 	747
Starch and Blue }	Pkgs.		гзбі	.,	2445		2071											·····•			
Stationery-			1566		3701	•												282	_		
Paper (Printing)	Bales £						359 3713	293 4003	364 4049	458 6472	611 7414	384 4488	623 7620	197 2433	700 8987	412 4486	623 7366	3129	629 7203	503 4722	7969
Paper (Brown and { Wrapping) {	Cwt. £					3990 4313	740 1327	962 <del>1</del> 1373	1901½ 3459	635 <del>4</del> 900	1694 <del>3</del> 3016	370 520	1816 3571	524 675	2061 <del>1</del> 3894	864 1124	2573 <del>2</del> 4857	606 916	2196 3683	827 1225	1460 2815
Paper (Writing )	lbs.						850	•••••	3065 144		1102		4694½ 191		6601 250		6286 272		8378 301		2328
	£ Pkgs.	48	472	105	520											•••••					
ments \ Stationery, Books,	£ Pkgs.	363 44	3989 717	918 40	4321 895	 48	1304	71 688	1874		2295	157	2470	177	2222	212	2324	190	2326	 144	2461
and Periodicals (	£ Pkgs.	249	10937 605	213	15385 635	647 7	26205 886	688 25	38309 1267	705 1.3	48749 1627	2062	44834 1541	1341	35861 1823	2214 37	33397 2672	2718 32	44188 3031	1361 112	51791 3044
Sundries	£		7029	101	7219	. 95	12259	212	18227	, 9ŏ	24880	36	24310	55	27417	297	34621	402	40156	1 367	46635
Stones— Ballast {	Tons					••••		60						•••••							
N S	£ Vo. & Pk.	 27	34	·····• ,				200						•••••							
Stones {	£ Blocks	240	219					1237		2748		 4201		5665		4918		1843		1611	
Building }	Tons £	35		324 819		489 979		 1343		3211		4256		12552		8224		2017		2707	
Grinding	No.	50 44	407		491		588		612		426 261		536		810		945		1039	•••••	870
	£ ·   No.	} 66	236	85	256	 43	256	 51	297	£ 58	}	68	319	57	509	16	515	34	499 52	 56	456 99
Tomb }	Pkgs.	654		380		272		324		501	·····	947		401	162	133	110	275	627	578	1013
Mill }	Ño. £		4		2 11	******		•••••			I 2		2 2 I				120		3		
	æ			• • • • • • • • • • • • • • • • • • • •	l ** !								l	1	1	<u> </u>	<u> </u>				1

		Quantity and Value.	1874.		1875.		· 1876.		1877.		1878.		1879.		1880.		1881.		1882.		1883.	
Articles.			Produce of the Colony.	Other Produce.	Produce of the Colony.	Other Produce.	Produce of the Colony.	Other Produce.	Produce of the Colony.	Other Produce.	Produce of the Colony.	Other Produce.	Produce of the Colony.	Other Produce.	Produce of the Colony.	Other Produce.	Produce of the Colony.	Other Produce.	Produce of the Colony.	Other Produce.	Produce of the Colony.	Othe Produc
Stoves Sugar—	· {	Pkgs. No. £			31 318	68																
Raw	{	Cwt.	•••••	9684		18408	700 900	7000 10954	20 34	9037½ 14006		10046 15608		30431 42309	43 60	39439 <sup>1</sup> 57565	96 204	136322	313 552	16288 24133	72 66	1549
Refined	}	Cwt. £	21143 34037	291 777	49761 80181	3º5 7 <sup>8</sup> 3	104255 <del>1</del> 168147	3974 1083 68	80124 <del>2</del> 137234	1263 <del>1</del> 3235	84072 <del>1</del> 135138	454½ 1185	105278 169819	345½ 819	105204	76 <del>1</del>		146 <del>1</del> 388		1330 2754	39904 60569	38
sundries	{	Bales Pkgs. £	3183 9361	4466 18850	3001 7957	4037 21501	3 3082 7527	4965 24817	2062 9450	70 5675 40204	3402 19284	5694 25940	5301 15708	9543 23600	5148 14195	5339 28488	4892 12821	8895 28535	4920 9110	7°39 29777	6089 15587	642
Sulphur Ore	{	Cwt. £ Cwt.	 63349	 8036	 65641	3357	 73525		 90169	 IO22I	 60035	 1201	  148849	6979	 252826½	32076	195318	31758	150377	11891	220362	105 52 3168
Callow Capioca	{	£ lbs. £	99649	14040	106285	5316	119388	17564	147790	16771	96076 	1942	215854	11098	350587	46329	267177	45282	236271	20789	358914	5661 5942
lea	{	lbs. £	· · · · · · · · · · · · · · · · · · ·	735269 51688		544948 40385		927321 69070		717819 56156	•••••	881307 69389		1073888 76246		1104781 80916		606897 44946		771164 54567		106671 6745
elegraphic Materia	.le {	Pkgs. £	•••••				•••••			<i>.</i>	••••	131 540	*****	97 322		132 675		103 439		266 1142		70
liles (Roofing)	{	No. £					200 5		269 20							•••••				•••••		
imber— Dressed	{	Feet £	5361788 39314	127956 1288	6871900 48656	196873 1561	3515200 22960	<sup>2</sup> 7737 <sup>2</sup> 57	3102029 25664	164345 1511	4096802 35033	408181 4107	4880437 32002	47765 515	2015180	145020	4125896 23569	302196 2854	132894 2565	<sup>2</sup> 5535 408	218517	18500
Undressed	{	Feet £ No.																	5701868 38165	554670 5479	8611237 57775	31800
Spokes and Fell Posts and Rails	- }	£ No.	384652 5349	•••••	271953 3305 		213295		2189 	800 14	740431 4877	202 5					 610	5	1803	 4193	 2701	
Sleepers, Girde and Poles	- U	£ No. £	 221 15	•••••	•••••		 907 2049		 403 1172			 . <i>J</i>				•••••	82	55	841	763 	7105	
Spars, Poles, &c	31	Ño. £			•••••						 30 84	•••••	1866 1790				******			*****	*****	
Treenails	{	No. £ No.	38481 166	 80600	16170	 61960	3250 16 7500		.23000 97 19000		14656 68		18490 105 6700		500c							
Palings Girders	}	£ No.	54950 390	580	54440 414 715	401	7500 52 94	718	144	52675 359	18533 142 	16030 121 	48	70350 438	5600 47	55380 420	4200 32	89	3350 27 	32360 243 	9070 69	1692
Doors, Sashes, a Shutters	nd {	£ No. £	 	······	1990		190	 227 61	 13 13	741 470	 18 15	 96 73	` 86 62	 174 139	 73 48	 88 84	 114 97	 122 85	357 326	 337 262	 110	142
Laths		No. & pks Bdls. No.			•••••					*****		 876	1857	718	150			660		 2194		176
	(1	£	61500	202		107100   60				;		173		66			4	42		422		286

Piles   Topo, and   No.   250   253	Sandalwood	Tons.		16		474		11		54				1		8r		Cwt. 39	<b></b>	9	•••••	14
Shinglem	1	£	1	215	1	915		200		1118		•••••	l	6	l	1254		46		13		13
Shingkan   Shingkan	α - '			F						į.			1	ľ	ŀ	1	!	1		1		
Shing   No.	l spars									1					1	l	1	ı	1		}	
Stocks and Naver.   \$\begin{align*}{c c c c c c c c c c c c c c c c c c c	Shingles	\ <b>I</b> .			,		-	1		1	_				i .	I	1 .	1				1 . 3
Stock and Naves.   Puirs   2317   2318   2390   2300   2						1		1		1 -				1		l .	1		116	1		
Time	Stocks and Navos	Pairs	2317				•	1	_							1		1			,	
Tagsts		£	688								••••										•••••	
Stop	Tin—			0.40						[			,									
Slag	Ingots {				, , ,					9339							151817	57986				
Sings	1 5																			' '		
Stone	$Slag \dots $		ı	1	ł .	i 1								i i			1	1		1		1 6
Stone   Factor   1120	<b>1</b> ~.			1				1 1		1					!		ŀ					, ,
Ore         Cont.         16965         308         401         775         16475         2 2490         21         16975	Stone {		j .	E I	l	1 1				1					· .	l .	1			1 1		
Timware	000					1				i					13646	143	12186	45	12219		8904	5
Books   Book	Ore {					i i						27		••. •••			37492	88			21685	15
Timplate   20	Tinware	Pkgs.	21	65	51					30			33	19		33		74			_97	158
Timplate   Bales	}	£	136	564	509	435	114	462	237		292		138		219		340		762		844	853
Tobacco—  Manufactured {	1 (				•••••		••••			3382	1	271										
Tobacco—   Manufactured	Tinplate							1 ' 1	-	1				. •		)		1		1 1		1 1
Tobaco—  Manufactured {	l (	Trgs.		1 1		3104																
Manufactured         fbs.         2000         386927         1580         397393         1967         444666         274         444464         185         475937         1004         580858         467         4871427         934         453718         216         442907         4978456           Leaf   <	Tobacco		•••••	3034	•••••	7450	•••••	10020	•••••	0900	•••••	455	•••••			/213		9,09	••••	13/41		10249
Leaf   10	1	fbs.	2000	386027	1580	307303	1067	424666	274	144264	185	475037	1004	508058	467	481427	934	453718	216	442997	••••	497883
Leaf	Manufactured	.   £	100											36376			59	31775	32			38466
Cigars	T <sub>eaf</sub> {		·	4608	-		-		••••					67360		31249	196	165057		100671		
Cigars     18.	}		•••••			1650		11125							32						• • • • • •	
Sheepwash   Shee	Cigars		•••••				,	21535	•••••			- '										
Snuff		N "* 1			- 1	!	-	1				T I					•					
Shuff   Shuf	Sheepwash $\langle$			1						1 1	J		i i		,				. 1			
Tortoiseshell { fbs:	gm	1		ł I		! !					- 1	1			i							1
$ \begin{array}{c ccccccccccccccccccccccccccccccccccc$	опин {										- 1			1								
Toys, Fancy Goods, and Perfumery. Pkgs 1972 1961 2272 22524 2925 10 2478 8 2322 31 2884 51 3178 86 3454	Tortoiseshell			5594		4028		5984		3494		3326		5695		4124	,	3768		1654		
and Perfumery	. ,	1	•••••	4291				4286				2111	T I						I			
Turpentine {	Toys, Fancy Goods, §	Pkgs.	·····												- 1							
Turnery and Wood- { Pkgs. 586 791 568 908 478 1400 1451 1281 762 1188 761 1138 502 1119 429 2560 506 3203 503 4807	l' /	Gallona			- 1		1						* 1		1		•	03450	1		•	
Turnery and Wood- ware	Turpentine $\dots$ $\}$			1	- 1	l I					ī		1		- 1							
Ware	Turnery and Wood-	.			1										1							
Turpentine and { Gallons 2841 2082 589		£		1438		1685				- 1		_ 1	776		898	- 1						
$ \begin{array}{c ccccccccccccccccccccccccccccccccccc$	Turpentine and	Gallons		2841								į.		1	- 4	1		1				
Upholstery {     Bales	Varnish (	£				589					1											
$ \begin{array}{c ccccccccccccccccccccccccccccccccccc$		1			}					i				- 1	•	ļ						Į
$ \begin{array}{c ccccccccccccccccccccccccccccccccccc$	Unholator-					- 1	51	- 1	, 102	41	1				1	- 1						
Varnish { Gallons   .	o buonstera.		, ,				1							• 1				302				
Vermicelli, Maca- Pkgs 101 134 211 235 24 339 557 3 620 1016 776 roni, and Tapioca £ 405 339 274 212 292 509 824 444 604 609 100 10	[ }	1 1	,				- 1				- 1		• 1	533	-		• 1					
Vermicelli, Maca- roni, and Tapioca { roni, and Tapioca } and { pkgs	Varnish }					i											- 1		i	2 1	1	
roni, and Tapioca } £ 405 339 274 212 292 509 824 444 614 99 99 Macaroni } £	Vermicelli, Maca-			I						1	Į.				j.		•	· ·				
Vermicelli and { pkgs   pkgs	roni, and Tapioca (	£		- 1		· · ·	4	1			I I		I					- 1	1			
Macaroni		pkgs.	- 1	1	Į.				i	ł	1	-	1	1	- 1	`		- 1	1			
	Macaroni $\c \c \c$	£		- 17		·		. 1			. 1					_				1112		
- ( ±     891     877   19   1276   38   1410   128   1234   29   1286   23   1026   28   1207   170   865   43   987	Vinegar {																					
	- (	at	••••	891		877	19	1276	38	1410	128	1234	29	1286	23	1020	28	1207	170	005	. 43	907
					· i					.	. [	1	- 1			1		i				
	A.S.	·					!	<u>'</u>	<u> </u>	l		<u> </u>			1							

#### EXPORTS-DECENNIAL RETURN-continued.

	Quantity	187	·4·	. 187	5-	187	6.	187	77.	18	, 78 <b>.</b>	18	79-	188	So.	18	81.	188	2.	188	13.
Articles.	and Value.	Produce of the Colony.	Other Produce.	Produce of the Colony.	Other Produce.	Produce of the Colony.	Other Produce.	Produce of the Colony.	Other Produce.	Produce of the Colony.	Other Produce.	Produce of the Colony.	Other Produce.	Produce of the Colony.	Other Produce.	Produce of the Colony.	Other Produce.	Produce of the Colony.	Other Produce.	Produce of the Colony.	Produce. Other
	1		<u> </u>															•		1	
Whalebone $\cdots$ $\left\{ \right.$	Cwt.		52 402		80 1596		<sup>2</sup> 57 1450		16 218		18 270	/	3½ 5		52 <sup>1</sup> 206				19 30		70 1695
Watches and Clocks {	Pkgs.		392		445 2607	••••	591 3869		455 4276		436 3530		416 3545		429 6115		452 6401		472 7209		11977
	ths.		2432		2007			•••••								•••••					276462
Wax (Japan) {	£			••••											262	••••	164				5782
Whiting and Chalk	Casks Pkgs.		251		86				107		99	· · · · · · ·	547		202			*****			173
While and Chark	l i £		150		69		130		71		79		351		195		119		183		166
Wine {	Gallons	5899	53908	5961	51999	6882	50757	10591			41938 23236	17519 6965		27584 7359		22377 7233		22425 7166	50659 31686		
Wine-	£	2963	23196	3271	23463	3240	24294	4502	23070	4910	23230	0903	14030	7339	23032	/-33	-3333		ļ		.,,,,,,
04:17	Gallons							:.										22425 7166	44169 20590	43288 14430	33109 15518
	£ Gallons		,															·	6490		4934
Sparkling	£	******																	11096	,	8680
	Bundles		4089	1	3917			•••••	654	•••••	508		597		1291		2095		2543 <sup>3</sup>		1653 <del>1</del>
Wire (Black)	Tons Bales						418						8765						-343*		
Wife (Diack)	Pkgs.															•••••		• • • • • • • • • • • • • • • • • • • •			
	Ù ½€		11036	1	7209	•••••	,8535		11088		8127 1520		888		343		33210 1280½		. 37881		25176 1236
Wire (Galvanized)	Cwt.								1175	,,,,,,	2247		1243		446		1532		3101		1271
	Pkgs.				43							.'									
Wire (Rope)	Tons.	••••	10																		
· · · · · · · · · · · · · · · · · · ·	E Bales.		506		98		165	1	584		- 89	1	156		192		403		524		
Woolpacks and Bagging	Pkgs.		478		269				21						1570	••••	2724		4120	•••••	
	€ No.		5190		2729		1491		5010		746		1173		1519		3734		4130		27324
Woolpacks																					3812
Wool (Washed and	fbs. 2	20381202		32304254	16557802	1711823		28574793			2030623 140208				12927572 195400	31626937 2234052		35426762 2541584	1481702	3081060	2360721 146640
Scoured)	£ fbs.	1759664		1869960	1 2 22	1656880	299623 4019603			1. 2.5.	1 .		3246650	116450948			5465102		5648460	147419562	2 9116464
(Greasy)	€ .	650763	3 152629				189812		2 111186	2871949	96682	3848970	131719	5276619	201509	4915735		4891507		6517701	
Yellow Metal	Pkgs.& Case		84		170	.1	1519		923	1	93 1373		181 2547		4544		190		312 4238		3 <sup>2</sup> 7 5 <sup>2</sup> 25
(Sheets) Yellow Metal	£ (  Pkgs.		1218		1776	L	26		34		15		67		4544		50		42		, 52
(Nails)	{  £		110		165		141		278		86		303		272		226		184	1,00000	362
Zina	Pkgs.		80		82		365		260		260		429		4.22		427		1386		400
Zine	£ CWL		460	1	649		601		444		437		656		626		581		1652		471
(Spelter)	Tons.	11		18	3  ·	49	9		260		y x	7	15	17	·			1032	1	762	
(~portor)	£	220	······	380		728		100	200	117	30	´  <sup>02</sup>	1 220	343	134			1032	1	/02	1
						<b>!</b> .													] .		1
	J	(	]	t	J	1	}	·	J	1		·	J		١,	· · · · · · · · · · · · · · · · · · ·	1	1	,		,

## IMPORTS AND EXPORTS, IMPORTS.

No. 53.—DECENNIAL RETURN of the Total Value of Imports into the Colony, distinguishing the Countries from whence Imported.

Ī								From Brit	ish Colonies.	,	<del></del> ,				From			
596		Year.	•	From Great Britain.	Victoria.	South. Australia.	Tasmania.	New Zealand.	Queensland.	Other British Possessions.	Total.	Total British Colonies.	From South Sea Islands.	From Fisheries.	United States of America.	From Foreign States.	Total Seaward and Overland.	General Total.
Y				£	£	£	£	£	£	£	£	£	£	£	£	£	£	£
	7 S 77 4	Seaward	•••	4,888,725	896,976	574,421	145,865	233,981	2,213,575	901,623	4,966,441	7	114,188	2;897	233,845	630,824	10,836,920	)
-	1874	" Overland			452,086	•••••			4,733		456,819	5,423,260		••••••		······	456,819	\rightarrow *11,293,739
	1875	Seaward		6,062,226	1,121,107	721,701	167,870	135,480	2,272,065	867,252	5,285,475	} ( , , , , , , )	56,600	5,317.	. 203,539	661,448	12,274,605	)
	1075	" Overland†	•••	•••••	. 945,049	†266,232			4,314		1,215,595	6,501,070	•••••	******	*******		1,215,595	3,490,200
	1876	Seaward		5,763,533	1,139,897	748,285	207,075	258,441	1,981,996	949, <sup>8</sup> 75	5,285,569	) ( own 160 )	32,808	4,400	277,540	637,032	12,000,882	)
i	1870	Overland		•••••	1,246,880	417,421	•••••		7,593	•••••	1,671,894	\$ 6,957,463 <b>}</b>					1,671,894	3,672,776
	1877	Seaward		6,471,780	1,171,278	557,454	374,393	223,482	2,218,334	733,379	5,278,320	7	23,305	2,550	481,565	723,442	12,980,962	)
od and a second	10//	Overland		•••••	1,360,171	253,838	••••••		11,623	********	1,625,632	6,903,952	·	•••••	•••••		1,625,632	} 14,606,594
1	1878	(Seaward	•••	6,658,628	1,539,788	502,486	286,343	245,907	1,803,843	567,278	4,945,645	7	58,127	•••••	622,261	729,373	13,016,034	)
	1070	Overland	•	•	1,357,715	387,205		••••	9,919	,	1,754,839	\\ 6,700,484 \\ \					1,754,839	{ 14,768,873
ļ	_1879	(Seaward		6,749,519	1,300,382	431,882	, 188,064	285,083	1,893,976	648,622	4,748,009	}	43,373		546,630	880,874	12,968,405	)
	,1079	Overland	;		933,999	289,304			7,139		1,230,442	5,978,451		í <b>.</b>			1,230,442	} 14,198,847
	188o	Seaward		6,536,661	1,223,499	447,033	383,106	460,735	1,993,260	539,334	5,046,967	7	42,789	•	387,056	724,435	12,737,908	)
	1000	Overland			963,620	243,374			5,173		1,212,167	\{ 6,259,134 \{ \		•	•••••		1,212,167	} 13,950,075
	1881 .,	Seaward		8,986,838	1,203,659	457,012	481,529	471,911	1,907,157	580,877	5,102,145	7665	44,498		587,865	1,157,018	15,878,364	)
	1001 .,	Overland	•		1,210,931	235,769			84,262		1,530,962	6,633,107		•••••••			1,530,962	17,409,326
	1882	Seaward	•	11,155,917	1,553,125	605,122	614,923	737,204	1,867,040	821,425	6,198,839	?	49,185	••••	886,171	1,265,378	19,555,499	) .
-	1002	Overland		•	1,217,120	412,563			95,957		1,725,640	\\ \frac{7,924,479}{}					1,725,640	21,281,130
	• 88.2	Seaward		10,624,081	1,745,938	436,787	666,399	583,056	2,301,715	704,581	6,438,476	} ( - 0 - (	39,347		922,574	1,177,868	19,202,346	)
	1883	· { Overland			1,266,330	404,322			87,159		1,757,811	8,196,287					1,757,811	} 20,960,157

<sup>\*</sup> Some of the returns of the Overland Trade with Victoria and South Australia are for broken periods, viz., via Albury, from 1 February, via Corowa, Moama, Swan Hill, and Wentworth, from 1 September. cases of hardware and ironmongery, 2,465 packages oilmen's stores, and 2,451 packages sundries, are not given in the return.

## IMPORTS AND EXPORTS—continued. EXPORTS.

No. 54.—DECENNIAL RETURN of the Total Value of Exports from the Colony, distinguishing the Countries to which Exported.

	•	;	То	,			To Britis	sh Colonies.				То	_	To United	То	Total	
,	Year.		Great Britain.	Victoria.	South Australia.	Tasmania.	New Zealand	Queensland.	Other British Colonies.	Total.	Total British Colonies.	South Sea Islands.	To Fisheries.	States of America.	Foreign States.	Seaward and Overland.	General Total.
			£	£	£	£	£	£	£	£	£	£	£	£	£	£	£
-0-,	(Seaward		5,737,066	801,979	157,724	52,127	273,910	1,010,255	413,997	2,709,992	* 6,098,223	85,067	·	165,093	260,154	8,957,372	} #12,345,603
1874	··· { Overland*	···		2,812,477	. 500,044		•	75,710		3,388,231	50,090,223				*******	3,388,231	.5 22,343,003
-0	(Seaward		6,374,503	723,096	80,844	44,274	362,764	1,014,559	395,306	2,620,843	{ 6,838,755 }	43,249		148,125	266,948	9,453,668	13,671,580
1875	Overland			3,546,674	573,388			97,850		4,217,912	50,030,755				•••••	4,217,912	) -3,0,-,3
, 1876	Seaward		5,918,187	748,871	92,171	53,484	480,241	1,036,602	267,669	2,679,038	6,637,018	45,145	******	148,116	255,475	9,045,961	} 13,003,941
1870	··· { Overland		,	3,294,795	577,967			85,218		3,957,980	50,037,010					3,957,980	) -3,3,54-
1877	Seaward	•••	6,018,926	1,028,184	142,411	57,168	489,856	1,435,707	352,458	3,505,784	6,648,564	48,059	···········	108,273	301,997	9,983,039	} 13,125,819
10//	··· Overland			2,869,945	210,414	*******		62,421	••••	3,142,780	50,040,304					3,142,780	) " "
1878	Seaward	•••	5,516,437	1,032,795	98,888	75,453	588,419	1,160,892	332,176	3,288,623	<b>}</b> 6,965,745 <b>}</b>	52,166	•••••	128,805	302,726	9,288,757	} 12,965,879
10,0	··· { Overland	•••		2,661,639	954,754	••••••		60,729	•••••	3,677,122	3,903,743					3,677,122	)
-0	(Seaward		5,148,609	783,107	137,440	82,842	639,051	1,326,657	306,351	3,275,448	\\\\\\\\\\\\\\\\\\\\\\\\\\\\\\\\\\\\\\	44,521		211,206	303,100	8,982,884	3,086,819
1879	··· (Overland			3,394,764	636,171			73,000		4,103,935	\\ \frac{7,379,383}{}					4,103,935	) 23,000,019
1880	(Seaward	٠	7,525,637	754,557	131,675	8r,484	525,174	1,116,611	306,634	2,916,135	7,527,013	52,657		172,648	247,183	10,914,260	} <sub>15,525,138</sub>
1000	Overland	•		3,824,310	698,581			87,987		4,610,878	) 1,521,013					4,610,878	) -5,5-5,-5-
1881	( Seaward	·	7,561,114	823,030	156,760	83,949	427,295	1,465,132	469,219	3,425,385	} <sub>7,189,544</sub> }	59,001		866,962	. 372,882	12,285,344	16,049,503
1001	··· { Overland			3,229,664	298,004			236,491		3,764,159	),,,,,,,,,,,,,,,,,,,,,,,,,,,,,,,,,,,,,,	*******	,			3,764,159	) , , , , , ,
1882	( Seaward		7,309,691	913,611	163,767	85,673	454,853	1,806,374	740,867	4,165,145	8,200,396	53,718		676,598	476,558	12,681,710	16,716,961
1002	Overland			2,867,810	921,427	•••••		246,014		4,035,251	) 5,200,390 }		• • • • • • • • • • • • • • • • • • • •	••• •••		4,035,251	) ""
1080	Seaward		9,884,207	1,214,791	186,531	120,662	358,627	1,744,814	853,108	4,47.8,533	8,409,911	84,328	•••••	872,983	634,589	.15,954,640	19,886,018
1883	Overland			2,955,808	782,552			193,018		3,931,378	5 3,409,911 }		*			3,931,378	)

<sup>\*</sup> Some of the returns of the Overland Trade with Victoria and South Australia are for broken periods, viz., via Albury from I February, and via Corowa and Moama from I September.

#### IMPORTS AND EXPORTS—continued.

#### EXPORTS.

No. 55.—DECENNIAL RETURN of the Total Value of Articles Exported, the Produce or Manufacture of New South Wales, &c., &c.

	Year.				e Produce or New South Wales.	Articles the Manufacture of		<b>T</b> o	tal.	General Total.
<u> </u> 	2 0			Seaward.	Overland.	Seaward.	Overland.	Seaward.	Overland.	
				£	£	£	£	£	£	£
1874		•••		6,784,941	* 3,384,502	2,172,431	* 3,729	8,957,372	* 3,388,231	<b>*</b> 12,345,603
1875	- ***	•••		7,258,022	4,213,874	2,195,646	4,038	9,453,668	4,217,912	13,671,580
1876	•			6,753,485	3,938,468	2,292,476	19,512	9,045,961	3,957,980	13,003,941
1877		***		7,629,476	3,075,282	2,353,563	67,498	9,983,039	3,142,780	13,125,819
1878		•••		7,099,099	3,617,412	2,189,658	59,710	9,288,757	3,677,122	12,965,879
1879	•••		•••	6,704,733	4,070,911	2,278,151	33,024	8,982,884	4,103,935	13,086,819
1880	•••	•••	•••	8,116,784	4,562,998	2,797,476	47,880	10,914,260	4,610,878	15,525,138
1881	•••			9,191,890	3,703,603	3,093,454	60,556	12,285,344	3,764,159	16,049,503
1882	•••	*.* *	•.••	9,251,459	3,957,000	3,430,251	78,251	12,681,710	4,035,251	16,716,961
1883		•••		12,293,417	3,836,450	3,661,223	94,928	15,954,640	3,931,378	19,886,018

<sup>\*</sup> Some of the returns of the Overland Trade with Victoria and South Australia are for broken periods, viz. :—Via Albury from 1 February, and via Corowa and Moama from 1 September.

#### IMPORT OF LIVE STOCK.

No. 56.—DECENNIAL RETURN of LIVE STOCK Imported into the Colony.

·			Descrip	tion of Sto	ck,					Tof	al.	i m
Year.	Horses.	Horne	d Cattle.	She	ep.	Go	ats.	Pi	gs.	Number.	Value.	General Total
	No. £	No.	£	No.	£	No.	£	No.	£		£	£
1874 { Seaward Overland	308 19,397 339 2,742	238	5,5 <sup>6</sup> 7 8,714	3,037	8,273 	63 	191	2	6	3,648 1,834		44,890
$1875 \dots \begin{cases} \text{Seaward} \dots & \dots \\ \text{Overland} \dots & \dots \end{cases}$	224 19,211 551 7,636	241	6,949 23,381	2,643 24,745			31	ı 	5	3,146 27,374	41,601 45,071	86,672
$1876 \dots \begin{cases} Seaward \dots & \dots \\ Overland \dots & \dots \end{cases}$	251 24,587 417 5,172	209 5,711	14,272	18,155 37,672	26,258 31,211		38	4	20 5	18,622 43,804	65,175 69,100	} 134,275
$_{1877}$ $ \begin{cases} \text{Seaward} & \dots \\ \text{Overland} & \dots \end{cases} $	717 16,573 846 12,378	207 3,356	4,828 10,591	1,102 328,960	4,634 157,993		146	22 6	68 12	2,056 333,168	26,249 180,974	} 207,223
$_{1878}$ $\begin{cases} Seaward & \\ Overland & \end{cases}$	237 17,929 555 11,993		6,079 51,200	. 787 495,081	4,421 249,722		34	49 5+	3 <sup>6</sup> 7 56	1,263 500,960	28,830 312,971	341,801
1879 { Seaward Overland	239 12,989 1,283 15,337	67 7,136	9,021 39,663	641 159,482			150		777 144	1,678 168,065	27,548 147,549	} 175,097
1880 { Seaward Overland	262 14,594 772 12,268		1,954	518 81,224	7,342 98,010	52 	104	65 201	250 230	989 85,358	24,244 123,08	} 147,333
$_{1881}$ $ \begin{cases} \text{Seaward} & \dots & \dots \\ \text{Overland} & \dots & \dots \end{cases} $	230 13,537 1,655 26,534	46 9,556	2,749 60,790	978 197,351	30,645 165,766		69 	10 262	56 207	1,272 208,824	47,056 253,297	} .300,353
$_{1882}  \dots \left\{ \begin{matrix} \text{Seaward} & \dots & \dots \\ \text{Overland} & \dots & \dots \end{matrix} \right.$	614 32,433 1,409 30,666	319 5,211	13,555 36,424	2,279 205,259	29,780 160,400	2	20	643 330	699 247	3,857	76,48 <sub>7</sub>	304,224
	1,805 52,287 1,262 32,362	360 3,100	11,983 27,336		72,742 229,507		2	7 284	14 321	6,622 205,755	137,02 289,526	} 426,554

## IMPORTS AND EXPORTS—continued. EXPORT OF LIVE STOCK.

No. 57.—DECENNIAL RETURN of Live Stock Exported—the produce of the Colony.

Year,				De	scription of	Stock.					Tot	al.	
Tout.	Ho	rses.	Horned	l Cattle.	She	ep.	Mu and A		Pig	ŗs.	Number.	Value.	General Total
a	No.	£	No.	£	No.	£	No.	£	No.	£		£	£
$1874 \begin{cases} Seaward \\ Overland \end{cases}$		49,808	2,500 49,064	33,596 369,025	7,079 521,048	5,994 277,344	9	170	4,032 10,164	6,695	15,918 588,459	96,263	
$1875 \begin{cases} \text{Seaward} \\ \text{Overland} \end{cases}$	1,998 4,801	47,651 29,524	3,006 61,667	37,233		6,222	· I	10	3,381 1,446	5,704 1,811	16,715	96,820	{ } 1,191,31
1876 Seaward Overland	1,454 4,353	38,230 32,313	2,518 67,371	37,016		6,559	7	102	2,546 1,149	4,790 1,292	14,653 1,148,921	86,697	} 1,141,17
$^{1877}$ Seaward Overland	1,408 3,739	41,827 42,512	2,851 60,024	34,352 392,942	5,037				981 232	1,738 259	10,277 810,370	81,166 812,953	} 0-1
878 Seaward	1,256 2,423	34,056 32,385	2,205 48,950	41,540 353,680	5,923	3,723			563 340	834 424	994	80,153 654,826	{ 734,97
$1879 \begin{cases} Seaward \\ Overland \end{cases}$	557 1,679	20,092 13,357	2,145 55,905	19,186 385,865	8,070 970,467	7,615	*50 *40	180	5,796 156	10,320	16,618	57,393 858,495	915,88
880 Seaward	780 3,172	27,374 33,817	2,232 83,895	19,468	7,724 1,139,828	3,975	†20 85	62 10	9,977 1,235	13,304	20,733	64,183	{ } 979,06
1881 Seaward Overland	1,379	33,34 <sup>1</sup> 23,5 <sup>2</sup> 7	1,916 53,624	16,582	7,795 1,060,567	5,397	20	235 5	4,737 910	7,289	15,847	62,844	775,31
882 Seaward	1,409	38,043 26,975	1,563 50,574	26,653 255,391	6,929 849,261	5,040	3	50 4	2,891 285	6,311 452	12,795	76,097 667,633	)
883 Seaward	1,392 1,406	41,230	1,716.	22,315	7,803		22	376	844 323	2,024 669	11,777	78,097 726,006	804,10

\* Angora Goats. † 18 Angora Goats included. † Goats included.

Note.—Previous to 1876 the export overland includes a small portion of Live Stock belonging to the adjacent Colonies, but the numbers are unknown.

#### EXPORT OF WOOL.

No. 58.—DECENNIAL RETURN of the Quantity and Value of Wool Exported—the produce of the Colony.

Year.	Seaward.		Overl	land.	Tot	al.
Tour.	Quantity.	Value.	Quantity.	Value.	Quantity.	Value.
	lbs.	£	lbs.	£	lbs.	£
1874	Washed & 22,038,120 scoured Greasy 13,438,843	1,759,664	39,679,961	2,599,698	. 75,156,924	5,010,125
1875	Washed 23,230,425 Greasy 16,418,722	1,869,960	47,885,133	2,990,541	87,534,280	5,651,643
1876 {	Washed 21,711,823 Greasy 25,292,527	1,656,880 1,153,423	11,259,224 42,472,756	794,090 } 1,960,780 }	100,736,330	5,565,173
1877 {	Washed 22,655,077 Greasy 32,081,037	1,686,434 1,428,034	5,919,716 41,494,416	409,242 1,732,328	102,150,246	. 5,256,038
1878 {	Washed 21,083,426 Greasy 34,984,358	1,471,408 1,482,253	21,383,893	1,379,959 1,389,696	111,833,017	5,723,316
1879 {	Washed 23,202,686 Greasy 44,409,933	1,578,944 1,823,781	13,344,079 42,753,752	1,063,284 } 2,025,189 }	123,710,450	6,491,198
1880 {	Washed 22,776,347 Greasy 67,705,821	1,557,890 2,952,217	15,644,537 48,745,127	1,206,116 }	154,871,832	8,040,625
. 1881 {	Washed 22,257,341 Greasy 64,401,172	1,526,074 2,800,628	9,369,596 43,573,397	707,978	139,601,506	7,149,787
1882 {	Washed 22,878,417 Greasy 63,396,005	1,583,090 2,745,333	12,548,345 47,398,415	958,494 2,146,174	146,221,182	7,433,091
1883 {	Washed 29,964,411 Greasy 104,050,751	. 2,180,763 4,490,831	10,777,737 43,368,811	900,297 } 2,026,870 }	188,161,710	9,598,761

1879.—Exported also, in addition to the above, 7,614,490 lbs. of Foreign Wool, of the value of £396,909.

### EXPORT OF TALLOW.

No. 59.—DECENNIAL RETURN of the Quantity and Value of Tallow Exported—the produce of the Colony.

Year.	Seawa	ırd.	Overl	and.	Tot	al.
1 0.07.	Quantity.	Value.	Quantity.	Value.	Quantity.	Value.
1874 1875 1876 1877 1878 1879 1880 1881 1882 1883	cwt. 63,348½ 65,641 73,525 87,158¼ 53,043 142,390 245,900 184,083 145,256	£ 99,649 106,285 119,388 143,084 86,949 207,170 340,844 252,808 229,922 351,915	cwt. *3,705 3,917\frac{1}{4} 4,014 3,010\frac{3}{4} 6,992 6,459 6,926\frac{1}{2} 11,235 5,121 4,781	£ *4,502 5,787 5,446 4,706 9,127 8,684 9,743 14,369 6,349 6,999	cwt. 67,053½ 69,558½ 77,539 90,169 60,035 148,849 252,826½ 195,318 150,377 220,362	£ 104,151 112,072 124,834 147,790 96,076 215,854 359,587 267,177 236,271 358,914

\* Some of the returns of the Overland Trade with Victoria and South Australia are for broken periods, viz, :—Via Albury, from 1st February, and via Corowa and Moama, from 1st September.

# SHIPPING. VESSELS INWARDS.

No. 60.—RETURN showing the Number, Tonnage, and Crews of Vessels Entered at Ports in the Colony, from each Country, in the Year 1883.

					•	Britisl	1.						•		Foreign	i.								Total.				
Countries	Description	W	Vith Carg	oes.		In Ballas	st.		Total.	,	v	Vith Carg	oes.		In Ballas	st.	ľ	Total.		w	ith Cargo	oes.	-	In Ballast	•		Total.	
whence arrived.	of Vessels.	Vessels.	Tons.	Crews.	Vessels.	Tons.	Crews.	Vessels.	Tons.	Crews.	Vessels.	Tons.	Crews.	Vessels.	Tons.	Crews.	Vessels.	Tons.	Crews.	Vessels.	Tons.	Grews.	Vessels.	Tons.	Crews.	Vessels.	Tons.	Crews.
Africa	Sailing	I	498	13	3	1768	. 49	4	2266	62										I	498	13	3	1768	49	4	2266	62
America {	Sailing Steam	19	14055	300 615				19	14055 10284	300 615	3 <sup>1</sup>	25253 19016	427 748				3 <sup>1</sup>	25253 19016		50	39308 29300	727 1363				50 13	39308 29300	727 1363
	Total	25	24339	915				25	24339	915	38	44269	1175				38	44269	1175	63	68608	2090				63	68608	2090
British Columbia	Sailing	10	8393	154				10	8393	154					•••	•••			٠	10	8393	154			•••	10	8393	154
China {	Sailing Steam	6	2779 6842	74 284				6	2779 6842	74 284	r 	368 	12			•••	ı 	368 	12	7 6	3147 6842	86 284				7 6	3147 6842	86 284
	Total	12	9621	358	.:.			12	9621	358	I	368	12				I	368	12	13	9989	370				13	9989	370
Denmark	Sailing										4	2573	53				4	2573	53	4	2573	53				4	2573	53
Fiji {	Sailing Steam	8 22	3300 23186	83 930	5	1532	48 	13	4832 23186	131 930	2	999	20	3	1362 		: :	2361 	50	10 22	4299 23186	103 930	8	2894 	78 	18 22	7193 23186	181 930
	Total	30	26486	1013	5	1532	48	35	28018	1061	2	999	20	,3	1362	30	5	2361	50	32	27485	1033	8	2894	78	40	30379	1111
Fisheries	Sailing	1	237	24				1	237	24					•					I	237	24				ı	237	24
France {	Sailing Steam		1950	41				3	1950	41 	3 15	1840 36191	46 2294			•••	3 15	. 1840 36191	46 2294	6 15	• 3790 36191	87 2294		•••••		6 15	3790 36191	87 2294
	Total	3	1950	41			•••	3	1950	41	18	38031	2340				18	38031	2340	21	39981	2381				21	39981	2381
Germany $\left\{ \right.$	Sailing Steam		 1429	 30			•••		 1429		11	5269 15920	122 337				10	5269 15920	122 337	11	5269 17349	122 367				11	5269 17349	122 367
	Total	1	1429	30				1	1429	30	21	21189	459				21	21189	459	22	22618	489				22	22618	489
Great Britain $\ldots \Big\{$	Sailing Steam	147 93	181987 188890	4235 9190		·		147 93	181987 188890											147 93	181987 188890	4235 9190		•••••		147 93	181987 188890	4235 9190
	Total	240	370877	13425				240	370877	13425								•••		240	370877	13425				240	370877	13425
Hong Kong	Steam	31	35697	1449			•••	3 r	35697	1449										31	35697	1449		_:		31	35697	1449
India $\left\{ \right.$	Sailing Steam	1 2	1349 2511	23 56			·	1 2	1349 2511	23 56		462 	14 				r 	462	14 	2	1811 2511	37 56		·····		2 2	1811 2511	37. 56
_	Total	3	3860	79		•••		3	3860	79	r	462	14			•••		462	14	4	4322	93				4	4322	93
Java	Sailing	1	549	13		]	•••	1	549	13	3	1920	44				3	1920	44	4	2469	57				4	2469	57

#### SHIPPING—continued.

#### VESSELS INWARDS—continued.

No. 60 (continued).—RETURN showing the Number, Tonnage, and Crews of Vessels Entered at Ports in the Colony, from each Country, in the Year 1883—continued.

, .	1				<del></del>	British	), ·		<del></del>				•		Foreign	1.								Total.				H
Countries	Description	v	Vith Care	goes.		In Ballas	st.		Total.		V	Vith Carg	oes.		In Ballas	st.	,	Total.		w	ith Cargo	es.		In Ballast.			Total.	
whence arrived.	of Vessels.	Vessels.	Tons.	Crews.	Vessels.	Tons.	Crews.	Vessels.	Tons.	Crews.	Vessels.	Tons.	Crews.	Vessels.	Tons.	Crews.	Vessels.	Tons.	Crews.	Vessels.	Tons.	Crews.	Vessels.	Tons.	Crews.	Vessels.	Tons.	Crews.
. Japan	Sailing	2	632	20				2	632	20		٠								2	632	20				2	632	20
Mauritius	Sailing	7	2149	69				7	2149	69	I	309	12	1	462	11	2	77 I	23	8	2458	18	I	462	II	9	2920	92
New Caledonia {	Sailing Steam	11		100 325	31	9654 	278	42 10	12994 7500	37 <sup>8</sup> 3 <sup>2</sup> 5	1 26	- 158 44746	6 3300	2	918	29 	3 26	1076 44746	35 3300	12 36	3498 52246	106 3625	33	10572	307	45 36	14070 52246	413 3625
	Total	21	10840	425	31	9654	278	52	20494	703	27	44904	3306	2	918	29	29	45822	3,335	48	55744	3731	33	10572	307	81	66316	4038
New Zealand $\dots$	Sailing Steam	148 59		1272 2939	65 1	29051 2095	718 33	213 60	71641 65225	1990 2972	. 3	989 	<sup>2</sup> 5	8	37 <sup>8</sup> 5	85 	1 I	4774 		151 59	43579 63130	1297 2939	73 1	32836 2095	803 33	224 60	76415 65225	2100 2972
,	Total	207	105720	4211	66	31146	751	273	136866	4962	3	989	25	8	37 <sup>8</sup> 5	85	11	4774	110	210	106709	4236	74	34931	836	284	141640	5072
Norway	Sailing										4	2527	51				4	2527	51	4	2527	51				4	2527	51
Philippine Islands	Sailing	ا—— ا	683	26				3	683	26	1	543	15				. а	543	15	4	1226	41				4	1226	41
Queensland $\dots$ {	Sailing Steam	7 <sup>2</sup> 369	17407 179538		114	49576 13389	1202,	186 385	66983 192927	1809 11542		664		2	1337 	23 	3	2001	36 	73 369	18071 179538	620 10950	116 16	50913 13389	1225 592	189 385	68984 192927	1845 11542
	Total	441	196945	11557	130	62965	1794	571	259910	13351	Ţ	664	13	2	1337	23	3	2001	36	442	197609	11570	132	64302	1817	574	261911	13387
Rio de Janeiro	Sailing				I	1183	19	I	1183	19													I	1183	19	r	1183	19
South Australia {	Sailing Steam	58 61	26552 56253	695 2042	25 14	21441	443 37°	83 75		1138 2412		6750 	. 145	10	7526 	133	2I 	14276	278 	61 61	33302 56253	840 2040	35 14	28967 13137	576 370	104 75	62269 69390	1416 2412
	Total	119	82805	2737	39	34578	813	. 1 58	117383	3550	11	6750	145	10	7526	133	21	14276	278	130	89555	2880	49	42104	946	179	131659	3828
South Sea Islands	Sailing	23	3376	178				_23	3376	178	2	416	24				. 2	416	24	<sup>2</sup> 5	3792	202				25	3792	202
Tasmania {	Sailing Steam	70 85			. 4 . I	2318 1501	54 24	74 86	17185 49203	636 2263	2	1195	 	2	716	16 	4		 	7 <sup>2</sup> 85	16062 47702	·611 2239	6	3º34 1501	70 24	78 86	19096 49203	681 2263
·	Total	<sub>155</sub>	62569	2821	5	3819	78	160	66388	2899	2	1195	29	2	716	16	4	1911	45	157	63764	2850	7	4335	94	164	68299	2944
	Sailing Steam	36 504	11749 417009	333 16983	76 117	70811 105625	1315 3279	112 621	82560 522634	1648 20262	7 1	3506 517	8 <sub>5</sub>	4I 2I	34601 10857	57° 463	48	38107	i—	43 505	15255 417526	418 17005.	117	105412	1885 3742	160 643	\	2303 20747
	Total	540	428758	17316	193	176436	4594	733	605194	21910	8	4023	•107	62	45458	1033	70	49481	1140		432781	<del></del>	255	221894	5627	803	654675	23050
Total $\left\{ \right.$	Sailing Steam	1249		48032	149	187334 135747	4298		1175718	52330	89 59	55741 116390	6701	69	50707	463	158 80	106448	7164	1308	394183 1156361	<u>54733 </u>	393 170	238041 146604		1478	632224	15008 59494
General Total		1876	1378413	56874	473	323081	8424	23491	1701494	65298	148	172131	7844	90	6156.4	1360	238	233695	9204	2024	1550544	04718	563	384645	9784	2587	1935189	74502

#### ${\bf SHIPPING--} continued.$

#### VESSELS INWARDS—NATIONALITY.

No. 61.—RETURN showing the Number, Tonnage, and Crews of Vessels of each Nation entered at Ports in the Colony, in the Year 1883.

	[					Entered.	•			
Nationality of Vessels.	Description .of	,	With Cargoes.			In Ballast.			Total.	
	Vessels.	Vessels.	Tons.	Crews.	Vessels.	Tons.	Crews.	Vessels:	Tons.	Crews.
British	Sailing Steam	212 256	215,542 311,926	5,039 14,928	, 145 44	122,092 46,520	2,432 1,624	357 300	337,634 358,446	7,471 16,552
	1	468	527,468	19,967	189	168,612	4,056	657	696,080	24,023
British Possessions	Sailing Steam	415 993	122,900 728,045	3,803 33,104	179 105	65,242 89,227	1,694 2,674	594 1,098	188,142 817,272	5,497 35,778
	<u> </u>	1,408	850,945	36,907	284	154,469	4,368	1,692	1,005,414	41,275
American	Sailing	31 7	26,106 19,016	426 748	34	31,193	477	65 7	57,299 19,016	903 748
		38	45,122	1,174	34	31,193	477	72	76,315	1,651
French	Sailing Steam	12 41	5,730 80,937	151 5,594	13	5,154	148	25 41	10,884 80,937	- 299 5,594
-		53	86,667	5,745	13	5,154	148	66	· 91,821	5,893
German	Sailing Steam	23	10,559 16,437	277 359	9 21	5,440 10,857	106 463	32 32	15,999 27,294	383 822
		. 34	26,996	636	30	16,297	569	64	43,293	1,205
Dutch Swedish Danish Norwegian Austrian	. Sailing	2 2 4 14 1	1,287 824 1,916 8,489 830	28 23 46 174 18	2 1  7 3	1,333 1,099  4,695 1,793	26 18  87 35	4 3 4 21 4	2,620 1,923 1,916 13,184 2,623	54 41 46 261 53
Total	Sailing . Steam	716 1,308	394,183 1,156,361	9,985 54,733	393 170	238,041 146,604	5,023 4,761	1,109 1,478	632,224 1,302,965	15,008 59,494
General Total		2,024	1,550,544	64,718	563	384,645	9,784	2,587	1,935,189	74,502

#### VESSELS INWARDS.—PORTS AT WHICH ENTERED.

No. 62.—RETURN showing the Total Number, Tonnage, and Crews of Vessels entered at each Port in the Colony, in the Year 1883.

						British	ì.							;	Fore	gn.			,					Total.				
Names of	ption ssels.	Wi	th Car	goes.	I	n Balla	st.		Total.		 	With Cargo		In	Ball	ast.		Total.		Wi	th Carg	roes.	I	n Balla	st.		Total.	
Ports.	Description of Vessels.	Vessels.	Tons.	Crews.	Vessels.	Tons.	Crews.	Vessels.	Tons	Crews.	Vessels.	Tons.	Crews.	Vessels.	Tons.	Crews.	Vessels.	Tons.	Crews.	Vessels.	Tons.	Crews.	Vessels.	Tons.	Crews.	Vessels.	Tons.	Crews.
Sydney {	Sailing Steam		258155 839769	6898				455 981	258155 839769	6898		46798 115873					75 58	46798 115873			304953 955642			 	::	530 1039	304953 955642	
	1	1436	1097924	47336				1436	1097924	47336	133	162671	7645	$ \cdot\cdot $		··-	133	162671	7645	1569	1260595	54981				1569	1260595	54981
Newcastle {	Sailing Steam		80175 187926			184566 134042			264741 321968			8943 517			0407 10340						89118 188443			234973 144382			324091 332825	
-		385	268101	8732	457	318608	8233	842	586709	26965	15	9460	199	88	30747	1327	103	70207	1526	400	277561	8931	545	379355	9560	945	656916	18491
Grafton	Sailing	1	112	6	1	90	6	2	202	12				$\left[ \overline{\cdots} \right]$		-				1	112	6	1	90	6	2	202	12
Tweed River	Steam	34	3387	320	1	90	9	35	3477	329					••					34	3387	320	1	90	9	35	3477	329
Eden	,,	20	8889	480	1	223	20	21	9112	500					•••					20	<b>8889</b>	480	1	223	20	21	9112	500
	Sailing Steam	::			9	2678 1392		9 4	2678 1392	81 75				1 1	300 517	10 23	1	300 517	10 23				10 5			10 5	2978 1909	
					13	4070	156	13	4070	156			·	2,	817	33	2	817	33	••			15	4887	189	15	4887	189
Total {	Sailing Steam	627 1249	338442 1039971			187334 135747			525776 1175718		. 89 59	55741 116390	1143 6701	69 5 21 1	50707 10857	897 463	158 80	106448 127247	2040 7164	716 1308	394183 1156361			238041 146604			632224 1302965	
General Total		1876	1378113	56874	473	323081	8424	2349	1701494	65298	148	172131	7844	90 (	31564	136v	238	233695	9204	2024	1550544	64718	563	384645	9784	2587	1935189	74502

#### VESSELS INWARDS.

No. 63.—DECENNIAL RETURN of the Number and Tonnage of Vessels Entered Inwards.

	From						Fron	ı Brit	tish Cele	nies.						F	rom	Τ.~	om		rom - lited		rom		
Year.	Great Britain.	Vic	etoria.	Aus	outh tralia.	Tasr	nania.		New aland.		estern stralia.	Que	ensland.	Br	ther itish essions		th Sea ands.		eries.		ates of erica.		reign ates.		otal.
1874 1875 1876 1877 1878 1879 1880 1881 1882 1883	No. Tous. 89 86380 141 150071 120 128523 151 170349 145 173708 143 1183590 207 299220 257 374299 240 370377	397 836 811 891 903 843 743 794 731	Tons. 429204 405219 394545 443076 486985 466983 460851 530278 561660 654675	201	79690 84612 70116 88219 80657	72 84 105 118 125 116 124 128 161	27347 32944 31736 37104 35109 45274 43762 65243	466 397 361 436 428 289 269	180867 123344	No. 2 1 1 1 1	Tons. 1699 1320 89  181 	No. 332 402 404 428 407 385 376 370 438 574	138015 134667 139198 142327 141568 144623	No. 52 56 79 37 55 60 67 56 87 95	Tons. 25816 21233 42234 20984 38167 41829 46238 49406 71025 81757	No. 35 26 40 42 31 43 40 65 32 25	Tons. 5792 6980 9760 11844 9349 8039 6894 18911 5152 3792	No. 1 2 1 1	Tons. 219 591 411 286 315 237	No. 22 36 27 35 46 43 31 36 61 63	Tons. 22050 36845 41781 43701 58479 52366 41673 49364 68334 68608	132 100 129 122 148 118 160 153	58154 54643 38397 54723 56702 77369 76306 100180	2469 2391 2108 2254 2437	Tons. 1016369 1109086 1074425 1136206 1267374 1268377 1242458 1456239 1686620 1935189

#### SHIPPING--continued.

#### VESSELS OUTWARDS.

No. 64.—RETURN showing the Total Number, Tonnage, and Crews of Vessels Cleared at each Port in the Colony, in the Year 1883.

			1			:		British.								F	oreigi	1.		_		1.				Total.				
Countr	ries		Description of	,	With Cargo	oes.	I	n Ballası	t.		Total.			With Car	goes.	Ir	Balla	st.		Total.	•		With Cargo	es.		In Ballas	t.		Total.	
to which de	eparted	1.	Vessels.	Vessels.	Tons.	Crews.	Vessels.	Tons.	Crews.	Vessels.	Tons.	Crews.	Vessels.	Tons.	Crews.	Vessels.	Tons.	Crews.	Vessels.	Tons.	Crews.	Vessels.	Tons.	Crews.	Vessels.	Tons.	Crews.	Vessels.	Tons.	Crews.
Africa			Sailing	I	332	8	ľ	332	8	2	664	16							1			1	332	8	ı	332	8	2	664	16
America	•••	{	Sailing Steam	101	129361 14205	2418 756	3	1764 	44	104	131125	2462 756	24 6	23665	-359 613	1	609	8	25 6	24274 12844	367 613	125	153026 27049	2777 1369	4	2373	52	129	155399 27049	2829 1369
			Total	110	143566	3174	3	1764	44	113	145330	3218	30	36509	972	I	609	8	31	37118	980	140	180075	4146	4	2373	52	144	182448	4198
Bankok			Sailing	2	1073	24				2	1073	24	I	583	11				ı	583	11	3	1656	35	·			3	1656	35
Belgium		{	Sailing Steam	1	901 1964	25 43				1	901 1964	25 43	2	 3270	 59				2	3270		1 3	901 5234	25 102		:::		1 3	901 5234	25 102
			Total	2	2865	68				2	2865	68	. 2	3270	59		···		2	3270	59	4	6135	127				4	6135	127
Buenos Ayres	•••	·	Sailing	•••				•••				·	2	939	22			···.	2	939	22	2	939	22		:		2	939	22
Ceylon	•••	•••	Sailing	2	2291	40		•••		2	2291	40										2	2291	40				2	2291	40
Chili	•••	•••	Sailing	3r	25935	514	I	754	14	32	26689	528	9	5702	117	I	1429	31	10	7131	148	40	31637	631	2	2183	45	42	33820	676
China		{	Sailing Steam	16 5	9161 5388	219 214		•••		16 5	9161 5388	219		5864	127				11	5864	127	27 5	15025 5388	346 214			,	27 5	15025 5388	346 214
			Total	21	14549	433				21	14549	433	II	5864	127				11	5864	127	32	20413	560				32	20413	560
Fiji		{	Sailing Steam	2 I 2 I	6618 20577	189 776	3	3 <u>7</u> ,6	24	24 21	6994 20577	213 776	6	2727	64				6	2727	64	27 21	9345 20577	253 776	3	376 	24	30	9721 20577	277 776
•			Total	42	27195	965	3	376	24	45	27571	989	6	2727	64				6	2727	64	48	29922	1029	3	376	24		30298	1053
Fisheries	•••	•••	Sailing	1	237	24				I	237	24	1	314	29				I	314	29	2	551	53		•••		2	551	53
France	•••	•••	Steam	•••									11	28708	1851				ıı	28708	1851	11	28708	1851				I I	28708	1851
Great Britain	•••	{	Sailing Steam	59 70	68078 1 <b>5</b> 3459	1496 7908				59 70	68078 153459	1496 7908	ı 	759 					ĭ	759	11	60 70	688 <sub>37</sub> 153459	1507 7908				60 70	688 <sub>37</sub> 153459	1507 7908
			Total	129	221537	9404				129	221537	9404	I	759	11				I	759	II	130	222296	9415			,	130	222296	9415
Guam	•••	•••	Sailing	2	1111	27	1	12	5	3	1123	32			•••	•						2	1111	27	I	12	5	3	1123	32
Holland	•••	•••	Sailing	3	3285	59			•••	3	3285	59	4	2445	48				4	2445	48	7	5730	107		•••		7	5730	107

VESSELS OUTWARDS—continued.

No. 64 (continued)—RETURN showing the Total Number, Tonnage, and Crews of Vessels Cleared at each Port in the Colony, in the Year 1883—continued.

ı	,	****	<u></u>						British.								F	oreign							,		Total.				
	Coun	tries		Description	V	Vith Cargo	es.	1	n Ballast	b.		Total.		v	Vith Carg	oes.	I	ı Balla	st.		Total.		,	With Cargo	es.	] :	In Ballas	t.		Total.	ļ
	to which	departed	l•,	of Vessels.	Vessels.	Tons.	Crews.	Vessels.	Tons.	Crews.	Vessels.	Tons.	Crews.	Vessels.	Tons.	Crews.	Vessels.	Tons.	Crews.	Vessels.	Tons.	Crews.	Vessels.	Tons.	Crews.	Vessels.	Tons.	Crews.	Vessels.	Tons.	Crews.
596-	Hong Kong	•••	{	Sailing Steam	11 57	. 7255 68859	145 2674				11 57	7255 68859	145 2674	31	28633 	437				31	28633 	437	42 57	35888 68859	582 2674	: 			42 57	35888 68859	582 2674
Ż				Total	68	76114	2819.				68	76114	2819	31	28633	437	;			31	28633	437	99	104747	3256				99	104747	3256
	Honolulu		•••	Sailing	4	3226	60				4	3226	60	5	2746	49	•			5	2746	49	9	5972	109		•••		9	5972	109
	India	•••	{	,, Steam	2.5 2	30781 3044	557 64	3	4980	95	28 2	35761 3044	652 64	· I	1537	 36	I	1429		I 2	1429 2817	26 42	<sup>25</sup>	30781 4581	557 100	4	6409 1280	121 26	29 4	37190 5861	678 126
				Total	27	33825	. 621	3	4980	95	30	38805	716	I	1537	36	2	2709	52	3_	4246	88	2,8	35362	657	_ 5	7689	147	33	43051	804
	Japan	••• ,		Sailing	4	2879	60			·	4	2879	60	I	619	14				ı	619	14	5_	3498	74		•••		5_	. ,3498	74
	Java	•••	{	;; Steam	14	9955 25813	208 1093				14 15	9955 25813	208 1093	16	9783 1005	179	2	3323	71 	18	13106 1005	250 20	30 16	19738 26818	3 <sup>8</sup> 7	2 	3323	71 	32 16	23061 26818	458 1113
				Total	29	35768	1301				29	35768	1301	17	10788	199	2	3323	71	19	14111	270	46	46556	1500	2	3,323	71	48	49879	.1571
	Manila	•••	{	Sailing Steam	9 2	8050 3472	161 67				9 2	8050 3472	161 67	18	13860	231				18	138 <u>6</u> 0 	231	27 2	21910 3472	392 67				27 2	21910 3472	392 67
				Total	11	11522	228				11	11522	228	18	13860	231				18	13860	231	29	25382	459		•••		29	25382	459
	Mauritius			Sailing	6	2830	74				6	2830	74	4	1276	43				4	1276	43	10	4106	. 117	• • • •			10	4106	117
e confession	Mexico	•••	•••	,,	4	4182	67				4	4182	67	I	693	13				I	693	13	5	4 <sup>8</sup> 75	80				5	4875	80
	New Caledon	nia	{	,, Steam	44 17	13215 14703	382 588				44 17	13215 14703	382 588	1 27	505 45604	13 3461	:			1 27	505 45604	13 3461	45 44	13720 60307	395 4049				45 44	13720 60307	395 4049
	•			Total	6:	27918	970				61	27918	970	28	46109	3474				28	46109	3474	89	74027	4444				89	74027	4444
	New Zealand	L,	{	,, Steam	214 85	86672 96831	2145 4393	5	1519	39 	219 85	88191 96831	2184 4393	3	1037	25 		283 	8	4	1320	33	217 85	87709 96831	2170 4393	6 	1802	47 	223 85	89511 96831	2217 4393
ı				Total	299	183503	6538	5	1519	39	304	185022	6577	3	1037	25	ı	283	8	4	1320	33	302	184540	6563	6	1802	47	308	186342	6610
ļ	Norfolk Islan	ıd	····	Sailing	I	46	4				7	46	4						·				I	46	· 4				I	46	4
"	Peru	***	{	Sailing Steam		3099	72					3099	72	5	2613 1792	6'i 33				5	2613 1792	61 33	10	5712 1792	133 33	•			10	. 5712 1792	133 33
					5	3099	72		• •••		5	3099	72	6	4405	94				6	4405	94	11	7504	166				11	7504	166

#### SHIPPING—continued.

#### VESSELS OUTWARDS - continued.

No. 64 (continued)—RETURN showing the Total Number, Tonnage, and Crews of Vessels Cleared at each Port in the Colony, in the Year 1883—continued.

			<u> </u>		-		British.								F	oreign.							*		Total.		-		
Countries to which departed.		Description	V	With Cargo	es.	]	n Ballas	t.		Total.		1	Vith Carg	oes.	Ir	Balla	st.		Total.			With Cargo	es.	] ;	In Ballas	t.		Total.	
to which departed.		Vessels.	Vessels.	Tons.	Crews.	Vessels.	Tons.	Crews.	Vessels.	Tons.	Crews.	Vessels.	Tons.	Crews.	Vessels.	Tons.	Crews.	Vesse's.	Tons.	Crews.	Vessels.	Tons.	Crews.	Vessels.	Tons.	Crews.	Vessels.	Tons.	Crews.
Port Darwin	{	Sailing Steam	I	1390	 46		21	4	ı	1390											 I		 46	ı	21	4	I	21 1390	4
		Total	I	. 1390	46	I	21	4	2	1411	50									···	ī	1390	46	r	21	4	2	1411	5
Queensland	{	Sailing Steam	158 382	33605 183801	1115	19	2494 360	109 36	177 386	36099 184161	1224 11150	2	878	18 				2	878 	18 	160 382	34483 183801	1133	19	2494 360	109 36	179 386	36977 184161	124
		Total	540	217406	12229	23	2854	145	563	220260	12374	2	878	18				2	878	18	542	218284	12247	23	2854	145	565	221138	1239
Singapore	{	Sailing Steam	3. 7	2848 11428					3 7	2848 11428		6 1	4099 1478	74 27				6	4099 1478	74 27	9	6947 12906	130 264				9 8	6947 12906	13
		Total	10	14276	293		٠		10	14276	293	7	5577	101	•••			7	5577	101	17	19853	394	•••			17	19853	39
South Australia	{	Sailing Steam	77 80	29673 72884	805 2383	2 I	54 876	11 29	79 81	29727 73760	816 2412	2 I	1200 517	2 I 2 I	1	652	14	3	1852 517	35 21	79 81	30873 73401	826 2404	3	706 876	25 29	8 <sub>2</sub> 8 <sub>2</sub>	3 <sup>1</sup> 579 74 <sup>2</sup> 77	8 <sub>5</sub>
•		Total	157	102557	3188	3	930	40	160	103487	3228	3	1717	42	1	652	14	4	2369	56	160	104274	3230	4	1582	54	164	105856	328
South Sea Islands		Sailing	27	6345	236			:	27	6345	236	19	6204	176		1600	40	23	7804	216	46	12549	412	4	1600	,40	50	14149	45
Sumatra	•••	Sailing	3	1995	42				3	1995	42	2	1063	22	•••	<u></u>		2	1063	22	5	3058	64	•••	•••		5	3058	6
Tasmania	{	Sailing Steam	40 104	8872 61925	237 3080	9	1080		49 104	9952 61925	3 <sup>8</sup> 7 3080			•••			•••				40 104	8872 61925	337 3080	9	1080	50	49 104	9952 61925	38 308
		Total	144	70797	3317	9	1080	50	153	71877	3467								,	•••	144	70797	3417	9	1080	50	153	71877	346
Victoria	{	Sailing Steam	51 639	20356 546533	5 <sup>2</sup> 7 20530	7	973 1276	48 46	58 640	21329 547809		3 24	1612 12408	45 529				3 24	1612 12408	45 529	54 663	21968 558941	572 21059	7	973 1276	48 46	61 664	22941 560217	62 2110
		Total	690	566889	21057	8	2249	94	698	569138	21151	27	14020	574				27	14020	574	717	580909	21631	8	2249	94	725	583158	2172
Western Australia		Sailing	10	3668	101	I	379	9	11	4047	110			•••	•••						10	3668	ioi		379	9	11	4047	11
Total	{	Sailing Steam	950 1497	527935 1286267	12197 55966	56 6	14738 2512		1006 1503	542673 1288788	12657 56077		119819 109163	2209 6650	II	9325 1280	198 26	189 76	129144		1128	647754 1395439	14406 62616	6 <sub>7</sub>	24063 3792		 1195 1579	671817 1399231	1506 6275
General Total	•••	• ••••	2447	1814211	68163	62	17250	57 <sup>I</sup>	2509	1831461	68734	253	228982	8859	12	10605	234	165	239587	9083	2700	2043193	77022	74	27855		—––		├

#### SHIPPING—continued.

#### VESSELS OUTWARDS.—Nationality.

No. 65.—RETURN showing the Number, Tonnage, and Crews of Vessels of Each Nation Cleared at Ports in the Colony, in the Year 1883.

											Cleared.				
Natio	nality	of Ve	sels.		Description of Vessels	1		With Cargoes			In Ballast.			Total.	
	,						Vessels.	Tons.	Crews.	Vessels.	Tons.	Crews.	Vessels.	Tons.	Crews.
British			,	{	Sailing Steam		365 309	341,481 383,146	6,956 17,116	8 5	7,782 1,236	164 65	373 314	349,263 384,382	7,120 17,181
							674	724,627	24,072	13	9,018	229	687	733,645	24,301
British Pos	session	s	<u>.</u>	{	Sailing Steam	::	585 1,188	186,454 903,130	5,241 38,850	48	6,956 1,276	296 46	633 1,189	193,410 904,406	5,537 38,896
							1,773	1,089,584	44,091	49	8,232	342	1,822	1,097,816	44,433
American	:.	::	••	{	Sailing Steam		71 6	63,123 12,844	995 613				71 6	63,123 12,844	995 613
							77	75,967	1,608				77	75,967	1,608
French	••			{	Sailing Steam		24 39	11,447 75,317	298 5,332	1	394		25 39	11,841 75,317	308 5,332
							63	86,764	5,630	. 1	394	10	64	87,158	5,640
German				{	Sailing Steam	::	43 30	20,451 21,002	455 705	8 1	7,996 1,280	166 26	51 31	28,447 22,282	621 731
							73	41,453	1,160	9	9,276	192	82	50,729	1,352
Dutch	••	••	••	••	Sailing		4	2,620	41			• • • • •	4	2,620	41
Swedish	•••	•		• •	,,		7	4,122	81				7	4,122	81
Norwegian	••	••	••	• •	"	]	23	14,017	262	1	652	14	24	14,669	276
Austrian	••	••	••	••	"	ا	5	3,453	62	····			5	3,453	62
Peruvian	•• .	••	••		,,		• • • •		• • • •	1	283	8	1	283	8
Russian	••	••	••		,,		1	586	15				1	586	15
	Total	••	••	{	Sailing Steam		1,128 1,572	647,754 1,395,439	14,406 62,616	67 7	24,063 3,792	· 658	1,195 1,579	671,817 1,399,231	15,064 62,753
	Ge	neral	Total			.	2,700	2,043,193	77,022	74	27,855	795	2,774	2,071,048	77,817

#### VESSELS OUTWARDS.—Cleared at Ports.

No. 66.—RETURN showing the Total Number, Tonnage, and Crews of Vessels Cleared at each Port in the Colony, in the Year 1883.

					-						шу,		00				٠٠.	,											_
							Britis	h.							F	oreig	m.								Tota	1.			
Names of Ports.	De	tion	Wit	th Carg	goes.	In	Balla	st.		Total		Wi	th Car	goes.	In	Balla	ast.		Total		Wi	th Car	goes.	]	n Balla	ıst.		Total	l <b>.</b>
ivalites of Topis.	Vess	of sels.	Vessels.	Tons.	Crews.	Vessels.	Tons.	Crews.	Vessels.	Tons.	Crews.	Vessels.	Tons.	Crews.	Vessels.	Tons.	Crews.	Vessels.	Tons.	Crews.	Vessels.	Tons.	Crews.	Vessels.	Tons.	Crews.	Vessels.	Tons.	Crews.
Sydney		iling eam.	272 929	172775 795686	4125 38408	54 2	14333 2152	444 75	326 931	187108 797838	4569 38483		29122 92480	654 6042	10	8863	187	65 48	37985 92480	841 6042		201897 888166	4779 44450	64 2	23196 2152	631 75			
*		ŀ	1201	968461	42533	56	16485	519 	1257	984946	43052	103	121602	6696	10	8863	187	113	130465	6883	1304	1090063	49229	66	25348	706	1370	1115411	49935
Newcastle		iling eam.	656 497	350020 468226	7901 16206	2	405 	16		350425 468226			90397 16166	1545 585	1	462 1280	11 26	123 27	90859 17446	1556 611	778 523	440417 484392			867 1280	27 26		441284 485672	
		[	1153	818246	24107	2	405	16	1155	818651	24123	148	106563	2130	2	1742	37	150	108305	2167	1301	924809	26237	4	2147	53	1305	926956	26290
Grafton		iling am.	4		26 	 				469	26 				 							469 	26 					469	26
			4	469	26		••		4	469	26	<u></u>		••		<u></u>	. • •	••		••	4	469	26				4	469	26
Tweed River .	. Ste	eam.	31	3008	287	. 4	360	36	35	3368	323	<u>.</u>						••		:	31	3008	287	4	360	36	35	3368	323
Eden		iling eam.	 31	16678	920	  -:-		• • •		16678	920		••					::			31	16678	920				 31	16678	920
		ļ	31	16678	920		•••	• •	31	16678	920	• •									31	16678	920			••	.31	16678	920
Wollongong		iling eam.	18 9	4671 2678	145 145		::		18 9	4671 2678	145 145	1 1	300 517	10 23		::		1	300 517	10 23	19 10	4971 3195	155 168		::		19 10		
			27	7349	290		<u></u>	<u></u>	27	7349	. 290	_2	817	33	-	•••	•	2	817	33	29	8166	323				29	8166	323
Total	Sai Ste	iling eam.	950 1497	527935 1286276	12197 55966	56 6	14738 2512	460 111	1006 1503	542673 1288788	12657 56077	178 75	119819 109163	2209 6650	11 1	9325 1280	198 26	189 76	129144 110 <del>14</del> 3	2407 6676	1128 1572	647754 1395439	14406 62616	67 7	24063 3792		1195 1579	671817 1399231	
General Tota	ս		2447	1814211	68163	62	17250	571	2509	1831461	68734	253	228982	8859	12	10605	224	265	239587	9083	2700	2043193	77022	74	27855	795	2774	2071048	77817

#### SHIPPING-continued.

VESSELS OUTWARDS.
No. 67.—DECENNIAL RETURN of the Number and Tonnage of Vessels Entered Outwards.

	·							T	o Bri	tish Col	nies					-	m.	-		То	To		
Year.		Great itain.	Vic	etoria.		uth tralia.	Tasn	nania.		New aland.		stern tralia.	Queens- land.	) )	Other British sessions.	Sou	To th Sea ands.		To neries.	United States of America	Foreign	Total	l. 
	No.	Tons.	No.	Tons.		Tons.	No.	Tons.		Tons.	No.	Tons.			Tons.	No.]		No.		No.   Tons			ons.
1874	40	44588	691	276013	174	64388	71	21005	324	119868	1	316	305  9899			39	6735	1	286	122 12517			74525
1875	46	56503	692	290017	221	85104	85	22895	357	126034	1	372	323 10646			27	5505	[		102 11683			
1876	45	54389	678	303376	218	81586	115	33003	375	142595	2	784	329 11319			47	33288	1	286	112 11548			
1877	50	63214	734	328238	185	62862	113	32826	357	149028	2	462	361 11867	7 141	106275	51	13671	2	350	86 10710	3  219 119069	2301 1110	1775
1878	47	70735	733	348076	188	70171	141	43485	405	163176	1	783	348 11301	3 174	124781	57	17900			103 12723			
1879	68	99276	711	371772	-200	75177	144	49497	387	157575	5	1277	333 12301	1 121	100980	58	15103	1		101 12107	6 268 157608	2396 127	2347
1880	98	154091	625	365348	187	87114	117	48603	287	127105	6	1881	319 12562	0 129	77968	.49	9760			64 8496	1 162 107870	2043 1119	0321
1881	94	160658	590	372110	150	81325	125	49326	284	127003	2	618	356 13601	4 123	118905	72	23546			116 14581			
1882	108	195082		423704		102961	149	63144	305	156150	9	3015	425 16141	3 167	148915	41	9090			120 16782	1 261 178750	2340 161	.0045
1883		222296		583158	164	105856	153	71877	308	186342	11	4047	565,22113	3 197	183671	50	14149	2	551	144 18244	8 325 295515	2774 207	1048
]	[ ~	1									_ '										1 1		

#### VESSELS BUILT AND REGISTERED.

No. 68.—RETURN showing the Number of Vessels Built and Registered in the Colony, in the Year 1883.

				Vessel	s Buil	t.				Vessel	Registered.		
	]	Descript	ion.		•		Number.	Tons.	Description.		Number.	Tons.	Men.
Schooners Barquentine Ketches Cutters Luggers Steamers		  					12 1 4 3 30 52	1,055 175 225 78 352 5,368	Registered—Ships Barques Schooners Brigantines Brigs Ketches Steamers New Vessels—Schooners Barquentine Ketches Cutters Luggers Steamers Total		3 8 10 4 2 6 6 20 12 1 4 3 3 30 52	3,120 3,546 608 714 379 314 4,038 1,055 175 225 78 352 5,368	51 80 53 34 15 26 229 68 6 20 7 60 346

#### VESSELS BUILT AND REGISTERED.

No. 69.—DECENNIAL RETURN showing the Number of Vessels Built and Registered in the Colony.

Year.	Vo	ssels Built.	Vesse	ls Registered.	Year.	ī	sels Built.	Vessel	s Registered.
1874 1875 1876 1877 1878	No. 52 91 60 61 49	Tons. 3,413 6,440 3,465 4,510 3,442	No. 92 130 95 103 96	Tons. 12,876 16,100 12,520 11,595 12,503	1879 1880 1881 1882 1883	No. 50 41 31 65 102	Tons. 2,335 2,799 1,507 4,734 7,253	74 74 128 155	Tons. 9,431 9,162 13,013 22,010 19,972

#### STOCKS IN BONDED WAREHOUSES.

No. 70.—RETURN of STOCKS in BONDED WAREHOUSES at the end of the Year 1883.

STATISTICS—1883

No. 71.—RETURN of Revenue collected by the Department of Customs, from the 1st January to the 31st December, 1877 to 1883 inclusive.

CUSTOMS REVENUE.

Receipt. Rade of Day. Quantity. Amount collected. Quantity. Amount collected. Quantity. Amount collected. Quantity. Amount collected. Quantity. Collected. Quantity. Collected. Quantity. Amount collected. Quantity. Collected. Quantity. Quantity. Collected. Quantity. Collected. Quantity. Quantity. Collec	d.	1		1879	1878.	1877.	L	Particulars of
Spirits   \$\frac{\psi}{\psi}\text{gallon, 10s.} \ \ \ \ \ \ \ \ \ \ \ \ \ \ \ \ \ \ \	0 1,103,101 galls. 661,861 0 0 1,154,720 galls. 692,832 0 0 1,194,650 galls. 716,790 0 0 0 6 157,441 ,, 39,360 0 0 165,388 ,, 41,347 7 9 160,592 ,, 40,148 3 9 3 15,405 ,, 7,702 0 0 20,618 ,, 10,308 18 3 22,021 ,, 11,010 9 2 6 445,013 ,, 11,125 0 0 398,720 ,, 9,967 17 9 472,412 ,, 11,810 6 0 0 0 0 0 0 0 0 0 0 0 0 0 0 0 0 0 0			Quantity.			Rate of Duty. Qua	
Methylated Spirits	95         159,548         39,886         0         0         179,128         44,782         7         5         214,977         53,744         6         6         6,897,008         86,212         0         7,026,320         7,359         7         3         6         6,897,008         7         7,212         0         588,720         7,359         7         3         584,400         7,305         1         6         6271,900         3,398         0         279,280         3,491         1         266,640         7,305         1         6         271,900         3,383         1         1	galls. 599,847 17 0  35,858 6 6  35,858 6 6  35,858 6 6  35,858 6 6  320 1 0  14,193 11 5  342,586 0 10  36,193 5 6  36,913 5 6  37,4041 14 0  36,913 5 6  37,042 17 7  38,150 3 11  38,1062 8 5  57,042 17 7  38,150 3 11  38,1062 8 5  38,107 0 8  38,107 0 8  38,107 0 8  243 8 3  44,462 9 2  8,197 0 8  2,022 5 0  1 18 0  310 0 1  41 13 7  7 14 5  6,973 18 3	489,605 2 9 31,667 14 9 22,962 12 11 2,431 12 11 3,440 2 11 3,440 2 11 3,49 19 4 13,042 15 7 510 3 6 22,481 6 6 1,712 14 6 26,385 8 10 667 16 3 27,597 7 11 83,793 6 7 5 5,520 16 1 3,515 16 0 1,399 4 11 16,7328 1 9 599 7 7 1,038 1 1 10,514 8 1 11,0514 8 1 11,0514 8 1 11,0515 7 7 32,381 19 8 613 5 10 7,152 12 4 6,128 7 4 904 16 2 9,959 16 6 29,959 16 6 29,959 16 6 2,907 5 0 5 8 6	52,779 144,813 9,726 700 7521,710 13,604 7599,402 34,254 753,158 10,685 10,685 110,389 6,703,466 7441,684 74,197 ewis. 269,312 7,0380 galls. 21,028 lbs. 4,528 tons. 3,885,888 lbs. 147,190 286,104 bshls. 45,24 galls. 740 ozs.	089,191 galls. 544,595 11 4 184,360 ,, 36,872 0 1 13,363 ,, 4,008 19 1 473,225 ,, 11,830 12 7 587,546 ,, 22,033 0 1 261,142 lbs. 26,114 5 3 ,164,225 ,, 58,211 5 5 98,408 ,, 24,602 3 11 ,060,720 ,, 63,259 0 0 443,868 ,, 5,548 7 2 304,546 ,, 3,806 10 6 3,573 cwts. 265,178 11,525 31 11,504 galls. 1,150 8 2 11,504 galls. 1,150 8 2 3,775 tons. 11,325 3 11 ,559,137 lbs. 267,545 ,, 114 15 5 287,545 ,, 114 15 5 5,350 galls. 1,707 0 6 10,367 0s. 17,793 17 8 623,510 lbs. 5,316 6 4 623,510 lbs. 5,350 galls. 1,707 0 6 7,709 10 11 174,742 2 10 10 17,776 7 6 10,351 13 0 3,023 15 8 5 19 9 115 4 4 225 1 2 9 6 9	,012,806 galls. 506,403 0 4 176,734 ,, 35,346 15 11 13,349 ,, 4,004 16 11 656,367 ,, 16,409 3 6 513,506 ,, 19,256 10 1 232,513 lbs. 22,251 7 7 ,149,651 ,, 57,482 17 0 87,191 ,, 389,625 ,, 67,370 6 5 452,404 ,, 5655 1 1 317,045 ,, 3963 1 3 6,164 cwts. 20,034 14 0 208,035 ,, 452 ,, 384 18 18, 3963 1 3 2,054 14 0 208,035 ,, 75 9 5 3,041 galls. 18,345 lbs. 9,172 11 2 322,719 bshls. 43,402 12 5 18,345 lbs. 9,172 11 2 232,719 bshls. 48,402 12 5 866 7 8 232,719 bshls. 48,402 12 5 87 6 6 6,702 galls. 1,358 8 5 1,164 cws. 167,552 17 4 5,579 19 7  368 17 2 15,357 11 8 9,072 13 10  2,345 2 4 98 2 0 4 7 3	128. 138. 176, 176, 176, 176, 176, 176, 176, 176,	Wine—Still  Wine—Stall  Wine—Sparkling  Ale and Beer in wood  Ale and Beer in bottle  Tobacco—Manufac- tured  Tobacco in leaf  Cigars  Tea  Coffee  Chicory  Sugar—Refined  Sugar—Raw  Molasses  Methylated Spirits  Opium  Rice  Dried Fruits  Nuts  Malt  Hops  Sarsaparilla  Gold  Specific Duties  Bonded Warehouse  License Fces.  Rent of Goods in  Queen's Warehouse.  Pilotage  Harbour and Lights  Rates.  Removal Dues  Deck—Cargo Dues  Shipping Fees—En  gaging and Dis- charging Seamen.  Crown's Share of  SeizuresandPenalties.  Surplus Proceeds, Sale  of Overtime Goods.  Surcharges  Tonnage and Wharfage  Rates.  Tax on Chinese  Fisheries Royalty  Fisheries Royalty  Fisheries Royalty

# PART IV.

# MILLS AND MANUFACTURES.

### CONTENTS.

Number of Return.	•		Page.
		†	
72	Mills for Grinding and Dressing Grain, in each Electoral District	• \$4.5	184
73	" " (Decennial Return)	• ••	185
74	Manufactories, Works, &c., &c., in each Electoral District		186
75	", Abstract Return distinguishing Manufactories, Works, the Electoral Districts comprising the Metropolitan	n Police	
	Districts from the Country Electorates, together vinumber of hands employed		190
76	" (Decennial Return) " "		192
77.	Woollens manufactured (Decennial Return)		194
78	Soap and Candles manufactured (Decennial Return)	† 932 <sub>4</sub>	194
79	Tobacco manufactured (Decennial Return)	•	194
80	Sugar Manufactories (Decennial Return)		195
81	Refined Sugar manufactured in the Colony (Decennial Return) 33.		195
82	Tallow and Lard produced (Decennial Return)		196
83	Colonial Distilled Spirits—(Decennial Return)		<b>19</b> 6
nora	7. 200	ŗ.	

### MILLS.

No. 72.—RETURN showing the Number of MILLS for Grinding and Dressing Grain in each Electoral District of the Colony, in the Year 1883.

· · · -	N			Stea	am.	Wat	ær.	Wi	nd.	Ho	rse.	Tot	tal.	No. of pairs of stones		umber of s employ	
Electoral I	Districts			No.	Horse- power.	No.	Horse- power.	No.	Horse- power.	No.	Horse- power.	No.	Horse- power.	in oper-	Males.	Females	Tot
•										•							
llbury		••	•••	4	6	•••		•••	•••	•••		4	6	12 8	14		14
rgyle Salmain		••		4	44	•••						4	44	°			
Salmain Salranald		•••	:::				:::										::
Bathurst				5	150			•••				5	150	. 21	41		4
he Bogán 🛚		• •	•••	1	16	•••		•••		•••	•••	r	16	3 6	6		] _
oorowa		••	•••	3	44	•••		•••		•••	•••		44		10		I
ourke raidwood		••			 16								16	3			"
raidwood amden		· · ·		3	14			•••				3	40	*6	3		
anterbury			•••	I	20					•••		1	20	4	3		1
arcoar		•••	4,4 4	7	234			•••		•••	•••	7	234	20	. 21	•••	2
he Clarence		• • •	•••	•••	•••	•••	***	•••		•••		•••			•••	•••	•
entral Cumbe urham		•••	• • • •	2	35					•••			35	4		•••	
		:		4	48		•••		,			4	48	5 8	7		
orbes		•••		3	42							3	42	- 8	14		, I
he Glebe		•••	•••		···	•••	•••	•••					6			• • • •	
len Innes		•••		3	61 18	•••	•••	•••		•••	•••	3	61	12	14	***	I
loucester oulburn				3	96							3	96	14	3 38		3
rafton								•••		٠							`
renfell				I	16							I	16	3	5		
		•••	•••	4	100	I	10	•••				- 5	. 110	14	20		2
unnedah		•••		•••		•••				• • • • • • • • • • • • • • • • • • • •				•••	•••		.
he Gwydir artley		• • •		· · · ·		•••										.:.	:
he Hastings a																	1.
he Hawkesbu	ry .		·	3	10	I	14			•		4	- 24	2	3		4
		•••	•••		94	Ţ,	10					7	104	14	28	•••	1
he Hunter		•••	•••	1	119			• • •			•••	I. 9	119	17	20		
he Upper Hu lawarra		•••		9	32		•••	•••				2	32	4	5		1
11				3	77	• • •						3	77	8	14		1
					•••		`										.
he Macleay .		• • •	•••	•••				•••		•••	•••	• • • • • • • • • • • • • • • • • • • •	***			·	١.
ast Macquarie Vest Macquar		• • •	•••	2	14			•••	(	•••	• • • • • • • • • • • • • • • • • • • •	2	14	3	5		.
ast Maitland		 															Ι.
Vest Maitland				2	45							2	45	6	. 9		:
[olong		• • •		4	73			•••				4	73		16		,
		•••	•••	7	76	4	20	··· ^			•••	11	96	18	25	•••	12
r **		•••			114							7	114	18	33		
he Murrav		•••		3	20							3	20	1	13		:
he Murrumbi	idgee			3	43							3	43	7	15		1:
he Namoi		• • •	•••	r	16							I	16		3	•••	
he Nepean .		•••		I	25		•••					I	25			•••	
fewcastle . few England .		•••	•••	•••													
	•	•••	•••							:::					:::		
orthumberlar	-	•••		•••													
		•••	•••	3	50							3	50	1	19		
addington . arramatta .		••••	• • • • •	•••						•••	•••			•••			
arramatta atrick's Plain				 4	48							4	48		12	:::	
ueanbeyan .				3	36							3	36		9	(	
edfern .		•••	•••														
he Richmond		•••	•••										14		1.5	•••	
hoalhaven . t. Leonards .	•••	•••	• • • •	3							:::	3	4		15		Ì
ast Sydney .		•••		2	90							2	90		18		ļ
outh Sydney.		••	•••	I	12							I	12		4		1
Vest Sydney.		•••		6	415	•••			j	.***	•••	6	415		104		I
	··•	•••		3	80							3		1	25		
٠,	· · ·			1	20	2	34				:::	3		. 6	8		1
Vellington .		•••		3	46							3			12		
Ventworth .		•••		•••	•••												
	•••	•••		 6								6	70		14		ŀ
Zass Plains Zoung		•••		4	70	Ì	<b> </b>				'''	4		-			ļ.
J	 Total		•••	145	2,759		88	- <del></del>	-		<del> </del>	154		-	-  <u>-</u> -	-	6
		•••		-43	1-,109	1	1	1	1	1	1	- JT	1 / 7/	3,5		1	- 1

STATISTICS—1883.

MILLS.

No. 73.—DECENNIAL RETURN of the Number of Mills for Grinding and Dressing Grain.

		Year.		Sta	eam.	w	ater.	W	ind.	Но	rse.	נ	otal.	Number of pairs of Stones		of Hands er	nployed.
				No.	Horse-power.	No.	Horse-power.	No.	Horse-power.	No.	Horse-power.	No.	Horse-power.	in operation.	Males.	Females.	Total.
596-2	1874	•••	•••	142		12	······	5		13		172					•••••
Α	1875	•••	<b>:</b>	147	2,289	11	95	2	20	I	. 2	161	2,406	355	•••••		
	1876			150	2,481	8	77	2	20	4.	12	164	2,590	355			·····
	1877	•••		151	2,529	<b>'8</b>	80	1	10	3	. 4	163	2,623	382	623		623
	1878	•••		152	2,577	10	88	1	10	. 2	2	165	2,677	395	657	7	664
,	1879	· ····		147	2,580	9	84	ī	10	4	ro .	161	2,684	371	544	2	546
	1880			140	2,551	7	88	<b>.</b> .	10	2 .	10	150	2,659	347	566	••••• .	566
	1881			148	2,806	9	95	ι	10	ı	·2 .	159	2,913	4721	685	10	695
	1882	•••	٠	156	2,929	7	. 72	ī	io	2 .	· ´ 14	166	3,025	403	604	9	703
	1883			145	2,759	9	88		······································			154	2,847	390	685		685

### MANUFACTORIES,

No. 74.—RETURN showing the number of Manufactories,

· · · · · · · · · · · · · · · · · · ·																												
Manufactories, Works, &c.— Description.		Albury.	Argyle.	Balmain.	Balranald.	The Boran.	Boorowa.	Bourke.	Braidwood.	Camden.	Canterbury.	Carcoar.	The Clarence.	Central Cumberland.	Durham.	Eden.	Forbes.	The Glebe.	Glen Innes.	Gloucester.	Goulburn.	Grafton.	Grenfell.	Gundagai.	Gunnedah.	The Gwydir.	Harriey.	The nasangs and manning.
					•																							
Connected with or dependent Agriculture, viz. :—	npon																											
Agricultural Implement Manufac	tories	2				1 .		.		I				1	5					2						.		11
Tobacco Manufactories Cigar Manufactories		I			··· ··		••		• • • •	•••		•••			3	•••	•••			••••	•••	•••				… -	·-  ·	··-
Snuff Manufactory																						1						
Bakeries (Steam)		1 1				ı.		.																	].		.   .	
Reaping Machines Threshing Machines			57		13		4¦39 6 16		18	16 22	l i	140 27		2	1 12	6	66	···j	17	2		I		65.	…∤.		∤ •	٠٠[
Hay-cutting Machines (Steam)		1	36		Ι			]					:::			]			3				:::	19				
Hay-making Machines					3 <sup>l</sup> ··	··  ·		-	,	1		7				4			•									
Hay-pressing Machines Horse-raking Machines		í.	5 42		6	ر ا:	2 2	2	·	99 122		9 75	•••		14 3	10	6			7		5 2		3		··· ·		
Chaff-cutters		3	71	Ι		4 10	7 3	5		273	18	155 155		222		143	33	4	15 22	9 4	6	61		13 48				7
Bone-manure Manufactories					-			.			1	• • • •	• • • •	2												[		
Wine-presses Sugar Manufactories	•••	35	I		•••		6		I	14	5	3	10	11	27	• • • •	••••		I	3		7		10	• • •	-	··  ·	34
Mowing Machines		1	55		4.	2	71	3	5	100	1	اء ما	<del>1</del> 9	1 1		9	55		18		1	1		26		::: <u> </u> :		5
Corn-crushers		. 2			Ι.		2	2		48		19	29	51	62	40	55 8		6	3	l ıl	59		2				39
Corn-shellers Turnip-cutters			II			]	9	4		94		1 00	282	13	223 I	215			II	11		330		I		••• •	8	10
Maizena and Starch Manufactor	ies														I	1												
Ploughs (Steam)						··  ·										I									,			
Winnowing Machines Jam Manufactories	•••	. 38	31				7 4		9			39		2	18	9	43		6					116	•••	.		••
Oil-cake Crushers										1													:::		•••			
Working on Raw Materials the I of the Pastoral Interest, viz Cheese-presses Soap and Candle Manufactories Woollen Cloth Manufactories Tanneries, &c Fellmongers, &c Salting and Meat-preserving Esta Boiling-Jown Establishments Wool-washing Establishments Wool-washing Machines (Steam Glue Manufactories Sheep-washing Machines	blishment	3S		2	9	3 1	3			1	22 I			38 3 34 4 2	2		4  4 	 I 			2 2  I	 i i i 		2			I	66
Material is not the produce	of Agricu	l-						1											Ì									- 1
ture, and of Articles of Drin Distilleries			.		•					١,	,		_															
Sugar Refineries		::  ::	.]		[]													[ <u> </u>								٠٠٠].		
Breweries			3	.	2	2	2	1	રા			2	*1	:		1			1		3	]		2	] [		I	
Coffee, Chocolate, and Spice Wo											: :::							:::	•••		I		I	1		-		
Ginger-beer, Aerated Waters,	Liqueur	s.							"		1						"			'''	ļ		["	'''		'''		
Cordial, Vinegar, Ink, and Manufactories	Blackin	g	, ,	,		2	7	2			ś	_	_	1	١,	,	_		_		1_			,			ا .	
		"  `	ٔ ا	13	3	3	1	٦;	ી '	Ι,	1	3	2	1		~	3	'''	2		3	4		4	2		2	2
Building Materials and Plastic	Manu-										1									ĺ								
factures, viz.:— Brickyards		.] ,	4 4	1 =	5	4	6	5 5	3 3	12	68	6	1	48	2	6	4	2	_	,	0	.6	ارا	6	Ι,	,	,	ار
Drain-pipe Manufactories			.ļ	.	·		.	<b>`</b>						. 1				I		١	1	l	1	l!	١ ا	١, , ,	1	
Limekilus Potteries, &c		,	2	· · · ·	{			I	·   ·		. 1	2			I	2		1		1				2	ا	1	2	1
Tile Works		:  .:	] ::								1		١	. 2	۱	١	i	<sub>T</sub>			J		[]			::	I	"
Steam		;	3	т б	4	2	6.	(		14		3	3	3 12	ı	29	8	3	5	15	ş	4	3		3	2	4	11
Saw-mills, &c. Water Horse		:: ::	]				::: ·		: 3	3									2				1		J			
-			1				``	- -	1			'''	Ì	2	٠.,.			''	•••	l	ļ	2	' '	'''	ļ			"
Machine Manufactories, Brass,	Lead, an	d																										-
Iron Works, viz.:— Iron and Tin Works						2				Ι,		1					,				6	1	,	,				
Iron, Brass, and Copper Foundr	 ies		.  ::	4	[,].		:		]	;	i							1			2					[]		
Lead Works				. 1		3	] .						•••	.   •••				···	•••		.							
Machinists, Engineers, &c Type Foundry		::  ::		4			:: :			3	3								•••									
-2 pr	•••		1.,						`\ '''	```		"		1			```	[	•••		· [ · · ·							
			1	]	1	Ţ			1	1	-		ļ				1	1		1	1	1	1					J

WORKS, &c., &c.

Works, &c., in each Electoral District of the Colony, in the Year 1883.

The Handward Property of the Court of the Co		<del></del>					
	_ : : : : :	:: 5: :: : : 5	ю	: ω н : н	: : : : : : : : : : : : : : : : : : : :	387444444444444444444444444444444444444	The Hawkesbury.
		:: w::::	N		ω 4: ω: : : : : :	H	. The Hume.
	: : : : <del>-</del>	: : ω : : : : н	:		::::::::::::::::::::::::::::::::::::::	33:400::22:::::	
The series   Company   C			4	: : : : H		:: \( \omega ::	
	: : : H :						
	: : : : :			:::::		H	—— ———————————————————————————————————
The Moleley.    Company							
				ζ			
			:_				
West Matthand   West Matthan			<del></del>				
			_ ω				
			Ν	<del></del>			Molong.
	_ : : : <b>:</b>	<u>v:0::u4:</u>	н		iiiiiii HNIHI	2 1 1 1 1 2 4 4 7 1 1 2 8 8 8 1 1 1 2 2 2 1 1 1 1 1 1 1 1	Monaro.
	<u> </u>		:	* ! ! ! ! !			Morpeth.
The Murray.  The M	: N : N :	9	4	: 00::	н: : : : : : нол: н:		Mudgee.
	:::::	1: 0::::	<i>-</i>	1 1 2 1 1	: : : :: : : :		
	· · · · · · · · · · · · · · · · · · ·					:: 80:: : : : : : : : : : : : : : : : :	
The Neppean.  The Neppean.  New England.  The Richemod.  Shoulbaven.  St. Leonards.  East Sydney.  Shoulbaven.  St. Leonards.  East Sydney.  Shoulbaven.  St. Leonards.  East Sydney.  Shoulbaven.  St. Leonards.  East Sydney.  Shoulbaven.  St. Leonards.  East Sydney.  Shoulbaven.  St. Leonards.  East Sydney.  Shoulbaven.  St. Leonards.  East Sydney.  Tenterfield.  Tumworth.  Wentworth.  Wentworth.  Wentworth.  Wentworth.  Wentworth.  Wentworth.  Wentworth.							
New Castle   New Contact   N				<del></del>			
New England,   New						: : : : α ο : : ιν 4 ο : α ο ο ο ο ο ο ο ο ο ο ο ο ο ο ο ο ο	
							<del></del>
					<u> </u>		
		: : a : : : : : : : : : : : : : : : : :					
Paddington.  Paddington.  Paramatta.  Parram							
		<del></del>					
		::0::::0:	<u></u>	: нн::	::::::::::::::::::::::::::::::::::	4	
Redfern.			N			1 : : : : : : : : : : : : : : : : : : :	Patrick's Plains.
The Richmond.	<u> </u>		<u>+</u> `	<u>: : : : : : .</u>		33: 11 33: 2 33: 1 1 3 3 3 3 3 3 3 3 3 3 3 3 3 3 3 3	Queanbeyan
Shoalhaven.    1	<u> </u>	33 1 2 4 1 33	N	<u>нннн:</u>		H	Redfern.
Shoalhaven.         Shoalhaven.           St. Leonards.         St. Leonards.           Leonards.         St. Leonards.           Leonards.         St. Leonards.           Leonards.         St. Leonards.           Leonards.         St. Leonards.           Leonards.         St. Leonards.           Leonards.         East Sydney.           Leonards.         St. Leonards.           Leonards.         East Sydney.           Leonards.         St. Leonards.           Leonards.         East Sydney.           Leonards.         St. Leonards.           Leonards.         East Sydney.           Leonards.         St. Leonards.           Leonards.         St. Leonards.           Leonards.         Leonards.           East Sydney.         St. Leonards.           Leonards.         St. Leonards.           Leonards.         Leonards.           Leonards.         Leonards.           Leonards.         Leonards.           Leonards.         Leonards.           Leonards.         Leonards.           Leonards.         Leonards.           Leonards.         Leonards.           Leonards.         Leonards. <td></td> <td>13::::7</td> <td>. 4</td> <td>: : : : :</td> <td>111114111141</td> <td>3 1 4 1 1 1 1 1 2 2 4 3 3 1 1 4 1 1 1 1 1 1 1 1 1 1 1 1 1 1</td> <td>The Richmond.</td>		13::::7	. 4	: : : : :	111114111141	3 1 4 1 1 1 1 1 2 2 4 3 3 1 1 4 1 1 1 1 1 1 1 1 1 1 1 1 1 1	The Richmond.
4 ω H Φ       1 H σ       1 H σ       5t. Leonards.         4 ω 16       4 H H H H H H H GO D GO GO GO GO GO GO GO GO GO GO GO GO GO	: : : <b>:</b>	11 1 6	н	:::::		H 6	Shoalhaven.
4 ω 15       4 ω 15       4 ω 15       3 ω 1       5 ω 1	1 1 1 1 7	:: \: \ : \ : \ : \ : \ : \ : \ : \ : \	:	: : : :			St. Leonards.
A   N   O   H   H   H   H   H   H   D   O   O   O   D   D   D   D   D   D							Foot Sydney
N							
	10 4 2						
H							
						:: 6::: 700: H: 800 0 0 0 0 0 0 0 0 0 0 0 0 0 0 0 0 0	
H + 4 + N	······					· • • • • • • • • • • • • • • • • • • •	
							Wellington.
Yass Plains.         Yass Plains.         Young.	: : : : :	4 4 : : : :	4	: : N : :	::ншо:::::н		Wentworth.
Yass Plains.         Yass Plains.         Young.	<u> </u>	: : : : : : »	:	· [		1 2 1 1 2 1 1 1 2 1 1 1 1 2 1 1 1 1 1 1	Wollombi.
1   1   1   1   1   1   1   1   1   1		й н : N	:	- : : : : : : : : : : : : : : : : : : :	: : : : : : : : : : : : : : : : : : :		Yass Plains
	: : : : <sub>=</sub>		-4-	: : H : : '	::::::::::::::::::::::::::::::::::::::		
						1 1 1 1 1 1 1 1 1 1 1 1 1 1 1 1 1 1 1	
Listor	56 56 70 2	448 10 81 18 12 351 14	175	10 2 59 57	266 34 9 110 31 13 42 62 56 62	1483 582 582 582 1144 1294 4362 13354 1452 1452 1452 1452 1452 1452 1452 14	· Total.

### MANUFACTORIES,

No. 74 (continued).—RETURN of MANUFACTORIES, WORKS, &c.,

	<u></u>				.,											Κ'n								_			, -:	··,
														nd.														The Hastings and Manning.
Manufactories, Works, &c		. !				١								Central Cumberland.														and
Description.					١,	ا ټو	.	1	d.		·y.		nce.	d m					ρ'n	یز					_ ا	i.		ngs
	у.	j.	ain.	Balranald.	ILSE.	808	Boorowa.	ė	Braidwood.	en.	Canterbury.	ar.	The Clarence.	Į.	Ë.		ρή	The Glebe.	Glen Innes.	Gloucester	um	į	E.	Gundagai.	Gunnedah.	The Gwydir.	ķ.	asti
*	Albury.	Argyle.	alm	alra		ne F	0010	Bourke.	raid	Camden.	ınte	Carcoar.	le C	antra	Durham.	Eden.	Forbes.	e G	[en]	ono	Goulburn	Grafton.	Grenfell.	l ndg	H	g .	Hartley.	H et
	₹	4	Ã	m l	Q E	₽  : :	ÃΙ	۳ļ	Ä,	Ö	Ö	ర	Ĕ	0	Ā	ŭ	<u> </u>	F	<u>ਰ</u>	<del>T</del>	ğ	<del>E</del>	ਰ	র্ছ	ថ	E]	單	Ħ
																										Ì		
Miscellaneous Works and Manufactories, viz.:						ĺ	1																					
Air-engines for working Machinery		•••								*7														•••				
Account-book, &c., Manufactories Bag and Sack Manufactories		•••								•••							 				•••		$ \cdots $	•••				•••
Bark-cutting Machines								(		2				4	ŀ	9						•••		•••	:::  			
Bark-pressing Machines Basket Manufactories	···		1 1	-				٠٠٠		•••							•••			•••				•••				•••
Basket Manufactories Bedding Manufactories					::			•••		•								 I		• • •	 I	т						
Boot Manufactories (employing not less							1							'''			_	-		•	-	•			``			
than six hands) Brush Manufactories	:::	•••			3		••• •				1						•••	•••	•••	•••	3	2	1 1	•••			•••	•••
Cabinet Works (Steam)										:::	·							:::			····	•••						
Chemical Works					- 1						•••						• • • •											
Clothing Manufactories Coach and Waggon Manufactories				4	3		- 1				3	 5			4	2 2	2	<u>ار</u> ۱۰۰۰			ايَ ۱	٠	 I	1				
Comb Manufactories			[]															4	4				1 1		:::			
Dairy Implement Manufactories				.		•••	- 1		••••							3			٠٠.,									
Dry Docks and Floating Docks Dve Establishments			3		::[		j							1		···				•••	إ				···	•••	•••	
Engines for other purposes																						•••						
Fire-engines					••	I			•••		1						•••	1			2	1	ļ	•••			}	•
Gas Works			п		1	1										]	•••								···	1		•••
Glass-stainers							.																					
Glass Manufactories Glass-silvering Works			1									• • • •	<b>  .</b>				•••		• • • •	•••				•…		- 1		
Hat Manufactories			п.			:::												•••			••••	•••		•••	l i			
Ice Manufactories																							1 1					
Indian Condiment Manufactories Iron Bedstead Manufactories					••	•••		…																				•••
Kerosene Oil Manufactories				::: :						 I							•••	•••				•••	1		:::  			
Ladder and Barrow Manufactories																						•••						
Mast and Block Manufactories Marble Works					• •	• • •	…∤			1		•••							•••			•••				- 1		
Mill-belt Manufactories																:::						•••						
Organ-builders												•						I										[
Ornamental Plaster Manufactories Packing-case Manufactories						:::		···		 1							•••		•••	•••		•••				- !		
Paper-box Manufactorics				[.	- 1																	•••		:::				
Paper Mills	···								• • •			• • • •	٠	2			•••			• • • •		•••						
Perambulator Manufactories			2		::			•••								, 	•••			•	•••							
Pianoforte Manufactories	1																											
Picture-frame Makers Printing Establishments (Steam)			٠.						•••	·						1		I										
Ditto (Gas)		:::					- 1			···						) · l		•••		•••	2 I	•••		• • •			•••	
Ditto (Hand)										4																		3
Portmanteau Manufactories Railway-carriage Works	•••			-	•										• • • •						•••							
Rice Mills									•••								• • • •				:::		:::		:::			
Rope Manufactories				.			- 1	i			2								٠									
Saddle and Harness Manufactories Sail-makers	5	1		4	_	14				6	1	6	1	2	3	3	4	1		3		4	I	4	I	•••		8
Salt Works														1											:::			
Scale-makers Ship and Boat Builders				-			-											1										
Shirt Manufactories						:::		···]				•••	···	1	 	I	•••	1		2		2	•••	•••				6
Smelting Works (Iron)		•••					]	[	•••																		1	
$\begin{array}{cccccccccccccccccccccccccccccccccccc$		•••		2								1	•••					···j						• • • •			1	
Soap-powder Manufactories				:	::		:	:::																	:::			
Steam Joinery Steam-vessels		•••			٧,		- 1				1			I				3			2	1						
Steam-washing Machines		•••	20		::		···					•••		15						12		15		•••				7
Stone-crushing Machines				1.						1				1	,				5†									
Stone-dressing Works (Steam) Surgical Instrument Manufactories	•••	• • •		-	·- ·		… .		•••	•••		•••					• • • •										•••	
Turners in Wood and Ivory					::[		··· :		• • • •																			
Water Works					- 1		[			6				4														}
Window-blind Manufactories Wire Works		•••		∤-			··· ·		•••			•••	····				•••	2				•••		••••	[]			
Workers in Hair Jewellery				:	j				•••		:::							:::			:::		:::				•••	:::
, *			-	-	- -		_ -	_	- <b>-</b> -				<del></del> -		<u>                                     </u>			-			_		-					
General Total	170	382	07	112 5	13	22	176	37	89	950	142	049	419	:458 	436	024	249	35	138	88l	67	522	10	327	8	4	20	021
		-																									١	Ì
			<b> </b>	J	-1			J		<u> </u>	J			l		İ			ı				ιĮ	- 1		1	- }	ļ

\* Ōne not in use,

† Two not working

WORKS, &c., &c.continued.

in each Electoral District of the Colony, in the Year 1883-continued.

001	
	The Hawkesbury.
	The Hume.
8   :   :   :   :   :   :   :   :   :	The Hunter.
	The Upper Hunter
	Illawarra.
3   : : : : : : : : : : : : : : : : : :	Inverell,
\$   :   :   :   :   :   :   :   :   :	Kiama.
<b>*</b> 1	The Macleay.
	East Macquarie.
	West Macquarie.
9   H   H   H   H   N   N   H   N   N   N	East Maitland.
8	West Maitland.
	Molong.
	Monaro.
	Morpeth.
$\begin{array}{cccccccccccccccccccccccccccccccccccc$	Mudgee.
**	The Murray.
	The Murrumbidgee
	The Namoi.
\$	The Nepean.
1   1   1   1   1   1   1   1   1   1	Newcastle.
± ::::ω::::::::::::::::::::::::::::::::	New England.
о н н н н н н н н н н н н н н н н н н н	Newtown.
\$	Northumberland.
ψ ::::::::::::::::::::::::::::::::::::	Orange.
	Paddington.
	Parramatta.
н і і і і і і і і і і і і і і і і і і і	Patrick's Plains.
	Queanbeyan.
	Redfern.
4	The Richmond.
ω	Shoalhaven.
\$\\\\\\\\\\\\\\\\\\\\\\\\\\\\\\\\\\\\\	St. Leonards.
1	East Sydney.
	South Sydney.
Continuation   Cont	West Sydney.
8-1-1-1-1-1-1-1-1-1-1-1-1-1-1-1-1-1-1-1	Tamworth.
5   1   1   6   1   1   1   1   1   1   1	Tentêrfield.
	Tumut.
	Wellington.
	Wentworth.
$\langle v_{\mu}^{0}   v_{\mu}^{0}   v_{\mu}^{0} \rangle$	Wollombi.
[ [ ] [ ] [ ] [ ] [ ] [ ] [ ] [ ] [ ] [	Yass Plains.
🕏 🔟 : : : : : : : : : : : : : : : : : :	Young.
200	
	Total.

#### MANUFACTORIES, WORKS, &c.—continued.

No. 75.—RETURN showing the number of Manufactories, Works, &c., in the Colony, in the Year 1883, distinguishing those in the Electoral Districts comprising the Metropolitan Police District, from the other Electorates, together with the number of Hands of both Sexes employed.

•	Metroj (Sec	oolitan P foot-note	olice Dist , page 189.)	rict.	Co	untry El	ectorates.			General	l Total.	
Manufactories, Works, &c.—  Description.	No. of Manu-	No. of	Hands en	iployed.	No. of Manu-	No. of	Hands en	aployed.	No. of Manu-	Han	nds emplo	yed.
	factories, &c.	Males.	Females	Total.	factories, &c.	Males.	Females	Total.	factories, &c.	Males.	Females	Total.
Connected with or dependent upon Agriculture, viz.:—				,								
Agricultural Implement Manufac-	I	6		6	64	341		341	65	347	) 	247
Tobacco Manufactories Cigar Manufactories	´ 6 5	521 47	90 9	б11 56	8 2	49	 I	49	. 14	570 51	90	347 660 61
Snuff Manufactory Bakeries (Steam) Bone-manure Manufactories	1 5 8	138	15	153 25	 3	 92. 17	18	 110 17	. 8	230	33	2 263
Sugar Manufactories Maizena Manufactories Jam Manufactories		35   47		35  56	5 91 2 1	1,277 29 7	8 12	1,285 41 10	13 91 2 3	52 1,277 29 54	8 12 12	52 1,285 41 66
	28	796	123	919	176	1,816	42	1,858	204	2,612	165	2,777
Working on Raw Materials the production of the Pastoral Interest, viz. :—												-
Soap and Candle Manufactories Woollen Cloth Manufactories Tanneries, &c Fellmongers, &c	14 1 22 4	94 170 368 84	 90 	94 260 368 84	20 8 88 27	83 90 485 108	2 22 I 	85 112 486 108	34 9 110 31	177 260 853 192	2 112 1 	179 37 <sup>2</sup> 854 192
Salting and Meat-preserving Establishments  Boiling-down Establishments  Wool-washing Establishments	11 34 10	134 113 179		134 113 179	2 8 52	169 56 660		169 56 660	13 42 62	303 169 839		303 169 839
Glue Manufactories	<u>3</u> 	1,164	90	1,254	208	7 1,658	25	7 1,683	307	2,822		2,937
Manufacture of Food of which the Raw Material is not the produce of Agriculture, and of Articles of Drink, &c., viz.:—												
Distilleries	 2 9 30 4	214 426 314 26	  46 	 214 426 360 26	10  50 27	24  320 54	 I	24  321 55	10 2 59 57 4	24 214 746 368 26	 1 47	24 214. 747 415 26
Liqueurs, Cordial, Vinegar, Ink, and Blacking Manufactories	28	418	8	426	147	346	181	527	175	764	189	953
	73	1,398	54	1,452	234	744	183	927	3 <sup>0</sup> 7	2,142	237	2,379
Building Materials and Plastic Manufactures, viz. :												
Brickyards	122 6 6 13 5	1,312 59 21 140 18		1,312 59 21 140 18	326 - 4 75 5 7	1,689 12 227 34 27	  	1,690 12 227 35 27	448 10 81 18 12	3,001 71 248 174 45	  	3,002 71 248 175 45
Saw-mills, &c. $\begin{cases} \text{Steam} & \dots \\ \text{Water} & \dots \\ \text{Horse} & \dots \\ \end{cases}$	47 	831		 	304 14 5	2,404 73 10		2,404 73 10	351 14 5	3,235 73 10		3,235 73 10
Machine Manufactories, Brass,	<u>. 199</u>	2,381		2,381	740	4,476	2	4,478	939	6,857	. 2	6,859
Lead, and Iron Works, viz.:—  Iron and Tin Works	62	722	12	745	. 22	90		90	84	823	12	835
Iron, Brass, and Copper Foundries Machinists, Engineers, &c Type Foundry Lead Works	40 47 1	733 780 1,263 		745 780 1,263 2	16 23 1	170 177 86 22		170 177 86 22	56 70 2	950 1,440 88		950 1,440 88 22
	. 120	2,778	12	2,790	65	545		545	215	3,323	12	3,335

#### MANUFACTORIES, WORKS, &c.—continued.

No. 75 (continued).—RETURN of MANUFACTORIES, WORKS, &c., in the Colony—continued.

	Metro	politan Pe (See foot	olice Dist -note.)	trict.	q	ountry D	istricts.		.=	General	Total.	
Manufactories, Works, &c.— Description.	No. of Manu-	No. of	Hands en	nployed.	No. of Manu-	No. of	Hands en	ployed.	No. of Manu-	Han	ds emplo	yed.
	factories, &c.	Males.	Females	Total.	factories, &c.	Males.	Females	Total.	factories, &c.	Males.	Females	Total.
Miscellaneous Works and Manufactories, viz.:—												
Air-engines for working Machinery						6		6		6		_
Account-book, &c., Manufactories	15	197	131	328	7	'			7	197	131	328
Bag and Sack Manufactory	4	10		10					4	10		10
Basket Manufactories Bedding Manufactories	· 8	46 116	I	168	5	6		6	13	52	I	53
Boot Manufactories (employing not	34	1,294	52 295	1,589	14 27	27 454	82	35 536	28 61	1,748	377	203
less than 6 hands).	0.		1		'	137		330			3//	-,5
Brush Manufactories Cabinet Works (Steam)	3	36		36					3	36		36
Chemical Works (Steam)	5	128 30		128	5	46	I	47	10	174	ı ı	175
Clothing Manufactories	45	798	1,041	1,839	18	57	30	87	63	855	1,071	30 1,926
Coach and Waggon Manufactories	54	849		849	149	999		999	203	1,848	·	1,848
Comb Manufactories Dairy Implement Manufactories	I	I	•••	I	••••	· · · ·		•••	I	1		1
Dry Docks and Floating Docks	4	60		60	3 2	1 12		4 12	6	23 72		23 72
Dyc Establishments	7	22	17	39	3	4	2	6	10	26	19	45
Engines for other purposes Firework Manufactory	•••••				. 25	35		35	.25	35		35
Gas Works	1 4	450		450		 76		 76	19	526		3 526
Glass stainers	2	27		27					19	27		27
Glass Manufactories	4	92		92	******				4	92		92
Glass-silvering Works Hat Manufactories	2	16		16	• • • • • •			•••	2	16		16
Ice Manufactories	14 2	71 55	24	95	3				14 5	71 65	24	95 65
Indian Condiment Manufactories	3	27	3	30					3	27	3	30
Iron Bedstead Manufactory Kerosene Oil Manufactories	I	30		30	•••••				1	30		. 30
Ladder and Barrow Manufactories	1 5	20 21		20 21	1 2	40	]	40	2	60 46		60 46
Mast and Block Manufactories	2	8		8		25		25 	7 2	48		8
Marble Works	7	64		64	2	6		6	9	70		70
Mill-belt Manufactories Organ-builders	3 1	16		16	•••••				3	16	•••	16
Ornamental-plaster Manufactories	7	3 38		38 38				•••	7	3 38		3 38
Packing-case Manufactories	6	49		49	I	2		2	7	51		51
Paper-box Manufactories Paper Mills	I	3	. 2	5		··· <u>·</u>			1	3	2	5
Patent Slips	4	62		62	2 4	87 60	33	120 60	8 8	87	33	120 122
Perambulator Manufactories	2	14		14			<b></b>		2	14		14
Pianoforte Manufactory	I	I.		1					I	· I		1
Printing Establishments (Steam)	13 14	39		39	3	12		12	16	51		51
Ditto (Gas)	21	927 488	23 1	950 489	13 8	<sup>2</sup> 43		<sup>2</sup> 43 79	27 29	1,170 567	23 1	1,193 568
Ditto (Hand)					9	43		43	9	43		43 6
Portmanteau Manufactories Railway-carriage Works	4	100		6					4	6		
Rope Manufactories	6	100		100	4	336		336	6	436		436 100
Saddle and Harness Manufactories	39	311	2	313	211	741		741	250	1,052	2	1,054
Sail-makers Salt Works	10	51		51					10	51		51
Scale-makers	4	13	i :::	13	I	8		8	4	8		8
Ship and Boat Builders	26	312		312	42	236		236	68	548		548
Shirt Manufactories	3	68	r	69	•••••				3	68	I	69
Smelting Works (Iron) Ditto (Copper)					3 7	59		59	3 7	59		59
Ditto (Tin)	1	41		41	7	937		937 50	2	937		937 91
Soap-powder Manufactories	3	8	21	29	ī	3	9	12	4	11	30	41
Steam Joinery Steam-washing Establishment	37	636	 71	636	12 2	122	8	122 12	49	758	70	758
Stone-crushing Works	6	96		96	30	306	°	306	36	402	79	92 402
Stone-dressing Works (Steam) Surgical Instrument Manufactories	2	14		14	••••				2	14		14
Turners in Wood and Ivory	3	15	1	16		36		26	3	15	I	. 16
Window-blind Manufactories	14 8	77 56		62	9	30		36	23 8	56	6	113 62
Wire Works	2 '	25		25	r	2		2.	3	27		27
Workers in Hair Jewellery					5.	6		6	5	6		6
:	489	8,068	1,692	9,760	650	5,179	173	5,352	1,139	13,247	1,865	15,112
General Total	1,038	16,585	1,971	18,556	2,073	14,418	425	14,843	3,111	31,003	2,396	33,39
İ		I	1	<u> </u>		1.	l		'	<u> </u>	<u> </u>	]

Note.—The Metropolitan Police District includes the Electoral Districts of East Sydney, West Sydney, South Sydney Paddington, Redfern, the Glebe, Balmain, Newtown, Canterbury, and St. Leonards.

### MANUFACTORIES, WORKS, &c., &c.—continued.

No.76.—DECENNIAL RETURN showing the Number of Manufactories, Works, &c., &c., in the Colony.

	UFACTO	ries, w	orks,	&c.		1874.	1875.	1876.	1877.	1878.	1879.	1880.	1881.	1882.	1883
	;														
Connected with o	r depen	dent u	роп А	gricult	ure, viz. :—	_									
gricultural Impl	_			·			61	48	48	41	45	50.	62	49	65
lobacco			•••	•••		1 _ 1	26	21	20	18	16	.14	14	17	14
Sigar	•••	•••	• • •				2	2	. 4	4	3	2	4	5	7
nuff Bakeries (Steam)	•••	•••	•••	•••	•••		I	I	6	6	1 6	6	10	7	1 8
Sakeries (Steam) Reaping and Thre	shing V	 Iachine	9			-0-	4 876	5 993	1,223	1,520	1,535	1,595	1,715	1,987	2,46
Iay-cutting Mac	hines (S					1 '	6	27	20	<b>46</b>	49	55	63	84	53
Iay-making Mac	hines `	′								I			43	45	61
Iny-pressing Mac		•••	•••	•••	•••		289	306	401 607	428 729	398	492 852	477 879	625 1,056	1,294
Iorse-raking Mac Chaff-cutters	nines	•••				1,313	221 1,447	495 1,486	1,872	2,038	745 1,888	2,277	2,514	2,923	3,354
Bone-manure		•••					9	9.	11	, 11	10	12	14	7	I
Vine-presses							332	339	276	318	355	254	383	. 281	30:
otton-gins	•••	•••	•••	•••								2	2	 89	
ugar Iowing Machine			•••	•••			82 547	70 582	63 651	75 828	71 803	933	77 912	1,182	9 1,46
dowing Machines Jorn-crushers	···	•••	•••			- · · z	547 323	450	439	592	550	675	711	789	86.
Corn-shellers				•••		T	2,437	2,531	2,797	3,543	3,188	3,428	3,221	3,502	4,36
urnip-cutters	,	•••								3			33	8	1
Inizena and Star		•••	·;·	•••		1	I	I	, I I	I	. 2 I	2	2	. I	
Ploughs (Steam) Vinnowing Macl	 nines	•••	•••	•••		1 6.	635	699	785	816	829	860	914	1,122	1,28
am Manufactori	es					-	10	7	76	11	12	11	10	2	-, 
lil∙cake Crushers				•••		1 -				1	I		10	.2	
Working on Ra	w Mate	rials, t	he pro	oduction	n of the				_				•		
	storal I	nterest,	, viz. :-					] 	,		* '			- / -	
heese-presses oap and Candle	•••	•••	•••	•••						17		76	143	140 36	26
Voollen Cloth	•••			· · · ·		1 0	3 <sup>2</sup> 8	32 8	33	32	33	36 8	7	8	3
anneries, &c.							121	118	110	105	98	107	121	118	11
ellmongers, &c.				,		35	35	. 41	55	43	48	51	55	38	3
Salting and Meat					•••	23	_ 20	.17	19	-19	19	17	14	14	I
Boiling-down Est Wool-washing Es	tablishm tablishm	enta enus	•••			1 33	35	29	36 71	34 72	33 60	47 60	43	40 70	6
Vool-washing Ma	achines (	Steam)	)			1 33	53	47 16	11	20	14	20	17	27	2
Wool-pressing Ma	achines i	Steam	)	•••		1	24	21	27	30	29	23	43	48	5
			• • • •				i					4			
lue Manufactor	1						1	3	4	4	4		5	7	1
Hue Manufactor Sheep-washing M	achines	•••	•••	•••		1	55	3 50	41	47	38	29	5 22	.17	1
Manufacture of J the produce of &c., viz.:—	achines Food of f Agricu	which lture, a	the R	aw Mat Article	erial is no	68 ot	1								
Annufacture of J the produce of &c., viz. :— Distilleries (or St	achines Food of Agricu	which lture, a Sugar	the R and of Refine	aw Mat Article	erial is no	. 68	1	50	35	47	38	29	22	22	1
Manufacture of J the produce of &c., viz.:— Distilleries (or St Rectifying and Co	achines Food of Agricu ills) and	which lture, a Sugar ing	the Rand of	aw Mat Article erics 	erial is no	. 68	49	46 1	35	46	38 	†4 	4	22	
Manufacture of J the produce of &c., viz.:— Distilleries (or St Rectifying and Co Breweries	achines Food of Agricu ills) and ompound	which lture, a Sugar ing 	the Rand of	aw Mat Article erics 	erial is no s of Drink	. 68	49	46 1 34	35	46  . 43	38  45	†4  45	4	22 1 56	
heep-washing M  fanufacture of J  the produce of &c., viz.:—  Distilleries (or St Rectifying and Co Breweries Sonfectionery M  confectionery M  coffee, Chocolate	achines  Food of Agricu  ills) and ompound anufacto , and Sp.	which lture, a Sugar ing ries ice Wo	the Rand of Refine	aw Mat Article erics  	erial is no	. 68 . 55 	49	46 1	35	46	38 	†4 	4	22	
Innufacture of J the produce of &c., viz.:— Distilleries (or St ectifying and Coreweries onfectionery Monfeet, Chocolate inger-beer, Aere	achines Food of Agricu ills) and ompound anufacto , and Sp uted Wa	which ture, a Sugar ing  ries ice Wo	the Rand of Refine	aw Mat Article	erial is no	55 	49  32 47 6	46 1 34 55 5	35  38 49 6	46  . 43 49 5	15  45 56 6	†4  45 61 3	4  50 58 3	22 1 56 58 4	
Innufacture of J the produce of &c., viz.:— distilleries (or St ectifying and Co reweries onfectionery Mo offee, Chocolate	achines Food of Agricu ills) and ompound anufacto , and Sp uted Wa	which ture, a Sugar ing  ries ice Wo	the Rand of Refine	aw Mat Article erics  	erial is no	. 68 . 55 	49  3 <sup>2</sup> 47	46 1 34 55	35  38 49	46  . 43 49	†5  45 56	†4  45 61	4  50 58	22 1 56 58	
Manufacture of I the produce of &c., viz.:— Distilleries (or St Rectifying and Co Breweries Confectionery Micoffee, Chocolate, Hinger-beer, Aera Ink, and Black	Food of Agricuitles and ompound anufacto, and Sputed Waking Ma	which Iture, a Sugar ing ries ice Wo ters, Li nufacto	Refind	aw Mat Article erics    s, Cordi	erial is no s of Drink	55 	49  32 47 6	46 1 34 55 5	35  38 49 6	46  43 49 5 146	155 155	†4  45 61 3	4  50 58 3	22 1 56 58 4	1
Manufacture of J the produce of &c., viz.:— Distilleries (or St Rectifying and Co Breweries	Food of Agricuitles and ompound anufacto, and Sputed Waking Ma	which Iture, a Sugar ing ries ice Wo ters, Li nufacto	Refind	aw Mat Article erics    s, Cordi	erial is no s of Drink	55 	49  3 <sup>2</sup> 47 6 113	50 46 1 34 55 5	35  38 49 6	46  43 49 5 146	38 †5  45 56 6	†4  45 61 3 143	4 50 58 3 174	22 1 56 58 4 176	17
Annufacture of J the produce of &c., viz.:— Distilleries (or St Rectifying and Co Breweries Confectionery Mo Coffee, Chocolate Hinger-beer, Aer Ink, and Blac  Guilding Material Brick-yards Drain-pipe	Food of Agricu ills) and ompound and and Sp tted Waking Ma	which Iture, a Sugar ing ries ice Wo ters, Li nufacto	Refind	aw Mat Article erics s, Cordi	erial is no s of Drink	68 42 7 7 7 99	49  32 47 6 113	50 46 1 34 55 5	35  38 49 6	46  43 49 5 146	155 155 375 12	†4  45 61 3 143	4  50 58 3 174	22 1 56 58 4 176	177
Annufacture of Inthe produce of &c., viz.:— Distilleries (or Structure of Inthe produce of &c., viz.:— Distilleries (or Structure of Inthe Produce of Inthe International International Inthe Inthe Inthe International Int	Food of Agricu ills) and ompound anufacto , and Sp. ted Waking Ma	which Iture, a Sugar ing ries ice Wo ters, Li nufacto	Refind	aw Mat Article  orics s, Cordi actures,	viz.:—	68 tt 55 	323 47 6 113	50 46 1 34 55 5 126	35  38 49 6 137	46  . 43 . 49 . 5 . 146	38 †5 45 56 6 155 375 12 87	†4  45 61 3 143	4  50 58 3 174 412 9 98	22 1 56 58 4 176	177
Anufacture of J the produce of &c., viz.:— Distilleries (or St Rectifying and Co Breweries Confectionery Mi confectioner	Food of Agricu  ills) and ompound  anufacto, the War was and Sp. the War was and P.	which lture, a Sugar ing ries ice Woters, Linufactor lastic !	the Rand of Refind orks queurs ories Manufa	aw Mat Article	viz.:—	68 45 55 31 42 7 7 7 99	323 47 6 113	50 46 1 34 55 5 126	35 	46  43 49 5 146	38 †5 45 56 6 155 375 12 87 15	†4  45 61 3 143	4 	22 1 56 58 4 176	17
Annufacture of J the produce of &c., viz.:— Distilleries (or St Acctifying and Co Breweries Confectionery Mo Confectione	Food of Agricu ills) and ompound anufacto , and Sp. ted Waking Ma	which ture, a Sugar ing ries ice Wc ters, Li nufacto lastic I	the Rand of Refind orks queurs ories Manufa	aw Mat Article  orics s, Cordi actures,	viz.:-	68 42 7 7 7 7 99 282 8 104 13	49  3 <sup>2</sup> 47 6 113	50 46 1 34 55 5 126	35  38 49 6 137	46  . 43 . 49 . 5 . 146	38 15 45 56 6 155 12 87 15 11	29 †4  45 61 3 143 143  98 15 8	4  50 58 3 174 412 9 98	22 1 56 58 4 176	44
Innufacture of J the produce of &c., viz.:— Distilleries (or St ectifying and Co reweries onfectionery Mo offee, Chocolate inger-beer, Aera Ink, and Blac uilding Material crick-yards vrain-pipe one-kilns otteries, &c. ille Works	Food of Agricuitls) and ompound and Sputed Waking Ma	which lture, a  Sugar ing ries ice Wo ters, Li nufacto  lastic I	the Rand of Refind orks queurs ories Manufa	aw Mat Article erics s, Cordi actures,	viz.:-	68 55 31 42 7 99	323 47 6 113	50 46 1 34 55 5 126	35 	46  43 49 5 146	38 †5 45 56 6 155 375 12 87 15	†4  45 61 3 143	4 	22 1 56 58 4 176	17
Manufacture of J the produce of &c., viz.:— Distilleries (or St Acctifying and Co Breweries Confectionery Manufacture of Manufacture of Man	Food of Agricuits) and ompound annufactor, and Sputed Waking Ma	which ture, a  Sugar ing ries ice Woters, Lin nufacto	the Rand of Refine	aw Mat Article	viz.:-	68 42 7 7 7 99 282 8 13 11 152	49  3 <sup>2</sup> 47 6 113	50 46 1 34 55 5 126	35  38 49 6 137	46  43 49 5 146	38 15 45 56 6 155 12 87 15 11	29 †4  45 61 3 143 143  98 15 8	4 	22 1 56 58 4 176	17
Manufacture of J the produce of &c., viz.:— Distilleries (or St Acctifying and Co Breweries Confectionery Mac Joffee, Chocolate Hinger-beer, Aere Ink, and Blac Building Material Brick-yards Drain-pipe Lime-kilns Potteries, &c. Cile Works Saw-mills, &c.  Machine Manufactor and Tin Wo	achines Food of Agricu ills) and ompound annifactor, and Sp tted Wa king Ma  s and P	which ture, a Sugar ing ries ice Woters, Linufactor	the Rand of  Refine orks queurs ories  Manufa	aw Mat Article	viz.:-	68 55 	49  3 <sup>2</sup> 47 6 113	50 46 1 34 55 5 126	35  38 49 6 137	46  43 49 5 146	38 15 45 56 6 155 12 87 15 11	143 390 10 98 15 8 243	4 	22 1 56 58 4 176	44
Manufacture of J the produce of &c., viz.:— Distilleries (or St Rectifying and Co Breweries Confectionery Mac Confe	achines Food of Agricu ills) and ompound annfacto , and Sp tted Wa king Ma  s and P actories, v rks Copper I	which ture, a Sugar ing ries ice Woters, Linufactor	the Rand of  Refine orks queurs ories  Manufa	aw Mat Article	viz.:—	68  tt 55  31 42 7 7 7 99 104 13 1152	323 47 6 113 323 8 106 138 196	34 55 5 126 320 9 121 11 209	35  38 49 6 137	46 	38 †5 45 56 6 155 375 12 87 15 11 232	143 390 10 98 15 8 243	4 	22 1 56 58 4 176 478 10 91 11 334	447
Annufacture of J the produce of &c., viz.:— Distilleries (or St Rectifying and Co Breweries Confectionery Mo Coffee, Chocolate Hinger-beer, Aere Ink, and Blac  Building Material Brick-yards Drain-pipe Cotteries, &c. Cile Works Haw-mills, &c.  Machine Manufactor, Brass, and Machinests, Engine	Food of Agricu  ills) and ompound anufactoo, and Sputed Waking Ma  s and P  actories, v rks Copper Ineers, &c	which ture, a Sugar ing ries ice Woters, Linufactor	the Rand of  Refind  orks iqueurs   Lead, ies	aw Mat Article  crics s, Cordi actures, and Ir	viz.:—  on Works,	. 68 . 55 	323 47 6 113 323 8 106 13 8 196	346 134 555 55 126 320 9 121 11 209 48 45 55	35  38 49 6 137 336 12 100 14 11 215	46  43 49 5 146 383 12 123 13 15 228	38 †5 45 56 6 155 375 12 87 11 232 56 69 41	44  45 61 3 143 143 243	4  50 58 3 174 412 9 98 13 12 280	22 1 56 58 4 176 478 10 91 17 11 334	177 444 1 2 3 3
Manufacture of J the produce of &c., viz.:— Distilleries (or St Acctifying and Co Breweries Confectionery Mac Joffee, Chocolate Hinger-beer, Aere Ink, and Blac Building Material Brick-yards Drain-pipe Lime-kilns Potteries, &c. Cile Works Saw-mills, &c.  Machine Manufactor and Tin Wo	achines Food of Agricu ills) and ompound annfacto , and Sp tted Wa king Ma  s and P actories, v rks Copper I	which ture, a Sugar ing ries ice Woters, Linufactor	the Rand of  Refine orks queurs ories  Manufa	aw Mat Article  crics s, Cordi actures, and Ir	viz.:—	68  tt 55  55 31 42 7 7 7 99 104 13 152	323 47 6 113 323 8 106 138 196	34 55 5 126 320 9 121 11 209	35  38 49 6 137	46 	38 †5 45 56 6 155 375 12 87 15 11 232	143 390 10 98 15 8 243	4 	22 1 56 58 4 176 478 10 91 11 334	177

### MANUFACTORIES, WORKS, &c., &c.—continued.

No. 76 (continued).—DECENNIAL RETURN of MANUFACTORIES, WORKS, &c., &c. - continued.

MANUFACTORIES	s, work	(S, &c <sub>:</sub> –	-continu	ed.		1874.	1875.	1876.	1877.	1878.	1879.	1880.	1881.	1882.	1883.
Miscellaneous Work	s and M	Ianufa	ctories,	viz.:								ļ.  -			
Air-engine for Working	Machin	nerv	•••										I	7	7.
Account Book, &c	•••	•••		•••		12	9	12	13	12	13	13	16	13	15
Bag and Sack	•••		•••		•••		,		<b> </b>	1	l <b></b>	r	1	- I	4
Baking-powder Manufa	_	·,	•••	•••	•••		••••			<b></b>				. 1	
Bark-cutting Machines Bark-pressing Machine	s	• • • •		•••	•••	67	57 9	6 6 6	65	62 7	48 8	52 I	69	45	40
Basket Manufactories		•••	•••	•••		3	6	7	12	9	8	10	12	21	13
Bone-charcoal Manufac Bedding Manufactories	tories		•••	• • • •	•••	1	1 14	2	2 20	2	2 21	1 26	I	. I 26	28
Blue Manufactories				•••	•••	3		19 I		29			25 		
Boot Manufactories Brush Manufactories	•••		·	•••	•••	50	18	87	104	*71	*71	*75	71.	. 62	61
brush manuactories	•••.	•••	•••	•••	•••	, I	2	2	. 2	3	3	2	2	. 2	.3
Cabinet Works (Steam)		•••				I	2	I	3.	6	6	5	7	10	10
Chemical Works Clothing Manufactories	•••			•••	•••	17.	1 32	1 39	4 42	53	3 50	48	53	1 51	63
Coach and Waggon Ma			•••			99	123	144	140	135	151	166	173	182	203
Comb Manufactory Crinoline		•••	, <b>···</b>	`	•••	- I	I 2	1	1	1	1	2	I	I	1
	•••	•••	•••	•••	•••		2	. 2		•••••		******	•••••	••••	
Dairy Implement		•••	•••	•••	. •••		1	I	í	2	2	5	3	3	4
Dry Docks and Floating Dye					•••	3 8	3	3- 5	3 5	3	4 5	4 6	5 10	5	6
v				-		-	′		.	-		ļ.			
Engines for other purp	oses ,	•••	• • • •	***	•••	•••••	•••••	• • • • • • • • • • • • • • • • • • • •				<b></b>		21	25
Firework Manufactory	•••	•••		٠		I	I	1	I	1	1	ı	Ţ	1	I
Fire-engines	•••	•••	•••	•••	•••	22	<b>3</b> 3	33	38	35	39	48	49	58	60
Gas Works	.,.	·	•••			10	11	10	11	11	. 10	12	15	17	19
Glass-silvering Glass	•••	•••	•••	•••	•••		I	I	Ι.	I	I	, I	2	2	2
Glass Glass-stainers	•••	•••	•••	•••	•••	3	` 4	. 4 . 9	3	5	3 5	7	2 2	4	4 2
Hat	*	•••	•••		•••	12	- 13	12	13	12	14	13	13	. 3 15	14
Ice Indian Condiment		• • • •	•••	•••	•••	4	7 2	6	4	4 3	6	3 6	4	, 3 4	5 3
Iron Bedstead	•••	•••							1	1	I	ī	5 2	i	I
Kerosene Oil Ladder and Barrow	•••	•••	•••	•••	•••	2.	2 1	2	2	2	2	2	6	2 6	2
Mast and Block Manuf			•••	•••	•••	2	2	3 4	3	3	3 4	4 4	. 5	4	7
Metallic Paint Manufact Marble Works	tory	•••	•••	. ***	• • •	. I	ı					8			
Marble Works Mill-belt	•••		•••		•••	2	3 2	4	5 5	6 7	6	6	9. . 4	9	. 9
Organ-builders		• • •		• • •	•••	I	2	2	2	2	.2	3	2	3 6	1
Ornamental Plaster Packing-case Manufacto	ories				•••	3	. I	1 6	5	4 3	3 6	4	5 6	. 6	7 7
Paper-box Manufactory			•••		•••	. 1	ī	I	ı i	1	· I	. 2	3	í	ť
Perambulator Paper Mills	•••	•••	•••	•••	•••	ı	I 2	I 2	3 2	3 2	2 2	2 2	2 2	2 2	2 2
Picture-frame					•••		5	6	9	12	13	14	12	13	16
Patent Slips Pianoforte Manufactori	es		•••	•••	• • •	6	5	6	6	6	6 2	.6	6 1	5	8
Portmanteau			•••		• • • •		.;	1	ı.	1	1 1	3	3	. I 2	4
Printing Establishment Do.	(Steam (Gas)	,	•••	'	•••	. 14	18	17,	18	19	24	24	29	28	27
Do.	(Hand)	 )	•••	•••	•••		2	4	.10	10		10		19 7	29 9
Rice Mills Rope	`		′		•••		1	1						3	2
Railway-carriage Work		•••	•••		•••	6	6 3	6	- 10	5 7	6	.4	6 5	7	6
Saddle and Harness Ma	anufacto		•••	• • • •	•••	†2	123	.148	171	207	185	218	229	231	250
Sail-makers Salt Works	•••	• • • •	•••		• • • •	ı	3	4 2	10	11	11	11	11	12 I	10
Scale-makers		•••	•••		•••		2	3	3	3	2	2	3	2	4
Ship and Boat Builders Shirt Manufactories	3 	•••	··· .		•••	103 6	101	99 14	106	100	93 10	.81	6 <sub>7</sub>	70	68
Smelting Works—Iron	, Copper	r, Tin,	&c	,	•••	. 25	30	- 14 3I	22	25	21	16	14	4. 21	3 12
Soap-powder Manufactors Steam Joinery	ories				•••	1 4	2 9	I 9	3	12	I 12	2 27	2 30	4	4 49
Steam-vessels			•••		• • • • • • • • • • • • • • • • • • • •	131	162	175	175	204	211	233	280	39 361	441
Steam-washing Machin Stone-crushing Machin		··• .	····	•••	•••		4	3	2	2	3	3	2 16	٠ 2	4
Stone-dressing Works (	Steam)			•••	•••	4 2	5 2	9	3	. 2	2 2	3 2	10	40	36
Surgical Instrument Ma Turners in Wood and I	anufacto	ory		*		I	1	1	I	1	1	i i	2	. 2	3
Water Works	vory.		•••	•••	•••	, 6	5 8	5	'13 6	18	20 9	18	23	22	23 17
Window-blind	•••	•••				1	2	3	4.	5	6	7	7	7	8
Wire Works Workers in Hair Jewel	lery	•••	•••	•••	••••	I	2 I	2	3 5	3 3	3	4 3	2 2	2 4	3 5
	•		•••												
(	<del>J</del> eneral	Total	•••	•••	•••	9,241	9,727	10,623	11,911	13,892	1.3,238	14,474	15.334	17,353	20,218
										1	<u> </u>		<u> </u>	<u> </u>	
* This number is confined to												_po retu			

<sup>\*</sup>This number is confined to those establishments employing not less than six hands.

#### WOOLLENS MANUFACTURED.

No. 77.—DECENNIAL RETURN of Woollens Manufactured in the Colony.

Year.	No. of Establishments.	Cloth and Tweed.	Year.	No. of Establishments.	Cloth and Tweed.
1874 -	8	Yards. 458,880	1879		Yards. * 265,400
1875	8	354,700	1880	8	* 203,100
1876	8	395,704	1881	†7	*208,000
1877	. 8	* 271,452	1882	8	*169,225
1878	9 .	* 330,037	1883	9	*202,000
	1			,	

<sup>\*</sup> No return from one Manufactory in Sydney District. † T

#### SOAP AND CANDLES MANUFACTURED.

No. 78.—DECENNIAL RETURN of SOAP and CANDLES Manufactured in the Colony.

Number	Soap.	Candles.	Voor	Number	Soap.	Candles.
Establishments.	Quantity.	Quantity.	Tear.	Establishments.	Quantity.	Quantity.
	cwt.	cwt.			cwt.	cwt.
31	82,270	11,724	1879	33	64,524	10,703
32	83,243	11,828	1880	36	144,118	8,248½
*32	80,895	13,811	1881	36	106,962	10,409
33	92,958	36,909	1882	36	112,513	27,377
32	77,655	35,282 <del>2</del>	1883	34	121,794	25,069
	of Establishments.  31  32  *32	Testablishments. Quantity.  Cwt.  31 82,270  32 83,243  *32 80,895  33 92,958	Cwt.   Cwt.   Cwt.	Number of Establishments.         Quantity.         Quantity.         Year.           31         82,270         11,724         1879           32         83,243         11,828         1880           *32         80,895         13,811         1881           33         92,958         36,909         1882	Number of	Number of Establishments.   Quantity.   Quantity.   Year.     Year.

<sup>\*</sup> Two not working.

#### TOBACCO MANUFACTURED.

No. 79.—DECENNIAL RETURN of Tobacco Manufactured in the Colony.

	Year.	Number of Establishments.	Quantity.	Year.	Number of Establishments.	Quantity.
		·	cwt.			cwt.
ľ	1874	23	14,9803	1879	16	24,654
	1875	26	14,0021	1880	14	18,357%
	1876	21	13,7401	- 1881	14	17,629
-	1877	*20	19,180½	1882	17	22,814½
	1878	†18	17,3254	1883	14	19,452½
25.7	• •					

<sup>\*</sup> Two not working

t Two not working.

<sup>†</sup> Three not working.

#### SUGAR MANUFACTORIES.

No. 80.—DECENNIAL RETURN showing the Number of Sugar Manufactories in the Colony, and the Quantity of Sugar and Molasses produced.

	• •	Yea	ır.			Number of Mills.				Quantity of Sugar manufactured	Quantity of Molasses manufactured.
						Worked	l by Steam.	Worked	by Cattle.		-
:						No.	Horse-power.	No.	Horse-power.	cwt.	gallons
1874		•••	,			<sup>a</sup> 23	316	<sup>ъ</sup> 44	134	137,104	423,564
<sup>18</sup> 75		•••	•••			°25	349	ā 57	150	96,910	118,170 and 2,000 tons.
1876	•••	•••		•••		e26	302	f 44	136	193,960	55,560 ,, 1,362 ,,
1877		•••	•••	••:		g 29	503	<sup>h</sup> 34	108	150,744	78,823 ,, 1,667 ,,
1878		•••	,	•••	•	i 40	627	<sup>j</sup> 35	119	163,203	532,825 gallons.
1879	•••	•••	•••	, 141		44	637	k 27	85	<sup>m</sup> 153,833	440,506 ,,
1880		•••	•••	•••	•	50	n 1,601	°24	76	146,003	269,092 "
1881		•••				₽бо	91,432	17	63	159,048	354,402 "
1882			٠			70	978	16	49	210,568 <del>1</del>	623,247 ,,
1883	•••	•••	•••			79	2,651	14	44	314,470	490,138 ,,
						•					

<sup>\*</sup> Four not worked. 

\* Six not worked. 

\* Six not worked. 

\* Six not worked. 

\* Four not worked. 

\* Twelve not worked. 

\* Four not worked. 

\* Twelve not worked. 

\* Four not worked. 

\* Twelve not worked. 

\* Twelve not worked. 

\* Twelve not worked. 

\* Twelve not worked. 

\* Twelve not worked. 

\* Twelve not worked. 

\* Twelve not worked. 

\* Twelve not worked. 

\* Twelve not worked. 

\* Twelve not worked. 

\* Twelve not worked. 

\* Twelve not worked. 

\* Twelve not worked. 

\* Twelve not worked. 

\* Twelve not worked. 

\* Twelve not worked. 

\* Twelve not worked. 

\* Twelve not worked. 

\* Twelve not worked. 

\* Twelve not worked. 

\* Twelve not worked. 

\* Twelve not worked. 

\* Twelve not worked. 

\* Twelve not worked. 

\* Twelve not worked. 

\* Twelve not worked. 

\* Twelve not worked. 

\* Twelve not worked. 

\* Twelve not worked. 

\* Twelve not worked. 

\* Twelve not worked. 

\* Twelve not worked. 

\* Twelve not worked. 

\* Twelve not worked. 

\* Twelve not worked. 

\* Twelve not worked. 

\* Twelve not worked. 

\* Twelve not worked. 

\* Twelve not worked. 

\* Twelve not worked. 

\* Twelve not worked. 

\* Twelve not worked. 

\* Twelve not worked. 

\* Twelve not worked. 

\* Twelve not worked. 

\* Twelve not worked. 

\* Twelve not worked. 

\* Twelve not worked. 

\* Twelve not worked. 

\* Twelve not worked. 

\* Twelve not worked. 

\* Twelve not worked. 

\* Twelve not worked. 

\* Twelve not worked. 

\* Twelve not worked. 

\* Twelve not worked. 

\* Twelve not worked. 

\* Twelve not worked. 

\* Twelve not worked. 

\* Twelve not worked. 

\* Twelve not worked. 

\* Twelve not worked. 

\* Twelve not worked. 

\* Twelve not worked. 

\* Twelve not worked. 

\* Twelve not worked. 

\* Twelve not worked. 

\* Twelve not worked. 

\* Twelve not worked. 

\* Twelve not worked. 

\* Twelve not worked. 

\* Twelve not worked. 

\* Twelve not worked. 

\* Twelve not worked. 

\* Twelve not worked. 

\* Twelve not worked. 

\* Twelve not worked.

#### REFINED SUGAR.

No. 81.—DECENNIAL RETURN of REFINED SUGAR manufactured in the Colony.

No. of Establishments.	Quantity.	Year.	No. of Establishments.	Quantity.
,	cwt.			ewt.
6	315,995	1879	2	388,480
2	225,178	1880	2	414,400
2	284,544	1881	3	514,400
2	259,650	1882	2	508,500
. 2	324,480	1883	2	514,500
	2 2	cwt. 6 315,995 2 225,178 2 284,544 2 259,650	cwt. 6 315,995 1879 2 225,178 1880 2 284,544 1881 2 259,650 1882	cwt. 6 315,995 1879 2 2 225,178 1880 2 2 284,544 1881 3 2 259,650 1882 2

<sup>°</sup> Seven not worked. f Thirteen not worked.

k One a water-mill; five not working. l Exclusive

Horse-power of the boilers given in three of the

### TALLOW AND LARD.

No. 82.—DECENNIAL RETURN of the quantity of Tallow and LARD produced in the Colony.

Year.	Number of Boiling-down Establishments.	: Sheep slaughtered.	Horned Cattle slaughtered.	Tallow produced.	Pigs slaughtered.	Lard produced.
					,	
		No.	No.	ewt.	No.	lbs.
1874	33	24,995	7,744	73,817	265	4,739
1875	35	29,660		49,900	••••••	1,311
1876	29	25,876	. 4,611	43,810	175	6,989 .
1877	36	24,000	7,793	61,294	213	11,260
1878	34	•••	· · · · · · · · · · · · · · · · · · ·	51,570}		5,005
1879	33	499	97	60,0763		1,794
1880	64*	204,335	16,107	145,3923	712	, 900
1881	47	183,549	6,820	136,044	50	***************************************
1882	39	168,920	21,574	199,3143	1,655	9,000
1883	42	333,041	21,199	222,485	730	4,320
٤					• .	

Note.—A large quantity of the Tallow produced is from the refuse of butchers' shops in the Metropolitan District
\* Includes Salting and Meat-preserving establishments.

#### COLONIAL DISTILLED SPIRITS.

No. 83.—DECENNIAL RETURN of COLONIAL DISTILLED SPIRITS.

	7	/ear						- M	aterials.			.,	•	Spirits (Rum)
					٠					-		cwt	qrs. lbs.	Proof gallons.
1874		.•••		,	Molasses	•••	•••	•••	••• .		•••	23,080	3 27 ·	85,346
1875	•;•	•••		'	Molasses	•••		••••			•••	30,072	2 14	151,913
1876	•	•••	•••	4	Molasses	•••		·	•••	•••		43,082	1 0	218,308
1877		•••	•••	•	Molasses		٠	•••	•••	,		26,531	0.0	150,737
1878	.4.			• • • • •	Molasses							20,576	5 o ô	. 124,156
1879	•••	•••	•••		Molasses					•••	•••	32,592	. 0 0	128,285
188o	<b></b>	•••	•••	•••	Molasses	•••	•••	•••	•••	•••	• •••	20,882	• <b>•</b> •	110,063
1881	•••	•••	. ,• • •	•••	Molasses		•:•		•••	•••		14,399	0 0	74,377
1882	***	٠,,	<b></b>		Molasses	•••		<del>;</del> .				25,035	5 O O	118,066
1883	•••	•••	•••	•••	Molasses			•••		•••	•••	31,596	500.	152,766
												-		-

## PART V.

# MONETARY AND FINANCIAL.

### CONTENTS.

Number of Return.		Page.
84	Taxes, Duties, &c	198
85	Fees, &c	220
86	Accounts, Weights, and Measures	<b>235</b>
- 87	Course of Exchange	235
88	Rates of Interest allowed to Depositors by the Banks	<b>2</b> 36
89	Coin and Bullion in the Mint, Banks, &c	236
90	" — (Decennial Return)	237
91	Coins in Circulation	237
92	Estimate of the amount of Coin in New South Wales at the close of 1883	237
93	New Silver and Bronze Coin issued from Sydney Branch Royal Mint	238
94	Worn Silver Coin withdrawn from circulation	288
95	Paper Currency in Circulation	238
96	Banks—Average Assets and Liabilities, &c., &c., for each Quarter of the Year	239
97	New South Wales Savings Bank—Deposits, Investments, Rates of Interest, &c	241
98	Decennial Return, showing number of Depositors;	
	Amount of Deposits, &c., &c	242
99	New South Wales Savings Bank—Decennial Return, showing increase and decrease of Deposits, &c., &c	242
100	Government Savings Banks—Number of Accounts Opened and Closed; Amount of Deposits, &c., &c	242
101	Mint—Gold received and issued, from 14 May, 1855, to 31 December, 1883; also, the Countries in which the Gold was produced	245
102	Railways and Tramways—Earnings and Expenditure	246
103	", " " " (Decennial Return)	247
104	Electric Telegraphs-Number and Value of Telegrams sent from each Station	<b>24</b> 8 .
105	" Revenue received; Number and Value of Foreign and Inter- colonial Telegrams transmitted and issued, &c., &c	250
106	" Number of Stations and Telegrams; Receipts; Miles of Wire and	272
ļ .	Cost of Construction—(Decennial Return)	250
107	Post Offices—Letters, &c.—(Decennial Return)	251
108	Money Orders—Issued and paid at the several Offices in the Colony	252
109	" Revenue received for Commission on Orders; the Number and Amount of Orders issued in the Colony and places at which they were	
	made payable; also the Number and Amount of Orders paid in	
	the Colony, and the places at which they were originally issued	254
110	" Decennial Return	255
111	Immigration—Moneys paid on account of—(Decennial Return)	255
112	Military Expenditure	255
113	Local Revenues—Municipality—Sydney	256
114	"—Boroughs and Municipal Districts	257
115	" —Roads Trusts	259
1		l

### TAXES, DUTIES, &c.

No. 84.—SCHEDULE of Taxes, Duties, Fees, and all other sources of Revenue, specified under the respective Laws or Authorities under which they are derived.

Act of Council under which levied.	SPECIFICATION OF TAXES, DUTIES, &c.	Authority under which originally established.  At what Period.
	COLONIAL SPIRITS.	
-	LICENSED DISTILLERIES.	
: [	Upon spirits made or distilled within the Colony.	)
10.77	from sugar which shall have paid Customs duties the gal. 11 5	Act of Parliament 59 Geo III c 114 } 12 July, 1819.
43 Vict., No. 17	Upon spirits made or distilled within the Colony, wholly or in any proportion exceeding 10 per cent.	59 Geo. III, c. 114 \ 12 5 my, 1515. 19 Vict., No. 15. 14 Sept., 1855.
. (	of the whole from materials which are not subject to any duty of Customs do. 12 0	
Act of the Par- liament of New	BONDED DISTILLERIES AND SUGAR-HOUSES.	
South Wales, 26	All spirits, sugar and treacle, produced under this Act, subject to same rules and liable to the same duties as if imported.	26 Wist N. 10 50 D - 1000
Vict., No. 18. (Assented to, 20 Dec., 1862)	rules and liable to the same duties as if imported.	26 Vict., No. 18 20 Dec., 1862
Doo., 1002)	COLONIAL BRANDY.	
Act of the Par-)	Brandy distilled by the owners of vineyards, from grapes the produce	)
liament of New South Wales, 30	of such vineyards, and deposited in any bonded warehouse, liable to the same duty as brandy imported into the Colony; and the same	30 Vict., No. 15 6 Dec., 1866
Vict., No. 15, 6 Dec., 1866	may be sold and delivered out of bond, either for export or home consumption, in the same manner as brandy imported.	
•••	·	
	CUSTOMS.	
	IMPORT DUTIES.	
	s. d.	
	Bacon per lb. 0 2 Bags and Sacks per dozen 1 0	
Į į	Do. Gunny do. do. 0 6 Beer, Ale, Porter, Spruce or other Beer—in wood or	
	Beer, Ale, Porter, Spince or other Beer—in bottle do. 0 9	
1	Biscuits per lb. 0 1 Blue do. 0 1	
	Candles             do.         0         1           Cement              per barrel         2         0	
	Cheese           er lb.       0 2         Chicory           do.       0 3	
	Chocolate do. 0 3	
. []	Cocoa do. 0 3	
	Comfits	
	$\begin{array}{cccccccccccccccccccccccccccccccccccc$	
	Corn Flour            per lb.         0         1           Dates               0         1	
Act of the Par-	Doors each 1 0 Fish—Dried, Preserved, or Salt per lb. 0 1	Act of Parliament 59 Geo. III, c.114
liament of New South Wales,	Fruits—Bottled, quarts per dozen 2 0 Do. do. pints and smaller quantities do. 1 0	19 Vict., No. 14 14 Sept., 1855. 21 Vict., No. 1 20 Nov., 1857.
34 Vic., No. 21	Do. Dried per lb. 0 2	25 Vict., No. 10 30 Dec., 1861. 29 Vict., No. 3 20 June, 1865.
	Hams do. 0 2	20 7 2000, 210.0 1. 20 9 4110, 1000.
	Iron—Galvanized, in bars, bundles, or sheets, or	
	Iron-Galvanized Manufactures per cwt. 3 0	
	Iron Wire per ton 20 0 Jams per lb. 0 1	
	Jellies           do.       0 1         Maizena           do.       0 1	
	Malt            per bushel       0 6         Mustard	
•	Nails per ton 40 0	
	Oilman's Stores—Sauces and Pickles—quarts per dozen 1 0	
	Oils, except Animal, Black, Cocoa-nut, and Sperm., per gallon 0 6	
	Opium (including all goods wares and merchandise mixed or saturated with opium or with any pre-	
11		
	paration or solution thereof or steeped therein). per lb. 10 0 Paints per ton 40 0	

Act of Council under which levied.	SPECIFICATION OF TAXES, DUTIES, &c.—continued.	Authority under which originally established.	At what period.
			-
	CUSTOMS—continued.  IMPORT DUTIES—continued		
	·		
Act of the Par- liament of New South Wales, 34 Vic., No. 21	Powder—Blasting	Act of Parliament >59 Geo. III, c. 114 19 Vict., No. 14 21 Vict., No. 10 25 Vict., No. 3	} 12 July, 1819. 14 Sept., 1855. 20 Nov., 1857. 30 Dec., 1861. 20 June, 1865.
			,
	Exemptions.		
19 Viet., No. 14 \ (14 Sept., 1855). }	All goods imported for the supply of Her Majesty's Service exempted from all duties and imposts of every description whatsoever.		
7 Vict., No. 28 {	All Wine imported into the Colony of New South Wales, or taken out of bond, for the use of Military or Naval Officers serving on full pay in the said Colony or the adjoining seas, is exempted from duty.		
	WINE, CIDER, AND PERRY.		
43 Vic., No. 14.	Produced from fruit grown in the Colony, license fee £1 0 0 Every license, whensoever granted, shall have effect for one year on and from the day of the date thereof, and may be renewed on that day in each year, on payment of aforesaid fee.	26 Vict., No. 16.	20 Dec., 1862.
	The premises licensed must be of the annual value of £50, if within the City of Sydney; if within any borough, of the annual value of £30 or elsewhere, of the value of £10 per annum.		

Act of Council under which levied.	SPECIFICATION OF TAXES, DUTIES, &ccontinued.		Authority under which originally established.	At what Period
	STAMP DUTIES.		i	
•	Schedule I.			
	Containing the Duties on Deeds or other Instruments relating to transactions between living persons.			
	Agreement not under seal			
	Bill of Exchange or Promissory Note—	6		
	Bill of Lading— For every bill of lading or copy thereof 0 0	6		•
 	Conveyance or Transfer on sale of any share or shares in the stock and funds of any Corporation Company or Society whatever in New South Wales—  For every £10, and also for any fractional part of £10 of the consideration money therein expressed 0 0	G		
	Conveyance or Transfer on sale of any property (except such stock and funds as aforesaid)— Where the amount or value of the consideration for the sale does not exceed £50	0		
	Conveyance of any other kind not before charged 1 Draft—payable on demand	1		,
	any lands, tenements, or hereditable subjects— Where the consideration or any part of the consideration moving either to the lessor or to any other person shall consist of any money, stock, or security—  The same	duty		
44 Vict., No. 3	In respect of such consideration \ \begin{cases} \alpha \text{s a convey} \\ \text{on a sale for same consideration} \end{cases}  Where the consideration or any part of the considera-	or the	44 Vict., No. 3	25 June, 1880.
	tion shall be any rent—  In respect of such consideration— For every sum not exceeding £50 per annum 0 2 And for every £50 or fractional part of £50 per annum 0 2 (2) Of any other kind whatsoever 1 0  Memorandum of Transfer under the Act 26 Victoria No. 9  Memorandum of Transfer under the Act 26 Victoria No. 9	duty nvey- e sale		
	Policy for or against loss by fire—  For every £100 and also for every fractional part of £100 insured for any term or period exceeding six calendar months	6 3		•
	Policy for any voyage or period—  For every £100 and also for any fractional part of £100  so insured	3		
,	Policy not otherwise specified— For every £100 and for every fractional part of £100 insured	0 2		
-	Transfer of any run or station held under lease or promise of lease from the Crown or of any interest therein where the declared value of the said run or station or interest or the value thereof assessed as in this Act provided shall not exceed £100 0 10  And where such value shall exceed £100 then for every £100 and any fractional part of £100 0 10	- 1		
		[		

Act of Council under which levied.	SPECIFICATION OF TAXES, DUTIES, &c.—continued.	Authority under which originally established.	At what Period
	STAMP DUTIES—continued.		
	Exemptions.	-	
ſ	Any agreement or memorandum for the hire of any labourer, artificer, manufacturer, or menial servant.	<u> </u>	
·	Any agreement or memorandum made for or relating to the sale of any goods, wares, or merchandise.  Any agreement or memorandum made between a master and any mariner of any ship or vessel for wages, on any voyage coastwise		
	form port to port, in the Colony of New South Wales.  Any Debenture or Freasury Bill issued by the Government of New South Wales.	l <del>[</del>	
	Any draft or order for the payment of money issued by any duly authorized officer of the Government on account of the Public Service.		
	Any draft or order for the payment of money, commonly called an advance note, issued by a master of a ship or vessel in favour of a seaman.		
	Any instrument relating to the service of an app ntice, clerk, or servant.  Any Customs bond.		,
	Any Administration bond. Any bail bond.		
	Any bond to the Crown for the safe custody of an insane person.  Any bond on appointment of a special bailiff.  Any mortgage of real property, or mortgage given by way of bill of sale, or otherwise of live stock, goods, chattels, or effects, or personal estate generally, and any transfer, assignment, release, re-conveyance or discharge thereof, and every receipt indorsed on		
}	either or any of said documents for the consideration thereof.  Any preferable lieu under the Act 11 Victoria No. 4.  Any lieu on crops under the Act 26 Victoria No. 10.  Any policy of insurance on life or on any public hospital or charitable institution.	·	
	Any policy of insurance on the tools or implements of work or labour used by any working mechanic artificer handicraftsman or labourer by a separate policy in a distinct sum.		
	Any policy whereby any Insurance Company or underwriter or association of underwriters may effect an insurance or transaction the original policy representing which may have already contri- buted to the stamp duty imposed on policies Provided that the		25 June, 18
Vict., No. 3.	fact of such policy being a re-insurance policy shall be expressed on the face thereof.  Any receipt given for or upon the payment of money to er for the	>44 Vict., No. 3	29 o une, 100
·	use of Her Majesty.  Any acknowledgment by any banker of the receipt of any bill of exchange or promissory note for the purpose of being presented		
	for acceptance or payment.  Any acknowledgment by any person on receipt of money for the purchase of stock or shares in any Banking or Public Company.  Any acknowledgment or receipt given by any labourer, artificer, or	!	
	workman, for or on account of wages received by him.  Any receipt written upon, or given for a bill of exchange or promissory-note duly stamped.	, [ !	
	Any receipt indorsed or otherwise written upon, or contained in any instrument liable to stamp duty, and duly stamped, acknowledging the receipt of the consideration money therein expressed.  Any receipt given by depositors on receiving deposits from any		
	Savings Bank.  Any acknowledgment given for money deposited in any Bank to be accounted for. Provided that this exemption shall not extend to acknowledgments for any sum carried to the credit of any depositor or shareholder in any Bank on any division of profits made	i	
	by such Bank, or for or in respect of any dividend from any Joint Stock or other Company, on the same being deposited by any person to the credit of any other person in any Bank, or for or in respect of any sum paid to the credit of any person in any		
·	Bank for rent or interest by any other person, or for or in respect of any sum deposited, which would be liable to duty if paid directly by any person to any other person.  Any receipt given in anticipation of a Bill of Lading, and not to be used in lieu thereof.		
	Any instrument of appointment relating to any property in favour of persons specially named or described as the objects of a power of appointment, created by a previous settlement, duly stamped in respect of the same property, or by will, where probate duty has	1 .	
	been paid in respect of the same property as personal estate.  Any instrument for the sale, transfer, or other disposition of any ship or vessel, or any part, interest, share, or property of or in any ship or vessel.		•
	·		
		,	•

Act of Council under which levied.	SPECIFICATION OF TAXES, DUTIES, &c.—continued.	Authority under which originally established.	At what Period.
	OTHER DIFFERENCE AND A		
·	STAMP DUTIES—continued.		
	Exemptions—continued.	1	
	And any copy of rules or power, warrant, or letter of attorney granted by any trustee of any Friendly Society within the meaning of Part III of the "Friendly Societies Act of 1873," for the transfer of any share in the Colonial Funds or Debentures, standing in the name of such trustee, or any order or receipt for money contributed to or received from the funds of any such Society, by any person liable or entitled to pay or receive the same by virtue of the rules thereof, or any bond to be given to, or on account of		
	any such Society, or by the treasurer or any officer thereof, or any draft or order, or any form of policy, or any appointment of		
44 Vict., No. 3	an agent, or any certificate or other instrument for the revocation of any such appointment, or any other document whatever required or authorized by the rules of any such Society, shall be exempt from all stamp duties.	1	25 June, 1880.
	SCHEDULE II.		•
·	Duties on the Estates of Deceased Persons.		
	Part I.		
	1. Probate of Letters of Administration to be granted in respect of any such Estate on every £100 or part thereof, 1 per cent.		
	Part II.  2. Settlement of property taking effect after death of settlor. Same duties as under Part I.	<u>}</u>	
			_
•	SYDNEY BRANCH OF THE ROYAL MINT.		
	RECEIPT AND COINAGE OF GOLD.		
-	<ol> <li>Gold for coinage will be received at the Mint daily, between the hours of 11 a.m., and 3 p.m., Saturdays and holidays excepted.</li> <li>Each parcel of gold for which a separate assay is required will be treated as a separate deposit.</li> <li>The value of each deposit will be determined upon the reports of the Mint Assayers on its assay after melting, and computed on decimal assay reports of gold to the zooth part, and of silver to the zooth</li> </ol>		
	<ul> <li>part.</li> <li>The whole of the gold contained in a deposit will be accounted for at the rate of £3 17s. 10 ld. the ounce, standard, and all silver in excess of two per cent. at the rate of four shillings the ounce, fine.</li> <li>The following will be the charges for melting, assaying, and coining which will be deducted from the gross value of the deposit as above defined.</li> </ul>		
Fovernor and Executive < Council.	<ul> <li>A.—On gold raised in New South Wales— <ul> <li>(1.) In deposits of less than five hundred ounces, standard, at the rate of sixpence per ounce,—six shillings being charged for a deposit under twelve ounces.</li> <li>(2.) In deposits of five hundred ounces and over, but less than five thousand ounces, standard, at the rate of four pences.</li> </ul> </li> </ul>	H. M. Order in Council of 19th	-
1st Oct., 1879.	per ounce.  (3.) In deposits of five thousand ounces, standard, and over, at the rate of two pence per ounce.  B.—On gold certified to be the produce of any other country—  A reduction of one penny per ounce in the above charges will be made.—five shillings being charged for a deposit under twelve ounces.		
	<ul> <li>6. Light Gold Coin of the Realm in parcels of £50 nominal value and upwards will be received for recoinage free of charge.</li> <li>7. Deposits received up to noon on Wednesdays will be payable by the following Tue-day. Deposits received after that time, by the following Tuesday week.</li> </ul>	j 3] [	
	<ul> <li>8. Deposits which may be found to be unsuitable for coining will either be returned to the depositor, or be subjected to an extra charge for special treatment.</li> <li>9. Gold and silver bullion will be prepared for issue when required,—</li> </ul>	r	
	gold at £3 17s. 10½d. the ounce, standard, and silver at five shillings the ounce, fine.  BONDED WAREHOUSES.	,	
42 Vict., No. 19 (1 July, 1879).	Occupier of any Warehouse not containing more than 50 tons	20 Vi _No. 21	23 Feb., 1857
	not exceeding £300.	<b>'</b>	

INWARD WHARPAGE RATES.    Acids, the earboy or case	Act of Council under which levied.	SPECIFICATION OF TAXES, DUTIES, &c.—continued.	Authority under which originally established.	At what Period.
Acids, the carbey or case Agricultural Machinery and Implements Drilling and sowing Haymaking Haymaking Horsepower Ploughs Oceaning Alkali, loose, put for the property of the		·		
Acids, the carbey or case Agricultural Machinery and Implements Drilling and sowing Haymaking Haymaking Horsepower Ploughs Oceaning Alkali, loose, put for the property of the			·	
Acids, the carbey or case Agricultural Machinery and Implements Drilling and sowing Haymaking Haymaking Horsepower Ploughs Oceaning Alkali, loose, put for the property of the				
Acid, the earlwy or case		INWARD WHARFAGE RATES.		4
Acid, the earlwy or case				
Agricultural Machinery and Implements— Drilling and sowing Haynaking. Horse-power Theshing. Horse-power Ploughs Harrow and the state of		s.		
Haymaking		Agricultural Machinery and Implements—)	6	
Threshing   Horse-power   Ho	,	Haymaking		
Horse-power		Threshing I to cubic look.	8	,
Harrows   Doose, each   0 4		Horse-power		
Alkali, loose, per ton   1 8	· []	Harrows   loose, each 0	.	
Alum, losse, per ton   1 8		Alkali, loose, per ton 1	8	-
in packages As Drugs		Alum, losse, per ton 1	3	
in cask or case		" in packages As Drugs. Almonds in bags, each	2	
Animals—Horses, including Ponies and Cobs, Horned Cattle,		,, in cask or case 0	3	
Calves, Sheep, Goats, or Figs, each		Animals—Horses, including Ponies and Cobs, Horned Cattle,		
Apparel, wearing, per hale or case	.	Calves, Sheep, Goats, or Pigs, each 0	3	
Ale or Beer. See Liquids.   Bacon, bundle or loose, per owt.   0	i i	Apparel, wearing, per bale or case	9	
Bags, the bale or package   0 9	.	Ale or Beer. See Liquids.	.	
Bagis, the bale or package   0 9	. []			
Bark, loose or in bags, the ton	ļį	Bags, the bale or package		
Sellows, smiths, the pair   0   1		Bark, loose or in bags, the ton	3	
Billiard-tables, each   3 6     Biscuits, the bag   0 2     cask or case   0 4     Blacking liquid, per package   0 4     Blacking liquid, per package   0 2     Blankets, bale or case   0 9     Blue, per box of 56 lbs. and under   0 2     for each additional 56 lbs. or fractional part thereof   0 1     Books, per package   0 4     Boots and Shoes, per trutk or box   0 3     Bottles, empty, per package   0 4     Bricks, Tiles, and Slates, per 500   1 6     Fire-bricks, per 400   1 6     Fire-bricks, per 400   1 6     Fire-bricks, per 400   1 8     Brimstone, loose, per ton   1 8     Bristles, per cask or case   0 6 6     Bross, per dozen, loose, or in bundles   0 2     Brushware, per bale or case   0 9     Buckets and Pails, per dozen   0 1     Cables, Coir, Hemp, Manilla, Iron Rope, per ton weight   1 8     Canadles, per box of 28 lbs. and under   0 1     Canso or Rattans, per 100   0 1     Cannon, per ton weight   1 8     Canvas, the bale or case   0 9     Carrots, the bale or case   0 9     Carrots, the bale or case   0 9     Carrots, the cwt.   0 1     Castor Oil, per package   0 4     Carrots, the cwt.   0 1     Castor Oil, per package   0 4     Chairs packed in pieces, per package   0 4     Chairs packed in pieces, per package   0 4     Chair, loose, per ton cask   0 1     m casks, per package   0 2     Chickory, per package   0 2     Chickory, per package   0 2     Chickory, per package   0 2     Chickory, per package   0 2     Chickory, per package   0 2     Chickory, per package   0 2     Chickory, per package   0 2     Chickory, per package   0 2     Chickory, per package   0 2     Chickory, per package   0 2     Chickory, per package   0 2     Chickory, per package   0 2     Chickory, per package   0 2     Chickory, per package   0 4     Chickory, per package   0 2     Chickory, per package   0 4     Chickory, per package   0 2     Chickory, per package   0 2     Chickory, per package   0 4     Chickory, per package   0 4     Chickory, per package   0 4     Chickory, per package   0 4     Chickory,	į !	" empty, each 0	L	
Cask or case   0 4   0	.	Billiard-tables, each	6	
Cacke or paste, per package   0 2		. cask or case	1 .	
Blue, per box of 56 lbs. and under		" cake or paste, per package 0	2	
Books, per package	4 Vic. No. 8	Blue, per box of 56 lbs, and under	2	
Bottles, empty, per package		Books, per package 0	1	
Bricks, Tiles, and Slates, per 500			- 1	
Fire-lumps, Šlabs and Tiles, per ton weight   1 8     Brimstone, loose, per ton   1 8     Bristles, per cask or case   0 6 6     Brooms, per dozen, loose, or in bundles   0 2     Brushware, per bale or case   0 9     Buckets and Pails, per dozen   0 4     Butter, per cwt.   0 1     Cables, Coir, Hemp, Manilla, Iron Rope, per ton weight   1 8     Candles, per box of 28 lbs. and under   0 1     Canes or Rattans, per 100 bundles   1 8     many loose, per 100   0 1     Cannon, per ton weight   1 8     Canvas, the bale or case   0 9     Carvas, the bale or case   0 9     Carrots, the cwt.   0 1     Carriages and Carts, 4-wheel, each   5 0     many loose, per loo   2     Castor Oil, per package   0 2     Castor Oil, per package   0 4     Chalk, loose, per ton   1 8     mask, per package   0 4     Chalk, loose, per package   0 4     Cheese, per cwt, loose or in cask   0 1     mask, per package   0 4     Chinaware, As Earthenware,   0 4     Chinaware, As Earthenwar		Bran, per bushel 0 6 Bricks, Tiles, and Slates, per 500 1		
Brimstone, loose, per ton	!	" Fire-bricks, per 400		
Bristles, per cask or case	ļ	Brimstone, loose, per ton 1		•
Brushware, per bale or case	il	Bristles, per cask or case		
Butter, per cwt		Brushware, per bale or case 0		
Candles, per box of 28 lbs. and under       0 1         Canes or Rattans, per 100 bundles       1 8         , , loose, per 100       0 1         Canmon, per ton weight       1 8         Canvas, the bale or case       0 9         Carpets, the bale or case       1 0         Caraway Seeds, the package       0 4         Carrots, the cwt.       0 1         Carriages and Carts, 4-wheel, each       5 0         , , 2-wheel       2 6         Casks, empty, each       0 2         Castor Oil, per package       0 2         Cement, the barrel       0 4         Chailk, loose, per ton       1 8         , in casks, per package       0 4         Cheese, per cwt., loose or in cask       0 1         , in case, per package       0 2         Chickory, per package       0 2         Chickory, per package       0 2         Chickory, per package       0 4         Chickory, per package       0 4         Chickory, per package       0 4         Chickory, per package       0 4         Chinaware. As Earthenware.		Butter, per cwt		
Camon, per ton weight	 	Candles, per box of 28 lbs. and under		
Canvas, the bale or case       0       9         Carpets, the bale or case       1       0         Caraway Seeds, the package       0       4         Carrots, the cwt.       0       1         Carriages and Carts, 4-wheel, each       5       0         "2-wheel"       2       6         Casks, empty, each       0       2         Castor Oil, per package       0       2         Cement, the barrel       0       4         Chairs packed in pieces, per package       0       4         Chalk, loose, per ton       1       8         "in casks, per package       0       4         Cheese, per cwt., loose or in cask       0       1         "in case, per package       0       2         Chickory, per package       0       2         Chickory, per package       0       4         Chinaware. As Earthenware.       0       4		,, ,, loose, per 100 0 1		
Caraway Seeds, the package       0 4         Carrots, the cwt.       0 1         Carriages and Carts, 4-wheel, each       5 0         , 2-wheel       2 6         Casks, empty, each       0 2         Castor Oil, per package       0 2         Cement, the barrel       0 4         Chairs packed in pieces, per package       0 4         Chalk, loose, per ton       1 8         , in casks, per package       0 4         Cheese, per cwt., loose or in cask       0 1         , in case, per package       0 2         Chickory, per package       0 2         Chickory, per package       0 4         Chinaware. As Earthenware.       0 4		Canvas, the bale or case 0	)	
Carrots, the cwt.	.	Caraway Seeds, the package 0	<u> </u>	
Casks, empty, each        2 6         Castor Oil, per package        0 2         Cement, the barrel        0 4         Chairs packed in pieces, per package        1 8         Chalk, loose, per ton        1 8         , in casks, per package        0 4         Cheese, per cwt., loose or in cask        0 1         , in case, per package        0 2         Chickory, per package        0 4         Chinaware. As Earthenware.        0 4		Carrots, the cwt		•
Castor Oil, per package	İ	" 2-wheel " 2 6		
Chairs packed in pieces, per package	·	Castor Oil, per package		
""">, in casks, per package       """>0       4         Cheese, per cwt., loose or in cask       """>0       1         """>, in case, per package       """>0       2         Chickory, per package       """>0       4         Chinaware.       As Earthenware.       0       4		Chairs packed in pieces, per package 0	<u> </u>	-
, in case, per package		"in casks, per package 0 4	<u> </u>	
Chinaware. As Earthenware.	 	" in case, per package 0 2		
Chocolate, per package		Chinaware. As Earthenware.		
		Chocolate, per package		

Act of Council under which levied.	SPECIFICATION OF TAXES, DUTIES, &c.—continued.  Authority under which originally established.  At what Period
	,
	INWARD WHARFAGE RATES—continued.
	s. d.
Ĺ	Cigars, per package
	Clay, Fire and other, per ton weight
-	Clothes-pins in boxes, per box
	,, the case or cask
	,, coked
	Cocoa and Cocoa Nibs, the bag 0 2  " prepared, per package 0 2
,	Coffee in bags, per ton gross 18
	Coir Rope or Fibre, per ton 18
	Confectionery, per package
	", sheets in cases, per cwt., or fractional part thereof 0 1 Copra, per ton weight 1 8
	Cordage
	Cotton-waste, per package
	Currants, per package of 112 lbs. and under 0 2
ļ	Cutlery, including Axes, Hatchets, Tomahawks, Tools, Knives and Forks, Scythes, Swords, and Sheepshears. See Hard-
	ware. Curiosities, per package
	Dates
ļ	Drapery, the bale or case
	,, the bag, drum, or keg 0 2
}	, the cask
I W. N. O	min other packages, per package 0 6 Eau de Cologne, the package 0 6
Vic. No. 8 خ	Engines, Fire, each
	,, Garden and Beer
	Felt, the bale or case
ŀ	"in iron tanks. See Iron Tanks. Fire-arms, the chest or case
•	Fish in tins—Lobsters, Salmon, Sardines, Oysters, Herrings, and others, the case
	Fish, Dried—Codfish, Herrings, Ling, &c., the case 0 3
	,, the half-barrel and under 0 2 , the barrel 0 3
}	", the hogshead
	Flax,, the ton
	Flour in bags, per 2,000 lbs
, i	Flowers, Artificial, per package
	Frying-pans, loose or bundle, per dozen 0 2
•	Furniture, per ton of 40 cubic feet
	Ginger, per package
	Glass, Plate, per package
	Glucose, per ton gross
	Grain, including Barley, Beans, Corn, Dholl, Gram, Maize, Malt,
	Oats, Peas, Wheat, loose or in bags, per bushel 0 03, in tanks. See Iron Tanks.
	Grapnels, per cwt
	,, per package 0 6 Grindery, per package
	Grindstones, each 0 1 Gunny Bags, per bale or bundle 0 9
•	

Act of Council under which levied.	SPECIFICATION OF TAXES, DUTIES, &c.—continued.	Authority under which originally established.	At what Period
		,	
	INWARD WHARFAGE RATES-continued.		
	s. d.		
۱.	Gypsum, loose, per ton weight		
	"," per package		
•	Lamp Ware— The drum or keg 0 2	.	
	,, barrel 0 3 ,, bag, bale, box, or bundle 0 4		-
	,, case		
	Hair, the package 0 6		
	Haberdashery, per bale or case		
	Hats, the case		•
	" in case 0 4		
	Hay, per ton		
i	Hides, per 40 1 8		
	Hops, per cwt or fractional part thereof		
ŀ	" Wood, per dozen	ļ. · · · ·	
	Ice, the ton weight		
Į	Iron Tanks empty, of 400 gallons 2 0		
	" when filled with goods, the 400 gallons 3 6		
i	Tron in bars, castings, hoop, rod, hurdles, fencing-wire, pig, pots,	-	•
ļ	pipes, ovens, sheet, railway, per ton		-
Ì	Jute, per ton		
 Vic No.8	Kerosene oil, per case		
,	,, quarter-cask		
	,, puncheon 0 9 1 0		
	,, leager and tun butt 1 8 ,, in bottle, quarts, 2 dozen and under 0 2	•	•
	" additional for each dozen 0 1		
	" additional for each dozen 0 04		
	,, Geneva, case		
	18 gallons and under		
	,, hogshead 0 6 1 0	,	
	", in bottle, quarts, 2 dozen and under 0 2  ", additional for each dozen 0 1		
	" pints, 6 dozen and under 0 3		
ļ	Lard, per package		
1	Lacqueredware. As Hardware.	- '	
ĺ	Lead, in bulk, roll, pipe, or package, per ton		
	Lime, per ton		•
-	Lucerne Seed, the bag		
	Machinery, per ton of 20 cwt. or 40 cubic feet		
ļ	" manufactured, per package		
į	Matting, the roll 2		
	Matches, per package 0 2 Millinery, per case or bale		
	Mill-stones, per ton weight	1	
l	Mother-of-Pearl Shells, loose, the ton		
`	,, F		

Act of Council under which levied.	SPECIFICATION OF TAXES, DUTIES, &c.—continued. under whi	hority ch originally plished.	At what Period
	· ·		*
			•
			•
	INWARD WHARFAGE RATES—continued.		
	IN WARD WHATEAGE RATES—continued.		
	s. d.		
{	Musical Instruments (not Pianos), per package		
	lbs., and under		
Ī	Nuts, the bag		•
	Oatmeal, per keg 0 2		
	,, in other package	1	
1	Oars, loose or bundle, per dozen		
	Oils—Fish, Seal, or Cocoanut, in casks, per 100 gallons 1 0 Oil-cake, per ton		
Ì	Oil, Castor, per case Oilmen's and General Stores—Anchovies, Arrowroot, Brandied	,	-
	Fruits, Bottled Fruits, Blacklead, Brunswick Black, Capers		
•	Chillies, Corn-flour, Dried Fruits, Fancy Soaps, Groats, Jams and Jellies, Isinglass, Macaroni, Maizena, Milk		
ļ	Swiss, Milk condensed, Mustard, Pearl Barley, Pickles, Preserves, Sauces, Salad Oil, Vermicelli, per case 0 2		
ļ	In tanks. See Iron Tanks. Oils, Linseed and other oils (not Fish, Seal, or Cocoanut)—		
	,, drum or keg		•
	,, barrel or quarter-cask	•	
	, puncheon 0 9 , 1 0		
	", tun butt	·	
	Ores, metallic, per ton		
	Paints, Colours, Putty and Dryers, packages of 56 lbs. and under 0 1		
-	,, packages from 56 lbs. to 112 lbs. inclusive 0 2 for each additional cwt. or fractional part 0 1		
	Paper—Paper Bags, Paper Hangings, Sand and Glass Paper, and Millboards, per package		
	Pepper, the bag 0 2   Perfumery, the case		
4 Vic. No. 8	Pianofortes, each		
· j	Piece goods, bale or case		
	the barrel		
	Potatoes, per ton Provisions, Beef		
	Tongues barrel or tierce 0 4.		
	", Tripe		
-	Pumice Stone ,,		
	Raisins, per 112 lbs., or fractional part thereof		
	Rattans. See Canes.		
	Rice, per ton		
	Saddlery, the package		*
	Salt—Rock, per ton		
	,, in cask or case of 2 doz. and under 0 2		
*	Sarsaparilla, the case		
	Seltzer or Soda Water, per dozen	*	
	Shooks, the bundle 0 2     Shot, package 224 lbs. and under 0 2		
	,, additional for each cwt. or fractional part 0 1 Skins, loose, per dozen		
	,, in hales	Ì	
	Soap, package 112 lbs. and under 0 2	ļ	
ł	,, additional each cwt	ĺ	•
	,, Caustic ,,		
ĺ	", ", in case or crate 1 0		
		İ	*

Act of Council under which levied.	SPECIFICATION OF TAXES, DUTIES, &c.—continued.	Authority under which originally established.	A what Period
	INWARD WHARFAGE RATES—continued		
	Spelter, the ton.		
Vic. No. 8 {	## Posts and Rails, per 100		-
	Tubs, per nest       0       4         Turnery, cask, case, or package       0       9         Turpentine, per keg, drum, or case       0       2         Twine, Sash Lines, and Halters, per package       0       2         Varnish or Polish, per package       0       2         Weigh-bridges. As Machinery.       0       2         Weighing Machines, portable, per package       0       9         Wire Netting, loose, per roll       0       2         , in package       0       8         Whaleboats and others       1       8         Whalebone, the ton       1       8	•	
	Whalehone, the ton       1       8         Wheelbarrows, single, each       0       2         "in packages.       As Hardware.         Whiting, the package.       0       4         Wheels, Coach or Cart, each       0       2         Wool, the bale       0       8         Woolpacks, per bale of 50 and under       0       8         Wool bagging, per bale       1       0         Wool bagging, per bale       1       0		-
	Yams, per ton		
-	OUTWARD WHARFAGE RATES.  One-half of the foregoing Inward Wharfage Rates to be levied on goods shipped outwards.		
S   S   T   T	When smaller packages subject to a specified rate under this tariff shall be enclosed or so fastened together as to form a larger package it shall be lawful to levy the prescribed rate on each package of which the said larger package is composed, goods contained in Iron Tanks excepted. When goods chargeable by weight under the foregoing tariff shall be n form or so packed that the measurement tonnage shall exceed the weight tonnage it shall be lawful to charge the wharfage rate by		·

		<del></del>	
Act of Council under which levied.	SPECIFICATION OF TAXES, DUTIES, &c.—continued.	Authority under which originally established.	At what period.
•			
	TONNAGE DUTY.		. ,
44 Vict. No. 8	Vessels fully laden discharging at any Public Wharf after s. d. the lapse of the Free lay days allowed shall pay per		
	register ton per day	-	
	and upwards, shall pay per register ton per day 0 0½  After twenty-five days, per register ton per day 0 0½		
	Under 240 tons register per day 10 0		
	Sundays and public holidays in all cases excluded.	'	
	FREE LAY DAYS.	,	•
	During which vessels fully laden discharging their cargoes at any public or private sufferance wharf are exempt from the payment of	, ***	
	Tonnage Rates.	· .	
44 Vic. No. 8 }	Exceeding 100 tons and not exceeding 200 tons register Four ,		•
	,, 200 ,, 300 ,, Six ,, 300 ,, Eight ,, And for every additional 100 tons or fractional part of	•	• •
-{	100 tons One day.  Excluding Sundays and public holidays in every case.		•
,	Districting Sandays and passic nondays in every case.	•	
. •			
	LICENSES.		•
,	,	3	•
	MINING.		
	Miners' Rights—If issued between 1 January and 30 June in any year to be in force till 31 December each 0 10 0	} .	
	If issued between 30 June and 31 December, to be in force till 31 December each 0 5 0		
	Miners' Rights may also be issued for any period not exceeding fifteen years upon payment of a sum at the rate of 10s. for every year for which the same is to be in force.		•
·	Business Licenses—If issued for twelve months each 1 0 0		
	If issued for six months 0 10 0		00 Mr 10M
	Mineral Licenses—For a period of twelve months 1 0 0	Proclamation	22 May, 1851. 23 May, 1851.
	LEASES OF AURIFEROUS TRACTS—1 to 25 acres alluvial and quartz reef	Government Notices	1 June, 1851. 7 Oct., 1851. 29 Mar., 1852.
37 Vict., No. 13, (1 May, 1874), Government	Mineral Leases—Not less than 40 acres nor more than 640 acres for Coal, and not less than 20 acres nor more	Acts of Council— 16, 17, 18, 19, and 20 Vict.,	1 Feb., 1853. 1 Oct., 1853. 1 Jan., 1855.
Regulations, 13 July, 1874	than 80 acres for other Minerals per acre 0 5 0	Nos. 43, 23, 19, 20 and 29; and	1 Jan., 1856. 11 Mar., 1857.
	Summons to attend Warden's Court 0 2 6	25 Vic. No. 4	22 Nov., 1861. 5 Aug., 1858.
	For each transfer 0 10 0	Government	9 Feb., 1862. 31 July, 1866.
	For each mortgage or other encumbrance 0 10 0	Notices	24 Sept., 1869. 17 Feb., 1870.
	For each sub-lease		13 July, 1874.
	For any of or extract from any entry record report	•	
	For copy of, or extract from, any entry, record, report, instrument, or document per folio 0 1 6	,	
,	For copy of any plan of one lease 0 5 0		
:	For copy of every additional lease on same plan 0 2 6		
	For inspection of any record 0 1 0		ě
Act of the Par-)	RENT OF RUNS HELD FOR PASTORAL PURPOSES BEYOND THE SETTLED DISTRICTS.		
liament of New South Wales, 25 Vict., No. 2 (18 Oct., 1861)	The minimum rent is £10 per annum—the rent being determined by the Minister charged with the appraisement, after an appraisement of the fair annual value of the runs for pastoral purposes.	} 25 Vict., No. 2	18 Oct., 1861.

Act of Council under which levied.	SPECIFICATION OF TAXES, DUTIES, &c.—continued.	SPECIFICATION OF TAXES, DUTIES, &c.—continued.			
	LICENSES—continued.				
,	RENT OF LEASES WITHIN THE SECOND-CLASS SETTLED AND UNSETTLED DISTRICTS.	£ s. d.			
Government Regulations of 1 Nov., 1861 ) 39 Vict., No. 13 (10 Aug., 1875).	Minimum rent of leases acquired at auction, for every section of 640 acres per annum Leases for special objects in the Settled and Unsettled Districts. Rent determined by Governor and Council.	1 0 0	{Government Regulations} {Government Regulations}	1 Nov., 1861. 28 Aug., 1875.	
Government Regulations of 1 Nov., 1861	TRANSFER FEES. Record of Transfer of Run Fee	2 0 0	Government Regulations Government Notice	1 Nov., 1861. 29 Dec., 1865.	
,	Timber and other Licenses.				
Land Acts Amendment Act of 1875. Land Acts Further Amendment Act of 1880. Timber Regulations of 24 Sept., 1878.	To cut timber, cedar, or pine, or for quarrying stone or digging clay, gravel, shells, or other material, per annum	4 0 0 2 0 0	Government Notices Crown Lands Occupation Act of 1861, and Lands Amendment Act of 1875 Regulations do.	18 Oct., 1861. 14 Dec., 1866. 10 Aug., 1875. 28 Aug., 1875. 1 Oct., 1878.	
Lands Acts 1861. Amendment Act 1875.	respectively.  ON RESERVES.—Licenses at various rates, as per Regulations and as sanctioned by the Executive Council.			·	
11 Vict., No. 16 (31 Aug., 1847).	AUCTIONEER'S GENERAL LICENSE  For all parts of the Colony, including the City of Sydney	15 0 0 2 0 0	Order of Governor King Act of Council 9 Geo. IV., No. 13	15 Jan., 1801. 9 Aug., 1828.	
20 Vict., No. 37 (18 Mar., 1857).	Registration of the same, and description of the premises of any Spirit Merchant, if his premises are situated within the boundaries of the City	30 0 0 0 20 0 0	} 20 Vict., No. 37	18 Mar., 1857.	
.	PUBLICAN'S GENERAL LICENSE.  To retail fermented and spirituous liquors do For permission to allow the game of billiards to	30 0 0	Government }	21 July, 1810.	
Act of Parliament	be played do For permission to allow the game of bagatelle	10 0 0	Acts of Council— 7 Geo. IV. No. 2	20 Feb., 1826.	
of New South Wales, 25 Vict., No. 14. (Assented to, 20 Jan., 1862).	To retail fermented and spirituous liquors,	5 0 0	6 Geo. IV. No. 4 11 Geo. IV. No. 11 3 Wm. IV. No. 8 2 Vict., No. 18	8 Feb., 1825. 12 May, 1830.	
	during the time the vessel is actually on her passage do	5 0 0	13 Vict., No. 29 17 Vict., No. 6 Government	2 Oct., 1849. 8 July, 1853.	
	Distilling Spirits do	10 0 0	Order} Acts of Council— 6 Geo. IV. No. 20 2 Vict., No. 24	3 Feb., 1821.  1 Nov., 1825. 12 Oct., 1838.	
19 77:4 37:07	RECTIFYING AND COMPOUNDING SPIRITS do	10 0 0	( Acts of Council— 2 Vict., No. 24	18 Sept., 1839. 12 Oct., 1838.	
13 Viet., No. 27 (27 Sept., 1849).	APOTHECARY, CHEMIST, OR DRUGGIST, or any other person to use a still of not more than 8 gallons for any scientific purpose, or for		( 3 Vict., No. 9	18 Sept., 1839.	
	making scent or perfume		Act of Council ( 3 Vict., No. 27 )	1 Oct., 1849.	
*13 Vict., No. 26 (9 Oct., 1849). *The 11th & 12th sections amended by Act of the Par-	HAWKER'S AND PEDLEG'S.  For trading on foot within a Police District Annually For trading by pack-horse or other animal, or by cart or other vehicle, or by a boat, vessel, or craft, within a Police District do Licenses may be granted on the first ordinary sitting day of any month.	1 0 0	Proclamation Act of Council 5 Wm. IV. No. 7	30 April, 1918. 25 July, 1834.	
liament of New South Wales, 26 Vict., No. 2	EXEMPTIONS.  Under the Act of Council 16 Vict., No. 4, sale of books pamphlets, periodicals, or other printed publications.				

Act of Council under which levied.	SPECIFICATION OF TAXES; DUTIES, &c.—continued.	Authority under which originally established.	At what Period.
-	${f LICENSES-continued}.$		
13 Vict., No. 37 (10 Oct., 1849).	PAWNBROKERS'.  For a Police District annually Licenses are in force for one year from the date thereof.	Act of Council 13 Vict., No. 37	10 Oct., 1849.
*6 Wm. IV, No. 2 (4 Aug., 1835).	STAGE CABRIAGE	Act of Council 6 Wm. IV, No.2	4 Aug., 1835.
4 Wm. IV, No. 7 (6 Aug., 1833). } 4 Vict., No. 17	PORTERS', SYDNEY do. 0 5 0  BOATMEN	Act of Council 4 Wm.IV, No.7	6 Aug., 1833.
(6 Oct., 1840) } 5 Wm. IV, No. 1 } (4 July, 1834). }	SLAUGHTERING CATTLE INTENDED FOR SALE do. 0 2 6	Government Order Act of Council 11 Geo. IV,	12 May, 1811. 15 Mar, 1830.
	* Repealed by Act 36 Vict., No. 14—so far as it is applicable to Stage Carriages, the licensed termini of which are brought within the Police District of Sydney.	No. 4	,
	<del></del>		
	TOLLS. s. d.		•
2 Wm. IV, No. 12 (9 March, 1832)	For every sheep, lamb, pig, or goat	Proclamation	30 Mar., 1811.
	If drawn by 2 horses or other animals		
-	by section 5 of 14 Vict., No. 5.		
	FERRIES.		
2 Wm. IV. No. 12 (9 March, 1832)	For every foot passenger horse, mare, gelding, ass, or mule, drawing or not drawing gig, dray, or cart, with two wheels only waggon, carriage, or other vehicle, with 4 wheels ox, or head of neat cattle, drawing or not drawing, being more than 10 in number not exceeding 10 sheep, lamb, pig, or goat  0 2	Government Order	7 May, 1823.
	Memo.:—The Governor, by Proclamation, can increase or diminish the above charges by Act 14 Vict., No. 5, section 5.		

Act of Council under which levied.	SPECIFICATION OF TAXES, DUTIES, &c.—continued.		Authority under which originally established.	At what Period.
	MARINE BOARD.			
	PILOTAGE AND LIGHT RATES.		· .	, :
	PILOTAGE RATES.	s. d.	-	·
	On arrival and departure	return unt of	il .	-
	HARBOUR AND LIGHT RATES.	s. d.		
	Every registered ship, whether propelled by steam or otherwise (vessels employed in the whaling trade excepted), a half yearly rate of per ton Such payment exempts any ship from any further payment at any port or place where tonnage dues are now or may hereaft leviable.  Such rates to be payable on or before 30 June and 31 December. No rate levied on any ship compelled to put into port by strewesther, or to repair damages.	other ter be		: ,
	HARBOUR REMOVAL DUES.	s. d.		
	For any ship not exceeding 300 tons	0 0 5 0 10 0 15 0 0 0 10 0		
	" 1,000 tons 3	0 0		
Act of the Par- liament of New South Wales, 35 Vic., No. 7	Exceeding 50 tons and not exceeding 100 tons 2	10 0 0 0 10 0 0 0 0 0	Proclamation Act of Council 3 Wm. IV. No. 6 16 Vict., No. 46 22 Vict., No. 4	31 Aug., 1832. 28 Dec., 1852.
· .	FEES FOR CERTIFICATES OF SERVICE.  For a master of a foreign-going ship	0 0		
	"""         of a coast-trade ship         """         1           """         of a harbor and river steamer         ""         1           For a mate of a foreign-going ship         ""         1           ""         of a coast-trade ship         ""         0           ""         For a first-class engineer's certificate         ""         1	0 0 0 0 0 0 10 0 10 0		
	Fees for Certificates of Competency.			
	,, of a coast-trade ship	10 0 10 0 10 0 10 0 0 0		-
,	For a first-class engineer's certificate	0 0 10 0 0 0	-	
	Exceeding 50 tons and not exceeding 100 tons 2 , 100 ,, 300 ,, 3	0 0 0 0 0 0 0 0		
	For vessels over 500 tons and under 750 tons register 2	0 0 10 0 0 0	) <u> -</u>	·

Act of Council under which levied.	SPECIFICATION OF TAXES, DUTIES, &c.—continued.	Authority under which originally established.	At what Period.
	SHIPPING MASTERS, SYDNEY AND NEWCASTLE.		·
27 Vict., No. 13 (22 April, 1864)	Vessels under 30 tons	1" Vict., No. 36	1 Jan., 1854.
Governor and Executive Council	FITZ ROY DRY DOCK, COCKATOO ISLAND.  Conditions.  All vessels belonging to H. M. Navy, the Colonial Government, and menof-war of other nations, will be admitted to repair in the Fitz Roy Dock, Sydney Harbour, free of any dock dues or rates, but they will be required to repay all actual expenditure of stores, wages, and material.  Al. other vessels will be liable to a minimum dock-rate of 6d. per ton per diem, if of 1,500 tons register or upwards, and an additional 4th of a penny per ton for every decrease of 50 tons or portion of 50 tons down to a maximum rate of 9d. per ton for a vessel of 300. tons, and all below, as set forth in the scale attached hereto.  Double rates will be charged for the day of docking.  The Tock dues will include and cover the cost of pumping, shoring wedges, and blocking, and the cost of all labour connected with opening and closing the Dock, and all incidental labour connected with the actual operation of docking a vessel.  No vessel will be permitted to enter the Dock with gunpowder or combustible ammunition on board.  Workshops and Machinery.  Vessels in Dock and private engineering establishments will be permitted to avail themselves of any portion of the machinery of the Dockyard workshops on payment of a rate per hour; preference being always given to the requirements of a vessel in Dock. These charges will be in addition to Dock dues, and in accordance with the rates mentioned in the subjoined Schedule.  The rate for the machinery will include the cost of putting and main taining the machine in motion, the use of the 20-ton overhead traversing crane, and all tools belonging to the Machine in use, but nothing further.	Governor and Executive Council	30 Aug., 1861.

Act of Council under which levied.	SPECIFICATION OF TAXES, DUTIES, &c.—continued.	Authority under which originally established.	At what Period.
	FITZ ROY DRY DOCK, COCKATOO ISLAND—contd		
	DOCK DUES.  Scale of Charges.  Per ton per diem		
Governor Gene ral and Executive Council	1,500 tons, and all above	Governor General	30 Aug., 1861
	Per hour, or fractional part of an hour.		
	Note.—The Dock has from 19 to 20 feet of water over the Caisson-sill at high-water an is new capable of taking in a vessel of 350 feet overall, and when completed, 400.  POSTAGE RATES.	d	
31 Vict., No. 4.	Letters.   S. d	Govt. Order Proclamation under Act of Council, 6 Geo. IV, No. 23 Acts of Council— 5 Wm. IV, No. 17 5 Vist., No. 17 11 Vict., No. 47 13 Vict., No. 38.	23 June, 1835. 25 Sept., 1838. 14 Dec., 1841. 15 June, 1848. 1 Jan., 1850.
	Seamen's and Soldiers' Letters.  Letters sent to or by Seamen and Soldiers in Her Majesty's Service, transmitted within the Colony, and between the Colony and any Post Office in the British Dominions, not exceeding ½ an ounce, and the postage prepaid 0 1	15 Vict., No. 12 16 Vict., No. 35 18 Vict., No. 17 20 Vict., No. 26 27 Vict., No. 7	22 Dec., 1851 27 Dec., 1852 30 Sept., 1854 11 Mar., 1857 1 April, 1874

	Council under hich levied.	SPECIFICATION OF TAXES, DUTIES, &c.—continued.	Authority under which originally established.	At what Period.
! !		POSTAGE RATES—continued.		-
	:	Book-Packets, Patterns, and Samples of Merchandise. s. d.  Town and Country. { Not exceeding 2 ounces		
		Victoria South Australia Tasmania Intercolonial. Western Australia New Zealand  Not exceeding 1 ounce 0 1  2 ounces 0 2  3 4 0 4  Every additional 4 0 4		
31 V	ic. No. 4	*British Colonies not mentioned above, the United Kingdom, and Foreign Countries to which books, packets, patterns, and samples of merchandise can be sent  *Wedensiand  Not exceeding 1 ounce 2 ounces 2 ounces 4  Every additional 4  Every additional 4	Govt. Order Proclamation un- der Act of Council, 6 Geo. IV, No. 23	23 June, 1810.
		Reports published by Religious, Charitable or Scientific Institutions existing in the Colony, for delivery within the Colony.  Not exceeding 4 ounces	Acts of Council,—  5 Wm. IV, No. 24  2 Vict., No. 17  5 Vict., No. 15  11 Vict., No. 47	23 June, 1835. 25 Sept., 1838. 14 Dec., 1841. 15 June, 1848.
37 V	ict., No. 1 {	NEWSPAPERS.  Newspapers printed and posted within the Colony for transmission within New South Wales or the Australasian Colonies are transmitted free of charge, except in the case of Newspapers posted at any Post Office or Receiver in Sydney, for delivery within the boundaries of the City, and Newspapers posted after seven days from the date of publication, which are subject to a charge of one penny each	13 Vict., No. 38	1 Jan., 1850. 22 Dec., 1851. 27 Dec., 1852. 30 Sept., 1854. 11 Mar., 1857. 1 April, 1864. 9 Oct., 1867. 1 Jan., 1874.
37 V	vict., No. 4	Frivate Boxes, per annum each {21s., 42s., or 63s., according to size of box.}  Fee on Registered Letters 0 4		
	. (	Tee on Registered Letters	J	
		*Additional rates are levied on behalf of Foreign Countries and for transit through Foreign Countries, by authority of His Excellency the Governor and Executive Council, under the provisions of the Act 31 Vict. No. 4. These additional rates being various and numerous, and, moreover, not being collected on behalf of this Colony, are not detailed in the above Schedule.	· } }	
	٠	MONEY ORDERS.	<u> </u>	
		Commission for issuing Money Orders.  In the Colony.  s. d.		
	1 Jan., 1863 {	For sums not exceeding £5		} i Jan., 1863.
	8 Apl., 1863 {	For sums not exceeding £5		8 April, 1863.
ıcil . 4.	1 June 1863			} 1 June, 1863.
cutive Cour ictoria, No	1 Jan.,1880 {	Hong Kong. For sums not exceeding £5		} 1 Jan., 1880.
Governor& Executive Council under Act 31 Victoria, No. 4.	2 August, 1880.	For sums not exceeding £2 2 .0  For sums exceeding £2, and not exceeding £5 4 .0  For sums exceeding £5, and not exceeding £7 6 .0  For sums exceeding £7, and not exceeding £10 8 .0	No. 4)	2 Aug., 1880.
	1 Apl., 1881 {	For sums not exceeding £5 2 0 For sums exceeding £5, and not exceeding £10 4 0		} 1 April, 1881.
	1 Sep ,1881 {	Cape of Good Hope.  For sums not exceeding £5		} 1 Sept., 1881.
	1 Jan.,1882 {	United States of America.  For any sum not exceeding £5		} 1 Jan., 1882.
	1 July,1883 {	For any sum not exceeding £5		} 1 July, 1883.

Act of Council under which levied.	SPECIFICATION OF TAXES, DUTIE	S, &c.—co	ntinued.		Authority under which originally established.	At what Period
		Ten words.	Each additional word.			
	ELECTRIC TELEGRAPH.		-			
	NEW SOUTH WALES.	s. d.	s. d.	s. d.		
-	Between all Stations in New South Wales, except Suburban Offices	1 0	0 1		-	
	Between Sydney and Suburban and City Branch Offices at Abattoirs, Balmain,		, ,	****	-	
	Camperdown, Crown-street, Darlington, Edgecliff, Exchange, George-street West,					*
·	Glehe, Haymarket, Hunter's Hill, King- street, Leichhardt, Marrickville, Miller's					
	Point, Newtown, Oxford-street, Padding- ton, Park-street, Pyrmont, Randwick,			•	li	
-	Redfern, Royal Hotel, St. Leonards, St. Peter's, Tattersall's, Waterloo,					
	Waverley, and William-street Between West Maitland, East Maitland,	06	0 1	••••	Ì	
	Morpeth, and Hinton Between Grafton and South Grafton	$\begin{array}{cc} 0 & 6 \\ 0 & 6 \end{array}$	0 1 0 1			
	Border Rates:— Between Albury, Corowa, Howlong, and			-		•
;	Moama, and all Stations in Victoria Press Rates:—	1 0	1 0	••••		
	Between all Stations in New South Wales, 10 words and under	0 6				
	Every additional word up to thirty-four		0 01			
	Over thirty-four words and up to one hundred words		l	1 6		
	Every additional fifty words or portion thereof			0 6		
Ì						
ļ	Victoria.					
1	From all stations in New South Wales					
	(excepting Border Stations) to Victoria Border Stations:—	2 0	0 2	••••		
The Governor and Executive	Between Albury, Corowa, Howlong, and Moama, and all Stations in	1 0	0.1		Act 20 Vict., No	
Council, 1 Nov., 1873, under Act	Victoria		0 1	••••	Order	)
20 Vict., No. 41.	From all Stations in New South Wales to Victoria, up to sixteen words	2 0	0 2			
	Over sixteen and up to one hundred words		·	3 0		
	Every additional hundred words or portion thereof			3 0	-	
	After office hours 50 per cent. additional will be charged on ordinary business.		0.4			
	Sunday rates	5 0	0 4			
	Tasmania.					
	From all Stations in New South Wales to		0.0			
	Tasmaia		0 3	****		
	Tasmanian cable charges—From 8:30 a.m. For one hundred words or portion	ı		5 0		
	thereof	4		2 9		
	thereof			2 9		
	South Australia.					
`	From all Stations in New South Wales to	,				-
	South Australia (excepting Overland Stations)		0 2		-	
	Press Rates:— From all Stations in New South Wales		-	-		
	to South Australia, up to sixteer		0 2			
	Over sixteen words and up to one hundred words			3 0		
	Every additional one hundred words or portion thereof			3 0		
	After office hours 50 per cent additional will be charged on ordinary business.		" -			•
Į.	Sunday rates	5 0	0 4		[]	1

which levied.	SPECIFICATION OF TAXES, DUTIES, &c continued.	under which originally established.	At what Period.
	ELECTRIC TELEGRAPH—contd. Ten words. Each additional word.		·
	SOUTH AUSTRALIAN OVERLAND LINE. s. d. s. d. s. d. From all Stations in New South Wales to-		
,	Strangways Springs         4 0 0 4          Peake          4 0 0 4          Charlotte Waters         5 0 0 5          Alice Springs         5 0 0 5		
	Barrow's Creek         6 0 0 6          Tennant's Creek         7 0 0 7          Powell's Creek         7 0 0 7          Daly Waters         7 0 0 7		
	Katherine         8 0 0 8          Yam Creek         8 0 0 8          Southport         8 0 0 8          Port Darwin         8 0 0 8		
	Western Australia. From all Stations in New South Wales to Western Australia	*	
	Press rates		
	Queensland 2 0 0 2 Press rates 1 0 0 1		
	From all Stations in New South Wales to New Zealand		٠
	Buitish and Foreign Business.  Price per word.	-	•
·	From all Stations in New South Wales to— Aden, direct		
	*China—Hong Kong		•
Act 20 Vict., No. 41	"Hangehow"       10 10         "Ningpo       10 10         "Ahanhing       10 11         "Soochow       10 9	20 Vict., No. 41. Govt. Order.	} 18 Dec., 1865.
	""">"" Chin Kiang       """"       10 10         """>" Nankin       """       11 1         """>" Chinkinagpoa       """       10 11         """>" Chining       """       11 0		·
	"Ting Ching"       11 1         "Tien Tsin       11 2         "Taku       11 3         "via Suez       19 2		
	""">""">""">""" Cochin China"       """">""">""">""" 7 0         Egypt and Cyprus       """>""       """>""       """>""       """>""       """>""       """>""       """	"	
,	India, via Madras—  West of Chittagong 8 1  East of Chittagong and Ceylon 8 3  Native Burmah 8 5		
	India, via Rangoon—       8 3         West of Chittagong       8 3         East       8 1         Ceylon       8 6		
	Native Burmah	-	
	Japan            12 6         Java         4 5         Malacca, via Singapore         5 9         Manilla         10 1		
	Penang		
	Russia in Asia, 1st region   <		
	* Telegrams to places in China not connected with the telegraph system are posted from the nearest telegraph station, and addressed, for example, thus—"Pekin, post Tientsin"; and a postal charge of 1s. 10d. is to be collected in addition to the prote at the respect telegraph station.		

Act of Council under which levied.	SPECIFICATION OF TAXES, DUTIES, &c.—continued.	Authority under which originally established.	At what Period.
	ELECTRIC TELEGRAPH—continued.		:
	per word.		
	BRITISH AND FOREIGN BUSINESS—continued. s. d. Turkey in Asia, via Suez—	]	
-	Islands (except Rhodes)		
.	1st region		
	Chios, via Syra cable		
. \	,, Asia—1st region		
	Government Messages to Great Britain 8 0 Press , , , 6 7		
	MADEIRA, ST. VINCENT, CENTRAL AND SOUTH AMERICA.		
	By Brazilian Submarine Telegraph Company's direct cables, via Suez and Madeira (route transmitted free)—		
	Madeira		,
	Brazil—Pernambuco		
	Fortaletza (Ceara)        1       1       4         Bahia and Maranham        1       2       7         Rio de Janeiro and Para        1       3       10		
	Santos, Moldonado, Santa Catarina, and Rio		,
	All other stations		
	Argentine Republic		
	Bolivia 1 7 1		
. []	Peru—Iquique		
.:	Mollendo and Islay		
	Callao and Lima 1 13 11	,	
	Eucador—St. Elena and Guayaqul		
	Other stations 2 1 6		
	Colon		
	Nicaragua—San Juan del Sur 2 0 9		
0 Vict., No. 41	Other stations	20 Vict., No. 41	} 18 Dec., 186
	San Salvador—La Libertad	Govt. Order.	
	Guatemala       2 1 11         Mexico—Salina Cruz       2 2 11		
	Goatzacoalcos		<u> </u>
	Tampico 2 4 5		;
	United States, Dominion of Canada, Mexico, &c. (via Valentia or via Brest.)		
	Alabama		-
	Arkansas		
.	Canada (Ontario and Quebec)	.	
	Colorado Territory—	<u>'</u>	
	Leadville . 13 3		
	All other places		
·	Columbia, British		-
	Dakotah Territory		
	Florida— Lake City	.	
,	Pensacola		
.	Talahassee		
	Georgia		
	Illinois		
	Indian Territory		
	Kansas Territory	*	
.	Kentucky		
	New Orleans	J	
	596—2 E	1	<u> </u>

ct of Council under which levied.	SPECIFICATIO	N OF TA	XES, DU	TIES, &c.	—contin	ued.		Authority under which originally established.	At what Period.
				•	•				<u> </u>
	ELECTRIC T	ELEĞI	RAPH-	-contin	ued.		Price per word.		
	UNITED STATES, DOMIN	NION OF	Canada,	Mexico	&c. (v	ria .	s. d.		•
	Maine		· DREST	•••			12 10		
	Manitoba Territory Maryland		• ••	••	••		13 8 13 0		
	Massachusetts		• ••	••	••		12 10		•
.	Mexico— Goatzacoalcos			•			15 5	.	
	Matamoras			••	••		13 7		
	Mexico City and			Stations		••	15 0 14 5		
	Tampico Vera Cruz			••	· ••		14 10		
	All other places				• :	••	$\begin{array}{ccc} 15 & 7 \\ 13 & 1 \end{array}$		
	Michigan Minesota		• ••	• •	• •	• •	13 1		
	Mississippi			••		••	13 3		
	Missouri — St. Louis						13 1		
11	All other places		• ••	••	••	•	13 6	[	
	Montana Territory Nebraska Territory	·· ·		••	••	;•	13 8 13 6		
	Nevada Territory			• • •	••		13 8		
il	New Brunswick			•••	• •	••	$\begin{array}{ccc} 12 & 10 \\ 12 & 4 \end{array}$		
	Newfoundland New Hampshire	• •		••	••	••	$\begin{array}{ccc} 12 & 4 \\ 12 & 10 \end{array}$		
	New Jersey	· :	•	••	• • •		13 0		
	New Mexico New York			••	••	• •	13 8		
[]	New York and E	Brooklyn		••	••		12 10		
	All other places	ř.		••	••	••	13 0		
	North Carolina Nova Scotia	••		••	••	• • •	13.3 12.10		
	Ohio				••	• • •	13 1		•
	Oregon Pennsylvania		• ••	••.	••	• •	13 8 13 0		
. ]]	Prince Edward's Isla	ind .	· · ·	••	••	•	12 10	•	
.	Rhode Island			••	••	••	12 10	. [	
	St. Pierre, Miquelon South Carolina			•••	••	• • •	$\begin{array}{ccc} 12 & 4 \\ 13 & 3 \end{array}$		
	Tennessee		. ,	••	••		13 3		
Vict., No. 41/	Texas Utah Territory			••	•	•••	13 6 13 8	20 Vict., No. 41.	1405 400
	Vancouver's Island		: ::	••			13 11	Govt. Order.	} 18 Dec., 186
	Vermont			••	••	••	$\begin{array}{ccc} 12 & 10 \\ 13 & 1 \end{array}$		
-	West	••		••	• •	••	13 1		. •
11	Washington Territor	у .		••	••	••	13 8		
	Wisconsin— Milwaukee						13 1		
* 1	All other places			• •	•••	••	13 6	ļ.	
	Wyoming	••		••	••	••	13 8		•
	THE WEST	INDIES,	&c., di	RECT.			a 0 10		
[]	Antigua Barbadoes			••	••	• •	1 2 10		
·	Berbice (British Gui			••	••	••	1 6 11		
	Colon (Aspinwall), 3 *Cuba—Bavama		of Panaı	na	••	• •	0 18 9	[]	
	" Cienfuegos			••		••	0 15 8		· · · ·
-	" Guantanam " Havanna	o		••	• •	••	0 16 4		
.	" Havanna " Manzanillo			••	••	• •	0 16 4		
,	" Santiago " All other St			••	••	• •	0 16 1 0 15 2		
	Demerara (British G		• ••	••	••		1 6 10		
	Dominica		• ••	••,	••	••	1 3 5		
	Grenada Guadaloupe	••		••	• •	••	1 3 3		
11	Jamaica	••		••	••	••	0 18 5	1	
11	Martinique Pansma—Isthmus o	f	•	••	••	••	1 3 8 0 18 6	1	
	Porto Rico			••	••	••	1 1 9	11.	
	St. Croix	• •	••	••	••	• •	$\begin{bmatrix} 1 & 2 & 1 \\ 1 & 2 & 7 \end{bmatrix}$		
	St. Lucia	••	· · · · · · · · · · · · · · · · · · ·	••	••	• •	1 3 11		
.[],	St. Thomas St. Vincent	•••		••	••	• •	$\begin{bmatrix} 1 & 1 & 10 \\ 1 & 4 & 2 \end{bmatrix}$		
	Trinidad	••		• •	••	••	1 5 1		`
.	* Messages to Cuba sl	nould be w	ritten in p	olain ordin	ary lang	uage.		11 .	
i l	Messages in code or cy Cuban Government reser	rves to its	elf the rig	ht to dema	ınd a tra	ınsla-			
·	tion before delivery. T the sender. Messages	to places	other th	an Havan	na shou	ld-be	1		
11	written in the Spanish entirely at the risk of th	language	, otherwi	se they a	re forwa	arded	1		
C1		e sender.							

Act of Council under which levied.	SPECIFICATION OF TAXES, DUTIES, &c.—continued.	Authority r which originally established.	At what Period.
	ELECTRIC TELEGRAPH—continued.		
•	Price per word.		
	CEXTRAL AMERICA (via Jamaica.)   £ s. d.		
	, All other places	:	
	SOUTH AMERICA (via JAMAICA.)   Bolivia—Autofagasta		
	CENTRAL AMERICA (via GALVESTON.)   Costa Rica		
0 Vict., No. 41	SOUTH AMERICA (via GALVESTON)   Argentine Republic   1 0 10   Bolivia—Autofagasta   1 4 1   Brazil—Babia   1 7 0   1 7 0   1 7 0   1 7 0   1 7 11   7 0   1 7 0   1 7 11   7 0   1 1 0   1 0	Vict., No. 41. ovt. Order.	} 18 Dec., 1866
I	AFRICA.  Tripoli		

### FEES.

No. 85.—SCHEDULE of Fees, &c., received by the several Officers in the respective Departments of the Government, specifying the authority under which they were originally established, and by which the present Rates were fixed, and at what period.

Authority under which levied, or by which legalized.	SPECIFICATION OF FEES.	Authority under which originally established.	At what Period.
	COLONIAL SECRETARY'S OFFICE.		
Act of Council 6 Geo. IV., No. 20. (1 Nov., 1825)	E s. d. 0 1 3	Govt. Order	12 Oct., 1811.
and 30 Sept., 1853, in pur- suance of the Act of Council 11 Vict., No. 39 (Aliens)	For every certificate of Naturalization 1 1 0	Govt. Notice	26 July, 1849.
Crown Lands Alienation Act of 1861	LANDS OFFICE.  Fee on each Deed of Grant from the Crown £1 0 0		
	SURVEYOR GENERAL'S OFFICE.		,
Govt. Notice, 12 Aug., 1858 }	Fees from Licensed Surveyors—on examination of candidates	Govt. Notice	12 Aug., 1858.
Secretary for Lands, 17 Sept., 1869	From Candidates for employment as Volunteer Draftsmen 0 10 0	Secretary for Lands	17 Sept., 1869.
Govt. Notice, 4 July, 1873	For erecting Gates 3 3 0 Every other Gate 3 1 0	Govt. Notice	4 July, 1873.
Secretary for Lands, 30 Dec., 1879	From Candidates for employment as Temporary Draftsmen 2 0 0	Secretary for Lands	31 Dec., 1879.
	COURT OF CLAIMS.	t .	
	FOR EXAMINING AND REPORTING UPON CLAIMS TO GRANTS OF LAND, UNDER THE GREAT SEAL OF THE COLONY OF NEW SOUTH WALES.		
	For every summons for witnesses, each summons containing four names, by the party requiring the same 0 2 6		
Act of Council 5Wm. IV., No.	For every witness examined, or document or voucher produced in evidence, by the party on whose behalf examined or produced	Act of Council, 4 Wm. IV., No. 9	} 28 Aug., 1833.
21. (2 June, ) 1835)	For taking down the examination of any witness 0 1 0  For every one hundred words after the first hundred, additional 0 1 0	121100	
.[	For every certificate granted by Commissioners, of default, refusal to answer, or wilful withdrawing of any witness. 1 0 0		·
Act of Council, 18 Vict., No. 11 (4 Aug., 1854)	For every final report, to be paid by the party or parties in whose favour report made 8 6 0	Ditto ditto, 5 Wm. IV., No. 21, and 6 Vict., No. 11.	Ditto ditto 2 June, 1835, 16 Aug., 1842,
	By the 10th section of the Act of Council 5 Wm. IV., No. 21, poor persons are allowed to appear and prosecute their claims without payment of any of the foregoing fees, if it shall appear to the Commissioners that they are not in a condition to pay the same.		, 101

Authority under which levied, or by which legalized.	SPECIFICATION OF FEES—continued.	Authority under which originally established.	At what Period.
	REGISTRAR GENERAL'S OFFICE.	,	
	MEMORIALS OF DEEDS AND OTHER INSTRUMENTS RELATING TO REAL PROPERTY,		-
	For receiving every will or certified copy or memorial of any deed for registration, including verifying the same and indorsement of receipt on original deed 0 7 6		-
	For every acknowledgment, before whomsoever made, and whether already made or to be thereafter made 0 10 0		
	*For the enrolment of every grant of land hereafter issued under the Great Seal of the Colony, where the quantity granted shall not exceed 50 acres 0 5 0		
Acts of Council	*For ditto, where the quantity shall be over 50 but under 300 acres	-	
7 Vic., No. 16 (20 Dec., 1843), 13 Vic., No. 45	*For ditto, where the quantity shall exceed 300 acres 0 10 0	Proclamation Acts of Council—	18 Jan., 1817.
(12 Oct., 1849), Act of the Par- liament of New	For every search of copy of any deed, or of any memorial of deed, or will of one property 0 2 6	6 Geo. IV., No. 22 5 Vict., No. 21.	16 Nov., 1825. 3 Jan., 1842.
South Wales 20 Vic., No. 27	For every search for any copy of any grant of land 0 2 6	7 Vict., No. 16	20 Dec., 1843.
	For every examined copy of memorial, or of any deed not exceeding six folios 0 5 0		
. 1	For every folio of 90 words, exceeding six folios 0 0 8		
	For every extract from any memorial, will, or other writing, per folio		
-	For receiving and noting every will deposited for safe custody 0 5 0		
l	For every search for will 0 1 0	}	
٠	* The fees for enrolment of grants of land are paid at the Lands Offic on the deliver of the grant, and are in addition to those payable for the preparation of the same.	y .	
11 Vict., No. 38 (1 Oct., 1847)	Certified copies of grants, at per folio of 72 words 0 •1 3	11 Vict., No. 38	1 Oct., 1847.
	CHARTERS OF INCORPORATION OR DEEDS OF SETTLEMENT OF BANKING OR OTHER PUBLIC COMPANIES.		
Act of Council 13 Vict., No. 45 (12 Oct., 1849)	For every examined copy of deed of public company or charter of incorporation, per folio	2 Vict 4 Vict., No. 13	
(12 000, 1010)	CERTIFICATES OF BAPTISMS, MARRIAGES, AND BURIALS.	,	
	For every search for certificates of marriages, baptisms, and burials	7 Viet., No. 16.	<b>20</b> Dec., 1843.
		-	
Acts of Council (11 Vict., No. 4,	REGISTRATION OF MORTGAGES OF SHEEP, CATTLE, AND HORSES, AND OF AGREEMENTS FOR THE PURCHASE OF WOOL.		
11 Vict., No. 58, and sections 2 and 3 of 14	For the registration of every agreement for the purchase of wool, or advances thereon		15 Sept., 1843
Vict., No. 24, made permanent by 23 Vict., No. 9	For the registration of every mortgage of sheep, cattle, and horses	7 Vict., No. 3.	20 Dept., 1010
ALL CONT. D.	1	-	
Act of the Parliament of New South Wales 26	1	-	
Vict., No. 10. (Assented to, 9 Dec., 1862)	For every entry	26 Vict., No. 10	9 Dec., 1862

uthority under which levied, or by which legalized.	SPECIFICATION OF FEES—continued.	Authority under which originally established.	At what Period
	REGISTRAR GENERAL'S OFFICE—continued.		
	BIRTHS, DEATHS, AND MARRIAGES.		
19 Vict., No. 34 { (3 Dec., 1855) . {	Every search in index          0       5       0         Every certified copy           0       2       0         Every marriage performed by Registrar         1       0       0	} 19 Vict., No. 34	1 Mar., 1856.
-	REAL PROPERTY.		
	FEES PAYABLE FOR THE PERFORMANCE OF THE SEVERAL ACTS, MATTERS, AND THINGS HEREIN SPECIFIED.		
	For hearing application to bring land under the provisions of this Act, or to be registered in respect to an estate of freehold of a deceased proprietor, to be paid to the Land Titles Commissioners, over and above the cost of all advertisements herein prescribed to be in such case published.		
	When the applicant is the original grantee, and the land has a never been sold, mortgaged, encumbered, or made the subject of settlement	·	
	When the title is of any other description, and the value exceeds £500 2 10 0  Ditto ditto exceeds £400 and does not		`
	exceed £500		
	Ditto ditto exceeds £200 and does not exceed £300 1 0 0  Ditto ditto when the value does not		
	exceed £200 0 10 0		
	Contribution to Assurance Fund upon first bringing land under this Act, and upon the registration of an estate of freehold in possession, derived by settlement, will, or intestacy:  In the pound sterling 0 0 0 0½		
ct of the Par- iament of New	Other Fees:— For every certificate of title 1 0 0 Registering memorandum of transfer, lease, mortgage, or		•
South Wales, 66 Vict., No. 9. Assented to, 7	encumbrance, or the transfer or discharge of a mortgage, or the transfer or surrender of a lease 0 10 0		
Nov., 1862)	Registering proprietor of any estate or interest derived by settlement or transmission		
nence and take ffect from and fter 1 Jan.,	For every registration abstract	26 Vict., No. 9	7 Nov., 1862
.863	Noting caveat 0 10 0 Cancelling or withdrawing of caveat, and service of notice to caveator or caveatee 0 5 0		
<u> </u>	Issuing order for foreclosure          1 0 0         For every search           0 2 0		
-	For every map or plan deposited		
	or other instrument deposited		. 1
	For registering vesting of lease in mortgagee, consequent on refusal of assignees to accept the same 0 10 0		
	For entering notice of marriage or death 0 10 0 For entering notice of writ, or order of Supreme Court 0 10 0 Taking acknowledgment of married women 0 5 0		
	Taking declaration in case of lost grant or other instrument, or where production of duplicate is dispensed with 0 10 0		
	For the exhibition or return of any deposited instrument, or for exhibiting or returning deeds surrendered by applicant proprietor 0 5 0		
	For certified copy, first five folios of seventy-two words 0 5 0 For every folio, or part folio, after first five 0 0 8 For every instrument drawn on parchment 0 2 6	-	
- }	Taking affidavit, or statutory declaration 0 5 0 When any instrument purports to deal with land included in	:	
. [	more than one grant or certificate, for each registration memorial after the first	,	
6 Vict., No. 7.	folios of seventy-two words each, a further sum of two shillings for each folio or part of a folio in excess of such six folios, and if there shall be more than one diagram in such certificate, a further sum of one shilling for every such diagram after the first diagram.		

Authority under which levied, or by which legalized.	SPECIFICATION OF FEES—continued.	Authority under which originally established.	At what Period.
		Ì	
	REGISTRAR GENERAL'S OFFICE—continued.		
•	TRADE MARKS.		
	· · · · · · · · · · · · · · · · · · ·	d.	
Act of the Par- liament of New South Wales, 28	Registration of Trade Mark	0 6 28 Vict., No. 9	26 May, 1865.
Vict., No. 9 (26 May, 1865)	Transfer of Certificate	lí	20 1249, 1000
*			
	;		
•			
•	CHIEF INSPECTOR OF SHEEP.		-
	REGISTRATION OF BRANDS.		
:	1		-
	For registering any brand, including the cost of advertising such be in the Gazette for two consecutive issues, and for publishing same in the Brand Directory of the Colony, as follows, namely:	the	
ļ	CATTLE. £ s.  The proprietor of 1 animal and not exceeding 20 0 5	d.	
	", 20 ", ", 100 0 10 ", 500 0 15 15 15 15 15 15 15 15 15 15 15 15 15	0.	
•	", 1,000 ", ", 3,000 1 5 ", 3,000 ", ", 4,000 1 10	0	,
·	,, 4,000 ,, ,, 6,000 1 15 ,, 6,000 and upwards 2 0		
Act of the Par- liament of New South Wales, 30	HORSES. The proprietor of 1 animal and not exceeding 10 0 5		
Victoria, No.12 (5 Oct., 1866)	$\begin{bmatrix} & & & & & & & & & & & & & & & & & & &$	0   -	٠.
Fo come into operation on and after 1 Jan-	", 100 ", ", 200 1 5 1 10 1 10 1 10 1 10 1 10 1	0	5 Oct., 1866.
uary, 1867	", 400 ", ", 600 1 15 ", 600 and upwards " 2 0	0	0 000., 1000.
		0	
	For the transfer of any brand, one-half of the above rates respectively, according to the scale mentioned.		
	For any extract from the Brand Directory, Gazette, or Brand Register, for the first hundred words, or portion thereof 0 1		
ļ	For every additional one hundred words, or portion 0 0		
	For notice of similarity of brand, or of distinguishing brand fixed upon by the Registrar, by post 0 1	0	
		<u> </u> .	
-		1	I
-			

Authority under which levied, or by which logalized.	SPECIFICATION OF FEES—continued.	Authority under which originally established.	At what Period.
	SUPREME COURT.  COMMON LAW AND GENERAL JURISDICTION.		,
	FEES PAYABLE TO THE PROTHONOTARY.  Administering oath of allegiance or office		
By the Judges of the Supreme	taking down and certifying the same) — The like fees. If required to attend at any other than his own office or residence (over and above his actual and necessary travelling expenses) an additional		
Court, in pursuance of the powers given them by the Act of Parliament 9 Geo. IV., cap. 83, sec. 16; and Act of the Colonial Legislature 4 Victoria, No. 22, sec. 23.	Taxing costs, whether in actions or between attorney and client If exceeding one hour	Act of Parliament 4 Geo. IV.	<b>1824.</b>
	All office copies, per folio of 72 words (and for certifying any such copy, 1s.)		
	Signing judgment after verdict		
Act of Council, 10 Vic., No. 10 (Assented to, 30th Oct., 1846)	All Court fees in actions for sums not exceeding £30 are abolished.		

Authority under which levied, or by which legalized.	SPECIFICATION OF FEES—continued.	Authority under which originally established.	At what Period,
,	SUPREME COURT—continued.		· · · · · · · · · · · · · · · · · · ·
	ECCLESIASTICAL JURISDICTION.	•.	
	FEES PAYABLE TO THE CURATOR OF INTESTATE ESTATES.		
ſ	Intestacies; where effects are collected by authority of the Court:	,	, :
	For every order to collect, where effects shall appear to be £ s. d. above £50		
Act of Council 11 Vict., No. 24	Where effects shall appear to be £50 or under		
	Curator's hands be under £20		
	MEMORANDUM.—The whole of the preceding fees (which are inclusive of all fees and affidavits for filing of the petition and order, the taking of the bond and oath, and every other incidental matter) are paid in each instance on the order, whether in cases of probate, orders to collect, or letters of administration.  On all moneys collected by the Curator of Intestate Estates, a commission at the rate of 5 per cent, which is paid into the Colonial Treasury.  If collected by an agent, an allowance of 3 per cent is made out of such commission, as a remuneration for his services.		
	PAYABLE TO THE PROTHONOTARY.	.	
	Miscellaneous Matters.		•
Act of Parliament 9 Geo. IV., cap. 83, and Act of the Colonial Legislature, 4 Vict., No. 22	Office copy of any will, per folio of 72 words	Act of Parliament 4 Geo. IV. cap. 96	} 1824.
	EQUITABLE JURISDICTION.		
	FEES PAYABLE TO THE MASTER.		
	Every appointment or warrant		

Authority under which levied, or by w hich legalized.	SPECIFICATION OF FEES—continued.		Authority under which originally established.	At what Period.
·	SUPREME COURT—continued.		,	
	EQUITABLE JURISDICTION—continued.			
	FEES PAYABLE TO THE MASTER—continued.	£ s. d.		
٠,١	Every special injunction, writ of ne exeat colonia, seques-	1 1 0		÷ .
	tration or writ of assistance	$ \begin{array}{cccccccccccccccccccccccccccccccccccc$		
	Office copy thereof			
	re-hearing	$ \begin{array}{ccccc} 0 & 10 & 6 \\ 0 & 5 & 0 \\ 0 & 10 & 0 \end{array} $		
	Filing answer or any pleading	0 5 0 0 2 6		
Act of Parlia-	Entering appearance, each defendant	0 10 6 0 1 0		
ment 9 Geo. IV, cap. 83,	On every exhibit to affidavit, or on taking accounts before the Master	0 0 6		
and Act of the Co-	Every other exhibit	0 1 0		·
lonial Legisla- ture 4 Vict.,	Every bond or recognizance Examination of any party or witness, inclusive of oath	0 10 6 0 2 6		
No. 22	If above one hour	$\begin{array}{cccc} 0 & 4 & 0 \\ 0 & 5 & 0 \end{array}$		
	Commission in Lunacy	$\begin{array}{cccccccccccccccccccccccccccccccccccc$		
	Grant of person or estate, or both, including enrolment Where value of property exceeds £500	$\begin{array}{c cccc} 1 & 1 & 0 \\ 2 & 2 & 0 \end{array}$		
	Every revocation, including enrolment	1 1 0		•
]	above table, which would in England be done and trans- acted in the High Court of Chancery, the like fees are in			
l	this Court demanded and taken as may lawfully be demanded and taken in the said Court of Chancery.			
	For filing a claim	0 5 0		
	For filing a caveat  For every order on the hearing of a claim, or on further	0 2 6		*
Act of Council	For every office copy thereof	1 0 0 0 10 0		
16 Vict., No. 13.	For every order or hearing exceptions	0 10 0 0 5 0		j
	office copies, the same fees as are now received by the  Master in Equity.		Act of Parliament	
By the Judges,	For every summons in Chambers	0 2 6	4 Geo. IV, cap. 96	, j 
under the authority of the Act	For every order in Chambers	0 7 6	B	
of Council, 17 Vict., No. 7)			.	
	COMMON LAW AND GENERAL JURISDICTION.			
ſ	SHERIFF'S OFFICE.  For the service of a summons (besides mileage to bailiff),			
	each defendant			_
· [	post) On caption of any defendant, under ca. re.	0 0 6		
	Service of foreign attachment (besides mileage to bailiff) each garnishee	0.50	6	
	On every bail bond Assignment of bail bond When the state of the state	0 5 0		
	Where a view shall be had—summoning a jury within five miles	0 3 6	1 3	, '
Act of Parliament	Attending a view within five miles of Sheriff's Office Attending a view at a greater distance	$\begin{array}{c ccccccccccccccccccccccccccccccccccc$	·   J	
9 Geo. IV, cap. 83, and	Mileage to Sheriff, per mile	$\begin{array}{c ccccccccccccccccccccccccccccccccccc$	[1	
Act of the Colo- nial Legislature 4 Vict., No. 22	On every warrant	0 1 0	·   <b>i</b>	
T 1100., 110. 22	Receiving and entering every order of suspension of any writ	0 2 6		
	On every enlargement of return Drawing and inserting every advertisement.	0 1 0	) <b>  j</b>	-
. !	Office copy of any document, per folio of 72 words For every office search, or inspection of any document	$\begin{array}{c ccccccccccccccccccccccccccccccccccc$		• .
	Attending every inquisition (in lunacy, or as to property	. 1 1 0		
	On every warrant in replevin	$\begin{array}{c ccccccccccccccccccccccccccccccccccc$		
	Executing every writ of fi. fa., ca. sa., or Judge's warrant on the first £100, and 2½ per cent. above that.	, 5 per cen	t.	
İ	Executing every writ of habere facias, the like on the rent or annual value.	e amount	of	

Auhority under which levied, or by which legalized.	SPECIFICATION OF FEES—continued.		Authority under which originally established.	At what Period.
	SUPREME COURT—continued.  COMMON LAW AND GENERAL JURISDICTION—co	ntinued.		
		£ s. d.	•	
	Sheriff's Office—continued.			
	Bailiff's Fees.			`
	Mileage or service of summons, and for executing any writ (out only)  But if defendant served at same time with two writs, each writ, per mile  Or if with more than two writs, each writ, per mile  Ditto, conveying any party to gaol, per mile  Possession money, per diem  Caption fee, each person taken	0 0 9 0 0 6 0 0 4 0 1 0 0 4 0 0 10 6		
	FEES TAKEN BY THE PROTHONOTARY.			
	Bills of Sale.			
Act of Council 19 Vict., No. 2 (18 July, 1855).	For searching the registers or bills of sale, for every search against one person	0 0 6 0 1 0 0 2 6	} 19 Vict., No. 2	18 July, 18ô5;
	Equitable Jurisdiction.			
	Arrest upon any warrant or attachment	0 5 0 0 2 6 0 0 9		·
	COMMISSIONERS OF THE SUPREME COURT FOR TAKING AFFIDAVITS OR RECOGNIZANCES AND ACKNOWLEDGMENTS.			
Act of Parliament 9 Geo. IV., cap. 83, and Act of the Colonial Legislature 4 Vict., No. 22	Every oath administered in the country Ditto in town	0 2 0 0 1 0 0 0 6 0 5 0	Act of Parlia- ment4Geo.IV., cap. 96	1824.
	ling expenses)	1 1 0 1 1 0 0 5 0 0 10 6		
	Every recognizance, of whatever kind	0 5 0 0 2 6 2 2 0		·

uthority under which levied, or by which legalized.	SPECIFICATION OF FEES—continued.	Authority under which originally established.	At what Period.		
	SUPREME COURT—continued.				
	DIVORCE AND MATRIMONIAL CAUSES COUR	т.			
	Scale of Fees—to be taken in the Registrar's Office	•			
	Filing.	£ s.	d.	,	
	Every petition Every answer, reply, or other pleading or statement in nature of a pleading	0 5	0		
	Every application for order for protection, or for discharging of any such order	0 5			
. [1	Engrossment of proceedings on parchment	0 5 0 1			·
-     	Entering.				
	Appearance Address Decrees and orders, per folio	$\begin{array}{ccc} 0 & 2 \\ 0 & 2 \\ 0 & 0 \end{array}$			
		0 0	Ĭ		
	Issue of Writs, &c. Signing and sealing every citation	0 5 0 5	0		
	Every writ of fieri facias attachment, or other writ not herein specially provided for	0 5 0 5	0		
	Affixing seal of Court to any commission or other document	1 0			
	Decrees and Orders.  For every decree	1 0 0 10			
	Settling. Every advertisement	0 5	0		
	Perusing and settling every settlement or deed connected therewith, if not exceeding thirty folios Exceeding thirty and not exceeding fifty folios	1 0 1 10 2 10	0		
udge of the Court, in pursuance of power	Exceeding one hundred folios  Examining engrossment with draft affidavit not exceeding fifteen folios	3 0	0		
by the 44th section of the Act 86 Vic. No. 9.	If exceeding filteen folios, then for every fifteen folios Settling every bond, recognizance, or other deed or document not herein specially provided for, per folio Signing approval	<ul><li>0</li><li>3</li><li>0</li><li>0</li></ul>	6 0	Act 36 Vic. No. 9 came into opeation	3 March, 18 1 July, 1873
,	Oaths and Exhibits.  For each oath administered	0 1 0 0			
	Miscellaneous. For setting down cause for hearing	0 10	0		•
	For setting down motion or other application  Every office search  If same exceed half an hour		0		
.	Receiving or handing over exhibits or other documents deposited, and comparing same with schedule	0 5	0		
	Posting every notice Office copy, per folio Certified copy, per folio	$\begin{array}{ccc} 0 & 1 \\ 0 & 0 \\ 0 & 0 \end{array}$	6		
	Every warrant  Taxing costs, 2½ per cent. on the amount allowed.  For every other proceeding not herein specially provided for, the same fees as for the like or analogous proceeding in Equity.	0 3	0		
	FEES—to be taken in Judge's Chambers.  For every summons  For every order thereon	0 2 0 3 0 1			
	MEMO.—All affidavits filed with the Associate, and used before the Judge in Chambers, are to be forwarded by the Associate to the Registrar forthwith, after the application to which they relate shall have been disposed of. For any other proceeding or business not above specifically				
	provided for, the same fees as for like or analogous proceedings at Common Law or in Equity, as the case may be.				

Authority under which levied, or by which legalized.	, SPECIFICATION OF FEES—continued.	Authority under which originally established.	At what Period.
	COURT OF INSOLVENCY.		
	FEES TAKEN BY THE CHIEF COMMISSIONER AND OTHERS IN INSOLVENT ESTATE PROCEEDINGS.		
	CHIEF COMMISSIONER.	-	
	Upon filing every petition by a person surrendering his estate as insolvent, including the Chief Commissioner's order thereon, where the assets shall appear not to exceed £100 2 6		
•	When above that amount 5 0		
	For drawing and inserting each advertisement, besides the expenses paid for advertising, when required to be done by him 2 6		
	Upon receiving and filing every petition against a person having committed an act of insolvency		
	For every affidavit used therewith 1 0		
	For the Chief Commissioner's order thereon 5 0		
	For every summons of debtor to show cause 5 0		
	For every examination taken on the hearing, per folio of ninety words		•
il	For every person examined or document exhibited 1 0		
]	For making up and recording the judgment thereon 5 0		
	For taxing costs in any case (same as in the Supreme Court Office).		
	For making every necessary application and report to the Court, or a Judge, or the Chief Commissioner, and minute of the order thereon		
	For every warrant of attachment of movable property 2 6	By the Judges of the Supreme	
	For every summons for the attendance of a person to give evidence or be examined	Court, under the authority of the Act of the Colo-	
Act of Council   7 Vict, No. 19   (21 Dec., 1843, <	For every certified extract from, or copy of proceedings relating to, insolvent estates, of less than ninety words 2 6	nial Legislature,   5 Vict., No. 17.   See Rules and	
and 25 Vict., No. 9)	And above that number, per folio 0 4	Orders of the Supreme Court,	
	For every inspection of proceedings in each estate not exceeding half an hour	published in the New South Wales Government Ga-	_
	For every summons or other process for procuring the attendance of any person before the Court, or any Judge, or before the Chief Commissioner (same as in the Supreme Court Office in similar cases).	zette, dated .	4 Jan., 1842.
	CHIEF AND OTHER COMMISSIONERS.		
·	For presiding at meeting of creditors, in estates under £100 assets		
	For presiding at any meeting of creditors, per diem 15 0 For every proof of debt, to be paid by the person offering it 1 0 For swearing every affidavit, by the party sworm 1 0 For every affidavit, filed by the party using it 1 0 For every person examined, by the party producing him 1 0 For making up the minutes, and reporting when necessary the proceedings at any meetings of creditors 5 0 For every warrant for apprehension of insolvent 5 0 For every warrant of commitment of any person 7 6	7 Vict., No. 19.	
	MESSENGERS', FEES.		
	For making every attachment of person or property (the same as now paid for service of civil process of the Supreme Court,		•
	and mileage). For making inventory and notice, and report to Commissioner 2 6 Copy of ditto 2 6		
!	SHERIFF'S FEE.		
	For registering every order for sequestration, and delivering to Chief Commissioner	1.	

Authority under which levied, or by which legalized.	SPECIFICATION OF FEES—continued.	Authority under which originally established.	At what Period.
	FEES TAKEN BY THE REGISTRARS OF THE SEVERAL DISTRICT COURTS.	-	
Governor & Executive Council, 27 Jan., 1871, 23 Mar., 1871 (under Act 22 Vict., No. 18.)	## St. d.    For filing every plaint, issuing summons, &c   In cases not exceeding £5	22 Vict., No. 18	12 Nov .,1858.
	GOVERNMENT PRINTING OFFICE.		
By Notice in the Govt. Gazette, dated 6 Jan., 1860, and by Colonial Treasurer, 19 July, 1871, and 19 Nov., 1878.	"Government Gazette."  To Subscribers, £1 10s. per annum; 17s. 6d. per half-year; 12s. 6d. per quarter; 5s. per month; single copies for current year, 6d.; previous years, 1s. each.  Advertisements.  At the rate of 3s. for the first eight lines (or under), and 3d. for every additional line.  Pabliamentary Papers.  To Subscribers, £2 10s. per annum	Governor, by Notice in Govt.	6 Jan., 1860. 19 July, 1871, and 19 Nov., 1878
By Colonial July, 1863	Separate copies of Bills, Acts, &c., at the rate of 3d. per sheet of four pages, up to four sheets; and 1d. for every sheet, or portion of a sheet, beyond four sheets.  Parliamentary Debates.	Surer	4 July, 1001.
Secretary, 29 Oct 1879.  By Notice in the Goot. Gazette, dated 15 Dec., 1865	POUNDREEPERS.  For each animal described, 1s	Secretary  By Colonial Treasurer	} 29 Oct., 1879 } 27 Oct., 1875

Authority under which levied, or by which legalized.	SPECIFICATION OF FEES—continued.	Authority under which originally established.	Át what Period.
,	CORONERS.		
Act of Council, 6 Geo. IV, No. 20 (1 Nov., 1825)	Upon every inquisition taken upon view of the body slain, of the goods and chattels of him that is the slayer and murderer, if he have any	Govt. Order	6 March, 1822.
	ORDNANCE STOREKEEPER.		
	RATES OF LIGHTERAGE FROM SHIPS OR VESSELS BY WHICH EXPLOSIVES ARE IMPORTED.		
	For each package containing Cartridges (small ammunition) s. d. 0 4		
	For each barrel or package containing 51 lbs. loose Gunpowder and upwards to 100 lbs., and for each package of Canister-powder containing 48 lbs. and upwards 0 3		
	For each barrel or package containing 50 lbs. loose Powder and under, and for each package of Canister-powder containing under 48 lbs		
	Any other explosive to be liable to similar charges; but if the rates in any case shall not amount to 7s. 6d., the minimum charge, instead of the above rates, shall be		
	RATES OF CHARGES FOR DELIVERY OF GUNPOWDER FROM MAGAZINES BY LAND AND WATER, TRANSPORT OR SEPARATELY (AS THE CASE MAY BE).		
40 Vic. No. 1 (27 June, 1876)	For one or any number up to ten barrels or packages, each containing not more than 50 lbs. of Gunpowder, but not exceeding 10 packages, to be conveyed by land and water at one time on each person's order, the minimum charge to be	}40 Vict., No. 1.	27 June, 1876.
	For every barrel or package, each containing not more than 50 lbs. of powder in excess of 10 packages conveyed by land and water, at per package 0 4		
·	For one or any number up to ten of barrels or packages, each containing 51 lbs. of Gunpowder and up to 100 lbs., but not exceeding 10 packages, to be conveyed by land and water at one time on each person's order, the minimum charge to be		
	For every barrel or package, each containing 51 lbs. of powder and up to 100 lbs. in excess of 10 packages, to be conveyed by land and water, at per package 0 8		·
	And in cases of land carriage (exclusive of railway carriage) and water transport being separately done in either of the foregoing cases, the charges shall be at half the rates hereinbefore stated.		
	Any other explosive to be liable to similar charges.		
	,	-	

Authority under which vied, or by which egalized.	SPECIFICATION OF FEES—continued.	Authority under which originally established.	At what Period.
	ORDNANCE STOREKEEPER—continued.		
40 Vic., No. 1 (27 June, 1876)	RATES OF STORAGE.  S. d.  For each barrel or package containing upwards of 50 lbs. of Gunpowder, for any period not exceeding six weeks.  For each barrel or package containing upwards of 50 lbs. of Gunpowder, for any period above six weeks, per week  For each barrel or package containing 50 lbs. and under of Gunpowder, for any period not exceeding six weeks  For each barrel or package containing 50 lbs. and under of Gunpowder, for any period above six weeks, per week  Any other explosive to be liable to similar charges.	40 Vict., No. 1.	27 June, 1876
	For every license granted for a magazine	J	
27 Vict., No. 9 (14 April, 1864)	CATTLE EXPORT ACT.  For every head of cattle examined, 1s	27V ict., No. 9	14 April, 1864.
Proclamation, dated 20 Jan., 1380)	SHEEP DISEASE PREVENTION ACT.  Owner of every 1,000 rheep, or portion of 1,000 sheep, per annum, 7s. 6d. (No contribution payable by any owner whose sheep do not exceed 500.)  PASTURES AND STOCK PROTECTION ACT.	3 Wm. IV, No. 5 5 Wm. IV, No. 19 6 Wm. IV, No. 10 2 Vict., No. 27 5 Vict., No. 27 5 Vict., No. 3 9 Vict., No. 3 10 Vict., No. 27 11 Vict., No. 27 12 Vict., No. 27 12 Vict., No. 10 12 Vict., No. 10 13 Vict., No. 27 14 Vict., No. 27 15 Vict., No. 27 17 Vict., No. 10 18 Vict., No. 10 19 Vict., No. 10 19 Vict., No. 10 10 Vict., No. 3 10 Vict., No. 3 11 Vict., No. 3 12 Vict., No. 3 13 Vict., No. 13 14 Vict., No. 16	31 Aug., 1832. 28 Oct., 1834. 9 Oct., 1835. 29 Aug., 1838. 9 June, 1840. 26 May., 1842. 1 Aug., 1844. 27 Oct., 1846. 24 Oct., 1853. 18 Nov., 1854. 22 Nov., 1858. 26 Mar., 1861. 22 Sept., 1863. 18 Jan., 1864. 27 Dec., 1865. 6 Dec., 1866.
44 Vict., No. 11 (12 July, 1880)	Owners to pay an annual rate of 5s. for every 100 head of large stock or portion of 100, and 1s. for every 100 sheep or portion of 100, but no rate to be levied upon any owner of less than 500 sheep or 100 head of large stock.  (The term "Large Stock" to include bulls, cows, oxen, steers, heifers or calves, or any horses, mares, geldings, fillies, feals, asses or mules.)		
By Act of Council 14 Vic., No. 30, and Orders and Regulations of 3 Dec., 1864	GLEBE ISLAND ABATTOIR.  SLAUGHTERING FEES—(Reserved Abattoir).  For every ox, cow, bull, heifer, or steer (including an Inspection Fee of 3d.)	14 Vict., No. 36 And Orders and Regulations of	22 Aug., 1860. 22 Aug., 1860. 1 June, 1861.
	INSPECTORS OF SLAUGHTER-HOUSES AND OF CATTLE INTENDED FOR SLAUGHTER,  IN THE SEVERAL TOWNS THROUGHOUT THE COLONY TO WHICH THE PROVISIONS OF THE ACT OF COUNCIL 5 WM. IV, No. 1, HAVE BEEN EXTENDED.		
Act of Council 5 Wm. IV, No. 1 (4 July, 1834)	For the inspection of each and every head of cattle intended to be slaughtered for sale	Govt. Order Acts of Council— 11 Geo. IV, No. 4 2 Wm. IV, No. 15	

Authority under which levied, or by which legalized.	SPECIFICATION OF FEES—continued.	Authority under which originally established.	At what Period.
	· · · · · · · · · · · · · · · · · · ·	,	1200
	INSPECTORS OF WEIGHTS AND MEASURES.		
	FOR EXAMINING, COMPARING, AND STAMFING ALL WEIGHTS AND MEASURES WITHIN THEIR RESPECTIVE JURISDICTIONS.		
	Brass Iron  Brass Metal  Weights. Weights oxcept  Prass.		
	1 cwt.   cach   0 9   0 3   3   4	16 Vie, No 31	Dec., 1952.
Act of Council 16 Vic., No. 34 (21 Dec., 1852).	Bushel		
	COPPER OR OTHER METAL MEASURES OF CAPACITY OF LIQUIDS.  5 gallons	Act of Council \ 3 Wm. 1V, No. 4 \}	24 Aug., 1832,
	DRUNKARDS PUNISHMENT ACT.		
Act of the Par- liament of New South Wales, ( 30 Vict., No. 5 (24 Sept., 1866).	Any person found drunk in any highway, street, road, or public place, liable, on conviction, to a fine or penalty not exceeding twenty shillings.  Drunk and disorderly persons, on conviction, liable to a fine or penalty not exceeding forty shillings.	30 Vict., No. 5	21 Sept., 1866.
	CLERKS AT POLICE OFFICES AND PETTY SESSIONS, AND CLERKS OF MAGISTRATES ACTING SINGLY.		
Act of Council, 4 Wm. IV, No. 5 (16 July, 1833).	Summons, copy and serving	Proclamation ••	28 Oct., 1824.
Act of Council, { 16 Vic., No. 34. {	For copies of depositions to a prisoner committed to take his trial, per folio of 90 words	Act of Council 4 Wm. IV, No. 4	24 Aug., 1832.

Authority under which levied, or by which legalized.	SPECIFICATION OF FEES—continued.	Authority under which originally established.	At what Period.
•	REGISTRATION OF DOGS.		
,	Payable annually.		
Act of Council 6 Wm. 1V, No. 4 (25 Aug., 1835) Amended by Act of the Parlia- ment of New South Wales.	For each dog 2 6 0 6	11 G. IV, No. 8	14 April, 1830. 29 Feb., 1832.
39 Vict., No. 6, 22 July, 1875. Came into force 1 October.			
	IMPOUNDING.		
	RATES OF DAMAGE TO BE CHARGED FOR TRESPASS.		
	In any garden, In any paddock meadow,		
	of grass enclosed by a sufficient fence.	y	•
- (	For every horse, mare, gelding, colt, filly, ass, mule, bull, cow, ox, heifer, steer, calf 1 0 4 0	-    }	
	For every ram, ewe, sheep, or lamb 0 1 0 4	-	
	For every goat For every pig		
	Entire horses and bulls above the age of one year, each £5.  (In addition to authorized poundage fees.)		
tAct of the Par liament of New South Wales,	RATES OF MILEAGE FOR DRIVING OR TAKING ANIMALS TO THE POUND.	Garage	
29 Vict., No. 2. 20 June, 1865.*	Per Mile.	Government Order Acts of Council— 4 Wm. IV, No. 3	21 Sept., 1811. 12 July, 1833.
tion, 1 July, 1865 † Amended by Act, 32 Vict., No. 11, 30 Mar., 1869	Every horse, mare, gelding, bull, cow, ox, heifer, steer, calf	19 Vict., No. 36	18 Dec., 1855.
	Every 100 rams, ewes, sheep, or lambs, or under that number 6d. for the first 1d for every hundred or portion of a hundred above that number.	-    f	
	Every goat		
	Note.—The term "cattle" to include bulls, cows, oxen, heifers, steers, and calves.  The term "horses" to include horses, mares, geldings, colts and fillies, assembles, and foals.  The term "sheep" to include rams, ewes, wethers, and lambs.  The term "ammal" to include cattle, horses, sheep, goats, and swing	1	
	whether one or more.		·

## ACCOUNTS, WEIGHTS, AND MEASURES.

No. 86.

	Weights.	Measures.
Accounts KEPT IN Pounds, Shillings, and Pence.	The Weights in use are the Standard Imperial Weights of Great Britain, as regulated by the Act of Council 16 Victoria, No. 34. By this Act, Gold, Silver, Platina, Diamonds, or other Precious Stones, are to be sold by Troy Weight, and Drugs, when sold by retail, may be sold by Apothecaries' Weight.	The Measures in use are the Standard Imperial Measures of Great Britain, as regulated by the Act of Council 16 Victoria No. 34.

### COURSE OF EXCHANGE.

No. 87.—RETURN showing the Rate per Cent. per Annum Discount on Local Bills, and the Rate of Exchange on Bills on London, in the Year 1883.

	iod.	Rate per C	ent. per Annu on Local Bills.	m Discount	Rate of Exchange on Bills on London,				
BANKS.	` From	То	(Ranging fr	om under 95 de 6 days currenc	vs to above	Maximum Purchase Rate.	Minimum Purchase Rate.	Selling	Selling
	-		Under 95 days currency.	From 95 to Abov 125 days currency.		Maximum Ra	Minimum Ra	Maximum Selling Rate.	Minimum, Selling Rate.
·		,							
New South Wales	r Jan.	31 Dec.	7 %	8 %	9. %	disc 4	r % disc.	3 % prem.	⅓ % prem.
Commercial	"	. ,,	7 %	8 %	9 % {	60 days st. ½ disc. Sight par.	60 days st. 4 % disc. Sight par.	60 days st. \$\frac{2}{4} \%\$ 30 days st. \$\frac{1}{4} \%\$ sight \$1\frac{2}{4} \%\$	11 % prem.
Australasia	,,,	"	7 %	8 %	9 %	§ %	<del>1</del> %	₹ %	<del>1</del> %
Union of Australia	"	"	7 %	8 %	9 %	₹% disc.	Par.	₹% prem.	⅔ % prem.
Australian Joint Stock		, , , , , , , , , , , , , , , , , , ,	7 %	7 %	8 % to 9 %	₹ % disc.	1 % disc.	3 % prem.	½ % prem.
London Chartered	,,	"	7 % & 7½`%	8 % & 8½ %	9 % & 9½ %	4 % disc. {	3 % to 1 % } disc.	$\frac{1}{2}$ , $\frac{3}{4}$ , $\frac{5}{8}$ prem.	ਫ਼ੈ, ੈ, ੈ prem.
English, Scottish, and Australian Chartered	,,	· . »	7 %	8 %	9 %	½ % disc.	½ % disc.	3 % prem.	⅔ % prem.
Oriental Chartered	"	"	7 %	8.%	9 %	½ % disc.	Par.	₹% prem.	⅔ % prem.
City	,,	,,	7 %	8 %	9 %	1 % to 8	½ to § % {	½ to ¾ % prem.	½ & ‡ % prem.
Mercantile	,,	"	7 %	8 %	9 %	Par. {	£99 128.6d. per £100.	£100 158. per £100.	£100 10s. per £100.
Bank of New Zealand	,,,	"	7 %	8 %	9 %	½ & ¾ %	Par. {	$\frac{1}{2}$ , $\frac{5}{8}$ , $\frac{3}{4}$ % prem.	½ & ½ % prem.
Federal Bank of Australia (Limited)	33	٠,,	8 %	9 %	10 %	<del>1</del> %	ŧ% {	` 1 %	<del>1</del> %.
Queensland National	,,	,,	7 %	8 %	9 %	1/2 %	Par.	<del>3</del> %	<del>1</del> .%
							-		

## RATES OF INTEREST.

No. 88.—RETURN showing the Rates of Interest allowed to Depositors by the Banks in the Year 1883.

Banks.		Per	iod.	Rates of Interest allowed on Deposits for				
Donas,	Datas.				From To		6 Months.	12 Months.
Bank of New South Wales '				1 Jun	31 Dec	per cent. 4	per cent.	per cent.
Commercial Bank	4-4	•••		ı "	31 "	4	5	6
Bank of Australasia	•••	•••		ı "	31 ,,	4 -	5	6
Union Bank of Australia				r ,,	31 "	4 .	· 5	, 6
Australian Joint Stock Bunk				ı ,,	31 "	4	. 5	6
London Chartered Bank'	1			ı "	31 ,	4 an ! 5	5 and 6	6 and 61/2
English, Scottish, and Australian Cha	rtered B	ank		ı ,,	31 ,,	4 -	5	6
Oriental Chartered Bank		•••		ı "	31 "	4 .	5	6
City Bank		•••		I ,,	31 ,,	. 4	5	6 and 6½
Mercantile	•••	•••		I ,,	131 "	6	6	6
Bank of New Zealand	•••			I ,,	31 "	4	5	5½ and 6
The Federal Bank of Australia (Limi	ted)	•••		ı ,,	.31 "	5	. 6	6 <u>}</u>
Queensland National Bank	•••	•••		I ,,	31 "	4	; 5	6
	•					•	•	

# COIN AND BULLION.

No. 89.—RETURN showing the amount of Coin and Bullion in the Sydney Branch of the Royal Mint, Colonial Treasury, and the Banks in the Colony, on 31st December, 1883.

		,	On 31st December.			Average of the Year	·.
		, Coin.	Bullion.	Total.	Coin.	Bullion.	Total.
In	the Sydney Mint	£ s. d.	£ s. d.	£ s. d.	£ s. d.	£ s. d. 45,193 16 o	£ s. d.
In	the Colonial Treasury		***************************************	***************************************		•••••	
	New South Wales	795,970 10 11	33,296 10 4	829,267 1 3	694,8131 2 6	51,074 2 0	745,887 4 6
	Commercial	713,021 12 5.	7,345 19 8	720,367 12 1	677,014 12 7	7,625 6 6	684,639 19 1
	Australasia	119,672 17 2	••••••	119,672 17 2	206,045 19 10	1,288 18 9	207,334 18 7
1	Union of Australia	34,345 0 6	••••••	34,345 0 6	223,400 13 1	474 12 3	223,875 5 4
1.	Australian Joint Stock	415,341 10 4	•••••	415,341 10 4	337,502 8 1	10,773 8 6	348,275 16 7
	London Chartered	75,056 6 5	************	75,056 6 5	65,495 5 6	192 11 10	65,687 17 4
Banks.	English, Scottish, and Australian Chartered	122,822 19 5		122,822 19 5	122,865 13 2		122,865 13 2
, m	Oriental Chartered	106,802 5 9	3,904 8 10	110,706 14 7	78,073 10 o	3,536 13 8	81,610 3 8
	City	110,756 2 7	1,669 16 9	112,425 19 4	96,496 15, 2	1,262 5 1	97,759 0 3
	Mercantile	110,544 9 7	•••••	110,544 9 7	75,721 0 4		75,721 0 4
	Bank of New Zealand	77,878 10 11	180 9 2	78,059 o 1	80,380 19 10	2,534 11 7	82,915 11 5
	Federal Bank of Australia (Limited)	26,082 15 3		26,082 15 3	30,888 o' o	,,,,,,,,,,,,,,,,,,,,,,,,,,,,,,,,,,,,,,,	30,888 0 0
	Queensland National	153,684 14 11	***************************************	153,684 14 11	116,837 13 9		116,837 13 9
	Total £	2,861,979 16 2	58,785,15 11	2,920,765 12 1	2,805,535 13 10	123,956 6 2	

#### COIN AND BULLION-continued.

No. 90. - DECENNIAL RETURN showing the Amount of Coin and Bullion in the Branch Royal Mint and the Banks, on 31st December, in each Year.

TT.	Branch R	oyal Mint.	Banks	·	Total.	Increase on	Decrease ·
Year.	Coin.	Bullion.	Coin.	Bullion.	100001.	previous Year.	previous Year.
	£ s. d.	£ s. d.	£ s. d.	£ s. d.	£ s. d.	£ s. d.	£ s. d.
1874	65 0 0	136,904 8 3	2,283,353 3 4	102,211 7 0	2,522,533 18 7	413,757 8 11	************
1875	100 0 0	67,383 13 0	2,525,698 1 7	111 826 18 11	2,705,008 13 6	182,474 14 11	
1876	100 0 0	85,161 10 11	2,732,103 19 0	62,051 8 6	2;879,416 18 5	174,408 4 11	*************
1877	100 0 0	*34,170 11 6	2,435,126 5 4	106,023 2 4	2,575,419 19 2		303,996 19 3
1878	92 0 0	†15,441 18 3	2,227,114 10 2	39,154 4 2	2,281,800,12 7		293,619 6 7
1879	***************************************	34,952 13 6	3,102,345 9 2	40,285 8 9	3,177,583 11 5	895,782 18 10	·
1880		16,599 11 2	3,637,568 9 1	54,412 8 1	3,708,580 8 4	530,996 16 11	
1881	,	12,377 7 7	2,885,890 0 5	97,273 6 3	2,995,540 14 3		713,039 14
1882		9,270 13 8	2,672,799 5 5	157,036 9 6	2,839,106 8 7		156,434 5
1883	*****	12,388 11 2	2,861,979 16 2	46,397 4 9	2,920,765 12 1	81,659 3 6	
٠,				(		Į.	I .

<sup>\*</sup> Exclusive of £3,222 12s. 1d. received after the closing of the Mint Books on 31 December

## COINS IN CIRCULATION.

No. 91 .- THE Coins in Circulation are those of the United Kingdom, as follows:-

Der	nomination of Coin.	Standard Weight.	Least current Weight.	Standard Fineness.					
		Imperial grains.	Imperial grains.						
	(Sovereign	123.27447	122,20000	Eleven-twelfths fine gold, one-twelfth alloy					
Gold	Half-sovereign	61.63723	61.12200	or decimal finences '91666.					
•	(Crown	436.36363	•••••	).					
	Half-crown	518.18181							
	Florin	174.54545	••••••	Thirty-seven-fortieths fine silver, thr					
Silver	Shilling	87.27272	••••	forticths alloy, or decimal fineness '92					
	Sixpence	43.63636	-						
	Threepence	21.81813		J ·					
	( Penny	145 83333		Mixed metal, copper, tin, and zinc.					
Bronze {	Halfpenny	87.50000		Shrixed meetin, copper, tin, and zine.					
•				·					

Gold coins are legal tender for a payment of any amount, Silver for an amount not exceeding forty shillings, and Bronze one shilling.

No. 92.—ESTIMATE of the amount of Coin in New South Wales at the close of 1883.

Where held.	Gold.	Silver.	Bronze.	Total.
In private hands	£ 2,735,862 2,691,582	£ 251,449 150,426	£ 20,705 1,093	£ 3,008,016 2,843,101
Total	5,427,414	401,875	21,798	5,851,117

### ROYAL MINT—SYDNEY BRANCH.

No. 93.—New Silver and Bronze Coin issued.

Date.			Bronze Coin issued.							
	Half-crowns.	Florins.	Shillings.	Sixpences.	Threepences.	Total.	Pence.	Half-pence.	Total.	
1868 to 1873	£	£	£	£	£	£	£	£	£	
and the second s	******	•••••	·····	••••••			9,180	2,000	11,180	
1873		•••••		•••••			1,180		1,180	
1874		•••••					806½		806}	
1875		• • • • • • • • • • • • • • • • • • • •					2,633 <del>1</del>	565	3,1981	
1876		•••••	·····	*******	<b>.</b>		815	230	1,045	
1877			••••	•••		·	565	205	770	
1878	•••••	• • • • • • • •					560	175	735	
1879	17,000	15,972	12,000	3,681	4,647	53,300	680	230	910	
1880	11,300	6,428	11,900	2,219	3,153	35,000	450	95	545	
1881	14,600	10,600	12,000	3,600	2,700	43,500	300	410	710	
1882	12,100	11,300	13,800	1,300	4,000	42,500	1,475	475	1,950	
1883	11,200	9,300	13,000	2,400	3,700	39,600	1,015	360	1,375	
	66,200	53,600	62,700	13,200	18,200	213,900	18,480	4,745	23,225	

No. 94.—Worn Silver Coin withdrawn from Circulation.

Year.	Nominal An	nount.	Actual	Weight.	Net Loss.			
	Value.	Weight.	Before melting.	After melting.	Weight.	Proportional		
1873 1874	£ s. d. 14,254 9 5 10,405 0 0	ounces. 51,834.44 37,836.35	ounces. 44,360.80 32,624.05	ounces. 44,349'35 32,615'29	ounces. 7,485.09 5,221.06	per cent. 14.44		
1875 1876	5,255 0 0 5,168 0 0	19,109 <sup>.</sup> 09	16,339.02	16,334.90	2,774 <sup>-</sup> 19 2,798 <sup>-</sup> 03	14.2		
1878	6,415 o o 3,977 3 6	23,327 <sup>.</sup> 27 14,462 <sup>.</sup> 45	20,017 <sup>.</sup> 36 12,356 <sup>.</sup> 97	20,011.90	3,3 <sup>1</sup> 5'37 2,109'09	14.21		
1879	9,324 0 0 14,250 0 0	33,905°44 51,818°18	29,328·45 45,773·71	29,320 <sup>·</sup> 15 45,75 <sup>8</sup> ·35	4,5 <sup>8</sup> 5 <sup>.</sup> 29 6,059 <sup>.</sup> 83	13.22 11.69		
1882	7,700 0 0 7,840 0 0	28,500°00 28,509°06	24,596·40 25,142·25	24,578·05 25,127·15	3,421.91 3,381.91	11.87		
_	6,577 13 0 · g1,166 5 11	23,918·48 331,513·49	287,615'94	21,064.80	2,853 <sup>.</sup> 68 44,005 <sup>.</sup> 49	13,52		

# AMOUNT OF PAPER CURRENCY IN CIRCULATION.

No. 95.—RETURN showing the Amount of Notes of the several Banks in Circulation on 31st December, 1883.

			Bank	s.						Он 31 Dесемвев, 1882.			Average of the Year.			
New South Wales				<b></b>							s. 10	d.	£ s.	,		
Commercial			•••	•••						466,628	0	0	512,321 17 434,622 0			
Australasia	•••	•••	•••			•••	···			125,390	0	0	434,622 0 118,302 0			
Union of Australia						•••		•••		60,402	0	0	52,734 0			
Australian Joint Stock	k			•••						299,066		0				
London Chartered				***		•••				31,776	0	0	275,533 14 31,775 0			
English, Scottish, and	Aust	ralian (	Charte	red						74,775	0	-	31,775 0 72,431 0			
Oriental Chartered						•••				46,047	0		45,814 o			
City	•••				•••			•••		50,103	0	0	44,672 0	-		
Mercantile										42,794	0	0	34,244 14			
Bank of New Zealand	l . <b></b>				•••			•••		49,166	_	0	44,768 o			
Federal Bank of Aust	ralia (	Limite	d)			•••				. 17,791	0	0	13,254 0			
Queensland National			·							-17/9-			13,234 0			
				Total					£	1,812,336	0	0	1,680,472 6			

#### BANK LIABILITIES AND ASSETS.

No. 96.—GENERAL ABSTRACT of the Sworn Returns, rendered pursuant to the Act of Council 4th Victoria No. 13, of the Average Assets and Liabilities, and of the Capital and Profits, of the undermentioned Banks of the Colony, for each Quarter of the Year 1883.

			LIA	BILITIES.				•		. CAPITAL AND PROFITS.							
BANKS.	Notes in Circulation.	Bills in Circulation.	Balances due to other Banks.	Deposits not bearing Interest.	Deposits bearing Interest.	Total Liabilities.	Coin.	Bullion.	Landed Property.	Notes and Bills of other Banks.	Balances due from other Banks.	Notes and Bills discounted, and all other Debts due to the Banks.	Total Assets.	Capital paid up.	Rate per Annum of last Dividend.	Amount of Dividend.	Amount of Reserved Profits at the time of declaring suc Dividend.
				·			FIRST QU	JARTER.	<u> </u>	•		·	<u> </u>		ì	Ì	1
New South Wales	£ s. d. 505941 11 6	£ s. d. 11717 19 1	£ s. d. 40071 1 7	£ s. d. 2392844 9 8	£ s. d. 3760719 10 5	£ s. d. 6711294 12 3	£ s. d. 793130 17 11	£ s. d. 95329 1 2	£ s. d. 165089 19 5	£ s. d. 991 18 4	£ s. d. 2502831 11 0	£ s. d. 4694627 15 2	£ s. d. 8252001 3 0	£ s. d.	   517 <del>1</del> 49 cent	£ s. d.	£ s. d
Commercial	459294 11 8		169622 1 0	2123919 2 6	3894349 13 0	6650875 3 10			174323 10 2	29264 17 4	434217 13 8	c6606285 2 1	8001204 8 8	600000 0 0	25 \$ cent.	75000 0	630987 17.
Australasia	116539 9 2	10081 9 10	1 , 1	478060.12 2	864753 6 5	1477808 8 9	214074 10 4	39 5 5	52991 15 3	8726 4 9	448 17 6	1429114 6 8	1705394 19 11		15½ ₩ cent.	93000 0 0	453114 0 (
Union of Australia		·	89 12 1	284818 3 4	674277 15 9		187532 18 5	1300 15 3	25100 0 0	6092 5 8	118 7 0	1617280 9 11		1500000 0 0	f16 \$ cent.		1021257 13 10
(Limited.)	278792 2 6	8398 16 7	21811 13 2	1045721 3 1	1939592 9 3	3294316 4 7	341800 6 1	8702 16 9	107511 5 11	34252 15 0	243002 19 4	3405737 1 4	4141007 4 5	500000 0 0	12½ ₩ cent.	1	206761 11 7
London Chartered of	32209 0 0	766 14 10		122993 18 9	378152 9 3	543472 19 9	61957 19 2	183 5 0	23932 15 10	3263 1 5	2107 18 8	1126153 16 4	1217598 16 5	1000000 0 0	6 \$ cent.	30000 0 0	
Australia. English, Scottish, and	72923 4 7	6845 10 5	618 4 7	288704 14 3	849989 17 6	1219081 11 4	116114 7 1		29081 3 3	10599 7 1	547 13 8	1354084 9 3	1510427 0 4	720000 0 0	9 \$ cent.	32400 0 0	140000 0 0
Australian Chartered Oriental Bank Cor-	44465 0 0		≥208530 0 9	147842 5 3	502650 17 9	910824 7 0	63821 18 4	6969 3 5	21506 .8 3	6068 0 0	*13450 11 5	1000827 13 1	1112643 14 6	1500000 0 0	4 % cent.	30000 0 0	17898 9 8
poration. City	45007 4 7	252 5 1	3978 15 0	323323 14 9	779035 1 4	1151597 0 9	92892 16 9	1255 14 4	29616 12 9	1059 7 8		1256903 15 8	1493900 13 3	240000 0 0	10 % cent.	12000 0 0	98628 7 3
Mercantile Bank of	29079 6 3	379 15 1	44610 17 3	189285 10 0	867338 12 5	1130694 1 0	69904 14 9		43184 1 10	3507 19 7	70508 9 9	·1392379 4 8	1579484 10 7	300000 0 0	9 % cent.	13500 0 0	126059 0 0
Sydney. Federal Bank of Aus-	9355 6 1	3 9 3	516 10 8		185363 1 6	195238 7 6	37516 12 4		1828 12 5	767 18 5	20 15 9	185657 17 6	225791 16 5	131000 0 0			
tralia. Queensland National		1162 12 7	53573 18 8	20820 17 5	111894 4 8	187451 13 4	108274 9 0		14837 12 9	1780 11 8		61714 9 0	186607 2 5	500000 0 0	12 \$\epsilon \text{cent.}	30000 0 0	171639 5 8
(Limited). New Zealand	35733 10 0	3023 7 9	*268552 17 3	141956 5 1	512973 9 6	962239 9 7	110337 2 8	9535 11 10	19500 0 0			876915 16 10	1016288 11 4	1000000 0 0	d15 ∰ cent.	75000 0 0	699451 8 0
Totals £	1674870 7 3	63302 1 7	829700 0 1	7560290 16 3	15321090 8 9	25449253 13 11	2946432 15 2	131354 16 3	708503 17 10	106374 6 11	3379427 3 10	25007681 17 6	32279774 17 6	10191000 0 0		629650 0 (	4196315 15 5
		<del></del>					SECOND G	UARTER.				<del></del>					
New South Wales	505159 17 8	7683 11 6	45765 8 1	2226035 15 0	3885434 3 0	6670078 15 3		-	167387 11 6	1526 15 5	2403665 8 3	5027166 15 2	8250623 4 10	1000000 0 0	s 17} ₩ cent.	h87500 0 (	520000 0 0
Commercial	431152 6 11	4703 0 0	167739 15 7	1955155 0 5	4007233 11 1	6565983 14 0	709250 4 1	7894 12 11	176861 <b>1</b> 1	31295 5 9	476991 1 4	6464548 11 5	7866840 16 7	600000 0 0	25 ₩ cent.	75000 0 0	647605 6 10
Australasia	116457 13 10	9408 17 4	4557 7 1	445808 12 0	884239 8 7	1460471 18 10	, 221945 18 6	1650 7 9	54497 0 0	11039 11 8	197 11 4	1523684 16 0	1813015 5 3	1200000 0 0	15} ₩ cent.	93000 0 0	479376 0 0
Union of Australia	51001 7 5	8432 4 0	49 5 10	. 307276 13 0	656137 2 3	1022896 12 6	284385 1 1	277 4 1	25100 0 0	6365 10 8	240 2 3	1585402 7 6	1901770 5 7	1500000 0 0	<sup>r</sup> 16 <b>⊕</b> cent.	120000 0 0	1021257 13 10
(Limited.) Australian Joint Stock	267056 11 5	7921 10 9	22726 4 5	942801 3 5	2054150 15 4	3294656 5 4	343838 13 9	10738 6 11	108449 13 6	36083 15 9	236143 18 1	3388011 5 0	4123265 13 0	500000 0 0	ւ12½ †β cent.	▶31250 0 C	206761 11 7
London Chartered of Australia.	30474 0 0	813 19 5	8777 4 9	101320 11 10	382867 6 4	524253 2 4	62990 15 10	276 15 1	24038 18 11	3383 3 3	3203 2 5	1100076 5 11	1193969 1 5	1000000 0 0	6 \$ cent.	30000 0 0	142816 11 0
English, Scottish, and Australian Chartered	71889 1 6	5554 7 5	1120 2 5	292615 18 11	. 848060 12 6	1219240 2 9	135920 4 0		28415 1 0	10256 17 4	293 8 2	1351131 4 7	1526016 15 .1	720000 0 0	9 % cent.	32400 0 0	140000 0 0
Oriental Bank Cor-	43062 0 0	13593 4 0	125298 12 9	139154 17 10	501298 16 3	822407 10 10	68495 3 9	5378 9 5	21506 8 3	4477 0 0	°10178 0 6	905743 17 6	1015778 19 5	1500000 0 0	4 % cent.	30000 0 0	18454 17 3
poration. City	42644 18 6	230 10 7	2584 13 2	283608 3 7	861345 6 0	1190413 11 10	105786 13 11	1042 11 11	30423 13 6	1392 18 5	104558 16 6	1292639 14 8	1535844 8 11	240000 0 0	10 🔁 cent.	12000 0 0	98628 7 3
Mercantile Bank of Sydney.	30292 7 2	215 4 0	17647 12 0	193488 3 7	925383 5 8	1167026 12 5	81199 18 5		52403 18 10	4533 6 11	94919 11 5	°1376594 1 7	1609650 17 2	300000 0 0	9 ₩ cent.	13500 0 0	126059 0 0
Federal Bank of Australia.	11456 12 3	21 2 8			205124 19 8	216602 14 7	28731 1 3		8083 13 5	855 1 6	39 0 7	213683 14 6	251392 11 3	184071 0 0			
Queensland National (Limited.)		1558 16 4	•42723 <b>11</b> 9	15953 2 10	76891 15 8	137127 6 7	86535 14 9		14837 12 9	1888 16 11		37008 15 8	140271 0 1	500000 0 0	12 🕸 cent.	30000 0 0	171639 5 8
New Zealand	42916 15 5	2683 11 3	•159161 16 5	149990 13 3	507385 6 8	862138 3 0	68066 14 5	318 4 9	21038 9 3		·····	821040 17 9	910464 6 2	1000000 0 0	415 ₩ cent.	75000 0 0	699451 8 0
Totals £	1643563 12 1	62819 19 3	598151 14 3	7053208 15 8	15795552 9 0	25153296 10 3	2801716 0 10	73883 10 3	733043 2 0	113098 3 7	3330430 0 10	25086732 7 3	32138903 4 9	10244071 0 0		629650 0 0	4272050 1 5

<sup>\*</sup>And Branches. b And Bonus. c Including average amount of New South Wales Government Debentures, £79,211 5s. d Dividend, 10 \$\pi\$ cent.; Bonus, 5 \$\pi\$ cent. c Including £687,800, average amount of Government Securities held.

Dividend, 14 per cent., and Bonus, 5s. per share. s Dividend, 15 \$\pi\$ cent. per annum, and Bonus of 2\frac{1}{2}\$ \$\pi\$ cent. per annum. b Dividend, £75,000; Bonus £12,500. i Including £627,646 3s. 1d., average amount of Government Securities held.

### No. 96 (continued).—GENERAL ABSTRACT OF BANK LIABILITIES AND ASSETS, &c.—continued.

			LIAI	BILITIES.						ASSETS	<b>3</b> .				CAPITAL A	ND PROFIT	s.
BANKS.	Notes in Circulation.	Bills in Circulation.	Balances due to other Banks.	Deposits not bearing Interest.	Deposits bearing Interest.	Total Liabilities.	Coin.	Bullion.	Landed Property.	Notes and Bills of other Banks.	Balances due from other Banks.	Notes and Bills discounted, and all other Debts due to the Banks.	Total Assets.	Capital paid up.	Rate per Annum of last Dividend.	Amount of Dividend.	Amount of Reserved Profits at the time of declaring su Dividend.
			<u></u>	<u>'</u>		· 	Т	HIRD QUAI	RTER.	<u>'</u>			<u> </u>		<u> </u>	<u>'</u>	
New South Wales	£ s. d. 504863 10 10	£ s. d. 9746 2 0	£ s. d. 32077 7 5	£ s. d. 2164856 17 7	£ s. d. 3807446 3 2	£ s. d. 6518990 1 0	£ s. d. 671389 4 2	£ s. d 20512 7 2	. £ s. d ;172983 13 1	£ s. d. 2102 7 8	. £ s. d 3,1517891 3 8	£ s. d. 5678068 12 6	£ s. d. 8071947 8 · 3	£ s. d.	  d 17½ \$ cent.	£ 8. d	£ s. 0 520000 0
Commercial	411205 3 1	9119 11 10	62844 17 0	1880543 13 11	4078949 6 2	6442662 12 0	585054 5 2	6664 13 4	186941 0 2	31838 11 8	486558 4 0	s 6550873 17 7	7847930 11 11	600000 0 0	25 % cent.	75000 0	647605 6 1
Australasia	117623 1 6	9633 10 3	7229 6 10	435412 7 3	925346 19 6	1495245 5 4	192250 7 5	1459 17 5	54739 6 10	11812 5 7	862 16 7	1714847 12 10	1975972 6 8	1200000 0 0	15} \$ cent.	93000 0	0 479376 0
Union of Australia	54501 17 0	10948 11 2	61 6 2	314670 10 0	678582 10 6	1058764 14 10	234976 10 0	126 10 3	25154 3 7	5855 1 9	186 1 1	1596039 5 11	1862337 12 7	1500000 0 0	f 18 P cent.	135000 0	0 1068155 5
(Limited.) Australian Joint Stock	263162 4 2	7125 19 4	19591 18 10	904522 17 7	2157490 8 3	3351393 8 2	349869 18 2	11075 14 0	100535 8 1	38390 10 0	267811 7 3	3469792 4 7	4246475 2 1	500000 0 0	b 12½ ₩ cent.	►31250 0 (	0 216292 17
London Chartered of	31345 0 0	974 2 1	6775 12 6	93181 17 5	378588 7 2	510864 19 2	57689 7 5	173 16 0	26342 1 10	3473 7 0	2531 13 1	1229043 5 9	131975S 11 10		6 ₱ cent.	30000 0	( 142816 11
Australia. English, Scottish, and	70543 14 8	6459 19 0	1002 10 3	236677 18 6	870765 6 11	1235449 9 4	116205 5 2		28917 6 5	10419 12 2	510 6 9	1363239 5 11	1519291 16 5	720000 0 0	10 \$9 cent.	36000 0	6 150000 0
Australian Chartered Oriental Bank Cor-	42159 0 0	5289 10 2	  • 150889 13 10	128149 14 9	491152 19 8	817640 18 5	70482 14 10	3285 9 8	21506 8 3	3356 0 0	17574 13 2	894145 17 0	1010851 7 11	1500000 0 0	4 % cent.	30000 0	18454 17
poration.	41953 7 8	195 2 3	4141 0 6	284365 9 9	940723 10 0	1271378 10 2	104489 14 9	1494 1 3	30285 16 4	907 10 9	108983 12 4	1374291 14 9	1620452 10 2	240000 0 0	10 \$ cent.	12000 0	0 102539 19
Mercantile Bank of	35842 10 10	746 6 2	20520 8 0	205596 19 9	976116 8 4	1238822 13 1	93903 7 0		53128 10 2	3353 0 11	1	l	1677102 13 4	300000 0 0	0 D cent.	13500 0	0 130041 7
Sydney. Federal Bank of Aus-	12226 10 8	46 11 6	66 10 3		202050 19 5	214390 11 10			22416 9 10		3	221990 4 4	267772 15 10	196500 0 0			
tralia (Limited.) Queensland National		1759 6 3	·•44764 18 7	26254 4 4	85 <u>422</u> 4 8	158200 13 10	105235 1 1		14837 12 9	1621 6 2	2	36124 7 9	157818 7 9		12 \$ cent.	30000 0	181538 10 1
(Limited.) New Zealand	47651 4 8		°130964 14 11	İ	542052 15 5	881572 10 10			20115 7 8			832900 13 3	930085 17 (		15 ₩ cent.	-75000 0	0 708900 0
				,											10 0 00.11		0 100300 0
Totals £	1633077 5 1	05615 19 10	480930 5 1	6881564 13 10	16134687 19 2	25195876 8 0	2681521 17 11	54020 2 11	767403 5 0	115171 16 1	2493716 10 5	26396863 14 11	32503697 7 3	10256500 0 0		648250 0	0 4365720 15
		••					FOI	JRTH QUAR	TER.						}		
New South Wales	533322 11 1	9283 8 8	46006 0 8	2261411 2 11	3960476 4 2	6810499 S G		-	•	2550 10 0	1397954 16 0	6070323 10 10	S404251 7 0	1000000 0 0	d171.73 cont	*87500 0	0 530000 0
Commercial	436837 17 1	4666 8 8	40940 14 2		4150297 10 9	6548893 1 1	664679 13 8		1	32880 13 1	620087 8 4	6390812 17 9	7905627 1 11	1	25 \$ cent.	75000 0	0 663150 2
Australasia		13112 6 3	5743 4 7	480850 10 9	917790 19 0		195913 3 2	2006 4 4	1 -	12269 9 0	1793 1 9	1778908 4 3			1		
Union of Australia	59905 8 7	13179 1 2	45 15 10		701800 0 9		186308 2 11	193 19 6	25355 4 5	l	3 447 12 0			1	1 -	93000 0	0 488943 0
(Limited) Australian Joint Stock	293124 0 0	7893 6 0	45 15 10 17676 16 11	958512 9 6	2222062 18 6	3499269 10 11	314500 14 5				1				k18 # cent.	1	0 1068155 5
London Chartered of	33072 0 0	1296 13 11	5931 16 9	114782 8 1	414668 3 2	569751 1 11	79342 19 6	136 11 2	111478 10 10 29140 6 9	1	3 238164 19 4	3603974 7 4	4375473 6 11	1	b12½ ₩ cent.	!	0 216292 17
Australia.										3421 17 2	1441 4 10	1213263 3 7	1326746 3 6	1000000 0 0	7.48 cent.	35000 0	0 157373 16
English, Scottish, and Australian Chartered	74369 18 7	5680 7 2	710 4 2	303035 16 8	890164 7 7	1273930 14 2	123222 16 5	9598 19 0	23329 15 2	9952 13 3	774 10 2	i	1586340 6 10	720000 0 0	10 % cent.	36000 0	0 150000 0
Oriental Bank Cor- poration.	45814 0 0		°171696 15 7	120921 11 0	478139 12 9	821682 10 8	78073 10 0	3536 13 8	21506 8 3	3439 0 0		879098 12 9		1500000 0 0	4 ⊕ cent.	30000 0	0 18454 17
City	49082 10 0	162 13 6	3566 19 9	279881 5 9	949495 13 10		82816 5 3	1256 12 10	30285 16 4	1315 10 0	156145 3 3	1359472 19 3	1631292 6 11		10 \$3 cent.	12000 0	0 102539 19
Mercantile Bank of Sydney.	41764 14 5	810 4 6	l 34626 6 9 	210937 7 6	991931 12 0	1280070 5 2	57876 1 4		53313 18 0	5400 0 1	l 87641 13 6	°1520550 4 1	1724781 17 0	300000 0 0	9 79 cent.	13500 0	0 130041 7
Federal Bank of Aus- tralia.	14423 3 3	98 2 9			248217 9 4	202738 15 4	38308 15 0		25631 17 4	1405 15 5	5	252406 14 4	318253 2 1	196500 0 0	6 79 cent.	5200 0	0 4071 4
Queensland National Bank.		1522 8 11		16594 10 11	127230 3 8	į	167304 17 3	• • • • • • • • • • • • • • • • • • • •	14837 12 9	1403 5 9	) ·····	43899 5 8	227450 <b>1</b> 5	500000 0 0	12 P cent.		0 181538 10 1
Bank of New Zealand	52770 14 3		^172420 8 2 	198896 13 6	546025 5 0	973945 4 10		56 15 11	·			923364 3 4	1008386 18 8		15 \$9 cent.	1	0 708900 10
Totals £	1757073 18 9	66647 16 9	591704 9 3	7140834 0 8	16598300 0 6	20154560 5 11	2764475 14 3	60814 12 11	783612 15 10	120064 6 8	3 2576236 5 0	27087393 8 10	33392652 3 6	10256500 O		558450 0	0 4419461 10 1

<sup>\*</sup>And Branches. b And Bonus. c Including £79,211 5s., average amount of New South Wales Government Debentures. d 15 per cent. per annum. and Bonus of 2½ per cent. per annum. c Dividend, £75,000; Bonus, £12,500. c Dividend, £10,000; Bonus, £12,500. c Dividend, £10,000; Bonus, £12,500. c Dividend, £10,000; Bonus, £12,500. c Dividend, £10,000; Bonus, £12,500. c Dividend, £10,000; Bonus, £12,500. c Dividend, £10,000; Bonus, £12,500. c Dividend, £10,000; Bonus, £12,500. c Dividend, £10,000; Bonus, £12,500. c Dividend, £10,000; Bonus, £12,500. c Dividend, £10,000; Bonus, £12,500. c Dividend, £10,000; Bonus, £12,500. c Dividend, £10,000; Bonus, £12,500. c Dividend, £10,000; Bonus, £12,500. c Dividend, £10,000; Bonus,

### NEW SOUTH WALES SAVINGS BANK.

No. 97.—RETURN of the New South Wales Savings Bank, showing the Number of Depositors, Amount of Deposits, Investments, &c., &c., on 31st December, 1883.

Sydney:	£ s. d.		£ s. d.
Amount at credit of 36,376 Depositors	/  1,450,820 19 11	Lent on 787 Mortgages, with Interest	857,617 16 10
		Investment in Consolidated Revenue Debentures, with Interest at £5 per cent. per annum.	86,305 0 0
Country Districts:—  Amount at credit of 9,066 Depositors	371,497 15 4	Deposit with the Bank of New South Wales, with Interest	41,700 10 11
		Ditto (Working Account)	82,679 10 4
		Deposit with Commercial Bank, with Interest	40,662 9 2
	1,822,318 15 3	Deposit with City Bank, with Interest	113,195 10 9
Amount at the credit of Rescried Fund	167,860 0 0	Deposit with Oriental Bank, with Interest	110,729 5 0
		Deposit with English, Scottish, and Australian Chartered Bank, with Interest	139,927 6 11
		Deposit with Mercantile Bank, with Interest	113,772 18 7
Depreciation Account	12,536 11 4	Deposit with Union Bank, with Interest	44,793 15 11
	-	Deposit with Australian Joint Stock Bank, with Interest	69,865 . 1 6
Drafts drawn by Branch Accountants upon the Head Office in Sydney, and included in their Returns, but not paid on 31st	'	Deposit with London Chartered Bank of Australia, with Interest	99,203 7 6
December, 1883	603 7 г	Deposit with Bank of Australasia, with Interest	102,369 11 6
		Deposit with Bank of New Zealand, with Interest	112,662 5 6
Amount at the credit of Profit and Loss Account, carried to next year	37,411 15 6	Permanent Investment, Land and Banking House	23,000 0 0
		Cash received from Branch Accountants, after 31st December, 1883, but included in their Returns	2,245 18 9
£	2,040,730 9 2	$oldsymbol{arepsilon}$ ,	2,040,730 9 2
		£120 6 per c	

#### NEW SOUTH WALES SAVINGS BANK-continued.

No. 98.—DECENNIAL RETURN showing the Number of Depositors and the Amount of Deposits in the Savings Bank of New South Wales, distinguishing the Number of Depositors and the Amount of Deposits of sums under £20, between £20 and £50, between £50 and £100, between £100 and £200, between £200 and £300, and £300 and upwards.

										Nun	ıber	and A	mount	of I	)eĮ	posit	s.										
Year.	£20	and und	ler.			Between so and £				Between o and £1		£	Between co and £			£2	Betwee			£300	and up	ward	ls.		Total.		
	No.	Amo	un	t	No.	Amo	unt		No.	Amo	unt.	No.	Amo	unt.	-	No.	Amo	unt.	- -	No.	Amo	unt.	-   -	No.	Amou	unt	
		£	В,	d.		£	s.	d.		£	s, d		£	в.	đ.		£	8. (	1.		£	s. c	i.		£	В.	d.
1874	13,358	74,264	8	9	5,696	184,217	3	5	4,888	350,590	17 6	5,17	571,461	12	9	127	31,060	16	s	101	64,307	1	7 2	29,340	1,275,902	0	0
1875	14,152	79,493	2	3	5,607	185,132	18	2	4,887	350,188	7 2	5,26	582,273	11	2	148	34,435	5	7	97	64,273	16	о з	30,158	1,295,797	0	4
1876	14,695	81,382	6	9	5,942	192,593	14	8	4,946	355,447	13 2	5,17	570,672	6	5	151	35,052	4 1	۰	99	68,664	6	б з	31,003	1,303,812	12	·4
1877	15,337	83,390	19	· 9	6,062	205,938	6	2	5,229	373,299	16 5	5,32	576,924	10	7	151	35,368	19	1	112	80,335	II :	ı 3	32,220	1,355,258	3	I
1878	15,979	90,456	4	I	6,251	200,928	8	٥	5,130	366,513	15 9	5,04	560,231	18	8	122	28,026	16 1	o :	120	86,859	13	о 3	32,644	1,333,016	16	4
1879	17,096	95,640	18	1	6,490	209,961	7	7	5,368	380,356	8 0	5,49	609,354	8	8	131	30,690	6	1	112	84,901	10	6 3	34,689	1,410,904	19	9
1880	18,357	101,273	5	5	6,888	225,211	6	0	5,776	413,858	6 8	5,64	622,237	3	2	144	32,599	18 I	r	123	94,180	1	8 3	36,929	1,489,360	1	10
1881	19,684	108,993	4	2	7,291	234,263	3	8	6,223	447,891	14 11	7,00	771,451	8	0	181	42,457	8	6	146	122,145	1 1	0 4	10,532	1,727,202	1	I.
1882	20,502	116,582	17	9	7,524	254,164	2	3	6,521	478,224	0 0	7,39	825,580	5	4	183	43,702	14	3	152	138,387	9 :	7 4	2,274	1,856,641	9	2
1883	22,873	128,079	15	3	8,627	278,188	10	11	6,734	478,345	19 0	6,85	762,019	13	6	194	47,098	12	3 1	55	128,586	4	4 4	15,442	1,822,318	15	3

No. 99.—DECENNIAL RETURN showing the Increase or Decrease of Deposits, and of the Number of Depositors, with the Number of New Accounts opened, and Old Accounts closed, in the New South Wales Savings Bank.

Year.	Amour Deposit 1 Janu	s on	Increa previous			Decrease on previous Year.	Number of Depositors on 1 January.	New Accounts opened during the Year.	Old Accounts closed during the Year.	Increase.	Decrease.
1874 1875 1876 1877 1878 1879 1880 1881 1882 1883	1,275,902 1,295,797 1,303,812 1,355,258 1,333,016 1,410,904 1,489,360 1,727,202	0 0 0 0 4 12 4 16 4 19 9 1 10 1 1	135,823 111,341 19,895 8,015 51,445  77,888 78,455	2 0 12 8 	5 4 0 9	£ s. d.	27,461 29,340 30,158 31,003 32,220 32,644 34,689 36,929 40,532 42,274	6,293 7,609 7,762 7,996 8,423 9,169 10,579 11,876 12,479	4,414 6,791 6,817 6,779 7,999 7,124 8,339 8,273 10,737 9,464	1,879 818 945 1,217 424 2,045 2,240 3,603 1,742 3,168	

Amount of deposits on 1 January, 1884, £1,822,318 15s. 3d. Number of Depositors, 45,442.

### GOVERNMENT SAVINGS BANK.

No. 100.—RETURN showing the Names of the various Branches, the Dates of their Establishment, the Number of Accounts Opened, the Number of Accounts Closed, and the Total Number and Amount of Deposits and Withdrawals, during the year 1883; also the Amount at Credit of Depositors on the 31st December, 1883.

Name of Branch.	Date of establishment.	of Accounts open at	Number of Accounts opened	closed	Number of Accounts remain- ing open	Balance on 31st Decem-	Tota includi	l Deposits, ng Interest.	Total V	Withdrawals.	Balance at credit of Depositors
		close of 1982.	during 1883.	during 1883.	at close of 1883.	ber, 1882.	Number	Amount.	Number	Amount.	at close of 1883.
Sydney (C.O.)	1 Apl., 1876 11 Dec., 1871 12 July, 1875 11 Dec., 1871 11 Oct., 1871 1 Mar., 1882 1 Sept., 1872 1 Oct., 1871 1 Feb., 1875 1 Sept., 1872 1 Oct., 1871 1 July, 1882 2 Sept., 1871 1 July, 1882 2 Sept., 1871 1 Cot., 1871 1 Cot., 1871 1 Feb., 1872 2 July, 1875	7,726 1 33 35 114 291 16 517 1112 51 626 38 10 675 145 66 19 37 62 73 71	4,881 11 14 48 196 375 85 23 437 40 10 302 55 7 7 9 9 28 25 10 10 30 20 10 30 20 10 30 20 10 30 30 30 30 30 30 30 30 30 30 30 30 30	4,254  5 9 30 139 71 15 29 21 199 71 15 294 252 4 4 252 4 4 11 20 21 21 22 23 24 25 20 21 21 21 21 22 23 24 25 26 27 28 28 29 20 20 20 20 20 20 20 20 20 20	8,353 1 39 40 132 348 35 9 20 693 126 769 56 16 725 160 7 8 9 9 24 53 75 63 13 76	\$\frac{\pi}{8}\$ s. d. 376,185 19 1 1 23 12 9 447 3 8 8 957 11 7 2,703 17 9 5,760 18 7 7 2,703 17 9 11,225 8 5 243 5 9 9 13,226 13 0 2,259 16 6 3 11,864 0 5 389 15 0 0 35 0 11 23,316 14 4 3,298 9 10 2,301 18 7 2,301 18 7 247 14 1 611 16 4 1,368 2 1 1,780 17 6 99 1 8 10	28,846  39 50 309 1,151 46 8 30 1,911 392 124 3,082 212 41	£ s. d. 297,706 3 6 0 18 5 204 17 4 541 17 2 1,535 9 3 5,889 4 10 0 9 5 100 9 5 100 9 5 17,240 14 11 2,088 15 0 654 6 61 11,888 15 2 760 17 5 141 2 5 14,691 9 5 1,727 14 7 225 5 1 1,127 7 8 287 0 7 586 19 0 767 8 5 676 19 2 665 7 7 68 18 0 314 19 4	16,322 6 177 100 305 20 4 14 683 179 43 947 42 6 857 7 20 48 38 37 8 8 57	£ s. d. 309,989 13 4 182 3 11 814 8 5 1,901 15 3 4,652 8 5 70 15 5 71 5 5 11,536 0 7 2,343 0 4 400 16 0 11,649 12 5 468 17 3 70 2 7 17,031 4 4 2,065 7 10 180 0 0 1,391 7 7 424 3 1 387 10 10 1,128 4 9 78 8 176 19 11	£ s. d. 363,902 9 3 469 17 1 685 0 4 2,397 11 9 6,997 15 0 146 2 5 231 4 18,931 7 4 2,005 11 2 831 19 12,103 3 2 631 15 2 106 0 9 20,976 19 5 2,960 16 5 2,960 16 5 2,960 16 5 2,960 16 5 1,2037 18 3 352 14 4 457 17 3 955 1 8 1,657 10 5 1,318 0 4 891 0 4

No. 100 (continued).—GOVERNMENT SAVINGS BANK—continued.

Name of Branch.	Date of establishment.	Number of Accounts open at	Number of Accounts opened	Number of Accounts closed	Number of Accounts remain- ing open	Balance on 31st Decem-		Deposits, ng Interest.	Total V	Vithdrawals.	Balance at credit of Depositors
, , , , , , , , , , , , , , , , , , , ,		close of 1882.	during 1863.	during 1883.	at close of 1883.	ber, 1882.	Number	Amount.	Number	Amount.	at close of 1883.
Bowning Bowrall Bowning Bowrall Braidwood Branxton Broughton Creek Brushgrove Bulahdelah Bulli Bundanoon Bundarra Bungwall Flat Burrawang Burrowa Burwood Camden Campbelltown Camperdown Camdelo Cannonbar Carcoar Carcoll Casino Cassilis Charlestown Chatsworth Island Clarence Town Clifton Cobar Cobargo Condobolin Cooma Coonabarabran Coonabarabran Coonamble Cooranbong Cootamundra Copeland North Corowa Crookwell Darlington Deniliquin Denman Dubbo Dungog East Maitland Euabalong Eden Emmaville Fernmount Forbes Forster George-street West Germanton Gerogery Gerringong Gladstone Glebe Glen Innes Gonoo Goonoo Gosford Gouburn Grafton Granville Grenfell Gulgong Gundagai Gunnedah Gunning Hamilton Harden Harris-street Hay Haymarket Hexham Hill End Hillston Hillston Harden Harris-street Hay Haymarket Hexham King-retet Luke Cudgellico Lambton Leichhardt Lidsdale Lidsdale Lidsdale Lidsdale Lidsdale Lidsdale Lidsdale Lidsdale Lidsdale Lidsdale Mariyand	1 Jan., 1880 1 July, 1892 1 Mar., 1878 4 June, 1877 22 Sept., 1877 1 Jan., 1874 8 Oct., 1880 12 July, 1875 1 Sept., 1872 1 Oct., 1871 11 Dec., 1871 11 Dec., 1871 11 Dec., 1871 11 Dec., 1871 11 Mar., 1883 1 Feb., 1876 1 Sept., 1879 4 June, 1877 1 Mar., 1883 1 Feb., 1876 1 Sept., 1878 2 Sept., 1880 12 July, 1875 1 Aug., 1879 4 June, 1877 1 Aug., 1879 1 Aug., 1879 1 Aug., 1879 1 Oct., 1880 12 July, 1875 1 Mar., 1883 1 Sept., 1884 1 Sept., 1874 1 July, 1875 1 July, 1882 1 July, 1875 1 Jan., 1880 1 Sept., 1881 1 Jan., 1880 1 Sept., 1881 1 Jan., 1880 1 Sept., 1874 1 Oct., 1871 1 June, 1876 1 Jan., 1874 1 July, 1875 1 July, 1875 1 July, 1875 1 July, 1875 1 July, 1875 1 July, 1875 1 July, 1875 1 July, 1882 1 Sept., 1884 1 Sept.,	109 21 74 78 63 170 26 191 191 26 191 18 55 52 18 21 285 210 12 285 210 14 47 77 17 17 17 17 17 17 17 17 17 17 17 17	97 4 87 26 18 30 18 94 31 20 10 12 12 12 8 65 170 10 37 10 55 137 13 10 51 17 18 24 19 19 15 99 87 7 5 7 190 307 7 5 7 190 307 17 4 19 164 11,851 1 19 164 11,851 1 19 164 133 237 4 19 164 133 237 4 19 164 133 237 4 19 164 133 237 4 19 164 133 237 4 19 165 138 13 524 19 164 133 237 19 18 18 18 18 18 19 18 18 18 18 18 18 18 18 18 18 18 18 18	58 11 33 34 21 21 15 41 41 42 11 43 41 41 43 41 41 42 43 41 41 41 41 41 41 41 41 41 41	128 566 144 129 59 79 27 161 40 448 48 40 51 161 120 271 161 162 10 19 42 58 85 80 12 67 146 63 60 146 62 40 7 144 43 93 42 42 42 43 93 40 42 42 73 77 144 90 90 62 130 60 150 171 49 90 62 130 60 150 140 151 160 171 191 191 191 191 191 191 191 191 191	## S. d. 997 11 5 1,332 7 6 1,332 7 6 1,533 13 2 1,457 8 1 1,457 8 1 1,457 8 1 1,457 8 1 1,457 8 1 2,600 9 9 5,898 17 2 615 1 2 673 19 3 673 19 3 673 19 3 673 19 3 674 1 7 1,023 14 7 1,024 12 8 1,025 13 17 1,025 13 14 1 1,126 17 1 1,277 11 1 2 1,126 17 1 1,277 11 1 2 1,127 11 2 1,128 1 1 1 1,210 17 1 1,277 11 1 2 1,277 11 1 1 1,277 11 1 2 1,277 11 1 1 1,277 11 1 2 1,277 11 1 1 1,277 11 1 2 1,277 11 1 1 1,277 11 2 1,277 11 1 1,277 11 2 1,277 11 1 1,277 11 2 1,277 11 1 1,277 11 2 1,277 11 1 1,277 11 2 1,277 11 1 1,277 11 2 1,277 11 1 1,277 11 2 1,277 11 1 1,277 11 2 1,277 11 1 1,277 11 2 1,277 11 1 1,277 11 2 1,277 11 1 1,277 11 2 1,277 11 1 1,277 11 2 1,277 11 1 1,277 12 8 1,277 11 1 1,277 11 2 1,277 11 1 1,277 11 2 1,277 11 1 1,277 11 2 1,277 11 1 1,277 11 2 1,277 11 1 1,277 11 2 1,277 11 2 1,277 11 1 1,277 11 2 1,277 11 1 1,277 11 2 1,277 11 1 1,277 11 2 1,277 11 1 1,277 11 2 1,277 11 1 1,277 11 2 1,277 11 1 1,277 11 2 1,277 11 1 1,277 11 2 1,277 11 1 1,277 11 2 1,277 11 1 1,277 11 2 1,277 11 1 1,277 11 2 1,277 11 1 1,277 11 2 1,277 11 1 1,277 11 2 1,277 11 1 1,277 11 2 1,277 11 1 1,277 11 2 1,277 11 1 1,277 11 2 1,277 11 1 1,277 11 2 1,277 11 1 1,277 11 2 1,277 11 1 1	21 438 79 294 40 1111 84 482 500 1,078 129 238 81 129 238 81 323 533 259 1300 4,030 4,030 101 1,729 228 330 1,366 803 70 101 1,729 228 220 1,030 1,011 1,729 228 30 1,366 803 70 101 1,729 228 30 1,366 803 70 101 1,729 228 30 1,366 80 1,38		66 68 182 26 26 27 26 27 27 28 29 29 29 29 29 29 29 29 29 29 29 29 29	## S. d. 1,448 18 5 6 626 14 5 626 14 5 626 14 5 626 14 5 6 76 18 7 7 0 2 741 18 3 7 700 2 0 1,370 5 8 4 490 14 4 4,119 17 9 657 16 5 6 13 19 11 16,000 18 5 6 14 15 6 16 10 10 3 10 10 89 16 0 0 844 18 3 7 1 4 5 90 4 3 8 7 1 4 5 9 1 6 1 6 10 10 10 10 10 10 10 10 10 10 10 10 10	486 7 8 8 240 6 9 1,118 0 1 65 14 10 601 16 2 844 14 3

No. 100 (continued:) -- GOVERNMENT SAVINGS BANK-continued.

Note. Interest allowed depositors at the rate of 4 per cent. per annum on sums of from £1 to £200.

### GOLD RECEIVED AND ISSUED AT THE MINT.

No. 101.—RETURN of the Weight and Value of Gold Received for Coinage, of the Value of Gold Coin and Gold Bullion issued, and of the Revenue derived from Mint Charges, &c., from the opening of the Mint, on the 14th May, 1855, to the 31st December, 1883, inclusive.

	Go	ld received for	Coinege			Gold Co	oin and Gold H	Bullion issued.			1				. Revenue.			
37		id received for	Comage.	•	Gold Coin.			Gold Bullion.		m <sub>a</sub> .	-1	Fro	m Mint Cha	rges.				
Year.	Weig	ght.	Value.	Sovereigns.	Half- sovereigns.	Total.	Weight.	Va	lue.	Value of G and Bu	old Coin illion.	On New South Gold.	Wales F	On oreign Gold.	From Silver.	From other so		Total.
1877 1878 1879 1880 1881	551,0 547,4 431,9 438,3 365,1 394,6 406,2 465,5	24'47   35,8'5,46'65   2,0'5,84'68   2,06'65'27   1,66'85'50   1,66'76'   1,45'65'69   1,45'65'6	£ s. d. 31,097 19 2 23,666 19 11 51,070 16 5 55,557 19 8 88,248 2 8 88,898 1 5 34,871 3 2 87,678 12 10 22,102 7 2 77,134 7 9 53,665 9 6	1,899,000 2,122,000 1,613,000 1,590,000 1,259,000 1,366,000 1,459,000 1,360,000	126,000 	2,025,000 2,122,000 1,643,000 1,590,000 1,413,000 1,413,000 1,499,000 1,391,000	2,982 12 1,673 78 2,129 78 1,709 64 1,584 68 1,139 43 152 70 78,349 93 36,127 67	11,61 6,51 8,29 3,6,65 3,6,53 6,27 8,8 4,58 6,0 6,1 3,06,64 12	1 12 8 7 6 0 2 17 4 6 18 7 6 5 8 8 8 9 8 12 8 9 8 9 11	£ 35,748,952 2,036,611 2,128,517 1,651,292 1,596,656 1,328,276 1,417,588 1,499,648 1,697,649 1,473,008	12 8 6 0 17 4 18 7 5 8 8 9 12 8 8 9 9 11	3,941	5 2 87 5 9 4 5 10 3 10 3 1 1 3 3 9 2 2 1 2 2 3 2 7 4 2	£ s. d.  \$25 13 5 538 8 8 297 14 8 687 10 5 691 11 8 888 18 11 961 14 1 371 10 11 601 4 4 165 6 2 733 2 7	£ s. d.  12,535 2 4 1,096 13 11 2,111 5 6 1,179 10 10 2,612 3 4 2,012 3 2 2,202 4 1 3,936 13 8 3,631 12 11 3,000 15 2 2,472 5 11	1,441 1,687 1,282 1,964 1,670 1,656 1,599 1,300	18 10 12 15 11 13 14 1 16 14 9 16 14 2 0 16 0 16 6 10 16 3 8	£ s. d 7,839 18 1 4,114 8 2 3,565 11 1 0,496 4 2 0,9810 0 0 0,369 10 11 0,212 11 10 0,455 1 1 0,455 1 7 0,7008 10 0
Grand Total.  Period.	13,633,5		Queens	47,098,500	-	49,379,000	637,025'45		2 8 6	51,920,812	8 6	255,414 18	3 2 118	762 15,10 Countries.	36,790 10 10	51,793	9 0 462	2,761 13 10
·	Weight.	Value.	Weight.	Value.	Weight.	Value.	Weight.	Value.	Weight.	Value.	Weight.	Value.	Weight.	Value.	Weight.	Value.	Weight.	Value
855 to 1873 5 1874 1875 1876 1877 1879 1879 1880	ozs. 5,240,716 233,217 226,985 153,531 121,593 107,348 106,900 116,670 145,478 129,142	£ 20,150,515 895,147 872,162 575,565 459,201 382,741 396,353 434,337 549,918 491,240	0zs. 840,796 293,555 297,441 262,177 310,247 234,723 239,925 224,144 251,476 199,866	£ 2,938,951 1,088,612 1,104,875 967,967 1,126,315 838,880 848,250 787,063 876,856 698,234	ozs.  1,690,661 21,985 14,246 1,674 16,009 38,146 63,987 57,804 36,888 23,209 33,764	£ 6,656,106 79,927 54,784 4,656 61,439 156,437 260,733 233,891 149,162 17,792 138,395	ozs.  1,437,342 51 60 133 72 65 22 19 91	£ 5,904,408 303 244 226 142 61 20 19 180	ozs. 5,693 27 1 109 82 72	 101 4 419 	0zs. 76 156 211 822 465 1,444 608 2,786 509 2,189	£ 267 589 740 2,807 1,522 5,118 2,231 10,216 1,830 7,931	7,24 44 43 37 2,59 86	1,215 1,495 1,495 2, 8,845 3, 467	336 857 1,310 3,542 3,938 7,264 749 8,021	£  132,648 1,286 3,275 5,008 13,717 15,226 28,181 2,866 31,202 136,027 76,487	0zs.  9,257,324 551,046 547,485 431,905 438,385 365,174 394,607 406,292 465,585 401,560 374,141	2,073,66; 2,061,07: 1,605,558; 1,608,248; 1,308,898; 1,434,87: 1,487,679; 1,702,102;
1882 1883	121,777	450,766	196,679 (	ύ79,794	33,704	-30393			,-	1	' '	1,,,,,,,,,,,,,,,,,,,,,,,,,,,,,,,,,,,,,,			-31-43	/5,45/	3/4,-4-	-,3333,4

### RAILWAYS AND TRAMWAYS.

No. 102.—RETURN showing the Earnings and Expenditure of the Great Southern, Western, and Richmond, and Great Northern Railways, during the Year 1883.

No. 102																												
	Ī								N	Numbe	er of Pa	ssengers	carried.								] .					1	]	
		otal			<u> </u>	Seaso	n-ticke	t Hold	lers				Work-	`	Othe	r Passer	ngers.	1		Amount	_ ′					Expenditure	Net Earnings	Excess
es nd Months		igth Lines					alf-					Total	men's Tickets.				<del></del>	<del></del> -[	General	for	Tonnag Good		Amount for Goods.	Miscellaneous Receipts.	Total Earnings.	for Working	over	Expend
	i	in		hly. Qu	-	yea	rly.	Year			tal.	No. of	Weekly	First	Class.	Second		Total.	Total.	Coaching.	0000		accus.	100001700	, Daniel Britanie	Expenses.	Working Expenses.	Earni
	MI	les.	Ist	2nd I	t 2nd	Ist	2nd	Class	Class	Close	2nd	Passen- gers.	2nd Cls.	Single	Return	Single	Return	]								1		]
S. W. & R.	1		No .	No. 1 N	D. I NO.	No.	No.	No. 1	No.	No.	No. 1	No.	No.	No. 1	No.	No. 1	No. 1	No. i	No. 1	£ s. d	tons ew	rt. q. lbs.	£ s. d.	£ s. d.	£s.c		£ s. d.	£ s.
uary		1	11470 1	No. N 6554 306	28 3168	2 42160	19034	28840	5208 1			185576	91344	52665	86054	160074	193774	492567	769487 658195	51564 12 3 36407 0 8	84441 83072		73656 1 2 65193 9 1	210 16 10	125431 10 101942 1	1 63477 19 3 2 66452 7 8	61953 10 10 35489 13 6	
bruary rch		1 1	0000010	0104 277 2382 306	00 01/0	3' 4 G 7 / 1 A	"TAAAAII	100000	E OOM T	106340 22494	l monagl	176956 200800	77796 74016	45042 52551	99902	158214	151080 229206	539873	814689	51141 8	93896 10	0 1 5	65872 8 4	163 7 6	3 117177 4	0 77378 6 10	39798 17 2	i
ril	.		15240 2	0460 364	80,3132	040800	18420	8008	5040 1	20528	75240	195768	95496	49485	77382	150935	172290	450092	741356	41169 19 9	90152 1	9 0 27	63817 15 11 62707 18 7	296 3 6 96 8 9	3 105283 18 3 102844 5 1	7 70878 8 5 1 74524 0 1	34405 10 2 28320 5 10	
y 16	-[[		14818 2	10894 377 12020 265	86,3236 10 3139	4 42160 n 40800	19034	28792	5208 1	23556	77500 76800	201056 197190	79284 83076	47845 53416	90500	152936 157886	184106 182264	484066	753397 764332	40039 18 3 38793 6 4	89902 10 98833 -	$1 \ 3 \ 17$	64713 14 7	197 16 4	103704 17	3 75180 3 6	28524 13 9	
<i>"</i>	.] ("	i8	12648	8600 320	80 2870	6 56296	22134	28768	5208 1	129792	74648	204440	108192	54296	85282	162442	175282	477302	789934	38793 6 4 44978 6 16 41358 10	98669	7 1 23	68202 7 2 80970 10 1		3 <sup>1</sup> 113458 15 3 <sup>1</sup> 122833 3 1	6 96934 5 9 1 72589 6 1	16524 9 9 50243 17 10	
ust tember	·		15128 2 17100 9	2382 306 0460 364 10894 377 12020 365 8600 320 11948 310 14300 399 11018 391 13760 378	30 2870 15 2778	6 56296 o 54480	22134	28768	5208 1	132122	77996 78540	210118 208875	88608 92988	49894 50265	91322 90242	157446 154005	183660 190224	482322 484736	781048	39787 12	97293 1	006	87782 4 11	295 3 11	l 127865 1	2 76420 7 1	51444 14 1	() ::::
ober	:		14756 2	1018 391	80 3261	2 56296	22134	28792	5208 1	139024	80972	219996	112860	56169	90826	154005 177238	207070	531303	864159	46591 7 0	109531	234	102700 10 2	2 19 8	3'149294 16 1  153630 1	0 78951 19 3 2 72049 4 11	70342 17 7 81580 16 3	(
vember	- }		15300 2	3760 378 3684 390	30 3156 75 3961	0 54480 9 56906	21420	27840	5040 1 5208 1	135450 139453	81780 83638			53253	93026 122766	164234 176984	202400 266136	512913 621973	823659 938280	45009 0 1 59798 17	106109	9 325 8 321			3,155920 7	6 107372 7 10		3
ember	-	` ·			_!						1		1090392							536639 19	!		938109 9 5	4636 14 8	3 1479386 3	1 932208 16 8	547177 6 5	
Total	. 95	8	18251912	55724 410	31 36896	0 280304	24 2010		31320	1012062	328514	2441096	1090392		1082004	1312.500	2551482	1,406666	9420100		1147616	. 2 10		4000 14 0		102300 10 0		
North. uary			310	620 12	40 378	2 1240	248	496	62	3286	4712	7998i		7180	5542	25033	27766	65521	73519	10656 18		0 0 2	29641 2 10		40478 15	0 16015 5 10	24463 9 2	2
ruary	:[].	- []	560	504 11	20 352	8 1176	224	504	56	3360	4312	7672		5699	3178	20074	15702	44653	52325	9320 7	125819	509	23034 5 9			3 19222 1 5 1 18086 18 10		
ch	-	Н	620	682 12 660 15	40 390	1302	248 240	558 540	62 60	3720 3780	4898	8618 8160		6400	6758 3048	22169 21432	31546 19080	66808 50860	75426 59020	11095 9 9549 17 1	125623	റ 1	25596 13 6 24057 19 3	77 19 9 66 10 4	4 33674 7	6 17954 14 9	15719 12 9	)
1			560 620 420 682 540	868 16	12 353	4 1302	248	620	62	4216	4712	8928		6283	3730	20215	18932	49160	58088	9333 14	139781 1 149402 146005 1	2 0 9	22783 19 0 26268 2 9	35 12 8 455 16 10	8 32153 6 0 35797 8 1	0 18693 15 11 1 19521 1 0	13459 10 1 16276 7 11	
·		321	540	720 15 682 12	60 342 40 334	1260	240 744	600	60 62	3960 4092		8400 8928		7109 6830	4116 2930	21744 22116	15698 14196	48667 46072	57067 55000		146005 1	0 2 23 4 2 25	24348 0 8	35 4 1	1 33219 4	9 25742 2 9	7477 2 0	5
ust		- 11	248 372	1178 13 1620 12	02 334	8 2046	744	620 620	62	4340	5332	9672		6767	4316	22969	20662	54714	64386	10296 12	155836	7017	26725 17 3	92 5 6	6 37114 14 0 35931 11	9 20430 2 3 4 22861 18 8	16684 12 6 13069 12 8	3
ember	11	1 1	420	1620 12	60  324	0  1980	720	600	60	4260	5640	9900		6448	3736	22998	19116	52298	62198		150349 1	0 3 2	26444 17 0		15005 10	22001 10 0		5
ahan	11	- 11	040	1170 12	UO 300	ളി ഉവക	744	689	69	4978	5890	10169		70511	4352	26036	21652	590911	69259	1 10341 10 3	4 TOUD49 T	v a z	3 34696 8 U	1	45037 18	2 19607 9 10	1 2040U O 4	4
ober vember			248 180	1178 13 1440 12	02 390 60 384	6 2046 0 1980	720	682 660	62 60	4278 4080	5890 6060	10140		7051 6438	4534	.26036 23937	24542	59091 59451	69259 69591	9242 9 1	142467	9 3 10	35756 17 9		44999 7	7 19515 1 1	25484 6 6	3
ober vember			248 180 186	1178 13 1440 12 1550 13	02 390 60 384 02 396	6 2046 0 1980 8 2046	720 744	660 682	60 62	4278 4080 4216	5890 6060 6324	10140 10540	••••	6438 6245	4534 8502	23937 27346	24542 38390	59451 80483	69591 91023	9242 9 1 14115 8	142467 119574	9 3 10 2 2 20	35756 17 9 29870 9 5	445 17	44999 7 1 44431 14 1	7 19515 1 1 1 28928 18 10	25484 6 6 15502 16 1	3
ober ember		321	248 180 186 4786 1	1178 13 1440 12 1550 13 1702 159	02 390 60 384 02 396 	6 2046 0 1980 8 2046 0 19622	720 744 5864	660 682 7182	60 62 730	4278 4080 4216 47588	5890 6060 6324 61536	10140 10540 109124		6438 6245 78785	4534 8502 55642	23937 27346 276069	24542 38390 267282	59451 80483 677778	69591 91023 786902	9242 9 1 14115 8 121215 14	142467 119574 1648483	9 3 10 2 2 20 1 0 11	35756 17 9 29870 9 5 329224 13 2	445 17 1 1638 1	44999 7 1 44431 14 1 4 452078 9	7 19515 1 1 28928 18 10 1 245579 11 2	25484 6 6 15502 16 1 2 206498 17 11	1
tober vember cember	36	- 1	248 180 186 4786 1	1178 13 1440 12 1550 13 1702 159	02 390 60 384 02 396 	6 2046 0 1980 8 2046 0 19622	720 744 5864	660 682 7182	60 62 730	4278 4080 4216 47588	5890 6060 6324 61536	10140 10540 109124		6438 6245 78785	4534 8502 55642	23937 27346 276069 2185652	24542 38390 267282 2604774	59451 80483 677778 6631425	69591 91023 786902	9242 9 1 14115 8 121215 14	142467 119574 1648483	9 3 10 2 2 20 1 0 11	35756 17 9 29870 9 5	445 17 1 1638 1	44999 7 1 44431 14 1 4 452078 9	7 19515 1 1 1 28928 18 10	25484 6 6 15502 16 1 2 206498 17 11	'
obervember	36	- 1	248 180 186 4786 1	1178 13 1440 12 1550 13 1702 159	02 390 60 384 02 396 98 4324 49 41220	6 2046 0 1980 8 2046 0 19622	720 744 5864 248374	660 682 7182	730 62050	4278 4080 4216 47588 1560170	5890 6060 6324 61536 990050	10140 10540 109124 2550220	1090392	6438 6245 78785 699753	4534 8502 55642 1138246	23937 27346 276069 2185652 Tr	24542 38390 267282 2604774	59451 80483 677778 6631425	69591 91023 786902 10272037	9242 9 1 14115 8 121215 14 657855 13	142467 119574 1648483 2796301	9 3 10 2 2 20 1 0 11 2 2 24	35756 17 9 29870 9 5 329224 13 2 1267334 2 7	445 17 1 1638 1 4 6274 16 6	44999 7 1 44431 14 1 4 452078 9 0,1931464 12	7 19515 1 1 28928 18 10 1 245579 11 2	25484 6 6 15502 16 1 2 206498 17 11	1
ober ember ember Total	36	- 1	248 180 186 4786 1	1178 13 1440 12 1550 13 1702 159	02 390 60 384 02 396 98 4324 49 41220	6 2046 0 1980 8 2046 0 19622	720 744 5864 248374	660 682 7182	730 62050	4278 4080 4216 47588 1560170	5890 6060 6324 61536 990050	10140 10540 109124 2550220	1090392	6438 6245 78785 699753	4534 8502 55642 1138246	23937 27346 276069 2185652 Tr	24542 38390 267282 2604774	59451 80483 677778 6631425	69591 91023 786902 10272037	9242 9 1 14115 8 121215 14 657855 13	142467 119574 1648483 2796301	9 3 10 2 2 20 1 0 11 2 2 24	35756 17 9 29870 9 5 329224 13 2 1267334 2 7	445 17 1 1638 1	44999 7 1 44431 14 1 4 452078 9 0,1931464 12	7 19515 1 1 28928 18 10 1 245579 11 2	25484 6 6 15502 16 1 2 206498 17 11	1
ober vember rember Total Grand Total	36	- 1	248 180 186 4786 1	1178 13 1440 12 1550 13 1702 159	02 390 60 384 02 396 98 4324 49 41220	6 2046 0 1980 8 2046 0 19622	720 744 5864 248374	660 682 7182	730 62050	4278 4080 4216 47588 1560170	5890 6060 6324 61536 990050	10140 10540 109124 2550220	1090392 Expen	6438 6245 78785 699753	4534 8502 55642 1138246	23937 27346 276069 2185652 Tr	24542 38390 267282 2604774 RAMWA CITY,	59451 80483 677778 6631425	69591 91023 786902 10272037 RBAN, 2249544	9242 9 1 14115 8 121215 14 657855 13 and CAM	142467 119574 1648483 2796301	9 3 10 2 2 20 1 0 11 2 2 24 RAMW	35756 17 9 29870 9 5 329224 13 2 1267334 2 7	445 17 1 1638 1 4 6274 16 0 ng the Ye	44999 7 44431 14 1 4452078 9 0 1931464 12 ar 1883.	7 19515 1 1 28928 18 10 1 245579 11 2 2 1177788 7 10	25484 6 6 15502 16 1 206498 17 11 753676 4 4 5	1
ober	36	- 1	248 180 186 4786 1	1178 13 1440 12 1550 13 1702 159	02 390 60 384 02 396 98 4324 49 41220	6 2046 0 1980 8 2046 0 19622	720 744 5864 248374	660 682 7182	730 62050	4278 4080 4216 47588 1560170	5890 6060 6324 61536 990050	10140 10540 109124 2550220 s and 2249544 1981256	1090392 Expen	6438 6245 78785 699753	4534 8502 55642 1138246 RE of	23937 27346 276069 218×652 Tr	24542 38390 267282 2604774 CITY,	59451 80483 677778 6631425 AYS. SUBU	69591 91023 786902 10272037 RBAN, 2249544 1931256	9242 9 14115 8 121215 14 657855 13 and CAM	142467 119574 1648483 2796301	9 3 10 2 2 20 1 0 11 2 2 24 RAMW	35756 17 9 29870 9 5 329224 13 2 1267331 2 7	1638 1 6 6274 16 6 mg the Ye	44999 7 1 44431 14 1 4 452078 9 0 1931464 12 ar 1883.	7 19515 1 1 28928 18 10 1 245579 11 2 2 1177788 7 10 2 11906 11 4 9588 16 6	25484 6 6 15502 16 1 206498 17 11 753676 4 4 4 5 5 8 4 3 8 9 8	1
bor	36	- 1	248 180 186 4786 1 187305 2	1178 13 1440 12 1550 13 1702 158 67426 426	02 390 60 384 02 396 98 4324 49 41220 RE'	6 2046 0 1980 8 2046 0 19622 0 19622 0 19622	720 744 5864 248374	660 682 7182 8461901 ving	60 62 730 62050 the	4278 4080 4216 47588 1560170 EAR	5890 6060 6324 61536 990050	10140 10540 109124 2550220 8 and 2249544 1981256 2345439	1090392 Expen	6438 6245 78785 699753 DITU	4534 8502 55642 1138246 RE of	23937 27346 276069 218×652 Tr	24542 38390 267282 2604774 CITY,	59451 80483 677778 6631425 AYS. SUBU	69591 91023 786902 10272037 RBAN, 2249544 1931256 2345439 1988081	9242 9 1 14115 8 121215 14 657855 13 and CAM 16906 15 13906 3 1 17407 11 1 14687 14 1	142467 119574 1648483 2796301	9 3 10 2 2 20 1 0 11 2 2 24 RAM W	35756 17 9 29870 9 5 329224 13 2 1267334 2 3	445 17 1 1638 1 4 6274 16 0 mg the Ye  37 1 5 17 2 3 436 13 10 42 17 1	44999 7 1 44431 14 1 4452078 9 0,1931464 12 ar 1883. 16943 17 13922 6 17844 5 14730 11 11	7 19515 1 1 28928 18 10 1 245579 11 2 2 1177788 7 10 2 11906 11 4 2 9588 16 6 1 13382 8 10 1 16907 0 2	25484 6 6 15502 16 1 206498 17 11 753676 4 4 5	1
bor . ember . Total . rand Total .  ND SUBURBAN BATY . uary . th . 1	36	50#	248 180 186 4786 1 187305 2	1178 13 1440 12 1550 13 1702 159 07426 426	02 390 60 384 02 396 98 4324 49 41220	6 2046 0 1980 8 2046 0 19622 0 19622 0 TURN	720 744 5864 248374	660 682 7182 846190 ving	60 62 730 62050 the	4278 4080 4216 47588 1560170 EAR	5890 6060 6324 61536 990050	10140 10540 109124 2550220 8 and 2249544 1981256 2345439 1988081 2061822	1090392 Expen	6438 6245 78785 699753 7DITU	4534 8502 55642 1138246 RE of	23937 27346 276069 218×652 Tr	24542 38390 267282 2604774 RAMWA	59451 80483 677778 6631425 AYS. SUBU	69591 91023 786902 10272037 RBAN, 2249544 1931256 2345439 1988081 2061822	9242 9 1- 14115 8 - 121215 14 - 657855 13 - and CAM 16906 15 13906 3 1 17407 11 1 14687 14 1 1 16158 4 1	142467 119574 1648483 2796301	9 3 10 2 2 2 20 1 0 11 2 2 2 24 RAM W	35756 17 9 29870 9 5 329224 13 2 1267334 2 1	445 17 1 1638 1 4 6274 16 6 mg the Ye  37 1 5 17 2 3 436 13 10 42 17 1 89 0 0	44999 7 44431 14 1 4452078 9 0,1931464 12 ar 1883. 16943 17 13922 6 17844 5 14730 11 11 15247 4 16	7 19515 1 1 28928 18 10 1 245579 11 2 2 1177788 7 10 2 11906 11 4 2 9588 16 6 1 13382 8 10 1 16907 0 2 1 15590 11 11	25484 6 6 15502 16 1 206498 17 11 753676 4 4 4 4 4 4 4 4 4 4 4 4 4 4 4 4 4 4	3 1 1 2176 343
nd Suburban nd Suburban nd Suburban nd Suburban nd Suburban nd Suburban nd Suburban nd Suburban nd Suburban nd Suburban nd Suburban nd Suburban nd Suburban nd Suburban nd Suburban	36	50#	248 180 186 4786 1 187306 2	1178 13 1440 12 1550 13 1702 158 07326 426	02 390 60 384 02 396 98 4324 49 41220	6 2046 0 1980 8 2046 0 19622 0 19622 FURN	720 744 5864 248374	7182 7182 346190 6	60 62 730 62050 the	4278 4080 4216 47588 1560170 EAR	5890 6060 6324 61536 990050	10140 10540 109124 2550220 8 and 2249544 1981256 2345439 1988081 2061822 1952225	1090392 Expen	6438 6245 78785 699753	4534 8502 55642 1138246 RE Of	23937 27346 276069 218×652 Tr the	24542 38390 267282 2604774 RAMWA CITY,	59451 80483 677778 6631425 AYS. SUBU	69591 91023 786902 10272037 RBAN, 2249544 1931256 2345439 1988081 2061822 1952225 1942165	9242 9 1- 14115 8 121215 14 657855 13 and Can 16906 15 13905 3 1 17407 11 1 14687 14 1 14172 10 1 14172 10 1 14220 1	142467 119574 1648483 2796301	9 3 10 2 2 2 20 1 0 11 2 2 2 24 RAM W	35756 17 9 29870 9 5 329224 13 2 1207334 2 7	445 17 1 1638 1 4 6274 16 6 mg the Ye  37 1 5 17 2 3 436 13 10 42 17 1 89 0 0 0 28 0 3 25 8 6	44999 7 44431 14 1 4452078 9 0,1931464 12 ar 1883. 16943 17 13922 6 17844 5 14730 11 11 15247 4 10 14200 11 14245 10	1 19515 1 1 28928 18 10 1 245579 11 2 2 1177788 7 10 2 11906 11 4 2 9588 16 6 9 13382 8 10 1 16907 0 2 1 15590 11 11 1 4927 7 11 1 16114 10 11	25484 6 6 1 15502 16 1 206498 17 11 753676 4 4 5037 5 8 4383 9 8 4461 16 11	31 11 11 2176 343 726 1869
bber ember Total Frand	36	50#	248 180 186 4786,1 187306 2	1178 13 1440 12 1550 13 1702 156 07426 426	02 390 60 384 02 396 98 4324 49 41220 RE	6 2046 0 1980 8 2046 0 19622 0 599926	720 744 5864 248374	7182 7182 846190 6	60 62 730 62050 the	4278 4080 4216 47588 1560170 EAR	5890 6060 6324 61536 990050	10140 10540 109124 2550220 8 and 2249544 1981256 2345439 1988081 198225 1942165 2049818	1090392 Expen	6438 6245 78785 699753	4534 8502 55642 1138246 RE of	23937 27346 276069 218×652 Tr the	24542 38390 267282 2604774 RAMWA CITY,	59451 80483 677778 6631425 AYS. SUBU	69591 91023 786902 10272037 RBAN, 2249544 1931256 2345439 1988081 2061822 1952225 1942165 2049318	9242 9 14115 8 121215 14 657855 13 and CAM 16906 15 18006 3 1 17407 11 1 14687 14 1 14172 10 1 14220 1 15178 1	142467 119574 1648483 2796301	9 3 10 2 2 2 20 1 0 11 2 2 2 24 RAM W	35756 17 9 29870 9 5 329224 13 2 1267334 2 7	445 17 1 1638 1 4 6274 16 6 mg the Ye  37 1 5 17 2 3 436 13 10 42 17 1 89 0 0 0 28 0 3 25 8 6 27 19 3	44999 7 44431 14 1 4452078 9 0,1931461 12 ar 1883. 16943 17 13922 6 14730 11 1 15247 4 1 14200 11 14245 10 15208 0	7 19515 1 1 2 28928 18 10 245579 11 2 2 1177788 7 10 2 11906 11 4 2 9588 16 6 1 13802 8 10 1 16907 0 2 1 15590 11 11 14927 7 11 14927 7 11 16751 3 .0	25484 6 6 15502 16 1 206498 17 11 753676 4 4 4 5 1 1 1 1 1 1 1 1 1 1 1 1 1 1 1 1	31 11 11 2176 343 726 1869
bber ember ember Total.  Total.  Irand Total.  Irand Total.  Irand Total.  Irand Total.  Irand Total.  Irand Total.  Irand Total.	36	50#	248 180 186 4786 1 187305 2	1178 13 1440 12 1550 13 1702 158 07426 426	02 390 60 384 02 396 98 4324 49 41220 RE	6 2046 0 1980 8 2046 0 19622 0 19622 FURN	720 744 5864 248374 shov	7182 7182 346190 (	60 62 730 62050 the	4278 4080 4216 47588 1560170 EAR	5890 6060 6324 61536 990050	10140 10540 109124 2550220 8 and 2249544 1981256 2345499 1988081 2061822 1942165 2049818 2120081	1090392 Expen	6438 6245 78785 699753	4534 8502 55642 1138246 RE Of	23937 27346 276069 218-652 Tr the	24542 38390 267282 2604774 RAMWA CITY,	59451 80483 677778 6631425 AYS. SUBU	69591 91023 786902 10272037 RBAN, 2249544 1931256 2345439 1988081 1961822 1952225 1942165 2049318 2120081 2222038	9242 9 1 14115 8 121215 14 657855 13 and Can 16906 15 18906 3 1 17407 11 1 14687 14 1 15158 4 1 14172 10 1 14220 1 15178 1 15302 8 16495 13	142467 119574 1648483 2796301	9 3 10 2 2 20 1 0 11 2 2 2 24 3 A M W	35756 17 9 29870 9 5 329224 13 2 1267334 2 1	445 17 1638 1 4 6274 16 6 mg the Ye  37 1 5 17 2 3 436 13 10 42 17 1 89 0 0 28 0 3 25 8 6 27 19 3 1130 14 1 158 10 10	44999 7 44431 14 1 4452078 9 0,1931461 12 2 1 1 1 1 2 2 2 3 3 3 3 3 3 3 3 3 3 3 3	7 19515 1 1 28928 18 10 1 245579 11 2 2 1177788 7 10 2 1177788 7 10 2 15590 11 11 1 4927 7 11 1 14927 7 11 1 14927 7 11 1 14927 7 11 1 14927 3 0 1 15751 3 0 2 12943 13 7 1 18854 7 7	206498 17 11 206498 17 11 753676 4 4 5037 5 8 4383 9 8 4461 16 11 	3
bber eember Total Total rand Total substance the .	36 132	50#	248 180 186 4786,1 187306 2	1178 13 1440 12 1550 13 1702 158 67326 426	02 390 60 384 02 396 98 4324 49 41220	6 2046 0 1980 8 2046 0 19622 0 19622 FURN	720 744 5864 248374	7182 7182 846190 6	60 62 730 62050 the	4278 4080 4216 47588 1560170 EAR	5890 6060 6324 61536 990050	10140 10540 109124 2550220 8s and 2249544 1981256 2345439 198225 1942165 2049818 2120081 2222038	1090392 Expen	6438 6245 78785 699753	4534 8502 55642 1138246 RE Of	23937 27346 276069 218×652 Tr the	24542 38390 267282 2604774 RAMWA CITY,	59451 80483 677778 6631425 AYS. SUBU	69591 91023 786002 10272037 RBAN, 2249544 1931256 2345439 1988081 1961822 1952225 1942165 2049318 2120081 2222038 2252560	9242 9 1: 14115 8  121215 14  657855 13  and CAN  16906 15 18906 8 1 17407 11 1 16158 4 1 16158 4 1 16178 1 16	142467 119574 1648483 2796301 TDEN TE	9 3 10 2 2 20 1 0 11 2 2 2 24 3 A M W	35756 17 9 29870 9 5 329224 13 2 1267331 2 7	445 17 1 1638 1 4 6274 16 0 1 15 1 1 1 1 1 1 1 1 1 1 1 1 1 1 1 1	44999 7 44431 14 1 452078 9 0,1931461 12 ar 1883. 16943 17 6 18922 6 17844 5 14730 11 1 15247 4 16 14200 11 14206 10 15206 0 16643 2 16643 3 16134 3 1	7 19515 1 1 2 28928 18 10 1 245579 11 2 2 1177788 7 10 1 1906 11 4 2 9588 16 6 1 1382 8 10 16907 0 2 15590 11 11 14927 7 11 2 16114 10 11 1 14927 7 11 2 16114 10 11 1 18554 7 7 1 13493 18 4	25484 6 6 6 1 15502 16 1 2 206498 17 11 753676 4 4 4 4 4 4 4 4 4 4 4 4 4 4 4 4 4 4	2176 343 726 1869 545 2200
bber eember	36	20 }	248 180 186 4786,1 187306 2	1178 13 1440 12 1550 13 1702 158 07326 426	02 3906 384 002 396   98 4324   49 41220   RE'	0 1980 1980 8 2046 0 19622 0 19622 0 599926	720 744 5864 245374 shov	660 682 7182 346190 6	60 62 730 62050 the	4278 4080 4216 47588 1560170 EAR	61536 990050	10140 10540 109124 2550220 8 and 2249544 1981250 2345439 1982031 2061822 1952225 1942165 2049818 2120081 2120081 2222038 22569760	1090392 Expen	6438 6245 78785 699753	4534 8502 55642 1138246 RE Of	23937 27346 276069 218×652 Tr	24542 38390 267282 2604774 RAMWA CITY,	59451 80483 677778 6631425 AYS. SUBU	69591 91023 786902 10272037 RBAN, 2249544 1931254 2345439 1988081 2061822 1942165 2049318 2120081 2222038 22525660 25569756	9242 9 1: 14115 8  121215 14  657855 13  and Can  16906 15 18905 3 1 17407 11 1 16158 4 1 16158 4 1 14172 10 1 16178 1 16178 1 16178 1 16302 8 16495 13 16020 11 19016 8	142467 119574 1648483 2796301 TDEN TE	9 3 10 2 2 20 1 0 11 2 2 24 3 A M W	35756 17 9 29870 9 5 329224 13 2 1267334 2 1	445 17 1 1638 1 4 6274 16 6 17 2 3 436 13 10 42 17 1 89 0 0 28 0 3 25 8 6 27 19 3 1130 14 1 158 10 10 113 12 3 120 16 0	44999 7 44431 14 1 452078 9 0,1931461 12 ar 1883. 16943 17 6 18922 6 17844 5 14730 11 1 15247 4 16 14200 11 14206 10 15206 0 16643 2 16643 3 16134 3 1	7 19515 1 1 28928 18 10 1 245579 11 2 2 1177788 7 10 2 1177788 7 10 2 1177788 7 10 2 11888 16 6 9 13382 8 10 1 16907 0 2 1 15590 11 11 1 14927 7 11 1 16114 10 11 7 15751 3 0 1 12943 13 7 1 18854 7 7 1 13493 18 4 1 18071 5 8	206498 17 11 206498 17 11 753676 4 4 5037 5 8 4383 9 8 4461 16 11 	31 11 2176 343 726 1869 545
bor ember ember	36 132	50#	248 180 186 4786 1 187305 2	1178 13 1440 12 1550 13 1702 158 07326 426	02 390 60 384 02 396 98 4324 49 41220	0 1980 1980 8 2046 0 19622 0 19622 0 599926	720 744 5864 248374 shov	660 682 7182 846190 6	60 62 730 62050 the	4278 4080 4216 47588 1560170 EAR	5890 6060 6324 61536 990050	10140 10540 109124 2550220 8 and 2249544 1981256 2345439 1982031 1952225 1942165 2249818 2120081 2120081 2222088 2252560 2569756	1090392 Expen	6438 6245 78785 699753	4534 8502 55642 1138246 RE Of	23937 27346 276069 218-652 Tr the	24542 88390 267282 2604774 RAMWA CITY,	59451 80483 677778 6631425 XYS. SUBU	69591 91023 786902 10272037 R.B.A.N., 2249644 1931256 2345439 1988081 2061822 1952225 1942165 2049318 2120081 2222038 2252560 2569756	9242 9 1 14115 8 121215 14 657855 13 and Can 16906 15 13905 3 1 17407 11 1 16158 4 1 16158 4 1 16178 1 16178 1 16178 1 16178 1 16178 1 161906 8 16495 13 16495 13 16906 15	142467 119574 1648483 2796301 TDEN TE	9 3 10 2 2 20 1 0 11 2 2 24 3 A M W	38756 17 9 29870 9 5 329224 13 2 1267331 2 1	445 17 1638 1 4 6274 16 0 mg the Ye  37 1 5 17 2 3 436 13 10 42 17 1 89 0 0 28 0 3 25 8 6 27 19 8 1130 14 1 158 10 10 113 12 3 120 16 0 0 2227 15 9	44999 7 44431 14 1 452078 9 0,1931461 12 ar 1883. 16943 17 18922 6 17844 5 14730 11 1 15247 4 1 14200 11 14206 10 15206 0 16643 2 16654 3 1 19137 4	7 19515 1 1 28928 18 10 1 245579 11 2 2 1177788 7 10 11906 11 4 2 9588 16 6 1 13882 8 10 16907 0 2 15590 11 11 14927 7 11 2 16114 10 11 17 15751 3 0 12943 13 7 13493 18 4 18071 5 8 1 177531 15 9	206498 17 13 206498 17 13 753676 4 4 5037 5 8 4383 9 8 4461 16 11 	2176 343 726 1869 545 2200
ber ember ember Total To	36 132	20 }	248 180 186 4786 1 187305 2	1178 13 1440 12 1550 13 1702 166 07326 426	02 3906 60 384 02 396 98 4324 49 41220 RE'	G 2046 0 1980 8 2046 0 1980 0 19622 0 19622 TURN	720 744 5864 245374 shov	7182 346190 6	60 62 730 62050 the	4278 4080 4216 47588 1560170 EAR	5890 6060 6324 61586 990050	10140 10540 109124 2550220 8 and 2249544 1981256 2345439 1988081 2061892 1952255 1942165 2049818 2120081 22569756 2569756	1090392 Expen	6438 6245 78785 699753	4534 8502 55642 1138246 RE Of	23937 27346 276069 218×652 Tr	24542 38390 267282 2604774 RAMWA CITY,	59451 80483 677778 6631425 XYS. SUBU	69591 91023 786902 10272037 RBAN, 2249544 1931256 2345439 1988081 1952225 1942165 2049318 2120081 2222038 2252560 25684285	9242 9 1 14115 8 121215 14 657855 13 and CAM 16906 15 18906 3 1 17407 11 14687 14 1 16158 4 1 16158 4 1 16158 4 1 16158 4 1 16158 2 8 16495 13 16495 13 16906 15 18906 15	112467 119574 1648483 2796301 TDEN TE	9 3 10 2 2 20 1 0 11 2 2 24 2AM W	35756 17 9 29870 9 5 329224 13 2 1267331 2 1	445 17 1 1638 1 4 6274 16 6 17 2 3 436 13 10 42 17 1 89 0 0 28 0 3 62 7 19 3 1130 14 1 158 10 10 113 12 3 120 16 0	44999 7 44431 14 1 4452078 9 0,1931464 12 ar 1883. 16943 17 13922 6 17844 5 14730 11 1 15247 4 14240 10 16267 3 16654 3 19137 4 190699 1	7 19515 1 1 2 28928 18 10 1 245579 11 2 2 1177788 7 10 1 1906 11 4 2 9588 16 6 1 3382 8 10 16907 0 2 15590 11 11 49927 11 14927 7 11 2 16114 10 11 17 15751 3 0 1 12943 13 7 1 13493 18 4 1 18071 5 8 1 177531 15 9 1 187 10 5 6 0 408 13 3	5037 5 8 4383 9 8 4461 16 11 3489 8 7 2640 5 7 1005 18 5 21028 4 10	2176 343 726 343 726 1869 545 2200 7860
ber eember Total T	36 132	20 }	248 180 180 186 187 187 187 187 187 187 187 187 187 187	1178 13 1440 12 1550 13 1702 155 07326 426	02 3906 3848 49 41230 RE	0 1980 1980 8 2046 0 19622 0 19622 0 599926	720 744 5864 245374 shov	660 682 7182 34619016 ving	60 62 730 52050 the	4273 4080 4216 47588 1560170 EAR	61536 990050	10140 10540 109124 2550220 s and 2249544 1981256 2345439 1988081 206182 1952225 1942165 204981 2120081 2222038 2252560 2569756 25684285	1090392 Expen	6438 6245 78785 699753 7DITU	4534 8502 55642 1138246 RE Of	23987 27346 276069 218×652 Tr the	24542 88390 267282 2604774 RAMWA CITY,	59451 80483 677778 6631425 YS. SUBU	69591 91023 786902 10272037 R.B.A.N., 2249544 1931256 2345439 1988081 1961822 1952225 1942165 2049318 2120081 22569756 25684285 2751 1899	9242 9 1: 14115 8  121215 14  657855 13  and Can  16906 15 13905 3 1 17407 11 15158 4 1 15158 4 1 15158 2 1 15178 1 15178 1 15178 1 15302 8 16495 13 16020 11 19016 8 188471 5	112467 119574 168483 2796301 IDEN TE	9 3 10 2 2 20 1 0 11 2 2 24 RAM W	35756 17 9 29870 9 5 329224 13 2 1267334 2 7 AYS, duri:	445 17 1638 1 4 6274 16 0 mg the Ye mg the Ye 37 1 5 17 2 3 436 13 10 42 17 1 89 0 0 228 0 3 25 8 6 27 19 3 1130 14 1 158 10 10 113 12 3 120 16 0 2227 15 9	44999 7 44431 14 1 452078 9 0,1931464 12 ar 1883. 16943 17 13922 6 17844 5 14730 11 1 15247 4 1 14206 11 14206 0 16433 2 16654 3 1 16134 3 1 16134 3 1 19137 4 190699 1 6 291 4 10 252 9 6	7 19515 1 1 28928 18 10 1 245579 11 2 2 1177788 7 10 2 1177788 7 10 2 1177788 7 10 2 11898 16 6 9 13382 8 10 1 16907 0 2 1 15590 11 11 1 14927 7 11 1 16114 10 11 7 15751 3 0 1 12943 13 7 1 13493 18 4 1 18071 5 8 3 177531 15 9 1 187 10 5 1 408 13 3 3 3 3 20 0 4	5037 5 8 4333 9 8 4461 16 11 3489 8 7 2640 5 7 1065 18 5 21028 4 10	2176 343 2176 343 343 1869 545 2200 7860
bber eember Total	36 132	20 }	248 180 180 186 187 187 187 187 187 187 187 187 187 187	1178 13 1440 12 1550 13 1702 155 07426 426	02 390 60 384 02 396 98 4324 49 41220 RE	6 2046	720 744 5864 245374	660 682 7182 846100 e	600 62 730 62050 the	4278 4080 4216 47588 1660170 EARR	5890 6960 6324 61536 990050	10140 10540 109124 2550220 8 and 2249544 1981256 2245439 1988081 1988081 198225 195225 1942165 2049818 2120081 2222038 2256560 2569758	1090392 Expen	6438 6245 78785 699753 7DITU	4534 8502 55642 1138246 RE Of	23987 27846 276069 218×652 Tr the   2469 1716 2789 1724 2724	24542 88390 267282 2604774 RAMW/ CITY,	59451 80483 677778 6631425 XYS. SUBU	69591 91023 786902 10272037 R.B.A.N., 2249644 1931256 2345439 1983081 2061822 1952225 1942165 2049318 2120081 2222038 2252560 2569756 25684285 25751 1899 3137 1965	9242 9 1: 14115 8  121215 14  657855 13  and Can  16906 15 13905 3 1 17407 11 1 15158 4 1 16158 4 1 16158 4 1 16178 1 15178 1 15178 1 161906 8 16495 13 16020 11 19016 8 188471 5	112467 119574 1048483 2796301 11DEN TE	9 3 102 2 2 20 1 0 11 2 2 24 3 A M W	35756 17 9 29870 9 5 329224 13 2 1267331 2 1	445 17 1 1638 1 4 6274 16 6 mg the Ye    37 1 5 17 2 3 436 13 10 42 17 1 89 0 0 3 25 8 6 27 19 3 1130 14 1 158 10 10 113 12 3 120 16 0 2227 15 9	44999 7 44431 14 1 452078 9 0,1931461 12 ar 1883. 16948 17 6 13922 6 17844 5 14730 11 1 15247 4 16 14200 11 14206 10 15206 0 16634 3 16 16134 3 1 19137 4 190699 1 6 252 9 317 15 8 243 5 278 14	7 19515 1 1 2 28928 18 10 1 245579 11 2 2 1177788 7 10 11906 11 4 2 9588 16 6 1 19907 0 2 15590 11 11 14927 7 11 14927 7 11 12 16114 10 11 17 15751 3 0 1 18854 7 7 1 13493 18 4 1 18071 5 8 1 177531 15 9 1 187 10 5 6 1 408 13 3 320 0 4 260 10 5 6 307 6 8	5037 5 8 4333 9 8 4461 16 11 3489 8 7 2640 5 7 1065 18 5 21028 4 10	2176 343 726 1860 2177 343 726 1860 2177 7860
ober eember Total	36 132	225	248 180 180 186 187 187 187 187 187 187 187 187 187 187	1178 13 1440 12 1550 13 1702 155 07426 426	02 3906 3848 49 41230 RE	6 2046	720 744 5864 245374	660 682 7182 344600 e ving	600 602 730 62050 the	4278 4080 47588 1560170 EAR	5890 6060 6324 61536 990050	10140 10540 109124 2550220 8 and 2249544 1981250 2345439 1988081 2061892 1952225 1942165 2049818 2120081 22569756 2569756	1090392 Expen	6438 6245 78785 699753 699753 7DITU    282 183 348 241 282 282	4534 8502 55642 1138246 RE Of	23987 27346 276069 218-652 Tr the	24542 88390 267282 2604774 RAMWA CITY,	59451 80483 677778 6631425 AYS. SUBU  2751 1899 3137 1965 3012	69591 91023 786902 10272037 RBAN, 2249544 1931256 2345439 1988081 2061822 1952225 1952225 2049318 2120081 2120081 2222038 2252660 2568756 25684285 2751 1899 3137 1965 3012	9242 9 1 14115 8 121215 14 657855 13 657855 13 657855 13 13906 15 13906 3 17407 11 14687 14 1 15158 4 1 14172 10 15178 1 15178 1 16202 1 15178 1 16906 15 14220 1 15178 1 16906 15 14220 1 15178 1 1518 4 1 16020 11 19016 8 188471 5	142467 119574 168483 2796301 1DEN TE	9 3 1012 2 2 201 1 0 11 1	35756 17 9 29870 9 5 329224 13 2 1267334 2 1	445 17 1 1638 1 4 6274 16 6 17 18 18 19 18 18 18 18 18 18 18 18 18 18 18 18 18	44999 7 44431 14 1 4452078 9 0,1931464 12 ar 1883. 16943 17 13922 6 17844 5 14730 11 1 15247 4 10 15247 4 10 15248 10 16433 2 16654 3 10 16134 3 1 19137 4 190699 1 291 4 10 252 9 0 317 15 8 243 5 6 278 14 6 261 4 10	7   19515 1 1   28928 18 10   1   245579 11   2   2   1177788 7 10   2   1177788 7 10   2   1177788 7 10   2   1177788 16 6   13382 8 10   16907 0 2   15590 11 11   14927 7 11   2   16114 10 11   7   15751 3 0   0   12943 13 7   18854 7 7   13493 18   18071 5 8   3   177531 15 9   187 10 5   187	5037 5 8 4383 9 8 4461 16 11 3489 8 7 2640 5 7 1065 18 5 21028 4 10 103 14 5	31 11 44 2176 343 7289 545 2200 7860 156 22 17 28
ober eember Total.  Grand Tota	36 132	225	248 180 180 180 180 180 180 180 180 180 18	1178 13 1440 12 1550 13 1702 156 07426 426	02 39060 394 49 41220 RE:	6 2046	720 744 5864 245374	660 682 7182 346100 e	600 602 730 62050 the	4273 4080 4216 47588 1560170 EAR	5890 6060 6324 61536 990050 tnin G	10140 10540 109124 2550220 8 and 2249544 1981256 2245439 1982031 2061822 1942165 2049818 2120081 2222038 2252560 2569756	1090392 Expen	6438 6245 78785 699753 7DITU	4534 8502 55642 1138246 RE Of	23987 276069 218×652 Tr the   2469 1716 2789 1724 2724 1699 1797	24542 88390 267282 2604774 RAMWA CITY,	59451 80483 677778 6631425 YS. SUBU 	69591 91023 786902 10272037 R.B.A.N., 2249544 1931256 2345439 1988081 2061822 1952225 1952225 21952225 22569756 25684285 2751 1899 3137 1965 3012 1842 1954 1954 210081 1899 1899 1899 1899 1899 1899 1899	9242 9 1 14115 8 121215 14 657855 13 657855 13 657855 13 13906 15 13906 15 13906 3 17407 11 15158 4 1 15158 4 1 15158 4 1 15178 1 15178 1 15178 1 15189 1 15302 8 16495 13 16020 11 19016 8 188471 5 146 14 110 3 177 11 115 10 170 10 118 19 121 2 122 14 1	112467 119574 168483 2796301 IDEN TE	9 3 10 11 1 2 2 2 2 2 2 2 2 2 2 2 2 2 2 2 2	35756 17 9 29870 9 5 329224 13 2 1267334 2 2 3 4 4 10 2 144 10 2 142 6 4 7 127 15 5 134 5 4 132 8 5 134 5 8 132 8 5	445 17 1638 1 4 6274 16 0 mg the Ye  37 1 5 17 2 3 436 13 10 42 17 1 89 0 0 28 0 3 25 8 6 27 19 3 1130 14 1 158 10 10 113 12 3 120 16 0 2227 15 9	44999 7 44431 14 1 4452078 9 0,1931464 12 ar 1883. 16943 17 1 13922 6 1 17844 5 1 14730 11 1 15247 4 1 14205 10 1 15208 0 1 16433 2 2 16654 3 1 16134 3 1 19137 4 190699 1 6 291 4 10 252 9 0 278 14 6 278 14 16 261 7 16 265 7 14 255 7 3	1 19515 1 1 2 28928 18 10 2 2 12 1 1 1 1 1 1 1 1 1 1 1 1 1 1 1	5037 5 8 4333 9 8 4461 16 11 3489 8 7 2640 5 7 1065 18 5 21028 4 10 103 14 5	31
ober wember Total.  Grand Tota	36	225	248 180 180 186 187 187 187 187 187 187 187 187 187 187	1178 13 1440 12 1550 13 1702 155 07426 426	02 39060 394 49 41220 REF	6 2046	720 744 5864 245374	660 682 7182 344600 e ving	600 602 730 62050 the	4278 4080 47588 1560170 EAR	5890 6060 6324 61536 990050	10140 10540 109124 2550220 8 and 2249544 1981256 2245439 1988081 1988081 1942165 2049818 2120081 2222038 2252560 2569756 2569756	1090392 Expen	6438 6245 78785 699753 6DITU   282 183 348 221 288 221 225 227	4534 8502 55642 1138246 RE Of	23987 27346 276069 218-652 Tr the   2469 1716 2789 1724 1621 1699 1797 1838	24542 88390 267282 2604774 RAMW/ CITY,	59451 80483 677778 6631425 AYS. SUBU  2761 1899 3137 1965 3012 1842 2024 2024	69591 91023 786902 10272037 RBAN, 2249544 1931256 2345439 1983081 2061822 1942136 2049318 2120081 2222038 2252560 2569756 25684285 2751 1899 3137 1962 2525260 2569756 2751 2692 2751 2751 2751 2751 2751 2751 2751 275	9242 9 1 14115 8  121215 14  657855 13  and CAM  16906 15 13905 31 17407 11 1 14687 14 1 15158 4 1 15158 4 1 15158 4 1 15158 2 8 16495 13 16020 11 19016 8 188471 5  146 14 110 3 177 11 155 10 170 10 118 19 121 2 122 14 1 126 9	142467   119574   119574   119574   129574   1	99 3 10 11 1 2 2 2 24	35756 17 9 29870 9 5 329224 13 2 1267331 2 7 3 3 3 3 3 3 3 3 3 4 2 5 5 4 3 3 8 5 5 4 132 8 5 5 112 8 7 7 1 7 8 7 7 8 7 7 8 7 7 8 7 8 7 8 7	445 17 1 1638 1 4 6274 16 0 mg the Ye    37 1 5 17 2 3 436 13 10 42 17 1 89 0 0 3 25 8 6 27 19 8 1130 14 1 1 158 10 10 113 12 3 120 16 0    2227 15 9	44999 7 1 44431 14 1 4 4 4 4 5 2 6 3 1 1 1 1 1 1 2 6 5 3 1 2 3 2 3 8 1 7 1 1 2 5 5 3 2 3 8 1 7 1 1 2 5 5 3 2 3 8 1 7 1 1 2 5 5 3 2 3 8 1 7 1 1 2 5 5 3 2 3 8 1 7 1 1 2 5 5 3 2 3 8 1 7 1 1 1 1 2 1 4 1 1 1 1 1 1 1 1 1 1 1 1 1	7   19515 1 1   28928 18 10   28928 18 10   245579 11 2   21177788 7 10   2   1177788 7 10   2   1177788 7 10   1   14027 7 11   14027 7 11   14027 7 11   14027 7 11   14027 7 11   15751 3 0   2   12943 13 7   18854 7 7   18493 18 4   18071 5 8   177531 15 9   177531 15 9   177531 15 9   177531 15 9   177531 15 9   1854 7 7   18493 18 4   18071 5 8   177531 15 9	5037 5 8 4383 9 8 4461 16 11 3489 8 7 2640 5 7 1065 18 5 21028 4 10 103 14 5	2176 343 726 1869 545 2200  7860 156 2 170 1274 63
ober ember Total Grand Total Grand Total  Grand Total  Grand Total  Grand Total  Grand Total  Grand Total  Grand Total  Grand Total  Grand Total  Grand Total  Grand Total  Y  tember  tember  cober  CAMDEN  uary  ruary	36	225	248 180 180 180 180 180 180 180 180 180 18	1178 13 1440 12 1550 13 1702 156 07426 426	RE:	6 2046	720 744 5864 245374	660 682 7182 346190 c	600 602 730 62050 the	4278 4080 47588 1560170 EAR	5890 6960 6324 61536 990050	10140 10540 109124 2550220 8 and 2249544 1981256 2345439 1988081 2061822 1942165 2049818 2120081 2222038 2252560 2689756	1090392 Expen	6438 6245 78785 699753 7DITU    282 183 348 241 288 221 255 227	4534 8502 55642 1138246 RE Of	23987 27346 276069 218-652 Tr the    2469 1716 2789 1724 1621 1699 1797 1838 2140 2252	24542 88390 267282 2604774 RAMW/ CITY,	59451 80483 677778 6631425 XYS. SUBU  2751 1899 3137 1965 3012 1954 2024 2024 2058 2449 2590	69591 91023 786902 10272037 RBAN, 2249544 1931256 2345439 1988081 2061822 1952225 1952225 2159225 22569756 25684285 2751 1899 3137 1965 3012 1842 252038 252569756 25684285	9242 9 1 14115 8 121215 14 657855 13 657855 13 657855 13 13906 15 13906 3 17407 11 14687 14 1 15158 4 1 14172 10 15178 1 15178 1 16902 11 15178 1 16902 11 1510 8 16495 13 16020 11 19016 8 188471 5	142467   119574   1	9 3 10 11 1 1 (6 4 3 2 1 1 1 1 (6 4 4 3 2 1 1 1 1 (6 4 4 3 2 1 1 1 1 (6 4 4 3 1 1 1 1 1 1 1 1 1 1 1 1 1 1 1 1 1	35756 17 9 29870 9 5 329224 13 2 1267334 2 7 AYS, durit	445 17 1638 1 4 6274 16 6 16274 16 6 17 2 3 436 13 10 42 17 1 89 0 0 228 0 3 25 8 6 27 19 3 130 14 1 158 10 10 113 12 3 120 16 0 2227 15 9	44999 7 1 44431 14 1 4 4 4 5 2 6 7 3 1 6 2 7 8 9 1 2 5 1 1 4 1 2 6 5 7 1 1 2 5 5 1 1 4 5 1 2 6 5 7 1 1 2 5 5 1 1 4 5 1 2 6 5 7 1 1 2 5 5 1 1 4 5 1 2 6 5 7 1 1 2 5 5 1 1 4 5 1 2 6 5 7 1 1 2 5 5 1 1 4 5 1 2 6 5 7 1 1 2 5 5 1 1 4 5 1 2 6 5 7 1 1 2 5 5 1 1 4 5 1 2 6 5 7 1 1 2 5 5 1 1 4 5 1 2 6 7 9 1 2 5 5 1 1 4 5 1 2 7 8 9 1 7 1 2 5 5 1 1 4 5 1 2 7 8 9 1 7 1 2 5 5 1 1 4 5 1 2 7 8 9 1 7 1 2 5 5 1 1 4 5 1 2 7 8 9 1 7 1 2 5 5 1 1 4 5 1 2 7 8 9 1 7 1 2 5 5 1 1 4 5 1 2 7 8 9 1 7 1 2 5 5 1 1 4 5 1 2 7 8 9 1 7 1 2 5 5 1 1 4 5 1 2 7 8 9 1 7 1 7 1 2 7 8 9 1 7 1 7 1 2 7 8 9 1 7 1 7 1 7 1 7 1 7 1 7 1 7 1 7 1 7 1	7   19515 1 1   28928 18 10   28928 18 10   245579 11 2   2   1177788 7 10   2   1177788 7 10   2   1177788 7 10   1   140907 0 2   2   15590 11 11   14927 7 11   14927 7 11   14927 7 11   15751 3 · 0   1   14943 18 4   18071 5 8   1854 7 7   18454 7 7   18493 18 4   18071 5 8   177531 15 9   18710 6   18071 6 8   18	5037 5 8 4333 9 8 4461 16 11 3489 8 7 2640 5 7 1065 18 5 21028 4 10 103 14 5	2176 34 2176 343 726 1869 545 2200  7860 156 2 170 127 63
ober ember Total Grand Total G	36	225	248 180 180 180 180 180 180 180 180 180 18	1178 13 1440 12 1650 13 1702 165 07426 426	RE:	6 2046	720 744 5864 245374	660 682 7182 346190 c	600 602 730 62050 the	4278 4080 47588 1560170 EAR	5890 6060 6324 61536 990050	10140 10540 109124 2550220 8 and 2249544 1981256 2245439 1988081 1988081 1942165 2049818 2120081 2222038 2252560 2569756 2569756	1090392 Expen	6438 6245 78785 699753 7DITU         	4534 8502 55642 1138246 RE Of	23987 27846 276069 218×652 Tr the   2469 1716 2789 1724 1621 1699 1797 1838 2140	24542 88390 267282 2604774 RAMW/ CITY,	59451 80483 677778 6631425 YS. SUBU  2751 1899 3012 1842 1954 2024 2058 2449	69591 91023 786902 10272037 RBAN, 2249544 1931256 2345439 1958285 1942165 2049318 2120081 2222038 2252560 2569756 25684285 2751 1899 3137 1962 2569756 25684285 25684285 2569756 25684285 2569756 25684285 2569756 25684285 256	9242 9 1 14115 8 121215 14 657855 13 657855 13 657855 13 13906 15 13906 3 17407 11 14087 14 1 15158 4 1 14172 10 15178 1 15178 1 16202 11 15178 1 16020 11 19016 8 188471 5 146 14 110 3 177 11 115 10 170 10 170 10 181 19 121 2 122 14 1 126 9 151 10 160 0 15 1	142467   119574   1	99 3 10 11 1 1 1 1 1 1 1 1 1 1 1 1 1 1 1 1	35756 17 9 29870 9 5 329224 13 2 1267331 2 7 3 4 4 10 2 142 6 0 140 4 7 127 16 108 3 9 142 5 5 134 5 4 112 8 5 112 8 5 112 14 0 9 1 7 5	445 17 1638 1 4 6274 16 0 mg the Ye  37 1 5 17 2 3 436 13 10 42 17 1 89 0 0 28 0 3 25 8 6 27 19 8 3 1130 14 1 158 10 10 113 12 3 120 16 0 0 2227 15 9	44999 7 44431 14 1 4452078 9 0,1931464 12 ar 1883. 16948 17 13922 6 17844 5 14730 11 1 15247 4 1 14205 10 15208 0 16643 2 16654 3 1 19137 4 190699 1 252 9 317 15 243 5 278 14 1 265 7 14 265 7 15 2	7	5037 5 8 4383 9 8 4461 16 11 3489 8 7 2640 5 7 1065 18 5 21028 4 10 103 14 5	31 11 2176 3433 728 1869 545 2200 7860 156 2 2 7 17 28 170 1274 29 881

RAILWAYS, &c.—continued.

No. 103.—DECENNIAL RETURN showing the Earnings and Expenditure of the several Lines of Railway.

					Nu	mber of Pas	sengers carri	eď.	i							-	
Year.		Average Number of Miles open for Traffic.	· First (	Class.	Second	Class.	Season-tick	et Holders.	Workmen's Tickets, Weekly.	Total.	Amount for Coaching.	Rents and Miscellaneous Receipts.	Total.	Tonnage of Goods.	Amount for Goods.	Total Earnings.	Total Amount for Working Expenses.
		Traine.	Single.	Return.	Single.	Return.	First Class.	Second Class	2nd Class.								
					\ \ \ \ \ \ \ \ \ \ \ \ \ \ \ \ \ \						£ s. d.	£ s. d.	£ s. d.	tons cwt. qrs. lbs.	£ s. d.	£ s. d.	£ s. d.
1874	4	398	604671	99845	308397 <del>1</del>	616792	125348	328194		15390433	184831 2 10	3763 13 8	188594 16 6	1076068 2 0 9	347980 8 6	536575 5 0	257703 6 9
1875	4	410	72785	134330	324972	756138	168534	451646		1908405	200601 5 7	5339 6 4	205940 11 11	1174559 5 2 27	408706 18 4	614647 10 3	296173 19 7
1876	4	460	94403	207184	380099	1046044	242100	509116		2478946	228519 S 3	5350 11 7	233869 19 10	1244251 17 1 2	459355 8 5	693225 8 3	339405 18 9
1877	4	552	124771	283897	447718	1233140	300336	567282		2957144	270770 14 0	2528 7 2	273299 1 2	1410610 4 3 19	542621 4 0	815920 5 2	418984 16 5
1878	4	633	138777	365064	501330	1577054	394852	728656		3705733	305709 4 4	1674 4 5	307383 8 9	1594983 11 0 12	595605 12 10	902989 1 7	536988 7 8
1879	4	709	412163	245122	1440539	893062	492804	834174		4317864	317729 14 2	3143 15 7	320873 9 9	1693010 11 2 4	631492 13 3	952366 3 0	604720 15 7
1880	4	787	442678	378758	1607770	1372608	674226	964098		5440138	386817 12 3	4542 6 4	391359 18 7	1686889 1 0 17	769656 13 1 ,	1161016 11 8	647718 12 1
1881	4	956	471155	557828	1643323	1723884	995382	1065524	450216	6907312	487328 11 11	2297 18 11	489626 10 10	1996446 10 1 24	954599 1 11	1444225 12 9	738334 4 0
1882	4	1268 <u>‡</u>	615451	824802	1912492	2205832	1396656	1056720	972360	8984313	582423 12 11	9669 13 8	592093 6 7	2557260 19 3 10	1106770 4 3	1698863 10 10	934635 8 4
1883	. 4	1320 <u>1</u>	699753	1138246	2188652	2604774	1560170	990050	1090392	10272037	657855 13 7	6274 16 0	664130 9 7	2796301 2 2 24	1267334 2 7	1931464 12 2	1177788 7 10
									,								

### ELECTRIC TELEGRAPHS.

No. 104.—RETURN showing Number and Value of Telegrams sent from each Station in the Colony during the Year 1883.

1		the Ye	ar 1885.	·	
Station.	Messages.	Value.	Station—contd.	Messages.	Value.
Sydney	No.	£ s. d.	C1	No.	£ s. d.
Albury	1000	30,738 10 10	Cooranbong		64 19 10 588 1 8
Abattoirs		40 15 10	Copeland North	,	588 I 8
Aberdeen	,,,,	10 9 0	Copmanhurst		63 13 5
Adaminaby	1 ' 12	70 16 9	Coraki	3,432	205 14 9
Adelong		189 7 3	Corowa	4,830	303 5 9
Anvil Creek		38 6 7	Cowra	J	245 16 10
Appin	1 110	53 ° 7 29 14 4	0 1 11		69 2 0 81 17 9
Araluen		73 18 1	Crown street	,0,1	81 17 9 44 15 1
Armidale		1,261 9 8	Cudal		92 5 0
Armidale Railway	1 0	16 1 11	Culcairn		45 13 8
Ashfield Ballina		190 0 6	Cundletown	, ,	77 3 7
Dalanaia	1 9	415 1 4	Dapto	1	
Balranald	1 : /	207 0 3 477 3 II	Darlington Darlington Point	1 '''	82 7 0 36 10 3
Barmedman	1	40 11 8	Deepwater	1,303	80 18 11
Baradine		86 19 11	Delegate	1,513	110 16 11
Barraba	,0,	83 17 9	Deniliquin	9,618	817 6 0
Barrenjuey Barringun		21 0 7	Denman	1,130	70 17 9
Barringun Bateman's Bay	1	415 14 9 80 18 10	Douglas Park Dubbo	501 21,682	35 1 11
Bathurst		, 1,061 6 6	Dungog	1,948	1,343 8 1
Bega		733 15 8	East Maitland	4,141	236 15 6
Bellbrook	007	21 2 5	Euabalong	1,554	114 2 4
Bendemeer Berrima	927	34 8 5	Eden	2,949	182 18 3
Berrima Bethungra		3 <sup>8</sup> 13 5 25 5 8	Edgecliff	3,500	198 4 1
Binalong		65 10 8	Eugowra	6,025 750	424 16 7 45 1 9
Bingera	. 2,321	158 13 10	Euston	1,237	102 14 9
Blackheath	. 620	31 1 2	Exchange	38,662	3,410 9 0
Blacktown Blackwall		61 10 2	Fernmount	3,245	213 11 1
Blackwall Blandford Railway	1	66 15 0	Forbes	10,760	732 19 4
Blayney	1	17 14 10   232 17 7	Forster Frederickton	1,280 1,529	69 9 2 86 1 11
Boat Harbour		34 17 7	George-street West	2,965	159 19 2
Bodalla	. 1,248	82 3 4	George's Plains	208	12 1 4
Boggabri		126 15 1	Gerogery	496	32 15 11
Bolivia Bombala		89 5 6	Germanton	871	49 1 4
Bomen	0.,,,	409 9 9 7 I IO	Germanton Gilgandra	2,019 1,429	134 4 0 95 18 8
Booligal	1 . >	162 16 10	Ginninderra	694	95 18 8 47 8 I
Bourke		2,148 14 6	Girilambone	2,899	191 16 8
Bowenfels		13 14 11	Gladstone	571	31 1 3
Bowna	1 00.	35 14 7	Glebe	3,445	178 12 7
Bowning Bowral	1 6.	52 5 1 168 4 8	Glen Innes Gloucester	15,538	929 11,10
Braidwood	1 - 0	168 4 8 338 7 7	Gongolgon	635 1,658	36 10 4 117 5 5
Branxton	1 2	76 I O	Goodooga	4,505	350 12 10
Breeza	. 1,078	63 8 10	Gosford	3,838	252 7 0
Brewarrina	707 -	772 2 4	Goulburn	22,547	1,515 10 8
Brewongle Broke	1 0.0	18 19 7	Grafton	19,515	1,355 1 2
Broughton Creek	1 2	33 6 10 92 13 7	Granville Green Cape	1,297	73 14 11
Brushgrove		95 15 4	Grenfell	849 3,139	50 14 3
Bulahdelah	. 894	58 19 8	Gulargambone	874	60 9 0
Bulli		152 18 9	Gulgong	3,269	207 4 10
Bundanoon Bundarra	) <u>J</u> T	2 19 6	Gundagai	4,370	3°5 I 4
Bundarra Bungendore '	1	133 10 2 126 4 g	Gunnedah Gunning	11,214	723 17 5
Bungwall Flat	1	44 5 10	Hamilton	1,591 532	94 2 0 28 2 6
Burrawang		37 15 5	Harden	1,328	74 7 5
Burrowa	2,729	194 5 3	Hay	19,421	1,522 4 4
Burwood Camden	0, 1	230 7 0	Haydonton	2,171	122 0 9
C 1 . 112		130 13 11 203 6 1	Haymarket Hexham	16,549	974 6 9
Camperdown	1	203 6 1 80 8 1 ·	Hexham Hill End	213 1,142	10 3 II 70 5 7
Candelo	1	195 2 9	Hillston	5,561	427 2 3
Canonbar	. 2,024	148 16 7	Homebush	2,520	172 0 7
Canowindra Capertee	1	72 19 8	Howlong	1,528	91 19 9
Carcoar		108 13 8 150 18 4	Hunter's Hill	2,267	96 19 0
Cargo		55 12 8	Inverell Ironbarks	11,318	813 11 6
Carathool	1 5	117 12 8	Ivanhoe	1,691	141 10 11
Casino	6,361	450 11 9	Jamberoo	532	. 29 15 0
Cassilis	1 1 1 1	100 16 2	Jerilderie	2,672	208 18 4
Clarence River Heads Clarence Town	1 '-	101 10 7	Jerry's Plains	1,321	79 1 11
Cobar		1,086 16 6	Jervis Bay Junce	- 264	11 12 5 278 19 8
Cobargo		106 8 4	Katoomba	4,418 1,302	76 15 3
Cobbora	. 766	43 15 4	Kelso	681	40 5 0
Condobolin	1 ";;;	298 7 2	Kempse <b>y</b>	7,299	518 8 8
Coolah		109 8 5   491 1 8	Kiama	6,030	376 7 3·
Comphanibus	1	491 1 8   209 14 8	Kiandra King-street	2,149	159 15 4
Caanambla	1	\$37 8 9	Townsha 1	22,091 400	1,474 2 6 26 9 7
Coonamble,			Tranton		

No. 104 (continued)—ELECTRIC TELEGRAPHS—continued.

Station—contd.	Messages.	Value.	Station—contd.	Messages.	Value.
Lake Cudgellico	No. 1,897	£ s. d.	Picton	No. 1,868	£ s. d.
Lambton	1,569	76 15 7	Pilliga	1	149 16 9
La Perouse	17,807	23 1 9	Pooncarie	1,719	158 17 6
Laurieton	814	45 17 4	Port Macquarie		274 16 9
Lawson	2,772 346	147 19 11	Port Stephens		3 17 3
Leichhardt	820	42 19 2	Quarantine	1	159 18 0
Lismore	11,251	789 2 10	Queanbeyan	4,722	295 I 4
Lithgow	3,685	226 17 0	Quirindi	1 1 1	189 12 6
Liverpool Lochinvar	3,103	173 18 7	Randwick Raymond Terrace		100 1 2
Louth	744 3,652	40 14 10 322 19 1	Redfern	2,414 2,502	138 18 10 136 0 7
Lower Botany	693	47 9 8	Redfern Railway	1 7.0	630 1 11
Lower Gundaroo	78r	47 9 4	Richmond	6,347	313 0 6
Lucknow Macleay Heads	394 <sup>-</sup>	31 5 4 33 18 1	Robertson		35 17 0
Major's Creek	826	33 18 1 30 7 2	Rockley Rocky Mouth	1	48 5 0 349 6 9
Manilla	719	41 19 6	Rookwood	1 11 2	30 3 8
Manly	3,986	239 6 11	Royal Hotel	3,184	178 7 3
Marengo Marrickville	858	52 0 4	Rydal		17 14 7
Marsden's	843	56 3 7 91 18 4	Ryde	1	112 7 7 169 6 8
Marulan	2,064	129 18 7	Salt Creek		36 8 2
Maryvale	74	4 3 0	Scone	2,415	144 15 7
Menangle Menindie	299		Seal Rocks	78	3 11 7
Merimbula	2,943	291 16 10	Seven Hills Shellharbour	0-1	11 17 7 48 15 6
Merriwa	2,350	149 8 5	Singleton	6.6	48 15 6 431 4 8
Michelago	783	50 7 5	Singleton Railway	270	15 0 2
Miller's Point Millie	2,819	207 5 2	Smithtown	1,879	111 6 0
Millie Milton	1,575 2,549.	106 10 0	Sofala South Grafton	1 .	34 6 7 184 8 1
Minmi	722	43 18 10	South Head	- 0	47 8 4
Mittagong	2,173	126 7 0	South Woodburn	902	51 7 9
Moama Mogil Mogil	1,355	89 I 9	Spring Grove	329	19 18 4
Molong	1,618	119 16 8	Spring Hill	178	11 7 11
Molonglo	517	35 13 4	St. Albans	917 375	53 3 <sup>2</sup> 20 6 11
Moonbi Railway	1,397	74 14 9	St. Leonards		230 7 9
Morangarell	808	50 2 3	St. Mary's	718	40 19 6
Moree Morpeth	5,666	424 9 7	St. Peter's	866	56 3 9
Moruya	5,505 3,950	314 9 I 248 I5 5	Stroud		76 II I 77 9 IO
Mossgiel	2,767	239 7 3	Sutton Forest	1,286	73 0 3
Moss Vale	3,516	199 2 3	Tabulam	585	38 6 2
Moulamein Mount M'Donald	971	75 ° 7 98 15 4	Tamworth	_	1,028 8 5
Mount Victoria	1,485	98 15 4	Taralga	1	90 0 0 65 15 11
Mudgee	11,399	800 5 3	Tarana	1 .6-	30 16 11
Mullion Creek Mulwala	83	4 17 6	Tarcutta	1	31 o 6
Mundooran	584	45 I 4 46 II 4	Taree	1,000	272 0 10 43 19 2
Mungindi	1,205	82 1 4	Tattersall's	1	411 0 11
Murrumburrah Murwillimbah	3,701	222 9 10	Temora	6,573	418 7 0
Muswellbrook	2,076	168 13 8 334 15 0	Tenterfield		526 11 8 139 14 10
Murrurundi	2,745	181 15 10	The Rock	1	52 15 ,3
Nambucca	1,388	90 15 10	Tilpa	1,066	88 o i
Nambucca Heads Narrabri	785	43 4 6	Tingha		323 16 3
Narrabri Railway Station	17,699	1,142 17 9	Tinonee	06	75 19 0 99 1 0
Narrandera	10,358	716 8 2	Trunkey	·	34 I 6
Nelligen	831	45 8 5	Tuena	539	32 8 8
Nelson's Bay Nevertire	740 4,222	38 3 5 270 4 I	Tumbarumba Tumut		152 16 2 338 12 3
Newbridge	487	26 13 3	Tweed Heads	1	338 12 3 47 3 6
Newcastle	41,778	2,989 11 1	Ulmarra	2,287	139 9 8
Newton Boyd Newtown	610	35 17 8	Uralla		260 13 .7
Newtown Nimitybelle	8,304 1,503	448 19 . 1	Urana		309 14 4 1,629 11 8
Nowra	2,154	100 13 5	Walcha		129 0 8
Nundle	732	45 10 4	Walgett	13,789	988 I 4
Nymagee Nyngan	8,257	613 6 3	Wallendbeen Wallerawang		. 44 0 10
Oberon	12,250 962	796 15 3	Wallerawang Wallsend	1 0.77	96 4 3 191 6 3
Obley	668	45 9 9	Waratah	1	64 14 5
Orange	13.753	887 11. 8	Wardell	2,960	183 11 2
Oxford-street Paddington	10,747	644 18 9 278 10 6	Warialda Warkworth		226 16 3
Paddington Palmer's Island	5,447 1,920	276 10 0	Warkworth	1	27 2 9 329 9 2
Panbula	1,321	84 1 1	Waterloo	2,203	120 14 9
Parkes,	3,360	222 4 5	Waverley	2,918	135 11 9
	15,308	971 18 0 644 19 6	Wee Waa		94 14 8
Park-street			Wellington	.  6,009	350 O I
Parramatta	11,040		area		
Parramatta Paterson Pelican Flat	1,208	77 10 6 10 12 5	Wentworth Werris Creek	50,718	807 15 9 100 11 8
Parramatta Paterson	1,208	77 10 6	Wentworth	50,718	807 15 9

No. 104 (continued)—ELECTRIC TELEGRAPHS—continued.

Station—contd.	Messages.	Value.		Station—co	mtd.	Messages.	Value.	
West Tamworth Whitton Wickham Wilcannia William-street Willow-tree Windsor Wingen Wingen Wingham Wiseman's Ferry	. 1,276 . 1,267 . 17,911 . 9,409 . 749 . 5,937 . 245 . 1,495	77 1 78 1 72 2,186		Wollombi Wollongong Wolumla Woodburn Yass Yerong Creek Yetman Young		1,040 2,762 5,683 352 655 7,594	£ 8 79 8 359 14 55 17 180 15 397 11 23 8 47 6 550 16	5 5 8 7 7 5 2 1 1 3 5 8 6 0
				Messages.	Value Transmitted		Amount due, New South Wale	s.
Brought d Intercolonial Balances International Business New South Wales pro New Zealand Business New South Wales pro Receipts for construction of Receipts for maintenance of Total transm	portion on same cortion on same f Telephone Li f Telephone Li tted Messages	nes nes		No. 2,093,668 7,138 6,482 2,107,288	£ 118,247	15 4 11 6	£ s. d 118,247 8 6 4,643 12 7 3,049 0 6 1,898 15 1 4,522 3 3 2,282 3	7
	" New South Wa	 .les	• •••		165,276		134,643 2 4	 ‡

No. 105.—RETURN showing the Number of Telegraph Stations in New South Wales, the Revenue received for Telegrams during the Year 1883, the Number and Value of Foreign and Intercolonial Telegrams transmitted from New South Wales, and the Places to which they were sent; also, the Number and Value of Telegrams issued, and the Places from which they came.

N	umber of 1	Čeleg	raph Station	is in	New South	Wale	s 368		Reven	ue received	•••		. £134	,643 28.	4d.
					Te	elegrai	ns transmit	ted fr	om New S	outh Wales	J				
	outh Wales. Local.)	Fore	ign Telegrams.	Ne	w Zealand.	7	ictoria.	Sout	h Australia.	Western Australia.	Queensland.	Ta	smania.	To	otal.
No.	Amount.	No.	Amount.	No.	Amount.	No.	Amount.	No.	Amount.	No. Amount.	No. Amount.	No.	Amount.	No.	Amount.
.855313	£ s. d. 86,514 19 7	7,138	£ s. d.	6,482	£ s. d.	131252	£ s. d. 16,558 14 7	27,296	£ s. d.		£ s. d	1	£ s. d.	2,107,288	£ s. d 165276 14 1
			•			Tel	egrams issu	ed in	New Sout	h Wales.	·			<u> </u>	
	outh Wales. Local.)	Fore	ign Telegrams	. Ne	w Zealand.	1	rictoria.	Sout	h Australia.	Western Australia.	Queensland.	T	asmania.	T	otal.
No.	Amount.	No.	Amount.	No.	Àmount.	No.	Amount.	No.	Amount.	No. Amount	No. Amount.	No.	Amount.	No.	Amount.
	£ s. d. 86,514 19 7		£ s. d.		£ s. d.	1	£ s. d.		£ s. d.	£ s. d.		d. 6 3,510	£ s. d.		£ s. d

No. 106.—DECENNIAL RETURN showing the Number and Value of Telegrams; also, Number of Miles of Wire and Cost of Construction.

	N6	37		Receipts.			
Year.	No. of Stations.	No. of Telegrams.	Amount for Telegrams.	Balance on Inter- colonial Business and Guaranteed Lines, &c.	Total.	No. of Miles of Wire.	Cost of Construction.
1874 1875 1876 1877 1878 1879 1880 1881 1882	115 137 171 190 236 273 289 318 345 368	570,326 719,745 858,301 1,001,884 1,132,287 1,175,218 1,319,537 1,607,206 1,965,931 2,107,288	£ s. d. 58,136 3 6 67,537 8 1 57,317 13 11 65,645 6 0 98,125 8 7 103,033 4 9 123,172 4 5 125,335 17 2 153,554 11 4 165,276 4 10	£ s. d. 1,684 13 2 1,655 15 3 23,011 16 2 30,712 4 2	£ s. d. 59,820 16 .8 69,193 3 4 80,329 10 1 96,357 10 2 98,125 8 7 103,033 4 9 123,172 4 5 125,335 17 2 153,554 11 4 165,276 4 10	7,449 8,012 8,472 9,761 11,760 12,426 13,188 14,278 15,901 17,272	£ s. d. 238,129 14 6 253,391 9 9 271,890 0 0 343,973 4 8 413,258 4 2 437,120 5 3 462,225 12 0 492,211 6 5 536,399 10 3 564,315 19 4

a Includes £16,174 17s. 5d., amount collected for Telegrams sent viá Port Darwin and British-Australian Telegraph Company's Lines, and £4,806 1s. 2d., amount collected for Telegrams sent to New Zealand.

b Inclusive of £28,146 3s. 3d., for Foreign and New Zealand Telegrams.

### POST OFFICES, LETTERS, &c.

No. 107.—DECENNIAL RETURN showing the Number of Post Offices, &c., and of Letters, Newspapers, Packets and Book Parcels, &c., passing through the General Post Office.

	,	Receiving	Persons employed.	Miles travelled by Mail	Extent of Postal Lines in Miles.	N	umber of Lette	ers.	Number of	Newspapers.	Packets and l	Book Parcels.		Total.		Inco	me.	mated or Liabili	diture.  s the esti- itstanding ties for Year.)
		Offices.		conveyance.		Foreign.	Inland.	Town.	Foreign.	Inland.	Inland.	Foreign.	Letters.	Newspapers.	Packets, &c.				
					,								1		•	£	s. d.	£	s. d.
1874	681	<b></b>	858	3,584,337	15,984	1,547,800	7,680,800	1,891,500	1,302,000	4,492,200	197,300	73,000	11,120,100	5,794,200	270,300	103,921	6 6	163,319	8 o
1875	752	7	, 967	3,7 <sup>8</sup> 7,757.	17,670	1,719,100	9,540,900	2,457,900	1,385,900	4,876,700	274,700	82,300	13,717,900	6,262,600	357,000	107,761	7 10.	194,041	0 11
1876	782	. 18	1,090	3,891,906	18,418	1,852,400	9,986,000	2,628,500	1,508,300	5,408,900	304,400	109,500	14,466,900	6,917,200	413,900	a128,641	, 16 II	206,798	13 7
1877	8io	48	1,180	4,095,530	19,508	1,979,500	11,579,500	2,950,000	1,652,000	6,733,000	263,600	135,000	16,509,000	8,385,000	398,600	b154,170	18 3	226,305	5 6
1878	847	75	1,272	4,389,925	20,176	2,220,600	12,782,900	3,156,400	1,657,600	7,811,600	403,700	133,100	18,159,900	9,469,200	536,800	155,621	19 6	248,216	11 8
1879	884	101	1,452	4,776,925	21,368	2,442,700	13,772,600	3,192,000	2,020,000	9,447,100	459,200	136,300	19,407,300	11,467,100	595,500	a171,366	17 0	263,787	17 6
1880	927	119	1,536	5,246,373	22,427	2,776,000	c 18,95	and. 56,500	2,381,200	11,409,800	565,000	146,600	21,732,500	13,791,800	711,600	a 194,084	8 7	268,128	0 0
1881	973	155	1,691	5,467,182	23,094	3,159,400	° 23,19	06,200	2,726,400	13,801,500	670,800	180,500	26,355,600	16,527,900	851,300	<sup>d</sup> 205,446	7 11	e273,451	5 11 .
1882	1,005	169	1,824	5,861,317	23,923	3,589,200	° 25,73	37,300	2,720,600	15,361,700	1,044,200	218,600	29,326,500	18,082,300	1,262,800	<sup>d</sup> 229,910	15 I	288,186	9 4
1883	1,046	188	1,960	6,264,300	25,162	4,168,100	° 31,25	58,300	3,014,500	16,562,800	1,379,200	269,700	35,426,400	1 9,577,300	1,648,900	<sup>d</sup> 261,812	16 3	°326,674	° 5

<sup>\*</sup> This includes the amount of the postage contributions of the United Kingdom and the Australian Colonies to the cost of Ocean Mail Subsidy. 

\* Of this amount the sum of £13,995 18s. Id. was received on account of postage due to the Colony by the United Kingdom for the years 1875 and 1876.

\* This number embraces all letters posted in the Colony for delivery within the Colony, and includes those letters hitherto classified as Town Letters.

\* The total collections for this year amounted to £24,000 more; this sum was transferred to Stamp Duties as approximate value for Postage Stamps used for Duty Stamps purposes during the year.

\* This does not include outstanding liabilities, but is the total amount expended during the year irrespective of date of claims.

### MONEY ORDERS.

No. 108.—RETURN showing the Number and Amount of Money Orders issued, and the Number and Amount of Money Orders paid, at each Office in the Colony of New South Wales, during the year 1883.

Name of District.	Or	ders Issued.	O	rders Paid.	Name of District.	Ore	ders Issued.	0	rders Paid.
Name of District.	Number.	Amount.	Number.	Amount.	Name of District.	Number.	Amount.	Number.	Amount.
Sydney, C. O. Aberdeen Adaminaby Adelong Albury Anvil Creek Appin Arakoon Araluen Armidale Ashfield Ashfield Ashford Avisford Ballina Balmain Balranald Baradine Barmedman Barraba Barringun Bateman's Bay Bathurst Bega Belmont Bendemeer Berrima Bethungra Binalong Binda Bingera Black Springs Black ville Blayney Boat Harbour Bodalla Boggabri Bombala Boorook Boat Harbour Bodalla Borea Blayney Boat Harbour Bodalla Bowen Bourke-street Bowenfels Bowna Bourke Bourke-street Bowenfels Bowna Bowning Bowral Bowraville Braidwood Branxton Breeza' Bowna Bowning Bowral Bowraville Braidwood Branxton Breeza' Bowna Bowning Bowral Bowraville Braidwood Branxton Breeza' Bowna Bowning Bowral Bowraville Braidwood Cadlaghan's Gar Camben Campelltown Canadia Candelo Cannonbar Camphelltown Canadia Lead Candelo Cannonbar Canowidra Capertee Carcoar Cargon Carsonl Carsonl Cassino	218 503 77 1,750 361 428 78 595 2,925 475 148 7962 1,420 697 252 285 608 376 430 3,735 1,880 97 278 493 302 3645 242 591 1,238 192 367 713 930 59 323 65 1,87 2,359 81 181 82 394 871 1,421 638 466 800 123 876 127 87 1,421 638 466 800 123 876 127 87 1,421 1,4	£ s. d. 100,714 11 9 576 1 3 1,474 10 1 2,496 5 1 4,835 11 10 1,419 10 2 1,125 15 9 152 8 3 1,809 10 9 11,110 0 0 1,616 10 11 669 14 3 19 4 6 3,845 9 5 5,268 1 3 3,320 3 8 752 15 10 934 10 7 1,536 11 5 1,926 11 2 1,377 10 11 11,879 15 3 7,150 16 6 314 2 11 698 13 11 1,115 12 0 770 5 2 2,141 14 11 568 11 11 2,049 13 7 112 5 4 535 17 8 4,099 13 2, 669 7 4 1,066 12 9 1,823 0 11 3,239 6 6 1,70 5 3 1,062 8 5 221 4 0 532 0 11 11,943 9 9 1,823 0 11 3,239 6 6 1,70 5 3 1,062 8 5 221 4 0 532 0 11 11,943 9 9 1,823 0 11 3,239 6 6 1,70 5 3 1,062 8 5 221 4 0 532 0 11 11,943 9 9 1,91 18 5 640 9 7 230 12 6 1,073 13 3 2,177 2 8 3,409 13 7 10 1,771 18 10 963 3 1 1,771 18 10 963 17 4 1,698 18 8 880 12 11 1,943 9 9 191 18 5 52 22 1 4 0 1,771 18 10 963 17 10 1,771 18 10	126,680 51 50 410 1,486 139 45 6 439 1,378 491 11	\$\begin{array}{cccccccccccccccccccccccccccccccccccc	Cassilis Charlestown Chatsworth Isl Clarencetown Clarkson's Cross Clifton Cobar Cobar Colse Collector Collie Colly Blue Condobolin Cookardinia Coolac Coolah Cooma Coonabarabran Coonamble Cooranbong Cootamundra Copeland N. Coraki Corowa Corunna Cow Flat Cowra Corunna Cow Flat Cowra Croki Crookwell Cudal Cudal Cudaeggong Cundletown Currabubula Currawang Dalmorton Darlington Denman Dight's Forest Dubbo Dundee Dungaree Dungog East Kempsey East Maitland Eauabalong Eden Emmaville Emu Emu Plains Eugovra Een Emmaville Emu Emm Plains Eugovra Forest Reefs Forest R	293 2,222 435 132 51 629 114 330 1,307 706 1,147 63 728 273 443 464 127 63 728 273 507 369 350 190 79 96 154 230 166 333 207 306 174 843 350 246 3159 246 373 56 919 218 1,750 66 73 325 1,750 67 315 1,353 28 189 158 332 1,750 66 73 315 1,353 28 189 158 332 1,750 66 73 325 1,750 66 73 325 1,750 66 73 325 1,750 66 73 325 1,750 66 73 325 1,750 66 73 325 1,750 66 73 325 1,750 66 73 325 1,750 66 73 325 1,750 66 73 325 1,750 66 73 325 1,750 67 315 1,353 2,376 290 5,313 2,376	£ s. d. 1,111 7 11 256 18 7 647 13 6 2,346 12 2 672 1 5 658 10 10 10,282 6 2 1,176 3 0 299 9 11 145 14 5 189 10 4 2,397 1 11 385 2 2 1,113 19 1 4,817 4 2 2,682 9 1 4,851 8 3 938 5 9 4,948 8 11 2,157 9 2 1,577 2 9 1,274 8 7 328 0 6 216 1 6 2,375 19 3 696 0 1 1,524 1 3 939 10 11 1,524 1 3 939 10 11 1,524 1 3 939 10 11 1,524 1 3 939 10 11 1,524 1 3 939 10 11 1,003 7 0 462 7 8 182 16 0 330 18 6 330 18 6 330 18 6 331 19 11 1,208 3 3 631 11 10 2,408 10 8 853 0 9 157 3 11 3,536 16 11 751 8 3 6,825 1 2 1,375 16 6 957 3 2 985 18 3 1,033 3 9 157 3 11 3,536 16 11 751 8 3 6,826 12 4 262 10 7 801 13 10 1,466 4 9 4,366 2 0 657 2 8 490 1 2 1,461 9 1 4,366 4 9 4,366 2 0 657 1 2 9,85 18 3 1,033 3 9 157 3 11 3,536 16 11 751 8 3 6,825 10 4 256 12 4 262 10 7 801 13 10 1,461 9 11 8486 17 9 1,966 4 9 4,366 2 0 657 2 8 490 1 2 1,661 13 3 468 13 0 1,118 7 7 536 0 2 1,461 9 11 849 15 11 2,898 2 3 624 5 7 2,195 16 0 8,199 2 10 1,507 14 1 702 14 7 323 9 8 1,655 15 7 9,923 12 4 749 3 2 98 1 0 98	162 17 49 120 12 52 374 173 8 72 582 159 270 57 57 584 62 247 27 53 186 168 102 74 12 73 28 88 10 10 16 16 17 28 18 18 18 18 18 18 18 18 18 18 18 18 18	\$\begin{array}{cccccccccccccccccccccccccccccccccccc

### MONEY ORDERS—continued

No. 108 (continued).—RETURN showing the Number and Amount of Money Orders issued and paid—continued.

1	Orc	lers Issued.	Or	ders Paid.		Ore	ders Issued.	Oı	rders Paid.
Name of District.	Number.	Amount.	Number.	Amount.	Name of District.	Number.	Amount.	Number.	Amount.
Grenfell Gulgong Gundagai Gunnedah Gunning Guyong Hamilton Harden Hargaves Harris-street Hartley Hartley Vale Hay Haymarket Hexham Hill End Hillston Homebush Home Rule Hoskinstown Howlong Hurtsville Ilford Inverell Ironbarks Ivanhoe Jamberoo Jerilderie Jerry's Plains Jugiong Junee Junction Kangaroo Valley Katoomba Kelso Kempsey Kiama Kiandra Kincumber King-street Lake Cudgellico Lambton Lawrence Leichhardt Lidsdale Lionsville Lismore Lithgow Little Hartley Liverpool Lochinvar Louth LowerGundaroo Lowesdale Liconsville Lismore Lithgow Little Hartley Liverpool Lochinvar Louth LowerGundaroo Lowesdale Lucknow Macdonaldtown Major's Creek Manilla Maryland	185 860 622 128 190 94 375 146 289 1,701 638 53 232 358 203 158 203 1,280 289 205 1,003 1,245 53 2,106 441 867 438 267 57 1,601 1,947 1,25 1,066 1,701 1,947 1,25 1,060 1,701 1,947 1,25 1,060 1,701 1,061 1	£ s. d. 2,700 13 11 2,511 1 2 3,036 3 4 5,459 16 11 1,771 2 3 120 11 0 1,209 1 7 546 10 10 474 0 6 2,045 16 4 8,77 1 2 1,376 4 0 9,172 8 0 16,343 17 2 548 4 9 2 2,502 16 7 2,684 5 5 418 19 4 481 18 1 1,558 9 2 462 11 4 820 8 11 6,856 12 6 2,390 2 9 152 6 7 543 12 7 948 10 11 549 0 0 0 1,526 7 3 3,719 13 7 749 0 8 1,526 7 3 34,511 5 3 4,011 13 7 2,497 13 1 2,497 13 4 9,627 9 8 1,887 8 2 2,611 12 11 1,365 11 9 700 18 0 111 16 11 126 2 6 6,476 15 8 6,359 17 0 3,559 17 0 1,11 16 11 126 2 6 6,476 15 8 6,359 17 0 1,11 16 11 1,26 2 6 6,476 15 8 6,359 17 0 1,11 16 11 1,26 2 6 6,476 15 8 6,359 17 0 1,11 16 11 1,26 2 6 6,476 15 8 6,359 17 0 1,11 16 11 1,26 2 6 6,476 15 8 6,359 17 0 1,11 16 11 1,26 2 6 6,476 15 8 6,359 17 0 1,11 16 11 1,26 2 6 6,476 15 8 6,359 17 0 1,11 16 11 1,26 2 1 1,365 11 9 1,365 11 9 1,11 12 11 1,365 11 9 1,11 16 11 1,26 2 1 1,365 11 9 1,365 11 9 1,365 11 9 1,365 11 9 1,365 11 9 1,514 11 12 1,365 11 9 1,514 11 12 1,365 11 9 1,514 11 1,514 11 1,514 11 1,514 11 1,515 11 1,514 11 1,514 11 1,515 11 1,514 11 1,515 11 1,514 11 1,514 11 1,515 11 1,514 11 1,514 11 1,515 11 1,514 11 1,514 11 1,515 11 1,514 11 1,515 11 1,514 11 1,514 11 1,515 11 1,514 11 1,514 11 1,515 11 1,514 11 1,514 11 1,514 11 1,515 11 1,514 11 1,514 11 1,514 11 1,514 11 1,515 11 1,514 1	349 505 303 784 317 22 245 19 25 19 28 178 496 209 2,958 178 496 209 22 110 22 43 18 67 718 95 3 53 80 42 19 225 31 71 65 293 379 23 8 208 63 429 79 273 29 4 533 987 7 476 242 33 40 2 55 137 174 75 190 35 174 16 215 24 53 174 175 190 379 273 29 44 533 987 7 476 242 33 40 2 55 137 174 75 190 35 174 16 215 24 55 25 13 48 269 27 204 150 170 171 171 172 173 174 175 190 375 190 377 174 175 174 175 174 175 175 176 177 177 177 177 177 177 177 177 177	£ s. d. 1,363 9 0 0 1,981 8 4 962 19 5 2,753 5 5 5 1,048 5 2 90 3 861 8 5 62 5 1 83 17 11 60 7 8 248 4 2 48 12 1 457 16 17 11 157 13 10 58 2 4 395 7 9 3,245 3 10 170 2 4 400 10 7 126 19 1 853 9 7 120 17 3 245 4 7 1,034 12 2 1,154 0 6 8 37 16 3 777 7 6 337 8 4 1,256 3 5 1,161 18 7 1,034 12 2 1,154 0 6 60 19 8 37 16 3 777 7 6 337 8 4 1,256 3 5 1,161 18 7 1,034 12 2 1,154 0 6 60 19 8 37 16 3 777 7 6 337 8 4 1,256 3 5 1,161 18 7 1,231 1 0 1,463 16 1 1,197 11 4 1,50 7 7 1,33 19 4 384 6 11 4,599 19 6 3,119 11 6 6,59 11 5 6,53 5 4 6,64 19 7 1,53 10 0 1,56 10 10 8 3,119 11 6 3,119 11 7 1,131 10 0 1,141 11 10 0 1,1	Moruya Mossgiel Moss Vale Mount Mount Hope Mount Mount Victoria Mount Vincent Mount Vincent Musella Murrumburrah Murrumburrah Murrumburrah Murwillumbah Muswellbrook Nambucca Narrabri Narrrbri R. S. Narrandera Nelligen Nerrigundah Newcastle Newtown Nimitybelle Nowra Numba Nundle Nymagee Nyngan Oberon Obley O'Connell Old Junee Onebygamba Orange Oxford-street Paddington Palmer's Island Pambula Parkes Park-street Paddington Palmer's Island Pambula Parkes Park-street Paddington Palmer's Island Pambula Parkes Park-street Parramatta Perrith Petersham Picton Pelican Flat Penrith Petersham Picton Pilliga Pooncarie Pyrmont Queanbeyan Quirindi Randwick Raymond Terrace Redfern Red Range Reedy Flat Richmond Robertson Rockley Rocky Mouth Rookwood Rydal Ryde Rydstone St. Albans St. Leonards St. Mary's St. Peter's Scone Shellharbour Singleton Smithtown Sofala Somerton South Bowenfels South Grafton Spring Grove Stannifer Stannifer Stannifer Stannifer Stannifer Stannifer Surry Hilla Tambaroora	589 95 2,421 166 1,529 1,214 627 1,089 2,169 2,510 411 93 5,400 1,741 363 881 225 498 1,737 642 850 272 157	£ s. d. 3,950 16 1 1,218 16 1 3,268 3 1 129 8 7 3,110 1 11 1,339 11 7 2,447 7 7 2 215 7 3 8,070 15 4 399 0 2 4,668 11 1 3,084 11 8 2,061 7 11 3,466 12 8 1,403 14 2 8,874 15 5 601 11 8 9,300 3 6 1,169 1 7 2,534 17 0 20,534 13 0 5,706 0 0 926 11 10 2,534 13 0 5,706 0 0 926 11 10 2,534 13 0 6,945 11 1 2,551 11 2 2,612 18 11 700 10 9 410 13 6 588 14 6 391 3 4 6,945 11 1 3,553 16 11 1,028 3 4 1,459 4 0 3,913 3 4 6,945 11 1 3,553 16 11 1,028 3 4 1,459 4 0 2,910 14 7 9,920 16 9 6,517 9 3 689 18 6 391 3 4 1,459 4 0 2,406 6 0 2,406 6 0 2,406 6 0 1,592 10 4 2,910 14 7 9,920 16 9 6,517 9 3 689 18 6 3,065 11 4 2,910 14 7 9,920 16 9 6,517 9 3 689 18 6 3,167 5 8 3,065 11 4 2,910 12 2 1,405 16 0 1,592 10 4 2,910 12 2 1,405 16 5 10 592 10 4 2,910 12 2 1,405 16 5 10 592 10 4 2,910 12 2 1,405 16 5 10 1,592 10 4 2,910 12 2 1,405 16 5 10 1,592 10 4 2,910 12 2 1,405 16 5 10 1,592 10 4 2,910 12 2 1,405 16 5 10 1,592 10 4 2,910 12 2 1,405 16 5 10 1,592 10 4 2,910 12 3 2,659 16 5 3,783 17 7 7,068 16 5 1,736 19 10 1,471 3 10 7,173 11 1,585 3 4 1,470 1 5 1,592 10 4 2,910 12 2 1,405 16 0 2,406 6 10 1,486 13 5 3,783 17 7 7,068 16 5 10 1,717 3 10 1,718 3 8 1,195 4 4	480 422 366 325 595 178 285 483 386 616 357 446 746 1,694 4,716 1,694 1,694 1,694 1,716 1,694 1,303 2,008 2,041 1,002 1,303 2,041 1,002 4,003 1,303 2,004 1,303 1,303 1,504 4,506 1,303 1,506 1,303 1,506 1,303 1,506 1,506 1,506 1,506 1,506 1,506 1,506 1,507 1,507 1,507 1,508	£ s. d. 1,569 13 10 2444 13 13 1,307 10 6 5 3211 7 6 253 15 4 0 150 6 9 4,625 12 3 1,000 5 5 6 11 0 150 6 9 4,625 12 3 1,000 5 5 6 11 0 1 2,226 13 0 7 3,148 11 0 0 1 1 1 1 1 1 1 1 1 1 1 1 1 1 1 1

### MONEY ORDERS—continued.

No. 108 (continued).—RETURN showing the Number and Amount of Money Orders issued and paid—continued.

Name of District.	Or	ders Issued.	Or	ders Paid.	Name of District.	Or	ders Issued.	o	rders Paid.
name of District.	Number.	Amount.	Number.	Amount.	Name of District.	Number.	Amount.	Number.	Amount.
Tambar Springs. Tamworth Taralga Tarana Tarcutta Taree Temora. Ten-mile Reef Tenterfield Terara The Exchange. The Rock Tibooburra Tighe's Hill Tingha Tinonee Tocumwal Trunkey Creek. Tuena Tullumbar Tumberumba Tumbulgum Tumut Ulladulla Ulmarra Uttimo Upper Gundaroo Upper North Ck. Upper Pyramul Upper Tarago. Uralla Urana Wagga Wagga. Wagra Waleha Wallendbeen Wallerawang Wallendbeen Wallerawang Wallsend Wallesend	195 720 1,447 37 1,055 591 639 196 112 181 1,483 328 465 338 271 103 447 170 691 111 371 381 124 64 64 948 497 3,200 36 640 1,608 314 40	£ s. d. 515 12 0 8,127 17 0 1,095 0 11 802 0 9 428 17 7 2,236 0 8 4,508 12 10 1,44 11 6 3,712 19 0 1,826 8 3 1,995 7 3 384 8 6 415 8 4 478 15 0 8,928 3 1,143 19 10 2,206 10 9 1,329 2 8 888 19 8 207 2 9 413 11 1 2,071 11 11 318 8 5 1,218 18 8 207 1 1 2,071 11 11 318 8 5 1,218 18 8 956 17 4 293 16 6 173 7 11 65 2 3 576 10 4 3,449 1 9 1,809 5 9 11,818 18 9 87 2 1 2,283 7 5 8,149 10 8 709 7 11 99 11 1,244 9 11 1,244 9 11 1,244 9 11	9 2,759 114 132 31 223 440 9 316 134 39 6 6 3 54 290 39 24 77 111 9 89 29 341 36 67 187 12 4 14 1,565 4 105 254 52 10 145 582	£ s. d. 41 9 6 8,746 16 3 450 15 7 763 18 5 180 12 0 926 18 10 1,689 16 0 48 19 10 1,312 5 6 436 1 11 93 3 6 10 8 0 96 0 8 1,594 6 2 131 19 9 110 10 1 272 19 3 514 12 1 30 14 12 1 30 14 12 1 30 14 12 1 30 14 12 1 30 14 12 1 30 14 12 1 30 14 12 1 30 14 12 1 30 14 12 1 30 14 12 1 30 14 12 1 30 14 12 1 30 14 12 1 30 14 12 1 30 14 12 1 30 14 12 1 30 16 3 162 8 2 1,299 4 2 150 11 1 281 5 5 507 11 3 37 6 11 6 6 1 1 58 14 10 38 6 11 1,353 6 3 510 10 2 5,306 15 9 21 8 425 3 1 1,008 11 7 244 8 10 20 7 6 490 11 7 1,610 0 0	Waratah Wardell Warialda Warren Waterloo Wattle Flat Waverley Wee Waa Wellington Wentworth Werris Creek West Kempsey West Maitland West Tamworth Whitton Wickham Wilcannia Willanthry William-street Willow-tree Wilton Windeyer Windsor Windeyer Windsor Wingham Wiseman's Ferry Wollar Wollongong Wolumla Woolbahra Woollahra Woonona Yass Young Yullundry	264 396 370 2 167 1,357 914 242 579 2,246 284 112 568 2,216 155 548 102 1,154 568 297 109 464 1,692 196 98 531 362 1,731 1,535	# s. d. 1,355 0 0 1,927 14 1 2,276 16 11 3,160 11 2 720 18 9 806 6 9 1,076 6 5 1,316 3 10 0 17 0 263 9 7 4,059 5 0 3,402 2 4 558 14 4 2,182 6 1 6,996 16 5 878 11 8 435 9 3 1,995 17 5 6,200 3 10 221 6 2 8,078 8 7 2,335 16 10 334 4 3 4,227 0 11 1,340 18 10 1,059 14 2 482 12 4 1,827 2 2 5,460 7 1 552 17 4 232 1 4 1,665 12 7 1,190 9 5 578 16 4 4,797 11 6 5,026 12 8 59 17 8	290 120 173 163 85 134 367 34 18 590 199 38 143 4,921 174 2 143 335 4 1,191 22 21 21 756 110 24 8 151 721 372 68 8 121 372 68 835 835 835 835 835 835 835 835 835 83	£ s. d. 924 6 5 547 7 9 617 3 6 861 8 11 282 13 10 520 6 0 1,494 0 1 115 7 8 5 0 6 57 7 8 2,165 8 0 803 19 10 111 13 3 480 15 9 15,912 9 3 582 0 5 10 10 0 360 6 3 1,560 13 4 22 13 0 3,661 13 0 3,661 13 0 69 17 2 131 3 11 99 8 6 2,588 13 5 430 8 2 29 15 10 860 15 5 2,094 10 2 185 4 0 92 10 3 574 19 10 1,192 9 9 151 15 5 2,827 13 9 2,461 15 10 8 0 0
Wandsworth	90	364 6 9	6	20 2 2	Total	275,592	963,697 18 9	239,595	829,770 0 5

No. 109.—RETURN showing the Number of Money Orders on New South Wales, the Revenue received for Commission on Orders during 1883, the Number and Amount of Money Orders issued in New South Wales during that year, and the places at which they were made payable; also, of Money Orders paid in New South Wales during the same year, and the places at which they were originally issued.

Issued in New South V	Vales		Iss	ned in 1883.	Payable in New South Wales		Issı	ned in 1883.
and payable—	raios		No.	Amount.	and issued—	.	No.	Amount.
n the United Kingdom			24,622	£ s. d.	In the United Kingdom		o ma9	£ s. d
Germany	•••		326	101,223 11 6	Germany		2,738 62	11,290 11 559 0 -
New South Wales			212,982	726,065 5 9	New South Wales		212,467	559 0 - 725,215 12 -
New Zealand			2,589	10,604 15 1	New Zealand		3,457	12,699 1
Queensland	•••		4,443	17,599 3 11	Queensland		8,486	34,871 18
South Australia	•••		2,186	8,255 17 8	South Australia		1,664	6,100 17
Tasmania	•••	•••	1,215	4,831 13 6	Tasmania		1,545	5,959 12
Victoria	•••	•••	26,072	87,349 17 0	Victoria		8,776	31,310 10
Western Australia	• • •	• • • •	58	127 12 4	Western Australia	•••	148	478 2
Hong Kong	•••	•••	435	2,937 18 10	Hong Kong		34	202 17
India United States	• • •	•••	36	112 17 0	India	• • •	51	238 17
Cape of Good Hope	• • • •	•••	577 32	<sup>2</sup> ,975 4 3	Cape of Good Hope United States		18	630 18
				155 12 9	United States		125	

No. 110.—DECENNIAL RETURN showing the Number and Amount of Money Orders issued and paid in the Colony.

Year.		Issued.		Paid.	V	-	Issued.		Paid.
rear.	Number.	Amount.	Number.	Amount.	Year.	Number.	Amount.	Number.	Amount.
1874 1875 1876 1877 1878	95,057 100,293 112,684 129,120 142,025	£ s. d. 430,505 6 1 419,622 9 8 465,770 10 11 494,468 19 2 538,799 17 8	86,005 89,572 101,492 120,493 129,143	£ s. d. 399,059 I3 6 380,293 7 II 421,161 I5 8 450,476 I5 9 487,458 6 3	1879 1880 1881 1882 1883	159,897 190,606 220,670 247,716 275,592	£ s. d. 582,422 14 8 669,022 3 5 771,977 15 3 883,523 14 5 963,698 8 8	142,201 168,944 195,757 218,334 239,595	£ s. d. 515,075 17 11 583,340 1 1 675,025 9 10 771,860 10 4 829,770 0 5

### MONEY PAID FOR IMMIGRATION.

No. 111.—DECENNIAL RETURN showing the Amount of Money paid out of the Revenues of the Colony on account of Immigration.

Year.	Expenses in England in con- nection with Immigration.	Gratuities to Surgeon- superintendents, Masters, Officers, Overseers, and others.	Lodging, Maintenance, Conveyance, and other Expenses of Immigrants after arrival, also Salaries, and Contingent Expenses.	Advances from the Colonial Treasury to the Land and Emigration Commissioners, including Freminm on Bills of Exchange.	Immigration Remittances under the Regulations, including Com- mission on Collection and Refunds to Depositors.	Passage- money of Immigrants	Expenses of Quarautine.	Miscellaneous.	Total Outlay.	Number of Immigrants the cost of whose introduction was paid by the Government and those under the Assisted Immigration Regulations.
1874 1875 1876 1877 1878 1879 1880 1881 1882	£ s. d. 466 15 0 6,217 6 3 31,162 8 2 52,051 10 0 38,546 7 0 19,532 15 1 14,463 12 1 26,057 4 7 58,289 12 3	£ s. d. 808 10 0 1,626 14 5 1,780 2 0 6,398 11 0 6,124 16 6 6,073 5 0 2,808 10 0 2,773 11 3 3,725 15 1 8,028 19 6	£ s. d. 860 14 11 1,607 11 6 973 16 6 1,113 5 7 1,463 13 3 2,646 13 6 2,310 9 8 11,650 10 1 16,347 10 7 3,461 5 7	£ s. d.	£ s. d. 3,897 13 8 5,511 9 8 11,161 14 9 1,708 13 11 877 10 0 21,981 16 4 2,326 0 0	£ s. d. 12,155 19 0 5,991 8 1 6,822 7 6 34,285 3 6 33,202 18 1 34,187 3 5 17,610 18 10	£ s. d.	£ s. d. 224 I2 5 54 3 0 193 0 6 23 6 6 315 5 4 603 10 2	£ s. d. 18,189 12 7 14,961 16 1 27,009 10 0 75,008 0 4 95,584 15 4 103,765 10 7 45,601 11 9 28,887 13 5 46,130 10 3 112,319 0 4	1,080 973 1,463 6,018 5,190 5,731 3,134 2,577 3,233 8,369

a This number includes the assisted immigrants (761) who arrived from New York.

### MILITARY EXPENDITURE.

No. 112.—DETAILS of Expenditure incurred by the Colony, in the Year 1883, on account of its Defence, and for Military and Naval Services.

			·		PART	TICULARS	š.					·	. •		AMOUI	NT.	
			<b>M</b>	ILITA	RY.		<i>:</i>					£	8.	d.	£	8	ć
Repairs to Militar	y and V		er Buil	dings		•••				•••		1,801	13	11			
Lighting Lamps, S	weepin	g Chin	neys, d	c., Vi	ctoria .	Barracks	3		•••	• • •	•••	242	19	6	•		
Lighting Lamps, S Ordnance and Bar	rack De	epartm	ent and	Gunp	owder	Magazi	ne	•••	<b>-</b>	•••		27,049					
Completion of For	tificatio	ons, Po:	rt Jack	son	•••		•••	•••	•••	· <b>.</b>	]	24,819					
Improvements, Ri	$\mathbf{le} \; \mathbf{Ran}_i$	ge	•••	•••	•••	•••	•••	• • •	•••	•••	•••		0				
Works of Defence						•••	•••		•••	• • •		14,337					
Royal Commission	to inqu	$\underline{\mathrm{ure}}$ int	o Worl	s of D	efenc <b>e</b>		• • •	•••	•••	•••			6				
To paving Parade	Ground			rracks	•••	:	•••	•••	•••	•••		1,275					
Military Road	•••	•••	• • •	•••			•••	•••	,	•••		1,237					
La Perouse Road			•••	•••	•••	•••	• • •	•••		•••		1,505			•		
Long Bay Road			•••	•••	•••	•••	• • • •	•••	•••	•••	[	553	11	0	73,084		
PERM	ANEN	T AN	D VO	LUNT:	EER :	MILITA	RY I	PORCE	S.			-			73,004		
General Staff				•								3,016	10	8			
Artillery Force												32,534					
Volunteer Force								•••				40,883					
			•								-				76,435	-3	
				T	OTAL,	MILITAE	RY	14.	114	•	£				149,519	13	
•					•							•					
				NAVA	L.			•									
Volunteer Naval A	rtillery	٠		····				•••					3 17				
Rent of House for	the Co	mmode	re com	mandi	ng the	Naval S	quadro	on on th	ns Stat	non	•••		0				
Wolverene	•••	•••		•••	•••	•••	•••	•••	•••	•••	• • • •	20,211					
Naval Brigade	1767 1		• • • •		* ***	. ***	•••	•••	•••	•••	•••	5,589					
Goodenough Roya	Levell	. House	• ,	•••	****	***	•••	•••	•••	•••	_	200	0	0			
			•		TOTAL	L, NAVA	L		•••	•••				£	26,880	7	
											- 1			- 1			_

b Including 173 immigrants who arrived direct from New York.

### LOCAL REVENUES.

#### SYDNEY MUNICIPALITY.

No. 113.—ABSTRACT of the RECEIPTS and DISBURSEMENTS of the Municipal Council of the City of Sydney, for the Year 1883.

- RECEIPTS.	DISBURSEMENTS.
CITY	FUND.
•	olonial Legislature, 43 Vic. No. 3.)
City Rate, raised by assessment under the	Office of Mayor
authority of the Act of Council 43 Vic. No. 3  Watering Streets Rate, raised by assessment under the authority of the Act of Council	,, Treasurer and Dept. 677 0 0 ,, Surveyor and Engineer and Department 2,644 19 0
18 Vic. No. 30       5,782       3       2         Fees and Fines—Building Fees       2,960       0       6         , By-laws       2,963       13       2         , Hoarding Licenses, &c.       207       14       6	,, Inspector of Nuisances and Department 1,373 16 8 ,, Building Surveyor and Department 1,359 16 9
Rent and Dues from George-street Markets 10,102 2 0  Belmore Markets 10,102 2 0  1,055 6 2  1,470 0 0  Porters' Licenses 15 5 0	,, Health Officer
Rent of Public Baths       587 5 0         ", City Wharfs       2,058 0 0         ", Randwick Toll Gates       741 7 0         Auctioneers' Licenses       2,102 10 8	Senger
Town Hall Offices—Rent       1,200 0 0         Rent of Exhibition Building       907 10 0         Cleaning Earth Closets       791 9 6         Repayment for Paving       7,259 16 5	Street Watering, year 1883 6,003 0 9 General Works
Land Lease       450 10 0         Premium and Interest       5,298 15 8         Sale-yard Dues, Sussex-street       239 19 11         Rent of Vestibule       409 0 0	Pennant Hills
Bailiffs' Costs.       178 14 6         Repayment of Works       3,061 12 2         Sale of Street Sweepings       70 12 0         Removal of Rubbish, &c.       385 13 6	City Improvements—Street Works— Korbing and Guttering, under Contract
Sale of Stores, &c	Contract   20,395 15 0   Wood Paving, under Contract   7,736 1 0   Wooden Blocks supplied   4,305 7 5   Sundries for General Works   7,844 13 2
Government in liquidation of Guaranteed Sewerage Debentures	Expenses of City Markets
225,191 16 5	Interest Expenses
	Fire and Plate Glass Insurance
	Salaries of Auditors
	Town Hall Loan
	Gratuities
	Balance due to Union Bank, 31 December, 1882 27,329 15 10 Do. 31 December, 1883 17,016 10 0 44,346 5 10
£ 225,191 16 5	€ 225,191 16 5
-	er fund.
Water supplied to Houses	mial Legislature, 43 Vic. No. 3.)           Salaries of Officers        £4,414 17 4        4,414 17 4         Interest Expenses         S,010 0 0       0         Incidental Expenses         155 2 1
Plumbers' Licenses	Incidental Expenses
87,307 9 8	
	Debentures Retired
£ 87,307 9 3	-II . I—
anwar.	AGE WIND
Rate for year 1883	AGE FUND.  midl Legislature, 43 Vic. No. 3.)     Interest Expenses
Premium and Interest 314 14 11 Balance due by Union Bank, 31 December, 1882 13,583 9 11 32,913 18 1	General Works
Balance due to Union Bank, 31 December, 1883 2,640 11 10 16,224 1 3 49,138 0 8	Debentures Retired
Note.—Year 1883. Number of Properties paying City Rates, 21,271. Nu	mber of persons paying City Rates, 7,688. Amount of Rate struck per pour

Note.—Year 1883. Number of Properties paying City Rates, 21,271. Number of persons paying City Rates, 7,688. Amount of Rate struck per pound sterling, 1s. 6d. Total estimated annual assessed value of Ratable Property in the Municipality,—£1,671,493. Total estimated annual value of Ratable property in the Municipality, £36,772,840. Extent of roads, streets, and lanes in Sydney,—about 100 miles.

### MUNICIPALITIES.

No. 114.—RETURN showing the Total Estimated Value and Annual Value of Ratable Property in the several Boroughs and Municipal Districts of the Colony (excepting Sydney) at the time the last Rate was struck; also, the Receipts and Expenditure, &c., in the Municipal Year, commencing Tuesday, 6th February, 1883, and ending Monday, 4th February, 1884.

<b>596</b>		-		Amo of Rate	struck		Estimated Annual			Rece	ipts.					Exper	nditure.			_ E:	Total xtent of
)6—2 K	Name of Borough.	When proclaimed.	Date when last Rate was struck.	ordinary Rate.		Total Estimated Value of Ratable Property.	Value of Ratable Property upon which Rates are struck.	Ordinary Rates.	For Lighting.	Subscrip- tions, &c.	Loans.	From Government	Total Receipts.	Office Expenses and Salaries	For Public Works.	For Lighting.	Mis- cellaneous.	Repayment of Loans and Interest	Total.		Total.
	Волоцена.			s. d.	s. d.	£	£	.£ s. d.	£ s. d.	£ s. d.	£ s. d.	£ s. d.	£ s. d.	£ s. d.	£ s. d.	£ s. d.	£ s. d.	£ s. d.	£ s. d.	Mls.	Mls. Mls.
	North Willoughby. Orange Paddington Parramatta. Petersham Plattsburg Randwick Redfern Richmond Shellharbour Singleton East St. Leonards. St. Leonards. Tamworth Victoria Wagga Wagga Wallsend Waterloo Waverley Windsor	13 Mar., 1863 20 Dec , 1871 21 Feb., 1860 13 Nov., 1862 24 Mar., 1874 13 Nov., 1862 24 Mar., 1874 13 Nov., 1862 24 Mar., 1859 90 Jan., 1860 11 Aug., 1859 4 Jan., 1859 6 Aug., 1873 5 Jan., 1861 11 Aug., 1859 1 Nov., 1861 11 Aug., 1859 1 Nov., 1861 12 Aug., 1859 1 Nov., 1863 1 Dec., 1862 23 Nov., 1863 27 Lec., 1862 23 Nov., 1863 17 Apl., 1860 17 Apl., 1860 17 Apl., 1860 17 Apl., 1861 27 Nov., 1861 14 Dec., 1871 27 Dec., 1874 21 Aug., 1859 11 Aug., 1859 11 Aug., 1859 11 Aug., 1859 11 Aug., 1859 11 Aug., 1859 11 Aug., 1859 11 Aug., 1859 11 Aug., 1859 4 May., 1874 27 Aug., 1864 1871 3 Mar., 1877 27 Feb., 1874 27 Aug., 1864 4 June, 1859 4 Mar., 1871	16 July, 1833 May, 1834 9 May, 1834 9 May, 1834 13 Mar., 1833 14 June, 1833 14 June, 1833 12 July, 1838 11 July, 1838 12 Aph., 1833 26 May, 1833 26 May, 1833 26 May, 1833 27 Mar., 1833 24 Aph., 1833 24 Aph., 1833 24 Aph., 1833 24 Aph., 1833 24 Aph., 1833 25 Mar., 1833 26 Aph., 1833 27 Mar., 1833 28 Mar., 1833 29 Mar., 1833 20 Mar., 1833 20 Mar., 1833 20 Mar., 1833 21 Maph., 1833 22 Mar., 1833 23 May, 1833 24 Aph., 1833 25 Mar., 1833 26 Aph., 1833 27 May, 1833 26 Aph., 1833 3 July, 1833 3 Aph., 1833 3 July, 1833 3 Aph., 1834	1 0 0 0 0 1 1 1 1 0 0 0 0 0 0 0 0 0 0 0	0 2 0 3 0 4 0 4 0 4 0 0 3 1 0 0 3 0 0 3 0 0 6 0 3 0 0 6 0 3 0 0 6 0 0 3 0 0 6 0 0 3 0 0 0 0	315,000 347,690 250,000 1,000,000 2,000,000 1,000,000 460,000 328,250 365,800 327,834 192,000 1,108,030 35,865 422,670 365,120 365,120 365,120 365,120 365,120 138,000 138,000 138,405 108,145 3311,459 21,038,410 1,332,750 297,000 782,860 1,332,750 297,000 133,712 184,000 750,000 133,712 184,000 750,000 133,712 184,001 750,000 133,712 184,000 750,000 133,712 184,000 750,000 133,712 184,000 750,000 133,712 184,000 750,000 133,712 184,000 750,000 133,712 184,000 750,000 133,712 184,000 750,000 133,712 184,000 750,000 133,712 184,000 750,000 133,712 184,000 750,000 133,712 184,000 750,000 133,712 184,000 750,000 133,712 184,000 750,000 133,712 184,000 750,000 133,712 184,000 750,000 133,712 184,000 750,000 133,712 184,000 750,000 138,000 138,000	50,000 46,978 20,224 18,290 19,447 19,210 108,348 69,089 29,163 3,586 21,496 65,000 14,373 48,631 8,197 22,243 109,117 103,850 29,493 40,820 61,940 62,083 18,400 37,500 6,686 14,765 13,647 44,247 44,247 44,247 43,212 32,833 28,097 41,376 28,260 50,543 51,632 9,662 10,977 85,533	1,565 12 0 1,685 1 11 716 18 3 3,488 17 0 6.679 12 0 1,823 9 4 1,823 9 4 1,823 9 4 1,823 9 4 1,824 5 9 1 583 5 6 5,251 9 0 68,34 5 6 6,251 9 0 1,431 18 11 699 2 3 1,431 18 11 699 2 3 1,431 18 11 396 17 9 858 6 13 2,251 7 1 396 17 9 858 6 6 2 5,847 10 6 954 19 0 2,691 13 3 5,568 16 4 4,875 6 6 2,650 16 0 2,691 13 3 5,568 16 4 4,875 6 6 7,568 19 0 2,691 13 3 5,568 16 7 9 2,691 13 3 5,686 13 7 7,334 5 7 5,686 13 7 7,345 9 6 1,802 7 1 1,802 7 1 1,802 7 1 1,802 7 1 1,802 7 1 1,802 7 1 1,802 7 1 1,802 7 1 1,802 7 1 1,802 7 1 1,802 7 1 1,802 7 1 1,802 7 1 1,802 7 1 1,802 7 1 2,485 7 3 2,307 16 4 487 14 9 548 16 8 8 8,966 19 3	1,461 11 7 1,502 3 10 674 3 8 13 17 0 415 11 0 1,408 17 10	465 5 1 198 6 8 502 19 4 4 3 9 6,254 15 5 11 10 6,254 15 5 11,28 4 4 1,490 8 0 1,162 15 1,529 15 3 918 12 7 1 16 0 702 14 9 3,295 17 10 3 14 5 3 14 5 3 12 5 5 312 5 5 312 5 5 312 5 5 312 5 5 312 5 5 312 5 5 312 7 4 8 17 6 1,485 10 4 200 6 3 48 14 9 1,484 8 0		1,619 2 3 1,019 5 2 309 3 11 500 6 7 1,500 0 0 1,500 0 0 1,500 0 0 1,202 13 6 2,246 14 5 561 0 9 960 11 0 5,862 10 4 3,216 15 2 1,549 15 7 642 10 4 3,216 15 2 1,549 15 7 1,549 15 7 1,89 19 1 3,816 18 1 3,89 9 0 555 12 6 864 2 9 1,314 5 9 1,543 4 10 2,585 8 6 1,591 10 3 2,585 8 6 1,591 10 3 2,585 8 6 1,591 10 3 2,585 8 6 1,591 10 3 2,785 6 2	1,235 2 5 1,231 2 4 10,006 14 5	231 10 3 250 00 343 12 3 1,115 14 3 566 19 8 3566 19 8 356 6 19 138 16 6 574 6 9 103 3 7 4 8 138 7 18 138 7 18 138 7 138 7 18 18 138 7 18 138 7 18 138 7 18 138 7 18 138 7 18 138 7 18	775 10 0 628 2 7 4,431 9 6	771 11 8 	183 9 0   729 2 11   976 15 6   331 7 0   7,053 15 4 	545 5 8 3,240 11 1 581 2 4 1,619 8 11 333 1 4 66 18 10 254 5 9 265 2 0 102 4 1 8 16 9 263 2 3 24 0 9 643 5 1 275 13 9 70 0 0 4 13 9 1,037 17 6	5,064 4. 1 11,566 3 4 1,179 16 7 903 19 2 9,092 4 7	6 200 21 377 22 25 5 8 100 107 3 15 191 23 30 60 60 20 33 61 15 15 15 15 15 15 15 15 15 15 15 15 15	22½ 48 2½ 12½ 17 40 70 100 . 7 27 33 3 9 8 14½ 8 38 3 18 4 10 4

### MUNICIPALITIES—continued.

No. 114 (continued).—RETURN showing the Total Estimated Value and Annual Value of Ratable Property in the several Boroughs and Municipal Districts—
continued.

			of Rate	ount struck	Total	Estimated Annual			Rece	eipts.					Expen	diture.			Tota Extent	of
Name of Municipal District.	When proclaimed.	Date when last Rate was struck.	Ordi- nary Rate.	T	Estimated Value of Ratable Property.	Value of Ratable Property upon which Rates are struck.	Ordinary Rates.	For Lighting.	Subscrip- tions, &c.	Loans.	From Government	Total Receipts.	Office Expenses and Salaries.	For Public Works.	For Lighting.	Mis- cellaneous.	Repayment of Loans and Interest.	Total.	Made. Street	
MUNICIPAL DISTRICTS West Botany Blayney Bourke	13 Jan., 1871 1 Nov., 1882	15 May, 1883 28 Feb., 1884 28 Mar., 1883	s. d. 1 0 1 0 1 0	s. d.	£ 212,130 92,136 226,770	£ 13,780 10,406 18,288	£ s. d. 539 2 3 435 18 6 726 6 9	£ s. d.	£ s. d. 56 3 6	£ s. d.	£ s. d. 432 5 1 196 17 0 886 10 10	£ s. d. 1,027 10 10 632 15 6 1,722 5 1	£ s, d. 231 5 4 147 11 5 247 14 3	£ s d. 541 3 8 232 3 7 3,327 19 8	£ s.d.	£ s. d. 66 12 0 552 12 8	£ s. d. 33 17 4	£ s. d. 872 18 4 379 15 0 4,128 6 7	23 27	Miles   22   291   161
Broughton Creek and Bomaderry Broughton Vale Campbelltown Canterbury Casino Central Shoalhaven Cooma C	24 Oct. 1868 22 April, 1877 21 Jan., 1882 17 Mar., 1876 11 Nov., 1875 22 Mar., 1886 17 Nov. 1877 22 Mar., 1886 22 Nov., 1877 June, 1882 22 Nov., 1877 24 April, 1872 24 April, 1872 27 April, 1877 27 April, 1877 27 June, 1872 4 Mar., 1872 4 Mar., 1872 24 June, 1877 13 Dec., 1871 13 Dec., 1871 14 Mar., 1872 24 June, 1877 27 June, 1877 28 June, 1877 29 Dec., 1871 21 Nov., 1876 12 May, 1877 11 June, 1872 11 June, 1872 12 Nov., 1877 11 June, 1872 12 Nov., 1877 11 June, 1872 11 June, 1872 12 Nov., 1877 12 May, 1872 12 April, 1886 22 Feb., 1871 11 June, 1872 11 June, 1872 12 Nov., 1877 12 May, 1872 23 Jan., 1877 23 Jan., 1877 23 Jan., 1877 23 Jan., 1877 23 Jan., 1877 23 Jan., 1877 23 Jan., 1877 23 Jan., 1877 23 Jan., 1877 23 Jan., 1877 21 19 Mar., 1872	8 5 May, 1883   14 April, 1883   18 April, 1883   18 April, 1883   18 April, 1883   24 April, 1883   22 April, 1883   21 Dec. 1883   21 Dec. 1883   20 April, 1883   20 May, 1883   20 May, 1883   21 April, 1883   21 April, 1883   22 April, 1883   25 April, 1883   27 May, 1883   27 May, 1883   27 May, 1883   27 May, 1883   27 May, 1883   28 April, 1883   3 April, 1883   3 April, 1883   3 April, 1883   3 April, 1883   4 May, 1883   5 April, 1883   8 May, 1883   8 May, 1883   9 April, 1883   8 May, 1883   8 May, 1883   8 May, 1883   9 April, 1883   9 April, 1883   9 April, 1883   18 April, 1883   18 April, 1883   20 April, 1883   20 April, 1883   21 April, 1883   22 April, 1883   23 April, 1883   24 April, 1883   25 April, 1883   26 April, 1883   27 May, 1883   28 April, 1883   29 April, 1883   21 April, 1883   22 April, 1883   23 April, 1883   24 April, 1883   25 April, 1883   26 April, 1883   26 April, 1883   26 April, 1883   26 April, 1883   26 April, 1883   26 April, 1883   26 April, 1883   27 May, 1883   28 April, 1883   29 April, 1883   21 April, 1883	1 0 0 1 1 0 0 1 1 0 0 0 1 1 1 0 0 0 1 1 1 1 0 0 0 1 1 1 1 0 0 0 1 1 1 1 0 0 0 1 1 1 1 0 0 0 1 1 1 1 0 0 0 1 1 1 1 0 0 0 1 1 1 1 0 0 0 1 1 1 1 1 0 0 0 1 1 1 1 0 0 0 1 1 1 1 0 0 0 1 1 1 1 0 0 0 1 1 1 1 1 0 0 0 1 1 1 1 1 0 0 0 1 1 1 1 1	0 3	164,440 28,000 318,344 454,700 50,000 78,784 133,210 201,300 81,080 420,000 155,000 141,650 133,000 81,480 130,000 215,748 401,165 123,203 316,157 292,355 120,000 215,748 401,165 123,203 314,1794 50,000 270,000 121,800 270,000 121,800 270,000 121,800 270,000 121,800 270,000 121,800 270,000 121,800 270,000 121,800 270,000 121,800 270,000 121,800 270,000 282,850 90,092 272,301	9,497 12,900 23,972 24,984 6,705 6,715 5,275 3,250 5,417 13,050 12,180 14,000 21,127 11,038 8,954 4,055 12,000 12,000 12,303 13,302 19,303 19,303 19,301 19,301 19,301	370 7 1 95 7 2 5 91 10 212 14 0 212 14 0 320 1 1 215 0 7 12 13 0 449 10 5 1,171 4 0 998 11 9 660 15 660 15 586 16 7 330 3 9 995 10 586 16 7 330 3 9 995 10 10 235 14 8 0 2276 6 2 276 6 2 299 0 10 235 14 8 550 0 0 200 13 8 550 0 0 200 13 8 550 0 0 200 13 8 550 0 0 200 13 8 550 0 0 200 13 8 550 0 0 200 13 8 550 0 0 200 13 8 550 0 0 200 13 8 550 0 0 200 13 8 550 0 0 200 13 8 550 0 0 200 13 8 550 0 0 200 13 8 550 0 0 200 13 8 550 0 0 200 13 8 550 0 0 200 13 8 550 0 0 200 13 8 550 0 0 200 13 8 550 10 200 13 8 550 10 200 13 8 550 10 200 13 8 550 10 200 13 8 550 10 200 13 8 550 10 200 13 8 550 10 200 13 8 550 10 200 13 8 550 10 200 13 8 550 10 200 13 8 500 16 10 8 8 300 601 16 8 8 300 601 16 8 8 300 61 10 74 18 3 3 372 14 1 1 702 18 10 200 13 1	385 3 7 385 3 7 19 0 0 124 10 5	23 10 0 1 0 0 95 12 0 0 95 12 0 0 95 11 4 1 14 16 4 30 0 0 0 15 11 5 192 1 4 2 1 9 11 7 6 6 14 3 3 97 1 0 0 191 4 6 859 8 5 152 1 8 31 4 0 148 7 4 470 1 0 1 15 10 1 1 1 1 1 1 1 1 1 1 1 1 1	7,880 14 7 1,000 0 0 1,000 0 0 1,000 0 0 700 0 0 384 2 4 400 0 0	723 1 11 668 19 4 915 7 0 849 17 2 401 6 0 402 16 5 950 8 1 1,935 3 2 701 12 2 521 13 10 2,153 1 9 605 18 7 1788 17 3 1,944 18 5 471 16 0 429 7 5 223 9 0 50 0 0 190 12 0 558 15 4 134 19 10 617 18 4 930 18 2 491 15 2 491 15 2 491 15 7 194 4 3 316 1 7 548 13 10 614 18 2 581 13 1 867 11 3 867 11 3 1,967 11 2	1,250 4 3 554 11 1 390 19 10 1,082 12 0 955 17 4 1,127 4 4 3,592 6 5 1,630 15 6 1,038 9 11	102 2 11 35 16 3 104 15 0 212 18 11 63 18 0 118 17 2 62 6 1 6 280 1 4 124 19 1 735 9 7 304 18 4 69 71 1272 17 5 50 0 0 196 10 6 196 3 9 142 19 6 610 17 6 628 12 0 238 12 0 211 3 0 756 4 7 7 96 13 11 185 7 8 72 0 0 424 8 10 153 6 7 109 3 0 60 2 0 12 3 0 60 2 0 149 9 11 115 0 8 223 7 0 156 8 9 150 19 9 150 19 9 150 19 9 118 17 6 99 9 0 118 17 6 99 9 0 118 17 6 99 9 0 118 17 1 220 1 4 423 7 0 9,290 9 10	10   10   10   10   10   10   10   10	1 10 0 27 18 10	10 5 2 4 8 22 14 9 239 19 9	548 19 8 250 0 0	632 19 5 260 8 7 1,249 11 3 1,379 10 5 496 10 4 1,336 12 10 609 3 5 5 1,342 11 2 1 3,581 18 5 4,285 6 0 1,329 11 5 1,329 11 5 1,329 11 5 1,329 11 5 1,329 11 5 1,329 11 5 1,329 11 5 1,329 11 5 1,329 11 5 1,329 11 5 1,329 11 5 1,317 8 6 8,602 5 11 1,317 8 6 8,602 5 11 1,432 0 8 1,617 18 3 3 3,296 13 10 6,038 11 11 826 9 5 1,518 10 9 5 13 10 6,038 11 11 826 9 5 1 1,466 8 1 2,106 2 2 7,34 19 0 1,325 19 11 1,521 5 10 442 18 4 1,001 19 3 3,683 19 6 1,105 2 838 14 9 6 3,683 19 6 1,105 2 8 388 14 9 6 3 1,001 19 3 3,683 19 6 1,105 2 8 388 14 9 6 1 1,252 1 5 10 442 18 4 1,001 19 3 3,683 19 6 1,105 2 8 388 14 9 6 1 1,252 1 5 10 4 1,001 19 3 3,683 19 6 1,105 2 8 388 14 9 6 1 1,252 1 5 10 4 1,001 19 3 3,683 19 6 1,105 2 8 388 14 9 6 1 1,252 1 5 10 4 1,001 19 3 3,683 19 6 1,105 2 8 388 14 9 6 1 1,252 1 1 1 1 1 1 1 1 1 1 1 1 1 1 1 1 1 1	7 24 4± 10 14 20 21 4± 20 22 4 20 44 30 46 44 15 25 18 19 16 5 2 25 18 10 50 5 5 11 14 24 24 24 34 17 17 17 14½ 44 28 8 42 8 58 65 35 15 11 24 37 152 2½ 61 4 334 1‡ 124 7 26 7 6	7 24 20 49 100 64 49 68 8 8 8 21 35 7 43 60 10 25 54 19 36 50 123 50 112 4 2.8 9 1 24 2.8 9 1 14 11 23 13
	Ge	neral Total	· · · · · · · · ·		9,059,763 35,101,265		27,337 6 10 121,232 13 8	1,938 13 11 22,662 12·11	7,941 3 4 39,949 7 3	ļ	·	.  <u> </u>	<u> </u>	·}	. <del></del>	36,943 1 11	5,014 1 1 32,570 10 0	- <del> </del>	-	

### ROADS TRUSTS.

No. 115.—RETURN showing the Receipts and Disbursements of the several Roads Trusts in the Year 1883, and also the Number of Miles of Road under the care of the Commissioners.

			R	RCEIPTS	١.			,							<u>.</u> ,	Expeni	DITURE.							
ROADS TRUSTS.		Rent of Tolls,	the Tr	From Coloni reasury Roads a ridges.	nd	Total Re	eceipts.		ulance on ec., 188	32.	Amou	nt.	ROADS TRUSTS.		Salaries.	Miscella	aneous.	Tot Expend	al liture.	Balan on 31st Dec.,		Amo	unt.	Extent of Roads.
		£ s. d.	£	8 s.	d.	£	s. d.	£	s. (	1.	£, s.	. d.			£ s. d.	£	s. d.	£	s. d.	£ · s	s. d.	£	s. d.	Miles.
South Head Roads Trust		21 4 0	7,26	3 6	5	7,284	10 5	662	9	9 7	7,947	0 2	South Head Roads Trust .		100 0 0	5,291	10 9	5,391 1	0 9	2,555 ,9	<b>9</b> 5⁻	7,947	0 2	- 13
		·		,		. •	•								. :		:				,			
Parramatta Roads Trust	•	657 10 10	20	0 0	0	857 1	0 10	. 275	ġ.	1 1	1,132 1	11 6	Parramatta Roads Trust .		155 0 0	<b>4</b> 96	8 <sub>2</sub>	651	8 2	481 11	. 9 <sup>.</sup>	1,132	,	17
		. ,		٠.		•											•							,
Campbelltown Roads Trust			, 10	0 0	0'	100	0 0	7	9	8	107 9	9 8	Campbelltown Roads Trust .			<b>7</b>	9 8	7	9 8	100 €		107	9 8	3
Windsor Roads Trust		220 0 0	16	7 10	0	. 406 1	10. 0	*316	8 (	0	812 18	3 0	Windsor Roads Trust		26 0 0	420	10 2	446 1		366 8	3 7	812	, ; 18 9	,18½
		. ,		,	•														•	,	•	,		
Richmond Roads Trust		125 0 0	33	0 10	0	. 455 1	;	161	18	5	617	8 5	Richmond Roads Trust		31 0 0	473	14 0	504 1	4 0	112 14	1 .5	617	8 5	251
				**	• • •														٠,٠				,	
Maitland Roads Trust		••••••••••••••••••••••••••••••••••••••	1,01	5 0	0	1,015	0 0	196	16	6	I,211 I	6 6	Maitland Roads Trust			777	3 2	777	3 2	434 13	3 - 4	1,211	16 6	50
	-	,	1,						. ,	- -	<del></del>			-									•	
Total	£	1,132 14 10	9,07	6 6	5	10,209	1 3	1,620	12	2   I	1,829 1	3 5	Total	£	312 0 0	7,466	15 11	7,778 1	5 11	4,050 17	7 6	11,829	13 5 ·	127

# PART VI.

# PRODUCTION

## CONTENTS.

Number of Return.		Page.
116	Gold received at Mint by Escort	262
117	" " (Decennial Return)	262
118	" raised and Value, from 1851 to 1883	263
119	Mines—Coal, Copper, Iron, Tin, &c.—Quantity raised and Value	264
120	" Quantity raised and Value—(Decennial Return)	265
121	Live Stock—In each Electoral District	265
122	" —(Decennial Return)	266
123	Agriculture—In each Electoral District	267
124	" •—(Decennial Return)	269
125	" Holdings of various sizes, with Acreage under Crop, and Area enclosed and unenclosed, on 31st March, 1884	270

### GOLD BY ESCORT TO MINT.

No. 116.—RETURN showing the Quantity and Value of Gold sent by Escont in 1883 from the several Gold Districts of the Colony, and of the weight and value of Gold—the produce of New South Wales—received for coinage at the Sydney Branch of the Royal Mint during the same period.

	all Districts and Districts	Gold sen	t by Escort.	Gol	d received for Coinage.	
G	old Districts and Divisions.	Quantity.	Estimated Value.	Weight.	Gross Value.	Per Ounce.
	·	ozs.	£ s. d.	ozs.	£ s. d.	£ s. d
	Bathurst	883.90	1,877 8 1	1,892.56	4,019 15 10	2 2 (
•	Carcoar ,	9,817.02	30,903 19 7	10,265.27	32,319 13 6	3 3 (
	Orange	2,448.66	8,629 I 7	1,792 40	6,315 16 4	3 10 (
	Trunkey Creek	•••••		183 68		3 17
	Tuena			273.68	708 10 3 1	3 16
	Mount M'Donald		******	206.04	722 7 3	3 10
	Hill End	5,043'25	19,724 3 0	5,067.16	19,817 7 3	3 18
	Tambaroora	******		374.81	1,478 10 7	3 18 1
	Sofula	3,496'11	12,232 17 9	749'14	2,621 12 11	3 10
Western	\ Mudgee	2,016.38	7,843 14 4	2,177.58	8,471 5 1	3 17 1
	Gulgong	2,802.69	10,964 2 6	2,750'31	10,759 2 5	3 18 3 18
•	Hargraves	1,167.12	4.591 9 0	1,340.08	5,272 8 11	з 18
•	Wellington	*** ********		155.61	604 8 3	3 17
	Parkes	943.63	3,482 18 9	1,059.52	3,911 2 1	3 13 1
9.3	Forbes	2,791.98	10,478 6 0	2,831.80	10,628 2 5	3 15
•	Grenfell	************		96.75	381 1 1	3 18
	Young	•••••		1,014.23	4,000 12 1	3 18 1
	Wilcannia	2,947 <sup>.</sup> 26	11,883 7 0	3,143 62	12,675 17 7	4 0
	(Mixed) Western	••••••		4,212.28	13,128 17 8	3 2
	Total Western	34,358.00	122,611 7 7	39,586.52	138,886 13 2	3 10
•			-			
	Goulburn	•••••		164.01	647 11 10	3 19
	Braidwood	1,408.79	5 475 19 4	4,974*27	19,337 3 1	3 17
	Arafuen	2,252.25	7,743 4 8	1,571.58	5,403 9 5 5,664 8 0	3 8
,	Shoalhaven			1,682.67	5,664 8 0	37
	Nerrigundah			471.44	1,933 3 7	4 2
	Bermagui	• • • • • • • • • • • • • • • • • • • •		230.12	8 <u>9</u> 3 1 5	3 17
	Adelong	12,099.75	47,418 18 5	6,501.63	25,483 12 5	3 18
Southern	Tumut	850.50	3,209 10 1		.,	3 15
	i i i i i i i i i i i i i i i i i i i	1,317.29	4,780 8 11	2,084.34	7.564 8 10	3 12
	Wagga Wagga			185.79	686 I 9	3 13 1
•	Gundagai	197.12	745 2 3	140'32	53º 7 9	3 1
_	Cooma	•••••		302.83	1,128 5 9	3 14
	Kiandra			17.83	66 13 2	3 14
•	Cootamundra	538.93	2,001 0 11	226.65	841 13 9	3 <del>14</del> 3 19
	Temora	17,348.46	69,168 6 2	10,819.92	43,139 2 7	3 19
•	(Mixed) Southern			1,215 69	4,292 12 1	3 10
t	Total Southern	36,012.79	140,542 10 9	30,589'14	117,611 15 5	3 16 1
	Armidale			67:64	251 0 10	. 3 14
	Rocky River			74'31	289 0 4	3 17
,	Nundle		-	230.43	883 16 4	3 16
	Tamworth			437:32	1,637 16 5	3 14
Vorthern	Bingera			2,718.98	9,383 16 5	3 9
	Copeland	2,827.10	9,600 16 8	2,717.95	9,230 16 8	3 7
	Grafton			869.88	3,130 11 8	3 12
;	Tenterfield			713.84	2,573 14 8	3 12
	(Mixed) Northern	•••••••••••••••••••••••••••••••••••••••	i	1,363.06	4,796 3 11	3 10
	Total Northern	2,827.10	9,600 16 8	9,193'41	32,176 17 3	3 10
	Total sent by Escort	73,197.89	272,754 15 0			
	Locality not described			42,408.31	162,090 9 1	3 16
	W. Gold received for Coinage		I	121,777'38	450,765 14 11	3 14

No. 117.—DECENNIAL RETURN showing the Quantity and Value of Gold received by Escort into the Branch Royal Mint, from the several Gold Districts of the Colony.

••	Western I	District.	Southern	District.	Northern	District.	General Total.		
Year.	Quantity.	Value.	Quantity.	Value.	Quantity.	Value.	Quantity.	Value.	
-	ozs.	£	ozs.	£	ozs.	£	ozs.	£	
1874	192,067	737,718	42,881	164,276	8,570	32,404	243.518	934,39	
1875	153,212	583,892	42,405	160,776	6,162	23,161	201,779	767,82	
1876	94,879	357,496	27,418	104,743	4,492	16,894	126,789	479,13	
1877	71,335	265,136	23,007	89,064	3,240	12,129	97,582	366,32	
1878	50,371	182,721	19,783	76,250	5,339	20,195	75,493	279,16	
1879	46,375	172,915	18,714	71,342	5,586	19,761	70,675	264,01	
1880	44,023	164,155	25,416	97,641	8,368	29,293	77,807	291,04	
1881	46,722	174,342	51,924	202,872	5,799	19,740	104,445	396,95	
1882	40,563	152,239	55,508	218,864	5,906	20,138	101,977	391,24	
1883	34,358	122,611	36,013	140,543	2,827	9,661	73,198	272,75	

## GOLD RAISED AND VALUE.

No. 118.—RETURN showing the Quantity and Value of Gold, the Produce of New South Wales, from the Year 1851 to 1883 inclusive.

Years.	Received at the M	int for Coinage.	Exported without p		Estimated Produce	of the Colony.
Years.	Weight.	Value.	Weight	. Value.	Weight.	Value.
•	07.5.	£	ozs.	£	ozs.	£
1851		•••••	144,120.88	468,336	141,120.88	468,336
1852		•••••	818,751.93	2,660,946	818,751 93	2,660,946
1853		•••••	548,052.99	1,781,172	548,052.99	1,781,172
1854			237,910.70	773,209	237,910.70	773,209
1855		408,656	63,162.73	204,492	170,145'73	613,148
1856	142,137.36	530,598	41,809.00	135,457	183,946 36	666,055
1857	126,950.79	487,440	34,092'47	129,272	161,043.26	616,712
1858	272,825.65	1,050,340	7,732'28	32,524	280,557-93	. 1,082,864
1859	308,183.41	1,178,114	15,800 61	59,548	323,984.02	1,237,662
1860	352,222.78	1,341,431	29,391.18	103.727	381,613.96	1,445,158
1861	414,861-84	1,608,277	45,017.43	163,578	459,879.27	1,771,855
1862	587,895'24	2,262,472	29,014 <sup>:</sup> 47	97,911	616,909'71	2,360,383
1863	401,713.25	1,545,419	65,685.80	246,115	467,399.05	1,791,534
1864	308,670.64	1,181,898	33,283 48	. 122,837	341,954.13	1,304,735
1865	300,277.57	1,153.215	64,263 <sup>.</sup> 06	237,588	<b>3</b> 64,540 <sup>.</sup> 63	1,390,803
1866	269,239'71	1,035,513	18,294 58	67,733	287,534 29	1,103,246
1867	259,556-92	1,005,570	9,850.43	37,887	269,407'35	1,043,457
1868	232,488.66	901,422	26,284.75	98,580	258,773.41	1,003,002
1869	179,549*24	694,022	. 72,580'90	273,603	252,130°14	967,625
1870	143.709'44	552,744	96,692.42	363,665	240,401.86	916,409
1871	242,596'91	935,041	78,871.79	296,970	321,468.70	1,232,011
1872	331,273'19	1,278,127	92,827.04	356,694	424,100°23	1,634,821
1873	259,579'77	997,215	101,270 20	392,490	360,849.97	1,389,705
1874	233,216'59	895,148	37,493'53	143,696	270,710'12	1,038,844
1875	226,985'50	872,162	2,400'06	9,318	229,385.56	881,480
1876	153,531'48	575,5 <sup>6</sup> 5	1,634.89	6,124	155,166.37	581,689
1877	121,593'38	459,201	1,035.86	3,929	122,629'24	463,130
1878	107,347'97	382,741	10,629'91	40,443	117,977.88	423,184
1879	106,899.88	396,353	740.20	2,834	107,640.38	399,187
1880	116,669.52	434,337	81.00	. 304	116,750.52	434,641
1881	145,478.06	-549,918	54.00	193	145,532.06	550,111
1882	129,142.28	491,240	. 91,00	354	129,233.28	491,594
1883	121,777.38	450,766	479.50	1,845	122,256.58	452,611
Grand Total	6,703,357.41	25,657,945	2,729,401.07	9,313,374	9,432,758.48	34,971,319

### MINES.

No. 119.—RETURN showing the Quantity and Value of COAL, SHALE, COPPER, TIN, and IRON raised at the Mines, during 1883; also, number of Miners employed.

				ï		1			as employed.		
	Ŵh	ere situated.		Number of Mines	Name of Mineral Substance.	Above	Under	1	Quantity raised.	Value.	Remarks.
<del></del>						ground.		Total.			,
									Tons cwt.	£ s. d.	
		Australian Agricu		. I	Coal	90	569	659	298,247 0	144,488 19 0	
		Newcastle, Wal		. 1	**	200	700	900	442,500 0	221,250 0 0	
		Newcastle Conl-mi	-	1	33	50	350	400	144,871 0	70,785 0 0	
		Lambton		·	. 33	65	351	416	252,044 0	123,857 14 6	
		Co-operative	•••	I	**	70	380-	450	223,009 0	109,269 17 6	
		Ferndale		1	. 11	17	96	113	54,769 0	25,197 19 6	
		" No. 3 New Lambton		_	15	2	5	7	6,584 0	2,112 0 0	
		Dog and Rat		I	, , , , , , , , , , , , , , , , , , ,	31	107	138	{ 78,663 o	43,265 0 0	
		New Duckenfie	 ld	1	,,,	3 7	19	18	70,003	43,205	
*		Duckenfield		1 _ 1	"	30	207	237	78,393 4	35,9500 0	
		Brown's			, ,,	14	142	156	84,389 12	38,339 0 0	,
		Waratah		. 1	,,,,,,,,,,,,,,,,,,,,,,,,,,,,,,,,,,,,,,,	-	- 8	ĬI	10,326 0	604 0 0	
Newcastle	≺	South Waratah		. Г	,,	3 .	19	25	12,218 0	6,050 0 0	
		East Waratah		. п	"	50	195	245	96,813 0	47,922 0 0	
		Goose		. r	,,	3	4	7	2,000 0	1,000 0 0	•
		Brickfield		. 1	",	4	12	16	4 671 0	1,915 0 0	
		Robinson's		1	"	5	9	14	1,450 0	711 2 8	
		Brookstown		1 - 1	,,	4	12	16	3,223 0	1,591 13 0	-
		Sneddon's	•••	1 1	" -	3	6	9	3,500 0	:.1,575 0 0	
		Wickham		1	"	9	16	25	1,600 0	800 0 0    -9,900 0 0	1
		Hartley		I	"	15	31	46	18,000 0	.9,900 0 0 407 10 0	1
		Speedwell			,,	3	8 8	II	1,300 0 6,000 0	3,000 0 0	
		Spennymoor No. 2 Ferndale	•••	1 - 1	"	3	_			3,000 0 0	Not at wo
		Stockton				15		15			Surface wor
		Greta			•••	28	117	145	49,575	26,491 5 0	preparing
<b>[aitland</b>	}	Shamrock Hill		ı	, ,,	20	117	4	1,248 0	312 0 0	sinking.
		Singleton		1 - 1	"	4	20	24	8,000 0	4,200 0 0	
ingleton		Longworth's			"	5	13	. 18	6,196 0	3,706 * 2 3	
ingreton	7	Rix's Creek		1 . 1	,,	1		4	740 0	481 0 0	
	,	Sunderland		1 - 1	,,	r	3	4	750 0	200 0 0	
our-mile Cre	ek .	Bloomfield		1 . !	,,,	2	3	6	1,400 0	500 0 0	
oar-mne Ore	- A	Thornley		1	"	3	4 9	12	7,088 0	2,126 6 0	
	: }	Morrisett Point		1 _ 1	,,		9		52 0	18 4 0	
ake Macquar	ie	Belle Vue		1 1	) · "		l		J. J		, •
Vingen		Mount Winger		1 _	<b>}</b>						Not at wo
Redhead		Redhead		_	)		""	1			
	•••	Bulli A		1 - 1	Coal	l 67	. 212	279	124,862 0	74,917 4 0	ļ
		Bulli B		ī	33	5	13	18	6,530 0	4,081 5 o	
		Osborne, Walls			,,	50	130	180	87,011 0	34,804 8 0	
Vollongong	⊀	Coal Cliff		1 - 1	"	30	100	130	50,000 0	31,000 0 0	
5 5		Illawarra		. п	,,	47	120	167	65,986 0	25,631 8 0	
		Mount Kembla		. I	"	27	83	110	21,522 0	8,608 16 0	NT.
		North Bulli_	:	r		ر	•••			6 - 4	Not at wo
oadja Creek	•••	Australian Ker			Coal	6	19	25	12,715 0	6,357 10 0	
•!		and Mineral				18			700/7	6,670 10 0	
Berrima Bundanoon	•••	Berrima		. I	,,	10	32	50	7,452 0	4,063 0 0	
	•••	Erith Nattai		1 - 1	,,	i	27	39	/,432 0	4,003 0 0	Not at wo
littagong	•••	Nattai (Vale of Clwydd			Coal	12	74	86	70,312 4	25,000 0 0	2.00 40 110
		Lithgow Valley		1 _ 1		8	74 56	64	64,966 2	20,278 9 2	
		Eskbank		1 _ 1	"	7	40	47	54,000 0	18,700 0 0	
ithgow Valle	v			1 _ 1	. "	2	8	10	13,242 12	3,641 11 0	İ
	J \	Bowenfels		1 . 1	,,	ī	3	4	2,873 5	718 0 0	
		Zig Zag		_	,,	7	20	27	600 0	120 0 0	
,		Cooerwell		_	,,	I		r	450 0	135 0 0	
artley		Katoomba			"	20	25	45	19,200 0	7,000 0 0	
ubbo		Dubbo			"	3	2	5	50 0		Raised for
Vallerawang		Irondale		1 1	,,	3	7_	10	. 6,724 0	2,187 18 4	purposes.
J				59	Coal'	1,074	4,407	5.481	2,521,457 1	1,201,941 12 11	
andia Co1		Australian Ker		1 1	Shale	94	61	155	30,554 0	53,469 10 0	
oadja Creek	••••	and Mineral	Company		•	'	l				
fartley		New South W		e I	"	48	90	138	18,696 0	37,392 0 0	
	•••	and Oil Com	pany.		<del></del>		<u> </u>	ļ	<u> </u>		
				2	Shale	142	151	293	49,250 0	_90,861 10 0	
uena	•••				Copper		•••		1,030 0	<sup>-</sup> 37,080 0 0	
ockley	···				,,				520 0	36,400 0 0	
obar	<b></b>			,	,,				4,765 0	286,819 0 0	
urrowa	•••					<u> </u>		<u> </u>	127 10	7,750 0 0	1
					Copper.				6,142 10	368,049 0 0	1
					- Tin	·	·		2,509 0	125,450 0 0	
Emmaville					,,				450 0	22,500 0 0	[
		•••	•••		",				302 0	15,010 0 0	[
Vilson's Dow					i "	1			3,636 0	178,164 0 0	1
Vilson's Dow Hen Innes				.,	1,	1					
Vilson's Dow len Innes			•••	ļ	Tin						1
Vilson's Down Hen Innes Engha	•••				Tin				6,897 0	341,124 0 0	
Emmaville Vilson's Down Hen Innes Lingha Lithgow										341,124 0 0	
Vilson's Down len Innes lingha	•••				Tin				6,897 0	341,124 0 0	

No. 120.—DECENNIAL RETURN of the Number of COAL MINES, and the Quantity raised, and its Value.

Year.	Number.	Quantity.	Value.	Year.	Number.	Quantity.	Value.
		tons	£ s. d.			tons	£ s. d.
1874	. 30	1,304,567	790,224 19 2	1879	41 <sup>d</sup>	1,583,381	950,878 18 3
1875	. 26	1,253,475	765,133 11 2	1880	46e	1,466,180	615,336 11 7
1876	36ª	1,319,918	803,300 5 6	1881	40	1,775,224	603,248 5 8
1877	40 <sup>b</sup>	1,444,271	858,998 8 2	1882	44	2,109,282	948,965 12 8
1878	40°	1,575,497	915,228 7 4	1883	59 <sup>f</sup>	2,521,457	1,201,941 12 11

### LIVE STOCK.

No. 121.—RETURN of LIVE STOCK in each ELECTORAL DISTRICT of the COLONY, for the Year ending 31st March, 1884.

Name of Electoral District.	No. of Stockholders.		Descripti	on of Stock.	•	Totals.
	Siockholders.	Horses.	Horned Cattle.	Sheep.	Pigs.	
	· 1		i i	`		
		No.	No.	No.	No.	No.
Albury	257	1,877	5,875	86,280	888	
Argyle	1,105	8,576	30,100	320,809	3,886	94,920
Balmain	25	63	48	320,009	3,000	363,371
, Miscellaneous		663	900	3,270	341	157
Balranald	334	8,538	18,468		1 0 1	5,183 3,382,924
The Bogan	681	8,255	35,886	3,354,975	943	3,302,924
Bourke	286	11,057	98,804	1,971,472	1,317	2,016,930
Braidwood	435	3,449	25,087	5,013,937	1,909	5,125,707
Burrowa	348	3,449 2,431	4,985	39,361	1,375	69,272
" Miscellaneous	340	2,431 25		270,675	1,811	279,902
Camden (Camden)	400	2,652	40	9,690		65
" (Campbelltown)	159	989	9,209		2,128	23,679
" (Berrima)	770		3,191	2,823	521	7,524
,, (Picton)	266	3,654	30,943	18,752	4,975	5 <sup>8</sup> ,324
anterbury		1,594	8,698	4,675	1,877	16,844
" Miscellaneous	75 <sup>1</sup>	1,690	1,638	728	1,780	5,836
arcoar	960	673	481	76 .	88	1,318
he Clarence	608	6,261	11,559	486,290	3,033	507,143
Central Cumberland		4,211	14,631	127	1,539	20,508
/T:	510	1,538	2,490	522	1,756	6,306
75 - 75 - 1	241	1,268	2,820	2,898	559	7,545
7 7 7 7	37	68	75	13	41	197
,, Miscellaneous	•••••	144	71	.,	33	248
", (Ryde)	351	640	683	124	791	. 2,238
Ourham	622	4,940	30,974	2,234	7,602	45,750
den	1,096	6,282	61,811	6,175	17,234	91,502
orbes	412	3,846	7,859	981,530	1,112	994,347
he Glebe	4	. 16	12	••••		. 28
", Miscellaneous		830	198			1,028
len Innes	419	4,277	54,080	203,379	1,707	263,443
loucester	. 443	2,626	28,703	980	4,412	36,721
oulburn	53	160	197	6	67	430
rafton	569	4,752	43,642	1,216	2,162	51,772
renfell	471	3,7¢3	5,598	914,538	1,307	925,146
undagai	525	6,063	18,700	583,457	2,183	610,403
unnedah	329	5,882	24,004	1,194,501	1,178	1,225,565
he Gwydir	508	11,968	161,866	1,303,294	1,500	1,478,628
artley	405	2,729	10,087	57,200	2,388	72,404
he Hastings and Manning	1,088	5,731	24,814	629	9,294	40,468
he Hawkesbury	649	3,855	6,131	2,269	3,868	16,123
he Hume	930	11,015	35,410	1,417,021	3,027	1,466,473
he Hunter	459	2,912	10,852	4,307	2,516	20,587
					-50	-,5-1

Five not at work; one opening out new mine; one merely exposed; one only worked one day a week; one not yet commenced operations; one opening up seams; and one, work in course of preparation.
 Five Mines not worked.

### LIVE STOCK—continued.

Name of Electoral District.	No. of Stockholders.		Descriptio	on of Stock.		Totals.
	Stockholders.	Horses.	Horned Cattle.	Sheep.	Pigs.	
		No.	No.	No.	No.	No.
The Upper Hunter	954	10,413	63,288	757,688	2,557	833,946
Illawarra		2,041	15,255	836	5,868	24,003
Inverell		4,657	19,514	383,898	2,594	410,663
Kiama	,	2,481	24,961	673	10,403	38,518
The Macleay	575 、 900	5,684	30,989	527	4,948	42,148
East Macquarie	538		6,928	136,173	1,702	
West Macquarie	53° 426	3,356			1 '' 1	148,159
East Maitland	214	3,003	6,714	95,285	1,357	106,359
West Meitland	, ,	1,246	3,406	3,216	1,029	8,897
West Maitland	70 .	·275	281	4	150	710
Molong	772	5,388	7,910	298,825	2,829	314,952
Monaro	967	11,592	49,423	1,065,372	2,123	1,128,510
Morpeth	420	3,292	6,396	437	2,370	12,495
Mudgee	1,045	6,617	16,513	247,181	3,782	274,093
The Murray	560	5,753	8,619	1,866,331	1,455	1,882,158
The Murrumbidgee	1,193	13,386	30,638	3,950,274	3,070	3,997,368
The Namoi	409	5,845	43,247	1,041,622	1,260	1,091,974
The Nepean	5 <sup>2</sup> 5	2,543	6,524	12,414	1,605	23,086
Newcastle	34	397	85r	357	498	2,103
New England	933	7,836	64,677	945,252	3,362	1,021,127
Newtown	. 29	114	200		17	340
" Miscellaneous		900	322	6	3	1,231
Northumberland	202	966	2,749	235	1,005	4:955
Orange	595	4,103	7,226	69,952	2,048	83,329
Paddington	180	438	623	16	228	1,305
Miscellaneous		918	397		. 2	1,317
Patrick's Plains	567	5,441	36,046	76,602	4,540	122,620
Queanbeyan	506	4,135	13,593	366,670	1,177	385,575
Redfern	230	686		300,070	600	
, Miscellaneous	_		559	. 2	1 1	1,856
The Richmond	1,267	1,424 10,141	445	17	94	1,980
Shoalhaven			157,057	1,598	2,547	171,343
St. Leonards	998 261	4,882	35,503	2,521	13,175	56,081
		557	931	303	457	2,248
Miscellaneous	•••	216	80	I	4	301
East Sydney	•••••					•••••••••••
Miscellaneous	····	. 1,471	195		11	1,677
South Sydney		•••••		••• · · · · · ·		••••••
,, Miscellaneous	••••	1,570	117	•••••		· 1,687
West Sydney	4	8	10	********		18
", Miscellaneous		1,965	190	28		2,183
Tamworth	747	7,607	27,603	<b>6</b> 94,236	3,259	732,705
Tenterfield	342	3,337	44,343	146,443	1,247	195,370
Tumut	567	4,433	24,621	281,822	1,860	312,736
Wellington	469	2,755	3,880	219,049	1,340	227,024
Wentworth	216	8,116	21,396	2,479,684	787	2,509.983
Wollombi	644	3,053	10,437	356	3,658	17,504
Yass Plains	636	4,941	11,189	411,112	2,207	429,449
Young	751	5,076	9,269	601,232	2,624	618,201
Total	38,257	326,964	1,646,753	34,418,488	189,050	36,581,255
,			1		} .	
	٠.		1 .	*	į l	

No. 122.—DECENNIAL RETURN of LIVE STOCK in the Colony.

Year ended 31 March.	Horses.	Horned Cattle.	Sheep.	Pigs.	Year ended 31 March.	Horses.	Horned Cattle.	Sheep.	Pigs.
	No.	No.	No.	No.		No.	No.	No.	No.
1875	346,691	2,856,699	22,872,882	219,958	1880	360,038	2,914,210	29,043,392	256,026
1876	357,696	3,134,086	24,382,536	199,950	1881	39 <sup>8,</sup> 577	2,597,348	32,403,082	312,113
1877	366,703	3,131,013	24,503,388	173,604	1882	346,931	2,180,896	33,062,854	213,916
1878	328,150	2,746,385	20,962,244	191,677	1883	328,026	1,859,985	31,796,308	154,815
1879	336,468	2,771,583	23,967,053	220,320	1884	326,964	1,646,753	34,418,488	189,050

# STATISTICS—1883.

AGRICULTURE.

No. 123.—ABSTRACT RETURN of AGRICULTURE for the Year ending 31st March, 1884, showing the Number of Holders of Land of 1 acre and upwards, the extent of Holdings, distinguishing Freeholds from Leaseholds (exclusive of lands leased from the Crown), together with the Acreage under the different kinds of Crops, and the Produce thereof in each Electoral District of the Colony.

										Cr	ops. ,															•		Pro	duce.								
				-							Sugar	cane.	Wheat,		Oats, Barley, &c., for Green le.				s in														ay.		Vines.		
rear ended 31 March.	Wheat.	Maize.	Barley.	Oats.	Couron.	Millet.	Potatoes.	Tobacco.	Hops.	Sorghum and Imphee	Productive.	Unproductive.	Sown Grasses, Oats, and Barley for Hay.		Sown Grasses, Oats, Sorghum, &c., &c., fo Food for Cattle.	Gardens and Orchards	Orangeries.	All other in Crop.	Total Number of Acres in Crop.	Wheat.	Maize.	Barley.	Oats.	Cotton.	Rye.	Millet.	Potatoes.	Tobacco.	Hops.	Arrowroot.	Sorghum and Imphee (Grain).	Sugar.	Wheat, Barley, Oats, and Sown Grasses for Hay.	Wine.	Brandy.	Fruit for Table use.	Oranges
	acres	acres	1 1	acres	1	1	acres	1	1 1	) 1	acres	acres	acres	acres	acres	acres	acrs	acres		bush.	bush.	bush.	bush.	tbs.	bush.	bush.	tons	ewt.	ibs.	tbs.	ewt.	الله الله الله الله الله الله الله الله	tons	galls.	galls.	tons	No.
- 1	.669113 .336093	· <del>-</del>	1 -1	-1		- 1	13604 13805		) [	1 1	4087 3653 <del>3</del>	-1	68087 <del>3</del> 77125 <del>1</del>	"	- 1	•	i i	3012 <u>1</u> 2766	464957	[] .	ł		3 293135 3 352966	l .	17336	3661	38564 41203	6069 4098	100	29760 46787	•	15355648	93440			6791	
	45608			٦,	1		14171		1 1	1 1	3524	32313	1	1 1	-1	_	1 1	- 1	451138 <del>3</del> 513840	2391979	1		1	i .	11756 22277	2593 4400	1	1	::	86458		11056136 10523520	159660	831749			
78 1	766863	105510	5055	18580 <u>1</u> .	1	1 1	13862	-	1 1	1 1	33313			1 1	- 1			-1	546556	2445507			358853	i .	19184	l				83554		16883328	154076	1		1 -	
. !	33252 <u>1</u>	_	i I	- 1	. 1302	254	16724	835	27	471	29493	4489]	.040953	4237 <del>]</del>	60249}	180173	4287	10083	613642	3439326	4420580	132072	447912		22563	5023	53590	7932 <del>]</del>		47484	1735	18278736	172406	684733	2540	1102	3398
	33368}		1 1	- 1		1	19271		-	1 1	36751	41028	-					- 1	635641	3613266				i	16873		622273	1 -		38531	395	17229296	162763	733576	4186 <u>1</u>	1017}	2763
- 1	53137 <del>3</del> 21887 <del>3</del>		]	-		1 "	19095 15943	]	ļ	1 1	44651	6506 <del>1</del> 1	-				1 1		710337}	3717355					16814			19469	1	33865		16352336	174195		1	1579}	1.
- 1	1	118180	1 1	7	1		14462	1 1		1 1	- 1	- 1			- 1		1 1		645068 733582#	3405966 4042395	ĺ		1 .	1	14677 <u>1</u> 17380 <u>1</u>		44323 434603	18311 <u>}</u> 17540 <u>}</u>	1	14412 16034		17813376 11650688	198531 242921		l .	1102} 1440}	
84 2	89757	123634 <u>}</u>	5081	17810 <u>}</u> .	. 1140	2843	14953	₹ 1785g	43	64	7583				-	-		- 1	789082 <del>1</del>	1	1		1		16274		1	20006 <u>1</u>			_	35220640	229242	1		1377	1
	l				l	1 .		<u>                                     </u>									<u> </u>	J		[					<u> </u>		<u> </u>	<u> </u>	<u> </u>			, ,		<u> </u>		<u>.</u>	-
				,										N	UMBER	of Oc	CUPIE	RS OF	LAND, V	vітн <b>Е</b> хтв	ENT OF H	OLDING	s, &c.,	&c.											. `		
				•						r end March		(exclu	umber piers of ding the ral purp	ose for		Tota H	l Exte folding	ent of gs.	I	Exter Land in Cu	nt of altivation		enclos	ent of ed bu ltivati	Land t not in ion.			nt of La enclosed			•	,					
										1875			35,131	1			acres			acr 464,			. 6	acres				acres 580,213									
						:		1		1876			36,984	Ł	-	13,	525,49	97		451,	138		7,	,771,0	68 <u>3</u>		5,	303,289									
										1877 1878			39,639 40,329				,210,79 ,435,89			513,8 546,8				,020,9 ,792,6				675,987§ 096,720	ł								
			•							1879 1880			37,887				471,59		•	613,6	642 <del>]</del>		15,	,903,8	031/2		4,9	954,150	_		ı						
					•				:	1881			39,918 40,802				721,60 873,49	-		635,6 710,8				,578,3 ,437,9				507,573 <b>3</b> 725,2473									
										1882 1883			39,354 39,760				692,20 714,3	_		645,0 733,5				,998,4 ,977,0				048,655 <u>3</u> 003,7193	-								
										1884			40,79				352,99	-		789,0	-			241,0	-			322,906 <u>1</u>									

AGRICULTURE—continued.

### AGRICULTURE—continued.

### HOLDINGS OF VARIOUS SIZES.

No. 125.—RETURN showing the number of Holders of Land of various sized holdings of not less than one Acre in extent, with the Acreage under Crop, the Area enclosed but not in cultivation, and the Area unenclosed, in the Year ending 31st March, 1884.

•	Holding	s of various siz	es.		Number	E	extent of Holding	g.	A	creage under Crop	),	Acreage en	closed but not in	cultivation.	Ac	reage unenclo	osed.
	Holdings of various sizes.  Tom I to 5 acres  6 15  16 30  31 50  51 100  101 200  201 300  301 400  401 500  501 600  601 700  701 800  801 900  901 1,000  1,501 2,000  1,501 2,000  3,001 4,000  4,001 5,000  5,001 7,500  7,501 10,000			of Holders.	Freehold.	Leasehold.	Total.	Freehold.	Leasehold.	Total.	Freehold.	Leasehold.	Total.	Freehold.	Leasehold.	Total.	
										.			]			1	<del> </del>
$\mathbf{From}$	ı (	to 5 acre	es		2,968	6,427	2,2304	8,6574	4704ء2	1,022	3,4924	3,593½	1,1383	4,7324	363 <del>1</del>	69}	4323
	6	15	•••		2,177	14,059	7,301	21,360	5,241	3,560½	8,8012	7,819	3,589 <del>½</del>	11,4082	999	151	1,150
	16	30	•••		2,243	26,9374	26,407 <del>1</del>	53,344 <sup>1</sup> / <sub>2</sub>	9,635 <del>1</del>	14,836½	24,471 <del>3</del>	15,4981	11,1953	26,6941	1,803½	375	2,1781
	31	50	•••		4,924	150,083½	55,823	205,9061	29,7663	24,9803	4747ء 54ء ع	82,3473	27,555 <sup>1</sup> / <sub>4</sub>	109,903	37,969	3,287	41,256
	51	100			6,395	378,8154	136,8183	515,634	63,149 <del>3</del>	43,3231	106,4734	225,0844	85,683½	310,7673	90,5814	7,8113	98,393
	101	200	•••		6,608	823,959	182,622	1,006,581	106,6713	38,782	145,453 <sup>2</sup>	525,463½	130,114	655,5773	191,8234	13,726	205,5493
	201	300	•••		3,299	711,710	126,8193	838,5293	71,673}	20,9441	92,6174	474,389}	95,506½	569,896	165,647	10,369	176,016
	301	400		•	2,670	836,5034	100,7281	937,2313	59,798 <del>1</del>	11,536½	\$334 و 71	579,7384	81,278	661,016	196,966	7,914	204,8803
	401	500	•••		1,439	595,0031	64,737	659,7401	38,338¾	6,9751	45,314	428,4604	50,594 <del>3</del>	479,055	128,2044	7,167	135,3714
	501	600	•••		982	498,887	51,864½	550,7511	24,200	2,596計	26,796 <del>1</del>	362,5923	39,9371	402,5294	112,0942	9,331	121,4251
	бот	700	•••		2,311	1,407,185½	80,535½	1,487,721	33,546	3,933½	37,4792	939,8411	65,301	1,005,1421	433,798	11,301	445,099
	70İ	800	• • •		527	351,328½	49,985½	401,314	15,1174	2,574 <del>3</del>	17,692	272,4724	38,778 <del>3</del>	311,251	63,739	8,632	72,371
	801	900			367 `	280,4711	36,731	317,2021	10,300	2,990⅓	13,2901	220,5622	29,539 <del>1</del>	250,102	49,609	4,201	53,810
	901	1,000			405	343,248	50,534	393,782	14,624½	1,787	16,4112	271,8421	40,744	312,586½	56,781	8,003	64,784
	1,001	1,500			1,094	1,211,6363	145,2584	1,356,895	32,061	2,9953	35,0563	960,8384	119,368}	1,080,2063	218,7371	22,894	241,631½
	1,501	2,000	•••		573	927,3731	118,906½	1,046,280	18,877	1,3404	20,2171	770,923 4	91,8011	862,7251	137,5723	25,764 <del>3</del>	163,337½
	2,001	3,000			547	1,196,264	145,324	1,341,588	17,5423	749	18,291 <del>3</del>	1,014,6342	107,472	1,122,1063	164,086}	37,103	201,189\frac{1}{2}
	3,001	4,000			251	782,010½	95,536	877,546½	7,1954	551	7,746 <del>1</del>	672,0874	82,408	754,495‡	102,728	12,577	115,305
	4,001	5,000	•••		165	675,1113	94,561	769,672 <del>3</del>	5,410	999	6,409	558,1074	66,924	625,0313	81,594	26,638	108,232
	5,001	7,500	•••		218	1,217,2543	127,015	. 1,344,2693	7,0721	279	7,3513	1,023,756	101,476 ·	1,125,232	186,4264	25,260	211,6861
	7,501	10,000	•••		159	1,269,9363	125,766	1,395,7023	5,7174	42	5,7594	1,065,616½	91,499	1,157,115½	198,603	34,225	232,828
1	10,001	15,000	•••		124	1,413,6443	97,260	1,510,9043	`4,568 <del>}</del>	51	4,619 <del>3</del>	1,201,0462	62,209	1,263,255½	208,029	35,000	243,029
. 1	15,001	20,000	•••		83	1,332,8471	126,134	1,458,981½	. 3,128½	33	3,161½	1,173,1532	106,325	1,279,4781	156,5653	19,776	176,3411
. 2	20,001	30,000	•••		85	1,962,861½	177,533	.2,140,3941	7,7761	9	7,785±	1,755,2734	102,612	1,857,8854	199,812	74,912	274,724
3	30,001	40,000	•••		56	1,776,678}	121,346	1,898,024½	. 1,699¾	200	1,8993	1,401,647	105,066	1,506,7133	373,331	16,080	389,411
,	40 <b>.</b> 001 a	nd upwards	•••	•••	123	9,547,213	1,297,769	10,844,982	6,3624	46	6,4084	8,740,7123	<b>75</b> 5,3 <sup>88</sup>	9,496,100%	800,138	542,335	1,342,473
		General To	otal		40,793	29,707,4514	3,645,546	33,352,998	601,9441	187,1384	789,082}	24,747,503	2,493,505½	27,241,008	4,358,0034	964,903	5,322,906

## PART VII.

# MISCELLANEOUS.

## CONTENTS.

Number		
Number of		_
Return.		Page.
126	Public Works	o <del>k</del> o
127	Meteorology—Abstract of Observations taken at Sydney Observations in the Veer 1999	272
128	Readings of Earth Thermometers at Sydney Observatory in the Year 1883  Mean Townsortune of each March 181	311
129	Mean Temperature of each Month in the Years 1856 to 1883 at Sydney	312
130		312
131	Transactions in Real and Leasehold Estates—(Decennial Return)	313
132	Transactions in Real and Leasehold Estates—(Decennial Return)  Mortgages on Land—(Decennial Return)  Discharges of Mortgages on Land and Converges on Land	320
133		321
134	Troporable Trens on Wood—Mollowares on Live Stock—(Hecening) Detumn	321
135	Discharges of Mortgages on Live Stock—(December Return)	321
136		321
137	Transactions under "Real Property Act"—(Decennial Return)	322
138	Dealings registered under "Real Property Act" (1876 to 1883)	322
139	1 Olown Grants registered under " Real Property Act" (December Detect)	322
140	Civil Justice—Business of the Supreme and Circuit Courts, and Divorce and Matrimonial	322
	Causes Court	000
141	Cases tried in Supreme and Circuit Counts	323
142	(December 1 Detumn)	323
143	Uases tried in the District Courts	323
144	Fees received by the Master in Equity and the Prothonotary of the Supreme Court—	324
	(Decennial Return)	າດະ
145	Intestate Estates—(Decennial Return)	325
146	Insolvencies—(Decennial Return)	325
147	Miners' Rights, Mineral and Business Licenses	326
148	Intestate Estates—(Decennial Return) Insolvencies—(Decennial Return) Miners' Rights, Mineral and Business Licenses Gold-mining Machinery—Number and Description of Machinery employed in Quartz	326
		327
149	" Number and Description of Machinery employed in Allowial	041
	Winne	. 290
150	Publicans' Licenses	$\frac{328}{328}$
151	Permanent Military Tongo	$\begin{array}{c} 328 \\ 329 \end{array}$
152	Volunteer Force	$\frac{329}{329}$
153	Naval Brigade	32 <b>9</b> 331
154	Artillery Guns	331
155	Volunteer Force  Naval Brigade  Artillery Guns  Electors and Voters for Members to serve in the Legislative Assembly at last General Election	оот
	Election Election	332
156	Electors and Voters for Aldermen to serve in Boroughs and Municipal Districts	333
157	V accination	334
158	Land Sales in the Old Settled Counties and the Pastoral Districts	335
159	"——(Decennial Return)	338
160	" Conditionally Sold—(From 1862 to 1883)	338
161	" Set apart for Public Purposes	339
162	" Set apart for Public Purposes	339
163	remaining portion of the Colony	340
164	Return showing the Land alienated in virtue of Volunteer Land Orders from 1870 to	りがひ
	1883 inclusive	341
165	Revenue from Lands and Gold-fields	$\frac{341}{345}$
166	Lands Leased for Pastoral Purnoses—(Deconnic) Potum	346
	December Resulting	010

### PUBLIC WORKS.

No. 126.—GENERAL RETURN of all Railways, Electric Telegraphs, Roads, Bridges, Buildings, &c., &c., carried on during the Year 1883.

Work, and where situated.	,	Whether Constructing or under Repair.	Estimated Expense.	Fund from which the Expense is defrayed.	When Com- menced.	Whether Finished or Unfinished.	If Finished, actual amount of Expenditure.	If Unfinished, amount of Expenditure to 31 December, 1883.	Amount expended in 1883.	Amount expended for Furniture in 1883.	Remarks.
RAILWAYS.		,						,		{	•
Lines open for Traffic.						(	£ s. d.	£ s. d.	£ s. d.	£ s. d.	
Trunk Line—						773			-6	j	
Darling Harbour Branch	•••	Under repairs and	į		1850	Finished	1 1/2 . 0 1	••••	7,611 7 3	1	
Tramway, Pitt-street			••••••	11 1	1859		4,878 7 1	*** *** ***		1 .	
Sydney to Granville	· ` ···	,,	************		1850	,,	1,210,542 9 11		127,921 13 9		
Great Southern Line-									•		
Granville to Liverpool		.] ,,		11 1	1855	,,	157,892 12 10	*******	984 0 5		
Liverpool to Campbelltown		,,		11	1857	l	141,944 10 0	***************************************	1,611 13 5		
Campbelltown to Menangle		,,		]	1859	,,	83,871 1 1				
Menangle to Picton		,,		44   \infty	,,		335,791 15 9		170 10 4		
Picton to Goulburn		,,		11 20 1 1	1862	,,	1,097,417 7 7		20,592 13 0		
Goulburn to Yass		1 "		1 1 1 1 1 1 1 1 1 1 1 1 1 1 1 1 1 1 1 1	1873	,,	439,812 19 5		1,131 9 3	}	
Yass to Cootamundra		,,		669,090 15,386,172 316,055,263	,,	1	547,256 14 3		6,147 13 7	i	
Cootamundra to North Wagga Wagga		1 "	***************************************	669,090 15,386,172 £16,055,263	,,	,,	389,486 4 0		12,700 4 11		
North Wagga Wagga to Albury		1 "		1 68 1 33 1	1877		799,118 19 7		5,214 17 10		
4 11 177 187		· ·		1 0 0 0	1882		78,055 5 6		67,942 11 2		
T		1	*****	1 5 5	1879		352,810 11 10		2,888 15 2		,
l		1 "		11 .48	1880		580,196 11 10		17,898 15 6		
Narranderra to Hay	• •••	. ,,	***************************************	11 : : 1	1000	" "	300,190 11 10		-7,090 -3	,	
Great Western Line—		-				d		1			
Granville to Penrith		. ,,			1858	,,	425,989 19 11		19,822 15 10		
Penrith to Bathurst		_ "		: :	1862		2,045,990 7 10		31,144 15 4		
Bathurst to Orange		,,,,,,,,,,,,,,,,,,,,,,,,,,,,,,,,,,,,,,,	,,,,,,,,,,,,,,,,,,,,,,,,,,,,,,,,,,,,,,,	11 1	1873		380,379 4 5	.,,	2,415 4 11		
Orange to Wellington				11	1877		433,933 13 11		3,801 0 0		
Wellington to Dubbo		1 "		]  : :	1878	,,	230,074 10 8		2,887 4 0		
Windsor and Richmond		, ,,		1) 1	1862	,,	165,363 17 6		7,813 1 2	1	· ·
Williago and Mormond	•	] " …		11		"	0,00		"	1	
Great Northern Line—						1				1	
Newcastle to West Maitland		.i ,,		11.	1853	,,	626,123 13 4	•••	18,962 19 3		
Morpeth Branch		,,		11	1862	,,	57,602 0 11		168 6 11	1	
West Maitland to Singleton		1 "		Revenue	1858	,,	346,871 7 1		2,360 8 6	1	
Singleton to Murrurundi		1 "		11 👸 🥇	1867	1	733,637 12 9		821 19 10		
Murrurundi to Tamworth				] 5	1873	,,	449,834 15 1		246 13 10		
m v TT 13		1 "			1879	,,	941,063 16 6	***************************************	30,249 5 5		
777		1		11 1 1	1878	", …	247,460 2 6		1,402 19 8		
				g	1880	1 "	310,293 10 9		8,639 16 8		
Gunnedah to Narrabri	•••	,,		ig	1	,,	320,293 20 9		-,-37 -7		
Rolling Stock—				Consolidated Loans				1	1	1	•
South and West		.,		ns us	1850	j "	1,732,419 14 8		209,797 19 10	] .	
Windsor and Richmond				1183	18Ğ2			****			<b>.</b> }
Northern					1853	,,			73,924 14 9	1	
TO the store of		1 "		11	1859	,,	1,712 12 3		7372.1		
Tramway, Fitt-street	•••	,,		11		" "	-,,3 3		1		
Machinery-			ŀ	1 i				ł			
South and West		. ,,			1850	,,	78,017 15 4		15,573 18 10	1	
78.7 4.7		1 "	1		1853	1 "			3,043 8 7	l .	
North	•••	. ,, ,,,	4	ti l	. 1000	. ,,	/1930 2 0		, J;-TJ - /	-	•

Furniture— South and West	<b>"</b>		2,715 15 1 845 15 8	
EXTENSIONS NOT OPENED FOR TRAFFIC.		[18] 6) H. (1)	0.5.10	
Dubbo to vicinity of Bourke Wallerawang to Mudgee Uralla to Glen Innes Glen Innes to Tenterfield Narrandera to Jerilderie Sydney to Wollongong and Kiama Goulburn to Cooma Cootamundra to Gundagai Murrumburrah to Blayney Orange to near Forbes Homebush to Waratah North Shore to S. and N. Junction Railway Trial Surveys on Lines not sanctioned	Constructing	1880   Unfinished	806,378 0 3 793,606 19 4 556,580 0 10 173,440 9 7 171,767 11 2 209,250 8 2 174,095 18 8 7,964 2 0 79,623 5 3 9,154 6 10 80,780 0 8 677 0 5 69,882 6 4	381,199
TRAMWAYS.  Lines open for Traffic.		العبدا ما		
Railway Station to Circular Quay Liverpool-street to Coogee Darlinghurst Junction to Waverley and Woollahra Crown-street Junction to Cleveland-street Campbelltown to Camden Newtown (Glebe Junction) to Marrickville Railway Station Junction to Glebe Point and Forest Lodge.	Under repairs and construction.  """""""""""""""""""""""""""""""""""	1   1879 Finished   1880   7.252   1880   7.252   1881   7.252   18	59,086 4 10	17,420 16 1 28,814 10 1 3,806 8 3 19 12 9 5,819 12 11 4,598 13 2 11,595 10 3
Railway Station Junction to Botany	,	Hill   1879 ,   1879 ,	75,847 17 9 16,449 18 7 128,676 17 7 3,977 1 0 2,046 19 6 43,074 3 6	4,5 <sup>8</sup> 5 7 7 16,176 7 8 28,840 2 7 1,754 9 11 
EXTENSIONS NOT OPENED FOR TRAFFIC.		1 1 1 2 2 3 3 3 3 3 3 3 3 3 3 3 3 3 3 3		
Circular Quay to Kent-street	Constructing		99,567 10 7 276 1 10 297 3 7 	99,211 12 5 
		Total Tramways	579,439 7 2 104,685 19 5	238,835 18 7
		Grand Totals	16,634,702 18 10 3,237,886 8 11	2,649,893 7 9 764 2 6

No. 126 (continued).—RETURN of	Public	Works—continued.
--------------------------------	--------	------------------

			<u> </u>						l î	
Work, and where situated.	Whether Constructing or under Repair.	Expense. th	roin which		Whether Finished or Unfinished.	If Finished, actual amount of Expenditure.	If Unfinished, amount of Expenditure to 31 December, 1883.	Amount expended in 1883.	Amount expended for Furniture in 1883.	Remarks.
TELEGRAPHS.		i i i i i i i i i i i i i i i i i i i		. ]		£ s. d.	£ s. d.	£ s. d.		
70 11 / 777 70 1	. Constructing	5	٠,	882	Finished	4,500 9 6			! !	
	1		^	,,		942 13 9		4,443 2 0. 856 3 3	1	
Cannonbar to Lawson's and Girilambone	1 "			1883		523 17 4	•••••	523 17 4	i i	
Werris Creek to Armidale	1 "			·	., .	911 7 2	***************************************	911 7 2	[	
West Maitland to Gloucester	1 "		§	,,	" "	5,850 9 2	***************************************	5,850 9 2	.	
Redfern to Goulburn	1 "		ږ	,,	" …	1,549 8 10		1,549 8 10	•	
Werris Creek to Singleton	1 " i	•••••	£100,000.	,,	" ••••	130 2 0		130 2 0	i l	
Bega to Wolumla	. ,,	• • • • • • • • • • • • • • • • • • • •		,,,	,,	121 16 3		121 16 3		
Fernmount to Boat Harbour	. "		12,	,,	, ,,	139 1 7	****************	139 1 7		
Blacktown to Richmond	. ,,	•••••		,,	" …	Ž,	***************************************	2,485 11 5		_
Nevertire to Nyngan	. ,,		<u>چ</u>	,,	» •••·		*****************	360 10 4	1	
Rocky Mouth to Chatsworth and Harwood	1 "	······	T. 1	" …	,,	360 10 4 1,060 3 3	*******************		,	
Sydney to Wallerawang	1 "	•••••	Vict., No.	,,	,,	1,060 <u>3</u> 3	***************	1,060 3 3	)	
Dubbo to Nyngan	1			,,	"	329 12 6		329 12 6	l i	
Wellington to Dubbo	1 ''	•••••	4	,,	,,	769 14 9		769 14 9		
Temora to Barmedman	. ,,			,,	,,			994 13 10	]	
Newcastle to Pelican Flat and Cooranbong	. ,,		Loans,	,,	,,	994 13 10 43 8 6		43 8 6		
Belmont to Pelican Flat	. ,,		Õ	,,	,,			970 13 5		
Kynumboon to Brunswick River Heads	. ,,	•••••	. H	j, ···	,,	970 13 5		121 13 0		
Wollongong to Dapto	. ,,		- 11	,,	,, •••	121 13 0	ł	295 17 0	1 1	
Mogo to Tomakin	. ,,,,,,,,,,,,,,,,,,,,,,,,,,,,,,,,,,,,,		11	,,	,,	295 17 0		105 14 11		
Albury to Wodonga Bridge	. ,,	D	Ĺ	" "	,,	105 14 11	•••	105 14 11	1	
Extensions along Railway Lines		1		-00-	TV:i-li-a-i		•••••	5,001 2 11		_
City Extensions (Telegraph and Telephone)	Constructing		9 jr		Finished Unfinished	5,001 2 11	4 505 5 2			
Booligal to Wilcannia	. ,,	•••••	. i		l		4,5 <sup>2</sup> 7 5 3 2,64 <sup>2</sup> 5 0	55 <sup>2</sup> 3 3 2,642 5 0	-	
Capertee to Rylstone and Mudgee	. , ,			1883	,,	••••••	1,060 3 0	1,060 3 0		
Nyngan to Nymagee	. , ,,		44 Vict., £100,000.	,,	,,	••••••	1,039 11 3	1,039 11 3	i	
Sydney to Milton	. ,		∞° 2°	,,	. " …	***************************************		55 11 0		
Paterson to Gresford	,	•••••	1 BB	,, •••	,,		55 II O 645 5 II	645 5 11		
. Castle Hill to Wollombi and Callan Park	1		Loans, No. 12,	,,	. ,,		92 10 3	92 10 3	-[	
Albury to Jindera	, ,	را		,,	,,	••••••	92 10 3	92 10 3	1 .	
DO L DO LINE DE LOCA				}		27,916 9 1	10,062 11 8	33,860 0 9		
ROADS AND BRIDGES.	745-int		١,	1822	Unfinished		408,895 0 2	6,627 2 3	-	
Main North Road	a a sa a designa		!  '	٠,			570,879 4 4	6,627 2 3		
" South Road			[ ]	,,	,,		479,727 12 9	11,244 2 10	1	
West Road		•••••	ļļ,	1866	,,,		155,801 18 2	10,803 3 5	l	
Grafton via Glen Innes to Inverell				1882		`	155,001 10 2	1,396 19 9	1	
Grafton Punt Tolls	1			1868	,,	***************************************	93,035 9 7	10,481 18 3	1	
Armidale to Maryland			;	1883	,,		575 0 0	575 0 0		
M'Guire's to head Navigation Severn				1881	.,	***************************************	344 3 4	200 0 0	1	
Bexhill to Davis' Crossing, Cooper's Creek Coraki, Pelican Plain	.1	••••••		1883	,, ···		150 0 0	150 0 0	1	
				1879	,, ···		2,826 4 5	1,150 19 2	1	
Byangum to Queensland Border Tumbulgum to Queensland Border	1 "		Revenue.	1883	,,	***************************************	565 8 7	565 8 7	1	
1 m m 1 m 1 m	'\ ''			1882	,,	***************	3,429 18 T	1,937 4 10	ł	Ì
ac (3) 1 1 / (D 1 1	1 "			1883	,,	•••••	77 15 4	77 15 4	l	,
all mercentages and the second	1 "		111	1880	,, ···	******************	4,652 7 0	3,227 7 0		
T	1 "		[	1883	,,		1,095 rr 6	1,095 11 6	,	
Lismore to Numbin	"		111	1882	,,	*************	374 11 10	268 17 10		
Lismore to Woodburn	1 "		1	1883	,,	***************************************	1,100 0 0	1,100 0 0		
Lismore to Queensland Border	1 "!		ļ ļ <sub>1</sub>	1875	,,		21,931 5 9	2,608 14 8		
Lismore and Ballina Road to Ballina and Brunswick Road .			[]	1883	,,		96 0 0	96 0 0	l	
Monto, on a Damina around to Datinia and Di and into House	4 20 20	,,,	~1		•					

Lismore to Goolmangar	,	1		) í	[ 1879]	,,		1,196 1 2	0 3 0	,[
Lismore to Wyrallah	11. 11.			1 1	','	,,	*******	1,235 18 6	0 3 0	
Dear man to Thread Diren Woods	221			i i	1883	<i>"</i> , …		27 15 10	27 15 10	
D	•			1	1	"		309 17 6	309 17 6	1
l n° 1914 n	,,	•••	l.	i i	,,,	"		21 17 0	21 17. 0	- 1
Tweed River through Murwillumbah to Lismore and	"	••••		1.	,,	,, •			,	
				1	l i			225 0 0	225 0 0	
	,,	•••	************		,,	,,		108 4 0	108 4 0	İ
Tumbulgum to Terranora	,,		, • • • • • • • • • • • • • • • • • • •		1882	. " ···		389 4 0	327 14 0	
Redbarn to Cowalong	,,				1878	- ,,		1,020 0 9	218 8 3	
Cudgen to Tweed	,,	***		1 1	1876	,,	•••••	1 ' / ' 1	492 5 7	i
Casino to Mount Lindsay	23	•••		1	1070	,,	,			
Casino to Tabulam	,,				1883	,,			484 19 3 1,726 8 6	
Casino towards Tenterfield	,,			1	1882	,,	·		4,685 17 0	1
Casino (road through)	,,	••••	•••••	ļ. ļ	,,,	,,		25,965 5 2		1
Cross Roads, via Casino to Lismore and Ballina	,,	• • • •	,	1 1	1873	,,	*************************	284 15 10 104 0 0		1
Gundarimba Ferry Approaches	,,	• • • •			1883	,,		1 1		
Grafton to Cross Roads towards Casino	,,	• • •	• • • • • • • • • • • • • • • • • • • •		1864	,,	*****************	16,379 3 7	155 7 5 806 q q	
Casino, via Wyrallah to Casino & Ballina Rd., at Chilcott's Wharf	,,				1880	,,		2,219 9 I 4,728 6 0	, , , ,	•
Wardell, via Tuckambil to Lismore and Ballina Road	,,				1875	,,		177	717 14 4	, l
Wardell Mountain Road	,,	••••			1882	,,		1,000 0 0	520 0 0. 12 18 0	
East Wardell to Beach	,,		• • • • • • • • • • • • • • • • • • • •		1883	" …		12 18 0		
Tintenbar to Astonville	,,	•••		[	1882	. ,,	***************************************	450 0 0	432 10 0	j
Tucki Tucki to Gundarimba	,,	••••	••••		1883	,,		149 0 5	149 0 5	1
Woodburn to Wardell	. ,,				1881	<b>,,</b> · ···		534 4 0	327 4 0	
Woodburn to Casino via Coraki and Codrington	,,	•••		1	1879	,,		2,371 11 0	458 18 0	
Woodburn to Selman's	,,			1	1880	,,		2,690 I2 · 6	1,054 18 2	
Swan Bay to Woodburn ,	,,	•••	************	}	1883	,,	***************************************	89 9 0	89 9 0	1
Stockyard Creek to Copmanhurst	,,	•••]			,,	,,		133 0 0	133 0 0	, }
South Grafton to Maclean's	,,			Consoli-	1879	,,	•••••	2,282 8 4	529 13 3	
South Grafton to Nana Creek Gold-fields	,,	•••	,,,,	dated {	1883	,,	**************	799 5 10	799 5 10	
Grafton to Solferino	,,	•••		Revenue.	1874	,,	***************************************	9,219 8 1	458 5 8	i i
North Grafton to Broadwater	,,	•••		100 Chao.	1883	,,	**************	61 10 0	Q1 10 O	
Coutt's Crossing to Nymboida	,,				1881	,,		954 10 10	213 13 0	
Harwood to North Arm Ferry, Clarence River	,,	•••	***********	] [	1883	,,		40 0 0	40 0 0	
Newton Boyd Road to Nymboida	,,		•••••	1	1878	,,	· · · · · · · · · · · · · · · · · · ·	750 5 6	99 17 8	
Newton Boyd Road to Vegetable Creek	,,	إإ			1875	,,		10,778 0 0	2,027 19 3	
Broadwater to Lawrence	,,		•••••		1883	,,	· · · · · · · · · · · · · · · · · · ·	54 0 0	54 0 0	
Fairfield to Pretty Gully	,,				,,	,,		7 7 0	7 7 0	
Yarrowford to Ranger's Valley	,, :	•	• • • • • • • • • • • • • • • • • • • •		1881	,,		791 6 4	99 13 .0	1
Barney Downs to Poverty Point	,,			- 1	1883	,,		56 8 0	5680	1
Lawrence to Tenterfield	. ,,	•••			1864	,,		86,026 18 6	8,027 0 11	
Tenterfield and Grafton Road to Boorook	,,			1	1881	,,		168 4 6	129 2 0	
Tenterfield towards Bonshaw and Clifton	,,			i i	1878	,,		2,941 14 4	250 7 4	
Tenterfield via Glen Lyon to Queensland Border	,,		••••••	1	1883	· ,, · · · ·		76 9 0	76 9 0	1
Glen Innes to Vegetable Creek	,,		•••••	[	1881	,,		2,512 5 11	1,796 16 2	
Vegetable Creek to Tableland	,,				1883	,,		21 0 6	21 0 6	·
Glen Innes to Wellingrove	,,	• • • •		1	1875	,,		3,078 2 9	563 18 <b>3</b>	
Glen Innes to Red Range and Kingsdale	,,			<b>]</b>	1882	,,		442 0 8		
Glen Innes to Wandsworth's & Culvert's, Dunn's & Ellery's Creeks	,,		•••		1883	,,		93 18 0	93 18 0	
Inverell to Vegetable Creek	,,	• • •	••••		1881	,,	*************************	924 8 7	919 18 7	
Inverell to Newstead and Paradise	,,			1	1883	,,		187 1 0	187 1 0	
Inverell to Tingha	,,			]	1880	,,		2,249 10 10	999 19 8	l
Inverell via Bannockburn to Gramen and Yetman	j ",			1	1878	,,		2,359 12 5	676 6 4	İ
Inverell to Gum Flat	,,			[ ] :	1881	,,	***************************************	228 0 0	157 12 0	
Inverell to Reedy Creek	,,			1	1880	j,		468 18 8	21 12 0	
Inverell to Warialda	" "				1877	,,		7,265 14 0	1,470 9 6	·
Tinverell to Queensland Border	,,			[	1878	,,	******	3,239 7 3	674 11 4	
Armidale to Rockvale	,,			H '	1879	,,		803 2 6	128 9 6	İ
Armidale to Johnson's	,,			il I	188í	,,		546 5 2	48 13 6	
Armidale to Inverell	,,		<i></i>	[ <b>]</b> - i	[ 1878	,,		8,641 9 9	1,977 10 7	
	( "	į	l	[	7 ' 1				<u> </u>	
"—————————————————————————————————————										

No.	126	(continued.	)—RETURN	$\mathbf{or}$	Public	Works-	-continued
-----	-----	-------------	----------	---------------	--------	--------	------------

					ç			1		
Work, and where situated.	Whether Constructing or under repair.	Estimated Expense.	Fund from which the expense is defrayed.	When Com- menced.	Whether Finished or Unfinished.	If Finished, actual amount of Expenditure.	If Unfinished, amount of Expenditure to 31 December, 1883.	Amount expended in 1883.	Amount expended for Furniture in 1883.	Remarks.
			, ,				1		, ,	
ROADS AND BRIDGES—continued.				_	l		£ s. d.	£ s. d.		
	Maintenance, repair &	***********		1879	Unfinished		607 15 5	51 12 6	ŀ	{
	construction.		li i	,,	,,		1,310 18 3	169 9 7 337 7 8		<b>f</b>
Bingera to Inverell	•	**********			,,		913 2 7	337 7 8		1
Warialda to Gunyerwaraldia	i "		il I	ı864	,,		64,142 6 1	3,536 15 2	Λ	1
Armidale to Grafton	,, ••• ···	**********		1872	1 )		2,314 1 3	97 8 3	1	
Armidale to Uralla and Walcha Road at Salisbury Plains	,,	***********		1877	"	***************************************	2,882 12 4	61 12 9		ļ
Main North Road at Uralla to Walcha	,,	***********		1879	"	************	5,229 1 4	1,765 11 9		<b>i</b> .
Main North Road at Uralla to Bundarra and Inverell	,,		} [ ]	1883	"	************	1,681 2 9	1,681 2 9	•	1
Uralla to Yarrowick	,, ··· ···	•••••		1874	"	***************************************	20,243 0 4	395 5 0		
Main North Road, Rocky Gully to Bundarra	,, ***	•••••			"		191 8 6	12 0 0		]
Uralla to Ballala	,,		11 1	1881	,,,	*******	32,289 16 8	4,304 14 0		
Manilla via Barraba to Warialda	,,	•••••		1874	,,,	*******	1,610 10 6			
Barraba to Gunnedah	,,	• • • • • • • • • • • • • • • • • • • •		1879	· "	**********	1,010 19 0			
Bingera to Bundarra	,,	• • • • • • • • • • • • • • • • • • • •	11 1	1878	,,	•••••	1,766 10 1			
Cobbedah to Rocky Creek	,,		<u> </u>	1876	,,	**************************************	7,403 19 6	449 11 6	İ	1
Rocky Creek to Moree	,,	•••••	11 1	1881	,,	*************	256 17 4	256 17 4		ł
Moree via Warialda to Yetman	,,		!!	1876	,,	• • • • • • • • • • • • • • • • • • • •	8,189 16 10	1,572 19 2		ţ
Willow-Tree to Narrabri	,,	***********	]] ]	1868	,,	*************	33,475 17 2	1,628 10 3		
	j,			1876	,,		6,887 4 2	1,730 11 4	1	5
	,,		[]	1881	,, 1	*******	675 0 0	302 7 6 848 9 0		
Ivaliabil to Main Cicci				1880	,,		4,448 9 0	848 9 0	ł	ŀ
Narrabri to Bingera	l "	************		1878	,,		1,429 16 0	518 6 0	1	
Bingera to Moree	] "	••••••	11 1	1879	,,	***********	9,311 13 3	1,236 I 2	į.	į
Turrawan to Walgett	I ·			1881	,,	************	1,351 5 7	413 9 1	•	
Walgett to Coonamble	,,	• <u>•</u> - • - • • •	11	1882	1	*******	143 0 0	40 0 0	ì	(
Raleigh Post Office to Fernmount	,,	•••••	<u> </u>	1881	"		4,260 5 2	1,705 19 8		ĺ
Kempsey to Fernmount	,,		Consoli-	1872	,,	****************	50,798 12 2	4,195 7 6	1	1
Kempsey to Grafton and Armidale Road	,,	••••••		1881	'''		1,720 17 4	264 17 8	j	1
Kempsey to Trial Bay	,,	, ,	Revenue.	1	,,			, ,		-
Boat Harbour, Bellinger River, to South Arm	,,	••••••		,,	/ "	•		337 7	į.	·
Fernmount via Never Never to Grafton and Armidale Road	,,	• • • • • • • • • • • • • • • • • • • •		1878	,,		5,584 18 4			į
Boat Harbour to Johnson's Crossing	٠٠٠		li i	1882	,,,	**************	165 5 10		•	1
Fernmount to Grafton	,,	••••		1881	"	***	5,933 10 2	3,982 11 0		1
Belmore River to Forest Land	,, •	*********		1882	"	***************************************	1,324 5 6	65 10 0	ļ.	ŀ
Dondingalong to Sydenham	,,	• • • • • • • • • • • • •	i	,,	,,	••••••	100 0 0	32 0 0	.[	
Bowraville to Congarini	,,			,,	,,		513 10 9	453 10 9	1	
Wingham up Cedar Party Creek	,,	•••		,,	,,	••••••	113 0 0	35 0 0		1
Missiboki to Nambucera Heads	,,			1878	"	•••••	931 19 5	258 12 3		
Port Macquarie to Jones' Island Road	,,	• • • • • • • • • • • • • • • • • • • •	!	1883	,, .		1,450 13 7	1,450 13 7	1	, ,
Port Macquarie to Kempsey	,,	<u>:</u>	i	1864	,,	,	13,863 19 2	770 I 3	1	1
Port Macquarie to Tacking Point	,,	• • • • • • • • • • • • • • • • • • • •	1	1883	,,	´	48 8 o	48 8 0		
Walcha to Great Northern Road	,,	,		1881	,,	*********	2,249 18 2	759 8 0		į
	,, ··· ···			1872	,,	•••••	27,699 10 8	3,101 0 0		
Walcha to Port Macquarie	,,			1881	,,	*	352 15 2	13 10 0	1	
				1880	",		118 12 4	40 3 0		]
Rollands Plains to Barrangarra Wharf		**********		1881	,,		608 6 1i	198 1 0		
Rollands Plains to Glen Esk, Upper Plains		*************		188o	,,		680 19 11	152 4 11	1	Į
Rollands Plains to Yarrowell Falls	,,			1883	",	***************************************	156 3 4	156 3 4		(
Kinchela Creek to Spencer's Creek	,, · · · · · · · · · · · · · · · · · ·	••••••••		1877	",		1,951 11 6	132 3 0	ļ	
East Kempsey to Boggy Creek	,,			1880	i i	***************************************	577 8 7	1	Ì	}
East Kempsey to Sherwood	,,		'		"		1,089 5 9	308 5 9		1
Bowraville to Lumley Argents	,,	••••••		1879	"	****************	838 19 2	308 11 0		
Bowraville to Brokers	,,	••••••		1881	"	***************************************		290 4 3		j
Green Hills to Nelson's, Warneton, Yarrowell to New England Road	,,	• • • • • • • • • • • • • • • • • • • •			,,		453 3 <sup>2</sup> 1,802 7 0	496 12 0		j .
Oakes Plains to Macleay Heads	,,	•••	) (	1877	ا وو ا	•••••••	1,002 / 0	1 490 12 0	ι	

Wauchop to Port Macquarie and New England Road	ı		(		n (	1883	] ,,]		420 5 0	420 5 0	
Wilson's River to Port Macquarie and Walcha Road	,,	•••			i i	1877	,,		1,205 14 0	248 10 11	•
Cundle to Port Macquarie	1			***********		1872	,,	*******	11,523 19 6	1,651 15 0	
Camden Haven Crossing	1 .					1883	,,	•••••	27 I3 O	27 13 0	
Tinonee to Cundle				•••	l i	1876	,,		1,848 18 3	521 9 0	
Upper Camden Haven Road	1	•••			l I	1883	۰۰۰ رو	•••••	67 3 0	67 3 0	
Cundle via Landsdown to Pipeclay Creek	1	•••				1876	,,		1,794 18 8	257 2 4	
Camden Haven to Lawreaton	,				li t	1883	,,	******	62 13 0	62 13 0	
Tinonee and Cundle Road to Clarkin's Crossing, Wollombi River		•••				1876	,,		922 16 6	22 18 0	
Tinonee to Farquer's Inlet	,,					1883	,,		56 3 6	56 3 6	
Tinonee to Wingham	1	•••				1876	,,		733 7 9	116 6 3	
Tinonee and Cundle Road to Wingham		•••				٠	,,	•••	1,566 10 11	271 19 0	
Taree streets	, ,,					1883	,,		208 15 o	208 15 0	
Taree Ferry to Bolmock Road	. ,		•••		-	1882	,,		141 4 6	77 2 6	
Wingham, up left bank Manning River, to Nowendoe	,,	•••				1883	٠٠, ٠٠٠		228 8 o	228 8 0	_
Wingham to Wherrol Flat and Kelvin Grove	,,					1876	′ ,,	•••••	993 O I	165 17 2	-
Wingham and Wherrol Flat to Bobbin Flat	. ,,	• • • •	•••	• • • • • • • • • • • • • • • • • • • •		·	,,		793 4 6	148 13 6	
Roads in vicinity Coast Gold-fields, Gloucester	. ,,		•••	• • • • • • • • • • • • • • • • • • • •		1883	,,	• • • • • • • • • • • • • • • • • • • •	2,899 15 4	2,899 15 4	
Burril Creek to Wingham and Black Flat	. ,,	,	•••	• • • • • • • • • • • • • • • • • • • •		1876	٠٠٠ وو ٠٠٠		595 0 0	73 10 0	
Killawarra to Wingham and Nowendoe Road	. ,,	•••	• • • •	••••		1883	,,	***************************************	50 0 0	50 0 0	
Taree to North Foster	. ,,	•••		•••••		,,	,,		51 0 0	51 O O	
Moreton's Creek to New England	. ,,		••••			,,,	,,	••••••	31 17 0	31 17 0	
Dumaresq Island Road	. , ,,	•••	• • • •	•••••		1878	,,	· · · · • • · · · · • • • • • • • • • •	355 13 6	62 0 0	
Oxley Island Road	, ,,	•••		• • • • • • • • • • • • • • • • • • • •		1877			652 11 6	29 5 0	
Gloucester to Cobark	. ,,	•••	•••	•••••		1883	,,		200 0 0	200 0 0	
Stroud and Raymond Terrace Road to Bowral wharf						1882			281 10 0	700 70 0	
head Navigation Karnah River	. ,,	. •••	•••	••••••	1	1875		*****************	23,397 12 11	133 19 0   4,263 13 10	
Stroud via Gloucester to Tinonee	1	•••	•••	······································	Consoli-	1883		******	56 0 0	56 0 0	
Bullock wharf to Gloucester and Tinonee Road	Ł	•••			dated	1882	1		497 19 0	154 0 0	
Capeland to Rawden Vale Old Bulladellah Inn to Raymond Terrace Road, a	. ,,	•••			Revenue.	1002	27		497 -9 0	-34 0 0	
School Hill		•••		•••••		1878	,,		447 3 6	82 15 0	
Rawden Vale to Gloucester	. ,,					1882			150 0 0	118 18 5	
Bulladellah to Raymond Terrace and Stroud Road	. ",				l l	1876	,,		2,134 12 9	110 2 6	
Bulladellah to Fosterton	. , ,,	•••			l i	1878	,,		2,087 8 0	208 II 6	
Dungog and Monkerai Road to Stroud	N .	•••				1876	,,		968 12 8	146 3 6	
Paterson to Dungog (Walllarobba Road)					11 1	1882	ور	• • • • • • • • • • • • • • • • • • • •	480 17 1	0 17 6	
Dungog to Stroud and Gloucester Road, at Wisemantle'	8 ,,	•••				1883	j ",	***	784 6 6	784 6 6	
Paterson via Dungog and Monkerai Road, to Stroug	i   i		.							_	
and Gloucester Road, at Langworthy's	. ,,	• • • •	•••	••••		1876	,,	•••••	6,474 I 2	269 7 2	
Dungog to Thalaba and Clarence Town, at Saltwater Creek .	. ,,	•••	•••	•••••		1882	,,	• • • • • • • • • • • • • • • • • • • •	389 19 1	105 7 0	
Dungog to Chichester River	. ,,	•••	•••	***********	]] !	1876	,,	••••••	1,426 0 0	279 5 0	
Dungog and Gloucester Road to Fosterton	. ,,	•:•	•••	•••••	[]	1877	,,		755 0 9	150 0 0	
Dungog and Chichester River Road to Underbank	. ,,	•••		••••	[[	,,	,,		2,713 3 4	627 I 9   410 I 6	
Upper Myall to Bulladellah	٠, ,,	•••	•••			1882	,,	*******	1,689 5 10	T	
Upper Myall to Larry's Flat	. ,,	***	***		}	1879	1	*************	32 O O	176 18 0	
Hickey's Crossing to Worts, Myall River		•••	•		[[	1877	,,	******	833 10 7	57 0 0	
Bandon Grove to Little River Wollombi and Warkworth Road to Colo River	1	•••	•••			1879			3,118 1 1	907 18 0	
Wollombi to Wiseman's Ferry	"	•••		***********		1878			3,197 8 10	443 I I	
Wiseman's Ferry to St. Albans						1872		******	1,531 18 6		
Newport to Laguna	. ,,	•••			li i	1883	,,	*********	280 0 9	53 18 0 280 0 9	
Murray's Run to Main North Road, at Ten-mile Pos	t ",				11 .	1882	,,		283 10 0	43 10 0	
St. Albans, through Wallambine Common, to Mt. Manning .		•••			]	1879			2,732 7 7	729 13 0	
St. Albans, up M'Donald River, to Melon Creek	1	•••			]	1882			349 15 0	52 2 0	
Erina Creek to Tuggerah Beach Lake	1	•••				1881		******	1,003 16 0	338 16 o	
Wollombi to Yango		•••			[ ] [	1879	,,		264 9 6	13 13 6	
Broken Back Gap, via Wyee, to Wyong Creek	1	•••		•••••		1878			3,748 11 11	548 12 0	
Mandolong to Cooranbong wharf	1	•••	•••		[ ]	1880	,,		624 19 0	209 19 0	
Mulbring to Millfield, via Ellalong	. ,,	•••	••••		l) (	1878	,,	***************************************	1,417 1 6	212 16 0	
	1		ı		U,		, ,	· ·	1 '	·	
								•			

No. 126	(continued).—RETU	RN of Public	Works-continued.
TION TWO	(00100010000), xuxx q.		(

Work, and where situated.	Whether Constructing or under Repair.	Estimated Expense.	Fund from which the Expense is defrayed.	When Com- menced.	Whether Finished or Unfinished.	If Finished, actual amount of Expenditure.	If Unfinished, amount of Expenditure to 31 December, 1883.	Amount expended in 1883.	Amount expended for Furniture in 1883.	Remarks,
ROADS AND BRIDGES—continued.				,			£ s. d.	£ s. d.		
	Maintenance, repair, &		) (	1878	Unfinished		1,814 8 6	371 2 6		
Pemberton's to mouth of Popran Creek		***********	i	1883	,,		1 10 0	1 10 0		
ne ( m 'n TE 11' <sup>*</sup>	1		11 1		. "		304 I O	304 I O	Ì	
Bumble Hill to Wyong Creek	1			188o	,,		607 1 6	95 4 6	[	
Bluegum Flat to Chittaway	,,		{   i	1	,,		180 2 0	9 2 0	l.	
Bullock Wharf to head navigation Wollombi River	,,		11 I	1881	,,		200.00	4 2 6		
Bullock Wharf, Wollombi River, to Larry's Flat	,,	***********		1883	[		135 0 0	135 0 0		
Bullock Wharf to Upper Mangrove Creek	,,		l	1879	,,		1,185 14 7	88 12 0	1	
Gosford to Kincumber	,,	**********		,,	,,		861 17 9	183 14 3	1	
Gosford and Maitland Road to Government Reserve,	, ,			"	"			•	į	
Ourimbah Creek	,,	*** (*** :***	[] [	1883	,,		400	4 0 0		
Kincumber to Lloyd's Wharf	"	***********	[]	1882	,,	******	285 I O	44 13 0		
Wyong Creek to Gosford	,,	******	11	1878	,		3,250 10 6	709 13 10		
Upper Wattagan to Cooranbong	,,	•••	l i	1882	,,		726 15 5	597 <sup>1</sup> 5 5	1	
Congewai to Wollombi	,,			1879	,,	*****************	1,061 16 0	58 18 O		
Eastern foot of Dividing Range to Wollombi	,,			1878	,,		2,670 8 2	346 0 6		
Wallsend to Maitland and Gosford Road, at Cooranbong	· ;;	*******	11 1	,,	,,		1,898 14 10	593 2 6		
Main North Road to Greta Cemetery	,,			ı883	,,	*******	31 0 0	31 0 0		
Wickham to Lambton	,,	**********		1881	,,		597 6 10	200 0 0		
Lambton to Charlestown	,,	• • • • • • • • • • • • • • • • • • • •		1883	,,	*** *** *** *** *** ***	74 3 6	74 3 6		
Newcastle to Lake Macquarie Heads	,,	•••••	11 !	1879	,,		2,423 15 4	395 17 0		•
Newcastle and Lake Macquarie (roads in vicinity of)	,,			1881	,,		3,297 8 4	797 8 4		,
Newcastle to Wallsend, &c., to Minmi	,,		•	1873	,,		3,221 14 8	482 19 7	l. 1	
Maitland to Woodford	,,			i883	,,		836 0 9	836 0 9	i	
Woodford Railway Station to Newcastle	,,	••••	Consoli-	1881	,,		139 3 6	74 19 9		
Hamilton to Waratah	,,	•••	dated	. 1883	,,	••••	781 6 o	781 6 o		
Waratah to Maitland	,,		Revenue.	1882	,,		474 3 6	193 15 0	ŀ	
East Maitland via Oakvale to Broken Back Gap	,,		i ivevenue.	1877	,,		5,949 7 2	905 13 5	}	
Mowbray Ford Approaches	,,			1883	,, ·		25 0 0	25 0 0	1	
West Maitland to Dunmore	,,			,,	,,,	*****	128 2 5	128 2 5	İ	
Luskintyre Bridge to Lochinvar Station	,,	•••		1879	,,		357 4 5	68 12 10		
Clarence Town via Glen William to Clarence Town			11 }							
and Dungog	,,		.  •  .	1877	,,	***************************************	576 0 0	42 12 8	, ,	
Clarence Town to Dungog	,,			. ,,	,,	•••••	9,122 13 2	1,558 12 11	, ,	
Clarence Town to Halfway House	,,			,, ,	,,		753 2 9	192 8 5	· 1	
Dunmore Bridge to Scaliam and Clarence Town	,,			,,	,,	• • • • • • • • • • • • • • • • • • • •	3,132 13 5	427 7 0		
Dunmore Bridge to Paterson Punt	,,			1880	,,	••••••	589 10 3	69 12 0		
Paterson and Gresford Road to Clarence Town and Dungog	,,	<b>.</b>	]	1877	,, •••	••••••	4,140 1 1	910 14 7		
Deviation, Upper Paterson	,,	• • • • • • • • • • • • • • • • • • • •		1883		************	239 7 0 917 8 8	239 7 0	]	
Raymond Terrace, Stockton end	,,			1882	,,	***************************************	917 8 8	531 5 4		
Raymond Terrace to Stroud	,,	•••••••		1878	į, ···		11,839 6 6	1,575 10 6	1	
Raymond Terrace, towards Maitland and Morpeth Road	,,			" ···	,,	•••••	i,882 6 8	52 11 1		
Raymond Terrace and Maitland Road to Hunter River	,,	••••••		1883	,,		9 1 3	9 1 3		
Raymond Terrace and Maitland Road to Raymond	Ĭ		j   1			* *	i	004 77 6	ļ i	
Terrace and Morpeth Road	,,	•••••		1880	,,		414 19 4	234 II 6 68 17 4		
Deep Creek to Allandale Railway Station	,,			1878	,, •••		479 12 10			
Main North Road, Harpur's Hill, to Allandale Station	**	•••••	[] []	1879	,, ,	•••••	170 16 0	30 0 0		
Minmi to Woodford	,, `•••	••••••		1878	,,	· · · · · · · · · · · · · · · · · · ·	889 17 11	150 0 0 716 <b>4 1</b>		
Muswellbrook and Mudgee Road to Merriwa	,,	••••	11	1883	,,		716 4 1	/ " 1		
Merriwa to Cassilis	,,	********		.,,	,,		1,156 9 0	· 1,156 9 0		
Muswellbrook to Denman	,,		[	1876	٠,,		2,626 5 4	3/- /		
Muswellbrook to Mudgee	انته من رو		i) [i	1881	. ,,	******	4,641 4 II	1,204 3 2	٠	

To the time time Manager and Madage Road		1		, ) (	[ 1883]	1		165 9 6	165 9 6 ]
Denman to junction Muswellbrook and Mudgee Road	,,		•••••	11 1	1 1	,,		48 11 0	48 11 0
Edinglassie to Bowman's Hill	,,	•••	•••••		,,	,,			
Main North Road, Cliffdale up Dry Creek	,,	•••	•••••	l l		,,		. • •	٠ , ١
North Road, Munnimba Brook to Jerry's Plains Road	,,	•••	• · · · · · · · · · · · · · · · · · · ·	]] ]	1882	,,	******	479 8 11	239 8 11
Aberdeen to Rouchell Brook	,,		• • • • • • • • • • • • • • • • • • • •	] [	],,	,,	*,**************	200 0 0	141 0 0
Scone to Denison Diggings, at Moonan	,,	•••		11 1	1879	,,	••••••	1,700 0 0	340 0 0
Scone and Merriwa Road to Middle Creek	,, •••			11 . 1	1878	,,	· · · · · · · · · · · · · · · · · · ·	420 0 0	70 0 0
Scone to Merriwa	,,			11 1	1877	,,		3,090 io 0	424 5 9
Singleton to Archinals, Dry Creek	,,			11 1	1879	,,		1,065 4 9	85 0 0
1 70 , (11.	,,			11 1	1882	",		74 0 0	35 0 0
	••				1879	· "	***************	484 0 0	102 10 0
Doyle's Creek to Jerry's Plains	,,				1882	"	******************	1 ' 1	126 17 5
Breeza to Merriwa	,,				1872	,,			
Singleton to Coonabarabran	,, •••	• • • •		{ }		,,	••••••	47,093 1 10	
Merregoen via Caigan to Coonabarabran	,,	•••			1880	,,	••••••	2,998 4 9	753 6 2
Main North Road, Wallabadah to Nundle and Swamp Creek	,,	• • •	••••	]	1875	,,	********	2,970 15 3	223 11 4
Coolah to Nesby's Junction	,,	••••	*******	11 , 1	1879	,,		1,428 0 0	39 18 4
Quirindi, up Jacob and Joseph's Creek	,,			11 1	,,	,,		135 2 0	35 13 0
Quirindi to Boorabi Creek	,,				1883	,,		123 12 3	123 12 . 3
Wingidgeon Gap	,,				,,	,,		85 0 0	85 0 0
Coonabarabran to Wingidgeon	,, •••			i i	1882	,,		713 16 I	293 6 I
1 ~ 1 1	••		•••••		1881	,,		320 10 8	72 13 0
	**			11	1879		•••••	8,683 12 9	1,888 4 1
	"	•••			1883	"		150 0 0	150 0 0
Bundela to Tambar Springs	,,	•••	• • • • • • • • • • •		1882	,,		, ,	
Gunnedah to Coolah	j,	•••	• • • • • • • • • • • •			,,	•••	1 / 1	327 7 3
Nesby's Junction to Black Stump '	,, •••	• • • • •	•••	1 1	1883	,,		210 0 0	210 0 0
Malally to Black Stump	,, .,,		• • • • • • • • • • •	] ]	,,	,,	*** **************	505 3 11	505 3 11
Malally to Coolah	,,		• • • • • • • • • • • • • • • • • • • •	11	1882	,,	*****************	350 0 0	335 0 0
Mount Pleasant to Nundle	,,				1883	,,		230 0 0	230 0 0
Wallabadah to Quirindi	,,			•	1878	,,	***************************************	1,155 9 2	251 4 8
Blandford to Isis River	,,			Consoli-	1882	,,	*************	285 7 3	35 8 3
Gloucester to Copeland	,,, ,,,			dated	1880	,,	***************************************	953 5 0	383 . 4 0
Gloucester to Rawden Vale and Kerriput Diggings	,,			Revenue.	1883	,,		30 0 0	30 0 0
Gloucester to Nowendoc	**				1879	,,		4,395 0 0	560 13 0
	**			11 i	20/3	,,	•••	931 0 0	1 1 0
Nowendoc to Walcha	,,	1			1878	**		439 19 0	35 0 0
Dungowan Creek to Cadell's, north bank of River	· " …	••••			i	,,			160 0 0
Dungowan Creek via Cadell's to Ogumbil Creek	59	•••	•••••••		.  _0,,,	3)	****************		80 16 9
Currabubula to Tamworth	,,	• • •			1864	,,		5,771 11 10	-
Nundle towards Scone	***	• • •		11	1882	,,		306 16 6	.273 10 0
Tamworth to Bowling Alley Point and Nundle	,,	• • • •		11.	1878	,,	•••	10,650 2 3	610 0 5
Tamworth via Moree Creek to Attunga	,,,	• • •	•••••	11	} ږر	,,	****************	360 o o	60 0 0
Tamworth to Main North Road	* "			[1]	1883	,,		35 14 0	35 14 0
Tamworth to the Forest	j, ····	• • •		i	1880	,,	•••••	140 0 0	35 0 0
Tamworth to Gunnedah	,,			11	1874	,,		18,909 5 10	1,325 19 3
Tamworth to Manilla	,,				1864	,,		15,186 13 2	1,130 14 0
Baldwin's Crossing to Manilla	,,			- j	1883	,,	••••	100 0 0	100 0 0
				11	i i i i			25 0 0	25 0 0
	,,			11	,,	**		60 0 0	60 0 0
	,,			11	1882	•		691 11 10	
Military Road, St. Leonards	,,,	••••			1872				450 7 6 198 8 4
St. Leonards to Manly	,,	• • •	••••	11 1		,,	• • • • • • • • • • • • • • • • • • • •	1,921 4 5 2,578 16 8	
Rocky Point to George's River	»	• • •		] [ ]	1879	_ ,,	***************************************		
Half-way House to Rocky Point	"	• • •	• • • • • • • • • • • • •	11 '	1882	,,		299 16 6	162 19 0
Main West Road, Burwood, to Main South Road	,,			]	1878	,,		689 19 5 98 5 6	10 5 0
Bringelly Cross Roads to Main South Road at Cobbitty	,,				1881	,,			*************
Campbelltown to Narellan	,,		***************************************	11 . 1	1878	,, •••	*******	1,364 0 6	
Picton via Vanderville to Burragorang Mountain	,,				1874	,,		4,488 12 2	315 4 0
Burragorang Mountain to Cox's River	. ,,				1881	,,	***	234 3 4-	90 13 6
Foot of Burragorang Mountain up Wollondilly River	,	1	**********	]]	1882			234 3 4-	99 7 9
	,,	••••			1876			3,295 3 0	434 17 9
Broughton Creek to Kangaroo Valley	,,	••••	••••	] [ ]	1882	,,			86 15 0
Broughton Creek to Broger's Creek	,,	••••	• • • • • • • • • • • • • • • • • • • •	.		,,	• • • • • • • • • • • • • • • • • • • •	586 10 9	• 1
Main South Coast Road	"	•••	• • • • • • • • • • • • • • • • • • • •	ν.,	[ 1879]	,,	••• · · · · · · · · · · · · · · · · · ·	19,977 7 6	5,724 19 11
J (				t .	, ,	<u> </u>		· '	,

Whether Constructing or under Repair.  Whether Constructing or under Repair.  Whether Constructing or under Repair.  Estimated from which the Expense is defrayed.  Fund from which the Expense is defrayed.  Whether Community of Expenditure to an amount of Expenditure to 31 December, 1883.  If Unfinished, amount of Expenditure to 31 December, 1883.	Remarks.
	· · · · · · · · · · · · · · · · · · ·
ROADS AND BRIDGES—continued.	•
Bottle Forest to Main South Coast Road Maintenance, repairs,	
Bowral to Lower Mittagong and construction   1882 , 297 15 10 97 15 10 Bowral via Alcorn's to Robertson 6.530 12 5 835 15 8	
7577 (771.7.7)	
Wenness to Taveld's Vanda on Warni Warni Pood	
Volumb Con Bood 760 0 0 760 0 0	
Norma 4a Val—1   968 6 7   288 78 0   1	,
Cambewarra to Brown Mountain ,, ,	
Budgong Gap to Main Road ,, ,, ,	
Head of Kangaroo Mount to Head of Cambewarra Mount	
Nowra and Tomerong to Uladulla	
Nowra and Nerriga Road to Braidwood ,	
Wangania to Nowra and Baurrier Road ,,     1883 ,,   70 0 0   70 0 0	
Kangaroo Ground at Byrne's, to Old South Road, Mossvale,	
Cross Roads towards Taralga 61 14 0 61 14 0	
Alcorn's Hill to Macquaric Pass ,, , , , , , , , , , 234 5 0 50 0	
Macquarie Pass Road	
Gardner's Hill Road , 72 0 0 72 0 0	
Old South Road Cross Roads to Little Forest ",	
Bulli and Westmacott's Pass to Coal Cliff , ,   1878 ,   484 15 11     120 3 0 18 18 0	
D. 11 1 Olifer to Direct	•
$\mathbf{r}_{1}$ $\mathbf{r}_{2}$ $\mathbf{r}_{3}$ $\mathbf{r}_{2}$ $\mathbf{r}_{3}$	
Mittagong and Illawarra Road via Macquarie Pass to	
Control Illegrange	
Mittageng to Toodge Cheels	
Fitzpor Type Mines to Rowal	
Old South Road at Bowral	
Old South Road Mittagong to M.S. Road, Fitzroy Inn	
Berrima to Railway Station, Moss Vale  ,,        1876  ,,	
Main South Road near Berrima to Bowral ,       1882 , 473 10 4 223 10 4	•
Woodhill, Broger's Creek to Kangaroo Valley and	
Broughton Creek Road ,, ,, ,,   ,, 203 12 7 53 16 4	
Kangaloon and Bowral Road to West Boundary, Cen-	
tral Illawarra , , 1,216 17 1 186 6 0	
Illawarra Road to Bond's Road ,,	
Sutton Forest to Main South Road near Cowley's , 300 0 0 75 0 0	
Sutton Forest to Bundanoon ' , , , ,	
Mr. Viland Shallana Badda Manla Grah	
Mary Tole to Tombones ( ) ( ) ( ) ( ) ( ) ( ) ( ) ( ) ( ) (	
T 1 . 75	
Man Vale to Norma	•
" or the real of t	
Goulburn and Wheeo Road at Hawthorne Tree to	
Wheeo and Crookwell Road ,,   1882 ,, 61 1 10 30 14 3	
Goulburn to Pomercy	
Goulburn to Upper Tarlo and Roslyn	
Goulburn to Boxer's Creek ,,     1883 ,,   100 0 0   100 0 0	,
Goulburn and Tuena Road via Lime Kilns to Goul-	
burn and Tarlo Road , ,     1880 ,   186 19 3   50 0 0	
Goulburn and Tuena Road via Fullerton's to Sherwood ,,	

Goulburn to Bungonia	. ,,	]	•••••	ر,	(11874	» ···l		1 3,646 8 1 ·	486 5 11 1	1	
Goulburn to Windellima	,,,	•••	••••	11	1876	,,	***************************************		715 5 11	i	
Goulburn, via Taralga, to Curraweela	,,,			11	,,	,,	************	4,498 5 3 11,861 2 8	2,251 4 2	ŀ	
Goulburn and Crookwell to Binda		•••	•••••	11.	,,	,,	***************************************	15,048 10 10	2,052 16 6	}	
Main South Road, Towrang to Road from Cross Roads	3)	ļ			H ~ _ L	"	•	3,7-1	-,0,0 -0		
to Paddy's River.	,,		********	11	1881	· ,,		537 10 10	293 4 0	ł	
Collector towards Goulburn	,,		••••		1874	<i>"</i> ,	***************************************		225 0 0	l	
Collector, via Currawang, to Terannia	, ,,		••••••	11	1882	,,	*******	2,952 13 3 1,004 15 8	415 10 7	j	
Collector to Main South Road near Mutbilly	,,,	,		H	1881	,,		600 17 2	240 17 2	•	
Goulburn to Wheeo	,,,		**********		1874	,,	***************************************	19,400 6 7	1,707 10 7	1	•
Cotta Walla School, &c., to Mount Wayo and Peelwood Road	,,			11	1881	,,		271 11 3	79 10 0	ì	
Crookwell, via Red Ground, to Laggan & Bindoo Roads	,,		•••••	H	1883	,,	******	26 2 9	26 2 9		
Crookwell & Grabben Gullen to M.S. Road at Gunning	,,			11	1882	,, ,	•••	340 13 9			
Gullen to Laggan	, ,,		•••••	11	1874	,,	••••••	2,890 18 0	- 274 3 9 304 14 6		
Goldspie to Taralga and Rockwell	,,		• • • • • • • • • • • • •	11	1881	,,		216 11 6	113 17 6		
Taralga and Bannaby to Swallow-tail	,,			11	1882	,,		85 15 6	59 15 6	į	
Marulan to Lime Kilns	,,		*********		,,	,,	***************************************	754 4 0	243 5 1	İ	
Marulan to Windellima	,,,	·	•••••		1876	,,	***************	4,186 18 5	897 7 5		
Marulan to Greenwich Park	,,		• • • • • • • • • • • • • • • • • • • •	11.	1879	,,		1,312 6 5	182 0 0		
Greenwich Park to Towrang	,,,	•••	• • • • • • • • • • • • • • • • • • • •		1882	,,	***********	344 18 11	241 18 7		
Greenwich Park to Big Hill Post Office	,,	•••	*********	11	1883	,,	******	90 0 0	90 0 0	ļ	
Laggan to Leighwood	,,	•••	••••	11	1880	,,	••••••	325 IO O	73 10 0		
Laggan to Binda	,,	•••	•••••		1875	,,	•••••	1,401 0 6	202 0 6		
Taralga to Laggan	,,	•••	**********	11	1879	,,		1,514 14 2	260 18 1	1	
Taralga to Leighwood	,,	••• •••	*********	11	1882	,,	***************	138 19 6	68 7 6		
Wheeo to Crookwell	,,,	•••	•••••••	11	1877	. ,,		1,899 10 9	189 19 3		
Wheel to Binda	,,		• • • • • • • • • • • • • • • • • • • •	11	1883	,,	•••••	203 2 6.	189 19 3	İ	
Wheeo to Burrowa	"	••• •••	••••	11	1879	,,	*************	3,319 15 7	603 13 5	1	
Goulburn & Binda Road, at Mt. Wayo, to Abercrombie Bigga to Abercrombie	,,	•••	•••••••		1881	,,	••••••	10,992 12 10	1,418 8 6		
1011	"	•••	•••••	Consoli-	1879	,, ,	••••••	439 7 6	96 18 6		
	,,	•••	• • • • • • • • • • •	dated	1883	,,	•••••	81 4 1	81 4 1	· [	
Main South Road, Sharpening-stone Creek to Burrowa	"	•••	•••••	Revenue.	1878	"	• • • • • • • • • • • • • • • • • • • •	1,870 0 0	299 6 8	-	
Sharpening-stone Creek and Burrowa Road, near		••• •••	*********		1872	,,	••••••			1	
777-11- 4- The control of the contro	1	1		1 ' .	-0			5,061 11 6	153 11 6		
In I I I	,,,	•••	******	l i	1879	,,	••••••	169 7 0		·	
Oncemberon to Calcu	,,,		***********		1877	,,	***************	4,577 3 5	798 9 11	1	
Omeonhaman to Illumanus Flouri	, ,,	•••	•••••••••••••••••••••••••••••••••••••••	1.1	1882	,,		99 19 0	19 19 0	•	
Queanbeyan to Gunning	"				• • • • • • • • • • • • • • • • • • • •	,,		326 2 0	41 2 0	į	
Queanbevan to Murrumbateman	>3	`	••••••		1874	,,	••••••	15,158 0 10	2,254 15 10	Ţ.	
Main South Road, Yass to Fairfield	>>	•••	•••••			,,				]	
Yass to Manton's Creek							••••••	3,572 19 4	755 4 8		
	"	•••	•••••	11 '	1875	,,	•••••••	2,918 19 6	153 I I		
Yass to Woolgarlo	"		•••••		1880	,,	•••••				
Yass to Woolgarlo	"				1875 1880 1875		•••••••	2,918 19 6 380 19 3	83 8 10		•
Yass to Woolgarlo Yass and Queanbeyan Road, at Canberra, to junction Molonglo and Murrumbidgee Road	"	••• •••	******		1875	33	••••••	2,918 19 6 380 19 3	153 I I 83 8 IO 180 7 6		•
Yass to Woolgarlo Yass and Queanbeyan Road, at Canberra, to junction Molonglo and Murrumbidgee Road	"		••••••		1880	;; ···		2,918 19 6 380 19 3 1,525 4 3 171 17 6	153 I I 83 8 IO 180 7 6 84 6 0		•
Yass to Woolgarlo Yass and Quean'teyan Road, at Canberra, to junction Molonglo and Murrumbidgee Road Yass and Woolgarlo Road to Bloomfield Bloomfield Road, at Waroo Creek, to Boambolo Ford	)) ))				1880 1875 1881 1879	), ),		2,918 19 6 380 19 3 1,525 4 3 171 17 6 831 18 8	153 I I 83 8 IO 180 7 6 84 6 0 132 4 8		•
Yass to Woolgarlo Yass and Quean'teyan Road, at Canberra, to junction Molonglo and Murrumbidgee Road Yass and Woolgarlo Road to Bloomfield Bloomfield Road, at Waroo Creek, to Boambolo Ford	)) )) )) ))				1880 1875 1881 1879 1881	,, ,, ,,		2,918 19 6 380 19 3 1,525 4 3 171 17 6 831 18 8 208 11 0	153 I I 83 8 IO 180 7 6 84 6 0 132 4 8 73 II 0		-
Yass to Woolgarlo Yass and Queanbeyan Road, at Canberra, to junction Molonglo and Murrumbidgee Road Yass and Woolgarlo Road to Bloomfield Bloomfield Road, at Waroo Creek, to Boambolo Ford Fish River, at Roche's, to junction of Pudman Road Dalton to Jerrawa Platform	)) )) )) )) ))				1880 1875 1881 1879 1881 1878	;; ;; ;; ;;		2,918 19 6 380 19 3 1,525 4 3 171 17 6 831 18 8 208 11 0 1,149 1 3	153 I I 83 8 IO 180 7 6 84 6 0 132 4 8 73 II 0 108 5 II		
Yass to Woolgarlo Yass and Quean'beyan Road, at Canberra, to junction Molonglo and Murrumbidgee Road Yass and Woolgarlo Road to Bloomfield Bloomfield Road, at Waroo Creek, to Boambolo Ford Fish River, at Roche's, to junction of Pudman Road Dalton to Jerrawa Platform Bloomfield Crossing, Murrumbidgee to Cordeadighee Valley	)) )) )) )) ))		••••••		1880 1875 1881 1879 1881 1878 1880	;; ;; ;; ;; ;;		2,918 19 6 380 19 3 1,525 4 3 171 17 6 831 18 8 208 11 0 1,149 1 3 237 16 4	153 I I 83 8 IO 180 7 6 84 6 0 132 4 8 73 II 0 108 5 II		
Yass to Woolgarlo Yass and Queanbeyan Road, at Canberra, to junction Molonglo and Murrumbidgee Road Yass and Woolgarlo Road to Bloomfield Bloomfield Road, at Waroo Creek, to Boambolo Ford Fish River, at Roche's, to junction of Pudman Road Dalton to Jerrawa Platform Bloomfield Crossing, Murrumbidgee to Cordeadighee Valley	)) )) )) )) ))				1880 1875 1881 1879 1881 1878	;; ;; ;; ;; ;; ;;		2,918 19 6 380 19 3 1,525 4 3 171 17 6 831 18 8 208 11 0 1,149 1 3 237 16 4 337 7 10	153 I I 83 8 IO  180 7 6 84 6 0 132 4 8 73 II 0 108 5 II		
Yass to Woolgarlo Yass and Queanbeyan Road, at Canberra, to junction Molonglo and Murrumbidgee Road Yass and Woolgarlo Road to Bloomfield Bloomfield Road, at Waroo Creek, to Boambolo Ford Fish River, at Roche's, to junction of Pudman Road Dalton to Jerrawa Platform Bloomfield Crossing, Murrumbidgee to Cordeadighee Valley Main South Road, Bookham to Cordeadighee junction Bungendore and Molong to Queanbeyan and Bungendore Road.	)) )) )) )) ))		••••••		1886 1875 1881 1879 1881 1878 1880 1881	;; ;; ;; ;; ;; ;;		2,918 19 6 380 19 3 1,525 4 3 171 17 6 831 18 8 208 11 0 1,149 1 3 237 16 4 337 7 10 300 0	153 I I 83 8 IO 180 7 6 84 6 0 132 4 8 73 II 0 108 5 II		• •
Yass to Woolgarlo Yass and Quean'eyan Road, at Canberra, to junction Molonglo and Murrumbidgee Road Yass and Woolgarlo Road to Bloomfield Bloomfield Road, at Waroo Creek, to Boambolo Ford Fish River, at Roche's, to junction of Pudman Road Dalton to Jerrawa Platform Bloomfield Crossing, Murrumbidgee to Cordeadighee Valley Main South Road, Bookham to Cordeadighee junction Bungendore and Molong to Queanbeyan and Bungendore Road Bungonia to Inverary Park	)) )) )) )) ))				1886 1875 1881 1881 1881 1888 1880 1881 1881	;; ;; ;; ;; ;; ;; ;;		2,918 19 6 380 19 3 1,525 4 3 171 17 6 831 18 8 208 11 0 1,149 1 3 237 16 4 337 7 10 300 0 0 1,238 10 1	153 I I 83 8 IO 180 7 6 84 6 0 132 4 8 73 II 0 108 5 II 		•
Yass to Woolgarlo Yass and Quean'eyan Road, at Canberra, to junction Molonglo and Murrumbidgee Road Yass and Woolgarlo Road to Bloomfield Bloomfield Road, at Waroo Creek, to Boambolo Ford Fish River, at Roche's, to junction of Pudman Road Dalton to Jerrawa Platform Bloomfield Crossing, Murrumbidgee to Cordeadighee Valley Main South Road, Bookham to Cordeadighee junction Bungendore and Molong to Queanbeyan and Bungendore Road Bungonia to Inverary Park Main South Road, Yass to Bungendore	)) )) )) )) )) )) ))				1886 1875 1881 1879 1881 1878 1880 1881	;; ;; ;; ;; ;; ;; ;; ;;		2,918 19 6 380 19 3 1,525 4 3 171 17 6 831 18 8 208 11 0 1,149 1 3 237 16 4 337 7 10 300 0 0 1,238 10 1 75 0	153 I I 83 8 IO  180 7 6 84 6 0 132 4 8 73 II 0 108 5 II  89 19 4  299 19 0 75 0 0		
Yass to Woolgarlo Yass and Queanbeyan Road, at Canberra, to junction Molonglo and Murrumbidgee Road Yass and Woolgarlo Road to Bloomfield Bloomfield Road, at Waroo Creek, to Boambolo Ford Fish River, at Roche's, to junction of Pudman Road Dalton to Jerrawa Platform Bloomfield Crossing, Murrumbidgee to Cordeadighee Valley Main South Road, Bookham to Cordeadighee junction Bungendore and Molong to Queanbeyan and Bungendore Road Bungonia to Inverary Park Main South Road, Yass to Bungendore Bungendore to Doughboy Hill	22 22 23 23 24 24 25 25 27 27 27 27 27 27 27 27 27 27 27 27 27				1880 1875 1881 1879 1881 1878 1881 1881 1883	;; ;; ;; ;; ;; ;; ;; ;;		2,918 19 6 380 19 3  1,525 4 3 171 17 6 831 18 8 208 11 0 1,149 1 3 237 16 4 337 7 10 300 0 0 1,238 10 1 75 0 0 1,920 1 9	153 I I 83 8 10  180 7 6 84 6 0 132 4 8 73 II 0 108 5 II  89 19 4  299 19 0 75 0 0 1,304 18 I		
Yass to Woolgarlo Yass and Queanbeyan Road, at Canberra, to junction Molonglo and Murrumbidgee Road Yass and Woolgarlo Road to Bloomfield Bloomfield Road, at Waroo Creek, to Boambolo Ford Fish River, at Roche's, to junction of Pudman Road Dalton to Jerrawa Platform Bloomfield Crossing, Murrumbidgee to Cordeadighee Valley Main South Road, Bookham to Cordeadighee junction Bungendore and Molong to Queanbeyan and Bungendore Road Bungonia to Inverary Park Main South Road, Yass to Bungendore Bungendore to Doughboy Hill Bungendore and Molonglo Road to Black Range	" " " " " " " " " " " " " " " " " " "				1880 1875 1881 1879 1881 1878 1881 1881 1883	;; ;; ;; ;; ;; ;; ;; ;; ;;		2,918 19 6 380 19 3  1,525 4 3 171 17 6 831 18 8 208 11 0 1,149 1 3 237 16 4 337 7 10 300 0 0 1,238 10 1 75 0 0 1,920 1 9 750 0	153 I I 83 8 IO  180 7 6 84 6 0 132 4 8 73 II 0 108 5 II  89 I9 4 299 I9 0 75 0 0 1,304 I8 I 556 I3 8		
Yass to Woolgarlo Yass and Queanbeyan Road, at Canberra, to junction Molonglo and Murrumbidgee Road Yass and Woolgarlo Road to Bloomfield Bloomfield Road, at Waroo Creek, to Boambolo Ford Fish River, at Roche's, to junction of Pudman Road Dalton to Jerrawa Platform Bloomfield Crossing, Murrumbidgee to Cordeadighee Valley Main South Road, Bookham to Cordeadighee junction Bungendore and Molong to Queanbeyan and Bungendore Road Bungonia to Inverary Park Main South Road, Yass to Bungendore Bungendore to Doughboy Hill Bungendore and Molonglo Road to Black Range Bowning to Binalong	22 22 22 22 22 22 23 23 23 24 25 25 26 27 27 27 28 28 29 29 29 29 29 29 29 29 29 29 29 29 29				1880 1875 1881 1879 1881 1880 1881 1881 1881 1882 1882	;; ;; ;; ;; ;; ;; ;; ;; ;;		2,918 19 6 380 19 3  1,525 4 3 171 17 6 831 18 8 208 11 0 1,149 1 3 237 16 4 337 7 10 300 0 0 1,238 10 1 75 0 0 1,920 1 9 750 0 0 195 18 4	153 I I 83 8 IO  180 7 6 84 6 0 132 4 8 73 II 0 108 5 II  89 19 4 299 19 0 75 0 0 1,304 18 I 556 I3 8 9 0 0		
Yass to Woolgarlo Yass and Queanbeyan Road, at Canberra, to junction Molonglo and Murrumbidgee Road Yass and Woolgarlo Road to Bloomfield Bloomfield Road, at Waroo Creek, to Boambolo Ford Fish River, at Roche's, to junction of Pudman Road Dalton to Jerrawa Platform Bloomfield Crossing, Murrumbidgee to Cordeadighee Valley Main South Road, Bookham to Cordeadighee junction Bungendore and Molong to Queanbeyan and Bungendore Road Bungonia to Inverary Park Main South Road, Yass to Bungendore Bungendore to Doughboy Hill Bungendore and Molonglo Road to Black Range Bowning to Binalong Binalong Road	22 22 22 22 22 22 23 24 25 27 27 27 27 27 27 27 27 27 27 27 27 27				1886 1875 1881 1881 1882 1883 1884 1880 1881 1882 1882 1881 1883 1883 1884	;; ;; ;; ;; ;; ;; ;; ;; ;;		2,918 19 6 380 19 3  1,525 4 3 171 17 6 831 18 8 208 11 0 1,149 1 3 237 16 4 337 7 10 300 0 0 1,238 10 1 75 0 0 1,920 1 9 750 0 0 195 18 4 1,526 7 11	153 I I 83 8 10  180 7 6  84 6 0  132 4 8  73 II 0  108 5 II		·
Yass to Woolgarlo Yass and Queanbeyan Road, at Canberra, to junction Molonglo and Murrumbidgee Road Yass and Woolgarlo Road to Bloomfield Bloomfield Road, at Waroo Creek, to Boambolo Ford Fish River, at Roche's, to junction of Pudman Road Dalton to Jerrawa Platform Bloomfield Crossing, Murrumbidgee to Cordeadighee Valley Main South Road, Bookham to Cordeadighee Junction Bungendore and Molong to Queanbeyan and Bungendore Road Bungonia to Inverary Park Main South Road, Yass to Bungendore Bungendore to Doughboy Hill Bungendore and Molonglo Road to Black Range Bowning to Binalong Bowning to Binalong Gunning and Burrowa Road, near Delaney's, to Yass	22 22 22 22 22 22 23 24 25 27 27 27 27 27 27 27 27 27 27 27 27 27				1886 1875 1881 1879 1881 1880 1881 1881 1879 1883 1882 1881	;; ;; ;; ;; ;; ;; ;; ;; ;;		2,918 19 6 380 19 3  1,525 4 3 171 17 6 831 18 8 208 11 0 1,149 1 3 237 16 4 337 7 10 300 0 0 1,238 10 1 75 0 0 1,920 1 9 750 0 0 195 18 4	153 I I 83 8 IO  180 7 6 84 6 0 132 4 8 73 II 0 108 5 II  89 19 4 299 19 0 75 0 0 1,304 18 I 556 I3 8 9 0 0		-
Yass to Woolgarlo Yass and Quean'beyan Road, at Canberra, to junction Molonglo and Murrumbidgee Road Yass and Woolgarlo Road to Bloomfield Bloomfield Road, at Waroo Creek, to Boambolo Ford Fish River, at Roche's, to junction of Pudman Road Dalton to Jerrawa Platform Bloomfield Crossing, Murrumbidgee to Cordeadighee Valley Main South Road, Bookham to Cordeadighee junction Bungendore and Molong to Queanbeyan and Bungendore Road Bungonia to Inverary Park Main South Road, Yass to Bungendore Bungendore to Doughboy Hill Bungendore and Molonglo Road to Black Range Bowning to Binalong Binalong Road	22 22 22 22 22 22 23 24 25 27 27 27 27 27 27 27 27 27 27 27 27 27				1886 1875 1881 1881 1882 1883 1884 1880 1881 1882 1882 1881 1883 1883 1884	;; ;; ;; ;; ;; ;; ;; ;; ;; ;; ;;		2,918 19 6 380 19 3  1,525 4 3 171 17 6 831 18 8 208 11 0 1,149 1 3 237 16 4 337 7 10 300 0 0 1,238 10 1 75 0 0 1,920 1 9 750 0 0 1,925 18 4 1,526 7 11 226 7 3	153 I I 83 8 10  180 7 6  84 6 0  132 4 8  73 II 0  108 5 II  89 19 4  299 19 0  75 0 0  1,304 18 I  556 13 8  9 0 0  237 14 3  226 7 3		
Yass to Woolgarlo Yass and Queanbeyan Road, at Canberra, to junction Molonglo and Murrumbidgee Road Yass and Woolgarlo Road to Bloomfield Bloomfield Road, at Waroo Creek, to Boambolo Ford Fish River, at Roche's, to junction of Pudman Road Dalton to Jerrawa Platform Bloomfield Crossing, Murrumbidgee to Cordeadighee Valley Main South Road, Bookham to Cordeadighee Junction Bungendore and Molong to Queanbeyan and Bungendore Road Bungonia to Inverary Park Main South Road, Yass to Bungendore Bungendore to Doughboy Hill Bungendore and Molonglo Road to Black Range Bowning to Binalong Bowning to Binalong Gunning and Burrowa Road, near Delaney's, to Yass	22 22 22 22 22 23 23 24 24 25 26 27 27 28 28 29 29 20 20 20 20 20 20 20 20 20 20 20 20 20				1880 1875 1881 1879 1881 1880 1880 1883 1883 1882 1881 1883 1883	;; ;; ;; ;; ;; ;; ;; ;; ;;		2,918 19 6 380 19 3  1,525 4 3 171 17 6 831 18 8 208 11 0 1,149 1 3 237 16 4 337 7 10 300 0 0 1,238 10 1 75 0 0 1,920 1 9 750 0 0 195 18 4 1,526 7 11	153 I I 83 8 10  180 7 6  84 6 0  132 4 8  73 II 0  108 5 II		

100 miles 100 mi		I					If Unfinished,		Amount	
Work, and where situated.	Whether Constructing or under Repair.	Estimated Expense.	Fund from which the Expense is defrayed.	When Com- menced.	Whether Finished or Unfinished	If Finished, actual amount of Expenditure.	amount of Expenditure to 31 December, 1883.	Amount expended in 1883.	expended for Furniture. in 1883.	Remarks.
ROADS AND BRIDGES—continued.							£ s. d.	£ s. d.		
Dalton and Burrowa Road, at Blackney's, to Pudman's Creek	Maintenance, repairs,&		) (	1883	Unfinished.		50 0 0	50 0 0	1	
Funning to Burrowa	construction.		į.	1862	,,	•••••	9,028 11 11	973 <sup>1</sup> 7 3		
Dalton to Narrawa	,,		i	1882	,,		750 11 10	290 13 10		
Frogmore to Junction Wheeo and Burrowa Road	,,			,,	,,		191 0.0	86 o o		
Queen-street, Barmedman	,,		l i i	1883	,,		36 4 0	3640		
Burrowa to Young	,,			1876	,,	******	6,631 16 11	677 7 10	·	
Calabash to Young and Burrowa Road	,,	**********		1883	,,	**************	53 5 4	53 5 4		
Toung and Bland Road towards Wombat	,,			1882	,,		50 0 0	22 6 2		
Toung to Bland	,,		! l i	1878	,,		3,010 19 5	69 1 10		•
Aurrumburrah to Burrowa	,, ···		]	188o	,,		415 6 7	94 1 0		
furrumburrah, via Young and Grenfell, to Forbes	,,			1873	,,		23,022 13 7	2,858 16 4		
Aurrumburrah to Young and Harden	,,			1880	,,		224 0 5	30 0 0	1	
Frenfell to Goolagong	91		11	1882	,,		599 12 0	299 12 0		
Frenfell to Morangarell	,,	•••••		,,	,,	******	750 0 0	610 0 0		
Reedsdale to Warumbuccra	,,,		11 i	1879	,,	*************	348 15 11	•••	1	
Vallandbeen to Cootamundra	,,	******		1883	,,	*************	99 17 6	99 17 6	1	
Toung and Cowra Road to Jerrybang	,, ··· ···	************	li i	1879	,,		531 16 8	100 0 0	}	
oung to Moppity	,,			1880	,,		266 0 0	14 13 7		
oung to Temora	,,			1883	,,		324 3 10	325 3 10		
oung Streets	,,		li 1	1882	",		151 4 10	11 4 10	1	
oung Railway Station approach		*************	11 i	1883	,,		992 10 8	992 10 8	1 1	
Vallandbeen to Murrumburrah	» ··· ···	***************************************	11 1	1872	,,	*** ***********************************	2,044 4 3	218 12 1	1	
forangarell to Junction Young and Temora Road	. ,,		li l	1883	,,	******	280 0 0	280 O O	] [	
Turrumburrah to Currawang	**			1882	", …		234 13 11	56 16 6	! !	
ullinga to Wallandbeen	,, ··· ···	************		1883	,,		64 17 0	, 64 17 0	1	
lana na ta Duaidura ad	**	************	Consoli-	1866	,,		24,174 3 1	1,692 18 11		
lrington to Araluen	"		}_dated {	1870			1,488 0 10	63 10 O	]	
Tour as to Mariouse Ourally Missingston	"	***********	Revenue.	1871	,,		4,177 17 7	72 16 2		
Todawa Constitut Theire ita	"			1880	,,,	***************************************	1,239 17 1	330 0 0	1	
mildura di en Tibrica et an		**********	]	1872	,,		2,067 7 6	252 11 5	1	•
oad Jerrabat Gully	,,			1883			115 0 0	115 0 0	1	
raidwood & Tarago Road & Lambert to Lower Boro	,,	***********	l i	1881	», ···		156 6 0	62 10 6	ļ ļ	
lana ta Duánan dana	"			1883	l		11 13 4	11 13 4	1	
anner Heads to Dome and Dodelle Dond	,,			1882			68 0 0	21 10 0		
	,,			1881			488 19 2	218 19 2		
maid-mand to Deidedala and Dall's Court	,, ··· ···		]	1872			1,066 2 8	103 2 8		
	,,	•••••		1864			11,287 15 1	914 9 3		
13 3 (- 35-33-	,,	•••••••		1874	,,		2,348 6 0	282 1 10	i 1	
1 1 4 4 . 17 . 11 . 1 - 1	,,	*********		1875	,,		673 13 10	79 3 6		
him atom to Thinfold and Mannaum	<b>,,</b>			1881	.,		300 0 0	47 6 2		•
1 72 1 72 1 7 1 7 1 1 1	,,	************		1863	,,	*****************	22,802 11 9	2,185 7 8		
rgeant's Point to Clyde River	,,	***************************************		1881	"		118 16 10	66 17 0		
rgeant's Point to Shoalhaven and Goulburn Road	,	**********		1883			250 17 9	250 17 9	İ	
	» ··· ··	•••••		1881	,,		543 4 2	46 16 6		,
olligan to Rolano	,,	•••••		1882	,,		320 0 0	78 0 0		
lligen to Botaro	» ··· ···				,,		643 9 4	5 12 8		
ogo to Tomakin	,,	••••		1874	,,	**************	114 10 0	24 10 0	j l	
ogo to Tomakin	,,	**********		1881	,,	***************************************	11,522 4 9	2,132 4 11		
1 1 1 1 1 1 1 1 1 1 1 1 1 1 1 1 1 1 1 1	,,	•••••	`{	1874	,,		92 8 4	. 92 8 4		
1 1 34	» · · · · · · · · · · · · · · · · · · ·	********	. [	1183	,,			741 16 3		
whyle to Welviele	,,	• • • • • • • • • • • • • • • • • • • •	. [ 1]	0.0	,,		-/>	105 0 0		•
anbula to Walumia	5,	•••••••		1807	, ,,	••••••	2,532 11 4	70 0 0		

Bega to Numbugga and Bembooka	•••)	,,	.)	() 1878	.) ,,	1	1,707 17 8	150 1 3
Bega to Nelson and Wapangui	1	,		1877			2,264 16 7	256 6 0
Bega to Bodalla		,	1	1872	1		11,933 9 7	1,222 15 1
Bega to Bodalla Deviation		,,	1	1883	l. "		1,661 13 10	1,661 13 10
Eden to Sturt			1 -	1879	·	1		240 12 6
Eden to Panbula	1 1	,	ì	1881			1 9/0 - 1	
Downing's Inn to Riley's Crossing		,,	l .	1872	. ,,	*************	1 ' 1	0,0
Wolumla Junction to Cross Roads	l l	,,			" "		1,667 7 0	154 9 3
Wolumla and Lithgow to Cundel and Windham	1	,,	ı	1872	,,	•••••	3,391 14 0	159 19 11
Pittman's Bridge, via Wagonga Heads, to Bodalla		,,		1879	. ,,	***************************************	500 0 0	
		,,		1880	. ,,	•••	696 8 0	238 8 0
	1	,,	1	1871		••••	6,255 9 0	579 18 4
Dombolo to Manimbula	1	,	1 '	1881	. ,,		704 12 4	199 7 10
Podella and Manner Hands to Comme		,,	1	.   1864	. ,,		56,105 3 7	2,359 13 8
Padalla ta Dianamia Charle	1	,,	·	1883	. ,,	••••••	50 0 0	50 0 0
Cohanga to Wadhillian	;	,, ··· ·;	• • • • • • • • • • • • • • • • • • • •	1879	. ,,		1,567 4 8	81 13 1
Cobargo to Bermagui	4	,		1883	. ,,	***************************************	8r 2 o	81 2 0
1 TO 1		,	1		. ,,	***************************************	91 15 0	91 15 0
Pore to Walnula	1	,,		1874	•  ,,	******	559 0 6	10 6 0
Page to Mathea	-	,,			. ,,		6,379 3 0	148 16 2
Cathagut to Danhyla	1	,,	ł	1873	,,		5,654 I 7	·377 2 7
Cathcart to Panbula Cathcart to Bobundarah	···√ ,	,,		1875	.] ,,		1 7000	714 2 9
Dehimdough to Comment	••••	,,			. ,,	•••	3,266 3 4	282 4 0
Bobundarah to Seymour		,,		1880	. ,,		992 15 0	508 12 8
Burrogate to Honeysuckle		,,	l.	1882			163 16 0	22 10 0
Merimbula to Jellat Jellat	•••	,,		1874	,,		1,366 11 9	60 16 3
Cut Hills to Merimbula and Bega Road		,,		1883	·  ,,	•••••	80 2 10	80 2 10
Holt's Flat to Railway Bridge	,	,,		1876		****************	3,167 5 9	125 19 6
Candelo to Wyndham and Burrogate	;	,,		1882			210 0 0	
Candelo to Kameruka		,,		Consoli-   1877		•••••	335 10 4	25 5 6
Candelo to Brown Mountain	:	,,		} dated { 1882			605 16 6	450 0 0
Brown Mountain and Kameruka to Finger-post		,,		Revenue.   1877			2,651 11 6	290 19 6
Cooma Road	···  :	,		1882	. ,,		700 0 0	495 4 2 .
Buckley's Crossing to Bolocco		,,		1883	.] ",,	••••••••	134 18 4	• 134 18 4 .
Cooma to Braidwood		,,		1875	., ,,		6,563 0 0	970 2 5
Cooma to Jindabyne	···  ,	,,	• • • • • • • • • • • • • • • • • • • •		.  ,,	***************************************	628 16 10	190 14 10
Cooma to Jindabyne		,, •••		1881			1,799 19 1	600 O O
		,,		1864			20,510 4 5	3,092 I I
Cooma and Jindabyne Road to Middling Bank Cooma and Jindabyne Road to Buckley's Crossing		,, ••• ·		1880		••••	344 4 0	57 4 0
1 ~ 1 ~ 1 1 2 2 2 2 2 2 2		,,		1878			1,427 15 10	178 10 7
Cooma and Jindabyne Road to Kiandra	F .	,,	· · · · · · · · · · · · · · · · · · ·	1879	. ,,		3,240 12 10	1,047 2 5
Cooma, via Kiandra and Talbing, to Tumut		,,	1	1 1883	• ,,		288 11 0	288 11 0
Cooma to Countaguinea		,, •••		1879	. ,,		1,203 19 9	322 0 0
Old Burra Road	1	,,		1883	. ,,		80 0 0	. 80 0 0
Tunut to Brungle	,	,, ,,,,		1870	., ,,	***************************************	1,898 15 1	181 2 8
Tumut to Adelong		,		1868	. ,,		7,780 2 7	882 19 5
Main South Road to Middle Adelong		,	i	1864	.  "		12,566 14 5	1,345 17 5
Adelong to Griffiths, Hillas Creek		,	1	1874	,,		1,997 19 0	358 18 0
Gundagai to head of Jones' Creek	<b>I</b>	,		1878	,,		750 0 0	8 12 9
Gundagai to Bongongolong Gundagai to Wagga Wagga		,		1 1883	. ,,	••••	116 0 0	116 0 0
	,	, ••• · ·		1864	.,,	***************************************	12,516 17 10	649 3 10
Gundagai to Tumut Coolac to Cootamundra	,	,	1		,,		13,847 18 6	1,016 17 8
Wallow gang to Dynahammha		,	T .	1875			3,486 14 0	384 3 10
Walleragang to Tumbarumba		,	The state of the s	1878		•••••••••••••••••••••••••••••••••••••••	6,528 7 1	1,125 2 9
Middle Adelong to Tumbarumba	I I	,		1875	,,	•••••	3,971 8 3	290 4 0
Upper Tumbarumba to Tumbarumba		,	1	1874	,,	• • • • • • • • • • • • • • • • • • • •	, , , ,	267 9 2
Tumbarumba to Ournie	,	,		1881	,,		2,755 / 3 10	1,349 0 2
Main South Road, Little Billabong to Tumbarumbe	,	,		1876	,,		8,666 3 9	1,012 0 3
Tumut to Kiandra	,	,	• • • • • • • • • • • • • • • • • • • •	1870		*,* *,* ;,* <b>* *,*</b> ,* *,*,* * * * <b>*</b>	2,950 0 0	370 8 3
Tumut to Gumbergandra	,	,	• • • • • • • • • • • • • • • • • • • •	1882	,,		150 0 0	70 0 0
Tumut to Lacmalac	,	,	• •••••	J 1877	,,	•••••	845 5 0	140 0 0
			i ·	·	1 '	<u> </u>	[	Į.

Work, and where situated.	Whether Constructing or under Repair.	Estimated Expense.	Fund from which the Expense is defrayed.	When Com- menced.	Whether Finished or Unfinished.	If Finished, actual amount of Expenditure.	If Unfinished, amount of Expenditure to December, 1883.	Amount expended in 1883.	Amount expended for Furniture in 1883.	Remarks.
ROADS AND BRIDGES—continued. Gilmore Creek to Riler's Crossing, Adelong Creek	Maintenance, repairs,			1883	Unfinished		£ s. d.	£ s. d.		
Riley's Crossing to Reedy Flat	and construction.			1877	,,		. 845 10 0	185 10 0		
Gundagai to Brungle Bridge	,, ,	***********		,,,	,,		2,395 0 0	436 6 0	į į	
Bullenbong Creek to Rock Railway Station	,, ,	**********		1880	,,		2,100 0 0	516 1 2	, ;	
Wagga Wagga to Cowabee	,,			1877			835 2 3	393 13 11		
Wagga Wagga to Bullenbong	1	***********	1 1	1883		****************	410 0 0	410 0 0		
	1 "			1878	r i		7,420 1 3			,
	,,		11	1864	,,	••••••••••••••••	1	597 17 4		·
	,,	•••••••	11 1		,,	••••••	1 0 0 .			
Wagga Wagga to Murrumburrah and Grenfell Road, at Wombat Wagga Wagga to Narrandera	,,	**********		1864	,, •••	••••••	14,153 8 11	384 2 11	1	
	,,	•••••			,,		11,143 16 3	T-3 /	}	
Rock Railway Station to Urana	,,	• • • • • • • • • • • • • • • • • • • •	11 1	1883	,,	***************************************	1,325 10 1	I,325 10 I		
Main South Road, Tarcutta to Alfred Town	,,	******		1879		***************************************	10,218 18 1	507 15 10	l	
Main South Road, Kiamba to Wagga Wagga	,,	••••••		1881	1	**************	3,101 8 8	761 16 10		
Carabost to Kiamba	» ··· ···	••••••	t	1880	,, •••	••••••	1,175 2 1	443 5 0		
Jerilderie, via Turnback Jemmy, to Colombo	,,,	••••••		1883	} ,,		150 0 0	150 0 0		
Cootamundra to Temora	,,	•••		1882	,,	************	5,152 19 2	697 9 3		ì
Roads in and in vicinity of Temora	5,	••••••	]	1883	,,	••••••	423 7 9	423 7 9		
Conargo to Narrandera and Cudal	,,	••••••	[]	1880	,,	••••••••••	1,202 12 0	202 12 0		
Narrandera to Hay	,,	•••••		1872	,,	•••••	4,070 13 6	624 7 10		r
Bowna to Walcragang	,,	••••••		1881	,,	••••••	16,718 6 10	2,487 4 1	į	
Culcairn to Germanton	,,	••••		1882	,,	•••••	2,827 16 1	1,132 16 6		1
Germanton to Cookandini	,,	·····		1883	,,	•••••	171 2 0	171 2 0		
Corowa, via Sandy Ridges and Bull's Plains, to Jerilderie	,,	••••		,,	,,	••••••	202 0 4	202 0 4		l l
Jerilderie towards Corowa	,,	•••		,,	,,		154 o o	154 0 0		
Albury to Deniliquin	,,		Consoli-	1864	,,	••••••	44,312 2 8	3,402 17 0		
Albury to Urana	,,		dated	1872	,,	•••••	11,433 14 4	1,326 0 8		
Albury and Corowa Road to Urana	,,		Revenue.	1874	,,	******************	10,180 19 0	1,796 10, 0		į
Approach to Corowa through swamp at Bow Bow	,,		100 venue.	1883	,,		217 10 0	217 10 0		
Albury to Wagga Wagga	,,			1864	,,		38,796 г з	1,419 4 9		ı
Gerogery Railway Station to Howlong	,,		1 1	1881	,,	*******	2,976 17 10	1,080 6 6		
Gerogery and Jindera to Albury and Deniliquin Road,						•		•		
at Bungawannah	,,	·		1876	,,	*******	2,843 1 3	524 2 0		Í
Howlong to Gombargana	,,			1882	,,		370 1 6	117 11 6		1
Howlong to Walbundrie	,,		+ 1	1883	,,		329 19 5	329 19 5	ļ	1
Walla Walla to Gerogery and Bungowannah Road	<u> </u>	·	1	1876	,,	***************************************	2,066 0 5	107 13 3		i
Darlington Point to Lake Cudgellico Crossing	,,j			1881	,,	***************************************	1,781 13 10	973 18 10		ĺ
Darlington Point Ferry to Railway Station	,,		1	1882	,,		750 0 0	414 10 0		
Deniliquin to Urana	,,			1877	,,	******	9,657 4 3	1,416 6 11		
Deniliquin to Hay	<u>"</u>			1873	,,	***************************************	11,220 2 0	1,030 4 7		i
Deniliquin to Balranald	,,		1	1875	,,	***************************************	13,104 4 8	1,435 15 7		<b>]</b> ,
Deniliquin to Moama	,,			1868	",	***************************************	8,735 18 8	245 0 0	į	İ
Balranald towards Pooncarie	,,			1883	.4	******************	655 14 9	655 14 9	ŀ	
Balranald to Hay	"			1877	,,	***************************************		954 11 8	ļ	
Lachlan, at Wheelbah, to Gunbah	,,		i 11	1882	", …	***************************************	3,283 3 11 319 8 0	228 15 0	. 1	
Wilcannia to Hungerford	,,		1	1883	,,	******************	120 0 0	120 0 0		I
Booligal to Wilcannia	,, ··· ···		] []	1880	,,	***************************************	5,595 8 0	416 19 6	ļ	1
Wilcannia to Mount Gipps	,,		j (1)	1882	,,	***************	500 0 0	183 18 6	1	į.
Wilcannia towards Wentworth	,,		1 11	1883	,,		115 9 6	115 9 6	ļ	
Til Til to Oxley Bridge	,,		1 11			*******************	58 8 9	58 8 9	1	· •
Hay Railway Station approach	,,		[ · ] [	1882	,,	******	1,948 1 7	347 10 6	ļ	
Hay to Booligal	",		}	1879		**************	3,591 7 5	495 19 6	İ	
Hay to Gunbar			1 11	1881			872 19 1	269 7 I	ļ	
Liay to Gambar to the time to	,,			1001	» ····[	***************	0/2 19 1 1	209 7 1	ı	l l

·Booligal to Hillstone	1	1	15		-00- 1	1	5				
Booligal to Hillstone	.  ,,	•••	••••••	1 1	1880}	,,		1,356 3 9	650)	i	
Carathoul and Hillstone to Gunbar	. ,,	•••		1.1	1881	,,		1,898 9 0	706 4 0	1	
1 36 4 . D		- 1	′ I I'	[ ]	1877					1	
136		••••	•	!!	10//	,,		513 15 0	75 • •	i i	
Moama to Caloola and Mars	.  ,,	•••		1.	1879	,,	• • • • • • • • • • • • • • • • • • • •	915 19 6	250 0 0	1	
Moama to Moulamein	. , ,,			- 11	1875					1	
TT 1 / 1 74°	"		*************	- 1	-005	,,		4,435 2 11	470 10 4	į.	
	•  ,, •••	•••	• • • • • • • • • • • • • • • • • • • •	11	1883	,,	********	160 2 3	160 2 3	j	
Walbundry to Culcairn	. ,,	•••		1 1	1882	,,		790 18 <b>o</b>	500 14 6	j.	
Upper Burra Road and Culverts	1 '		1 1	i I	1	"					
	• , , , , , , , , , , , , , , , , , , ,	••••	••••••	1	,,	,, …		116 10 7	60 I 7	ļ	
Brewarrina Roads	. ,,	•••	********		,,	,,		200 0 0	141 14 0	1	
Cobar to Louth	.  ,,			11	,	1		421 5 0	160 0 0		
T 12 TT11	1 "		1 1	i i		"				· .	
	. ,,	••••		- 11	1883	,,		5000	50 0 0		
Kerr's Road, Rookwood, to Upper Bankstown	.  ,,		···· [ ]	11	,,	,,	******	815 18 8	815 18 8		
Old George's River Road from Ashfield Road to Punch Bowl Road	· •		····	- 1	1882	**		149 17 11		1	
Main West Road, St. Mary's, to Orphan School Road	,,	•••	••••	11		,,	••••••		900		
brain west toad, St. Mary S, to Orphan School road	,, ,,	•••		- 11	1878	,,		1,085 9 4	192 2 8		
Main West Road, St. Mary's, to Blacktown Road	. ,,			- 11	1881	,,		418 6 8	178 6 8		
Windsor Road to Marist Brothers' Farm	1		11	- 11	1883	"		1 ' - 1			
The same of the sa	• ,,		••••	- 11		,,		18 12 0	18 12 0		
1	. ,,	• • • •			1873	,,	•••••	1,163 14 3	152 19 6		
Moran's Road to Windsor Road	. ,,			- 11	1883	,,					
Moran's Rock Road	1	- 1	11 .	. []		"				1	
	" …			1	չ …	,,	•••••		36 8 8		
Churchill's Wharf to Colo River	. ,,	••••		11	1879	,,		277 3 6	3 17 0		
Central Colo, at Moran's, to Windsor Road	- ,,			į į	1883			,,,,,,,,,,,,,,,,,,,,,,,,,,,,,,,,,,,,,,,		ļ	
Colo River to Windsor Road			11			- 1			• , , ,	]	
T 1 TT 11 TO 1	., ,,	••••				,,	****************	50 0 0	7 17 6	İ	
Lowe's Hill Road	. ,,	•••			1883	,,		65 0 0	65 0 0		
Turnbull's Hill to Windsor Road	., ,,			i l		,,		43 0 0			
Bell's Line to Colo River	1 *	- 1	, 1;		r871	<i>"</i>				. 1	
1 TO 1 TO 1 O 1 O 1 O 1 O 1 O 1 O 1 O 1		•••	•••••	1.1		,,	• • • • • • • • • • • • • • • • • • • •	3,856 1 6	1,489 19 0		
Rouse's Hill to Schofield's Siding	·) ,, ····	•••	•••		1883	,,		4 11 0	4 11 0	i	
Sackville Reach to Lower Portland	. ,,	,,,		i i		,,					
Sackville Reach to Colo River			11	11	1878	1			77 15 10	i	
Y-1 1 . C1 1:111		••••	•••••	i l		,,	***************************************	164 0 0	3 10 0	i	
	• ,,	••••	Conse	ا ا ادام	1883	,,		84 0 4	84 0 4	ł .	′
Springwood to the Hawkesbury	. ,,				1879	, 1		1,090 6 4	218 1 10	Į.	
I make the same of											
Yarramundi to Richmond Bottoms			[ > ante		T 882		1			i	
Yarramundi to Richmond Bottoms	; ,,		[ > ante		1883	",		18 0 0	18 0 0		
Yarramundi, via Aston's Falls, to Road, Richmond	;;		> cante		1883	,,		18 0 0	18 0 0		
	3)		Reven		1883	,,	1				
Yarramundi, via Aston's Falls, to Road, Richmond Bridge to Kurragong.	,,	•••	Reven		,,	" …	•••••	18 0 0	18 0 0		
Yarramundi, via Aston's Falls, to Road, Richmond Bridge to Kurragong. Richmond Bridge to Mudgee Road, Bowenfels	,,		Reven		 	,,		18 0 0 5 0 0 9,272 17 2	18 0 0 5 0 0		
Yarramundi, via Aston's Falls, to Road, Richmond Bridge to Kurragong. Richmond Bridge to Mudgee Road, Bowenfels Pitt Town to Wiseman's Ferry	,,	•••	Reven		1883 " 1876 1883	,, ,,	•••••	18 0 0	18 0 0		
Yarramundi, via Aston's Falls, to Road, Richmond Bridge to Kurragong. Richmond Bridge to Mudgee Road, Bowenfels	, ,,	•••	Reven		1883 " 1876 1883	" ···		18 0 0 5 0 0 9,272 17 2 60 18 0	18 0 0 5 0 0 1,242 12 4 60 18 0		
Yarramundi, via Aston's Falls, to Road, Richmond Bridge to Kurragong. Richmond Bridge to Mudgee Road, Bowenfels Pitt Town to Wiseman's Ferry Bowenfels to Marsden's and Lowther	, , ,		Reven		1883 1876 1883 1881	,, ,, ,,		18 0 0 5 0 0 9,272 17 2 60 18 0 212 8 8	18 0 0 5 0 0 1,242 12 4 60 18 0 155 10 8		
Yarramundi, via Aston's Falls, to Road, Richmond Bridge to Kurragong. Richmond Bridge to Mudgee Road, Bowenfels Pitt Town to Wiseman's Ferry Bowenfels to Marsden's and Lowther Wilberforce to Pitt Town Punt	, , ,		Reven		1883 " 1876 1883	" ···		18 0 0 5 0 0 9,272 17 2 60 18 0 212 8 8 41 1 6	18 0 0 5 0 0 1,242 12 4 60 18 0 155 10 8 41 1 6		
Yarramundi, via Aston's Falls, to Road, Richmond Bridge to Kurragong. Richmond Bridge to Mudgee Road, Bowenfels Pitt Town to Wiseman's Ferry Bowenfels to Marsden's and Lowther Wilberforce to Pitt Town Punt Oberon to Shooter's Hill	3		Reven		1883 1876 1883 1881 1883	;; ;; ;;		18 0 0 5 0 0 9,272 17 2 60 18 0 212 8 8	18 0 0 5 0 0 1,242 12 4 60 18 0 155 10 8 41 1 6		
Yarramundi, via Aston's Falls, to Road, Richmond Bridge to Kurragong. Richmond Bridge to Mudgee Road, Bowenfels Pitt Town to Wiseman's Ferry Bowenfels to Marsden's and Lowther Wilberforce to Pitt Town Punt Oberon to Shooter's Hill	), ), ), ),		Reven		1883 1876 1883 1881 1883	;; ;; ;; ;;		18 0 0 5 0 0 9,272 17 2 60 18 0 212 8 8 41 1 6 88 0 0	18 0 0 5 0 0 1,242 12 4 60 18 0 155 10 8 41 1 6 88 0 0		
Yarramundi, via Aston's Falls, to Road, Richmond Bridge to Kurragong.  Richmond Bridge to Mudgee Road, Bowenfels Pitt Town to Wiseman's Ferry  Bowenfels to Marsden's and Lowther Wilberforce to Pitt Town Punt Oberon to Shooter's Hill  Main West Road, Little Hartley, to Mount Wilson	, , , , , , , , , , , , , , , , , , ,		Reven		1883 1876 1883 1881	;; ;; ;; ;; ;;		18 0 0 5 0 0 9,272 17 2 60 18 0 212 8 8 41 1 6 88 0 0 382 5 0	18 0 0 5 0 0 1,242 12 4 60 18 0 155 10 8 41 1 6 88 0 0 157 5 0		
Yarramundi, via Aston's Falls, to Road, Richmond Bridge to Kurragong. Richmond Bridge to Mudgee Road, Bowenfels Pitt Town to Wiseman's Ferry Bowenfels to Marsden's and Lowther Wilberforce to Pitt Town Punt Oberon to Shooter's Hill Main West Road, Little Hartley, to Mount Wilson Mick's Mount to Oberon and Swatchfield Road	), ), ), ),		Reven		1883 1876 1883 1881 1882 ""	;; ;; ;; ;;		18 0 0 5 0 0 9,272 17 2 60 18 0 212 8 8 41 1 6 88 0 0 382 5 0 299 19 6	18 0 0 5 0 0 1,242 12 4 60 18 0 155 10 8 41 1 6 88 0 0		
Yarramundi, via Aston's Falls, to Road, Richmond Bridge to Kurragong. Richmond Bridge to Mudgee Road, Bowenfels Pitt Town to Wiseman's Ferry Bowenfels to Marsden's and Lowther Wilberforce to Pitt Town Punt Oberon to Shooter's Hill Main West Road, Little Hartley, to Mount Wilson Mick's Mount to Oberon and Swatchfield Road Oberon to Fish River Caves	33 33 33 33 34 35 37 38		Reven		1883 1876 1883 1881 1883	;; ;; ;; ;; ;; ;;		18 0 0 5 0 0 9,272 17 2 60 18 0 212 8 8 41 1 6 88 0 0 382 5 0 299 19 6	18 0 0 5 0 0 1,242 12 4 60 18 0 155 10 8 41 1 6 88 0 0 157 5 0 63 15 0		
Yarramundi, via Aston's Falls, to Road, Richmond Bridge to Kurragong. Richmond Bridge to Mudgee Road, Bowenfels Pitt Town to Wiseman's Ferry Bowenfels to Marsden's and Lowther Wilberforce to Pitt Town Punt Oberon to Shooter's Hill Main West Road, Little Hartley, to Mount Wilson Mick's Mount to Oberon and Swatchfield Road Oberon to Fish River Caves Mount Victoria to Govett's Leap and Mount St. Georg	, , , , , , , , , , , , , , , , , , ,		Reven		1883 1876 1883 1881 1883 1882 1878	,, ,, ,, ,, ,, ,,		18 0 0 5 0 0 9,272 17 2 60 18 0 212 8 8 41 1 6 88 0 0 382 5 0 299 19 6 1,462 4 3	18 0 0 5 0 0 1,242 12 4 60 18 0 155 10 8 41 1 6 88 0 0 157 5 0 63 15 0 125 19 3		
Yarramundi, via Aston's Falls, to Road, Richmond Bridge to Kurragong. Richmond Bridge to Mudgee Road, Bowenfels Pitt Town to Wiseman's Ferry Bowenfels to Marsden's and Lowther Wilberforce to Pitt Town Punt Oberon to Shooter's Hill Main West Road, Little Hartley, to Mount Wilson Mick's Mount to Oberon and Swatchfield Road Oberon to Fish River Caves Mount Victoria to Govett's Leap and Mount St. Georg	3		Reven		1883 1876 1883 1881 1882 1882 1882 1882	;; ;; ;; ;; ;; ;; ;;		18 0 0 5 0 0 9,272 17 2 60 18 0 212 8 8 41 1 6 88 0 0 382 5 0 299 19 6 1,462 4 3 528 12 7	18 0 0 5 0 0 1,242 12 4 60 18 0 155 10 8 41 1 6 88 0 0 157 5 0 63 15 0 125 19 3 69 6 4		
Yarramundi, via Aston's Falls, to Road, Richmond Bridge to Kurragong. Richmond Bridge to Mudgee Road, Bowenfels Pitt Town to Wiseman's Ferry Bowenfels to Marsden's and Lowther Wilberforce to Pitt Town Punt Oberon to Shooter's Hill Main West Road, Little Hartley, to Mount Wilson Mick's Mount to Oberon and Swatchfield Road Oberon to Fish River Caves Mount Victoria to Govett's Leap and Mount St. Georg	31		Reven		1883 1876 1883 1881 1883 1882 1882 1878	,, ,, ,, ,, ,, ,,		18 0 0 5 0 0 5 0 0 0 0 0 0 0 0 0 0 0 0 0	18 0 0 5 0 0 1,242 12 4 60 18 0 155 10 8 41 1 6 88 0 0 157 5 0 63 15 0 125 19 3 69 6 4 151 12 6		
Yarramundi, via Aston's Falls, to Road, Richmond Bridge to Kurragong. Richmond Bridge to Mudgee Road, Bowenfels Pitt Town to Wiseman's Ferry Bowenfels to Marsden's and Lowther Wilberforce to Pitt Town Punt Oberon to Shooter's Hill Main West Road, Little Hartley, to Mount Wilson Mick's Mount to Oberon and Swatchfield Road Oberon to Fish River Caves Mount Victoria to Govett's Leap and Mount St. Georg Mount Victoria to Mount Wilson Lowther to Rydal	31		Reven		1883 1876 1883 1881 1882 1882 1878 1878 1878	;; ;; ;; ;; ;; ;; ;;		18 0 0 5 0 0 5 0 0 0 0 0 0 0 0 0 0 0 0 0	18 0 0 5 0 0 1,242 12 4 60 18 0 155 10 8 41 1 6 88 0 0 157 5 0 63 15 0 125 19 3 69 6 4		
Yarramundi, via Aston's Falls, to Road, Richmond Bridge to Kurragong. Richmond Bridge to Mudgee Road, Bowenfels Pitt Town to Wiseman's Ferry Bowenfels to Marsden's and Lowther Wilberforce to Pitt Town Punt Oberon to Shooter's Hill Main West Road, Little Hartley, to Mount Wilson Mick's Mount to Oberon and Swatchfield Road Oberon to Fish River Caves Mount Victoria to Govett's Leap and Mount St. Georg Mount Victoria to Mount Wilson Lowther to Rydal Hartley to Lithgow	3		Reven		1883 1876 1883 1881 1882 1882 1878 1878 1878	,, ,, ,, ,, ,, ,, ,, ,, ,, ,,		18 0 0 5 0 0 5 0 0 0 0 0 0 0 0 0 0 0 0 0	18 0 0 5 0 0 0 0 0 0 0 0 0 0 0 0 0 0 0 0		
Yarramundi, via Aston's Falls, to Road, Richmond Bridge to Kurragong. Richmond Bridge to Mudgee Road, Bowenfels Pitt Town to Wiseman's Ferry Bowenfels to Marsden's and Lowther Wilberforce to Pitt Town Punt Oberon to Shooter's Hill Main West Road, Little Hartley, to Mount Wilson Mick's Mount to Oberon and Swatchfield Road Oberon to Fish River Caves Mount Victoria to Govett's Leap and Mount St. Georg Mount Victoria to Mount Wilson Lowther to Rydal Hartley to Lithgow	39 39 39 39 39 39 39 39 39 39 30 31 32 33 34 35 36 37 38 39 39 30 30 30 30 31 32 33 34 35 36 37 38 39 30		Reven		1883 1876 1883 1881 1883 1882 1882 1878	,, ,, ,, ,, ,, ,, ,, ,, ,, ,, ,, ,,		18 0 0 5 0 0 5 0 0 0 0 0 0 0 0 0 0 0 0 0	18 0 0 5 0 0 0 0 0 0 0 0 0 0 0 0 0 0 0 0		
Yarramundi, via Aston's Falls, to Road, Richmond Bridge to Kurragong. Richmond Bridge to Mudgee Road, Bowenfels Pitt Town to Wiseman's Ferry Bowenfels to Marsden's and Lowther Wilberforce to Pitt Town Punt Oberon to Shooter's Hill Main West Road, Little Hartley, to Mount Wilson Mick's Mount to Oberon and Swatchfield Road Oberon to Fish River Caves Mount Victoria to Govett's Leap and Mount St. Georg Mount Victoria to Mount Wilson Lowther to Rydal Lowther to Rydal Hartley to Littlegow Main West Road, Little Hartley, to Gambenang	39 39		Reven		1883 1876 1883 1881 1882 1878 1878 1878 1878 1878 1878	,, ,, ,, ,, ,, ,, ,, ,, ,, ,,		18 0 0 5 0 0 5 0 0 0 0 0 0 0 0 0 0 0 0 0	18 0 0 5 0 0 0 0 0 0 0 0 0 0 0 0 0 0 0 0	1	
Yarramundi, via Aston's Falls, to Road, Richmond Bridge to Kurragong. Richmond Bridge to Mudgee Road, Bowenfels Pitt Town to Wiseman's Ferry Bowenfels to Marsden's and Lowther Wilberforce to Pitt Town Punt Oberon to Shooter's Hill Main West Road, Little Hartley, to Mount Wilson Mick's Mount to Oberon and Swatchfield Road Oberon to Fish River Caves Mount Victoria to Govett's Leap and Mount St. Georg Mount Victoria to Mount Wilson Lowther to Rydal Hartley to Lithgow Main West Road, Little Hartley, to Gambenang Hartley to Oberon	39 39 39 39 39 39 39 39 39 39 39 39 39 39 39 39		Reven		1883 1876 1883 1881 1882 1882 1878 1878 1878	,, ,, ,, ,, ,, ,, ,, ,, ,, ,, ,, ,,		18 0 0 5 0 0 5 0 0 0 0 0 0 0 0 0 0 0 0 0	18 0 0 5 0 0 0 0 0 0 0 0 0 0 0 0 0 0 0 0		
Yarramundi, via Aston's Falls, to Road, Richmond Bridge to Kurragong. Richmond Bridge to Mudgee Road, Bowenfels Pitt Town to Wiseman's Ferry Bowenfels to Marsden's and Lowther Wilberforce to Pitt Town Punt Oberon to Shooter's Hill Main West Road, Little Hartley, to Mount Wilson Mick's Mount to Oberon and Swatchfield Road Oberon to Fish River Caves Mount Victoria to Govett's Leap and Mount St. Georg Mount Victoria to Govett's Leap and Mount St. Georg Mount Victoria to Mount Wilson Lowther to Rydal Hartley to Lithgow Main West Road, Little Hartley, to Gambenang Hartley to Oberon Little River to Oberon	39 39		Reven		1883 1876 1883 1881 1882 1878 1878 1879 1877	;; ;; ;; ;; ;; ;; ;; ;; ;; ;; ;;		18 0 0 5 0 0 5 0 0 0 0 0 0 0 0 0 0 0 0 0	18 0 0 5 0 0 0 0 0 0 0 0 0 0 0 0 0 0 0 0		
Yarramundi, via Aston's Falls, to Road, Richmond Bridge to Kurragong. Richmond Bridge to Mudgee Road, Bowenfels Pitt Town to Wiseman's Ferry Bowenfels to Marsden's and Lowther Wilberforce to Pitt Town Punt Oberon to Shooter's Hill Main West Road, Little Hartley, to Mount Wilson Mick's Mount to Oberon and Swatchfield Road Oberon to Fish River Caves Mount Victoria to Govett's Leap and Mount St. Georg Mount Victoria to Mount Wilson Lowther to Rydal Hartley to Lithgow Main West Road, Little Hartley, to Gambenang Hartley to Oberon Little River to Oberon	31		Reven		1883 1876 1883 1881 1882 1878 1878 1878 1878 1878 1878	)) )) )) )) )) )) )) )) )) ))		18 0 0 5 0 0 5 0 0 0 0 0 0 0 0 0 0 0 0 0	18 0 0 5 0 0  1,242 12 4 60 18 0 155 10 8 41 1 6 88 0 0 157 5 0 63 15 0 125 19 3 69 6 4 151 12 6 208 11 8 250 4 2 144 15 0 419 10 6 150 3 2		
Yarramundi, via Aston's Falls, to Road, Richmond Bridge to Kurragong. Richmond Bridge to Mudgee Road, Bowenfels Pitt Town to Wiseman's Ferry  Bowenfels to Marsden's and Lowther Wilberforce to Pitt Town Punt Oberon to Shooter's Hill Main West Road, Little Hartley, to Mount Wilson Mick's Mount to Oberon and Swatchfield Road Oberon to Fish River Caves Mount Victoria to Govett's Leap and Mount St. Georg Mount Victoria to Mount Wilson Lowther to Rydal Hartley to Lithgow Main West Road, Little Hartley, to Gambenang Hartley to Oberon Little River to Oberon Little River to Oberon Tarana Railway Station to Oberon	30		Reven		1883 1876 1883 1881 1883 1882 1878 1878 1877 1877 1877 1879	;; ;; ;; ;; ;; ;; ;; ;; ;; ;; ;;		18 0 0 5 0 0 5 0 0 0 0 0 0 0 0 0 0 0 0 0	18 0 0 5 0 0 0 0 0 0 0 0 0 0 0 0 0 0 0 0		
Yarramundi, via Aston's Falls, to Road, Richmond Bridge to Kurragong. Richmond Bridge to Mudgee Road, Bowenfels Pitt Town to Wiseman's Ferry Bowenfels to Marsden's and Lowther Wilberforce to Pitt Town Punt Oberon to Shooter's Hill Main West Road, Little Hartley, to Mount Wilson Mick's Mount to Oberon and Swatchfield Road Oberon to Fish River Caves Mount Victoria to Govett's Leap and Mount St. Georg Mount Victoria to Mount Wilson Lowther to Rydal Hartley to Littlgow Main West Road, Little Hartley, to Gambenang Hartley to Oberon Little River to Oberon Little River to Oberon Tarana Railway Station to Oberon Oberon to Swatchfield	31		Reven		1883  1876  1883  1881  1882  1882  1888  1877  1877  1877  1877  1877	)) )) )) )) )) )) )) )) )) ))		18 0 0 5 0 0 5 0 0 0 0 0 0 0 0 0 0 0 0 0	18 0 0 5 0 0 0 0 0 0 0 0 0 0 0 0 0 0 0 0		
Yarramundi, via Aston's Falls, to Road, Richmond Bridge to Kurragong. Richmond Bridge to Mudgee Road, Bowenfels Pitt Town to Wiseman's Ferry Bowenfels to Marsden's and Lowther	39 39		Reven		1883  1876  1883  1881  1882  1882  1888  1877  1877  1877  1877  1877	)) )) )) )) )) )) )) )) )) )) ))		18 0 0 5 0 0 5 0 0 0 0 0 0 0 0 0 0 0 0 0	18 0 0 5 0 0 0 1,242 12 4 60 18 0 155 10 8 41 1 6 88 0 0 157 5 0 63 15 0 125 19 3 69 6 4 151 12 6 208 11 8 250 4 2 144 15 0 419 10 6 150 3 2 731 12 6 192 7 7		
Yarramundi, via Aston's Falls, to Road, Richmond Bridge to Kurragong. Richmond Bridge to Mudgee Road, Bowenfels Pitt Town to Wiseman's Ferry Bowenfels to Marsden's and Lowther	39 39		Reven		1883 1876 1883 1881 1882 1878 1879 1879 1877 1879	)) )) )) )) )) )) )) )) )) )) ))		18 0 0 5 0 0 5 0 0 0 0 0 0 0 0 0 0 0 0 0	18 0 0 5 0 0  1,242 12 4 60 18 0 155 10 8 41 1 6 88 0 0 157 5 0 63 15 0 125 19 3 69 6 4 151 12 6 208 11 18 250 4 2 144 15 0 419 10 6 150 3 2 731 12 6 192 7 7 109 4 0		
Yarramundi, via Aston's Falls, to Road, Richmond Bridge to Kurragong. Richmond Bridge to Mudgee Road, Bowenfels Pitt Town to Wiseman's Ferry  Bowenfels to Marsden's and Lowther Wilberforce to Pitt Town Punt Oberon to Shooter's Hill Main West Road, Little Hartley, to Mount Wilson Mick's Mount to Oberon and Swatchfield Road Oberon to Fish River Caves Mount Victoria to Govett's Leap and Mount St. Georg Mount Victoria to Govett's Leap and Mount St. Georg Mount Victoria to Mount Wilson Lowther to Rydal Hartley to Lithgow Main West Road, Little Hartley, to Gambenang Hartley to Oberon Little River to Oberon Tarana Railway Station to Oberon Oberon to Swatchfield Genkin to Oberon O'Connell Plains, via Wiseman's Creek, to 14-mile Tree	39 39		Reven		1883  1876  1883  1881  1882  1882  1888  1877  1877  1877  1877  1877	)) )) )) )) )) )) )) )) )) )) ))		18 0 0 5 0 0 5 0 0 0 0 0 0 0 0 0 0 0 0 0	18 0 0 5 0 0 0 1,242 12 4 60 18 0 155 10 8 41 1 6 88 0 0 157 5 0 63 15 0 125 19 3 69 6 4 151 12 6 208 11 8 250 4 2 144 15 0 419 10 6 150 3 2 731 12 6 192 7 7		
Yarramundi, via Aston's Falls, to Road, Richmond Bridge to Kurragong. Richmond Bridge to Mudgee Road, Bowenfels Pitt Town to Wiseman's Ferry Bowenfels to Marsden's and Lowther Wilberforce to Pitt Town Punt Oberon to Shooter's Hill Main West Road, Little Hartley, to Mount Wilson Mick's Mount to Oberon and Swatchfield Road Oberon to Fish River Caves Mount Victoria to Govett's Leap and Mount St. Georg Mount Victoria to Mount Wilson Lowther to Rydal Hartley to Lithgow Main West Road, Little Hartley, to Gambenang Hartley to Oberon Little River to Oberon Tarana Railway Station to Oberon O'Connell Plains, via Wiseman's Creek, to 14-mile Tree Oberon and Swatchfield Road.	39 39		Reven		1883  1876  1883  1883  1883  1882  1878  1878  1877  1877  1877  1877	)) )) )) )) )) )) )) )) )) )) ))		18 0 0 5 0 0 5 0 0 0 0 0 0 0 0 0 0 0 0 0	18 0 0 5 0 0  1,242 12 4 60 18 0 155 10 8 41 1 6 88 0 0 157 5 0 63 15 0 125 19 3 69 6 4 151 12 6 208 11 18 250 4 2 144 15 0 419 10 6 150 3 2 731 12 6 192 7 7 109 4 0		
Yarramundi, via Aston's Falls, to Road, Richmond Bridge to Kurragong. Richmond Bridge to Mudgee Road, Bowenfels Pitt Town to Wiseman's Ferry Bowenfels to Marsden's and Lowther Wilberforce to Pitt Town Punt Oberon to Shooter's Hill Main West Road, Little Hartley, to Mount Wilson Mick's Mount to Oberon and Swatchfield Road Oberon to Fish River Caves Mount Victoria to Govett's Leap and Mount St. Georg Mount Victoria to Mount Wilson Lowther to Bydal Hartley to Lithgow Main West Road, Little Hartley, to Gambenang Hartley to Oberon Little River to Oberon Tarana Railway Station to Oberon O'Connell Plains, via Wiseman's Creek, to 14-mile Tree Oberon and Swatchfield Road. Mudgee Road, near Middle Creek, to Meadow Flat	39 39		Reven		1883  1876  1883  1883  1883  1882  1878  1878  1877  1877  1877  1877	)) )) )) )) )) )) )) )) )) )) )) ))		18 0 0 5 0 0 5 0 0 0 5 0 0 0 0 0 0 0 0 0	18 0 0 5 0 0  1,242 12 4 60 18 0 155 10 8 41 1 6 88 0 0 157 5 0 63 15 0 125 19 3 69 6 4 151 12 6 208 11 8 250 4 2 144 15 0 419 10 6 150 3 2 731 12 6 192 7 7 109 4 0 107 4 3		
Yarramundi, via Aston's Falls, to Road, Richmond Bridge to Kurragong. Richmond Bridge to Mudgee Road, Bowenfels Pitt Town to Wiseman's Ferry Bowenfels to Marsden's and Lowther Wilberforce to Pitt Town Punt Oberon to Shooter's Hill Main West Road, Little Hartley, to Mount Wilson Mick's Mount to Oberon and Swatchfield Road Oberon to Fish River Caves Mount Victoria to Govett's Leap and Mount St. Georg Mount Victoria to Mount Wilson Lowther to Rydal Hartley to Lithgow Main West Road, Little Hartley, to Gambenang Hartley to Oberon Little River to Oberon Tarana Railway Station to Oberon O'Connell Plains, via Wiseman's Creek, to 14-mile Tree Oberon and Swatchfield Road. Mudgee Road, near Middle Creek, to Meadow Flat	39 39		Reven		1883  1876  1883  1881  1882  1878  1880  1877  1877  1877  1877  1877  1877  1878  1877  1878  1877	,,,,,,,,,,,,,,,,,,,,,,,,,,,,,,,,,,,,,,		18 0 0 5 0 0 5 0 0 0 0 0 0 0 0 0 0 0 0 0	18 0 0 5 0 0  1,242 12 4 60 18 0 155 10 8 41 1 6 88 0 0 157 5 0 63 15 0 125 19 3 69 6 4 151 12 6 208 11 8 250 4 2 144 15 0 419 10 6 150 3 2 731 12 6 192 7 7 109 4 0 107 4 3		
Yarramundi, via Aston's Falls, to Road, Richmond Bridge to Kurragong. Richmond Bridge to Mudgee Road, Bowenfels Pitt Town to Wiseman's Ferry  Bowenfels to Marsden's and Lowther Wilberforce to Pitt Town Punt Oberon to Shooter's Hill Main West Road, Little Hartley, to Mount Wilson Mick's Mount to Oberon and Swatchfield Road Oberon to Fish River Caves Mount Victoria to Govett's Leap and Mount St. Georg Mount Victoria to Mount Wilson Lowther to Bydal Hartley to Lithgow Main West Road, Little Hartley, to Gambenang Hartley to Oberon Little River to Oberon Tarana Railway Station to Oberon O'Connell Plains, via Wiseman's Creek, to 14-mile Tree Oberon and Swatchfield Road. Mudgee Road, near Middle Creek, to Meadow Flat Mudgee Road to Wolgan Valley	39 39		Reven		1883  1876  1883  1883  1883  1882  1878  1878  1877  1877  1877  1877	)) )) )) )) )) )) )) )) )) )) )) ))		18 0 0 5 0 0 5 0 0 0 5 0 0 0 0 0 0 0 0 0	18 0 0 5 0 0  1,242 12 4 60 18 0 155 10 8 41 1 6 88 0 0 157 5 0 63 15 0 125 19 3 69 6 4 151 12 6 208 11 18 250 4 2 144 15 0 419 10 6 150 3 2 731 12 6 192 7 7 109 4 0 107 4 3		
Yarramundi, via Aston's Falls, to Road, Richmond Bridge to Kurragong. Richmond Bridge to Mudgee Road, Bowenfels Pitt Town to Wiseman's Ferry  Bowenfels to Marsden's and Lowther Wilberforce to Pitt Town Punt Oberon to Shooter's Hill Main West Road, Little Hartley, to Mount Wilson Mick's Mount to Oberon and Swatchfield Road Oberon to Fish River Caves Mount Victoria to Govett's Leap and Mount St. Georg Mount Victoria to Mount Wilson Lowther to Rydal Hartley to Lithgow Main West Road, Little Hartley, to Gambenang Hartley to Oberon Little River to Oberon Dittle River to Oberon Oberon to Swatchfield Genkin to Oberon O'Connell Plains, via Wiseman's Creek, to 14-mile Tree Oberon and Swatchfield Road. Mudgee Road, near Middle Creek, to Meadow Flat Mudgee Road, near Middle Creek, to Meadow Flat Mudgee Road to Wolgan Valley Bowenfels to Wallerawang	39 39		Reven	aue.	1883 1876 1883 1883 1883 1882 1878 1877 1879 1877 1879 1877 1878 1877 1878 1877 1878 1877 1878 1877 1878 1877 1878 1877 1878	,,,,,,,,,,,,,,,,,,,,,,,,,,,,,,,,,,,,,,		18 0 0 5 0 0 5 0 0 0 5 0 0 0 0 0 0 0 0 0	18 0 0 5 0 0  1,242 12 4 60 18 0 155 10 8 41 1 6 88 0 0 157 5 0 63 15 0 125 19 3 69 6 4 151 12 6 208 11 8 250 4 2 144 15 0 419 10 6 150 3 2 731 12 6 192 7 7 109 4 0 107 4 3		
Yarramundi, via Aston's Falls, to Road, Richmond Bridge to Kurragong. Richmond Bridge to Mudgee Road, Bowenfels Pitt Town to Wiseman's Ferry Bowenfels to Marsden's and Lowther Wilberforce to Pitt Town Punt Oberon to Shooter's Hill Main West Road, Little Hartley, to Mount Wilson Mick's Mount to Oberon and Swatchfield Road Oberon to Fish River Caves Mount Victoria to Govett's Leap and Mount St. Georg Mount Victoria to Mount Wilson Lowther to Rydal Hartley to Lithgow Main West Road, Little Hartley, to Gambenang Hartley to Oberon Tarana Railway Station to Oberon Tarana Railway Station to Oberon O'Connell Plains, via Wiseman's Creek, to 14-mile Tree Oberon and Swatchfield Road. Mudgee Road, near Middle Creek, to Meadow Flat Mudgee Road to Wolgan Valley Bowenfels to Wallerawang Mappie Hollow to O'Connell Plains	39 39		Reven	aue.	1883 1876 1883 1883 1883 1882 1878 1877 1879 1877 1879 1877 1878 1877 1878 1877 1878 1877 1878 1877 1878 1877 1878 1877 1878	n n		18 0 0 5 0 0 5 0 0 0 5 0 0 0 0 0 0 0 0 0	18 0 0 5 0 0  1,242 12 4 60 18 0 155 10 8 41 1 6 88 0 0 157 5 0 63 15 0 125 19 3 69 6 4 151 12 6 208 11 8 250 4 2 144 15 0 419 10 6 150 3 2 731 12 6 192 7 7 109 4 0 107 4 3  185 16 4 93 17 0 288 8 0		
Yarramundi, via Aston's Falls, to Road, Richmond Bridge to Kurragong. Richmond Bridge to Mudgee Road, Bowenfels Pitt Town to Wiseman's Ferry Bowenfels to Marsden's and Lowther Wilberforce to Pitt Town Punt Oberon to Shooter's Hill Main West Road, Little Hartley, to Mount Wilson Mick's Mount to Oberon and Swatchfield Road Oberon to Fish River Caves Mount Victoria to Govett's Leap and Mount St. Georg Mount Victoria to Mount Wilson Lowther to Rydal Hartley to Lithgow Main West Road, Little Hartley, to Gambenang Hartley to Oberon Tarana Railway Station to Oberon Tarana Railway Station to Oberon O'Connell Plains, via Wiseman's Creek, to 14-mile Tree Oberon and Swatchfield Road. Mudgee Road, near Middle Creek, to Meadow Flat Mudgee Road to Wolgan Valley Bowenfels to Wallerawang Mappie Hollow to O'Connell Plains	30  31  32  33  34  35  36  37  38  39  30  31  32  33  34  35  37  38  39  30  31  32  33  34  35  37  38  39  30  31  32  33  34  35  36  37  38  39  30  30  31  32  33  34  35  36  37  38  39  30  30  31  32  33  34  35  36  37  38  39  30  30  31  32  33  34  35  36  37  38  39  39  30  30  31  32  33  34  35  36  37  38  39  30  30  30  31  32  33  34  35  36  37  38  39  30  30  30  31  32  33  34  35  36  37  38  39  30		Reven	aue.	1883  1876  1883  1883  1883  1882  1878  1877  1877  1878  1877  1878  1878  1877  1878  1878  1878  1878  1878  1878  1878  1878  1878  1878  1878  1878  1878  1878	, , , , , , , , , , , , , , , , , , ,		18 0 0 5 0 0  9,272 17 2 60 18 0 212 8 8 41 1 6 88 0 0 382 5 0 299 19 6 1,462 4 3 528 12 7 498 12 0 837 9 2 1,723 16 3 691 2 3 2,959 13 6 1,011 10 2 4,024 13 4 1,952 4 7 1,186 7 11 1,261 17 10  1,305 16 10 905 17 7 1,306 16 10 4,495 8 1	18 0 0 5 0 0  1,242 12 4 60 18 0 155 10 8 41 1 6 88 0 0 157 5 0 63 15 0 125 19 3 69 6 4 151 12 6 208 11 8 250 4 2 144 15 0 419 10 6 150 3 2 731 12 6 192 7 7 109 4 0 107 4 3  185 16 4 93 17 0 288 8 0 124 19 0		
Yarramundi, via Aston's Falls, to Road, Richmond Bridge to Kurragong. Richmond Bridge to Mudgee Road, Bowenfels Pitt Town to Wiseman's Ferry  Bowenfels to Marsden's and Lowther Wilberforce to Pitt Town Punt Oberon to Shooter's Hill Main West Road, Little Hartley, to Mount Wilson Mick's Mount to Oberon and Swatchfield Road Oberon to Fish River Caves Mount Victoria to Govett's Leap and Mount St. Georg Mount Victoria to Mount Wilson Lowther to Rydal Hartley to Lithgow Main West Road, Little Hartley, to Gambenang Hartley to Oberon Little River to Oberon Tarana Railway Station to Oberon O'Connell Plains, via Wiseman's Creek, to 14-mile Tree Oberon and Swatchfield Road. Mudgee Road, near Middle Creek, to Meadow Flat Mudgee Road to Wolgan Valley Bowenfels to Wallerawang Magpie Hollow to O'Connell Plains Meadow Flat to Mitchell's Creek	30 31 32 33 34 35 37 38 39		Reven	aue.	1883  1876  1883  1883  1883  1883  1884  1878  1877  1877  1877  1878  1877  1877  1878  1877  1878  1877  1878  1877  1878  1877  1878  1877  1878  1877  1878  1877  1878  1877  1878  1878  1877  1878  1877  1878  1878  1877	n n		18 0 0 5 0 0 5 0 0 9,272 17 2 60 18 0 212 8 8 41 1 6 88 0 0 382 5 0 299 19 6 1,462 4 3 528 12 7 498 12 0 837 9 2 1,723 16 3 691 2 3 2,959 13 6 1,011 10 2 4,024 13 4 1,952 4 7 1,186 7 11 1,261 17 10  1,305 16 10 905 17 7 1,306 16 10 4,495 8 1 408 7 0	18 0 0 5 0 0  1,242 12 4 60 18 0 155 10 8 41 1 6 88 0 0 157 5 0 63 15 0 125 19 3 69 6 4 151 12 6 208 11 8 250 4 2 144 15 0 419 10 6 150 3 2 731 12 6 192 7 7 109 4 0 107 4 3  185 16 4 93 17 0 288 8 0 124 19 0 72 7		
Yarramundi, via Aston's Falls, to Road, Richmond Bridge to Kurragong. Richmond Bridge to Mudgee Road, Bowenfels Pitt Town to Wiseman's Ferry Bowenfels to Marsden's and Lowther Wilberforce to Pitt Town Punt Oberon to Shooter's Hill Main West Road, Little Hartley, to Mount Wilson Mick's Mount to Oberon and Swatchfield Road Oberon to Fish River Caves Mount Victoria to Govett's Leap and Mount St. Georg Mount Victoria to Mount Wilson Lowther to Rydal Hartley to Lithgow Main West Road, Little Hartley, to Gambenang Hartley to Oberon Little River to Oberon Tarana Railway Station to Oberon O'Connell Plains, via Wiseman's Creek, to 14-mile Tree Oberon and Swatchfield Road. Mudgee Road to Wolgan Valley Bowenfels to Wallerawang Magpie Hollow to O'Connell Plains Meadow Flat to Mitchell's Creek Bathurst, via Cowra, to Grenfell	30  31  32  33  34  35  36  37  38  39  30  31  32  33  34  35  37  38  39  30  31  32  33  34  35  37  38  39  30  31  32  33  34  35  36  37  38  39  30  30  31  32  33  34  35  36  37  38  39  30  30  31  32  33  34  35  36  37  38  39  30  30  31  32  33  34  35  36  37  38  39  39  30  30  31  32  33  34  35  36  37  38  39  30  30  30  31  32  33  34  35  36  37  38  39  30  30  30  31  32  33  34  35  36  37  38  39  30		Reven	aue.	1883  1876  1883  1883  1883  1882  1878  1877  1877  1877  1878  1877  1877  1877  1877  1877  1877  1877  1877  1877  1877  1877  1878  1877  1878  1877  1878  1877  1878  1877	, , , , , , , , , , , , , , , , , , ,		18 0 0 5 0 0  9,272 17 2 60 18 0 212 8 8 41 1 6 88 0 0 382 5 0 299 19 6 1,462 4 3 528 12 7 498 12 0 837 9 2 1,723 16 3 691 2 3 2,959 13 6 1,011 10 2 4,024 13 4 1,952 4 7 1,186 7 11 1,261 17 10  1,305 16 10 905 17 7 1,306 16 10 4,495 8 1	18 0 0 5 0 0  1,242 12 4 60 18 0 155 10 8 41 1 6 88 0 0 157 5 0 63 15 0 125 19 3 69 6 4 151 12 6 208 11 8 250 4 2 144 15 0 419 10 6 150 3 2 731 12 6 192 7 7 109 4 0 107 4 3  185 16 4 93 17 0 288 8 0 124 19 0 72 7		
Yarramundi, via Aston's Falls, to Road, Richmond Bridge to Kurragong. Richmond Bridge to Mudgee Road, Bowenfels Pitt Town to Wiseman's Ferry  Bowenfels to Marsden's and Lowther Wilberforce to Pitt Town Punt Oberon to Shooter's Hill Main West Road, Little Hartley, to Mount Wilson Mick's Mount to Oberon and Swatchfield Road Oberon to Fish River Caves Mount Victoria to Govett's Leap and Mount St. Georg Mount Victoria to Mount Wilson Lowther to Rydal Hartley to Lithgow Main West Road, Little Hartley, to Gambenang Hartley to Oberon Little River to Oberon Tarana Railway Station to Oberon O'Connell Plains, via Wiseman's Creek, to 14-mile Tree Oberon and Swatchfield Road. Mudgee Road, near Middle Creek, to Meadow Flat Mudgee Road to Wolgan Valley Bowenfels to Wallerawang Magpie Hollow to O'Connell Plains Meadow Flat to Mitchell's Creek	30 31 32 33 34 35 36 37 38 39		Reven	aue.	1883  1876  1883  1883  1883  1883  1884  1878  1877  1877  1877  1878  1877  1877  1878  1877  1878  1877  1878  1877  1878  1877  1878  1877  1878  1877  1878  1877  1878  1877  1878  1878  1877  1878  1877  1878  1878  1877	, , , , , , , , , , , , , , , , , , ,		18 0 0 5 0 0  9,272 17 2 60 18 0 212 8 8 41 1 6 88 0 0 382 5 0 299 19 6 1,462 4 3 528 12 7 498 12 0 837 9 2 1,723 16 3 691 2 3 2,959 13 6 1,011 10 2 4,024 13 4 1,952 4 7 1,186 7 11 1,261 17 10  1,305 16 10 905 17 7 1,306 16 10 4,495 8 1 408 7 0 68,216 19 3	18 0 0 5 0 0  1,242 12 4 60 18 0 155 10 8 41 1 6 88 0 0 157 5 0 63 15 0 125 19 3 69 6 4 151 12 6 208 11 8 250 4 2 144 15 0 419 10 6 150 3 2 731 12 6 192 7 7 109 4 0 107 4 3  185 16 4 93 17 0 288 8 0 124 19 0 72 7 0 4,386 0 6		
Yarramundi, via Aston's Falls, to Road, Richmond Bridge to Kurragong. Richmond Bridge to Mudgee Road, Bowenfels Pitt Town to Wiseman's Ferry Bowenfels to Marsden's and Lowther Wilberforce to Pitt Town Punt Oberon to Shooter's Hill Main West Road, Little Hartley, to Mount Wilson Mick's Mount to Oberon and Swatchfield Road Oberon to Fish River Caves Mount Victoria to Govett's Leap and Mount St. Georg Mount Victoria to Mount Wilson Lowther to Rydal Hartley to Lithgow Main West Road, Little Hartley, to Gambenang Hartley to Oberon Little River to Oberon Tarana Railway Station to Oberon Oberon to Swatchfield Genkin to Oberon O'Connell Plains, via Wiseman's Creek, to 14-mile Tree Oberon and Swatchfield Road. Mudgee Road, near Middle Creek, to Meadow Flat Mudgee Road to Wolgan Valley Bowenfels to Wallerawang Magpie Hollow to O'Connell Plains Meadow Flat to Mitchell's Creek Bathurst, via Cowra, to Grenfell	30 31 32 33 34 35 36 37 38 39 39 30 31 32 33 34 35 36 37 38 39 39 30 31 32 33 34 35 36 37 38 39 39 39 30 31 32 33 34 35 36 37 38 39 39 39 30 31 32 33 34 35 36 37 38 39 39 39 30 31 32 33 34 35 36 37 38 39 39 39 39 30		Reven	aue.	1883  1876  1883  1883  1883  1882  1878  1877  1877  1877  1878  1877  1877  1877  1877  1877  1877  1877  1877  1877  1877  1877  1878  1877  1878  1877  1878  1877  1878  1877	, , , , , , , , , , , , , , , , , , ,		18 0 0 5 0 0 5 0 0 9,272 17 2 60 18 0 212 8 8 41 1 6 88 0 0 382 5 0 299 19 6 1,462 4 3 528 12 7 498 12 0 837 9 2 1,723 16 3 691 2 3 2,959 13 6 1,011 10 2 4,024 13 4 1,952 4 7 1,186 7 11 1,261 17 10  1,305 16 10 905 17 7 1,306 16 10 4,495 8 1 408 7 0	18 0 0 5 0 0  1,242 12 4 60 18 0 155 10 8 41 1 6 88 0 0 157 5 0 63 15 0 125 19 3 69 6 4 151 12 6 208 11 8 250 4 2 144 15 0 419 10 6 150 3 2 731 12 6 192 7 7 109 4 0 107 4 3  185 16 4 93 17 0 288 8 0 124 19 0 72 7		
Yarramundi, via Aston's Falls, to Road, Richmond Bridge to Kurragong. Richmond Bridge to Mudgee Road, Bowenfels Pitt Town to Wiseman's Ferry Bowenfels to Marsden's and Lowther Wilberforce to Pitt Town Punt Oberon to Shooter's Hill Main West Road, Little Hartley, to Mount Wilson Mick's Mount to Oberon and Swatchfield Road Oberon to Fish River Caves Mount Victoria to Govett's Leap and Mount St. Georg Mount Victoria to Mount Wilson Lowther to Rydal Hartley to Lithgow Main West Road, Little Hartley, to Gambenang Hartley to Oberon Little River to Oberon Tarana Railway Station to Oberon Oberon to Swatchfield Genkin to Oberon O'Connell Plains, via Wiseman's Creek, to 14-mile Tree Oberon and Swatchfield Road. Mudgee Road, near Middle Creek, to Meadow Flat Mudgee Road to Wolgan Valley Bowenfels to Wallerawang Magpie Hollow to O'Connell Plains Meadow Flat to Mitchell's Creek Bathurst, via Cowra, to Grenfell	30 31 32 33 34 35 36 37 38 39 39 30 31 32 33 34 35 36 37 38 39 39 30 31 32 33 34 35 36 37 38 39 39 39 30 31 32 33 34 35 36 37 38 39 39 39 30 31 32 33 34 35 36 37 38 39 39 39 30 31 32 33 34 35 36 37 38 39 39 39 39 30		Reven	aue.	1883  1876  1883  1883  1883  1882  1878  1877  1877  1877  1878  1877  1877  1877  1877  1877  1877  1877  1877  1877  1877  1877  1878  1877  1878  1877  1878  1877  1878  1877	, , , , , , , , , , , , , , , , , , ,		18 0 0 5 0 0  9,272 17 2 60 18 0 212 8 8 41 1 6 88 0 0 382 5 0 299 19 6 1,462 4 3 528 12 7 498 12 0 837 9 2 1,723 16 3 691 2 3 2,959 13 6 1,011 10 2 4,024 13 4 1,952 4 7 1,186 7 11 1,261 17 10  1,305 16 10 905 17 7 1,306 16 10 4,495 8 1 408 7 0 68,216 19 3	18 0 0 5 0 0  1,242 12 4 60 18 0 155 10 8 41 1 6 88 0 0 157 5 0 63 15 0 125 19 3 69 6 4 151 12 6 208 11 8 250 4 2 144 15 0 419 10 6 150 3 2 731 12 6 192 7 7 109 4 0 107 4 3  185 16 4 93 17 0 288 8 0 124 19 0 72 7 0 4,386 0 6		

Work, and where situated.	Whether Constructing or under repair.	Estimated Expense.	Fund from which the Expense is defrayed.	When Com- menced.	Whether Finished or Unfinished.	If Finished, actual amount of Expenditure.	If Unfinished, amount of Expenditure to 31 December, 1883.	Amount expended in 1883.	Amount expended for Furniture in 1883.	Remarks.
ROADS AND BRIDGES—continued.  Bathurst and Gorman's Hill Road to Campbell's River Bathurst to Gorman's Hill and Perth Railway Station Bathurst to O'Connell Plains  Bathurst, via Dirty Swamp, to O'Connell Plains Bathurst and O'Connell Plains, at Coye's Hill, to	Maintenance, Repairs, and construction.			1879 1878 1876 1872	Unfinished ,, ,,		£ s. d. 1,481 13 0 642 10 10 6,075 4 6 1,924 5 2	£ s. d. 246 4 4 136 15 8 667 10 0 209 0 0	£ s. d.	
Cooper's, over Bridge Bathurst, via Kelloshiel, to near Monkey Hill Bathurst and Caloola Road to Rockley Hill Bathurst and Caloola Road to Teapot Swamp Bathurst and Caloola Road, via the Limekilns, at Cow Flat, to Rockley Road	,, ,, ,,			1880 1878 1873 1878 1874	,, ,, ,,		250 6 8 19,057 0 0 8,116 9 1 784 17 4 3,193 14 7	826 10 3 596 13 5 122 19 6 293 2 6	•	
Bathurst to Sofala	,, ,, ,, ,,			1871 1864 1879 1877	), ), ), ),		17,898 17 4 7,891 17 6 330 11 6 5,187 1 8 1,394 8 7	1,835 12 11 172 4 0 45 4 8 878 4 8 319 11 4		
Kelso to White Rock Kelloshiel to Little Forest/. Kelso, via Limekilns, to Peel and Sofala Mount Lawson, via Judge's Creek, to Thompson's Creek Mitchell's Creek, Quartz Reef, to Palmer's Oakey	,, ,, ,, ,,			1877 1879 1878 1877 1880 1879	); ··· ); ··· ); ··· ); ···		193 I 0 527 I5 8 2,029 I4 4 4,765 8 5 749 I8 5 1,046 I3 8	3 5 9 351 8 2 934 0 11 461 19 11 54 0 2		
O'Connell to Oberon Oberon Road, through Sidmouth Valley, to Tarana Road Arthur Town to Tuena Rockley Road to Camping Reserve, Vale Creek Rockley to Caloola and Tuena Rockley to Thompson's Creek	,, ,, ,, ,,		Consoli- dated Revenue.	1875 1873 1883 1874 1883	))		3,710 12 4 1,838 4 8 2,893 17 11 1 15 0 3,058 1 7 690 13 8	680 17 7 95 10 0 188 17 6 1 15 0 371 0 2 690 13 8		
Rockley to Isabella River Rockley, via Campbell's River, to Dog Rocks and Swallow's Nest Teapot Swamp to No. 1 Swamp Teapot Swamp, via Mallon Grove, to Carcoar Carcoar to Village of Shaw	33 33 33 33		-	,, 1880 1879 1883	), ···· ), ···· ), ···· ), ···		717 14 1 1,558 14 3 597 0 1 131 16 8	244 14 1 359 5 2 131 16 8		
Evans Plains, via Bald Hills, to Trunkey Road Denison Town to Coolah Carcoar to Flyer's Creek	25 ··· ·· ·· ·· ·· ·· ·· ·· ·· ·· ·· ·· ·			,, 1880 1879 1878 1880	,, ,, ,,		50 15 3 1,451 11 3 500 0 0 1,004 19 1 1,822 16 0 850 13 1	50 15 3 649 17 0 102 0 0 91 17 3 289 3 9 360 11 10		
Blayney to Graham's Town  Blayney, via Costello's and Hoodley's, to Shaw and No. 1 Swamp Blayney to Guyong  Blayney, via Parkes, to Five Islands  Ilford to Sofala  Ilford to Rylstone	33 ··· ·· ··· ··· ··· ··· ··· ··· ··· ·			1883 1877 1881 1883 1878	,, ,, ,, ,,		244 14 9. 4,432 0 6 741 3 4 124 19 3 1,712 16 3 2,070 0 0	244 14 9 662 6 1 241 3 4 124 19 3 91 19 10 415 16 9		
Rylstone to Bylong  Holyoak Bridge to Brombrya Hill  Near Monkey Hill to Hill End  Windeyer, via Campbell's Creek, to Raynor's  Mudgee, via Adam's Inn, to Gulgong	33 33 33 33			1882 1883 1876 1883 1880	), ), ),		2,000 0 0 300 12 0 7,955 16 8 140 0 0 3,496 17 1	1,964 10 0 300 12 0 730 19 6 140 0 0 1,075 1 0	1,	
Middle Track, Hawkins' Hill!	اني بن ور	**********	) (	1883	,, , <sub>l</sub>	•••••	100 0 0	100 0 0	l . !	

1													•		
Hill End to Main West Road	***		. 1			•••1		٠. (	1873		1		15,462 15 8 1	1,055 8 6 1	
		•••	•••)	**	•••	1	. 1	1 1	10/3	.,	- 1		16,366 17 10	1,744 19 9	
Hill, via Hargraves, to Cudgegong	• • • •	•••	••••	"	• • •	•••		1 1	-%- '''	•	•••				
Sofala to Rylstone				"	• • •	•••		1	1883	,, •	•••		736 18 7	736 18 7	
Wallerawang to Mudgee (Mudgee ]	Road)			. ,,		• • •		1 1	1857	,, .	•••		155,087 12 3	2,848 6 3	
Mudgee Road to Sofala				ذ د		•••		1	1883	,, .			405 0 0	405 0 0	
Sofala to Tamberoora Road, at Mon	key Hill	1						1 1	1873				5,603 1 10	270 13 8	
	key Lin			"				1	1881	,,			1,350 0 0	450 0 0	
Gulgong to Denison Town	•••	•••	••••	**	•••	• • • •	.,,	1.		,,	- 1				
Mount M'Donald to Lachlan River	• • •	•••	•••	"	• • •	•••			1883	,, •	•••	******	200 0 0	- 1	
Cowra to Young				,,			·	1	1875	,, .			4,798 14 7	246 3 1	
Cowra to Hovell's Creek				25			<b></b>	1 1	1883	,, .			112 0 0	112 0 0	
Cowra to Milburn Creek			-					1	1882				339 5 0	199 5 0	
C	•••	•••	***	. 33			ı	1	1878	"	1.		2,389 18 7	435 15 10	
	•••	•••		"	•••	•••	**********			,,	- 1			100 0 0	
Streets of Mount M'Donald	• • •	• • •	•••	,,	•••	•••	•••••	<u> </u>	1883	,, .	• • •				
Cowra, via Morongla and Neila Creeks, tov	vards Frog	gmore		,,		2		1	1882	,, .	• • •		310 0 0	166 o o	
Bogabogolong to Marsden's				,,					1883	,, .			215 13 4	215 13 4	
Mandurama to Gully Swamp		•••		••					1881	,, .			157 0 0	83 0 0	
Mandurama to Canowindra			- 1	"			1	i	1873				11,325 0 2	. 582 0 4	
	•••	•••		"	•••				1882	**			290 7 0	290 7 0	
Sheet of Bark to Mount M'Donald	•••	•••		5'>	•••	••••		, ,	1883	"					
Cargo to Canowindra	•••	•••	•••	"	•••	••••		1	1882	<i>i</i> ) •		******	349 16 8	285 10 2	
Cargo to Cudal			••••	ý	• • •	• • • •		1	1883	,, .		•••	5 7 0	5 7 0	
Cowra to Canowindra				ź,					1880	,, .			780 0 0	300 0 0	
Biggar to Mount M'Donald		1						i	1883				o o 801	198 0 0	,
l a <sup>00</sup> · a · m	•••			<i>5</i> > .		i i			1876				3,716 2 0	233 1 3	
	 		•••	"			*********	1	1 00				40 16 0	40 16 0	
Ironbarks Railway Station to Macq	uarie Ki	ver	••••	"		••••	•••••	!		,,	• • •		40 10 0		
Orange to Ophir				"	•••	•••			1864	,,	·		3,168 18 2	240 0 0	
Orange to Pumaele, at Renshaw's			••••	,,	•••		,	1	1883	,, .			114 3 6	114 3 6	
Orange to Mullion	•••	•••		1)				l .	1880				408 6 9	61 10 1	
Orange to Canobolas								1 1	1881				660 4 0	260 17 2	
Orange to Cadia				"				1 1	188o				992 7 6	272 8 2	
	la Chaole		•••	??	• • •	••••	•••••	Consoli-	1 2000			١	363 14 0	76 18 o	
Orange and Cadia Road to Four-mi	ie Oreek	•••	••••	21	• • • •	••••		} dated {	1 2000	••	• • • •	• • • • • • • • • • • • • • • • • • • •			
Orange to Forbes	•••	•••	•••	>>	•••		•••••	Revenue.	1866	, ,, .	• • • •		58,276 4 0	4,430 7 3	
Orange to Icely		•••		33°				200,0200	1881	,, .	• • •	•••••••	221 13 9	18 4 0	
Orange to Carcoar		•••	•••	,,				1	1871	,, .			7,393. 0 9	666 12 0	
Orange, via Cargo, to Nanima			!	"				l i	1875	,,			15,862 19 9	2,302 9 2	
Lucknow to Byng	•••	•••			•••		•••	1	1882				106 10 0	46 10 0	•
				"		- 1			1	**			129 2 0	9 2 0	
		•••	••••	"	• • • •	••••	• • • • • • • • • • • •	1	-0	,,	•••		1	ź I	
Lucknow to Orange and Carcoar R	oaa	•••	• • • •	,,		• • • •	• • • • • • • • • • •		1875	,, .	•••		2,259 16 1		
Mallow Grove towards Trunkey	•••			"		• • • •	*********		1882	,, .	••••		99 19 9	32 19 0	
Forests Reefs to Blayney		•••		33				1	1880	۰, رو	•••	•••••	1,498 4 2	598 14 3	
Burrawang Cross Roads to Boldero	gerv	\		,,	•••			·	1883				96 2 0	96 2 0	
Martin's to Spring Hill Railway St		•••			•••			.] [	1882				133 19 0	9 2 0	
Spring Terrace to Long Swamp	WOLVE			**	,	l.			1883	• • • • • • • • • • • • • • • • • • • •			9 9 0	اه و و	
Spring Terrace to hong swamp		•••		"	•••		•••••	.		,,	`- I	***************************************			
Spring Hill Railway Station to Her		•••	•••]	23	•••	• • • • •			1879			••••	1,001 7 7	J 1	
Icely to Spring Grove Railway Stat		•••	•••	,,	•••	•••	•••••		1876	,,	••••		4,045 6 5	130 11 0	
Springs Railway Station to Newrea	Bridge	•••	•••	99	• • •				1883	,,			99 0 0	99 0 0	
Spring Grove, via Guyong, to Byng		•••	•••	"	•••		*******	[ ] i	1882	,, .		•••••	424 13 10	203 15 0	
Spring Terrace to Forest Reefs	• • • •	•••		"			********	i [	1883				28 2 0	28 2 0	
Spring Grove Station to Cadia			- 1					li i	1878	"		******	2,318 7 1	400 τ8 4	,
		•••	••••	,,					1883	/			200 0 0	200 0 0	_
Mathews' to Brown's Creek Mines	•••	•••	••••	"	•••;	•••					•••			2,760 16 11	,
Boree to Parkes			···· ,	"	•••	••••		1	1870	,,	• • • •	************	27,158 17 7		
Lyndhurst to Cobb's, Milburn Cree	k and Al	bercron	nbie	"	•••				1879	,,	• • •		2,169 1 11	99 18 9	
Molong to Obley	•••	•••	}	,,			•••••	. [	1866				8,267 2 2	999 19 5	
Molong to Warne Railway Station		•••							1882				659 19 1	329 I9 I	
Molong, via "Toohey's Inn," to To			1	))					1880				1,670 15 11	321 5 11	
		•••	•••	"	•••	• • • •	••••		1 -				,,,	222 0 0	
Stony Creek to Burrendong	•••	•••	•••	,		•••	••••		1879	• •	•••		, , , , , ,	_ 1	
Parkes to Bogan Gate	•••	•••	•••	ź,	•••	• • • •		<u> </u>	1880	53			953 9 4	-2.5 0 . 1	
Parkes to Forbes	*** .			,,	•••		•••••		1878	,,		************	2,776 3 6	256 O I	
I TO 1 A. O O J. I I'				"				[ ]	1882			,	465 11 2	148 8 8	
Forbes to South Condobolin								11	1 -00-					94 10 0	
						!		, ,	1 1003		!		94 10 01	94 10 0 1	
Forbes to Bogan	•••	•••		"	•••				1883					77	
		•••		» »	•••		**********	J . I	1879				3,642 10 0	1,084 18 9	

	210. 20	, (***************************	7. 1015201		CDIII III	KK8—continuea	•			
Work, and where situated.	Whether Constructing or under Repair.	Estimated Expense.	Fund from which the Expense is defrayed.	When Com- menced.	Whether Finished or Unfinished.	If Finished, actual amount of Expenditure.	If Unfinished, amount of Expenditure to 31 December, 1883.	Amount expended in 1883.	Amount expended for Furniture in 1883.	Remarks.
ROADS AND BRIDGES—continued.	]		1	],					1	
Wandalang to Mannt Han-	136.						£ s. d.	£ s. d.		
1 Ohl 4- D1.1.		**********	1) (	1882	Unfinished	*********	500 0 0	455 0 0		
Obley to Dubbo	and construction.	********	1	1878	,,		2,370 11 11	615 17 9		
Dubbo to Gilgandra and Coonamble	,,		11 1	1874	,,		14,890 15 4	1,539 5 2		
Belarbigal, Billabong, near Dubbo	,,		11 1	1883	,,	***************************************	29 0 0	29 0 0		
Cudgegong to Rylstone	,,	•••••	11 i	,,	!	*******************	740 7 6	740 7 6	'	
Cudgegong to Dubbo	,,	**********	11	1868	l i	***************************************	12,713 4 10	800 0 0		
Cudgegong to Cassilis	,,	***********	[]	1873	,,	******************	8,107 I 2		1	•
Cudgegong to Gulgong	·			1874	,,			, , ,		
Cudgegong to Home Rule	"	•••••	11 !	1881	,,	• • • • • • • • • • • • • • • • • • • •	5,893 19 7	457 11 4	'	
Midway to Cobborah	,,	••••••			,,	•••••	118 10 0	62 10 0		
Falconer's, via Cobborah, to Mundooran and Gilgandra	,,	**********	]	1879	,,	••••••	571 1 6	28 4 6		
( Luntomon a to Walling - to	"		!	1877	,,	***************	5,904 13 9	1,468 5 8	! !	
Wellington to Buckinhah	,,	· •••••	[ ]	1878	,,	***************************************	3,784 15 3	484 15 3 624 10 6		
Wallington to Oakland	,,	*******	]	1880	,,	•••••	2,490 16 10	624 19 6	1	
307 - 112 t t 70 1	,,	•••••		1882	,,	******	596 18 0	297 0 0		•
Wollington to Authoriting	·,, ··· ···	********		1880	,,		1,255 18 7	265 19 0	[ ]	
Wellington to Arthurville	,,	• • • • • • • • • • • • • • • • • • • •	]	,,	,,	***************************************	807 9 6	180 7 0		
Gunningbar Creek	,,	•••••		1883	,,		200 0 0	200 0 0	i l	
Mount Browne Road	,,	• • • • • • • • • • • • • • • • • • • •	1	1882	,,	******	400 14 7	7º 5 4	l	
Port Jackson to Peat's Ferry	,,		1 . 1	1875	,,	**************	18,426 16 4	1,979 4 9		
Abattoir Road	,,			1882	,,	******************	1,938 5 8	1,504 8 9		
Hunter's Hill Roads	,,	• • • • • • • • • • • • • • • • • • • •	lł į	1883	,,	***************************************	362 3 8	1,504 8 9 362 3 8		
Birkenhead Road	,,	•••••	11 1	,,	",	***************************************	1,482 18 1	1,482 18 1	i l	
Tarban Creek, Gladesville Road	,,	******	l	,,	,,	***************************************	120 3 2	120 3 2		
Field of Mars Common Road		***********	11 1	1881 '		***************************************	4,000 0 0	646 17 1		
Head of Navigation, Lane Cove. Lane Cove to Lane	33	************		1883			630 14 8	630 14 8		
Cove River.	" …	••••••	Consoli-	1003	,,	••••••	030 14 0.	030 14 8		
Lane Cove, via Stony Creek, to Pittwater			} _ dated		i i		1		!!!	
Great Eastern Road through Big Tsland Estate			Revenue.	1882	" …	***************************************	155 0 4	155 0 4	1	
Control Rotony to Little Dom	» ··· ···	***********	!		,,	***************************************	204 17 9	54 17 9	. 1	
La Paronea Road	,,	******		1881	,,	*************	575 18 0	544 8 0	1	
Long Bay Road	"	•••••			,,		1,806 10 2	271 19 0		
Military Road	,,	•••••	[ ]	1883	" …	••••••	553 11 6	553 11 6		
Manly Pooch to Dittoreton	,, ,,,	•••		1881	"	•••••••••••••	1,393 15 2	45 4 0		
Pittwater to Ramanina	,, ,	•••••	[	1879	,,	••••••	3,516 4 0	803 10 5		
For Grove Road Gordon	"	•••		1882	,,	•••••	339 6 0	212 0 0	]	
Bobbin Heed Road from Lone Core	,,	••••		1883	· · · ·	*******	5 7 6 8 15 0	5 7 6 8 15 0		
Road Rums' Bar	,,		[-]	,,	,,	· · · · · · · · · · · · · · · · · · ·		8 15 0		
Releaselah to Ditturator	,,	•••••••••		,,,	,,	••••••	86 6 8	86 6 8	1	•
M'Gami'a Chaole Dand	"	•••••		1881	,,		234 19 11	108 7 9		
Purmont Bridge and Claha Taland David	,,	•••••	[]	1883	,,	*******	25 0 0	25 0 0		
Pyrmont Bridge and Glebe Island Road	,,	••••••		1882	,, •••	******************	3,252 15 4	1,798 18 7		
South Head Roads	,,	•••••		1879	,,		20,495 14 2	5,000 0 0		
Sydney to South Head	,, ···			1883	,,		98 12 6	98 12 6		
Ricketty-street to Botany Road	,,	••••••		1882	,,		999 19 0	525 14 5	ļ l	
Road through Church and School Land, Banks Meadow	,,			1883	,,	**************	50 0 0	50 0 0	[	
Newtown and Cook's River Road	,,	• • • • • • • • • • • • • • • • • • • •		. 1876	,,		30,787 6 2	5,052 15 9	[	
Weston-street, Balmain	,,			1882	,,	*****************	849 19 0	59 17 9	]	•
Tom Ugly's Point to Main South Road, near Croydon	,,	*******		1881	", …	***************************************	508 17 7	49 16 0		
University footways	,,,,,,,,,,,,,,,,,,,,,,,,,,,,,,,,,,,,,,,	***********		1883			601 11 11	601 11 11		
Repair to Bridges	,,	••••••					1	11,446 15 .7	l í	
Approach to Railways	**			" …	" …		***************************************			
Expanses Punts and Annua alter	,,	***************		,,	,, ,,,	• • • • • • • • • • • • • • • • • • • •	**************			
Continuent Water	,,	************		,,	,,	•••••	••••••			•
Contingent vote	ا ••• وو	••••••		۱ ,,۱	,, •	••••••		10,514 7 5	. 1	

Consta	ruction and epair of Toll-bar	9	•••	1	39			רו	( 188 <sub>3</sub>	.l ,		]	[ 173 0 8]	1
Conve	yance of Officers equipment	and m		by	"	•		11 -	- • • • • • • • • • • • • • • • • • •	'l • ···			1/3	
	ilway	•••					1		<i>i</i> 1	[	T.	1	0.777 7 0	1
Tanks	and Wells in interior	•••	•••	•••	,,		1	11 .	1882	. ,,	*******************	20 806 4	2,771 7 9	ł
	Curraweena	• •••			"	•••	l l	11 .	1881	. ,,	***************************************	30,836 12 4	27,652 15 1	1
	Liverpool Plains		••••	•••		•••			1001	. ,,		952 1 1	26 12 6	
	and Bridges, Cobar to Hillsto	•••	•••	••••		•••	1	11	1879	. ,,		2,991 5 8	299 19 3	1 .
	M 1 1 1 1 1 1 1 1 1 1 1 1 1 1 1 1 1 1 1		•••	••••]	"	•••	***************************************	1.1	1882	. ,,		2,000 0 0	1,709 4 0	1
		. •••	•••	•••	,,	•••			1883•	. ,,		445 13 2	445 13 2	i
Tanks	and Wells, Mines Departmen	ն	***	•••	,,,	•••		11	"	. ,,		2,765 19 7	2,765 19 7	
	of Tibooburra	•••	***		>>				,,	1		50 0 0	50 0 0	1
	Edwards River, Moulamein	•••	•••	•••	,,	•••		1	,,	1		400 2 11	400 2 11	1
	Summer Island		•••	•••			.l	11 1	"		1	60 18 4	60 18 4	
	Clarence River	•••	•••				1		1882	1 "		300 0 0	23 0 6	Í
1 :	Raymond Terrace (repairs)		•••					Consoli	1883					l
,,	George's River, at Tom Ugly	8	•••		••		1	dated <	1882			1	1 90 1	l
,,	Hexham (repairs)			1		•••	1	Revenue.	1002	1	******************************	3,000 0 0	1,951 1 9	İ
	Hinton (repairs)	•••	•••	•••[	**	•••	1		1883	1 - 1	1	21 2 9	21 2 9	1
1 "	O (1 () ********	•••	•••	•••	"	•••	1		,,	. ,,		38 0 0	38 0 0	1
"	South Arm, Bellinger	•••	•••	***	"	•••	•	<b>} !</b>	1882		••••••••	400 0 0	127 0 0	1
·	Frederickton Approach	.***	•••	••••]	"	•••			1883			92 11 2	92 11 2	l
~ " ·	Kinchela Creek	•••	•••	•••	"				1882	. ,,	***************************************	264 3 8	126 3 8	1
Roads,	Punts, &c., Lower Clarence	•••	***	••••	"			11	1878			6,891 5 10	2,926 3 4	ĺ
Punt,	Congarini	•••	***					11	1882		***************************************	300 0 0	260 0 0	í
	Wingham	•••	•••				<b>I</b>	11 .	ļ <b>,,</b>	1 "		294 13 0	74 13 0	1
Tallyw	alka and Booligal Embankme	ent	•••		• • • • • • • • • • • • • • • • • • • •				,,	,,		1,553 17 1	1,398 5 10	1
Black	Range Drainage				**			11	1883			650 0 0	650 0 0	İ
Drains	ge Swamp, South Grafton						1	11	1003	,,	1			l
Bridge	Kempsey to Armidale, Nul	a Nulla	Crook	TE:		•••		11 1	1882	777::-1:3		87 14 0	87 14 0	l .
- Lange	Hay, Approaches and repairs	. TA CETTO				•••	,	[ ]	1002		919 2 3		44 17 6	l .
	Parramatta and Iron Cove	•••	•••	•••	2)	•••		K!	1883				995 0 9	l .
		•••	•••	••• 、	**	•••	1 /	Loans &		Finished	100,847 11 9		2,163 1 5	i
"	Darling, at Bourke, and App	cacnes	•••	••••	33		. 30,000	Con. Rev.	l   1877		•••••	29,325 3 11	5,916 1 5	
"	Lane Cove	•••	•••	•••	33		. 15,000	D 1	[ 188o	. ,,		4,292 11 0	4,280 13 1	1
,,	Bingera Creek	•••		• • •	,,	•••	. 3,500	li l	1881	.  ,,		1 15 0		1
	Burrangong	•••	•••	•••			7.7.		,,	Finished	1,061 14 5		, 66 14 5	i
. ,,	Bulla Creek	•••	•••		,,			[ ] [	,,	1 1	467 0 2		27 0 2	i
,, .	Wamban Creek, Mungararie	•••	•		••			li f	' " " " " " " " " " " " " " " " " " " "	"	660 7 1		203 9 1	I
,,	Lower Barwon				••	•••	1		"	Unfinished		14 10 0	6 12 0	ſ
,,	Wheeney Creek, and Road up	Moran	's Rock						,,	Finished		• •		1
4	Narabeen Lagoon				••	•••	1	][ ]	" …	1 1	520 0 0	•••••	22 0 0	ı
	Terrania Creek	•••		•••	• • • • • • • • • • • • • • • • • • • •	•••	3,73-			,,	3,590 2 5		3,589 10 5	i
"	Middle Creek, Armidale to In	···	•••	•••	••		, ,		1882	,,	1,022 9 6	., •••••	50.18 6	
"	Tachlan Direct of II'lleter			•••	"		1 7.0	]] . ]	,,,	,,	625 0 0		298 0 0	
	Lachlan River, at Hillston	••••	•••	•••	22	•••	. 1,500		,,	,,	1,469 5 10		309 5 10	
,,	Tumberumba Creek	•••	•••		>>		. 1,500		,,	,,	1,857 18 3		1,412 18 3	
,,,	Telegra		•••		"		. 1,500	[]	,,	,,	1,510 10 0		133 6 2	
,,	Tweed River, North Arm, at	Kynaml	$\mathbf{boon}$			•••			,,	1 " 1	1,446 0 9		792 0 9	
,,	Ghinni Ghinni	•••	•••					Consoli-	,,		1,359 12 6		984 12 6	
,,	Paterson, at Gresford (Footb	ridge)	•••			•••		}_dated {		Unfinished	2,339 12 0	325 0 0	325 0 0	
,,	Dubbo Creek				••			Revenue.		Finished	697 O O	325 0 0	647 0 0	
"	Lagoon at Wee Waa	•••				··· ··	1	]	1 '	1 1	855 0 0	ł ,		
",	Cumbledoon Creek				• • • • • • • • • • • • • • • • • • • •		1		29	, ,,		•••	3/3	
<i>"</i>	Bogan, at Gongolgan			•••	••	•••		[ ]	,,	TIME	724 9 6	0	324 9 6	
	a	•••		•••	••	•••	1 '		,,	Unfinished		855 14 5	425 0 0	
• • • • • • • • • • • • • • • • • • • •	T	•••		•••	••	•••	1	[]	" "	1	1,198 3 0	••.	32 18 9	
"	T) A 1	•••	•••	••••}	. 22	•••		11 1	,,	,,	589 7 I	•••••	190 7 0	
	Pudman Creek	•••	•••	••••	,,		. 250	11 1	,,	,,	233 9 11		133 9 11	
	Biree River, at Goodooga	•••	•••	•••	,,			[] [	,,	Unfinished		349 16 0	347 0 0	
	Palmer's Channel	•••	•••	•••			1,800		,,	,,		912 0 0	860 0 0	
	Saltwater Creek	•••	•••				1 '6	[] !	,,	Finished	464 14 3		184 14 3	
,,	Manilla, via Barraba, to I	ingera.	Tarpol	ly,				]	" "		T-1 -T 3		T -3	
	Oakey, and Sheep Station	ree <b>k</b>	_				1,300	j	<b>,</b>	Unfinished		1,357 0 0	1,214 0 0	
١,,	Newrea						1		1 "	Finished	1,100 0 0			
					,,	•••		1!!!	,,	THISHEU			358 4 0	
	Wollombi to Yango, Sugarlos	f (hear												
,,,	Wollombi to Yango, Sugarlos	f Creek		•••	"	···•. ··	2,00		.,,	"	200 0 0	••••••	125 0 0	
, ,,	Wollombi to Yango, Sugarlos	f Creek		<u></u>	"	••• •	2,00	γ (	" "	" …	200 0 0	•••••	125 0 0	

No. 126	(continued).—RETURN	$\mathbf{of}$	Pubric	Works-	-continued
---------	---------------------	---------------	--------	--------	------------

	Work, and where situated.	Whether Construct or under Repair		Fund from which the Expense is defrayed.	When Com- menced.	Whether Finished or Unfinished.	If Finished, actual amount of Expenditure.	If Unfinished, amount of Expenditure to 31 December, 1883.	Amount expended in 1883.	Amount expended for Furniture in 1883.	Remarks.
	TO THE CASE OF THE	]	£	Ì			£ s. d.	'£ s. d.	£ s. d.	£ s. d.	
	ROADS AND BRIDGES—continued.	Erection			1882	Finished.	305 14 0		195 14 0		
Bridge	, Boorie Creek, Lismore to Goolmangar	Erection	300	1: 1	1	! !	1,484 1 0		1,297 14 0		
,,	Reedy Creek	,,	1,500		,,	1 " 1			524 8 0		
,,	Araluen to Moruya, Kenny's and Brown's Creeks	,,	400		,,	1	521 13 0	***********			,
,,	Blue Bell, Clyde Road	,,	400	2.	,,		372 4 6	******			
,,	Wooli Creek, Kingsgrove	,,	900	)	,,	.  "	1,337 6 1		905 18 4		
"	Cook's River, at Canterbury		1,500	)	,,	. ,,	2,645 18 4	! <b></b>	2,024 0 2	i 1	
	Berellan, Crookhaven River		400	,	,,		399 17 6		399 2 6		
,,	Wahgunyah Approaches		3,000	,	,,	. Unfinished	******************	3,253 7 5	1,070 18 1		
3)	St. Mary's, South Creek	. "			,,	Finished	493 19 8		280 0 5		
"	Namoi to Boggabri	. "	8,000		,,	Unfinished	•••••	4,334 7 4	3,301 10 6		
"	Muddy Creek, Lady Robinson Beach	į " ····	1 6.		",	Finished	960 7 5		618 17 9	1 1	
,,		,,			,, ·		593 7 0		60 12 3		
"		, "	75	. II i		Unfinished		12,560 12 8	4,247 12 7		
,,	Lismore	,, ,,,,,,,,,,,,,,,,,,,,,,,,,,,,,,,,,,,,	11,84		1 "	Finished	500 0 0	12,300 12 0	250 11 10	1	
,,	Young to Jerrybung	,,,	500	dated ≺	,,	TT 0 1 3 3	•	199 19 10	159 19 10		
,,	Victoria Hill, Young to Black Range	,,	200	i : nevenue. i	,,				2,677 8 9		
,,	Oxleý	,,	5,400	'	,,	Finished	4,970 0 9	·	2,077 8 9	}	
,,	Shark's Creek	1	1,45	)	,,	. ,,	1,898 17 6		1,574 7 6	1	
"	Millowender	"	600	)	,,	. ,,	573 8 7		317 8 7		
	Jeffery's Creek	,,	400	)	,,	.  "	409 7 10		289 7 10		
"	Slater's Creek	,,	200	>   1 (	٠٠, ١٠,	. ,,	203 ' 5 6		53 5 6 60 0 0		
, ,,	Belmore (lighting)	1 "	60	,	1 ,,	. ,			60 o o		
"	a 1 a:\ i	1	1,39	11	1883	. Unfinished	**************	1,060 0 0	1,060 o o		
"	Castlereagh River, Coonamble	1 **	1 - 116		,,		**************	1,353 0 0	1,353 0 0	1	
,,		,,	1 - 17		,,	Finished	1,243 10 0	,,,,,,,,,,,,,,,,,,,,,,,,,,,,,,,,,,,,,,,	1,243 10 0		
1)	Black Creek	,,	1		· ·	1 ~~ 0 . 1 . 1	***************************************	2,161 7 9	2,161 7 9		
. ,,	Gunnedah	,,		1 1	1 "	Finished	770 16 9		770 16 9		
1)	Balleroy	,,	900		,,	1 0 - 3 3		100 0 0	100 0 0		
,,	Tarrion Creek	,,	1,75		,,	Finished	1,344 18 8		1,344 18 8		
,,	Belubula and Combing Creeks	,,	1,340		,,	1 ~~ 0 . 3 3	1,344 10 0	994 6	884 10 6		
"	Namoi River, at Manilla	,,	27,000		,,			884 10 6	604 10 0		
,,	Gwydir, or Big River, Bingera	,,	24,000	$\langle \cdot \rangle$	., ,,	1	•;••••	659 1 0	659 1 0	1	
"	Umbango Creek	,,	700		,,		•••••	363 8 0	363 8 0	· .	
,,	Bogan River Bulgandromine	,,	800	)	,,	Finished	800 0 0	•••••	800 0 0		
"	Castlereagh River, at Coonamble, Walgett to				}			_		•	
"	Comeyoland	,,	1,000	)   <u> </u> .	,,			87 0 0	87 0 0		•
	Delegate River	,,	600	)   <u> </u>	., ,,	. Finished	600 <b>o</b> o		600 0 0		
"	Wybong Creek	,,	: 1,600	)	.,	Unfinished		868 o o	868 0 0	)	
"	Black Gully	,,	1,375		,,	Finished	1,365 5 0		1,365 5 o		
. ,,	Black Gully Fitzroy, Mulwareee Ponds	1 "	8,200	(   )   j	,,	Unfinished	***************************************	2,400 0 0	2,400 0 0		
"	Stony Creek, Port Macquarie to Cundle	1	350	1 1	,,	Finished	350 0 0		350 0 0		
"		,,	600	. !! !	,,		599 19 6		599 19 6		
"		<b>,</b>	_ 0	Conson-	,,	Unfinished	333 - 3	93 0 0	93 0 0		
33	Two-mile, Warnambool	1		I T amount		1 202		95	357 14 0		
,,	Dirty Lagoon, Cross Roads to Ballina		319		1	Unfinished	337 *4 0	150 0 0	150 0 0	1.	
,,	Duck Creek, Uralla Road	" …	250		" …	1		300 0 0	300 0 0		
,,	Dedman's Creek	. ,,	300		. ,,	,,		212 10 8	212 19 8		l i
,,	Dragon Swamp	, ,,	500		,,	1 "				1	
,,	Dignam's Creek	. ,,	341		,,	1	***************************************	181 4 7	181 4 7		
"	Nimby Creek, Murrumburrah to Jugiong		200		,,	Finished	200 0 0		200 0 0		
"	Mann's Creek	,,	800	·	,,	. , ,	479 11 4		479 11 4		
	Lachlan River, Narrandera to Mount Hope	,, ···	1,304		,,,	Unfinished	·	867 7 6	867 7 6	1	
"	Yanko Creek		1,000		, ,	.  ,,]		1,000 12 6	1,000 12 6		
"			400	1 1	,,	ו ביי יהדי			400 0 0		
"	Unghi Creek	, ,,	300		.,,	1 ' 1	•		1 .		i

Western Roads	" Monkelli Creek, Braidwood " Parramatta, at Queen's Wharf " Cobar to Hillston " Brogo River " Wombat to Wallandbeen " Sportsman's Creek " Wollondilly, at Goulburn " George's Plains Station to Cow Flat " Coff's Harbour Creek " Humumbah, Barwon River " Nine-mile Creek, Bingera " near Muswellbrook " M'Donald's Creek, Gulgong " Oakey Creek " Sandy Creek, Morangerell " Cooley's Creek " Broken Back, Windsor Road " Cataract River, Broughton Pass " Brandy's Creek and Approaches, Orange to Carcoar " Goulburn to Bathurst, Tuena and Peelwood Creeks " Urara River, Hazard's " Eather's Creek " Quart-pot Creek " Grooked Billet Lane " Grafton and Lawrence Road, to River Bank Southgate " Goward's Creek " Goward's Creek " Unclassified Roads under Trustees Roads under Trustees, as per Schedule of 1883, amount issued to Trústees:— Northern Roads	. ", " 1,000 . ", " 4400 . ", " 4,400 . ", " 1,017 . " 321 . ", " 6,000 . ", " 570 . ", " 1,750 . ", " 45		", ", Finished Unfinish " ", .	710 14 0 381 6 0 189 0 0	430 0 0 221 1 10 16 11 7 211 16 0  516 0 0 6,679 10 9 128 0 0 331 14 6 0 1 1 0 917 19 9 108 16 0 276 8 8 220 0 0 5 12 0 550 0 0 6 15 3  909 0 0  239 16 0  22 19 10	430 0 0 221 1 10 16 11 7 211 16 0 400 0 0 516 0 0 6,679 10 9 128 0 0 331 14 0 917 19 9 108 16 0 276 8 8 220 0 0 512 0 550 0 0 6 15 3 710 14 0 909 0 0 381 6 0 140 0 0 189 0 0 239 16 0  22 19 10 239 0 7 2,085 0 0		
Sewerage   City of Sydney   Constructing   Leans & Con. Rev.   1880   Unfinished   156,466   9   0   105,321   10   5   286   12   286   12   286   12   286   12   286   12   286   12   286   12   286   12   286   12   286   12   286   12   286   12   286   1							6,623 10 0		
Sewerage City of Sydney   1880   Unfinished   156,466 9 0   105,321 10 5   286 12 2					151,827 3, 2	4,519,712 19 2	609,231 10 10		
HARBOURS AND RIVERS.   Water Supply   Sydney	Sewerage, City of Sydney		i i	1 00		286 12 2	286 12 2		
Sydney, Newcastle, Maitland, &c.	WATER SUPPLY. Sydney	.]	h c			793,808 5 6	368,042 13 6	•	•
DREDGE SERVICE.  Excavation of Silt by Dredges	Purchase of Dams, Temora, Water Supply fo	r		-00-			,		b £11 118. omitted to be
Dredge for Rivers and Lakes		Annual Service			ed	63,484 0 2			deducted in 1882.
Landing Silt and forming Ground in Sydney Annual Service	Dredge for Rivers and Lakes  New Dredge, Sydney Harbour  Punts for Dredge Service	Constructing	} dated <	1883 1879 ,,		63,145 12 5 14,998 19 5 <i>c</i> 6,117 3 4 35,343 7 2	63,145 12 5 1,366 7 2 408 1 11	·········	c £2 6s. 3d. omitted to be deducted in 1882.
	" " "	, ,		1882 Unfinishe	4,837 2 2d 5,000 0 0	3,670 2 5	457 I 5 3 3,670 2 5		d No expenditure in 1883.

the state of the s	10. 120	(00/00/////	7.—1111.01	V2.		LAS COMMENTACE.				· · · · · · · · · · · · · · · · · · ·
Work, and where situated.	Whether Constructing or under repair.	Estimated Expense.	Fund from which the Expense is defrayed.	When Com- menced.	Whether Finished or Unfinished.	If Finished, actual amount of Expenditure.	If Unfinished, amount of Expenditure to 31 December, 1883.	Amount [1883].	Amount expended for Furniture in 1883.	Remarks.
			٠.				-			
HARBOURS AND RIVERS—continued.									-	
SYDNEY.				1876	Finished	8,815 8 20				c No expenditure in 1883
Sea-wall, Botanical Gardens, towards Macquarie Point	Construction	••••••	Consoli-	1875	Unfinished	0,015 0 20	20,941 7 3	890 11 0	1	O 1,00mponarous constraint
Continuation and Formation, Macquarie-street and Sea-wall Sea-wall, Coogee Bay		•••••	dated }	1878			4,399 9 6	905 8 9		·
Sea-wall, Coogee Bay Steam Cranes, Darling Harbour	,,		Revenue.	1879	,,		6,771 10 11			f No expenditure in 1883
Increased Wharf Accommodation, Sydney	,,		Loans	т872	1	******************	70,795 17 7	6,781 1 7	1	
Reclamation, Rushoutters' Bay	,,		h . (	1879	Finished	19,981 6 8 <i>g</i>			•	g No expenditure in 1883. Finished so far
Deodorization of Blood, Glebe Island Abattoirs				,,	,,	1,108 6 9h				as specific votes for the
Public Wharf, Botany	Constructing		Consoli-	1872	Unfinished		5,776.17 2	1 10 0		Service are concerned. Silt towed from the
For leading-marks, Eastern Channel, Sydney Heads	,,		}_dated {	1881			1,781 18 6	1,541 17 11		dredges in Sydney Har-
Wharf. Hen and Chicken Bay			Revenue.	1882		873 11 31		00 TF 86	1	bour is still, as occasion offers, being deposited
Jetty, Cook's River Dam	Constructing	••••••••		,,	Unfinished		290 9 2	22 15 8 <i>j</i>		in Rushcutters' Bay.
Entrance Gates, Botanical Gardens, West End		•••••	h /	,,	Finished	350 o o <i>k</i>		****************	-	,
Towards completing Darling Harbour Wharf, and	ĺ	•			.					h No expenditure in 1883
extending railway to deep waters of Port Jackson, including compensation for land, &c., resumed	Constructing	•••	Loans	ŀ	Unfinished	*************	153,867 13 0	102,648 2 11	1	<i>i</i> No expenditure in 1883
Wharf and Approaches, Callan Park	Consultening		5	1880	Finished	052 5 41		,	Į.	t No expenditure in 1005
Steam Ferry Bridge, to connect Sydney with North Shore	Constructing			1883	·Unfinished		95 16 8	95 16 8		j This amount was paid
Dam, Parramatta	New Wall	*********	Censoli-   dated	1880	,,		4,508 9 5	463 5 3m	<b>.</b>  ,	from vote, Incidental Expenses, Wharfs, &c.,
			Revenue.	`	"					1882-1883.
NEWCASTLE AND HUNTER RIVER DISTRICT.			Wevenue						i	,
Road through Bullock Island	Constructing	· · · · · · · · · · · · · · · · · · ·	ひ し	1876	,,	• • • • • • • • • • • • • • • • • • • •	4,275 · 8 I	211 13 1		k No expenditure in 1883
Wharf and Shipping Appliances, New castle and Bullock Island,		_	ľ. ,			,	· · · · · · · · · · · · · · · · · · ·			l No expenditure in 1883
exclusive of Steam Cranes on Newcastle Wharf	,,		Loans & Con. Rev.!	1858	1 ' '' 1		139,957 11 7	2,121 16 6		2 IVO expenditure in 1999
Southern Breakwastle, Newcastle	,, ···	••••••	Con. Kev.,	1866	. " .		84,017 8 7	7,447 <sup>1</sup> 4 3 1,503 6 8	1 .	m This amount was paid
Protecting Banks, Hunter River, West Maitland Repairs to Newcastle Wharf		••••••		1879 1881			4,505 0 10	1,480 6 7	J	from Vote, Incidental Expenses, Wharfs, &c,
Repairs to Newcastle Wharf Footway, Belmore Bridge	Repairs		11 1	1882	Finished	1,025 18 10	4,505 0 10	1,005 2 20		1882-1883.
Wharf at Waratah	*******************			,,			*************	87. 7 1	ļ.	
Bridge, Throsby's Creek, Bullock Island				,,		296 15 3 1,556 18 6		667 3 2		n £928 4s. 1d. of this amount was paid from
Evnances of Tug on Special service unconnected			Consoli-	"	1			, ,		Vote, Incidental Ex-
with dredging, together with expenses of			dated {				• •			penses, Wharfs, &c.,
with dredging, together with expenses of Rocket Apparatus, Newcastle, &c	•••		Revenue.	,,	Unfinished		695 10 0	61 11 3	,	1881.
Do do do		•••••	[]	1883			591 15 1	591 15 <b>1</b>		o £225 18s. 10d. of this
Repairs, North Breakwater, Newcastle	Repairs	**********		,,			1,257 14 9	1,257 14 9		amount was paid from Vote, Incidental Ex-
Removal of Rocks, Newcastle Harbour	Improving		<u> </u>	,,	,,		490 14 10	490 14 10 .22 5 4	}	penses. Wharfs, &c.,
Public Wharf, Clarence Town	Constructing	•••••		,,	,,		22 5 4 1 10 0	1 10 0		1883.
Public Wharf, Saltash	,,		γ	,,	"		. 10 0	1100		p No expenditure in 1883
LAKE MACQUARIE.	-					· .			ļ:	p No expenditure in 1000
Improving Entrance to	*******		Loans & Con. Rev.	1878	<b>,</b> ,	·	43,101 14 6	8,293 7 2		q No expenditure in 1883
Improving Sharaso to	, , ,		20000 0000 2000	,	"		,,,	,		_
CLARENCE RIVER.					. !		_ ]			r£388 14s. of this amount was paid from
Improvements at Clarence River Heads	Constructing	•••••	Loans & Con. Rev.	1862	,,		124,674 19 11	9,616 19 3		Vote, Incidental Ex-
Wharf, Ulmarra	,,	**********	[]	1882	],		745 4 0	68 <sub>3</sub> 8 0		penses, Wharfs, &c., 1882-1883.
Wharf, Copmanhurst		••••••		1878	Finished	1,203 18 7p		•••••		1002-1000.
Public Wharf, Southgate				1880	,,	1,300 7 6q		260 0 0		`
Public Wharf, Yamba	T		Consoli-	1881	Unfinished	1,388 14 0		869 9 2 <i>r</i> -1,681 3 6		•
Towards removing obstructions, Upper Clarence River	Improving	***********	} dated {	1882		•••••	3,433 4 I 565 2 IO	4 0 0		
Public Wharf, Woodford Island	Constructing	•••••	Revenue.	1881	,, ,,,		1,796 10 6			
Wharfs at Grafton Shed, &c., Grafton Wharf	,,		[ <b>]</b>	1883	" …		4 6 8	89 5 0 4 6 8		
Shed, &c., Grafton Wharf	<b>,,</b> ,,,				"		T	क रह	•	

Wharf and Store, Palmer Island	,,	] [],,],,,[	8 6 8 ]	8 6 8 ]	1
Public Wharf, Lawrence	"	J , ,	33 6 8	33 6 8	,
Manning River.  Dredge, Tug, and Punts  Wharf Accommodation, Oxley Island  Wharf and Store, Coopernook	" " "	Consoli- { 1879 ,   1883 ,   1883 ,   1883 ,   1883		44 12 10	s No expenditure in 1883. $t$ £201 omitted to be
TRIAL BAY. Harbour of Refuge	Improving	Loans & Con. Rev. 1874 ,,	50,592 8 0	853 18 8	deducted in 1882.  u No expenditure in 1883.
RICHMOND RIVER.  Removing obstructions  Public Wharf, Ballina  Public Wharf, Lismore  Public Wharf, near Casino	Constructing	Consoli- dated {		396 16 10 697 14 11 	v This amount was paid from Vote, Incidental Expenses, Wharfs, &c., 1882-1883.
Wharf, Coraki Wharf Accommodation, Woodburn Wharf, Gunderumba		1882 ",	774 0 0 449 0 0x	521 0 0	nv £98 4s. 6d. of this amount was paid from Vote, Incidental Ex- penses, Wharfs, &c., 1883.
NAMBUCCEA RIVER.  Clearing obstructions  Wharf at Congarene		Con. { 1879 Unfinished Finished	167 8 2	90 12 2	x No expenditure in 1883.
Macleau Rives. Wharf, East Kempsey	Constructing	Consoli-		554 16 6	y No expenditure in 1883.  z This amount was paid from Vote for Dredge
For Purchase of Land and Construction of a Small Dock, for facilitating the repairs of the Dredge Plant stationed there Wharf and Store, Pelican Island Wharf, Warneton	Constructing	dated   ", ",   Revenue.   1883 ", "   ",   ",   ",   ",   ",	789 I II 42 2 4 32I I7 10 4 6 8	180 3 2z 42 2 4 321 17 10 4 6 8	Service, 1883.  a £117s. of this amount paid from Vote, Incidental Expenses, Wharfs, &c., 1883.
Bellinger River. Improving navigation Wharf Accommodation at Heads	Improving	Con.   1882   "   Finished		1,023 3 4 502 5 6a	b This amount was paid from Vote, Incidental Expenses, Wharfs, &c., 1880, 1881, 1882, 1883.
WOLLONGONG. Towards additional Shipping Facilities Alterations to Coal Staths Removal Black Buoy Rock and other obstructions Approach to Cranes and Staths, including laying rails, &c		Consolidated Revenue.   1878 Unfinished   1882	25,252 IO 3 329 I8 6 687 II I 448 I8 II	453 II 10b 70 9 6 687 II I 448 I8 II	* This is the expenditure, so far as the specific Votes for the Service are concerned, but a further sum of £17,723 10s. 6d. has been spent from Votes.
Kiama. Harbour Works	,,	Loans 1861 ,,	67,066 19 1*	963 10 6	for Incidental Ex- penses, to Wharfs, &c., at various times.
Moruya. Northern Breakwater	<b>,</b>	Loans & Con. Rev. 1873 ,,	29,111 2 2	242 5 0	c £19 omitted to be deducted in 1882.
SHELLHARBOUR. Breakwater	,, ,,	Con. { 1878 ,,   1882 ,,	5,234 9 4 542 2 8	232 18 10 4 3 6	d £19 omitted to be deducted in 1882.  e This amount was expended on Approach
SHOALHAVEN. Public Wharf, Nowra Wharf, Terrara Approaches Nowra and Terrara Wharfs	,	Consolidated   1881 ,,   ,   ,   ,   ,   ,   ,   ,   ,   ,		407 I 0 375 2 6 236 IO 0e	to Nowra Wharf. £36 10s. of this amount was paid from Vote for Public Wharf, Nowra.
HAY. Wharf and Shipping Appliances	, ,,	Con. Rev 1878 "	2,305 2 2	18 10 2	
1			i ,		

#### No. 126 (continued) - RETURN OF PUBLIC WORKS-continued.

. Work, and where situated.	Whether Constructing or under Repair.	Estimated Expense.	Fund from which the Expense is defrayed.	When Com- menced.	Whether Finished or Unfinished:	If Finished, actual amount of Expenditure.	If Unfinished, amount of Expenditure to 31 December, 1883.	Amount expended in 1883.	Amount expended for Furniture in 1883.	Remarks.
HARBOURS AND RIVERS—continued.  MURRAY, MURBUMBIDGEE, AND DARLING RIVERS. Improving	Constructing & in use Elongation of		Loans & Con. Rev.  Consolidated Revenue.  Loans & Consolidated Revenue.	1866 1878 1848 1873 1882 1883	Unfinished Finished  In use since Dec. 1857.  Unfinished Finished Unfinished Finished	£ s. d.  2,227 6 4  3,406 17 6  3,335 15 8  43,430 15 6,	£' s. d. 169,139 16 4  33,590 5 3i 10,684 15 6i 9,735 4 2i 3,315 13 0	138 7 8 3,315 13 0	1	f Nothing spent on account of Murray and Murrumbidgee Rivers in 1883.  g £227 6s. 4d. of this amount was paid from Vote, Incidental Expenses, Wharfs, &c., 1883.  h This amount was paid from Vote, Incidental Expenses, Wharfs, &c., 1883.  i No expenditure in
Machinery Extension of Dock Accommodation (new Dock)	Nearly allerected and in use Constructing	••••••	Loans	1883	Unfinished	1,150 0 0 <i>j</i>	1,150 0 0 12,314 3 1 <i>k</i> 11,249 0 3	9,100 7 7		j No expenditure in 1883.
MISCELLANEOUS.  Harbour Surveys, 1882  """ 1883  Incidental expenses to Wharfs and other works  """ """ """  Road and Store, Booral, Karuah River Beacon, Port Macquarie Public Wharf at Pitt Town  Public Wharf, Moreton's Creek, Hastings River Tweed River  Wharf, Bulladelah, Myall River Wharf and Store, Bourke Removing obstructions, Tomakin River Salaries, specially voted as such	Constructing		Consoli- dated Revenue.	1882 1883 1880 1181 1882 1882 1882 1881 1882 1883 1883 1883 1883	"" Finished Unfinished Finished Unfinished Unfinished "" Unfinished "" "" Finished	14;657 15 6 12,122 13 6m  0 15 0p 603 8 9q  7,066 16 11	1,900 2 9l 2,996 6 5	6 8 0 2,996 6 5 4 3 4  65 19 6 8,364 3 8  92 13 6 958 1 7 1 3 08 43 16 7 569 19 0t 7,066 16 11		k No expenditure in 1883.  1 £20 5s. omited to be deducted, 1882.  m No expenditure n 1883.  n £1,300 omitted to be deducted in 1882.  o No expenditure in 1883.  p No expenditure in 1883, this Vote has lapsed. Balance written off, under 17th Clause, Audit Act.
	Furniture			)) )) )) )) )) )) ))	;;; ;;; ;; ;; ;; ;; ;; ;; ;; ;;	191 16 9 44 9 10 7 13 0 462 14 0 215 2 0 37 9 6 504 3 9 28 16 10 5 12 2		191 16 9 44 9 10 7 13 0 462 14 4 215 2 0 37 9 6 504 3 9 28 16 10 5 12 2	16 5 0 50 11 11 13 2 6 104 15 7 68 8 4 2 16 0 4 0 0 305 18 9 256 14 5 251 5 3 73 7 9	g No expenditure in 1883.  r £99 10s. 3d. omitted to be deducted in 1882.  s This amount was paid from Vote for Incidental Expenses, Wharfs, &c., 1882.  t £269 19s. of this amount was paid from Vote, Incidental Expenses, Wharfs, &c., 1880, 1881, 1883.

0' 1 0 0 '			(i » ···li » ···	37 9 3 1		37 9 3 l t
Circular Quay	"   474"   ""   ""	11	11 "   "	1,152 12 0		1,152 12 0 32 6 3
Custom-house			)  " "  "			
Commodore's Residence	Repairs	•••••	22 *** 23. ***	23 14 10		23 14 10
Colonial Secretary's and Public Works Offices .	Alterations, &c	·····	,,  ,,	1,037 10 2		1,037 10 2 263 12 7
	Repairs		,,   ,,	23 2 10	***************************************	23 2 10 34 7 2
	1		11 "	13 12 3		13 12 3
		1.1	11 2 1 "	1,021 4 10	******	1,021 4 10 145 19 10
	Additions, &c	•••••	), ,,, ,,			
" Gaol	Repairs, &c		1882 ,,	4,142 17 7	•••••	2,372 17 7 38 9 6
***	Repairs		1883   ,,	108 5 11	•••••	108 5 11
" m .: 1	,,,		<b> </b>   ,, ,,	8900		89.00 6 3 0
	1 "		" … " …	38 14 5		38 14 5 7 11 9
Dibilion Committee	" "	11		37 0 11	****	37 0 11
Domain-Lodges, &c			,,  ,,			214 18 6
	Gas-lighting	••••	,, ,,		••••••	
Distilleries Office	Repairs		,, ,,	9 4 4	•	9 4 4 28 17 0
Dawes Point Barracks			,,   ,,	1 15 6		1 15 6 1 2 6
o	1 "		] ,,] ,,	19 17 0		19 17 0 19 15 0
man ali est mesti	1 "	11	11 1	361 17 6		361 17 6 12 11 7
	,,,		11 " 1 "			9 4 10
" " Lending Branch	,,		" " "	9 4 10		
Flagstaff Hill Signal Station			1877 ,,			
<b>0</b> ,	Walls and railing	3,500		4,571 12 6	******	71 12 6
	Drainage		1880 ,	959 18 0	*******	59 18 0
"	Gas-lighting		1883 ,,	64 18 0		64 18 6
	1 n		11 7 1	21 3 3	*************	21 3 3 20 18 11
	_		11 "   "	34 3 9	*************	34 3 9
			,, ,,	34 3 9	**************	
Forest Conservancy Office	Furniture		,, •••   ,, •••	0 -		
General Post Office	Repairs, &c		,	728 2 7		728 2 7 214 2 3
	Superstructure	112,000	.   1881 Unfinished		58,135 0 0	25,300 0 0
	Iron-work	24,000	j ,, ,,		5,336 0 0	936 0 0
	/	4.500		5,756 0 8		1,261 15 3 28 14 0
	n - 1.1.4.1.	[ 0013013	1883 ,,	72 13 1		72 13 1
	1	····· } dated	;; Finished		***************************************	
Government Printing Office	Repairs, &c	Revenue		853 5 7		
.,	Additions	20,000	1002 OHIMISHEU		18,300 0 0	16,300 0 0
Government House	Repairs		1883 Finished	956 9 1		956 9 I 285 8 9
A. 3.7	,,		,,   ,,	290 4 2	***************	290 4 2
"	1 "	i	,, ,,	81 16 10		81 16 10
		. 11	11 " 1 "	7 17 10		7 17 10 1 5 6
	,,		:l_öo   ''	1,306 19 9		
	Erecting	1,140				
	Repairs		1883 ,,			- 1 3 4
Hyde Park	Gas-lighting		,,   ,,	323 4 6	•••	323 4 6
	Repairs		,,   ,,	201 0 2		201 0 2 3 0 0
	, -			9 16 7	•••	9 16 7   50 8 10
	1 "	1 1	11	201 18 2		201 18 2 39 15 1
Haymarket Post and Telegraph Office	,, ,,		11 " 1 "	18 0 4	*******	18 0 4 634 15 9
	,,	•••••	! ! " "	1 51	*****************	4 3 6 4 16 6
	,,		" " " " " " " " " " " " " " " " " "	' '		, , ,
	۰۰۰ وو ا		,, •••   ,, •••	35 0 11	•••••	35 0 11
- 'a 1 em 1. Om	59	•••	,, ,,	050	***************	0 5 0 42 16 6
· · · · · · · · · · · · · · · · · · ·	,,	••••	,, ,,	150	***************************************	1 5 0 21 13 4
		1.1	,   ,	255 10 0	*************	255 10 0
Inner Domain_Gardenar's Cottage						
Inner Domain—Gardener's Cottage	Additions					45 2 3 43 8 2
Inner Domain—Gardener's Cottage  Justice Department	Additions Repairs		,,	45 2 3		
Inner Domain—Gardener's Cottage Justice Department Kent and Bathurst Streets Police Station	Additions Repairs Erecting	2,320	1882 ,,	45 <sup>2</sup> 3 2,426 7 9	•••••	2,026 7 9 13 3 0
Inner Domain—Gardener's Cottage Justice Department Kent and Bathurst Streets Police Station Lands Department	Additions Repairs Erecting Alterations, &c		1882 ,, 1883 ,,	45 2 3 2,426 7 9 2,331 15 4	••••••	2,026 7 9 13 3 0 2,391 15 4 2575 19 5
Inner Domain—Gardener's Cottage Justice Department Kent and Bathurst Streets Police Station Lands Department Light-ship "Bramble"	Additions Repairs Erecting	2,320	1882 ,,	45 2 3 2,426 7 9 2,391 15 4 6 0 9	•••••••	2,026 7 9 13 3 0 2,391 15 4 2575 19 5 6 0 9 12 0 0
Inner Domain—Gardener's Cottage Justice Department Kent and Bathurst Streets Police Station Lands Department Light-ship "Bramble"	Additions Repairs Erecting Alterations, &c Repairs	2,320	1882 ,, 1883 ,,	45 2 3 2,426 7 9 2,331 15 4 6 0 ,9 2 8 0	••••••	2,026 7 9 13 3 0 2,391 15 4 2575 19 5 6 0 9 12 0 0 2 8 0
Inner Domain—Gardener's Cottage Justice Department Kent and Bathurst Streets Police Station Lands Department Light-ship "Bramble" Lunacy Department	Additions Repairs Alterations, &c Repairs Repairs ,,	2,320	1882 , 1883 ,	45 2 3 2,426 7 9 2,331 15 4 6 0 ,9 2 8 0	•••••••	2,026 7 9 13 3 0 2,391 15 4 2575 19 5 6 0 9 12 0 0 2 8 0 2 3 5 41 14 8
Inner Domain—Gardener's Cottage Justice Department Kent and Bathurst Streets Police Station Lands Department Light-ship "Bramble" Lunacy Department Marine Board	Additions Repairs Brecting Alterations, &c. Repairs	2,320	1882 ,, 1883 ,, ,, ,, ,, ,,	45 2 3 2,426 7 9 2,331 15 4 6 0 ,9 2 8 0 2 3 5	•••••••	2,026 7 9 13 3 0 2,391 15 4 2575 19 5 6 0 9 12 0 0 2 8 0
Inner Domain—Gardener's Cottage Justice Department Kent and Bathurst Streets Police Station Lands Department Light-ship "Bramble" Lunacy Department Marine Board Museum	Additions Repairs Recting Alterations, &c. Repairs	2,320	1882 ,, 1883 ,, ,, ,, ,, ,,	45 2 3 2,426 7 9 2,391 15 4 6 0 ,9 2 8 0 2 3 5 205 9 8		2,026 7 9 13 3 0 2,391 15 4 2575 19 5 6 0 9 12 0 0 2 8 0 2 3 5 41 14 8 205 9 8 100 19 9
Inner Domain—Gardener's Cottage Justice Department Kent and Bathurst Streets Police Station Lands Department Light-ship "Bramble" Lunacy Department Marine Board Museum Mines Department	Additions Repairs Execting Alterations, &c. Repairs  7 Alterations	2,320	1882 ,, 1883 ,, ,, ,, ,, ,, ,, ,,	45 2 3 2,426 7 9 2,391 15 4 6 0 .9 2 8 0 2 3 5 205 9 8 792 0 1		2,026 7 9 13 3 0 2,391 15 4 2575 19 5 6 0 9 12 0 0 2 8 0 2 3 5 41 14 8 205 9 8 100 19 9 792 0 1 735 5 5
Inner Domain—Gardener's Cottage Justice Department Kent and Bathurst Streets Police Station Lands Department Light-ship "Bramble" Marine Board Museum Mines Department Money Order Office	Additions Repairs Erecting Alterations, &c. Repairs  Alterations Repairs  Alterations Repairs	2,320	1882 ,, 1883 ,, ,, ,, ,, ,, ,, ,, ,, ,, ,, ,,	45 2 3 2,426 7 9 2,391 15 4 6 0 .9 2 8 0 2 3 5 205 9 8 792 0 1 22 3 5		2,026 7 9 13 3 0 2,391 15 4 2575 19 5 6 0 9 12 0 0 2 8 0 2 3 5 41 14 8 205 9 8 100 19 9 792 0 1 735 5 5 22 3 5 10 10 0
Inner Domain—Gardener's Cottage Justice Department Kent and Bathurst Streets Police Station Lands Department Light-ship "Bramble" Lunacy Department Marine Board Museum Mines Department Money Order Office Naval Depôt	Additions Repairs Execting Alterations, &c. Repairs  7 Alterations	2,320	1882 ,, 1883 ,, ,, ,, ,, ,, ,, ,,	45 2 3 2,426 7 9 2,371 15 4 6 0 9 2 8 0 2 3 5 205 9 8 792 0 1 22 3 5 378 13 10		2,026 7 9 13 3 0 2,391 15 4 2575 19 5 6 0 9 12 0 0 2 8 0 2 3 5 41 14 8 205 9 8 100 19 9 792 0 1 735 5 5 22 3 5 10 10 0 378 13 10
Inner Domain—Gardener's Cottage Justice Department Kent and Bathurst Streets Police Station Lands Department Light-ship "Bramble" Lunacy Department Marine Board Museum Mines Department Money Order Office Naval Depôt	Additions Repairs Erecting Alterations, &c. Repairs  ,,,,,,,,,,,,,,,,,,,,,,,,,,,,,,,,,,,	2,320	1882 ,, 1883 ,, ,, ,, ,, ,, ,, ,, ,, ,, ,, ,,	45 2 3 2,426 7 9 2,391 15 4 6 0 9 2 8 0 2 3 5 205 9 8 792 0 1 22 3 5 378 13 10 60 7 8		2,026 7 9 13 3 0 2,391 15 4 2575 19 5 6 0 9 12 0 0 2 8 0 2 3 5 41 14 8 205 9 8 100 19 9 792 0 1 735 5 5 22 3 5 10 10 0 378 13 10 60 7 8
Inner Domain—Gardener's Cottage Justice Department Kent and Bathurst Streets Police Station Lands Department Light-ship "Bramble" Lunacy Department Marine Board Museum Mines Department Money Order Office Naval Depôt Observatory	Additions Repairs Erecting Alterations, &c. Repairs  Alterations  Atterations  Repairs  ,,,,,,,,,,,,,,,,,,,,,,,,,,,,,,,,,,,	2,320	;; ;;	45 2 3 2,426 7 9 2,371 15 4 6 0 9 2 8 0 2 3 5 205 9 8 792 0 1 22 3 5 378 13 10 60 7 8		2,026 7 9 13 3 0 2,391 15 4 2575 19 5 6 0 9 12 0 0 2 8 0 2 3 5 41 14 8 205 9 8 100 19 9 792 0 1 735 5 5 22 3 5 10 10 0 378 13 10
Inner Domain—Gardener's Cottage Justice Department  Kent and Bathurst Streets Police Station  Lands Department  Light-ship "Bramble"  Lunacy Department  Marine Board  Museum  Mines Department  Money Order Office  Naval Depôt  Observatory	Additions Repairs Brecting Alterations, &c. Repairs  """ Alterations Alterations Repairs  """ Alterations Repairs  """ """ """ """ """ """ """ """ """	2,320	;; ;;	45 2 3 2,426 7 9 2,371 15 4 6 0 9 2 8 0 2 3 5 205 9 8 792 0 1 22 3 5 378 13 10 60 7 8		2,026 7 9 13 3 0 2,391 15 4 2575 19 5 6 0 9 12 0 0 2 8 0 2 3 5 41 14 8 205 9 8 100 19 9 792 0 1 735 5 5 22 3 5 10 10 0 378 13 10 60 7 8
Inner Domain—Gardener's Cottage Justice Department Kent and Bathurst Streets Police Station Lands Department Light-ship "Bramble" Lunacy Department Marine Board Museum Mines Department Money Order Office Naval Depôt Observatory	Additions Repairs Erecting Alterations, &c. Repairs  Alterations  Atterations  Repairs  ,,,,,,,,,,,,,,,,,,,,,,,,,,,,,,,,,,,	2,320	;; ;;	45 2 3 2,426 7 9 2,371 15 4 6 0 9 2 8 0 2 3 5 205 9 8 792 0 1 22 3 5 378 13 10 60 7 8		2,026 7 9 13 3 0 2,391 15 4 2575 19 5 6 0 9 12 0 0 2 8 0 2 3 5 41 14 8 205 9 8 100 19 9 792 0 1 735 5 5 22 3 5 10 10 0 378 13 10 60 7 8

Work, and where situated.		Whether Constructing or under Repair.	Estimated Expense.	Fund from which the Expense is defrayed.	When Com- menced.	Whether Finished or Unfinished.	If Finished, actual amount of Expenditure.	If Unfinished, amount of Expenditure to 31 December, 1883.	Amount expended in 1883.	Amount expended for Furniture in 1883.	Remarks.
PUBLIC BUILDINGS, &c.—ec	ntinued.		£		1		£ s. d.	£ s. d.	£ s. d.	£ s. d.	•
YDNEY—continued.		· ·	1	· .		ļ., ·			<b>2</b> 3. u.	. J. J.	
Parliamentary Draftsman's Office		Repairs		<u>'</u>	1883	Finished	0 10 10	******	0 10 10	0 15 6	
Parliamentary Buildings		Repairs, &c	•••••	1.1		1	1,495 8 0			9, 1	
_					" …	37, 11		******		335 16 3	•
Prisons Department	'	1 17			33 ::.	1 . 1	70 ,0 0		70 0 0		
Public Instruction Office		Danaina	******		,,	,,		•••••		0 12 6	
Police Don'At		<del>-</del>		11	,,	,, .,.	74 12 0	••••••	74 12 0	420 14 10	
Public Parks Office	•		•••••		2)	,,	49 I 2	•••••	49 1 2	5 5 0	
Prince Alfred David			••• •••••		,,	,, ,		•••••	• • • • • • • • • • • • • • • • • • • •	3 5 9	
Ones Wistonia Stat			2,200	- I	1882	,,	2,133 17 3		1,673 17 3	}	
P. 1 T			1,900	11 . 1	,,,	رو	1,981 9 0		48r o o	. ,	
Railway Department	• •			11 1	1883	,,	14 8 o		14 8 0	557 19 8	
Registrar-General's Office		٠٠ در			,,	,,	167 11 1	***********	167 11 1	180 11 0	
Roads and Bridges Department		,,	***********		,,	,,	8 12 1	******************	8 12 1	47 14 2	•
Surveyor-General's Department		,,		[] i`	, ,,		7 10 11		7 10 11	1,046 7 11	
Supreme Court		,,			1		137 12 2		137 12 2	178 10 6	
State Children's Relief Department			•••••	11 1	,,	"	40 18 6	· ·	40 18 6	1/0 10 0	
South Sydney Morgue (Caretaker's	residence)	T73 ''. *	850		,,	"		***************************************			
Sheriff's Office	, -	Danaina	_	1]	" …	,,	1,130 16 11	*************	1,130 16 11	30 10 2	
Stomp Office		-	••••••	[]	,,	,, ····	20 4 5	,••• · · · · · · · · · · · · · · · · · ·	20.45.		
Sudney Inspressment Decad					,,	,,	57 0 10	•••••	57 0 10	53 6 8	
Stores Department		43	**********		,,	,,		•••••	***************************************	4 13 0	
Stores Department		Alterations	•••••	Consoli-	1882	,,	527 0 6	*************	<u> </u>	_	
Shipping Office		,,		} dated {	٠, ،	,, .,	1,437 18 6	************	993 5 10	92 8 6	
Telegraph Department		Repairs	*********	Revenue.	1883	,	4 18 6		4 18 6	í5 6 3	•
Treasury		,,		11 1	1 :	,,	182 11 8	************	182 11 8	21 11 4	
Technological Museum			***********	[] [		1	175 3 Q	••••••	175 3 0	6 9 1	
Victoria Park			•••••		"	1 . " 1			81 5 0	\ \ \ \ \ \ \ \ \ \ \ \ \ \ \ \ \ \ \	
Vaccine Institution		TO			"	" …				75 70 0	
Victoria Barracks		1 70	***********	]	" …	,,		••••		15 13 0	•
		0.5.10.10.	•••••	H [	,,	,,	1,179 10 4	*************	1,179 10 4	29 12 10	
University "			•••••		,,	,,	272 4 6		272 4 6	;	
			••••••		,,	,,, ,,	638 11 7		638 11 7	480 2 3	
			********	[]	,,	,,	154 7 6	**************	154 7 6	1	
23 - 100 - 100 - 100 - 100	• ••• •		3,500		,,	Unfinished	,,,,,,,,,,,,,,,,,,,,,,,,,,,,,,,,,,,,	1,276 17 9	1,276 17 9		
387 4 " TO 11 OO			*********		,,	Finished	310 0 0		310 0 0		
Water Police Court		Repairs		[] i	,,	,,	303 г 8	••••	303 I 8	130 5 1	
Woolloomooloo Lock-up		1 -	*********		,,	" …	16 5 3		i6 5 3	34 11 6	
SUBURBAN.					" '''	" "	5 5	i d	5 5	37 %	
LMAIN.		-{ · · ·			[			Constant Const			•
Police Station		Repairs			1883	Finished	28 5 6		28 5 6	26 17 6	
Post and Telegraph Office		1 ~~~		] }	( - I			••••••	· · ·	20 17 0	
Court Room (Town Hall)		· · · · · · · · · · · · · · · · · · ·	**********		» · <u>;;</u>	" …	1,194 0 0	•••••••	1,194 0 0		
TANY.	• • • •	Furniture	••••••	11 . [1	,, ···	,,	••••••	•••••••	• • • • • • • • • • • • • • • • • • • •	117 0 0	
Cable Station To Danie		n	.,		1 1	[	_			ľ	•
Cable Station, La Perouse		Repairs		IJ	" …		14 11 8	•••••	14 11 8	22 11 3	,
Fortifications, Bare Island	•••		26,500	Loan	1881	Unfinished		23,497. 10.0	8,986 o o	1	
Sanatorium, Little Bay		Alterations		) Consoli- (	1883	Finished	402 15 7		402 15 7	20 0 0	
LLAN PARK.				{ dated }	}	,				· 1	
Lunatic Asylum		Repairs	••••••	Revenue.	ll		23 9 9	**************************	, 23 9 9	3 5 ò	
" " New		T3	205,000	15		Unfinished	23 9 9	200,460,11 3	58,341 8 5	3 3 4	
CKATOO ISLAND.		· · · · · · · · · · · · · · · · · · ·	200,000	Loan and		2 minimenca		200,400,11 .3	5°,341 ° 5		
Reformatory for Cirls		Alterations, &c.		Consoli-	-00-	Tinished	6	. [		ļ	•
Mr. Compoula Davidance			*******		- '	Finished	1,996 12 1	•••••	1,996 12 1	ì	
NCORD.		Repairs	••••••	dated	22	,,	94 17 1	·····	94 17 1	Ŀ	
Police Station		1		Revenue.	1882			. 1	,	ſ	
Police Station	*** **	. Additions	506				642 10 9		442 10 9	11 7 10	

George's Head.						1		1	-	1	1				1	1			
Torpedo Station	•••	•••	•••	•••		Repairs	•••		••••••	ו	1883		,,	6 16 10		6 16 10			1
Barracks	•••	•••	•••	::•	•••	,,							. 22	484		4 8 4		-	ł
GLADESVILLE.											<b> </b>		,		}	, ,			l .
Lunatic Asylum Glebe.	•••	•••	•••		•••	"	. • • •	•••	. ***********		. >> .		. 33	876 5 . 7		876 5 7	199 15	5 0	
1 - ,								İ		]					Į		,,,		ĺ
Lock-up Glebe Island.	•••	•••	•••	•••	•••	"	•••		. • • • • • • • • • • • •		. ** .	•••	,,	8 18 7		8 18 7	26 11	0 1	ł
Bridge	•••					i ·						- 1			•				İ
GOAT ISLAND.	•••	***	•••	•••	•••	, »,	••• \	••••	•••••	<b>!</b>	,,,		>>	6 14 7	•••••••	6 14 7			ĺ
Magazine	•••	•••												C	-				1
KIRRIBILLI POINT.	-	•••	•••	•••	•••	. "	•••	•••	***************************************	Consoli-	. >>		,,	67 12 6	******	67 12 6			
Barracks	•••	•••	•••			,,	:		•••••	dated 3	l	- 1		58 7 0		40 - 0		1	
MANLY.						"	•••		••••••	Revenue.	>>		,,	58 7 0	••••••••	58 7 0			
Police Station		•••		•••		,,	•••		•••••		1	[	,,	1 1 8		1 1 8			
Post and Telegrap	h Office	•••	•••	•••	• • • •	Erecting	•••		2,000		1881		,,	2,363 11 9		563 11 9	129 6	٠ ۾	!
MIDDLE HEAD.								.	•				,,	-,3-3 9		303 11 9	129	' '	
Barracks	•••	•••	•••	•••	• • • •	Repairs	• • •		•••••		1883		,,	48 1 5		48 1 5			
NEWTOWN.								1								, ,			
Court-house	•••	•••	•••	•••	•••	Erecting	•••	•••	12,575		>>		Unfinished		950 0 0	950 0 0			
Lock-up Post and Telegrap	h Office	•••	•••	•••	•••	Repairs	•••	•••			,,		Finished	15 0 10		15 0 10	5 13	, 2	
NEWINGTON.	и Ошсе	•••	•••	•••	•••	Alterations	•••		365		>>	•••	,,	357 3 0		232 3 0			
Benevolent Asylun	n					Repairs													
PORT JACKSON.	и	•••	•••	•••	•••	repairs	•••		••••••	י . י	, ,,	•••	,,	108 7 7	· ·····	108 7 7			
Fortifications						Constructin	φ		21,000	Loan	. 1882		Unfinished	:	20621 24 1	61		ı	
Ship "Vernon"	•••	•••	•••	•••	•••	i — .			,	1	1883		Finished	190 13 7	20,624 15 4	15,064 0 0	40 -	_[	
Ship "Wolverene	<b>,</b>	• • •				Furniture				'				190 13 7	****************	190 13 7	68 o		
PARRAMATTA.						,		- 1			, "		. " …	*************	***************************************	•••••	11 13	. 9	
Benevolent Asylun	a	•••		•••	• • •		•••		,		,,		,,	18 12 6	***************	18 12 6		1	
~ »	•••	•••	•••	• • •	•••	Purchase of			••••		1		, , ,	7,000 0 0	<b></b>	7,000 0 0			
Court-house	•••	•••	•••	•••	•••	Alterations			3,250		,,	]	Unfinished		1,356 11 6	1,356 11 6		]	
Gaol	•••	•••	•••	•••	•••	Repairs, &c		•••	••••	l 1	,,	•••	Finished	1,980 4 6		1,980 4 6		1	
Lunatic Asylum	•••	••	,	•••	• • • •	Alterations,		••••	• • • • • • • • • • • • • • • • • • • •			•••	~~ <i>"</i> ,	885 15 6	••••	885 15 6	1,345 9	2	
Police Station	•••	•••	•••	•••	•••	Temporary Repairs	_	- 1	32,500		1878	}	Unfinished	***************************************	42,185 2 1	4,785 2 I			
Protestant Orphan	School		•••	•••	•••	Additions			•••••	ĺ	1883	•••	Finished	43 2 0	•••••	43 2 0	26 7		
Roman Catholic O					•••	nuuliions			6,000		1880		,,	304 13 5	**********	304 13 5	120 11		
PYRMONT.			•••		•••	,,,	•••		.0,000	. ]	1,000	•••	" …	6,386 17 0	••••••	1,236 17 0	47 7	2	
Police Station	•••	•••				Repairs			•••••		1883	]	,,	3 10 б		2 6			
RANDWICK.						<b>F</b>	•••	•••	••••		1003		,,	3 10 0	••••••	3 10 6		- 1	
Lock-up	•••	•••	•••	•••	•••	Additions					,,		,,	283 19 8		283 19 8	21 7	6	
Redfeen.						•				Consoli-  - dated -	"		"	203,09	•••••	203 19 0	21 7	્ય	
Court-house	•••	•••	• • •	•••	•••	Furniture	•••		• • • • • • • • • • • • • • • • • • • •	Revenue.	,,		,,				105 4	` 6	
Police Station	- 046-	•••	•••	•••	•••	Repairs	•••	•••		Trevenue.	,,,	•••	,,	48 2 4		48 2 4	2 14		
Post and Telegraph St. Peter's (Cook's		***	•••	•••	••••	Erecting	•••	•••	3,600		1882 .	•••	,,	4,242 0 5	•••••••••••••••••••••••••••••••••••••••	1,570 0 5	164 4		
Lock-up	MIVER)	•			1	_	·	-	- 0-	] [	1	- 1	- 1	1					
SOUTH HEAD.	•••	•••	•••	•••	• • • •	,,,	···	•••	1,850		.22	•••	,,	1,770 19 2	·······	730 19 2	20 6	0	
Barracks	•••				- 1	Repairs				1 1	T00-	- 1					_		
Hornby Lighthous		•••	•••	•••		Ticheria			•••••	]	1883 .		,,	42 12 5	•••	42 12 5	26 5		
Macquarie Lightho	use '	•••	•••	•••		Erecting			15,000		1880 .		Unfinished	141 2 5		141 2 5	29 4		
Signal Station	•••	•••	•••	•••		Repairs		::	15,000				Finished	41 3 5	12,392 3 9	864 17 11	45 13	10	,
Shaftesbury Reform	matory	•••	•••	•••		Stable, &c.			695	1	1 -			41 3 5 668 7 2	***************************************	4 <sup>1</sup> 3 5 668 7 2			
SPECTACLE ISLAND.	•				1	,			-33	1	"		. , " …	000 / Z	•••••	668 7 2		- 1	
Magazine	•••	•••	•••	•••		Repairs	•••			1 1	"		,,	239 17 10		220 77 70			
Spring Cove.		•			}	-		- 1		i l	"		" "	-39 1/ 10		239 17 10			
Quarantine	•••	•••	•••	•••		"	•••				١,, .		,,(	28 6 g		28 6 9			
STEEL POINT.					ļ			- 1		1	~	- {	"			-0 0 9		- 1	
Barracks	***	•••	•••	•••	•••	"	•••	•••		J. į			,,	14 11 4	******	14 11 4		- 1	
<u></u>				<u> </u>	[				<u> </u>			_ [				r == <b>T</b>		- 1	

No.	126	(continued).—RETURN	of	Public	WORKS-	-continued
-----	-----	---------------------	----	--------	--------	------------

Work, r	nd where	situate	:d.			Whether Con or under I	structin	Ť	Estimated Expense.	Fund from which the Expense is defrayed.	When Com- menced.	Whether Finished or Unfinished.	If Finished, actual amount of Expenditure.	If Unfinished, amount of Expenditure to 31 December, 1883.	Amount expended in 1883.	Ame expend Furn in 1		Remarks.
PUBLIC BUIL	DINGS	s, &c	-conti	ruėd.			•	•	£				£ s. d.	£ s. d.	£ s. d.	£	s. d.	
Waverley. Lock-up	•••	•••				Wall, &c.			,	) 	1883	Finished	281 7 11		281 7 11	15	1 6	-
Watson's Bay. Health Officer						Furniture					,,	,,		••••	*** *** *********	5	5 0	
Mrs. Castle's House		•••	•••		••••	Repairs				11 1	1 "	1 "	494 11 1		494 II I	"	5	
Police Station	•••	•••	•••	•••	•••		•••				3,	,,	44 2 1		44 2 1			
WOOLLAHRA.	•••	•••	•••	•••	•••	,,	•••	•••		li i	,,	,,	TT			ļ		
Police Station		•••		•••		,,	•••				,,	. ,,	136		136			
CC	OUNTI	R.♥.											-					
Adelong.													•					
Post and Telegraph ALBURY.	Office	•••	•••	.***	•••	Site	•••		••••••		,,	,,	100 0 0		100 0 0	,		
Court-house	•••		•••	•••		Alterations					,,	,,	260 0 0		260 0 0	45	19 6	
Police Station		•••				Repairs			**********		,,	,,	86 10 o		86 10 o			
Post and Telegraph	Office		••• ,								,,	1	12 10 0		12 10 0		1	
Police Barracks	٠ ،	•••	•••	•••		Alterations			460		1882		· 386 8 o	,,,,,,,,,,,,,,,,,,,,,,,,,,,,,,,,,,,,,,,	232 8 0	l	1	
Public Buildings		•••	•••	•••	• • •	Paving footp	paths		700		1883	$ \mathbf{U}_{ ext{nfinished}} $		150 0 0	150 0 0			
ANGLEDOOL.										.		77		•			Ì	
Court-house	•••	***	***	•••	•••[	Repairs	• • •	•••			39	Finished	17 0 0		17 0 0	Į.	l	•
Police Station	•••	•••	•••	•••	)	Erecting	•••.	•••	750		"	۱, ,, •••	770 0 0	••••••••	770 0 0			
APPIN.						T7		1			1	1						
Lock-up	•••	•••	•••	•••		Furniture	•••		••••••		>>> •••	,,	******************		***************************************	1	7 7	
ARMIDALE. Court-house						Repairs							50 8 5		50 8 5	İ		
	•••	•••	•••	•••		reharra	•••		••••••••	Consoli-	,,	,,	. 48 I 9		48 1 9		ł	
Gaol Lands Office	•••	•••	•••	•••		Furniture	•••		***********	}_dated {	,,	,,				24	a 8	•
Police Station	•••	•••	•••	•••		Repairs	•••			Revenue.	)) ···	1: " 1	49 8 7		49 8 7		"	
BALLINA.	•••	•••	•••	•••	•••	Tobarra	•••				,,	" ```	₹7 ~ /	•	12 - 7	1.	l	
Court-house						Erecting			3,750		1882	Unfinished		2,850 0 0	1,800 0 0		ļ	
BALRANALD.	• • •							1	0,70	]		1		' -		!		
20:11 01:11		•••				Repairs	•••		•••••	1	1883	Finished	35 17 0		35 I7 O	1		
Lands Office		•••	•••			777	•••				,,	,,			••••	17	ㅇ 이	
BARRENJOEY.					.			]			1						ļ	
Light-house	•••	•••	•••	•••	•••	23.	•••		•••••		,,	,,	•••		***	14	0 0	
BARADINE.										1	,				÷			
Court-house	•••	•••	•••	•••	•••	"	•••				,,	,,				27	11 3	
BARRABA.	O. 00					D:		ŀ			[		, -6 -		4 16 o	68	2 2	
Post and Telegrah		•••	•••	•••	•••	Repairs	•••		••• ••••	į l	,,	,,	4 16 0 146 6 0		146 6 o		6 7	
Court-house	•••	•••	. ••••	•••	•••	Tank, &c.	•••		• • • • • • • • • • • • • • • • • • • •		,,	,,	140 0 0	******	140 0 0	i *	.0 7	
BARMEDMAN.				,		Erecting			#Q #			Unfinished		311 15 0	311 15 0	[	-	
Police Station Court-house	•••	•••	•••	•••	••••	O	•••		585 360	1	,,,	Finished	364 o o	311 15 0	364 0 0		- 1	
BATHURST.	•••	•••	•••	•••	•••	"	.•••		300		,,		304 0		354 5 6	1	- 1	
Court-house						Repairs, &c.						ll	361 o o		361 0 0	1	5 0	
•	•••	•••	•••	•••		Turret clock				1. [	,,	Unfinished		200 0 0	200 0 0	-	~ 1	
Gaol"	•••			•••		TD '	•••		***********		,,	Finished	198 11 7		198 îr 7			
Police Station	***	•••		•••			•••		••••		,,	,,	108 19 4		108 19 4	17	9 8	
Post Office	•••	•••	•••	•••		,,					,, ,,	,,	100 10 0	***************************************	109 10 0	1	· [	
Public Buildings	•••		•••	•••		Tar-paving,	&c.	•••	2,500		1882	,,,	3,924 13 10		1,774 13 10			
BEGA.	•••	•••	•••	***	•••	pa,,,,,,	<b></b>	•••	2,500				317-7 -3 44	''''			j	
Court-house	•••		•••	•••		Repairs					1883	"	65 o o		65 o o	108	4 2	
Conto-norme	•••	•••	•••	•••	••••	Louis	•••	•••)		_		. ,,	-5		5			

						]	•						·		Ì	}	1
Gaol	••	,	•••	• •		Furniture				h ,	· ,	,			************	5 5	
Police Station					•••	Repairs					,,	1 "	4 10 0	***************************************	4 10 0	3 3	Ĭ
Lands Office	•••		•••	•••	•••	Furniture	•••				,,	1				36 19	5
Post and Telegraph	h Office		. • • •			Repairs				l l	,,		6 12 6	***************************************	6 12 6	] 5	٦
BELLINGER RIVER.						_					"	"			i '		
Pilot Station	. • • •	•••	,		•••	,,	. • • •		••••••		,,	.) ,,	10 18 1		10 18 1		
BERRIMA.				-							"	1					
Court-house	•••	•••	•••	•••		,,	•••				,,,	.] ,,	10 0 0		10 0 0	1	1
Gaol	•••	•••	•••	•••	•••	,,	•••	••••		1	,,	. ,,	248 17 10		248 17 10	l	
BINGERA.											1		İ			1	
Court-house	• • •	•••	•••	•••	••••	"··	•••		•••••		,,	,,	3 0 0		3 0 0	2 0	5
Lock-up Lands Office	• • •	•••	•••	•••		Furniture	•••	•••	***********	11 , 1	,,	,,		······································	***************************************	24 15	0
		•••	•••	• • •	••••	30 °°			•••••		,,,	,,		••••••		4 18	6
Post and Telegraph Police Barracks			•••		•••	Repairs	•••			1	.,,		23 0 3		23 0 3	[	
BINALONG.	•••	•••	•••	•••	•••	Stable, &c.	• • • •		765		·	Unfinished		.438 0 0	438 0 0,	•	1
Court-house						Erecting		- :	- 600		1882	Dinished		·		1	ļ
BLAYNEY.	•••	•••	•••	•••		Triconna	•••	•••	1,600		1002	Finished	1,709 15 11		1,367 15 11		
Police Station						Repairs			•••••	11 1	1883	1	11 10 0		II to o		
Post and Telegraph						Furniture	•••		***********		1	,,	11 10 0	•••••••••••••••••••••••••••••••••••••••		24 12	6
BLACKVILLE.			•••				•••		************	]	,,	"				34 13	٦
Police Station						Repairs	•••		*******		,,	,,	5 ro 6	•••	5 10 6		
Bombala.			•			•					" …	" …	)		1 3.0		J
Court-house		•••				Shed, &c.	•••		610		,,	,,	778 15 5		778 15 5	331 15	6
Lands Office		•••				Furniture					,,	1 "	,,,		775 5	20 11	
BOGGABILLA.						•											
Police Station	•••	•••	•••			Repairs					,,	,,	6 0 0	•••••	600		į
BOGGABRI.										Consoli-			٠.		<i>'</i>		İ
Court-house	•••	•••	•••	•••	••••	Furniture	• • • •	••••		dated	,,	,,			***********	. 19 7	4
Police Station		•••	•••	• • •	• • • •	<b>~</b> ".	•••	•••	••••	Revenue.	ļ , <u>;</u>	,,	•••••			2 10	0
Post and Telegraph	1 Office	•••	•••	•••	•••	Repairs	•••	•••	• • • • • • • • • • • • • • • • • • • •	100,01140.	,,	,,	29 I 3		29 I 3		
BOOLIGAL. Court-house						70.		- 1						·			ļ
Police Station	•••	•••	•••	•••	•••	Furniture	•••	•••			,,	,,			•••••••	I 7	7
Post and Telegraph	 Office	•••	•••	•••	• • • •	Additions	•••	•••	••••••	1	,,	,,	285 10 0	**************	285 10 0	0.	
BOTANY.	Ощее		•••	•••	••••	Furniture	•••	•••	•••••		,,	,,				84 11 :	11
Lock-up						Repairs		.		1 1	1						
BOAT HARBOUR.	•••	•••	•••	•••		перанз	•••				,,	,,	1 3 10		1 3 10		- 1
Court-house						Furniture									,	6 г	<u>.</u>
BOURKE.			•••				•••	•••	••••••	1	" …	,,		***************************************		0 1	5
Court-house		.,.				,,					,,	,,				о 16,	6
Gaol				•••		Repairs	•••			. 1	" …	,,	33 2 0		33 2 0	10,	1
Police Station			•••	•••	•••	,,				1	,,	", …	190 0 0		190 0 0	14 6	0
Post and Telegraph	Office	•••	•••	•••		Furniture					,,	,,				1 16	o
Survey Office	•••	•••	•••			"	•••		••••		,,	,,				69 12	11
BRAIDWOOD.					1			- 1			1	"					-
Court-house	• • •	•••	•••			Tank, &c.	••		530	1	,,	,,	593 17 6		593 17 6		
Lock-up		•••	***	•••	•••	Furniture		•••		1	,,	,,		•••		23 3	0
Police Station	 -1 0 m		•••	•••		Fencing, &c		٠	397	1	,,	,,	443 0 0	•••••	443 0 0	-	
Police and Telegram BROADWATER.	pn Offic	ce	•••	•••	•••	Addițions	•••	•••	546		<b>,,</b>	,,	581 12 б	· · · · • • · · · · · · · · · · · · · ·	581 12 6		
Police-Station			-			D				!!!	1	[					
BRANXTON.	•••	•••	•••	•••	•••	Repairs	•••	••••		ļ [	,,	Finished	4 15 0	•••••	. 4150		
Court-house																	
Police Station	•••	•••	•••	•••		Erecting	•••	•••			·,, ···	176	7 2 6		7 2 6		1
Brewarrina.	•••	•••	•••	•••		Tracerna	•••	••••	1,269		" …	Unfinished	****************	234 15 O	234 15 0		
Court-house					- 1	Furniture					1	Finished		İ	΄	-6	
BUCKLEY'S CROSSING.	•••	•••	•••	•••	•••	T or minute	•••	•••	**********		,, ····	rimisued		••••	<b></b>	16 2	o
Court-house						Additions			275		1882		401 16 1		201 16 1		Ì
1	•••	•••	•••	•••		-1441010119	•••	•••	275	ب ر	1002	• " •••	401 10 I	••••••••	201 10 1	,	
<del></del>							<del></del>	. 1		·	<u> </u>	<u> </u>					

No.	126	(continued)	).—RETURN	of	Public	Works-	-continued.
-----	-----	-------------	-----------	----	--------	--------	-------------

Work, an	id where	situate	d.			Whether Con or under I	structing Repair.	Estimated Expense.	Fund from which the Expense is defrayed.	When Com- menced.	Whether Finished or Unfinished.	If Finished, actual amount of Expenditure.	If Unfinished, amount of Expenditure to 31 December, 1883.	Amount expended n 1883.	Amount expended for Furniture in 1883.	Remarks.
· DUDITO DITT	DING	G 0		. ,									0 . 3		0	
PUBLIC BUIL BUNDARRA.	DING	8, &c.	-conti	nued.				£				£ s. d.	£ s. d.	£ s. d.	£ s. d.	
Court-house	•••	•••	•••	•••		Repairs			h (	1883	Finished	52 17 6		52 17 6		
Bulli.								ŗ	li i	1 -		- '	*			,
Court-house Bungendore.	•••	•••	•••	•••	•••	Erecting		2,150		,,	Unfinished	******	1,740 0 0	1,740 0 0	1	
Court-house	•••		•••			Repairs		1			Finished	81 17 9		81 17 9	16 17 3	
BURROWA.	•••	•••	•••	•••	• • • • • • • • • • • • • • • • • • • •	recpans	•••			. "		0.17 9	•••••	,	, 3	
Court-house	•••		•••	•••		Furniture				,,	,,		••••••		12 0 0	
CAMDEN.	0.00	•				, , ,			}  i							
Post and Telegraph CANDELO.	a Omce	•••	•••	•••	•••	Repairs		••••••••	[ ]	,,	,,	152 7 9	*******	152 7 9	084	*
Post and Telegraph	Office						•••				<b>,,</b>	74 4 I	***************	74 4 1	79 14 3	
CANOWINDRA.		•••	•••	•••	•••	33 '				" …	,,	/4 4 *		<b>'</b> T.T.		•
Court-house	•••	•••	•••	•••		Erecting		700	11 1	,,	,,	783 o o		783 0 0	34 3 8	•
Campbelltown. Court-house						D		1	[]							
Post and Telegraph	Office	•••	•••	•••		TO		2,500	11 1	1882	. " …	7 15 6 2,485 16 0	••••••	7 15 6 1,338 3 6	58 16 o	
Police Station		•••	•••	•••	•••	<b>.</b>		2,500		1883	,,	13 10 0	*****************	13 10 0		
CAPE HAWKE.				•		F					"					
Police Station	•••	•••	•••			,,			]] [	,,	,,	107 17 2	**************	107 17 2		. '
CAPERTEE. Police Station					- 1			1				6 . 0		16 g 8		,
CARCOAR.	•••	•••	•••	··· .		,,				" …	.,,	16 9 8	······································	10 9 8		
Court-house	•••		•••	•••		,,			11 · i	,,	,,	7 10 - 0	•••••	7 10 0	86 1 îı	•
Post and Telegraph	ı Office	• • •	•••	•••	• • • •	Furniture			Consoli-	,,		***************************************		***************************************	1 2 0	
Canonbar. Court-house					ļ	Repairs			} dated {				•	7.5 0 0		•
Post and Telegraph	Office	•••	•••				··· ·	1	Revenue.	" …	,,	15 0 0 55 14 6	**************	15 0 0 55 14 6		•
CARRATHOOL.				•••		,,				" "	,,	33 -4 4	•••	33 -4 -		
Police Station	• • •		•••	•••	]	Erecting		. 600		,,	,,	709 <b>o</b> o	*******	709 0 0		
Casino. Court-house						D		1		-	].			177 5 8		•
Police Station	•••	•••	•••			-				"	,,	177 5 8	,	177 5 8	5 0 0	•
Post and Telegraph		•••		•••		**	•••			,,	,,	54 5 10	••••••	54 .5 10	'	
Cassilis.	• .						•				.,	, , ,				
Court-house	•••	•••	•••	•••	•••		•••	,	11 1	1882			1,950 0 0	950 0 0	1 '1	
Lock-up Police Station	•••	•••	•••	•••	•••	-	•••			1	Finished	7 12 3 4 10 0	••••••	7 12 3 4 10 0		
Post and Telegraph	Office	•••	•••	•••		••	•••	i		,,	,, ,,	104 15 2	***************************************	104 15 2		
Cessnock.			•••	***			•	,		" …					1	
Court-house	•••	•••	•••	•••		Erecting		795		,,	Unfinished		344 0 0	344 0 0	1	
CLARE. Police Station					-	Ronging			[ ] F		[·	6 12 0		× 6 12 0		
Cobar.	•••	• • •	•••	•••		Repairs	•••	••••••	11 1	***	,,	0.13 0	***************************************	, U 12 O	ļ.	
Lands Office		• • •	•••			Furniture			11 1	j "l	,,				19 0 0	
Police Station	•••	•••	•••	•••	• • •	Erecting			[]	1882	Finished	*******	949 0 0	309 0 0	1	1
Post and Telegraph	Office	•••	•••	•••	•…	Repairs	•••	•		1883	" …	12 0 0		13 0 0	1 1	
CONDOBOLIN. Court-house	•					Furniture .									37 5 6	
Lands Office	•••	•••	•••	•••			••• ·•			,,	99 *** 1		••••		37 5 6	
Police Station	•••	•••		•••		Ct - L1		1	11 F	,,l	,, ···	187 0 0	***************************************	187 0 0	1 3 / 3	

COOLAH. · · ·	••	• •		•				1		•	1 .	1	1	1	1		1
Court-house		•••		•••		Repairs	•••			1	1883	Finished	390	*******	3 9 0		ĺ
Post and Telegraph	Office		•••	•••		Additions	•••		400	!!!	,,			*** *** ****	3 9 0 437 6 0		ŀ
COONABARABRAN.					- 1				•	1	"						
Gaol		···				Repairs		.::		i i	,,	, ,,	23 0 0	.,	23 0 0		ŀ
Post and Telegraph	Office		•••	•••			•••		***************************************	i i		"	2 7 11	***********	2 7 11		- 1
Police Station	•••	•••	•••			Erecting			2,000	1 1	1882	Unfinished		1,400 0 0	1,150 0 0		
COOMA.	•••	•••	•••	•••	•••	in coming	•••		2,000	1 1	1002	Ommission	***************************************	1,400 0 0	2,250 0 0		
Court-house					- 1			- 1		1	1883	Finished	700		. 700		- 1
Lands Office	• • •	•••	•••	•••	• • • • •	Warmitana	•••		***************************************						•	2 0	
	•••	•••	•••	•••	•••	4 7 7	•••	•••	•••••	1	,,	,,	***************************************			2 0	١
Lunatic Asylum	•••	•••	•••	•••			•••		•••••	1 1	,,	,,	324 10 11	***********	324 10 11	0.70	
Police Station		•••	•••	•••	••••		•••	••••	•••••		,,	' ,,	2 0 0		2 0 0	9 10	
Police Officers' Qua	rters	•••	•••	•••	-333	Furniture	•••	•••	•••••	!	,,	,,	***************************************			2 10	٥١
COBARGO.					- 1	1			` ,		1				ο.		
Police Station	•••	•••	•••	• • •	•••	Erecting	•••	•••	925		,,	,,	989 14 2	•••••	989 14 2	4 16	0
COONAMBLE.					'			ı	_		1 00	~~ ~		,			j
Court-house	•••	•••	•••	•••	•••	Additions	•••	•	4,060		1881			4,201 10 0	2,251 10 0		
Police Station	····		•••	•••	•••	Furniture	•••	•••	••••••••••••••••••••••••••••••••••••••		1883	Finished		•••••	••••	5 5	0
Post and Telegraph	Office		•••	•••	••••	Repairs	•••		255		1882	,,	314 14 4	••••	84 14 4		- 1
COPELAND NORTH.					ĺ												- 1
Post and Telegraph	Office		•••	•••	•••	Additions	•••	•••	260		1883	,,	319 0 0	***	319 0 0		- 1
Cooranbong.								- 1			1			<b>'</b> ,	·		1
Post and Telegraph	Office		•••			Tank, &c.			280		<b>,</b> ,,	Unfinished		250 0 0	250 0 0		
COOTAMUNDRA. ,									1	-							
Police Station			•••	•••		Repairs	•••				,,	Finished	, 8 11 10		8 11 10		
Post and Telegraph	Office	•••	•••	•••		Additions				1 1	,,	,,	238 10 10		238 10 10		- {
COPMANHURST.								İ		1	1		-				- 1
Police Station		•••	•••	•••		Repairs					,,	,,	.600	******	600		l i
Corowa.					1	1		ŀ		01:		"					ľ
Court-house	′			2		٠,,				Consoli-	,,	,,	1 10 0		1 10 0	2 6	6
Police Station		•				Furniture			••••	}_dated {	,,					5.10	0
Post and Telegraph	Office		•••			Tank, &c.				Revenue.	,,	,,	117 9 0		117 9 0		
COWRA.								ł			1 "	"	, ,		, ,		
Court-house	:		•••			Additions			1,100		,,	Unfinished		822 0 0	822 0 0		1
Police Station						Furniture					1	Finished		1,730 0 0	**********	1 4 1	10
Post and Telegraph	Office					Erecting			1,560	i i	1882	Unfinished	••••	,,,,,,,,,,,,,,,,,,,,,,,,,,,,,,,,,,,,,,,		244 19	
									.,,,,,,,,,	1	1				-,3	•• •	
DALMORTON.								ı	ļ	1	-						
Police Station				•••		Repairs	•••			l i	1883	Finished	600.	•••••	600		
DARLINGTON POINT.					,				,,,,,	i I				, ,			1
Police Station	•••	•••				Erecting	•••		86o	1	<b>,,</b>	,,	973 5 0		973 5 0	,	
DELEGATE.	•••	•••		•••		22.000.25	***		, ,	1 1	] " ·::	,,	7/3 3 0		9/3 3		
Court-house			•••	•••		Furniture					,,	,,	•••••••		•	16 9	4
DENILIQUIN.	•••		•••	•••	``''		•••	```		i .	" "	33			.,	- 7	
Court-house						Repairs				]	,,	,,	7 5 6		7 5 6	13 18	3
Gaol		•••	•••	•••			•••				,,	1 "	73 13 6	•••••	, , ,	-3 -3	٦١
Lands Office				•••		Erecting	•••		2,300	1	1882		1,788 18 2	••••••	73 13 6 1,188 18 2	12 6	6
Police Officers' Qua									2,300	1 1	1883	,,,	1,700 10 2		14 6 9		ľ
Police Station	0019	•••	•••	•••		Fencing, &c		- 1	210	1	1	,,	, ,	**************		2 7	2
Post and Telegraph	Office	•••	•••	•••	•••	Repairs		***			,,	1 "	<sup>294</sup> 5 3	***************	<sup>294</sup> 5 3 <sup>2</sup> 1 6	~ /	3
Denisontown.	· Chice	•••	•••	•••	••••	vechama	•••	•••	•••••••	1	,,	,,	2 1 0	************	2 1 0		
Court-house						Furniture					1882	[		•••		I 2	6
DENMAN.	•••	•••	•••	•••	•••	r armoure	•••	•••	•••••••	<u>l</u>	1002	,,	·······	•••••••		1 2	٦
						Tank for a	nor fro		455	1	1		110 00		242 72 4		
Court-house Dubbo.	•••	• • •	•••	•••	••••	Tank, fenci	ոց, «	- : -	400	1	,,	i . ,,	440 13 4	***************************************	340 13 4		}
						D		-	[		-00-			·			
Court-house	•••	•••	• • •	•••	•••	Repairs	•••	•••	••••••	1 !	1883	,,	1 16 0	•••	1 16 0	2 17	
Gaol	•••			•••	•••	73. "	•••	••••	••••••	1	,,	,,	. 40 0 0	*** · · · · · · · · · · · · · · · · · ·	40 0 0	19 1	
Lands Office	•••	•••	•••	•••	••••	Furniture	•••	••••	······································	1	,,	,,		••••••		5 13	3
Police Station	 O.m.	•••	. ••• ·	•••		Repairs	•••				,,	,,	44 0 0		44 0 0	7 17	
Post and Telegraph	Omce	•••	•••	•••	•••	Furniture		•••	•••••	) (	,,	,,	••••	•••	•••	29 15	4
·					[				1		1	1		1	·		

Work, a	nd where	e situat	ed.	<u> </u>		Whether Constr or under Rep	ructing pair.	Estimated Expense.	Fund from which the Expense is defrayed.	When Com- menced.	Whether Finished or Unfinished.	If Finished, actual amount of Expenditure.	If Unfinished, amount of Expenditure to 31 December, 1883.	Amount expended in 1883.	Amount expended for Furniture in 1883.	Remarks.
PUBLIC BUIL	DING	S, &c	-contin	wed.				£				£ s. d.	£ s. d.	£ s. d.	£ s. d.	
Tock-up	•••		***	•••		Erecting		- 400	h . (	1883	Unfinished	*************	965 0 0	965 o o		
Post and Telegraph EDEN.	h Office	•••	•••	• •••		Repairs				"	Finished	7 0 0		7 0 0		
Custom-house									[]			•		,		
EMMAVILLE.	•••	•••	•••	•••		,,				,,	,,	218 12 0	•••••	218 12 0	1	
Court-house	•••					Erecting		3,400	1 1	٫,	Unfinished	***************************************	2,365 0 0	2,365 0 0	2 5 3	
EUABALONG.								.3,7		" '''		***************************************	2,300	2,303 0 0	2 3 3	
Court-house Eulowrie.	•••	•••	•••			Furniture			.	,,	Finished	••••		******	8 19 1	
Police Station						Danaina										
EUROBODALLA.	•••	•••	•••		•••	Repairs		••••••	11 1	,,	,,	20 0 0		20 0 0	ľ	
Police Station						,,			]	,,	,,	23 0 0		23 10 0		
Euston.								Į	[ ]	" "	" "	J - 0		-3 5 6		
Court-house Forbes.	•••	•••	•••	• • •	•••	Furniture	• ••	· · · · · · · · · · · · · · · · · · ·	]	,,	,,	••••		<b></b>	6 13 10	
Court-house	v					Repairs										
Gaol			•••	•••		Erecting		6,000		",	Unfinished	31 0 2	450 0 0	31 0 2 450 0 0	6 2 3	
Post and Telegraph	Office	•••			]	Repairs				,,	Finished	140 2 3	450 0 0	140 2 3	0 2 3	
FORSTER.			·			-				"		3		, -4+ - 3	1	
Police Station	•••	•••	•••	•••	•••	,,				,,	,,	20 0 0		20 0 0	6 15 0	
Lock-up						Cell						706 0 0				
Feringong.	•••	•••.	•••	•••		Сеп				,,	,,	106 0 0	*************	106 0 0	6 0 6	
Lock-up	•••		•••	·		Erecting		1,775		<b>,,</b>	Unfinished	**** **********	550 0 0	550 o o	1	
Gerogery.						·			Consoli-	"				00	1	
Police Station GILGANDRA.	•••	•••	•••	•••		Repairs	•		} dated {	,,	Finished	150		1 5 O		
Police Station			•••			Erecting		750	Revenue.		Unfinished		470 0 0	470 0 0	1	
GININDERRA.			•••		•••			/50		,,	Chinished	••••••	410 0 0	410 0 0	ļ	
Police Station		•••	•••			Site		••••		<b>,,</b>	Finished	350 0 0		350 0 0	1	
FIRILAMBONE. Police Station			•			TD					1 {			•		
FLEN INNES.	•••	•••	•••	•••	•••	Repairs	•	••••••	}	,,	, ,,	110 5 0		110 5 o		
Police Station						Additions		300			Unfinished	***************************************	275 0 0	275 O O		
Post and Telegraph	Office	•••	•••			,,		20-	l j	,,	,,	***************************************	275 0 0 600 0 0	275 0 0 600 0 0		
Public Buildings	•••	• • •	•••			Drainage			i	,,	,,	******************************	100 0 0	100 0 0		
HOODOOGA. Court-house						Funnit					7734		•		[ ]	
Police Station	··•	•••	•••	•••	:::	Furniture Repairs				,,	Finished	20 0 0			32 10 0	
osford.				•••		Parra	• ••			,,	,,	20 0 0	**************	20 0 0		
Post and Telegraph	Office	•••	•••			Stable, tank, &	c			1882	,,	522 10 0		55 0 0	75 19 11	
OULBURN. Court-house					1	TD				00		•			. 1	
Gaol	•••	•••	•••	•••	• • • •	Repairs			<b> </b>	1883	" …	104 9 9	***************	104 9 9	13 7 0	
Do New		•••	•••	•••		Erecting		_		188o	Unfinished	. <sup>1</sup> 39 7 5	55,762 0 0	139 7 5 25,370 16 8	45 15 0	
Post and Telegraph	Office	•••				Turret clock		1		1883	Juminaneu ,		700 0 0	25,370 10 8 700 0 0		,
Do do		•••	•••	***	•••	Repairs		••••••		,,	Finished	106 16 1		106 16 1		
Survey Office	•••	•••	•••	•••		Furniture	•	•••••		,,	,,	***************************************	*	•••••	97 5 0	
Court-house						Alterations		1,740	[ ]	1882	. 1	1,841 2 9			37 2 11	
				•••						1002	,,			1,441 2 9		

Post and Telegraph Office	Police Officers' Quar	rters	•••	<b>'</b>	•••	••••	. ,,		)		) (	· ,,	,,]	91 11 6 1		91 11 6			1
Public Buildings			•••		•••						1 1	,,	,,	20 0 0		20 0 0			1
Control (South)   Police Station   Repairs   1,400   188   188     1								•••	•••		1	,,	,,	430 5 7		430 5 7			
Police Station   Repairs   Tapo   Table   Tapo   Tapo   Table   Tapo					•	- 1	. 0			·						,,,,,,,,,,,,,,,,,,,,,,,,,,,,,,,,,,,,,,,			
Format   Court-house   Stabl			•••		•••		Repairs				1 i		,,	88 0 0		88 o o			.
Gartes		Office	•••	•••				•••		1,400	1 1	1882	,,	1,943 8 6	••••	819 8 6	82	17	8
Light-house						Ì	Ü									·			
Sample   S				• • •			,,			19,000	i 1	1881	Unfinished		16,884 12 10	4,959 4 0	48	7	3
Court-house   Furniture   Sable   Furniture   So   Furniture   So   Furniture   So   Furniture   So   Furniture   So   Furniture   So   Furniture   So   So   Furniture   So   So   Furniture   So   So   So   So   So   So   So   S						ļ	• •						1				•	•	.
Look-up				•••		]	Stable				· .	1883	,,		80 o o	80 o o			.
Post and Telegraph Office   Additions   Sable, &c.   Sac	Lock-up		•••	•••			Furniture	:			j ł	,,			•••		10	8	0
Police Station	Post and Telegraph	Office	•••							650	1		Unfinished		372 0 6	272 0 6			- 1
Gustriones   Repairs   Repairs   Seed, &c.     1883   Unfinished   10 0 0 0   220 0 0 20 0 0   10 0 0	Police Station						Stable, &c.			820	1	,,	Finished	852 10 0		652 10 0			
Court-house   Repairs   Shed, &c.   Shed						- 1	<b>'</b>				i i			, and the second		ĭ			
Police Station							Repairs					1883	,,	55 4 6	*******	55 4 6	7	5	0
Post and Telegraph Office   Repairs   270   1882   1883   Finished.   16 2 0   5 15 0   16 2 0   5 1										·			Unfinished		210 0 0		•	·	
GUNDARDO.   Court-house   Kitchen   Court-house   Court-									- 1		i i	1	Finished				5	15	0
Court-house   Nation   Ritchen   Station   Ritchen   R		0	•••	•••					1			"		`			-	•	
Police Station   Ritchen   Repairs										270		1882	Unfinished		424 16 10	224 16 10			
GUISCONG-   Court-house   Repairs   Stable, &c.   376						1				, ,	i i	1883	Finished	100 0 0	, ,		•		
Court-house   Repairs   State   Stat		•••	•••								1	1							- 1
Police Station							Repairs			,		,,	,	140		. 1 4 0	17	14	ı
Court-house   Additions   500											j	"	1 "						
Additions		•••	••••	•••	•••					37 -		"	] "	97		37			
GUNNEDAH. Court-house							Additions			500		1882		550 0 0	*******	420 0 0		•	
Court-house   Furniture		•••	•••	•••	•••	• • • • • • • • • • • • • • • • • • • •		•••		. 5	ì		, ,	33		т			•
Gran   Gran   Additions   2,000   Gran   1,830   Consolitions   1,440   Consolitions   1,440   Consolitions   1,440   Consolitions   1,440   Consolitions   1,440   Consolitions   1,440   Consolitions   1,440   Consolitions   1,440   Consolitions   1,440   Consolitions   1,440   Consolitions   1,440   Consolitions   1,440   Consolitions   1,440   Consolitions   1,440   Consolitions   1,440   Consolitions   1,440   Consolitions   1,440   Consolitions   1,							Furniture				l I	1883					60	1	2
GINNENDAM. Court-house Court-house Court-house Repairs Court-house Repairs Court-house Repairs Court-house Repairs Court-house Revenue			***				4 7 74.4		- 1										
Court-house   Alterations   1,830   dated Revenue   1883   Unfinished		•••	•••	•••	•••		2200101010	•••	•	2,000			. " "	-5-40	***************************************	J40 - 0 0	5	5	
Police Station   Repairs   Revenue   Finished   Gale   Revenue   Finished   Gale   G							Alterations			7.820		т88з	Unfinished		575 0 0	575 0 0			
Gaol			•••				- ·		1	. •			1				_	-	ا ه
Harghayes						1	1 -		- 1		Revenue.	1	(				J	J	Ĭ
Police Station		•••	•••	•••	•••	• • • •	"	•••				,,	" "			20 0			
HAX									[		' i			70 0 0		70 0 0			
Court-house   Furniture   Repairs   Furniture   Repairs   Furniture   Repairs   Furniture   Furnitur		•••	•••	•••	•••	•••	"	•••	•••			,,	" "	70 0 0	***************************************	70 0 0			
Gaol   Repairs							Enmiture		l		.	1					_	τo	
Lands Office			•••									"	1 "				٠, ٢	- 5	ŏ
Lock-up   Repairs   Lock-up   Lock							_					1	,,				Э	Э	
Police Station   Repairs									- 1			1 "	Unfinished						
Rost and Telegraph Office		•••	•••						•••				777		,		τo	77	2
HAMILTON.   1,000   1882     1,021   1 6     221   1 6		Office	•••	•••									1 1				- 9	,	١
Lock-up		Още	•••	•••	•••	••••	Licenna	•••		. 3,300			" "	J:J+~ ~ J		/+~ ~ 3			
HILLSTON.   Court-house					•					1.000		1882		· 1.021 1 6		221 1 6			.
Court-house   Court-house		•••	•••	•••	•••	•••	,,,	•••		2,000	j'		""	-,					
Police Station   Repairs	1									2 020	,	1882	Unfinished		1.400 0 0	1.400 0 0			
Post and Telegraph Office							Renairs		- 1				1		* *				
HINTON.   Lock-up							Erecting				<b> </b>	1882	1				12	2	_
Lock-up		· Omce	•••	•••	•••	•••	Litoving	•••		2,000			" "	-,,, 13 0		-,,,,,,,,	-2		اد
Howe's Valley.   Police Station							Renairs					1882		188. 0 O		r88 o o	77	6	6
Police Station		•••	•••	•••	•••	•••	Telans	•••	••••	••••••		1003	] " "	100 0 0		. 100 0 ,0	′	•	٦
Howlong.   Post and Telegraph Office									- !					70 0 0		70 0 0			.
Post and Telegraph Office		•••	•••	•••	•••	•••	"	•••	***			**	,,	.9 0 0	••• • • • • • • • • • • • • • • • • • •	19 0 0			1
ILFORD.		04					Dumituno		- }		].]	1					_		
Police Station		Omce	•••	•••	•••	••••	E armeare	•••	••••	************		"	'  <b>'''</b> '''	,	************	*************	2	4	**
Public Pump							Witchen P.					1		T2" ^ ^		70" 0 0			
INVERELL.  Court-house Additions												T .	1 . "						
Court-house		•••	•••	•••	•••	•••	nepairs	•••		· ······		,,	,,	10 12 0	***********	10 12 0			- 1
Lock-up Repairs							A J Jitian -		- 1	1		1	ŀ						
			•••		•••	•••			• • • •			1 "							- 1
Fonce Station, ,, ,, ,, ,			•••				1 -		• • • •				1 "						1.
	Police Station	* *.*.,	*:5 * -	***	•••	•••	,,,	•••	•••		ا	· '''	,,	21 7 0		21 7 0			- 1
							l					•		<del></del>	, ,				<u> </u>

Work, a	nd wher	e situat	ed.	· .		Whether Con or under R	structing epair.	Estimated Expense.	Fund from which the Expense is defrayed.	When Com- menced.	Whether Finished or Unfinished.	If Finished, actual amount of Expenditure.	If Unfinished, amount of Expenditure to 31 December, 1883.	Amount expended in 1883.	Amount expended for Furniture in 1893.	Remarks.
PUBLIC BUIL	DING	S, &c.	-conti	nued.						Ì		£ s. d.	£ s. d.	£ s. d.	£ s. d.	
Jamberoo.			•	•		· ·	•	£				, , ,	<b>3</b> 5. u.	20 8. u.	<b></b> s. u.	
Lock-up	•••	•••	•••	•••	•••	Erecting		1,745	i) (	1883	Unfinished	•••••	400 0 0	400 O O	1	
JERILDERIE.			•			_			li i	1			400 0 0	400 0 0	] " [	
Court-house'	•••	•••	•••		•••	Repairs		•••••	11 - 1	,,	Finished	51 o o	***********	51 0 0	] ]	•
Lock-up		•••	•••	•••						,,	,,	37 15 0	**************	37 15 0	1 18 0	
Post and Telegraph	h Office	••••	•••	•••	••••	,,	•••		[] i	,,	,,	211 5 0		211 5 0	1 10 0	
Jugiong.								1	11	1	"	, ,		211 3 0		
Court-house	.***		•••	•••	· · · · · ]	Furniture		•••••	il 1	,,	,,	*************		******	283	
Kelso. Police Station	•	•	•	·				1	11 i	1	"			***************************************	2 0 3	
	•••	•••	•••	•••	• • • •	Repairs	••• •••			,,	,,	24 IO O	**************	24 10 0	22 10 0	
Kempsey.					į			1		1	"	,		-T 0,	,	
Court-house	•••	•••	•••	•••	••••		•••		] [	,,	,,	163 8 o	******	163 8 o	! · {	
Police Station KERRABEE.	•••	•••	•••	•••	•••	Furniture	•••	•••••		,,	,,		*************************	103.00	3 1 0	
Police Station								1		1	j				3 - "	• ,
Kiama.	•••	.***	•••	•••	•••	Repairs	•••		il i	,,	,,	25 O O		25 O O		
Court-house									[ ]					-5,		
Police Station	•••	•••	***	•••	•••					,,	,,	37 0 0	*************	37 0 0		
Post and Telegraph		•••	•••	•••	•••		•••	1,600	[] [	1882	Unfinished		1,079 12 0	929 12 0	11 4 8	
LAKE MACQUARIE.	Omce	•••	***	•••	••••]	Furniture	•••	***************************************		1883	Finished	************			15 0 0	
Pilot Station						<u> </u>		1 .							-3	
LAMBTON.	•••	•••	•••	***	· · · · ·	Repairs	•••	•••••	H . [	,,	,,	6 4 7		6 4 7		
					1				]					• •	1	
Does and Malamani		•••	•••	•••	• • • •				[] .]	,,	,,	0 18 6		· 0 18 6	1	
Post and Telegraph LIVERPOOL.	1 Omce	•••	•••	•••	•••	Erecting	•••	1,500		,,	Unfinished		1,250 0 0	1,250 0 0	1	
Count house					ĺ								-7-5	-,-3		
Court-house	•••	•••	••• .	• • • •	•••		•••		Consoli-	رو	Finished				962	
Benevolent Asylum LISMORE.	1	•••	•••	•••	••••	Repairs		•••••	}_dated {	,,	,,	108 4 3		108 4 3	13 18 0	
Police Station						***			Revenue.	į .				7 3	-3	
Post and Telegraph	 O#	•••	•••	•••	•••		•••			,,	,,	•••		*************	1 10 0	
LITHGOW.	Ощсе	•••	•••	••	•••	Erecting	•••	1,650		1882	,,	1,643 10 3		1,196 10 3		
Court-house	•				ļ	<b>.</b>		Ì			i		}	, ,	111	
Louth.	•••	• • • •	•••	•••	••••	$\mathbf{Repairs}$	•••			1883	,,	13 9 0		13 9 O	1	
Court-house					1	T3		.						3 ,	·	
Post and Telegraph	060	•••	•••	•••	•••	TD : :	•••	••••••	[] [	,,	,,		´	***************************************	32 7 2	
Ton end Terestabu	ошсе	•••	• • •	•••	••••	Repairs	••• •••	•••••		,,	,,	50 8 0		50 8 o		
MACLEAN.									]		] [			<u> </u>		
Court-house						A 44:+:		· !			l <u> </u>		i		.	
MACLEAY RIVER.	•••	•••	•••	•••		Additions	•••	840	[]	,,	Unfinished		_750 O O	750 0 0	47 14 8	
Pilot Station						Donai				! !			• •	• • •	· · ·	
MAITLAND EAST.	•••	•••	••• ′	•••		Repairs	•••	***********	[] [	,,	Finished	2 10 0		2 10 0		
Court-house										!!!		i				
Gaol	•••	•••	•••	•••	••••	*-	•••	••••••	]	,,	,,	54 10 6	***************************************	54 10 6	73 15 2	
Police Station	•••	•••	•••	•••	•••		***	••••		· ,, ·	,,	1.512 6 s l		1,513 6 5		
Post and Telegraph	Office	•••	•••	•••	•••	Drainage, &c.				, ,,	,,	229 8 9		229 8 9	1	
Public Instruction	Office	•••	•••	•••	•••	77	•••	•••••		,,	,,	191 0 0		191 0 0	- 1	
MAITLAND WEST.	Cmco	•••	•••	•••	•••	r armivare	•••	***************************************	1	,,	,, •••†				16 15 4	
Court-house							•		i l			ļ	1		· ·	
Post Office	•••	•••	•••	•••	•••	Panaira	•••		]	,,	,, •••		*************	•••••	150	
T	•••	•••	•••	•••			•••		,	,,		48 II O	•••••	48 11 0	- 1	
Marengo.	•••	•••	•••	•••	•••	Turret clock	•••	•••••	T I	,,	Unfinished	***************************************	345 0 0	345 0 0		
Court-house					. 1	TO 14			4 1.		1	]	•	١.٠		
	•••	•••	•••	•••	٠١	Furniture .	•••		J	j "l	Finished			***************************************	5 3 1	
											•	•			5 5 · (	

Major's Creek.									1		r	1 .	11.	1	•	_		
Police Barracks			1	•••	•••	Stable, &c		1	ľ	5	حا .			}	[	1	. 1	l
MENINDIE.								•••			"	" "	159 10 0	***************************************	159 10 0		ļ	
Police Station	2	•••				Repairs	•••	•••			!	İ	ľ	1			1	
MERRIMBULA.				***	•		•••	•••	••••••	i	,,	., ,,	22 0 0	***************************************	22 . 0 0			
Court-house	•••			•••		Furniture				1			1		•		- 1	
MERRIWA.	•••	•••	•••	•••	•••	Fulliture	•••	•••	••••••	1	) » ··	., ,, .		•••.		0 1	8 0	
Court-house						70			'				-					
MILLTOWN.	•••	•••	•••	•••	•••	Repairs	•••	•••	• • • • • • • • • • • • • • • • • • • •	1	;,	., ,, .	500	***********	5 0 0			
Police Station						- ·				1	1				3 0 0		ſ	
MILPARINKA.	•••	•••	•••	•••	•••	Furnithre	•••			1	,,	., ,, .			,"			
								_ ,		i		"			***************************************	22 1	9 0 1	
Police Station	•••	٠	•••	•••	•••	Additions	•••	•••		1	,,	.l	177 0 0		1		l l	
MILTON.						l				·i	,,	"	-// 0 0		177 0 0	1		
Court-house:	•••	•••			• • •	Furniture	•••		•••••	ļ	l		1			1		
Mogil Mogil.										i	,,	,, ,,	•••••••••••••	***************************************	**************	1 1	76	
Police Station					•••	Repairs	•••	ſ		1							ł	
Molong.							•••	•••	***********	1	,,	. ,,	160 10 0		160 10 .0	1	- 1	
Court-house			•••	•••		Additions		1		1			1			1	- 1	
Police Station		•••			•••		•••	••••]	2,300		1882	. ,,			1,636 14 3	0 12	26	
Post and Telegraph		•••	•••	•••	• • • •	Repairs	•••	•••	••••••	1	1883	. ,,	8 15 0		8 15 0	"		
MOREE.	Още	•••	•••	•••	•••	33	***	•••		1	,,				4 1 0	1	į.	
Court-house						<b>.</b> .		- 1	1	1		1	, ,		1 4 7 0	1	- [	
	+ + -	• • •	. •••	•••	••••	Repairs	•••	•••	419	1	1882	.  ,,	. 501 1 0		128 1 0	{	i	
Police Station	···	•••	•••	• • •	•••	Erecting	• • •	•••	2,000	1	1883	. "	1 0			ĺ	- 1	
Post and Telegraph	1 Office	•••		•••	· •••	Repairs	•••	•••	,	1	,,	1 "	,	1	1,982 9 2		i	
MITTAGONG.						i -		ł	,	1	,,	. "	0 13. 0	***************************************	0 15 0	ł	1	
Court-house	•••	•••	•••	•••		Furniture				i	1.			İ	}	}	İ	
MOAMA.	,				- 1					1	,,	. , ,,		•••••	**************	34 3	6	
Court-house	•••		•••	•••		Erecting	•••		3,000		-00-	TT. C		1 .	1		ľ	
Post and Telegraph	Office		•••	•••		ı	•••	- 1		1	1882	. Unfinishe		1,563 0 0	1,360 0 0	l	- 1	
MONGARLOWE.		•••	**** ,	•••	•••	,,	•••	••••	1,500		1883	. Finished	1,559 18 6	••••••	1,559 18 6		- 1	
Police Station	•••				- 1			- (		Consoli-	1		i			i	- 1	
MONTAGUE ISLAND.	•••	•••	•••	•••	•••	"	•••	•••	*** *** ***	- dated -	,,	.  ,,	408 10 0		408 10 o	i	- 1	
Light-house						D				Revenue.	j		}		,	j		
MORANGORELL.	•••	•••	•••	•••	••••	Repairs	***	••••	•••••••	200,01140.	,,	.  ,,	9 18 8		9 18 8		1	
Court-house										}		1 "	1		9 10 0			
	•••	•••	•••	•••	•••	Kitchen	•••	•••	•••••	į	,,	,,	99 5 0		ا م س ما			
MORUYA.		•			i					į į	/ //	7 . "	99 3 0		99 5 0		i	
Court-house	•••	•••	•••	•••		Furniture					,,	. ,,		İ		_		
Pilot Station	•••	•••		•••	!	Repairs	•••				1	1			***************************************	2 6	4	
Morpeth.					- 1	-		Ĺ		i l	,,	" "	11 7 2		· II 7 2		- 1	
Post and Telegraph	Office	***	•••	•••		• ,,		اا	<b></b>				1				- 1	
Moss Vale.						<b>"</b>			******	1 1	. ,,	, ,,	16 0 0		1600		1	
Court-house	•••		•••			33	•••			-	Ι .	}					ĺ	
MOUNT MACDONALD.						"	•••	•••	•••••	1	,, · · · ·	. ,,	600		600			
Court-house	•••					Furniture		- 1	Į	1 !	1 .						- 1	
Police Station					•••	Erecting	•••	•••	***************************************	(	,,	22			***************************************	10 5	1	
MUDGEE.		•••	•••	•••	•••	rarecomb	•••	•••	750	j	1882	,,	763 8 o		363 8 o		- " I	
Court-house	•				- 1	T		- 1	ļ	! 1	1 .				0-0		Ţ	
Gaol	•••	•••	•••	•••	•••	Furniture	•••	•••}		j .	1883	,,		••••••		0 15		
NC 7	•••	•••	•••	•••	•••	Additions	•••	•••		] !	,, ,	. ,,	150 0 0		150 0 0	2 0		
	•••	•••	•••	•••	•••	Erecting	•••	•••	1,890	1 1	,,	Unfinished	-30	350 o o		2 0	١٧	
Police Station	0.00	•••	•••	•••		Repairs				] !	,,	Finished	30 3 6		350 0 0			-
Post and Telegraph	Omce	•••	•••	•••		,,	•••		•••••	j i	,,	,,		***************************************	30 3 6	22 14	0	
MULBRING.	•				- 1					] ]	" …	, " "	1 22 9 8	***************************************	115 9 8		- 1	
Police Station	•••	•••	•••	•••		Erecting	•••		655	i 1	1882	Finished	66	l	ĺ			•
Mungindi.						0			۷۵۵		1002	rimsnea	665 10 0	••••••	415 10 0		Ī	
Police Station	•••		•••		1	Stable, &c.		- 1		1	-00		1	}	-		1	
MUNDOORAN.						~	•••	•••	•••••	[	1883	,,	64 15 0		64 15° 0		- 1	
Police Station	•••				- 1	Ranaim		1	1	ļ i	l	i		ĺ	, , , , , , , , , , , , , , , , , , ,		- 1	
MURRUMBURRAH.		•••	•••	•••	•••	Repairs	•••	•••	••••••		,,	,, ·	24 0 0		24 0 0		- 1	
Post and Telegraph	Office				- 1			- 1	.		1						- 1	
Tost and Teregraph	Още	•••	•••	•••	••••	"	•••	••••		į	,,	,,	161 2 6		161 2 6	•	- (	
l								- 1	1	. `	l	l			101 2 0		1	

No. 126	(continued)	-RETURN	OF	Public	Works-	-continued.
---------	-------------	---------	----	--------	--------	-------------

Work, an	id wher	e situate	ed.			Whether Cor or under I	structing Repair.	g	Estimated Expense.	Fund from which the Expense is defrayed.	When Com- menced.	Whether Finished or Unfinished.	If Finished actual amount of Expenditure.	If Unfinished, Amount of Expenditure to 31 December, 1883.	Amount expended in 1883.	Amount expended for Furniture in 1883.	Remarks.
PUBLIC BUIL	DING	S. &c.	_contin	nued.					£			·	£ s. d.	£ s. d.	£ s. d.	£ s. d.	,
MURBURUNDI.		,				,					1					[	•
Gaol		•••	•••	•		Wall, &c.	′		800	) (	1882		******	800 0 0	150 0 0	7 1 0	
Lands Office	•••	•••	•••			Furniture			•	[]	1883	Finished	******	.,		1 13 9	
Police Station	• • •	•••		•••		Repairs			************	[	,,	,,	45 19 8		45 19 8		
MURWILLUMBAH.						_						i				1 · 1	
Police Station	•••		•••	•••	•••	**	•••	•••	•••••		,,	,,	. 6 10 o·		6 10 0		
Muswellbrook.					- 1	_		1		: 1	1	]		]		i	
Court-house	•••	•••	•••	•••	•••	Fencing, &c		•••	*******	1	٠٠٠ ور	′ " …	157 0 0		157 0 0	5 8 6	
Gaol	•••	• • •	•••	•••		Furniture		••••	***************************************	. 1	,,	,,				1 0 1	•
Lock-up		•••	•••	•••	•••			•••	•••••		,,	,,		******************	2 10 0	9 2 0	
Post and Telegraph	Office	•••	•••	•••	• • • •	Repairs	•••	••	•••••		" …	,,	2 10 0			2 19 3	
Public Instruction	Omce	•••	•••	•••	•••	Furniture	•••	• • • •	••••••		" …	" ;		***************************************		~ ~ 3	
MYALL RIVER. Police Station			,			Ranging					l		2 10 0		2 10 0	]	
NARRABRI.	•••	•••	•••	•••	•••	Repairs	•••	•••	••••••	1	,,, •••	,,	2.30		2.30		
Court-house					- 1		•••		•••••		ļ "	,,	500	***************************************	500		
Gaol	•••	•••	•••	•••		"				Consoli-	1882	,,	195 4 7	******	86 3 9	14 3 8	
Police Station	•••			•••		Erecting			2,270	} dated	1883	Unfinished		1,361 0 0	1,361 0 0	19 9 0	
Police Officers' Qua		•••	•••			Repairs			-,-,-	Revenue.	,,	Finished	3 10 0		~ 3 10 o		
Post and Telegraph				•••		Tank, &c.			140		,,	,,	140 0 0		140 0 0	1	
NARBANDERA.						,			·	i i	1		,	1		1	,
Court-house		•••	•••	•••		Furniture				1	,,	,,				20 16 11	
Lands Office			•••	•••		,,	•••		•••	1	,,	,,				30 13 9	•
Police Station	•••	,	•••	•••	}	Repairs					,,	,,	15 2 0	•••••	15 2 0		r .
Post and Telegraph	Office	•••	•••	•••	· · · ·	Furniture	• • •	•••	•••••		,,	,,		••••••		90 0 3	
NEVERTIRE.									,		!						
Lock-up	•••	•••	•••	•••		Repairs	• • •	•••		[]	29	,,	. 105 0 0	***************************************	105 0 0		
Nowra.											ļ.		604 8 7	•	604 8 7	1 1	
Court-house	O# **	•••	•••	•••		Additions Erecting			560 1,020		1882	,,	1,572 10 9		772 10 9	81 9 11	
Post and Telegraph NEWCASTLE.	Omce	•••	•••	•••		тьести	•••		1,020		1002	"	1,5/2 10 9		//2 10 9	0. 9	
Court-house			1			Repairs					1.883	,,	6 2 6		,6 2 6		
Custom-house	•••	•••	•••	•••		recpairs	•••			i i	1,003	,,	158 15 10		158 15 10		
Fortifications	•••	•••	•••			Constructing			36,622	Loan	ı88ı	Unfinished	-33	28,788 16 9	8,114 5 10		
Clerk of Works Off		•••	•••	•••		Repairs	_			) . (	1883	Finished	, 2 1 6		2 1 6		
Hospital			••••			Furniture			****	[j ].	,,	,,				4 1 0	•
Light-house			•••	•••		Repairs	•••			[ ]	,,, ,,,	,,	8 4 0		8 4 0		
Lunatic Asylum			•••		•••	-,,	•••				,,	"	157 3 7		<sup>1</sup> 57 3 7 62 16 8		
Pilot Station	•••	•••	•••	•••		,,	•••	•••			,,	,,	62 16 8				
Police Station	•••		•••	•••	•••	,,	•••	•••{		-	,,	,,	230 11 6		230 11 6		,
Post Office	•••	•••	•••	•••	•••	4 3 3 4 4		•••			1882	,,	174 4 6	******	174 4 6 537 3 2		
Telegraph Office	•••	•••	, ••••	•••	•••	Additions		••••	,710	Consoli-	1883	,,	787 3 2		537 3 <sup>2</sup>		
Water Police Office	• • • •	•••	•••	•••	•••	Repairs	•••		••••••	} dated {	1 1003	,,	10 0 0		10 0 0		•
NYMAGEE.					ļ	Furniture		l l		Revenue.						12 10 7	
Court-house Police Station	•••	•••	•••	•••	• • • • •	Repairs	***	•••			,,	,,	133 0 0		133 0 0	/	
NYNGAN.	•••	•••	•••	•••	••••	resharra	•••		***********		"	" "	-33 🗸 🗸		-35 7 4		
Police Station											,,	,,	284 13 0	•••••	284 13 0		
OBERON.	•••	•••	•••		]	,,				1 . 1	<i>"</i>	"					
Police Station				•••		Erecting				j 1	1882	<b>,,</b>	375 0 0		255 0 0		
ORANGE.		-				. =		i			1 ':						
Court-house	•••		•••	•••	!	,,	•••	l	6,450 l	J (	1883	'Finished	6,580 o o	( ,	1,930 0 0	1131 17 9	
						•											

a									11		<b>-,</b>							
Court-house	***	•••	•••	•••	,	Additions	•••	••••	1,400	] [	,,	Unfinished	1,746 9 3	******	1,746 9 3			
Gaol		.*;	•••	•:•	- 1	Repairs	• ; •	***		1	,,	Finished	4 2 6		4 2 6	1	O II	:
Police Station		•••	•••	•••	•••	**	•••	•••	•••••	1	,,	,,	14 0 0		14 0.0			
Post and Telegraph	Office	• • • •	•••	•;•		"		···i	•••••	ļ. ļ	35 ***	,,	14 13 . 6	·····	14 13 6			}
PAMBULA.									·	}	l							
Court-house	•••	•••	•••	•••	•••	"	•••		•	1	,,	,,	154 5 2	***************************************	154 5 2			
PARKES.					1	Ct - 1-1 - 0		ı	ſ		00 .	,						
Court-house	•••	•••	•••	•••	•••	Stable, &c.			•••••		1882	,,	235 15 O	******	95 15 0		5 0	
	. • • •	•••		•••	•••		•••	••		!	1883	TT 6' . 1 "1	•••••		•••••	5	3 4	
Police Station	0.00	•••	•••	•••	••••	Erecting	•••	•••	2,300	!	,,	Unfinished		957 0 0	957 0 0			
Post and Telegraph	Omce	•••	•••	•;•	•••	Repairs	•••	••••	•••••		,,	Finished	15 14 0		. 15 14 0			l
PATERSON.					Į	T0				1		77 0 . 1 1						1
Lock-up	•••	•••	•••	•••	•••	Erecting	•••	•••	1,320	1 1	,,	Unfinished	••••••	655 10 0	655 10 0			1
PENRITH.						337-11 P		l		1	1 00	, i	,		•			
Court-house	•••	•••	•••	•••	•••	Wall, &c.	···			1	1882	73' '' 7''		350 0 0	150 0 0			1 .
PICTON."		•••	•••	•••	•••	Stable and f	renema		540		1883	Finished	598 4 6		598 4 . 6			ŀ
						Thursting		- 1	į	1 1	٠,		0 -		0			
Court-house	•••	•••	.*:*	.*:*	•••	Erecting	•••		•		·** ,	.,,	222 18 0		222 18 . 0			]
PILLIGA.						Danaina		- 1		4 .	1	1					_	1
Court-house	•••	•••	•••	•••	.•••	Repairs	•••	• • • •	•••••	1	,,,	,,	1996		1996.	13 1	0 5	1
PORT MACQUARIE.								- 1		.] .]								
Court-house Pilot Station			• • • •	.::•		. 27	•••	•••	•••••	1 1	<,,	,,	20 17 0		20 17 0			1
QUEANBEYAN.	•••	•••	•••	•••	•••	**	•••	•••	•••••	4 1	,,	,,	500		5 0 0	ОІ	2 6	ı
Court-house					}			ļ			1 .	į	6	· ,	6	0	0 -	
Police Station		•••	•••	•••	••••	"	•••		••••	}	,,	,,	62 2 0	***************************************	62 2 0	85 1	8 0	1
	•••	•••	•••	•••	••••	77	•••	***	•••		,,	,,	30 5 0		30 5 ∞0			
Survey Office	•••	•••	•••	•••	•••	Furniture	•••	•••	•••		,,	,,			***************************************	5	5 0	
QUIRINDI.					ļ	TO		ı		!!!	-00-		6					
Court-house RICHMOND.		•••	•••	•••	••••	Erecting	•••		1,500	1 01:	1882	,,	1,430 16 3		1,130 16 3	7	99	
Court-house						D				Consoli-	-00-	l						
	0	•••	•••	•••	••••		****	•••	686	dated \	1883	,,	151 5 0		151 5 0	8	2 5	
Post and Telegraph ROCKLEY.	Ошсе		***	,•••	<i>,,,,</i>	Additions	•••	•••	000	Revenue.	1882	,,	1,057 11 9	***************************************	657 11 9			
						та е.	_				-00-			.			_	
Court-house ROUSE HILL	•••	•••	•••	•••	• • • • •	Fencing, &	c	•••	**********		883	33	244 8 0		244 8 0	5	з б	1
- ,					1	n				1 .								
Lock-up	•••	. • • •	•••	•••	. ***	Repairs	•••	•••	*********		,,,,,,,,,,,,,,,,,,,,,,,,,,,,,,,,,,,,,,,	,,	5 15 1		5 15 1			
RYLSTONE.  Post and Telegraph	0#44									]					٠			
SALT CREEK.	Omce	•••	•••	•••	***	"	•••		***********	{	.,,	,, '	64 15 0		64 15 0			
						4						l	_					1
Police Station	•••	•••	***	•••	•••	,,	•••		***:	]	3)	,,	5 0 0	•••••	5 0 0			1
SEYMOUR. Police Station								ļ	:		1							
	•••	•••	•••	•••	•••	.27	•••				,,,	,,	324 10 0		324 10 0			
Scone.					- 1	A 3 3 2 4 2		- :1	0		_00	· ·			0			
Court-house	•••	•••	•••	•••	••••	Additions	•••		1,985		1882	,,	2,164 13 6		854 13 6	57 1	3 9	
Police Station	 O#***	• • • • •	•••	•••	••••	Furniture	•••	•	**********		1883	,,			•••••	6	2 I	1
Post and Telegraph	omce.	•••	•••	•••		Additions	•••	••••	**********	[	,,	,,	335 ° °		3 <b>3</b> 5 0 0			1
SEAL ROCKS.					- 1	D				'								
Light-house	•••	•••	•••	•••	••••	Repairs	•••	•••	•••••	-	,,	,,	17 17 8		17 17 8,			:
SILVERTON	•••	•••	•••	•••	••••	777						77						
Police Station	•••		•••	•••	•••	Erecting	•••	••••	2,050		3,	Unfinished		200 0 0	200 0 0			1
Singleton.	•			•		D					1	7731-1-3 3	J	1			_	4
Court-house	•••		•••	•••	•••	Repairs	•••	•••	••••••		,,	Finished	55 5 10	***************************************	55 5 IO '	15	76	1
SOLITARY ISLAND.				,	1				:			1	1	, ,			٠.	1
Light-house	•••	•••	•••	•••	•••	,,	***	• • • •	••••••	[	, ,,	,,	16 16 9	•••••	16 16 9			1
SOFALA.												1	_	]	_			1
Lock-up	•••	•••	•••		••••	,,	•••	•••		-	.,,	,,	18 10 0	••••••	18 10 0			1 .
SOUTH CREEK.	00					l		•		-			_	·				
Post and Telegraph	1 Office	•••	•••	•••	••••	Erecting	•••	•••	1,125		,,,	,,	1,328 5 O		1,328 5 0	••••	• • • • •	i
STROUD.						l "						1	·	J .				1
Police Station	•••	•••	•••	•••	•••	Furniture	•••	••••	••••••	) I	( ,,	,,	***********		•••••	II	26	1
1									<u> </u>		<u> </u>	l	J	<u> </u>				]
									٠.,									

Public Dulloings &co-continued   Repairs   &	Work, ar	nd where	e situat	ed.			Whether Co or under	nstructin Repair.	ng	Estimated Expense.	Fund from which the Expense is defrayed.	When Com- menced.	Whether Finished or Unfinished.	If Finished, actual amount of Expenditure.	If Unfinished, amount of Expenditure to. 31 December, 1883.	Amount expended in 1883.	Amount expended for Furniture in 1883.	Remarks.
TAMPONENTE   Repairs   E	PURLIC BUILD	DINGS	8.0		timuad				1				1			<u> </u>	}	
Court-house   Gepairs   Gash & Court-house   Gash & Court-house   Gash & Court-house   Gash & Gash	TAMWODEE	DIII	J, WO.	COM	· · · · · · · · · · · · · · · · · · ·	• .				.0	ľ	ł	1.	6				
Chol							l <b>.</b> .			æ	_		1_:		æ s. d.		#2 8. d.	·, '
Marie   Mari		***	• • •		•••	•••		•••	•••		1) (	1883	. Finished	59 14 6	***************************************	59 14 6	7 0 6	•
Post and Telegraph Office   Repairs   Furniture	Gaol				•••		Tank, &c.			*********		l ·					•	
Surrey Office   Furniture	Post and Telegraph	Office							- 1		] }		1			, ,	4 77 0	
Lantan Sauries   Lockup   Repairs	Survey Office						Eumitura		- 1							-		
Lock-up		•••	• • • •	• • • •	•••	•••	T aminoure	•••	•••	********		,,,	, ,,		***************************************	***************************************	103 9 4	
Control   Cont	<b>T</b> ,								[	•		i		1			l l	
Delice Station		•••	•••	•••	•••	•••	Kepairs	•••	••••	• • • • • • • • • • • • • • • • • • • •	il i	,,	·) ,,	22 6 6	***************************************	22 6 6	3 18 11	
Control   Cont								•	- 1		11 1				3	1	1	
Alse   Police Station   Ecceting   2,480	Police Station							***			li i			0.78.6		0.18.6	10.70	
Police Station							" ·	***				,,,	'i " "'	}	***************************************	9 10 0	10 10 3	
Court-house   Furniture							The stime		- 1	- 10-			TT 0 : 1 3		1		! {	
ERMONA.   Court-house   Repairs			•••	•••	•••	•••			•••	2,400		,,		***************************************	600 0 0	600 0 0		,
Control   Cont		•••	• • •	•••	•••	•••	Furniture	***	•;;	• • • • • • • • • • • • • • • • • • • •		,,	Finished	******************		***************************************	147 18 3	0
Police Station							Į.		ì				i		1	·	''	
Police Station	Court-house	•••					Repairs		l	·				20 4 6		30 4 6	2 7 6	
Exercise   Exercise	Police Station	•					1						1		1 .			
Count-house		•••	•••	•••	•••	• • • • • • • • • • • • • • • • • • • •	"	•••	••••	******	l·	,,,	3,	10 13 0	••••••	18 13 0	200	
Post and Telegraph Office												_				1	1	
Sable, &c.   385		···	• • •	•••	•••	•••	Erecting		•••	6,700		1879		*************	4,547 8 6	845 0 0	7 3 0	
Folice Station   Alterations   Repairs	Post and Telegraph	Office		• • •			Stable, &c.	•••		385		1882	Finished	500 16 5.		500 16 5	, ,	
Public Buildings   Repairs   Revenue   Reven	Police Station								11.1		li I.		Į.	76 18 1		76 18 1		
INCORDERAL   Folice Station   Freeting	Public Buildings					•••											ļ .	
Police Station		•••	•••	•••	•••	•••	Topans	•••		**********	M 11	,,	39 ***	3 3 0	***************************************	3 3 0	! !	
Court-house   Court-house			-										}				l i	
Lock-up		•••	•••	•••			Erecting	• • •	••••]	•••••		23 ***	,,	86 g o		86 9 0		
Court-house   Court-house						•	_		- 1		i 11		"	,	1	1	!	
Control   Court house   Control	Lock-up									1.225	Į į		1	1 247 11 0		7 247 77 0	i i	
Court-house	INGHA.						. "	***	***	• -,5		,,	,,	1,34/ 11 0	***************************************	1,34/ 11 0	1	
COORDING   COURT house   COU							D		- 1				<b>ļ</b> .				1	
Court-house   Court-house		•••	•••	•••	. ***	•••	nepairs	.***	***			,,	25	12 3 9		12 3 9	4 10 0	
Tumbermara   Police Station   Repairs	α		;											•			-	
Police Station		• • •	•••	•••	•••		Furniture	•••			Revenue.						55 18 4	
Tunux				,			•			'	' 1	"		,			33 . 4	,
Tunux	Police Station						Ranging	•	• • •		1.1				*		1	
Police Station		•••	•••	•••	•••	•••	Tocharia	•••			1 11	" …	,,	4 10 Q		4 10 0		, ,
Diladula   Discription   Dis						,	`		- 1		! []				•		i 1	
ILIADULIA.   Light-house		•••	•••	• • • •	****	•••	. 55	•••	•••	.,	!!!	<b>))</b> :	,, ,,,	8 2 6		8 2 6	1	
Dimark   Post and Telegraph Office   Furniture		•									1 1		, · · · · · · · · · · · · · · · · · · ·			i .		
Dimark   Post and Telegraph Office   Furniture	Light-house	•••									1 31			28 14 10		08 74 70	.	
Post and Telegraph Office   Furniture							"	•••	-11		1 11	"	" "	, 20 14 10	************************	20 14 10		
Palice Station	Post and Telegraph	Office				.	Thumitin-		- [		1	*		-	, .			
Police Station		Om(6	•••	•••	•••	***	e armoure	• • •	****	••••	] []	,,	99	• • • • • • • • • • • • • • • • • • • •	164	***************************************	67 14 7	
Funiture   Funiture				e.		1	·		- 4	J	1 11					` i	•	
Funiture   Funiture   Funiture   Funiture   Funiture   Funiture   Fost and Telegraph Office   Repairs   Funiture   Funi		•••	•••	•••	•••	• • • •	Repairs				1 11	<b>,,</b>	i 🔒l	5 0 11		ל מזד'	Ì	
Police Station Post and Telegraph Office Post and Telegraph Office Post and Telegraph Office  Court-house Gaol Police Station  Police Station  Police Station  Police Station  Post and Telegraph Office  Post and Telegraph Office  Public Instruction Office  Public Buildings  Post and Telegraph Office  Public Buildings  Repairs  Turniture Repairs  Turniture  Public Buildings  Post and Telegraph Office  Post and Telegraph Office  Post and Telegraph Office  Post and Telegraph Office  Post and Telegraph Office  Post and Telegraph Office  Post and Telegraph Office  Post and Telegraph Office  Turnitur	RANA.						~		.		1 []	,,	"	0 9 ***		, , , , , , ,	,	
Post and Telegraph Office	Police Station						Furniture	,			;	Į			.			
Table   Tabl	Post and Telegraph	Office				. ***			•••		1 11	,,	,,,		1		11 2 6	
Court-house	Acca Waca	,mce	•••	•••	•••	•••	rehens	, • • •	•••	**********	] 11	,,	<b>,,</b>	4 9 3	••••••	4 9 3		
Gaol				•		, ]		•	- 1	1		· ·	·		}		1	1
Post and Telegraph Office		•••	•••	•••	• • •	•••	,, :	•••	•••		1 1		,,	12 4 2		12 / 2	Ī	
Post and Telegraph Office			•••	•••	•••	•••					1 11	. 1		χ <sub>τ</sub> , χ			1	
Post and Telegraph Office	Police Station					ŀ				i i	1	]					1	
Public Instruction Office         Furniture	Post and Telegraph	Office				ł		,			1 !!	···			l l		1	
Public Buildings           30 0 0        30 0 0  .	Public Instruction	A CO						•••	•••	•••••	1 1	,,	99 ' 44.	81, 9 6		8r 9 6 (	- 1	
Public Buildings	TO 11' TO '11'		•••	•••	•••	•••		•••			1	,,	,,	· ·		-	'S IS 2	
ALGHA.  Post and Telegraph Office Erecting 2,410   ,, Unfinished 500 0 0		•••	•••	•••	•••		Repairs	•••			1 11						J -J J	
Post and Telegraph Office Erecting 2,410   ,, Unfinished 500 0 0 500 0 0	ALCHA.	• · · ·				٠ ا	. •		- 1	.[	1 11	"	"	, 3, ,		3 0	.	
ALBUNDRIE.	Post and Telegraph	Office				ì	Erecting		.	2.470	1 1	. 1	TImeniah a					
	ALBUNDRIE			•••	•••	•••	~ rooming	***		æ,4.10	] }].	,,	ounusned		500 0 0	500 0 0	l	
MOLIOO NEOFION						- 1	Ct 11 0		. [	ļ	! !!				·	1	}	
Police Station Stable, &c	TOHER SERIOH	***	***	***	***	•••	otable, &c.	•••	•••!	·····	J [1	أنده وو	Finished	132 0 0		132.00	ļ	

Walgett.		,			,	1		1		,	1	,	1.				
Court-house						Tank, &c.		- 1		h .	-	1		· ·		1	
Police Station	•••	•••	•••	•••	•••	Repairs	•••	•••	•••••	] }	,,	,	252 12 6	******************	252 12 6		
Post and Telegraph	Office	•••	•••	•••	•••	Erecting	• • •	•••		.		,, •••	25 10 0	• • • • • • • • • • • • • • • • • • • •	25 10 0	0 1	19 (
		•••	•••	•••	• • • •	Frecung	•••	•••	2,000		1880	- 2	2,688 16 9		513 16 9		
Public Buildings	•••	•••	•••		• • • •	T	•••	• • • •	5,500		1882	Unfinished		3,025 0 0	2,625 0 0		
VALLER.	•••	• • •	•••	•••	•••	Fencing, &	c	• • • •	635		95 ***	,,		471 11 0	399 11 0		
						١		- 1								ł	
Court-house	•••	•••	•••	•••	•••	Repairs	•••	•	1		1883	Finished	80 o o		80 O O	3 1	r (
VALLERAWANG.					i			- I	•	11 . [					,	1	
Police Station		•••	•••	•••		Erecting	•••		. 2,210	11	,,,	Unfinished	••••••	450 O O	450 0 0		
ALLABADAH.					1	=		- 1			1			10	75		
Police Station				•••		Repairs			·	11 i	,,	Finished	8 10 0		8 10 0	10 1	6 (
7ALLSEND.					- 1	. *		. [			<b>"</b>		0 20 0		0.00	10.1	
Police Station		• • •	• • • •	• • • •		Erecting			1,430		<b>.</b>	Unfinished		425 0 0	405 0 0		
Post and Telegraph	Office		•••	•••		Repairs			-,430	11.	"	l			. 425 0 0	l	
ARATAH.		***	•••	•••	• • • • •	Tocpans	•••		***********		,,	L'illisiteu	2 15 0	***************************************	`2 15 0		
Court-house						Furniture				!	1						
Lock-up				•••	- 1		•••	•••	•••••	[] • !	,,	,,	**************	•••••	*******	51 .	4 I
ANAARING.	•••	•••	•••	•••	••••	Repairs	•••	••••	••••••	11 1	,,	,,	14 10 0	*******	14 10 0	l	
Police Station					- 1					11 b	1		_			l	
ARIALDA.	•••	•••	• • •	•••	•••	<b>,</b>	***	•••	• • • • • • • • • • • • • • • • • • • •	]	<b>,,</b>	,,,	800		8 0 0		
					-			- 1		]	1						
Court-house	•••	•••	•••	•••		Erecting		••••	3,000	j	1881	' ,,	2,650 0 0	••••••	1,600 o o	1 1	0
Police Station		• • •	•••		•••	Repairs		• • •	••••	[]	1883	,,	2 12 6	****************	2 12 6	19	0
Post and Telegraph	Office	•••	•••	•••		,,			••••••	]	,,	,,	2 0 0	************	2 0.0		-
Lock-up			•••	•••		Additions			1,250	i i	1880	,,	1,656 3 4		645 3 4		
ARDELL.					i			- 1	. , ,			,,	-,000 3 4		V45 3 4		
Court-house'						Furniture	•••	]		li 1	1883					TO T	
Police Boat-shed				•••	•••	Repairs						- **	***************************************	•••••		19 14	4
ARREN.			•••	•••		zeopaars	•••		•••••		,,	,,	12 0 0		12 0 0		
Court-house						Furniture		- 1		Consoli-	į						_
Police Station	•••							•••	• • • • • • • • • • • • • • • • • • • •		,,	,,	• • • • • • • • • • • • • • • • • • • •	•••••	***************************************	55 8	8 ;
Post and Telegraph		• • •	•••	•••	• • • •	Repairs	•••	•••	• • • • • • • • • • • • • • • • • • • •	}_dated {	,,	,,	40 15 0		40 15 O		
ELLINGTON.	Onice	•••	•••	•••	• • • •	Furniture		•••	•••	Revenue.	33	,,	•••••	•••••		56 I	5
Court-house										1		_					
	• • •	•••	•••	***	•••	<b>~</b> ".	•••	•••	**********		,,	Finished			•••••	84 :	3 5
Gaol	•••	***	•••	• • •	••••	Repairs	•••	•••	•••••		,,	,,	3 0 4		3 0 4	. ,	•
Police Station	···· `	•••	•••	•••		,,	•••				,,	,,	14 5 0		14 5 0	11 .	0 (
Post and Telegraph	Office	• • •	•••	•••		Additions					,,	,,	152 7 0		152 7 0		,
Public Instruction (	Office			•••	• • • •	Furniture	'			/	,,	,,	-5- /		-3- /	17 15	<b>.</b> .
ENTWORTH.								1			,,	"	***************************************		***************************************	-/ -:	<b>5</b>
Court-house				•••		,,						1				.0	
Gaol			•••	•••		Repairs	,				,,	,,	***************************************	*************	*****************	28 17	7
Police Station	•••	•••	•••	•••			•••				,,	,,	19 0 0	******	19 0 0		
EE WAA.	•••	•••	•••	•••		"	•••	•••		1 [	,,	», ···	25 7 0	••••••	25 7 0		
Court-house					-	Fancing &c					00	}					
ICKHAM.	•••	•••	•••	•••		Fencing, &c	· · · •	•••	350		1882	,,	376 14 6		176 14 6		
T -1						T3 41		- 1	_	11						•	
	• • •	•••	•••	•••	• • •	Erecting	•••		1,180		,,	,,	1,224 15 0	*******	599 15 0		
ILBERFORCE.					- 1					1. 1	ł .			1	0,, 0		
Police Station	•••	•••		•••	•••	.,,	. • •	•••	1,530		1883	Unfinished		350 o o	350 0 0		
ILCANNIA.							•	- 1	-	! l i				90	335 5 7		
Court-house		• • •		•••	• • • •	Repairs				!	[ <b>,,</b>	Finished	40 0 0		40 0 0		
Gaol	•••	•••		•••	•••	Furniture	•••					,, '	40 0 0			26 4	4 (
Police Station	•••	•••				Repairs		•••		li l	l " I			*******			
NGHAM.						<b>F</b>		,,,,	••••		,,	" …	5 10 0	•••••	5 10 0	5 4	4. (
Court-house			•••	•••		Additions		1	770		1882		(.(				
Post and Telegraph				,		Erecting		•••	570	.		T ("	626 7 11		276 7 11	4 10	0 (
INDSOR.	J 11100	•••	•••	•••	•••	mrecomb	•••	•••	2,000	4 1	1883	Unfinished	,	1,200 0 0	1,200 0 0		
Court-house					- 1	Danate		- 1	j	] !			1				
~ .	•••	•••	•••	•••	••••	Repairs	•••	•••	•••••	1 1		Finished	149 7 0		149 7 0		
	•••	•••	•••	•••	••••	Additions	***	•••	1,140		1882	,,	1,325 7 9		425 7 9		
ILSON'S DOWNFALL.					- 1					1 1						•	
Police Station						Repairs											

Work, and where situated.	Whether Constructing Estimated or under Repair.	Fund from which the Expense is defrayed.	When Com- menced.	Whether Finished or Unfinished.	If Finished, actual amount of Expenditure.	If Unfinished, amount of Expenditure to 31 December, 1883.	Amount expended in 1883.	Amount expended for Furniture in 1883.	Remarks.
PUBLIC BUILDINGS, &c.—continued. Wollombi.	£		£		£ s. d.	£ s. d.	£ s. d.	£ s. d.	
Court-house	*		1883 "	Finished	96 5 6 4 0 0		96 5 6 4 0 0		
Wollongong.  Court-house	Wall 1,366 Repairs		,, ,,	Unfinished Finished	123 6 6 	1,351 0 0	123 6 6 1,351 0 0 83 12 3		
Wollongough	,,		<b>"</b>	" …	14 0 0		. 14 0 0		
YASS.  Court-house	Additions, &c 1,005 Drainage, &c 490 Repairs Erecting 4,000	Consolia		Unfinished Finished ,, Unfinished	1,209 3 0 21 8 0 8 6 4	601 1 11 	1,009 3 0 601 1 11 21 8 0 8 6 4 1,650 0 0	6 15 0	
YOUNG. Gaol	Repairs	Revenue.	)) · · · · · · · · · · · · · · · · · ·	Finished	50 0 0 2 0 5 35 17 6 13 6 8		50 0 0 2 0 5 35 17 6 13 6 8	2 15 0 2 12 6 5 5 0	. ,
Coffins for Paupers	Coffins and Burials Superintendence  "" Repairs, &c Advertising Ballot-boxes Gas Lighting		22 ···· 23 ···· 23 ···· 23 ···· 25 ···· 27 ····	,, ,, ,, ,, ,,	274 17 5 1,479 10 0 1,033 6 8 150 0 0 4.398 4 5 101 12 7 196 18 6 383 10 0		274 17 5 1,479 10 0 1,033 6 8 150 0 0 4,398 4 5 101 12 7 196 18 6 383 10 0		
				£	181,966 4 6	639,232 12 0	340,777 5 2	26,600 133	

### SEWERAGE AND WATER WORKS, CITY OF SYDNEY.

Work, and where situated.	Whether Constructing or under Repair.	Fund from which the Expense is defrayed.	When Commenced.	Whether Finished or Unfinished.	Expenditure to 31 December, 1883.	Expenditure in 1883.
Sewers	Constructing	Government Loan, Corporation Debentures, Sewerage Rate	• •	Unfinished	£ s. d. 835,151 6 7 1,400,879 10 4	£ s. d. 44,138 0 8 66,775 14 6

#### METEOROLOGY.

No. 127.—ABSTRACT of METEOROLOGICAL OBSERVATIONS taken at the SYDNEY ORSERVATORY in the Year 1883.

Latitude, 33° 51′ 41 1″; Longitude, 151° 12′ 42 15″ East; Magnetic Variation, 9° 35′ 37″ East.

	Self-registering Electric Barograph corrected to 32° Fah. Wind,							Temperature.												Humidity.							Rain.						unt.	ing.		$\prod$										
Mont	ths.	Highest Reading.	Date.	Lowest Reading.	Date. Mean Height,	for ced 24 y	ears.	Greatest Pressure.	Date.	Mean Pressure.	Total in Miles.	Prevailing Direction.	Prevailing Direction for 24 years.	Mean Max.	Highest in Shade.	Date.	Mean Min.	Lowest in Shade.	Date.	Greatest Range.		Highest in Sun.	Date.		a-w sur	Mean Diurnal Range.	1 1	ore- ing ears	Mean Ury Bulb. Mean Wet Bulb.	Greatest Amount.	Date.	Lowest Amount.	Date. Mean.	24 y	Greater.	Greatest fall in one day.	Date. No. of Days' Rain.	Days,	Total fall of Rain.	Total fall of Dew.	prec	erage fall for ceding years.	Evaporation—Total Amo	er of Day	Mean An	Number of Clear Days. Meteors observed.
1883	3.	in.		in.	in.	in.	in.	lbs.	1	lbs.										Ì	].															in.			in	in.	in.	in.	in.			
Jan	• • • • • • • • • • • • • • • • • • • •	30-128	. 3	29-515	29-80		-040	12.5	21	0.9	9631	s	ENE	76.5	81-9	1	64.1	59	7 24	19-5	1	145-6	23 48	2 2	70.7	2.4 70.	3 1.0	71	.2 86.0	39.0	18	44.0	1 77	1 4.6	.	2.242	28   18	1	10.487	*002		7-130	3.524	6	6.6 1	۱   ۱۰
Feb		29-999	15	•232	18 -66	015		27.4	28	1.0	8520	ENE	s	76-1	84.9	.28	64-3	57:	8 23	20.3	8	147·C	11 51	1 8.	70.7 1	1.8 70	0.6	70	65.3	96-0	2	42.0	28 73	7 1.0		2-670	3 14	6	5.945	•020	0.152	2	3·1 <b>9</b> 9	4	6.7 1	
Mar	••••••	30·156	24	·484	94	8	-061	6.5	2&9	0.4	6072	ENE	NE	74.7	78.3	13	68-0	55-	2 3	21.5	13	137-7	5 49	5 13	70.23	3.7 67.	9	1.6 67	9 62-5	93.0	22	47.0	11 71	1 5.5	1 1		3 8		1.442		3-679	-	2.867		4.7 3	
April		•283	1	·575				14.0		0.4		w	w	70.2	77:8	4	57-1	531	1 19	19.9	19	126.5	2 47	4 8 & 19				1	·8 58·4		23, 24, & 30	41.0		9		1.260	-	1			2.767		2.013	1		2 4
Мау	••••••	-206	9	-460		2 -055		13.5	ı	0.8	8135	w	w .	64.3	72.2	4	53.3	45*	6 31	16.1	4	119-5	6 38	9 28						100.0	- 1	49.0				1.414		1	5.970			0-997	ļ	1 1	6.7 2	
June		-347	- 1	474	1		il	12.5		0.3		w	w	61.9			47.3		8, 29		16		16 34	Ì			1 1		17 47-7		9 & 12	43.0		1 14				16	0.785		4.467		1.217			
July		-297	.	421			·010 .			0.8		<b>w</b>	. w	59.0			45.4						8 33	1		3.6 52.			3·7 45·3		1	40.0		·8 . 2·0		1.118					1.207		1.641	1 1	3.8 6	
August		•270	1	•483	1	900-00		j	ŀ	- 1	6454	w	w	64.0		19	47.5			ì	ļ		19  33	ŀ		6-5 55			1.4 49.8			36 0				1.132	1		2.815		0.223		1.754	1 1	4.9 3	
		-247	1	-259	İ	6 010		12.0	ı	-	8715	S	w	64.1	82.9	23		41.		i	ľ	- 1	23   33			4.5 56		- [		100.0		36-0				4.333	- 1		6.196			2.889	2.229		5·0 4 6·1 1	1 1
Oct	İ	-232	23	•273				10.1	1. 2.	.		ENE	NE	ļ	84-8			46.		}			17 37						-8 56-1			28-0)		.4		0.493	ļ		1·808 2·504		0.723		3-848		5.1	
Nov				.160	ľ	-	014	- 1	12.	- 1	7702	S	S	1	81.1	& 28.		50.0	1	20.8	- 1	İ	14 40			4.4 64.			.0 59.7		ļ	32.0		2 6.5	1 [	0.808	ļ	1			0.128		5.179	1 1	5.2 5	1 1
Dec		-092	1	-072	2 67	7 -064	"	14.6	22	0.7	7803	ENE	NE .	79.2	99-6	12	62.4	56*	25	31.3	20	153.6	12 49	4 .16	69.5.1	6-7 70-1		1.2 11	·8 63·1	92.0	27	25.0	50 63		"	0.009	25 11		2007				/			
Sums										8	39295		••••	••		••		••																			157	55	. 46-770	0-151	3.734	1	31-976	48	36	3 7
Means					. 29.86	2	012	13.7		0.7		w	w	69.2	80-1	••	56.0	49-		22.7	••	135-0	41	4	64.7	3-8 62-1	0.4	61	4 56 6	97.0		38-6	72	.7 1.4									·;		5.3	
Extremes .	,	30·347	oung 12	29-072	2			27-4.	% Feb.		9681				99-6	 Dec.		39.1	Mary 18	31-3	. Dec.		20 12 33	alul 18	1	6.7 70	3	71	·8 66·0	100.0		25.0	·,	·9		4.333			••••				5-179	11	6.7 €	8 4

#### METEOROLOGY—continued.

No. 128.—READINGS of Earth Thermometers at Sydney Observatory for the Year 1883.

In the Ground.		19	feet.			10	feet.			5 i	eet.			2 feet	6 inch	es.		ı i	nch.				ure in ter Sh	
Year and Month.	Mean.	Мах.	Min.	Range.	Mean.	Max.	Min.	Range.	Mean.	Max.	Min.	Range.	Mean.	Max.	Min.	Range.	Mean.	Max.	Min.	Range.	Mean.	Max.	Min.	Range.
1883. January	64.1	64.5	63.5	1.0	65.6	66.4	64.8	1.6	67.8	68.5	66.1	2.4	69.7	70.8	68.6	2'2	69.8	72.3	67.5	4.8	70:3	81.0	50.2	22.2
February	64.8	65.2	64.5	1.0	66.5	67.0	65.8	1.5	68.3	69.0	67.5	F	1	70.8	i		69.7	J	l	1				27'1
March	65.4	65.7	64.0	1.2	66.9	67.4	66.3	1.1	68.9	69.2	68.5	0.2	70.2	71.6	69.3	1 -	69.7	-	1 -					23.1
April	65.5	65.8	65.2	0.6	66.3	67.0	65.6	I 1.4	67.6	69.0	66.2	2.8	67.4	69.9	65.0	1	65.7	l		1				24.5
Мау	65.2	65.6	64.6	.1.0	64.8	65.8	63.1	1	1		62.2			65'9										26.6
June	64.0	64.8	63°0	1.8	62.5	63.8	60.9	2.0	61.0	62.5	59.9		1	64.5			55.0	1	!	1				29.1
July	63.3	64.0	62.6	1.4	60.3	61,1	59.4	Į.	ł	1	57'9	1	,	57.7	ı		52.7	• •	-					25.2
August	62.6	62.7	62.2	1	1		58.8		ı	į.	57.5	Ι.	56.4		54.9	1	)	- 1						39.5
September	162.0	62.3	60.6	1.2	59'0	59.8	58.8		l .		28.1			60.6						10.4				
October	62.0	62.1	61.6		1	1	58.9	ľ	ı		59.5		, ,	62.7			61.2			1	ſ	1 -		38.6
November	62'3	62.7	62.0			1	60.6			1	61.6			65.9			64.1			-	64.4			
December	63.1	63.4	62.2		-	ı	62.0				58.8		ı	68.1		- 3	68·3				70.8			43.5
Means	63.7				63.0				63.2	ł			63·6	!		1 !	62.4				62.3			43 5
In the year— Extremes		65.8	60.6	5.5		67.4	58.8	8.6		69.2	57:5	11'7		71.6	54'7	16.9		70.2	50.0	29.5			39.7	
ł						<u></u>								-				<del>-</del>	_					
1882	~ '/			5.4	63.5	68.0	58.0	10,0	64.1	70.3	57.8	12.2	64.4	72.9	55.1	17:8	63.2	76.1	50.0	26.1	63.3	99.9	38.9	61.0
1881	- 1		l i				57.8	· 1	62.6	68.6	56.2	12.1	63.0	70.6	54.5	16.1	61.8	74°0	50.0	24.0	62.2	100.2	39.6	60.9
1880	٠ ۱	_	1	- 1	- 1		58.2	- 1	63.3	68.8	57.5	11.6	63.4	70.8	54.8	16.0	62.5	73.2	48.7	24·8	62.8	94.9	38.8	56.1
1879		- 1	-	٠,	٠,		57.6	6.0	62.8	69.5	55.8	13'4	62.8	72.1	54.0	18.1	61.2	74.7	49.4	25.3	62.1	96.2	40.6	55'9
•	• 1	' 1	62.3	5.2	65.2	71.5	60.5	11.0	64.9	72.8	57.2	15.6	64.2	74'9	54.3	20.6	62.9	78.0	49.0	29.0	63.6	102.7	38.7	64.0
1877		-1		5 6	63.4	68.9	58.8	10.1	64.1	71.7	57.6	14.1	64.2	75°3	55.6	19.7	63.1	78·0	50.5	27.8	63.8	97.4	41.6	55.8
	- 1	- 1	61.0	5.9	63.9	69.9	57'9	12.0	64.4	72.3	56.3	16.0	64.9	76.0	52 8	23.5	63.3	80.0	47.2	32.8	63.6	96.9	39.1	57.8
1875	-		1	2.0	63.5	68.6	57.8	10.8	63.9	70.2	56.2	14.5	64.1	74.4	53.7	20.7	62.8	77'3	47.6	29.7	63.3	98 9	40'3	58.6
1	62.7			5.2	62.7	67.2	56.8	10.4	63.3	69.0	54.9	14.1	63.7	72.6	52.0	20.6	62.7	77.7	46.4	31.3	63.0	96.3	36.9	59.4
1873	- 1	- 1	- 1	5.5	63.0	68.2	58.0	10.2	63.7	70.2	26.1	14.4	63.9	73'3	53.7	19.6	62.8	76.5	48.6	27.6	63.0	100.1	38.0	62.1
	63.5	-		5'4	63.4	69.8	58·o	11.8	64.0	71.7	56.3	15.4	64.1	75'7	53.7	22.0	62.2	78.7	46.9	31.8	62.6	98.3	36.8	61.2
1871		-	- 1	4.2	62.8	67.4	58.0	9.4	63.4	69.9	56.4	13.5	63.9	73'7	53.8	19,0	62.7	77'9	48·o	29.9	62.4	103.8	38.7	65.1
1870	63.5	65.8	60.4	5'4	63.3	68.2	57'9	10.6	63.9	71.9	56.6	15.3	64.2	76.1	54.0	22.I	63.0	81.5	47'9	33.3	62.8	105.3	38.7	66.2

No. 129.—MEAN Temperature of each Month in the Years 1856 to 1883 inclusive.

At Sydney. Feb-ruary. Year. January March. April. May. Sep-tember. Novem-ber. July. August. October. Means 56'1 54'5 57'1 58'5 57'4 56'6 69.0 69.6 68.6 46.9 25.2 50.7 51.0 52.0 55<sup>.8</sup> 55<sup>.1</sup> 57<sup>.0</sup> 64.7 62.4 63.8 64.7 62.4 63.8 64.6 66.4 66.4 65.1 66.0 65.7 68.6 68.6 ęт.т 60,3 70°2 73°0 70°6 70°6 70°6 70°6 70°6 71.2 69.6 69.8 68.7 71.6 71.7 72.1 69.3 71.1 71.2 70.8 69.5 70.1 72.0 68.0 67.6 68.2 70.6 71.5 70.4 69.4 67.7 69.2 68.5 71.6 68.1 53.0 2 53.4 6 4 55.5 5 55.5 5 55.5 5 55.8 5 64.7 66.3 66.4 63.8 64.5 68.1 59<sup>.</sup>7 60<sup>.</sup>8 48.9 50.6 51.8 61.5 1859 1860 65.3 61.3 64.3 57.3 57.5 57.6 69.2 69.0 62.3 61.8 1861 21.1 62·3 62·6 1862 ..... 22.6 25.2 59<sup>.</sup>9 69.9 67.8 67.0 70.5 68.1 70.9 72.0 62.3 60.4 64.1 62.8 68.5 66.5 62.0 66.4 72'1 69'5 71'4 71'1 1864 1865 1866 21.0 23.3 20.1 20.5 64·9 67·7 66·6 62.9 63.3 64.3 63.3 63.0 62.8 52 9 54 3 53 0 52 3 52 4 53 1 59.5 59.7 56.7 57.9 58.8 58.0 60.1 1867 1868 69.4 65.5 66.3 67.0 65.7 67.3 62.9 67.5 68.1 70.7 72.9 71.5 69.5 71.6 72.6 72.6 72.6 72.6 72.6 72.6 72.6 1869 70°1 68°5 71°6 70°3 70°9 1870 ..... 64.3 60.6 70.2 70.2 65.4 68.0 63.1 63.0 62.4 62.6 55.2 57.8 21.4 21.4 63.6 62.5 70.5 70.2 69.7 71.0 72.3 72.0 70.6 67.9 69.7 69.6 71.9 69.9 67.6 63.0 63.6 63.8 63.6 63.6 63.6 57.7 57.4 59.2 58.4 60.2 53.2 55.6 54.1 54.9 51.3 52.2 52.8 65.0 65.8 64.7 66.1 62.2 52.8 52.8 70.0 70.0 67·3 68·6 59.4 57.7 56.7 57.8 60.5 58.6 54'9 52'7 70°4 68°2 21.0 59.6 59.6 59.6 55'3 57'4 54'8 96.8 66.1 64·9 63·8 64·2 63·6 69.9 71.2 70.8 70.5 71.5 70.5 69.9 70.0 67.9 70.0 70.0 69.4 70.8 65.8 65.8 1881 25.0 21.5 65.2 66.2 52.9 72.3 70.3 53.3 54.6 55<sup>.</sup>8 63.3 58.8 25.5 56.8 64.4 Means ...... 64.2 58.2 62.7

# METEOROLOGY—continued. No. 130.—ABSTRACT of METEOROLOGICAL OBSERVATIONS taken at various Stations in the Year 1883.

		e from Miles.	Hot-h				an of Obser						For 24 hours previous to 9 A						
	Stations	stance Ist in	Height above sea in		Tem-	]	Win	d.		l	mperatu	re in Sha	de.		· ]	Rain.			Remarks.
		Least di East Coe	feet.	Barometer.	perature in Shade.	Humidity, o to 100.	Direction.	Force.	Clouds 0·10.	Me	ans.	Exti	remes.	Total Fall, inches.	No. of Days.	Greatest Fall, inches.	Date.	ration, inches.	
596—2 R	Port Moresby (New Guinea) Beechal (Queensland). Antony Wyangarie Maryland Carwarro Currawinya Tulloona Casino Bexhill Barringun Trigamon Boorara Tenterfield Talyealye Dumble Yallaroi Gundablure Curriwillinghi Talawanta Goonal Clarence Heads Yarawa Moree Urisino Tinapagee Corrella Mount Poole Warialda (No. 1) ,,,,,,,,,,,,,,,,,,,,,,,,,,,,,,,,,,,,	10 344 2 2 3 3 2 2 5 4 3 6 1 6 1 5 2 3 5 6 7 2 1 2 2 3 3 2 2 2 5 4 3 6 6 2 2 3 5 6 6 7 2 3 3 6 7 2 6 7 2 7 5 6 7 2 7 7 7 7 7 7 7 7 7 7 7 7 7 7 7 7 7		30°054	perature shade.  68 o 59 6 67 9 67 1 65 0 63 7 64 0 67 2 63 5 64 8 67 2 63 5 64 8 67 2 63 5 64 8 67 2 63 64 8 67 2 63 64 8 67 2 65 65 64 8 67 2 .	68·3	Direction.  E. N.E. N.W. S.W. S.E. E. S.W. N.E.	Force.	Clouds 6°10.  3'2 2'8 2'7 2'3 3'9 4'9 4'8 2'5 3'8 2'0 3'2	Max	Min 59°4 47°8 55°8 51°0 45°4 55°9 59°9 50°9 53°1	Extra   Max.     102.0     108.9   108.6     110.0     106.0   104.7     105.9     105.9     105.9     105.9     105.9     105.9     105.9     105.9     105.9     105.9     105.9     105.5     105.5             105.5	min		No. of	Greatest Fall, inches.  4'500 1'720 4'410 2'400 1'420 1'820 0'920 2'600 0'810 2'310 3'070 2'070 1'500 1'500 1'500 2'570 2'590 1'150 2'100 5'790 2'580 1'400 1'430 1'430 1'430	13 May 21 Feb. 30 Jan. 11 Feb. 25 Jan. 27 Feb. 27 Feb. 23 Apl. 28 May 4 Dec. 12 May 4 Dec. 12 May 4 Dec. 15 Apl. 14 Oct. 10 Feb. 3 Jan. 26 Feb. 27 Feb. 27 Feb. 27 Feb. 27 Feb. 15 May 13 Oct. 3 Jan. 20 Mar. 20 Mar. 20 Mar. 20 Mar. 21 Feb. 22 Feb. 27 Feb.	75.169	Returns for January, February, March, and May only. No rain in June, July, and September.  Commenced observations on 10th February.  New station; commenced observations in August.  No detail of rainfall given.  No detail of rainfall.  No returns for November and December.
	Warraweena. Reedy Creek: Gamalally. Inverell (No. 1) ,, (No. 2) Glen Innes Wangamana Dungalear Bingara Beemery Brewarrina Salisbury Downs	1407 383 144 285 124 90 453 283 153 368 356 550	 1,953 1,953  	30'129	58·9  58·2 59·6 57·3  62·7 	78.7	S.W. E.	 o.8  1.0	3.5  2.9 	70°3 74°2 72°8 70°5 75°9	47.4  42.2 46.5 44.1  49.6	101.3	23°0  15°4 23°0 22°1  	9.890 10.250 29.290 4.350 29.160 29.410 32.930 5.140 9.680 29.100 10.010 3.990 7.700	41 26 93 13 78 95 104 14 28 87 29 17	1 180 1 520 1 760 0 660 2 570 2 280 2 270 0 790 1 040 2 380 0 950 1 050 2 140	20 Mar. 4 Apl. 10 Feb. 20 Aug. 12 Feb. 10 Feb. 24 Jan. 5 May 15 Oct. 28 Oct. 4 Oct. 28 Feb. 27 Feb.	67'990	Observations from June to December inclusive.  Returns, February, March, April, June, and July, only.

#### METEOROLOGY—continued.

No. 130 (continued).—ABSTRACT of METEOROLOGICAL OBSERVATIONS taken at various Stations in the Year 1883—continued.

•	e fron Miles	Height	· 		Mean	n of Observa	tions tal	ken at	9 a.m.				F	or 24 l	ours prev	rious to 9 a.	m.	
Stations.	istanc est in	above sea in		Tem-	Humidity,	Win	d.		Ţe	mperatu	e in Sha	łe.			Rain.		Evapo-	Remarks.
	Least distance from East Coast in Miles	feet.	Barometer.	perature in Shade.	o to 100.	Direction.	Force. 0.6	Clouds 0·10.	Me	ans.	Extre	mes.	Total Fall, inches.	of	Greatest Fall, inches	Date.	ration, inches.	
D1 -		1	1				lbs.		Max.	Min.	Max.	Min.		1	1			
Elsinora	476	•••		•••		•••••	•••		• • •		•••		3.410	16		6 May		New station; began observations in May.
Quantambone	340	•••	******			0.75	•••		•••			•••	9.450	29		14 Oct.	••••	
Valgett	286	522	30.015	67.8	65.6	S.E.	1.4	1.6	82.0	53.6	118.4	30.2	8.230		0.020	7 Мау		No returns for month of January.
Boolcarrol	219		' ]				•••				1	•••	10,100	32		13 Jan.		
Sourke	386	456	30.047	71.4	57.3	N.E.	1.5	2.3	84.5	58.2	116.2	35.0	10,102	36	1.490	16 Oct.	125.601	
ort Bourke	391			•••			•••		• •••	• • • •		• • • • •	9.770		1,140	16 Oct.		
Iount Mitchell	74	•••		58.4	•••		•••		63.9	48.2	87.0	28.8	30.050	83	1.810	10 Feb.		
en Lomond	85					$\mathbf{w.s.w.}$	1.2	4.3	•••	36.0		17.3	18.380	60	2.950	26 Dec.		New station; observations began in July.
obham Lake	583	•••					•••						5'275	19	1,010	18 Oct.		
owendah	293	•••				••••	•••						9.140	27	1'490	14 Oct.		· ·
doangra	275		·	67.2				l i	83.7	50.6	108.0	27.0	11.20	27	1.910	20 Mar.		
ancannia	540									J			6.970	25	1.300	27 Feb.		
Hilgoin	317			65:4			•		79.8	53.4	110.8	20.6	15.030	35	1.750	20 Nov.		
Coorale	412			-3.4			•••			33.4			7.660	24	- /,5"			
Bundarra	111						• • • • • • • • • • • • • • • • • • • •		•••	:::			18.160	43	1.370	4 Dec.		
Suroka	301	:::			••••		• • • • • • • • • • • • • • • • • • • •	:::	· · · ·	'''		•••	8.400	25	0.040	14.Oct.		
Tarrabri	196	697	1	63.4		N.W. and		2.2	80.3	46.5	112.0	29.5	14.160	58	1.550	7 May	•••••	
	190	097		34	••••	N.N.E.	1.3	2 3	003	403	1129	293	14 100	30	1 220	/ may	•••••	
arriaro	187		ł		·	equal.				!	,		17.880			•		NT- 4-4-71 - 6 (-6-3)
harlton			······		•••••	•••••	•••		•••		•••	•••		-0		6.0-4	•••••	No detail of rainfall.
armaha	332		•••••		•••••	•••	•••	•••	•••		•••	•••	7.460	18		6 Oct.	•••••	
arraba	142		•••••			•••••	•••	•••	•••		•••	•••	24.980	IOI-		10 Feb.	• • • • • •	
onga	480		•••••	,	•••••	•••••	•••		• • •		•••	• • • •	5.630	31	0.420	27 Feb.		
arrawin	315				•••••		•••	•••			•••	•••	4.610	12	1,130	15 Oct.		
Eversleigh	80	3,576	29.940	54.0	77.6	E.	1.2	3.2	65.5	42.2	95.8	20'4	31.580	121	1.220	10 Feb.		·
rmidale	75	3,278	29 979	•••	78.0	W.	0.6	2.7	73.2	•••	92.2		32.030	95	1.800	15 Oct.		•
Vonaminta	578												8.500	22	1.000	6 May		
outh	423						•••					•••	7.180	21	1.020	28 Feb.		
idgery	322		•••••						•••				4.470	1 8	1.450	13 Oct.		Observations only for August, October, and November.
ounlop	422		J				•••		. e.				7.880	19	0.000	6 May		to the state of th
Varrana	247											•••	12.710	30	1.130	28 Feb.		
obertson's Mountain	160			' <b>.</b>									17.860	38	1.200	2 Feb.		
nalta	534					•••	•••		•••		•••		7.610	28	0.940	5 May	•••••	
Ianilla	135				•••••								20.120	67	2.280	5 Apl.		•
allara	435	•••		61.1	J	s.				48.4	105.0	23.0	9.980		1.750	3 Jan.		•
Vinbar	430				·····		•••	···	73'7		٠,	-	8.060	34	1,300	13 May	•••••	· .
urraweena	363	ľ		1		1	•••			•••		•••	7.800	25	1.120	28 Feb.	•••••	·
Iena Murtee	511	•••	•••••	70'4	••••	•••••			87.4	 	116.0	30.0	8.010		1.110	5 May	•••••	
erembone			•••••	' '		•••••	•••	•••		53'4	1	•		31		5 May 20 Mar.	•••••	
indang	237	•••	•••••	•••	•••••	•••••	•••	••••		•••		•••	11.360	53	1.450		• • • • •	· · · · · ·
indaryhe Brigalows	370	•••	•••••	•••	••••	•••••	•••	••••		•••		•••	7.560	28	1.430	15 Oct.	•••••	•
	289	•••	••••	•••		•••••	•••	•••				•••	8.360		2.200	15 Oct.	•••••	
onimbia	266	•••	•••••	•••	•••••		•••	••• ]	•••	• • • •	· · · · ·		11,300	47	1'440	15 Oct.	•••••	
lpa	435	•••		•••	•;••••	•••••	•••			•••	•••	•••	7.800	35	1.500	14 May		
illeroon	302	***	•••••		••••	•••••	• • •			•••		•••	5,410	29	0.010	6 May	•••••	,
rella	512	•••			••••		•••			•••	•••	•••	9.520	37	1.080	5 May		
oronga Peak	340									· }			5.400	19	1,100	27 Feb.	·····	
endemeer	110			57'9		N.W.	0.4	2.6	66.6	48.9	95'3	26.7	33.120	100	1.850	10 Feb.		•
ullendaddy	170	•••	•					;					16.840	45	1.130	24 Apl.	•••	
irilambone	283	• ]											7.180					No detail given until October.
radine	207												16.060	53	1.230	7 May		TIO GOOME STORE GROWN CONTRACTOR
omba	485												7:350	14	1.330	27 Feb.		
arra	442		<i>,</i>									- 111	9.040	33	1.000	27 Feb.		
onamble	.236	•		64·8		E.		:::	77.6	52.1	112.4	28.7	12.832	49	1.030	28 Feb.		
uleumbah	137	•••	•••••			w.				22.1	111.0	20.0				13 Oct.		•
ALCUILLUGIL AGOSTOCOTOTOTOTOTOTOTOTOTOTOTOTOTOTOTOTOTO	+37 3	•••	· ••••• [	67.5	******	** •	[	3.3	82.9	521	117.0	29 U ∣	19.930	77	¥ 000	13 000.1	٠٠	

Nelgourie	ا محمنا			1		,		í 1			, ,		-16	()	1	0	ı	1
Gunnedah	250 156	925	30.013	66.6	52.6	S.E.	1,0	3.3	81.3		705.4		10,000 6,630	33 68	1'400	15 Oct.     9 Apl.	******	•
Bective	127							33	0.3	23, I	105'4	30.5	22.180	58	2'100	10 Feb.	*****	
Walcha	83			51.4	•••••	w.	1'5	4.6	64.6	38.5	94.8	16.8	30.700	135	1 .	5 Feb.	52.485	
Goorianawa	218	1,200	•••••	63.1	•••••	N.E.&W.		\ \	75'9	50.5	107.0	26.0	16.010	63	1 150	6 Oct.		
Calga	218	<b>'</b>			•••••				739				13.502	43	1.000	15 Oct.		·
Goolhi	167	l		66.5	•••••	N.	0.2	3.1	81.3	50.8	107.5	25.7	18.480	91	1.200	7 May	59.533	
,, (No. 1)		<b></b>	••••				,					-37	17.070	63				No detail of rainfall.
" (No. 2)		<b> </b>			•••••								16.370	62				Do
", (No. 3)					4					•••			17.820	62			•••••	Do
, (No. 4)								l l	••				18.960	62				Do
" (No. 5)													17.270	60				Do
" (No. 6)						••••		ا ا			l		10.010	60				Do '
Tamworth	116	1,271	30.056			S.	1.0	3.2	74'7		100,0		25.100	102	1.500	o Nov.	47.861	
Mumblebone	270				.!		<i>i.</i> .	·					7.660	26	1.000	27 Feb.		
Tamworth (South)	116												24.850	62	1.300	8 Nov.		•
Billilla	446												6.940	18	1,300	5 May		No return for September.
Kempsey (West)	12									,			45.230	102	3.210	22 May		,
Breeza	134												6.370	29	0.700	21 Aug.		New station; observations began in August.
Nelyambo	448	•••		•••									8.680	22	1.600	27 Feb.		1
Coonabarabran	185	2,056	30.015	59.2	72.1	S.E.	1.5	2.2	76.1	42.9	106.8	20.7	23.480	80	2.530	21 Feb.	81.055	· ·
Bando	160								·				19.990					No detail of rainfall.
Warree	218		66.3	•••	•••••	N.E.			77'7	54.7	111.3	29.8	13.460	62	2'140	21 Mar.		
Goonoo Goonoo	110	· · ·	• • • • • •		•••••								26.340	49	2.320	13 Dec.		·
Cultowa (No. 1)	457					******							7.880	14		27 Feb.		
" (No. 2)	457		• • • • • • • • • • • • • • • • • • • •	•••									5.690	12		14 Oct.		
Booroomugga	325												. 9.040	43	0.970	27 Feb.	:	,
Sussex	314				••••					•••			7:78৩	49	0.870	27 Feb.		,
Cannonbar	272				• • • • • • •				•••				5.400		1.120	4 April		
Box Hill	130	•••											14.042	44	1.490	7 May	*****	New station; began observations in March.
Mount Murchison	487			•••									8.400	22	1.440	27 Feb.		
Tondeburine	200			•••			• • • •		•••				15.640	46	1.750	15 Oct.		The amount of rain given as a day's rainfall is the quantity which fell between sunset of the preceding day and that of the day
Port Macquarie		49	30.054	64.3	76.3	s.w.	1.2	3.8	73.ī	55.5	94.5	36.9	58.650	132	7.020	22 May	62.914	fell between sunset of the preceding day and that of the day named in return.
Bomera	150					******	•••	Į	• •••				21.440	41	1.450	6 April		named in return.
Poolamacca	575		•••••		•••••		•••	ا ۰۰۰	•••	•••			5.330	14	1,550	II Aug.		
Ardmore	475		••••	•••	• • • • • •		•••	····					7.010	24	1.550	5 Oct.	•••••	•
Wilcannia (No. 1)	473			•••		•••••	•••		•••	•••			6.750	20	1.520	5 Oct.		
,, (No. 2)	473	• • • •		···			•••				•••		6.860	20	1,300	5 Oct.	•••••	'
Cobar	345	•••		69.0	•••••	N.		•••	86·o	52.0	100,0	27.0	7.240	39	1,100	6 Мау	•••••	
Florida	320	•••		•••	•••••		•••		•••	٠			.12.540	44	1.950	23 Mar.		
Wilgar Downs	300	• • • • • • • • • • • • • • • • • • • •		•••	••••		•••		•••	•••	• • • •		11.970	46	1.230	25 Mar.		
Quirindi	115	•••	•••••			•••••	• • • • • • • • • • • • • • • • • • • •	•••	•••	•••			11.260	34	1.190	27 Sept.	· · · • • •	No returns from January to May inclusive.
Barnato	386				******	•••••	•••		•••	•••			6.920	23	1.030	27 Feb.	•••••	
Gilgandra	205		••••		******		•••				• • • •		9.500	57	1.400	16 Oct.	••••	New station; began observations on May 15.
Box Cowell	270			6	••••	107		•••			•••		8.170	39	0.800	27 Feb.	•••••	· · · · · ·
Eenaweena	255	,	•••••	65.3		E.		•••	79'0	51.6	113.0	59.0	7.380	69	0.240	27 Feb.	******	
Meryula	138 336			•••				•••	•••	•••	••• ,	****	18.800	64		5 April		
Thorndale	286					•••••	• • • • • • • • • • • • • • • • • • • •		•••	•••	••• `		8.680	13	2,100	15 Oct.		
Oakey Creek	147		•••••	61.6	••••	N.E.	2.0	3.8	74.0	40'T	705:5	26:6	10.180	31	1.300	25 Mar.	· · · · • •	
The Meadows	365	•••	•••••		******	I.	i	1 1	74.0	49.1	105.7	26.6	19.890	103		6 April		
Coomoo Coomoo	130		•••••		•••••		• • • • • • • • • • • • • • • • • • • •	:		•••	•••	•••	9.930	31	1:650	15 Oct.	4	
Yarraman	122		•••••	•••	•••••		•••		•••	•••			23.010	62	1	2 Feb.	* ******	Returns for the last four months of the year only.
Caigan		•••	******		•••••	•••	•••	•••	•••	•••	•••		6.260	18	1'420	15 Oct.	<b></b>	Licenting for and tage four months of the Jean Only.
Murrurundi	94	T. E4E	•••••	60.1	•••••	N.W.	1,1	3.6	69'2	 	05:5		18.500	51	1,350	4 Nov.	******	
Lorida	350	1,545	•••••	001			1	30		20.0	97.7	30.3	30.675	1		1 Feb.	*****	
Tiltargara	412			***	•••••	•••••			•••	•••	· · · ·	•••	13.720	42	2'820			
Llangollan	124	•••			•••••		'''	***	•••	•••		•••	9.050	31	1.450	27 Feb. 2 Feb.	*****	
Belaringar	2,36	••••	•••••		*****	•••••	•••	***	•••	•••	'''	•••	9.610 9.400	91			•••••	•
Oxley's Peak	108				*****		·		•••	***	•••			29		5 April 1 Feb.		"
Mudall	263	•••	l				1		•••	•••			25.300		3.410	15 Oct.	******	ZS .
Old Coolah	141	•••					ì	[	•••	***	[	۱ ۱	8:470		2.000	15 Oct.	••••	Returns for first four months only; station given up; instruments
Bundemar	212				*****	•••••	•••	•••	•••		•••		8.470	19		10 Feb.	•••	returned to Observatory.
Wingen	85	1,002			******				60:2	46.1	102'0	30.0	11.730	41 86		2 Feb.	******	_
	] ~3	-,~~~	******	57'7	*****	·····	l		69.3	401	103.0	300	27.070	30	2 200	2 Feb.	••••	<b>)</b>
															1 '	· '	·	

# METEOROLOGY—continued. No. 130 (continued).—ABSTRACT of METEOROLOGICAL OBSERVATIONS taken at various Stations in the Year 1883—continued.

	t distance from Coast in Miles.	Height			Me	an of Observ	ations to	ken at	9 A.M.				Fo	or 24 h	ours prev	ious to 9 A.	M.	
, Stations.	tance st in	above sea in		Tem-		Win	id	1	Те	mperatu	re in Sha	de.		I	Rain.		77	Remarks.
,	Least dis East Cos	feet.	Barometer.	perature in Shade.	Humidity, o to 100.	Direction.	Force. o:6.	Clouds 0-10.	Ме	ans.	Extr		Total Fall, inches.	of	Greatest Fall, inches.	Date.	Evapo- ration, inches.	
(T) (T) : 11							lbs.		Max.	Min.	Max.	Min.	10:500	1	Ì	Ì		Greatest fall in one day and date thereof unknown.
The " Priory " Taree	. 312 10	···	•••••	65°1		w.	1:3	3.9	74'9	55'3	100,0	34.4	12.230 45.280		7.150	22 May	*****	Greatest fait in one day and date increof distribution
Cassilis	120	:::		61.4		w.		3,3	69.7	53.6	103.3	27.5	15.580	39	2.010	г Feb.	*****	
Dalkeith (late Cassilis Farm)	120					••••							22.140		1.870	r Feb.		
Belltrees	75		*****		·				•••				25.620	72	2.430	2 Feb.	•••••	,
Paddington	375	i :::	•••••	•••			•••	· · · ·	•••		•••		11.50	41	3.420	14 Oct.		•
Scone	78	680	•••••	•••	••••	,	•••		•••	•••			23.840	48	1,050	2 Feb. 16 Oct.	•••••	
Tintinnallogey	475	•••	••••	•••		•••••	• • • •		•••				0.100 2.010	32	1.400	14 Oct.	•••••	·
Shearlegs	325	•••			•••••	•••••	•••	•••	• • • •				19.850	44	1.200	13 Jan.		
Panjee	103 280			66.5					79.0	53.2	110,0	28.0	10,040	36	2.200	15 Oct.	******	Temperature observations not taken in July.
Merriwa	98									33.3			9.120	25	1,300	13 Jan.	*****	No returns for April, May, June, July, and August.
Turonville	74		******										23'980	42	1.950	20 Aug.		
Weinteriga	483								•••				6.420	28	1.020	14 Oct.	•••••	
Tyrie	236	•••							•••		1	)	8.510	14	0.240	15 Oct.	•••••	No detail of rainfall before the month of August.
Burroway	200	•••		63.9					76.2	21,5	108.0	25.0	14.820	49	2.620	15 Oct.	•••••	
Muswellbrook	68	475	******	63.8		N.W.	0.8	3.5	77'ı	20.3	100.0	25.3	24.040	94	1.40	24 April 6 May	••••	
Dartmouth	69 182	865	•	60.6	•••••	Calm	0.5	2.I		50.8	1	31.9	12,430	74 36	1.320	15 Oct.	. •••••	•
Dubbo (No. 1), (No. 2)	182	865	******	63.6	•••••	ì		2 1	74.5	52.8	105.2	319	13.350	57	1.400	16 Oct.		,
Foulden	180			63.7		S.E.	1.5	5°I	76.8	50.7	103.6	25.0	10.664	52	1.520	15 Oct.		No observations in Aug. and Sept., and ceased altogether after Oct
Holmwood	179								,	"		-3	1.100	12		10 Nov.		New station; began observations in November.
Negoa	62	`	••••										27.010	83	1.660	21 Aug.		
Bullaboolka	468	•••							•••				8.000	31	1.600	14 Oct.		•
Teryawynia	455	•••	•••••	··· i	· ••••	•			•••				6.860	24	2.000	14 Oct.		
Burtha	566	· •••		60.4	••••	S.	1.6		74.9	45.6	112.0	22.0	6.300	51	0.800	11 Aug.	••••	*
Menindie	492	210	30.083	67.5	••••	s.w.	1.0	•••	78.1	56.6	100.6	35.2	6.190	42	3.060	15 Oct. 15 Oct.	•••••	
Woodlands	252	•••		•••		•••••	•••		•••	•••			13.730	37 50	3.000	20 Aug.		
Denman Bylong	73	•••						:::	•••		···		22.460	74	1.240	18 Feb.	••	
Gulgong	132	· · · ·			<b></b>		:::		•••		1		19.850	49	1,500	12 Nov.		
Moothumbil	270	•••		·									11,130	29	2.660	15 Oct.		
Kinchega	493								•••	'			5.880	28	0.650	9 Feb.		,
Martindale	73	4				••••			•••			• • • • • • • • • • • • • • • • • • • •	23.010	70	1.480	20 Aug.	<b>.</b>	
Bedooba	312			···	•••••				•••			****	10.350	39	1.500	14 Oct.	•••••	No. of the Control of Telephone
Singleton	40	135		61.0	•••••	w.	0.8		71.2	52.0	107.5	33.9	20.120	86	1,920	21 Aug.	····••	No returns for January and February.  Greatest fall in one day and date not known.
Eremeran	273	•••		•••	•••••	• • • • • • • • • • • • • • • • • • • •			•••	•••		•••	19.690	42	1.800	13 Jan.	••••••	Greatest fair in one-day and date not known.
Wellington	153	1,500		61.8		E.	0.6	2.4	78·7	44.8	104.1	21.6	19.820	64	1.420	16 Oct.	80.366	
Mudgee Conoble	372			66.8	75'4	s.			.80.0	53*5	108.0	28.0	6.55	38	0.750	27 Feb.		
Bulbodney (late Jumble Plains)	244								•	33.3			13.260	36	5.000	5 April		
Springs	170	<b></b>				•••••				•••			· 18.990	72	1.360	27 Feb.		
Tolarno	485												8.050	37	1.020	14 Nov.		
Leconfield	33 298			•••	••••	• • • • • •				•••		•••	30,010	79	2.030	28 Sept.	<b>.</b>	
Coan Downs					•••••	 TAT TO			•••				10.172	51	1,340	14 Oct.	• • • • • • • • • • • • • • • • • • • •	
Melrose	251	•••		63'4	•••••	N.E.	2.3	3.7	77'4	49'3	107.3	26.9	14.300	бі	2.390	15 Oct.	•••••	
Burra Burra	234		••••	•••	•	·			•••	•••		•••	15.810	44 42	1.010	4 April	1	No. 1-4-11 of mintell
West Maitland	194	 98	•••••	63.7	•••••	w.	0.7	3.5	72.7	E2:0	106.5	32.4	33.610	93	2.250	25 Jan.	65.386	No detail of rainfall.
Raymond Terrace	10		* * * * * * * * * * * * * * * * * * * *		•••••		,	3.2	73'7	53.9	100 2	32 4	44.160	128	3.020	23 July		
Port Stephens			•••••	66.6	•••••	w.	2'2	4'9	79'3	53.8	99'2	37.6	60.680	136	3.120	15 May		
Melrose Plains	225		*****					1				3,	12.970	57	1.580	29 Nov.	•••••	
Netley	480		•••••	•••			•••					,	7.810	30	0.830	13 Nov.		
Lue	95 l	l	l <b></b> l	60.8	J	l	l	ا ا	75.1	46 <sup>.</sup> 4	102,3	25.7	26.930	l 89	1.880	11 Feb.		1

Vewcastle	380	180	30.048	64.4	73'7	w.	0.8	3.5	73'3	55.4	105'4	31.0	47'090   8'200	113	3.120	23 July	•••••	No detail of rainfall.
oombie			I	i i			ļ						9.300		1.450	27 Feb.		,
50H016	339	•••	•••••	•••	•••••		•*••	ľ	- 1				7.200		0.260	II Aug.	••••	
[ulurulu	420	•••		•••	*****		•••	•••		•••	•••	•••						
furrumbogie	216.	•••			,	•••••		•••		•••	•••	•••	12,160		1.030	15 Oct.	• • • • •	·
achlan Downs	296	•••		•••			•••			•••	•••	• • • •	10.050		1,200	14 Oct.	••••	·
Suthero	474				,,,,,,,							•••	8.020	33	1.000	21 Oct.	• • • • •	• •
Ooradgery	,186									•••			12.830	42	1.440	5 Apl.		
Kilfera	387				}		•••						7.012	39	0.760	5 May		No detail of rainfall in December.
Hill End				1	1			I I				•••	25.200	79	1.800	28 May		
	115	3,000	•••••	•••	• • • • • • • • • • • • • • • • • • • •	•••••	•••	***	•••	•••			6.450		1.500	29 Oct.	******	,
Iossgiel	378	•••	•••••		•••••		•••		•••	•••	•••					15 Oct.		
Iowabia	222	•••	•			••••	•••	***	••• [	•••	•••	•••	12.210	42	3.020	15 000.	•••••	,
Condobolin No. 2	227						•••		•••	•••	***	•••	12.470	42	2.540	15 Oct.	•••••	37 3 4 13 4 4 5 7 1
Infred	399						•••			•••	•••	• • •	6.890		0.620	1		No detail of rainfall.
Orange	124	2,891		53.8		E.	' 0'7	3.0	64.1	43'3	93.2	24.5	28.420	79	1,360	II Nov.	36.082	
Róto	295	·				·	′						11,020		2.020	23 Mar.		
	200	1			1			1 1				•••	11.690		1.470	10 Feb.		
Burrawang		•••	•••••			••••	•••		- 1				6.300	15		6 May		Returns only from February to June inclusive.
ake Cudgellico	261	•••	••••			******	•••			•••	•••	•••				6 May		lectures only note representations and more and the
Ioura	161	•••		•••			•••	1 [		,	•••	•••	19.660	1 - 1	0.860		• • • • • •	
Athol	146	•••					•••		•••	•••	•••	•••	19.120			16 Oct.	•••••	
Pooncarie	452			.i.							•••		8 <sup>.</sup> 630	56	1.050	14 Nov.		
Bathurst	96	2,200	30.068	56 I	80.3	w.	r'r.	3.7	69.6	42.6	98.4	20'2	21.490	84	1.100	12 Feb.	52.204	
Parcoola	_	· 1				,					·		7.285	38	1.250	14 Nov.		
aroura	450	•••				w.	0.6	6.3	1	54 <sup>.</sup> 6	100,0	. 24.1	40.20	90	3.830	28 Sept.		
dosford	7	•••		63.5		٧٧.	0.0	03	71.7	54 0	•					6 May		•
lare	386	•••	•••••	···		•••••	•••			• • •	•••	•••	5.230		0.080		•••••	
Torbes	176	1,120	3.026	62.3	60.5	w.	0.2	2.4	75.5	49'I	106.4	29.2	14.470		1.100	26 May	•••••	
Wongajong	173				******								15.460	58	0.920	27 Sept.	• • • • •	
ooerwull	70												30,510	48	3 670	3 Feb.		
Fill Till.	396			63.8		N.			78.9	49.0	115'0	23.9	6.900			5 May		(not more than a month of
		- 0				w.	1.5			46.0	88.5	28.5.	43.750	112	-	2 Feb.		A small leak discovered in rain-gauge, probably a recent one,
Currajong Heights	35	1,870	••••	52°3		٧٧.	12	5.0	58.5	400	1					28 Sept.		New station; began observations in July.
Peat's Ferry	15	•••		ا		*****	•••	• • • •		•••		• • •	13.805		3.040		6	New station; began observations in July.
Mount Victoria	61	3,490	30,035	54.6	93.6	w.	•••	4.1	64.3	45.7	95.6	23.7	41.820	98	4.300	28 Sept.	62.428	Humidity not given for September; wet bulb allowed to get de Evaporation for May rejected through inaccuracy of the reading
Windsor	30	58				•••••				•••			20.200	210	3.381	з Feb.		76 days dew included in the amount of rainfall, and in the numb of days rain.
2:-1	~ =	60						1 1					31.023		·		• • • • • • •	No detail of rainfall given.
Richmond	25	62	•	***		•••••	•••			•••	•••	••		ł .	1 -	6 Oct.		110 desail of familiar grown
Hillston	293	•••	******			• • • • • •	•			•••		•••	11.600	42			•••••	
ake Cowal	205					•••••	••			• • •	•••	•••	14.080	52		15 Oct.	•••••	
Billabong						•••				•••			11.350	49		15 Oct.	••••	No observations for first three months of the year.
Cowl Cowl	310							1	]				11.240	48	1.210	15 Oct.		
Carcoar	111			57.0		s.w.	·	l	66.5	47.5	93'4	27.5	28.510	82	1,210	12 Nov.		
		l				s.w.	0.8	3.1		50.3	105.0	21.8	13.200	89		15 Oct.		,
Koungara	230		·····•	62.9				1 -	75.5		_	1				5 May		
Merungle	308				•••••		•••						10.530	33		15 May	•••••	
Springwood	42	1,216		58.9		E.	1,5	3.1	67'1	50.2	99.8	35.2	36.690				*****	
Burtundy	453							`		• • •			8.930	43	0.080	12 Aug.	•••••	,
Arumpo	413				<b></b>					•••			8.650	31	1,500	13 Nov.	••••	
Imu	36	1		62.1		S.	0.6	4.4	71'1	23.1	99.3	30.1	27.325	136	2.260	15 May		
		•••	******	1	,		1	1	•	_	993		19.670	60	1	18 Jan.		
Varadhan	246	• • • •	•••••	•••	· · · · · · ·	•••••	•••	•••	•••	•••	F				1.100	13 Nov.		
urlee	413	•••	•••••	•••		•••••	•••	•••	•••	•••	•••	•••	8.770	31	1		•••••	
innacle	158	•••	******						•••	•••	•••		14.650	54	1,000	14 Oct.	•••••	,
Hadesville	9	104	30.062	59.4	81.7	w.	0.6	4.6	.67.0	51.7	102,1	31.0	25.240	117	2.930	28 Sept.	• • • • • •	
roydon	9	· '				••••		·	•••				48.305	124	5.170	3 Feb.		•
		146	30.058	62.3	72.7	w.	0.2	5.3	69'2	56.0	99.6	39'7	46.921	r 57	4.330	28 Sept.	31.976	o'151 dew included in total rainfall.
ydney			30 050				1		_	_	•	1	6.610		0.700	6 May		
ulpotaro		•••	•••••		******	NT 10						20:0	T0:000	1 30		15 Oct.		
[arsdens	192	•••		65.3		N.E.	I,I	2.0	75'7	54.7	104.8	33.5	13.480		1.340	15 000	•••••	
Vamberra	440					••••			•••	•••	•••		9.230	31	1.400	27 Mar.		
ooligal	316				<b></b>								11.480	41	0.890	6 May	•••••	1
rown-st. Reservoir	4			1					•••				47.410		4.190	27 Sept.	• • • • •	
Ioore Park			•				1	1 1		,	!	i	50.520			28 Sept.		1
	2	•••	••••	•••		•••••	<b>  •••</b>		•••	•••			49.170	1775	4:200	28 Sept.		
Randwick	I	•••	•	•••			•••		•••	•••	•••	•••				10 Aug.		
Tapio	467	•••	•	•••		•••••			•••	•••		•••	9.520	40		1 10 Hug.	••••	
	•••								•••	•••				115		з Feb.	•••••	
Botany, No. r Dam			1	1	1		1	1 1		•••			5.120	27	1.450	29 Nov.	•••••	New station; began observations in October.
							1											110" baselons, began apper the land in Canapara,
otany, No. 1 Damydney Waterwks., Botany ynya						•••••	:::	:::	•••	•••	•••		15.440	41		5 May		Trow baseon's possin apportunitarin in Annapiers,

# METEOROLOGY—continued. No. 130 (continuea).—ABSTRACT of METEOROLOGICAL OBSERVYTIONS taken at various Stations in the Year 1883—(continued).

•	t distance from Coast in Miles.	Height			Mea	an of Observ	vations t	aken a	t 9 a.m.	,		,	F	or 24 h	ours prev	ious to 9 A.	M:	•
Stations.	istanc ast in	above sea in		Tem-	Humidity,	Win	d.		Те	mperatu	re in Sha	de.	1	F	Rain.		Evapo-	Remarks,
	Least di East Co	feet.	Barometer.	in Shade.	o to 100.	Direction.	Force.	Clouds 0·10.	Mea	ins.	Extr	emcs.	Total Fall, inches.	No. of days.	Greatest Fall, inches.	Date.	ration, inches.	
Mt. McDonald		1					lbs.		Max.	Min.	Max.	Min.	_					
Ballandry	115	2,400			*****	•••	•••						21.610	64	1,300	25 May.	•••••	
Brownlow Hill	<sup>2</sup> 53				******						•••	•••	27.970	59 69	1.200	6 Oct.	• • • • • •	Rain-gauge at this station is 5 inches in diameter.
Wyalong, Upper (No. 3)	204			61.0		s.w.	1.5	4.6	78.6	43.4	106.2	23.6	15.420	58	1.370	23 Mar.		Greatest fall in one day and date not known.
Warrengong	. 133						•••		,				18.720	62	1.500	5 Apl.		
Camden	21				•••••								21.530	31	3.200	14 May.		New station; observations began in March.
Camden Park	22				•••••				•••				29.460	40	3.400	15 May.		No returns for June, July, August, October, and December.
Campbelltown	18			1			•••	•••			•••	•••	17.370	30	4.420	15 May.		New station; began observations in April.
Wentworth	476 328	144	30.080	64.6	63.4	N.	2'0	3:7	78·o	21.1	108.2	29.4	8.980	89	0.780	6 May.	••••	·
Thononga (South)	303				******		•••	•••	 	•••	•••	•••	8.640 10.680	49	0.680	<ol> <li>Mar.</li> <li>May.</li> </ol>	•••••	
Picton	21	549		58.2		*	•••	4.2	69.7	46.7	100.3	21.5	27.330	106	3.580	15 May.	•••••	*S., S.S.W., S.W., W., and N.E. equal.
Gol Gol	450												2.890	13	0.480	5 May.	•••••	These results are from January to August inclusive. No recor kept of last four months of year.
Corrong	334				•••••				•••				8.890					No detail of rainfall given.
Buddigower	194			,								•;•	13.810	6 r	1.000	(27 Mar.) (12 Sep.)		No return for December.
Thelangerin (East)	332												10.410	40	0.800	12 Sep.		
Nepean Towers	. 15				••••						•••		30.110	29	3.800	14 May.		Observations ceased after month of May, owing to the death of D. R. L. Jenkins, who kindly supplied the information.
" Tunnel	12			46.6		w.	<b></b>		64.2	40.1	89.0	24.0	17.020	61	2.480	15 May.		New station; began observations in April.
Young	140			64 <sup>.</sup> 1	}	E. & W. equal.	6.0	3.4	81.9	46.3	104.4	25.7	20.510	98	1.330	28 Feb.	64.332	
Cordeaux River	6	l	<b>.</b>	68.2	·``l	W.	٠	l			, ·	/	55.960	115	6.080	29 Jan.		
Combaning	170												15.250	67	2,100	5 Oct.		
Bygoo	207		•••···	•••		*****							13.320	60	2.120	6 Oct.		No returns for January, February, and March.
Kildary	198						·						15.060	66	1.480	6 Oct.		
Temora	178			6-1-	6-1-	N.E.	•••					•••	16.150	73	1.740	5 Oct.		
Wollongong		67	30,001	62.3 62.3	69.0 67.0	s.w.	1.0	3.8 3.8	68.8	55.8	95'4	35'7	47.400	102	5.230	29 Jan.	•••••	
Grongal	265	'					1.2	,	73 <sup>.</sup> 1	51.4	106.9	34.9	47 <sup>.</sup> 820	89     58	4.380	4 Feb. 26 Mar.		• .
Murril Creek	204	,										•••	19.930	79	.1 400	20 1111.	•••••	No detail of rainfall given.
Burrowa	112	'		.	-					1		•		1 1		/26 Mar.)	•••••	2.0 double of 100000
1	112		•••••	•••			•••			•••		•••	19.500	63	0.930	21 Oct.	*,* * * * *	
Paika	371									·			10.22	35	2.000	27 Mar.		
Uardry	282		•••••		•••••	NI VII					··· 1	•••	11.470	45	1.040	12 Sept.		•
Taralga	64		300000	59.8	65.2	N.W. N.E.	o•8	•••	70.3	42.9	98.8	29.6	27.080	56	1.000	16 May.		No minimum thermometer at Taralga after month of June.
Toganmain	309 260	305	30.029	63.3		14.19.		•••	77 <sup>.8</sup>	48·8	107.5	53.1	10.220 14.220	47	0.050	13 Sept. 27 Mar.	92.600	
Euston	422			65.8		s.	1,1	3.6	78.8	46.8	110.6	21.7	10,500	42 95	0.870	6 May.		
Burrabogie	285							3	<i>'</i>	400		/	11.000	38	1.300	12 Sept.	•••••	
Cowabbee	195				••••				٠.,. ا				14.430	59	1.540	27 Mar.		·
Moss Vale	31	2,205		55'7		N.	1.6	4.6	64.9	46.4	97'7	248	43.500	121	4.160	у Feb.	•	Earthquake on 29 August—a low rumbling noise, lasting five
Crookwell	76			•••							•••		7.820	33	0,000	29 Nov.		seconds, at 11.46 p.m.
Balranald (No. 1)	370		••	67:0	•••••		•:: ,		-::-				9.170	36	0.890	12 Sept.		<u>'</u>
Gundabendegal	370 150	•••	•••••	61.0		S.E.	1.4	3.3	75.6	46.4	105.0	24.2	16.169 8.100	60	0.670	6 May.	••••	New station; began observations on 5 May.
Barellan	213			•••						•••	•••		14.000	41 56	1.1200	28 Feb. 12 Sept.	•••••	•
Gum Creek	270										::: ]	•••	14 990	36		12 Sept.	••••	•
Yanko	. !		!	_	ļ		- 1		Į.	1	i		(		l i	7 May	•••••	• ,
	220		•••••	63.9	******	s.w.	1.6	2.7	74.8	23.1	107.0	29'0	12,415	•		12 Sep./	•••••	•
GolomboGoulburn	218 54	2,129	30.023	56.3	72.2	w. & N. W.	0.8	5.6	69.3	43'3	102'0	18.6	16.630 2.100	19 78	1.300	12 Sep. 13 Jan.	40·568	New station; began observations in August.  Smart shock of earthquake on 29 August, at 11.45 p.m., lasting about 12 seconds.

illenbah	218		•••••		•••••	******	•••		•••	•••	•••	•••	6.410	19	0.920	13 Sept.	•••••	New station; began bservations in September.
uckingbong	210		••••						•••	<b></b>			17.020	55	1.540	12 Sep. { 5 Oct. }		
unee Junction	160		*****		•••			]	•••				12.802	49	1.580	6 Oct.		New station; began observations on 14 April.
Villurah	2 <b>7</b> 7		•••••						·				8.490	33	1.750	12 Sept.		
uddell	214								•••				14.850	56	1.450	12 Sept.		
ungonia	40	l							•••	l			17.080	63	2.000	16 May		
uss	92	1,657											21.340	93	1.040	15 Oct.		ì
amma	235	''								·			15'400	62	1.400	13 Sept.		
7arwillah				1									10.870	59	1.130	12 Sept.		
wan	93			58.0				1	70.2	45.8	98.0	21.0	23.880	97	1.650	10 Feb.		
undaroo	70	1,893	30,100	56.0		N.W.	1,3	4.9	·		<b></b>		18.000	71	1.070	28 Feb.	*****	
eam Plains	260	7		J	••••								11.380	48		l l		No detail of rainfall.
idgiewa						*****							13.000	58	1.380	12 Sept.	***.,,	
ra	286												13.640	52	1.600	12 Sept.	••••	
	ł													1 ~	_	( 28 Feb. )		
abtree	141		• • • • • •	•••			•••		• • •		•••	•••	16.420	82	01900.	6 Oct.	••••	
agga Wagga, No. 1	161	615	***	.57'1	77.5	N.E.		2.0	73.6	40 <sup>.</sup> 6	105.0	20'4	17.270	68	1.630	6 Oct.		
agga Wagga, No. 2	161			.37 -		•••••				T			17.490	82	2.030	6 Oct.		· · · · ·
illenbong		l :::	•••••										18.580	51	3.500	5 Oct.		
argha	316	···		:::				:			l :::		12.840	40				No detail of rainfall.
pe St. George		175	30.053	58.4	74.8	w.	2.2	4.8	68.1	47.6	96.4	25.2	57.080	98	4.580	3 Feb.	•••••	110 devan of familian.
anganella													13.540	51	1.860	12 Sept.	••••	
mo							:::		•••	•••		:::	17.500	58	1.010	27 Feb.		
lton				58.4	79.6	w.	1.3	4.9	70°5	46.3	100.0	250	49.670	126	6.500	16 May		
rray Downs			29.960	1 -			1 -		70 5		l	_	13.880	56	6.250	12 Sept.		
		•••	•••••	-0	*****	•••••			69 <sup>.</sup> 9	47:0	102'0	25.0	13.720	72	1.310	12 Sept.	• • • • • • • • • • • • • • • • • • • •	
ckawidgee	. 274	•••	•••••	58.2	•••••			••••		47.0	l		20.380	90	1,300	5 Oct.	••••	New station; rain-gauge put in position on 13 April.
lelong	120			•••	,				•••			•••		90	1 390		•••••	Shock of earthquake on 29 August, between 11'45 p.m.
ieanbeyan	60	•••		55'9	•••••	N.W.	2.I	4.4	62.1	46 <sup>.</sup> 6	97.6	24.7	19:830	66	1.900	{ 28 Feb. } { 23 Apl. }	•••	midnight.
ree	256				****				•••				12.080	34	1.580	6 May	• • • • • • •	Number of days rain for November and December not give
unnamurra												i	13.010	41	0.760	12 Sept.		
aidwood	26							ا ا		• • • •	i	l	21.240	94	2.300	23 Apr.		•
amba	134			59.5		E.	0.4	3.2	76.7	41.6	107.0	16.0	28.060		2.320	6 Oct.		No temperature observations for month of May.
erton		450		J			′		<i>''</i>	<b>`</b>	l		14.390		1.030	23 June		
arwa								]				<b>.</b> .	10.150	76	1.460	28 Feb.		
rrohgong							١					'	14.310	56	1.130	23 June	đ	
niliquin	287	320	30.004	61.8	66.4	s.w.		2.2	76.0	47.5	107.6	24.5	14.820		0.870	13 Sept.		•
laltee	238			61.0		·W.	1.8	3.9	73 <sup>.</sup> 1	49.0	105.0	26.0	15.460	100	1.000	22 June		
ttagong Head Station	183	l					,						18.740	74	1.220	27 Mar.	••••	
rnalla	272					•••••			•••				14.940	51	1,000	6 May		•
oomargama									•••				24.100	88	1'530	27 Mar.		
andra	155 88	4,640	30.011	43.6		N.W.	0.8	4.0	61.8	25'2	102.3	1.6	63.340	97	3.620	13 Aug.		
ruya Heads		50	30.003	60.7	77 <sup>.</sup> 9 77 <sup>.</sup> 6	w.	1.5	7.3	69.7	51.6	104.1	32.3	24.280	99	2.870	3 Feb.	54.236	
rton	215									3		3º 3 	1.469	66	1.110	22 June		,
omanoomana	233	•••		:::	•••••					•••	•••		16.030	73	1.550	26 Mar.	•••••	
ılwala	233 222	***	•••••			·····				•••			17.010	74	1.500	22 June		
rowa	201	•••	••••		•••••	•••••					•••		16.880	87	0.030	13 Sept.	*****	
lindina	201	•••	•••••						•••				17.100		0.080	21 June		
				::: <u>:</u>	73.5	s.w.		3.8	71.4	42.9	87°0	18.6	28.840	90	2.180	3 Feb.	52.743	
dallaama	7	40	••••	54.2 59.8	73.5	S. W.	1.8	3.8	72.4	47.2	115.1	24.8	15.000	46	1.140	6 May	52 /43	
	290	320	20:026	29.8	82.7	E.	0.6	3.7	74.7		106.3	25.8	23.200	82	1.450	13 Aug.	69.769	
oury	175	572	30.036	59.8		N.E.	1		68·4	44.9 38.4	95.6	12.8	18.840	87	1.750	23 Apr.		
oma	52	2,673	30.039	53.4	79.8		3.2	6.4	71.4			13.6	18.500		1.160	9 Jan.	31.754	
e "Grange" dabyne West	52 83			54°2 54°7				•••	68.1	37 <sup>°</sup> 3 41 <sup>°</sup> 2	93.8 92.0	18.0	18.370	68	1.320	12 Aug.	•••••	Slight shock of earthquake felt at \$3 30 p.m. 22 Jan. and 1 p 19 Feb.; also two distinct shocks at 7.45 a.m. on 8 Aug.
bundarra			•••			••••							17.130	79	1.060	23 Apr.		19 1 co., siso two disence shocks at 7 45 a.m. on o Aug.
ga	47 8			60.6		s.w.	0.2	3.0	78.6	42.6	107.3	22.6	29.970	70	2.200	10 Feb.		
kelong	36			52.6		$\mathbf{w}.$	0.4	5.5	63.4	41.0	94.0	19.9	19.720	145	1.030	23 Apr.	*****	
len		107	29.987	61.3	77.0	s.w.	1.1	5.2	67.2	55.4	97.0	36.1	27.090	104	2.840	. 9 Apr.		
		/	111	1 7	'''		I	,	•	1 ~~ , 1		· ~						1

### REAL AND LEASEHOLD ESTATES.

No. 131.—DECENNIAL RETURN of the Number and Amount of Transactions in Real and Leasehold Estates, registered in the Colony.

		1874.		1875.		1876.		1877.		1878.		1879.		1880.		1881.		1882.		1883.
	No. of Deeds regis- tered.		No. of Deeds regis- tered.		No. of Deeds regis- tered.	Amount.	No. of Deeds regis- tered.	Amount.	No. of Deeds regis- tered.		No. of Deeds regis- tered.	Amount.	No. o Deeds regis- tered	Amount.	No. of Deeds regis- tered.	Amount.	No. of Deeds regis- tered.	Amount.	No. of Deeds regis- tered.	Amount.
	-	£ s. d.		£ s. d.		£ s. d.		£ s. d.		£ s. d.		£ s. d.		£ s. d.		£ s. d.		£ s. d.		£ s. d.
Conveyances under Mortgage.	176	53,799 1 8	169	105,522 17 7	110	63,393 14 10	334	238,094 18 11	248	158,784 2 8	223	131,509 13 10	260	133,739 5 8	198	92,677 3 4	151	67,620 5 4	132	58,749 7 0
Conveyances (absolute)	3,482	1,245,506 13 8	4,472	1,464,136 14 6	4,553	1,663,934 13 4	5,005	2,228,895 1 0	4,704	2,490,681 6 5	4,505	1,673,050 18 2	5,987	2,405,879 17 3	12120	4,974,436 19 4	12654	5,693,500 8 11	9,872	4,022,470 4 6
Assignments (absolute), Lease- hold Estates	160	62,688 13 8	168	110,853 5 8	220	96,562 10 4	203	110,798 15 2	266	102,612 3 1	218	80,758 12 5	147	116,067 1 6	275	180,824 13 8	288	247,385 4 6	206	143,052 12 0
Mortgages	1,388	826,703 11 0	1,581	1,039,116 0 11	2,126	1,402,848 1 9	1,758	1,308,774 11 3	2,440	1,981,481 2 4	2,809	2,461,964 3 2	2,995	4,048,951 17 8	4505	5,268,449 0 1	4,159	4924595 10 1	4,088	5,832,472 0 0
Discharges of Mortgages	985	551,777 0 0	1,114	628,658 17 0	1,101	600,834 16 11	1,902	1,123,138 15 0	1,350	896,445 8 9	1,235	868,524 2 10	1,860	715,147 15 0	2386	1,926,357 7 0	2,051	1,676,223 17 8	1,388	1,433,911 19 8
Transfers of Mortgages	51	26,497 9 2	63	42,103 3 10	69	58,695 14 2	71	49,528 9 9	58	92,612 19 9	83	59,595 0 0	96	152,445 7 4	131	295,050 2 9	80	92,418 17 4	82	210,805 15 0
Totals	6,242	2,766,972 9 2	7,567	3,390,390 19 6	8,179	3,886,269 11 4	9,273	5,059,230 11 1	9,066	6,722,617 3 0	9,073	5,275,402 10 5	11,345	7,572,231 4 5	19615	12,737,795 6 2	*19383	12701744 3 10	15768	11,701,461 18 2
Lease—Period exceeding three	207	†15,447 10 0	245	†19,715 18 2	278	†20,932 14 10	385	†48,425 12 5	339	†30,643 1 0	402	168,599 5 6	477	†32,179 6 2	457	†41,654 11 0	474	57,773 2 7	400	46,751 16 4
Annuity Deeds‡				•••••								•				•••••		•••••		• • • • • • • • • • • • • • • • • • • •
Assignment for Creditors	14	•••••	11	••••••	13	•••••	11		43		56	•	12		4	•••••	12	• • • • • • • • • • • • • • • • • • • •	8	
Settlements ante and post nup- tial ‡	••	********				•••••		•••••				•		*************				• • • • • • • • • • • • • • • • • • • •		•••••
Miscellaneous Deeds, i. e.— Partition deeds, appointments of trustees, disentailing deeds, disclaimers of trusts, deeds of gift, confirmations, powers of attorney, wills, releases of dower, &c., &c.	711		1,214		1,033		887	•	1,619	•••••	1,025		2,530		4412	••••••	4,267		3567	
Total number of Deeds registered§	7,174		9,037		9,503		10,556	•••••	11067		10,556		14,364		24488	********	24136		*19743	. ••••••

<sup>\*</sup>Including 6,040 Transfers C.P's., for which fees are paid direct to the Treasury.

<sup>†</sup> Yearly. † Included in Miscellaneous. § Exclusive of Government Deeds, for which no fees are charged for registration. Note.—Leases for periods of three years and under are not registered.

#### MORTGAGES ON LAND.

No. 132.—DECENNIAL RETURN of the Number and Amount of Mortgages on Land registered in the Colony.

	Lent	on Town Lands.	Lent or	n Suburban Lands		nt on Town and ountry Lands.	Lent c	on Country Lands.		Total.
Year,	No. of Mort- gages.	Amount.	No. of Mort- gages.	Amount.	No. of Mort gages.	Amount.	No. of Mort- gages.	Amount.	No. of Mort- gages.	Amount.
1874 1875 1876 1877 1878 1879 1880 1881 1882 1883	990	£ s. d. 384,255 12 6 375,846 7 5 639,814 14 2 533,589 11 9 856,315 16 9 920,337 3 8 038,316 4 3 1,364,470 19 10 1,326,682 16 9 1,541,110 1 10	422 660 660 . 777 930 1,374 1,218	£ s. 6 143,329 11 4 243,544 4 6 310,663 7 13 304,714 8 2 381,148 15 477,041 12 6 568,643 18 11 676,900 19 1 903,046 19 10 983,949 14 8	12 11 7 8 13 12 9 18	£ s. d.  12,380 19 0  38,700 0 0  10,699 0 0  8,418 16 0  8,125 13 0  23,539 18 6  86,918 0 0  13,981 9 1  14,103 0 0  4,146 0 0	1,986	462,051 15 4 735,890 16 11 1,041,045 8 6 2,455,073 14 6	1,388 1,581 2,126 1,758 2,440 2,809 2,995 4,505 4,159	£ s. d. 826,703 11 0 1,039,116 0 11 1,402,848 1 9 1,308,774 11 3 1,981,481 2 4 2,461,964 3 2 4,048,951 17 8 5,268,449 0 1 4,924,595 10 1 5,859,472 0 0

# DISCHARGES OF MORTGAGES ON LAND AND CONVEYANCES UNDER MORTGAGE.

No. 133.—DECENNIAL RETURN of the Number and Amount of DISCHARGES OF MORTGAGES ON LAND AND CONVEYANCES UNDER MORTGAGE.

Year.		Dischar	ges of M	ortgage	s on Land.		Convey	ances u	nder Mo	rtgage.
lear.		Number.			Amount.		Number.		1	Amount.
					£ s. d.					£, s. d
1874	985				551,777 0 0	176				53,799 I 8
1875	1,114				628,658 17 0	169				105,522 17 7
1876	1,101				600,834 16 11	110				63,393 14 10
1877	1,902				1,123,138 15 0	334				238,094 18 11
1878	j 1,350				896,445 8 9	248				158,784 2 8
1879	1,235			[	868,524 2 10	223				131,509 13 10
1880	1,860				715,147 15 0	260			]	133,739 5 8
1881	2,386	•••	•••		1,926,357 7 0	198			•	92,677 3 4
1882	2,051				1,676,223 17 8	151			]	67,620 5 4
1883	1,388	٠.,,			1,433,911 19 8	132			]	58,749 7 0

### PREFERABLE LIENS ON WOOL, MORTGAGES ON LIVE STOCK.

No. 134.—DECENNIAL RETURN of the Number and Amount of Preferable Liens on Wool, and of Mortgages on Live Stock, registered in the Colony.

		Preferable Liens	on Wool.			Mortgages on Liv	e Stock.	
Year.	No. of Liens.	No. of Sheep.	Amount of Liens.	No. of Mortgages.	No. of Sheep.	No. of Horned Cattle.	No. of Horses.	Amount Lent.
1874 1875 1876 1877 1878 1879 1880 1881 1882	444 686 920 994 1,027 1,246 1,479 1,609 1,289	2,959,892 4,197,853 4,828,951 4,386,378 4,611,696 6,602,742 6,216,741 5,709,061 4,837,667 634,981	£ s. d. 423,164 I 4 674,746 I8 2 752,818 I8 9 627,779 9 7 714,272 I6 I 1,005,118 4 6 981,171 I9 8 904,011 I3 9 801,174 I0 5 1,026,573 I8 4	508 749 758 1,994 914 925 901 1,275 1,074	2,277,567 2,844,740 2,480,004 2,565,962 2,647,183 3,538,161 4,858,265 5,982,994 3,865,331 3,601,890	152,241 199,031 258,447 185,796 183,210 128,685 183,555 215,564 112,441 131,068	6,019 7,290 5,847 6,726 8,412 9,564 401 9,646 8,391 7,389	£ s. d.  1,962,313 0 7 2,008,969 18 11 2,157,834 18 8 2,004,363 2 10 2,059,348 9 9 2,268,850 5 1 2,818,967 1 1 4,623,914 19 3 3,391,984 3 10 2,486,407 10 5

N.B.—When any sum has been secured both by a Lien on the Wool and by a Mortgage of the Sheep, the amount is included under the head of Mortgages on

#### DISCHARGES OF MORTGAGES ON LIVE STOCK.

No. 135.—DECENNIAL RETURN of the Number and Amount of DISCHARGES OF MORTGAGES ON LIVE STOCK, registered in the Colony.

Year.	Number.	Amount.
		£ s. d.
1874	- 148	818,949 17 7
1875	182	992,780 6 7
187Ğ	190	1,028,079 4 2
1876 1877		1,292,703 3 6
1878 1879 .	225 159 161	1,037,119 1 11
ı879 <b>.</b>	161	1,247,708 4 11
1880	232	3,804,475 5 11
1881	. 399	2,781,122 2 2
1882	399 258	1,900,443 5 9
1883	126	600,425 19 3

#### LIENS ON GROWING CROPS.

No. 136.—DECENNIAL RETURN of the Number and Amount of Liens on Growing Crops in the Colony registered in Sydney.

Year.	Number.	Amount.	Year.	Number.	Amount.
1874 1875 1876 1877 1878	329 302 319 477 539	£ s. d.  13,336 9 10½  14,181 4 9  16,418 14 2  27,086 8 6½  43,186 6 7	1879 1880 1881 1882 1883	778 797 897 854 814	£ s. d. 55,869 1 4 81,625 19 11 42,255 3 7 40,378 12 7 50,789 5 5

### TRANSACTIONS UNDER "REAL PROPERTY ACT."

NUMBER OF APPLICATIONS, &c.

No. 137.—DECENNIAL RETURN of the Number of Applications, with the Amount of Fees, &c., under the

Real Property Act.

	No. of	N		Area.				F	ees.	•
Year.	Appli- cations.	No. of Properties.	Town and Suburban.	Country.	Total.	Value.	Assurance.	Commissioners.	Certificates and other Dealings.	Total.
1874 1875 1876 1877 1878 1879 1880 1881 1882 1883	288 256 241 240 203 138 191 298 287 264	421 353 339 342 377 224 307 396 480 4c6	a. r. p. 622 3 32 358 2 38½ 1,148 1 38½ 897 1 14 684 1 18 482 2 30 843 3 17½ 4,395 3 12½ 2,497 1 9½ 1,772 1 19½	a. r. p. 25,746 o 23 21,039 c 9 5,366 o 4 5,004 2 23 6,840 o 143 18,686 i 4 13,930 3 284 13,119 i 752,439 3 383 20,233 2 20	a. r. p. 26,369 o 15, 21,398 1 7, 6,514 2 2, 6,801 3 37, 7,524 1 32, 19,168 3 34, 14,774 3 6, 17,515 o 20, 54,937 1 8, 22,005 3 39,	220,166 210,431	£ s. d. 753 8 2 480 15 10 458 7 2 440 7 4 322 15 9 327 7 9 428 8 0 1,462 2 9 1,766 15 0	£ s. d. 475 10 0 410 10 0 297 0 0 332 15 0 514 10 0 200 0 0 295 0 0 538 11 8 495 15 0	£ s. d. 3,457 7 0 5,138 0 8 5,574 4 8 6,603 3 0 7,347 16 0 7,912 11 0 10,120 9 8 13,054 5 0 14,617 1 8 14,883 19 8	£ s. d. 4,686 5 2 6,029 6 6 6,429 11 10 7,376 5 4 8,185 1 9 8,439 18 9 10,843 17 8 15,050 12 9 16,002 8 4 17,041 0 0

No. 138.—RETURN showing the number of Dealings registered under the Real Property Act during the Years 1876 to 1883 inclusive.

		1876.	:	1877.		1878.		1879.		1880.	1	1881.		1882.		1883.
Instrument.	Num- ber.	Amount of con- sideration.	Num- ber.	Amount of con- sideration	Num- ber.	Amount of con- sideration.	Num- ber.	Amount of con- sideration	Num- ber.	Amount of con- sideration.	Num- ber.	Amount of con- sideration.	Num- ber.	Amount of con- sideration.	Num- ber.	Amount of con- sideration
	Ī	£		£		ı £	1	£	1	£		£	I	£	1	£
Transfers	2,866	779,734	3,394	1,046,340	3,607	1,143,854	3,425	1,422,547	4,696	2,621,764	6,317	3,024,959	7,422	2,960,405	7,547	2,604,774
Mortgages	1,204	1,100,576	1,423	1,976,142	1,451	2,998,784	1,860	3,414,000	2,193	3,902,272	2,366	4,155,225	2,505	4,710,855	2,825	5,781,167
Discharges	470	370,919	605	520,330	670	302.858	737	848,987	1,052	1,945,915	1,501	2,067,140	1,603	2,417,460	1,369	1,833,016
Encumbrances	II	20,941	Ğ	11,764	10	2,830	24	159,777	Í	188,198	~10	57,962	4.	2,200	4	1,000
Caveats					123		101		186		214		201		201	
Withdrawal of Caveats					46		80		78		10		120		111	*************
Transfers of Mortgage					53		52		70		92		55		76	
Transfer of Encum-													ľ			
brance	i				•••								!			
Leases	١				72		66		74		55		150		132	
Transfers of Lease			•••	***********	14		15		35		28		49		25	
Surrenders of Lease				***********	13		22		17		9		12	l	ğ	
Notice of Marriage							2		2		2		2		4	
Notice of Death					27		46		38		68		62		62	
Registered Proprietor by					14	l .	26		19		21		30		IQ	
Official Assignce.	""				14	***************************************	-		1 29		;		ر ا		- "	
Writs or Warrants	١		١		23	!	33		35		19		24		34	
Satisfaction of Writs or	:::				23		33	l.		ł .	19		10		34	
Warrants.			}		· °		i s		3		٥		1 10	*************************************		
Vesting Orders	١		١		2	1		i	5	i	7		7		8	<i></i>
Foreclosure of Mortgage						************	1 7				1 1		1 1		ī	
Notices of Resumption			***	***********	***	}	1 -	*** **** ****	•••	***********	•••		23		21	
Powers of Attorney						***********			6			*** *** *** ***	2		5	
Do autum of Lance	•••	***********		************	46		38		-	************************	2	***********	3		3	***************************************
Transmission by En-	•••	***************************************		************		************	1 ::-	•••••	. I	************					267	**********
dorsement	•••	**********		*************	29	***************************************	131		153	*** *** ***	195		190		207	
Surrender of Registra-		1					1	l		-	i	i				1
tion Abstract.	***		;	************	•••		•••	••••••		************		*** *** *** ***	3	***************************************		************
Declaration of Trust	ļ		i			!		İ		1	1	i .	i		1	
Bechranon of Trust	***	1	•••		21		23		43	1						***************************************
Total	4,551	2,272,170	5,428	3,563,576	6,238	4,358,326	6,788	5,844,311	8725	8,658,149	TL008	9,305,286	12,579	10,090,920	12.830	10.220.037
	+,,,,,,	-,-,-,-,-	3,420	3,303,370	3,230	1,337,320	3,700	3,044,311	3,723	.,,0,0,149		3,303,200	-2,3/9	,-,-,,	-,,,,,	
Total number of En-									23,660	,.,	20,537		19,997	·	17,802	
dorsements					'''		'''		25,000		,337		1551	1	''	1
Total number of new					١						4,004		5,424		5,916	
Certificates!	٠ .										,,,		•	i	1	

CROWN GRANTS REGISTERED, &c.

No. 139.—DECENNIAL RETURN showing the Number and Area of Crown Grants registered, &c., under the

Real Property Act.

	V	ar.	-		Number of				Area						Vali	10	. Assu	ma 1\ a	•
	-`	Jai.			Grants.	Town and S	ubv	ırban.	Count	ry.		Tota	I.		Yan	ue.	Assu	auce	5.
1874 1875 1876 1877 1878 1879 1880 1881 1882 1883				::	4,080 9,830 5,275 9,107 13,303 19,655 5,683 7,406 8,965 8,200	a. 876 1,585 798 1,248 1,038 2,731 1,414 1,641 2,146 1,636	r. 2 2 3 2 2 3 0 1 3	p. 32 <sup>3</sup> / <sub>4</sub> 35 11 4 <sup>1</sup> / <sub>4</sub> 12 <sup>1</sup> / <sub>2</sub> 8 17 <sup>3</sup> / <sub>4</sub> 36 <sup>1</sup> / <sub>4</sub> 36 <sup>1</sup> / <sub>4</sub> 36 <sup>1</sup> / <sub>4</sub>	a. 279,478 833,370 659,212 1,173,037 2,038,124 2,781,788 567,745 908,225 1,255,302 1,038,921	3 1 3 1 0	$\begin{array}{c} 0 \\ 6\frac{3}{4} \end{array}$	a. 280,355 834,956 660,011 1,174,286 2,039,163 2,784,520 569,160 909,866 1,257,449 1,040,558	r. 2 0 3 1 1 0 0 2	5	\$26,228 848,883 671,353 1,204,648 2,068,908 3,063,849 653,779 1,002,402 1,402,721 1,301,850	1 10 18 11 3 0 4 10 3 9 8 10	2,512 3,314 6,389 1,371 2,092	10 19 16	d. 7 9 2 4 4 10 10 7 1

#### CIVIL JUSTICE.

#### SUPREME AND CIRCUIT COURTS.

No. 140.—RETURN showing the Business of the Supreme and Circuit Courts, and also the Divorce and Matrimonial Causes Court, during the Year 1883.

		C	ivil .	Juris	dictio	n.				1			Е	quity.	•	-						Test	amen	itary.				_		Ju	ppelli	ion.
No. Writs is		ent	No. Cau tered Tria	ses for	J	f	or w	Amoun rhich it sign		m	state- ents efenc	of la	Vo. of laims		o. of itions.	No. of Decree and Orders	s and A	tes d- ra- Vill	Aπ	ount	sworn t	o.	L	No. of etters o ministr tion.	of a-	Am	nount	sworn (	io.	No. of Case from Insol- vency Court	of	No. Cases from istrict ourt.
3,8	30		37	7		£		8.	d.		81		153		41	210	86	2	3,52	£ 8,60	s. 2 O	d. o		613			£ 3,029	s. 9 0	d. o	2		15
		1	Actio	ns a	t Law	·.			,			s	uits ș	nd Pro	oceedin	gs in E	luity.			Adm	iralty, I	Insol	ivenc	y, and l	Eccle	siasti	ical.	in	s mad bers Banc Il kin	and o	Crin Sitti	ninal ngs.
	mount		over	ed.		jectment.	Circuit.	pied in Sydney.	ni sgni	Answers	nd	d Decrees inds.	the full		o. of ays apied	or Pro	e of Prop ontest: i ow many oceedings Property o	Suit affe	s l	De in the	of Orde crees n e Juris cveral	nade dicti		No. of in ea Equity Appeal	ch. ii	aclud	ding	ţ		Chambers.	ireuit.	dnėy.
£5,000 and upwards.	-	£500 up to £5,000.		£50 up to £500.		No. of Writs of Ejectment.	Jury Trials on Circuit.	No. of Days occupied in Jury Trials in Sydney	No. of Days' Sittings in Banco.	No. of Bills and Answers filed.	No. of Petitions and Motions.	No. of Orders and Decrees made, of all kinds.	No. of Appeals to the full Court.	Hearings.	Appeals.	£5,000 and upwards.	£500 up to £5,000.		£50 up to £500.	Admiralty.	Insolvency.		Ecclesiastical.	Admiralty.	Insolvence	TIBOT LETTE 3.	Ecclesiastical.	No. of Orders in Banco.		No. of Orders in Chambers.	No. of Days on Circuit.	No. of Days in Sydney.
£ *		£ *		£	Ť	78		84	77		50		17	100	İ	*	*		*		•••	2	40	•••			38	*		*	*	*
												DIV	ORC	E AN	M C	ATRI	IAINOL	r c	AUS	ES C	OURI	P.	,						•	,		•
Petitions for Dissolution of Marriage.	Petitions for Judicial separation.	Petitions for Alimony.	Appearances entered.	Answers filed.	Affidavits filed.	Citations filed.		Replications filed.	Motions for hearing.	Orders to set down	Causes for hearing.	of Marriage.	Rules discharged.	Cases alinony granted in.	Orders to protect wife's earnings.	Orders for substitution of service.	Orders to examine witnesses under Commission.	Orders of Court.	Orders to proceed in	Orders for service out	of jurisdiction. Orders dismissing Peti-	tions on application.	Subpœnas.	Commission to examine witnesses.	Records of Issues.	Appeals to full Court.	Attachments issued.	Petition for restitution of conjugal rights.	Orders on appeal.	Orders allowing	Attorney-General to intervene.	Orders staying pro- ceedings.
38	1	6	10	6	288	3 3	6	4	50	2	8	14	3	5	*	*	2	*	4	*		2	72	2	26	I	2		I		••	

<sup>\*</sup>Cannot be ascertained.

No. 141.—RETURN of the Number of CIVIL CASES tried in the Supreme and Circuit Courts during the Year 1883.

			Juries	of Four.	Juries of	Twelve.	
Distric	ct where tried.	•	Defended.	Undefended or Settled.	Common.	Special.	Total.
Supreme Court, Syd	lney		172	124		3	299
	(Albury		******	I			1
	Armidale		4	4		*******	8
	Bathurst		5	2			7
	Deniliquin		5	_ I	•		.6
	Dubbo		4	r			5
	Goulburn		9	2			II
Circuit Courts	Grafton	•	4	2		•••••	,6
oncuir courts	Maitiand		8	2			10
	Mudgee		I	3		N.	4
	Tamworth		, 2	2			4
•	Wagga Wagga	• …;	4	6			10
	Yass	• • • • • • • • • • • • • • • • • • • •	I				I
	Young	• •••	3	r			4
	(Hay	• •••	********	I		••••••	I
Total,	CIRCUIT COURTS		50	28			78
•	GENERAL TOTAL		222	152		. 3	377

No. 142.—DECENNIAL RETURN of the Number of CIVIL Cases tried in the Supreme and Circuit Courts.

Year.	Before Jurie	s of Twelve.	Before Ju	ries of Four.	m-4-1
rear.	Common.	Special.	Defended Cases.	Undefended Cases	Total
		•			-
1874	*******	********	1 154	3 .	157
1875		******	129	2 .	. 131
1876	******	********	208	*85	293
1877	*******	4	184	*98	286
1878		3	196	*120	319
1879	***********	Ĭ.	178	*113	292
188o	, ,,,,,,,,,,,,,,,,,,,,,,,,,,,,,,,,,,,,,	3	199	*148	359
1881	******	I	172	*158	331
1882		11.	239	*164	414
1883	*******	3	222	152	37

<sup>\*</sup> Undefended or Settled Cases.

# CIVIL JUSTICE—continued.

#### DISTRICȚ COURTS.

No. 143.—RETURN showing the Number of Suits commenced in the several DISTRICT COURTS in the Colony, during the Twelve Months preceding the 1st day of March, 1883, and other particulars.

	The N	Tumber of Suits.	Sett	iled.	The	Numb Cases.	er of	of ·	Result the als.			Number lt of Ap		ber of Cases Arrear.	Ti Numi	he ber of
District.	Commenced.	Total Amount Sued for	Without hearing.	By Arbitra- tion.	Tried.	By Jury.	Without Bary.	For Plaintiff.	For Defendant.	The Costs of the Suits.	Appeals.	Judgments or Orders affirmed.	Reversed.	The Number left in Arr	Motions for New Trials.	New Trials granted.
METHOPOLITAN AND HUNTER DISTRICT. Campbelltown Maitland Muswellbrook Newcastle Parramatta Penrith Scone Singleton Sydney Windsor	57 6 21 4,393 75	£ s. d. 1,487 3 1½ 1,762 5 9 435 6 4 2,781 4 4 3,220 19 7 738 5 3½ 963 19 4 101,275 4 4 1,441 10 7	28 51 6 50 61 28 3 10 1,812 27		38 48 15 73 93 29 3 9 2,549 43	33	38 48 15 73 93 29 3 9 2,516 43	35 44 11 65 86 26 2 7 2,299 38	3 4 4 8 7 3 1 2 250 5	£ s. d. 142 6 2 46 3 0 40 16 8 201 15 2 340 16 0 24 11 6 4 12 6 21 5 8 8,271 2 8 50 17 2	360			6 2 8 2 31 5	 1    	6
SOUTHERN DISTRICT.  Bega.  Bombala  Braidwood  Cooma  Eden  Goulburn  Gunning  Kiama  Milton  Moruya  Moss Vale  Nowra  Queanbeyan  Wollongong  Yass	199 22 33	113,702 0 2  1,974 1 10 2,123 13 2 2,200 10 7 6,795 1 1 112 5 7 8,827 12 3 619 14 6 1,389 7 1 48 15 0 430 0 5 1,592 2 4 943 13 9 697 2 10 1,126 1 1 2,132 18 10	23 29 16 76 1 68 8 12 3 10 9  8 40 43	2  .1   	2,900 34 30 22 122 5 125 12 20  9 35 19 12 36 76	33 1 2 4 7  13 2 1  1 1 5	34 14 12 36 74	2,613 30 29 20 100 1 100 11 19 31 17 12 31 75	287 4 1 2 22 4 25 1  4 2  5 1	171 2 0	360	9		1 1 1 1 1 6 2	13     	
SOUTH-WESTERN DISTRICT. Albury Burrowa Cootamundra Corowa Deniliquin Grenfell Gundagai Hay Narrandera Temora Tumut Wagga Wagga Young	105 39 .31	31,013 0 5}  4,127 6 2 1,904 2 1 1,369 3 5 481 3 11 1,229 10 1½ 2,574 17 9 1,355 5 3 3,486 10 11 618 9 0 376 1 9 829 13 5 2,745 11 2 1,048 7 3	346 60 9 10 7 16 9 18 48 7 7 6 84 11	2 - 1   	557 44 30 21 3 20 21 14 49 12 14 19 55 31	39 10 4  1 4 1 3 	34 26 21 3 19 17 13 46  14 19 55	34 21 15 3 16 13 12 44 12 10 18 50 26	72 10 9 6  4 8 2 5  4 1 5 5	2,132 1 10 510 7 10 48 16 0 221 2 6 11 10 0 148 2 0 36 2 6 37 13 6 367 4 10 150 5 0 70 3 10 96 11 10 305 0 9 22 2 0	   	2		28 	1       	
Western District. Bathurst. Carcoar. Cowra Dubbo Forbes. Hartley Hill End Lithgow Merriwa Molong. Mudgee Orange Wellington	632 66 47 20 224 68 14 2 4 2 10 67 46 31	22,146 2 2, 2,492 0 10 1,473 5 4, 1,047 14 2 7,601 12 6 2,673 8 11 274 13 1 35 13 7 108 0 6 30 12 7 378 6 3 1,391 12 1 1,947 9 7 837 2 7	292 37 13 12 66 28 4  1 4 33 29 11		333 23 32 8 158 39 10 2 4 1 5 34 16 20	23 1 13   2	267 22 32  145 39 10 2 4 1 3 34 16 20	274 16 30 6 136 35 9 1 4 1 4 31 ·15 19	59 7 2 2 2 22 4 1 1 1 3 1 1	2,025 2 7  161 15 2 122 17 4 25 17 0 1,114 5 2 58 17 0 54 3 9 20 10 0 21 5 8 1 16 0 10 13 0 36 15 6 35 7 0 113 18 2	3	2		6 6 2  1   1	1  1   	
NORTHERN DISTRICT.  Armidale Bingera Casino Emmaville Glen Innes Grafton Inverell Kempsey Lismore Maclean Moree Port Macquarie Tamworth Taree Tenterfield Warialda	601 201 6 45 30 40 116 33 21 103 40  15 67 28 33 6	20,291 12 03 5,047 4 3 271 10 11 1,370 12 8 1,302 17 94 1,087 0 3 3,697 19 42 1,082 3 1 269 9 04 3,327 14 1 888 11 34 	238 67 4 21 9 14 48 11 6 53 18  7 29 10 23 	    	352 108 2 24 21 23 67 18 15 44 20  7 38 17 10 5	16 1	328 107 2 21 22 66 .18 .15 44 38	307 98 1 21 18 21 57 17 11 40 20  5 34 13 8 3	45 10 1 3 3 2 10 1 4 4  2 4 4 4 2 2	1,778 0 9  150 13 0 11 11 0 131 8 4 49 19 0 150 15 5 308 5 4 32 14 0 34 18 2 97 6 6 19 3 0  14 6 0 159 9 6 135 9 8 49 0 2 25 2 4	2	2		111 26    4   1  1	1    1  	   
North-Western District. Balranald. Bourke Cobar Coonabarabran Coonamble Gunnedah Hillston Menindie Murrurundi Narrabri Walgett Wentworth Wilcannia Wingham.	784 16 65 37 10 42 14 55  7 88 36 30 48 	23,407 17 9  1,032 18 8 4,204 4 8 1,021 9 103 632 4 0 1,559 18 7 2,533 13 7  254 9 1 2,975 1 6 1,640 13 8 1,379 18 7 2,796 0 8	320 8 39 14 8 21 5 16  3 40 8 23 23 23	2 4	8 22 11 2 19 8 23 · · · 4 40 24 7 24 · ·	4      2 2	371 8 21 11  19 8 23  3 38 22 7 24	367 7 18 9 2 13 7 15  35 22 5 20	52 1 4 2  6 1 8  1 5 2 2 4	1,370 1 5  32 6 2 310 12 4 126 10 2 17 1 0 137 1 2 8 11 6 190 2 11 9 0 6 72 1 6 89 16 11 71 0 4 37 4 0	1			43  .12  2 1 16   8 4 	2 	
GENERAL TOTAL	448	20,542 7 5½ 231,103 0 0¾	208	4	192	121	184 4,535	156	36 551	1,101 8 6 18,551 1 7½	367	13	··· -·- 1	186	1 19	

SUPREME COURT AND EQUITY FEES.

No. 144.—DECENNIAL RETURN of the Amount of FEES collected in the Departments of the Prothonotary and the Master in Equity.

Year,	Curator of Intestate Estates— Commission and Fees on Estates of persons dying Intestate.	Prothonotary— Ecclesiastical.	Divorce.	Prothonotary— Miscellaneous.	Master in Equity.	Total.
,1874	£ s. d.	£ s. d.	£ s. · d.	£ s. d.	£ s. d. 479 6 4	£ s. d.
1875	395 14 9	106 14 3	111 3 6	1,939 1 11	547 15 0	3,100 9 5
1876	412 7 0	*	. 68 II 6	2,626 14 8	695 19 2	3,803 12 4
1877	428 14 1	* .	89 14 7	3,193 10 7	465 17 11	4,177 17 2
1878	448 5 9	*	74 7 3	3,727 16 6	573 5 7	4,823 15 1
1879	380 9 г	*	83 19 4	3,864 8 9	696 13 3	5,025 10 5
1880	816 8 5	*	145 15 5	3,970 15 8	737 6 5	5,670 5 11
1881 -	1,227 7 8	*	136 13 11	4,008 11 2	712 3 4	6,084 16 1
1882.	1,154 7 2	* *	100 1 10	5,603 19 3	1,036 15 3	7,895 3 6
1883	2,014 14 2	*	215 18 5	5,793 12 7	1,030 19 0	9,055 4 2

<sup>\*</sup> Included in Miscellaneous.

#### INTESTATE ESTATES. No. 145.—DECENNIAL RETURN OF INTESTATE ESTATES.

	Intestate	Estates dealt wi	th by the Curator.	Amount received	d by the Curator.	Amount paid b	y the Curator.
Year.	Nu	ımber.	77-1'1-177.1-				
	Fresh Estates.	Estates remaining from previous years.	Estimated Value of fresh Estates.	On fresh Estates.	On Estates remaining from previous years.	On fresh Estates.	On Estates remaining from previous years.
		-		£ s. d.	£ s. d.	£ s. d.	£ s. d
1874	133		**************	17,896 17 3	1,551 11 4	15,408 1 3	1,551 11 4
1875	151			8,000 13 9	5,138 4 2	4,626 I I	5,138 4 2
1876	199			13,998 9 5	13,024 10 6	4,168 10 5	13,024 10 6
1877	228			13,188 15 3		5,679 8 4	••••••••••••••••••••••••••••••••••••••
1878	205	.,	· · · · · · · · · · · · · · · · · · ·	16,658 17 1		· 4,568 15   9	
1879	195			11,421 17 6		10,098 16 1	
1880	212			23,748 8 11	*33,926 18 10	3,016 9 7	
1881	300			27,702 5 9	*31,352 12 6	3,783 10 10	
1882	280			22,748 13 6		3,407 1 6†	14,330 8 0
1883	283			34,923 5 7		6,703 13 0	9,283 17 11

<sup>\*</sup> These figures supplied since last publication.

<sup>†</sup> These figures transposed since last publication.

#### INSOLVENCIES.

No. 146.—DECENNIAL RETURN of the Number of Insolvencies in the Colony.

Year.	Nu	mber of Insolve	nts.	Amount of Liabilities as shown in the Insolvents'	Amount of Assets as shown in the Insolvents'	Number of Assignees elected by Creditors to	Denciency snown	Amount of Court Fees in Insolvency collected under
	Voluntary.	Compulsory.	Total.	Schedules.	Cohodulas	act with the Official Assignee.	in the Insolvents' Estates.	the Act of Council and paid at the Treasury.
	No.	No.	No.	1 £ s. d.	£ s. d.		£ s. d.	1 £ s. · d.
1874	394	33	427	254,641 11 2	89,447 5 1		165,194 6 1	1,458 16 o
1875	462	33 38	500	536,439 18 6	172,181 8 4	ı	364,258 10 2	1,764 3 0
1876	461	4I	502	492,846 12 0 1	169,603 7 8	2	323,243 4 4	1,738 17 0
1877	534	54	588	508,352 10 4	210,821 4 1	2	297,531 6 3	1,850 4 0
1878	652	64	716	664,736 5 4	350,176 9 2		314,559 16 2	2,326 3 0
1879	767	96	863	781,334 4 3	306,103 8 7	•	475,230 15 8	2,397 8 8
1880	784	50	834	479,863 13 11	292,233 0 6	***************************************	187,630 13 5	2,524 12 4
1881	664	60	724	379,289 12 11	218,211 15 8		161,077 17 3	2,067 11 0
1882	686	48	734	307,083 15 10	167,875 17 8		139,207 18 2	2,303 11 6
1883	720	65	7 <sup>8</sup> 5	444,593 16 3	245,836 4 1	3 .	189,757 12 2	2,680 18 10

### MINERS' RIGHTS, MINERAL AND BUSINESS LICENSES.

No. 147.—RETURN showing the Number of Miners' Rights, Mineral and Business Licenses, issued at each of the Gold Fields in the Colony in the Year 1883.

Non	ne of G	old Field	4		Miners'	Lice	enses.	Name of Gold F	iold on	ntina.ad		Miners'	Lice	nses.
,	10 01 G	014 F101			Rights.	Mineral.	Business.	. Name of Gold F.	ieiuco	ncențueu.		Rights.	Mineral.	Busines
					No.	No.	No.					No.	No.	No.
Armidale	•••	•••	• • •	• • • •	33	••••	2	Maitland	• • •	•••	• • •		·	
Adelong	•••	• • •	• • •	• • • •	253	9		Mitchell's Creek	•••	•••	• • •	68	1	
	•••	• • •	•••		133	2		Menindie	•••			r		
Albury	•••	•••	• • •	• • • •	117	5		Macleay River	• • •		•••	ľ2		1
		• • •	•••	•••	33		·····	Montreal		•••	• • •	34	12	
Pallina Pallina	• • •	•••	• • •		I			Milparinka	•••	• • •		517	101	
Barmedman		•••	•••	• • • •	212	35	1	Marulan		•••				
Bega	•••	•••	•••		4	2		Muttama	• • •	•••		74.	· 5	
	•••	• • •	• • •		156	2	. 6	Mount Gipps		•••	• • •		18	96
	• • •	•••	• • •	• • • •	69	1		Mount Hope	•.• •		• • •			
Bombala	•••	•••	• • •	••••	16	8		Murrumburrah	• • •		•••		·	
Braidwood		•••	• • •		58	I	6	Nana Creek	•••	•••		7		
Bathurst	• • •	•••	•••		128	4	2	Nerrigundah	•••	• • • •	• • •	86	22	
	•••	•••	•••	• • • •	• • • • • • • • • • • • • • • • • • • •	4.	2	Narandera	• • •	• • •	•••			
Billy's Look		•••	•••		20	3		Nowra	• • •	•••	•••	37	3	3
	• • •	•••			••••			Nundle	• • •	•••	• • •	193	13	
<b>a</b>	• • •	•••	• • • •		94	. 10	I	Nerriga	• • •		• • •	31		] 2
~	• • •	•••	•••		13	I		Nimitybelle	•••	•••		25		
~	•••	• • •	• • •		10			Nymagee	•••	• • •	• • •	8	1	5
~	•••	•••	•••	•••	••••			Orange		·	• • • •	137	2	5
	• • •	• • •	•••		•••••	·		Oberon	•••			25	•••••	
	• • •	• • •	• • •	•••	••••		<b></b>	Parkes			• • •	355	17	] 3
Campbelltov	vn	•••		•••	• • • • • •	•••		Paterson		•••	• • •	10		l
	• • •	•••	• • •		115			Penrith						<b></b> .
	• • •	• • •			58	6		Queanbeyan				25	I	
		•••	• • •	• • • •			<b></b>	Rockley	٠			57	45	
Coonabarabr								Reedy Flat				77	7	
Cootamundr	a	• • •			23			Rylstone			• • •			7
		• • •			34	3	6	Raymond Terrace						
Copeland	• • •	··· .		*	239	57		Sofala				424	38	18
		`	•••	•	347	47	1	Scone				48	] ]	2
Dalmorton					16	4		Singleton	•••		•••	'n		·
	• • •	·			55	2		Temora				893	122	
			•••		******		1	Trunkey				85	25	1
Eurobodalla					4	3		Tuena				108	3	
Forbes					47 i	30	4	Tumbarumba				201	7	
Jundagai	•••				43			Tumut	•••	•••		42		I
Julgong	• • •		,		211	30	2	Tamworth				15		5
Frafton					8r	2	3	Tenterfield				•••••		
					. 9			Tiugha		•••		I	11	367
					178	7	I	Taralga	•••	•••				307
Flen Innes					, 39	8	80	Tarcutta				13	3	
			•••					Tomingsley	•••			94	13	
_ ~	•••		•••					Uralla				97	4	
					811	8	:	Urana						
		•••						Umberumberka					30	101
Ill End		• • •	•••		448	11		Vegetable Creek				7	11	237
Iay	•••		•••					Windeyer		•••		114	32	-37
	•••		• • •		3	3	8	Wellington		•••		45	2	
	• • •	• • •	•••				14	Wagga Wagga						
	•••	•••		• • • •	150	19		Wollongong				1 -		
	•••	•••	•••			••••		Walcha		•••		25	I	22
r. 7	• • •	• • •	•••	•••	•••••			Wilson's Downfal	l			Ĭ	7	99
	• • •	•••	•••		223	3	. 2	Wingham	•••			6		,,,,,,
ittle River		•••	•••		162	6	10	Wilcannia	•••	•••		19	2	20
	•••	•••	•••		38	1	•••••	Wagonga	•••			51	5	1
	•••	• • •	• • •	•••	3		I	Yarrara		•••		28	I	
		• • •	• • •		33	•••••	7	$\underline{\mathbf{Y}}$ ass			•••			
Iount M'Do		•••	•••	•••	. 102	18	I	Young	•••	***		432	34	1
Iajor's Cree		•••	• • •		48	• • • • • • • • • • • • • • • • • • • •	r	Issued at the Loca	al Offic	es		9,206	962	1,172
				`	138	. 7	6	Issued at the Tre			- 1			
Iudgee . Ioruya .	•••		•••	1	-3- 1	' '		155ucu at the Tre	asurv		• • • •	361	374	$\epsilon$

# GOLD-MINING MACHINERY.

QUARTZ MINING.

No. 148.—RETURN showing the Number and Description of Machines employed in Quartz Mining in the Colony, in the Year 1883.

Mining Dist	ricts.		empl	engines oyed in crushing, &c.	Crushing Machines.	Stamp Heads.	Whims and	Water-	Derricks.	Whips.
			No.	Aggregate horse-power.	machines.	.	Pulleys.	wheels.		
	•				No.	No.	No.	No.	No.	No.
Bathurst District—		1				1				
^ *			, <b>T</b>	. 8	I		•••••	********		*******
Mount M'Donal	d	- 1	5	95	5					,
m		I	I	12	1					
Mitchell's Creek			3	20	3				,	
		• • • • • • • • • • • • • • • • • • • •	4	24	· 4	29	•••	. I .		********
Oberon		• •••	I	8	I	4	********			•••••••
lambaroora and Tu		i					•			
	••	i i	4		4	55	· 2		`````	4
C	••	1	2	45	2	20	******		*******	*******
		• •••	2	41	_	20	•••••••			*******
achlan District—		İ								
Forbes			1	18	I	10	*******			
T 1			3	25		15	••••			
O 0.33		1	. 5	53 16	5.	. 33	*******	•••••		
TD.		1	2 I	10	2 I	15		•••••	********	*******
	•• ••		1	10	•					******
outhern District— Major's Creek			_	16	2	25				
			3	46	2	25				
**			********		*******					
4 3	••		1	12	1	10				
Little River			4	27	4	10				
$\mathbf{W}$ agonga			2	. 27	2	16	•••			*******
N4 4 4	Distri					1				
Tumut and Adelon Albury	 R Triserie		- 3	29	3	17				
4 3 3			. 3 I	29		10		•••		
~ , ~ ,			ĭ							
			I	15	· I	10	,			•••
			r	12	r	·······		••••		
Nimitybelle	•••	•	1	8	I	10	•• •••••	********	•••	******
Peel and Uralla Di	trict		•		•					
Bingera			I		I	5	•••••	••••		
			2	15	2 .	18				····•··
Scone		•	I	******	I.	5	y			••••••
New England Dist	ict—									
Solferino				*******		,	******			
	ند,		4	50	2	13	•••••			
Dalmorton			2	30	2	22	• • • • • • • • • • • • • • • • • • • •			
Hunter and Macles	v Dietri	ct					•			
			6	65	6	60				l
•			· ,		-					
Clarence and Rich								,	ļ	
Nana Creek			2	29	2	30	•••••		********	
Mudgee District-		ļ			ļ.					
7771 7			2	32	2	20				
					]					
Albert District—						1.		'		1
Mount Browne	••	•	2	26	2	12		,	*********	
ot within a Minir	g Distri	ct								
	Dismi		2	20	2	20				
				1	-					
				<del> </del>		- <del> </del>	<u></u>		•	
Total			75	773	67	494	2	ı		4
-			,,,	''		.,,				
			. •	1	1			1		

# GOLD-MINING MACHINERY—continued.

#### ALLUVIAL MINING.

No. 149.—RETURN showing the Number and Description of Machines employed in Alluvial Mining in the Colony, in the Year 1883.

Mining Districts.	· emi	m-engines ployed in inding, iping, &c.	ng Machines.	s and Pulleys.		Quicksilver, as Compound Cradles.	and Toms.	Water-wheels.	Hydraulic Hoses.		boxes.		Stamp Heads.	Boring Machines.
	No.	Aggregate horse- power.	Puddling	Whims	Whips.	Quic	Sluices and	Water-	Hydra	Pumps.	Sluice-boxes	Derricks.	Stamp	Boring
			No.	No.	No.	No.	No.	No.	No.	No.	No.	No.	No.	No.
Bathurst District—							1	ł		Ì				'
Rockley Tambaroora and Turon District —			•••			<b>、</b> ···	•••			•••				
Ironbarks	1	70	•••	<b>.</b>			l		·	r			١	
Sofala						•••	i		l				i	
Lachlan District—										'''	1	'''		···.
Forbes	2	60	4	3	4			5			l	l		
Grenfell	2	4	2											
Cargo	1	. <sup>2</sup> 5	•••		•••									
.Young	r	8		·	•••							}		
Temora			20											
Southern · District —		i						1				, , ,		
Major's Creek		4	4											l
Araluen	8	85	5					7	4	24	20			
Nowra	5	52			<b>'</b>			ľi					55	
Bombala								l		1		i .		
Little River	2	19						4	•••	5	220		•••	
Peel and Uralla District—	·	_				,	,,,,	T	•••	3	120	•••	•••	
` Nundle	4	38	•••	l				5		2			20	
Tumut and Adelong District—	• 1	٠						J	•••		•••		20	
Gundagai				2										
New England District—			•	_		•••	•••			•••	•••	•••	•••	•••
Solferino ,	.,1,				l			1					-	
Albert District—	_		•••	'''		•••	•••	•		•••	•••	•••	5	•••
Mount Browne	13	12	13											
Total	40	377	48	5	4			23	4	33	240		 8o	

### PUBLICANS' LICENSES.

No. 150.—RETURN showing the Number of Publicans' Licenses which have been issued during the Year 1883.

Name of Li	censing	District.		Number issued.	Name of Licer	nsing D	istrict.		Number issued.	Name of Licensing D	istrict.	Number issued.
						•						]
Albury	• • •	•••		49	Forbes				29	Orange		42
Armidale	•••	•••		50	Germanton			•••	I	Parkes		18
Balranald	•••	• • •	٠	17	Glen Innes				24	Paterson		4.
Bathurst	٠	•••	•••	62	Goulburn		• • •	<u>ļ</u>	55	Patrick's Plains		21
Bega	•••	• • •	• • • •	16	Grafton				42	Port Macquarie		3
Bingera	•••		4	8	Grenfell				23	Port Stephens		16
Berrima		• • • •		18	Gundagai				31	Queanbeyan		17
Bombala		• • •		8	Gunnedah				21	Raymond Terrace		
Bourke		•••		36	Hartley				27	Richmond River	•••	4 7
Braidwood				16	Hay		•••		43	Rylstone		
Brewarrina				28 '	Hill End				7	Scone	•••	19
Brisbane Wat	er			11	Hillston		•••		39	81 11	•••	1
Broulee		•••		İ2	Inverell				20	Tommenth	•••	15
Burrowa				16	Jerilderie				8	Tomore	•••	52
Camden				. 9	Kiama	.1.	•••	• • • •	9.	m	•••	2
Carcoar				33	Lismore		•••		.35	Tumnt	•••	22
Cassilis				12	Liverpool				· 33	Mount Dimen	•••	10
Cobar	•••			28	Macleay River				. 18	TT		_5
Condobolin		•••		16	Maclean	•••	•••	[	21	707 707	•••	61 10
Cooma				21	Maitland				60	137-1	•••	
Coonabarabra				9	Manning River		•••		12	337	•••	27
Coonamble	•••			io	Metropolitan		•••	••••		Wordslife	•••	I
Copeland	•••	•••	. 1	1	Mitchell		•••	•••	923		•••	29
Cootamundra				40	Moama	•••	•••	••••	42	Wellington	,  "	20
Corowa	•••	•••	'''	24	Molong	•••	•••		9	Wentworth	•••	· 16
Cowra	•••		•••		Mudgee	•••	•••	•••	31	Windsor		3
Deniliquin		•••	•••	13	Murrurundi	•••	•••		52	Wollongong	····	19
Dowling	•••	•		40	Muswellbrook	•••	•••	• • • •	21	Wollombi	····	5
Dubbo	•••	***		3		•••	• • •	• • • •	10	Yass	•••	19
T.	•••	• • • •	•••	98 8	Milparinka Narrabri	•••	•••	• • •	9 1	Young		36
Dungog Eden	•••	•••	• • • •	- 1		• • •	•••	• • • •	31	· ·		
Emu Plains	•••		••••	5	Narrandera	•••	•••	•••	34			<del></del>
Emmaville	•••	•••	• • • •	5	Newcastle	•••	.***	• • •	141			
TATTITITE ATTIG		• • •	• • •	10	Nymagee				2	Total '		3,074

### PERMANENT MILITARY FORCES.

No. 151.—RETURN showing the Distribution of the Regular Military Forces of the Colony on the 31st December, 1883.

Corps or Company.	Colonel Comman- dant.	Colonel Com- manding Artillery Forces	Brigade Major.	Brigade Pay and Quarter Master.	Medical Officer.	Lieu- tenant- Colonel.	Majors.	Captains.	Subalterns.	Sergeants.	Trum- peters.	Rank and File.	Total.
General Staff	. I	******	I	I	1			ı		. 5			. 10
New South Wales Artillery.		1		•		ı.	2	2	7	27	9	263	312
Total	r	ı	ı	I,	I	I	2	3	7 .	32	9	263	322

### VOLUNTEER FORCE.

No. 152.—RETURN showing the Distribution of the Volunteer Force on the 31st December, 1883.

Distribution.	Surgeo	us.	Lieuter	nants.	Cha	plains	s. s	ergear	nts.	Corpo	orals.	Pr	ivates		Total	
Permanent Staff	*******			••••	•••	•••••		Ĭ	2		2		3	-	:	17
Head-quarters Band				••••	•••				1		I		26		:	28
Medical Staff		2	••••	••••		<b>.</b>	.	•••••		••••			• • • • • • •		•	2
Honorary Staff	•••••					I					••••					ı
· ,		2	••••	:	-	1		. 1	3 .		. 3		29		,	<b></b>
		A	RTII	LLEI	RY.								· ·			
Distribution.		Lieutenant- ColoneL	Major.	Captains.	rst Lieutenants:	2nd Lieutenants.		Regtl. Sergt en Major.	Quart'r-master & Sergeant.	Trumpet Major.	Battery Sergeant-Majors.	Sergeants.	Corporals.	Trumpeters.	Gunners.	Total.
Sydney	*********	ı		4	4	. 3	Í		·	I	4	, 8	12	4	134	178
Newcastle	********			I	1	I				•••	r	2	3	I	39	49
Wollongong	********			I	I						I	2	3	ı	37	46
	1			6	б	4	ř	1	ı	I	6	12	18	6	210	273

#### VOLUNTEER FORCE—continued.

No. 152 (continued).—RETURN showing the Distribution of the Volunteer Force—continued.

<u> </u>			•										٠.			4		<del></del>
• .				Eì	IGIN	VEEF	s.			-								•
				-	1			,		ī			7			<u>.</u>	<u>,</u>	
Di	stribution.	·	Major.		Captain.	Lieutenants.	d according	(Staff.)	Quarter-master- Sergeant.		Sergeants.	ıst Corporals.	and Cornorals.	did oor poraso	Buglers.	Sappers.		Total.
Sydney		•	ï		•••	2		ı	I		2	3		3	. 2	42	<b>&gt;</b>	57
		TORI	PEDC			IGN <i>A</i>			COR	PS.								
Distril	bution.	Major.	Captain.		ıst Lieutenants.	2nd Lieutenants.	Section 1	(Staff.)	Colour-Sergt.		Sergeanus.	1st Corporals.	and Comorals	ziia corporais.	Buglers.	Privates.		Total.
Sydney		I	ı		2	, I		ı	ı		5	5		5	2	49	•	73
			`	IN	FAN	TRY				-						<u>`-</u>		
Distr	ribution.	Lieutenant-Colonels.	Majors.	Captains.	rst Lieutenants.	and Lieutenants.	Medical Officers.	Quarter-masters.	Adjutant, Pay, & d	Regimental Bergeant-Major.	Regimental pr Qrmaster-Sergt.	Bugle-Majors.	Colour-Sergeants.	Sergeants.	Corporals.	Buglers.	Privates.	Total.
	Sydney	2 I	2	8	8	8			2	2	2	2	8	23	31		548	661 369
New Organization			1	I	2	2				I			2	6	8		142	16ç
	Southern District			1	I							···		3	4		125	139
		3	4	14		al To	tal		3	4	3	3	16	46	58	32	1124	1789
A Corps of Infantry	under the partial payment	system		wo R	eserve		of I	ıfantr	·					iulia,	Mudge	e, and		

### NAVAL BRIGADE.

No. 153.—RETURN showing the Distribution of the NAVAL BRIGADE on the 31st December, 1883.

Corps or Company.	Captain Commanding Brigade, Sydney.	Commanders.	Lieutenants Commanding Companies.	Sub- Lieutenants.	Medical Officers.	Clerk and Accountant.	Warrant and Petty Officers.	Midship- men and Cadets.	A.B's.	Gunnery Instructors.	Total.
Sydney Newcastle	I	2 I	· 5	5	I	I	20	18	230 46	ı	284
Total	ı	3	6	6	2	ı .	24	20	276	2	341

#### ARTILLERY GUNS.

No. 154.—RETURN showing the Number and Calibre of Artillery Guns in the Colony on the 31st December, 1883.

Description.								Guns.	· · · · · · · · · · · · · · · · · · ·						
•		M	ounted				Dist	nounted.		Total Guns.			eable (1 he foreg	ot inclu going.)	ded i
	No.		Calib	re.		No.		Calibre.		No.	No.		Ca	libre.	
25-ton			_			2	10-in	h		2					
r8-ton	6	10-inc	_		• • • •		•••••			6					
12-ton	6	_	ch		•••					6					
10-pounders						2		h	,	2				· · · · · · · · · · ·	•
10-inch	8	10-in		• • •	• • •	2	10-in			10		,	<i></i>		
8-inch	6		ch	. •••	• • • •	٠٠.				6	1				
80-pounders	19	6.29-in		• • • •	•••	6	6.50-ju			25			· · · · · · · · · · · ·		
68-pounders	9	8.12-inc			•••	9	8.12-inc			18		'	• • • • • • • •		• • •
42-pounders	10	6.97-inc			• • • •					10		1		• • • • • • • • • •	
40-pounders (Armstrong)	5	4.75-inc		***	••	•••				5	\$			• • • • • • • • •	
32-pounders	. 19	6.41-inc		•••				eh		40	3		1-inch		
32-pounders (siege) 24-pounders	2	6.41-inc		•••	• • • •					2	1				
24-pounders 20-pounders (Armstrong)		1				3	5.82-inc			. 3	3		32-inch		
16-pounders (M.L.R.)		3.6-in		······		1	3.75-inc	:п eh		1		1			
12-pounders (How.)	l i	4.28-inc								10		Į.		•••••	
9-pounders (M.L.R.)	3	3-inch		•••	٠ .					i		1		•••	
g-pounders (S.B.)		4'2-in		•••	• • • •					3					
6-pounders ,,	6	3.668-inc		•••						6				••••••	
3-pounders "						I	2.01-in	_						••••	
<del></del>	<u>  </u>										_				•••
Total	124		<del></del>	ECAPITUI	CATIO	47 ON OF	-	eral Tota		171					
· · · · · · · · · · · · · · · · · · ·			<del></del>	<del></del>	CATIO		ARTILL			171					···
Number and De	escripti		<del></del>	<del></del>	LATIO		-				Weigh	nt of S	hot or §		
Number and Do	escripti	ion.	Rı	BCAPITUI		ON OF	ARTILLI Calibre. BRASS.	ery Gun	s.		Weigh	at of S	hot or S	Shell.	
Number and Do BRASS 11 12-pounders	escripti	ion.	Rı	BCAPITUI	ı∙58·i	nch	Calibre.  Brass.	ery Gun	78. 		Weigh Tons 4	at of S  ewt.	hot or s	Shell.  1bs. 6	
Number and De  BRASS  11 12-pounders  4 9-pounders	escripti	ion.	R:	BCAPITUI	1·58·i 4·2·i	nch	Calibre.  Brass.	ery Gun			Weigh Tons 4	ewt.	hot or S qrs. 3	Shell.  1bs.  6 27	
Number and Do  Brass  11 12-pounders 4 9-pounders 6 6-pounders	escripti	ion.	Rı	BCAPITUI	1·58·i 4·2·i 668-i	inch nch nch	Calibre.  Brass.	ERY GUN			Weight Tons	ewt.	drs.	Shell.  1bs. 6	
Number and De BRASS II 12-pounders 4 9-pounders 6 6-pounders I 3-pounder	escripti	ion.	R1	BCAPITUI	1·58·i 4·2·i	inch nch nch	Calibre.  Brass.	ERY GUN			Weight Tons	ewt.	drs.	Shell.  1bs.  6 27	
Number and Do  BRASS  II 12-pounders 4 9-pounders 6 6-pounders I 3-pounder I Ron	escripti	ion.	R:	4 3'1 2	1.58-i 4.2-i 668-i 91-i	inch nch nch nch	Calibre. Brass Iron.	 			Weight	ewt.	hot or s	lbs. 6 27 16	
Number and Do  BRASS  11 12-pounders 4 9-pounders 6 6-pounders 1 3-pounder IRON 2 25-ton	escripti	ion.	R1	## A 1	; 58-i 4 2-i 668-i 91-i	inch nch nch nch	Calibre.  Brass Iron.	 			Weight Tons 4 11 6	ewt.	hot or s qrs. 3 0 2	Shell.  1bs. 6 27 16	
Number and Do  BRASS  II 12-pounders 4 9-pounders 6 6-pounder I 3-pounder  IRON 2 25-ton 6 18-ton	escripti		R1	4 3'1' 2	1.58-i 4.2-i 668-i 91-i 10-i	inch nch nch nch	Calibre. Brass.			2	Weight Tons 4 11 6 33 236	ewt. 11 17 13	qrs. 3 0 2	lbs. 6 27 16	
Number and De  BRASS  II 12-pounders 4 9-pounders 6 6-pounders I 3-pounder  IRON 2 25-ton 6 18-ton 6 12-ton	escripti		R1	## A 1	1 58-i 4 2-i 668-i 91-i 10-i 10-i	inch nch nch nch nch	Calibre.  Brass Iron.			2	Weight Tons 4 11 6 33 236 240	ewt. 11 17 13 6	hot or s qrs. 3 0 2	Shell.    lbs.   6   27   16      23   2   8	
Number and Do  BRASS  11 12-pounders 4 9-pounders 6 6-pounders 1 3-pounder  IRON 2 25-ton 6 18-ton 6 12-ton 2 110-pounders 10 10-inch (S.B.)	escripti	ion.	R1	3' 3' 2	1.58-i 4.2-i 668-i 91-i 10-i 10-i 9-i	inch nch nch nch nch inch inch	Calibre. Brass Iron.	  	 	2	Weight Tons 4 11 6 33 236	ewt. 11 17 13	qrs. 3 0 2	Shell.  1bs. 6 27 16  23 2 8 16	
Number and December 2   BRASS	escripti	ion.		4 3' 2	1.58-i 4.2-i 668-i 91-i 10-i 10-i 9-i	on or	Calibre. Brass Iron.	  		2	Weight Tons 4 11 6 6	cwt. 11 17 13 11 13 6 7	drs. 3 0 2	Shell.  lbs. 6 27 16	•
Number and December 2   Brass	escripti			3' 3' 2	1.58-i 4.2-i 668-i 91-i 10-i 9-i 7- 10-i 8-i 5.29-i	inch nch nch nch inch inch inch inch	Calibre. BRASS IRON.			2	Weight Tons 4 11 6 33 36 40 47	ewt. 11 17 13 6 7	qrs. 3 0 2	Shell.  1bs. 6 27 16  23 2 8 16	•
Number and De Brass  II 12-pounders 4 9-pounders 6 6-pounders I 3-pounder  IEON 2 25-ton 6 18-ton 6 12-ton 2 110-pounders 10 10-inch (S.B.) 6 8-inch (S.B.) 2 80-pounders 18 68-pounders			R1	3'1' 2 3'1' 2	158-i 58-i 668-i 668-i 10-i 10-i 9-i 7-i 10-i 8-i 529-i 8-i 8-i 8-i 8-i 8-i 8-i 8-i 8-i 8-i 8	inch neh neh neh neh inch inch inch inch	ARTILLI Calibre. Brass IRON.			22 1	Weigh Tons 4 11 6  33 6 47 89 47 89 47 18 29	cwt. 11 17 13 6 7 11 10	qrs. 3 0 2 1 0 0 3 2	Shell.  1bs. 6 27 16 23 2 8 16 17 23 22 18	
Number and De  BRASS  II 12-pounders 4 9-pounders 6 6-pounders I 3-pounder  IEON 2 25-ton 6 18-ton 6 12-ton 2 110-pounders 10 10-inch (S.B.) 6 8-inch (S.B.) 25 80-pounders 18 68-pounders 10 42-pounders	3	ion.	R <sub>3</sub>	3'\\\\\\\\\\\\\\\\\\\\\\\\\\\\\\\\\\\\	1.58·i 4.2·i 668·i 10·i 10·i 9.i 10·i 8.i 5.29·i 8.i 5.29·i	inch neh neh neh neh inch inch inch inch inch	ARTILLI Calibre. BRASS IRON.	  	  	22 1	Weigh Tons 4 11 6  33 6 40 47 89 47 18 29 36	tt of S  cwt. 11 17 13 6 7 1 10 16 7 5	qrs. 3 0 2 1 0 0 3 2 1 1 1 1 1 1 1 1 1 1 1 1 1 1 1 1 1 1	Shell.  lbs. 6 27 16  23 2 8 16 17 23 218 6	
Number and December 2   Brass	3		Ra	3'' 2	1.58·i 4.2·i 668·i 10·i 10·i 9.i 10·i 8·i 10·i 8·i 10·i 8·i 10·i 10·i 10·i 10·i 10·i 10·i 10·i 10	inch neh neh neh inch inch inch inch inch inch	ARTILLI Calibre. BRASS IRON.	  	  	3	Weight Tons 4 11 6 33 6 40 47 18 89 47 18 29 36 78	cwt. 11 17 13 6 7 1 10 16 7 5 6	qrs. 3 0 2 1 0 0 3 2 1 3 1 2	Shell.  lbs. 6 27 16  23 2 8 16 17 23 22 18 6	
Number and December 2   Brass	sscripti		R <sub>3</sub>	3' 2	10-i 668-i 10-i 10-i 9-i 10-i 5-29-i 5-29-i 5-475-i 5-41-i	on or	Calibre.  Brass IRON.	    	  	3	Weigh Tons 4 11 6  33 6 40 47 89 47 18 29 36	tt of S  cwt. 11 17 13 6 7 1 10 16 7 5	qrs. 3 0 2 1 0 0 3 2 1 1 1 1 1 1 1 1 1 1 1 1 1 1 1 1 1 1	Shell.  lbs. 6 27 16  23 2 8 16 17 23 218 6	
Number and December 2   Brass	sscripti		Ra	3' 3' 2	10-i 668: 10-i 10-i 10-i 9-i 10-i 5-29-i 5-475-i 5-41-i	on or	Calibre.  Brass IRON.			3	Weight Tons 4 11 6 33 6 40 47 18 89 47 18 29 36 78	cwt. 11 17 13 6 7 1 10 16 7 5 6	qrs. 3 0 2 1 0 0 3 2 1 3 1 2	Shell.  lbs. 6 27 16  23 2 8 16 17 23 22 18 6	
Number and De  BRASS  II 12-pounders 4 9-pounders 6 6-pounders I 3-pounder  IEON 2 25-ton 6 18-ton 6 12-ton 2 110-pounders 10 10-inch (S.B.) 6 8-inch (S.B.) 25 80-pounders 18 68-pounders 19 42-pounders 10 42-pounders (Armst 43 32-pounders 2 32-pounders 2 32-pounders 2 32-pounders 2 32-pounders 6 42-pounders	descriptions and the second se	ion.	Ra	3'1' 2 3'1' 2	1.58·i. 4.2·i. 668·i. 10·i. 70·i. 8-i. 9·i. 70·i. 10·i	inch neh neh neh inch inch inch inch inch inch inch inc	Calibre.  Brass IRON.			3	Weigh Tons 4 11 6  33 36 40 47 89 47 18 29 36 78 16	cwt. 11 17 13 11 13 6 7 1 10 7 6 12	qrs. 3 0 2 2 1 0 0 0 3 2 1 3 1 2 1 1	Shell.  1bs. 6 27 16 23 2 8 16 17 23 22 18 6 0 14	
Number and De  BRASS  II 12-pounders 4 9-pounders 6 6-pounders I 3-pounder  IRON 2 25-ton 6 18-ton 2 110-pounders 10 10-inch (S.B.) 6 8-inch (S.B.) 25 80-pounders 18 68-pounders 19 42-pounders 5 40-pounders (Armst 43 32-pounders 2 32-pounders 2 32-pounders 2 32-pounders 2 32-pounders 1 20-pounder (Armst	description of the second of t	ion.	R1	3' 2'	10-i 10-i 10-i 10-i 10-i 10-i 10-i 10-i	inch neh neh neh inch inch inch inch inch inch inch inc	ARTILLI Calibre. Brass IRON.			33 1	Weight Tons 4 11 6 33 6 40 47 89 47 18 29 36 78 16 0	cwt. 11 17 13 6 7 1 10 10 16 7 5 6 12 8	qrs. 3 0 2 1 0 0 0 3 2 1 3 1 2 1	Shell.  lbs. 6 27 16  23 2 8 16 17 23 22 18 6 0 14	
Number and De  BRASS  II 12-pounders 4 9-pounders 6 6-pounders I 3-pounder  IEON 2 25-ton 6 18-ton 6 12-ton 2 110-pounders 10 10-inch (S.B.) 6 8-inch (S.B.) 25 80-pounders 18 68-pounders 19 42-pounders 10 42-pounders (Armst 43 32-pounders 2 32-pounders 2 32-pounders 2 32-pounders 2 32-pounders 6 42-pounders	description of the control of the co		R1	3'1' 2 3'1' 2	10-i 10-i 10-i 10-i 10-i 10-i 10-i 10-i	inch neh neh neh inch inch inch inch inch inch inch inc	Calibre.  Brass IRON			33 1	Weigh Tons 4 11 6  33 36 40 47 89 47 18 29 36 78 16	cwt. 11 17 13 11 13 6 7 1 10 7 6 12	qrs. 3 0 2 2 1 0 0 0 3 2 1 3 1 2 1 1	Shell.  1bs. 6 27 16 23 2 8 16 17 23 22 18 6 0 14	

# ELECTORS AND VOTERS.—GENERAL ELECTION, 1882.

No. 155.—RETURN showing the Number of Electors on the Rolls of the several Electoral Districts of the Colony, as also the Number of Persons who recorded their Votes at the General Election in 1882.

	Electora	tes.			Number of Members Elected.	Number of Electors on the Roll.	Number of Persons who voted. (Not including informal votes.)	Number of Persons who recorded informal votes.	Total number of Perso who voted.
<del> </del>				-			1	÷	
Albury					r	1,136	731	16	747
Argyle	•••		• • • • • • • • • • • • • • • • • • • •	•••	2	2,759	1,598	12	1,610
Balmain					2	4,354	2,741	72	2,813
Balranald	•••	•••	• • •		2	3.387	* 2,742	/~	-,0
	•••	•••	•••	•••	I	3.307	992	23	1,015
Bathurst	•••	•••	•••	•••		1,463			
The Bogan	• • •	• • •	•••	•••	2	3,577	2,987	35	3,022
Boorowa	•••	•••	• • •	•••	I	1,291	*		
Bourke	•••	• • •	• • •	•••	2	3,972	1,309	26	1,335
Braidwood		• • •	•••	•••	r '	1,601	*		
amden	•••	•••	•••	•••	2	3,931	2,307	28	2,335
anterbury		• • •		• • •	3	6,737	3,797	124	3,921
arcoar	***				2	2,858	1,547	19	1,566
he Clarence	e				ı	1,638	984	II	995
entral Cum	berlan	d			2	3,860	2,365	39	2,404
urham -			•••		I	1,489	*		
den					2	2,740	*	*******************************	
orbes			• •••	•••	2	2,673	1,500	23	1,523
he Glebe					I	2,359	1,049	30	1,079
len Innes			•••	•••	. 1	2,359 1,860	*	30	1,0/9
loucester	•••	•••	•••	•••	r	1,600		12	1,007
	•••	•••	•••	•••	I		995 *		1 .
dulburn	•••	•••	•••	•••	; ,	1,657	*	• • • • • • • • • • • • • • • • • • • •	•••••
rafton	•••	•••	•••	•••	I	1,965		***************************************	
renfell	•••	•••	•••	•••	Ι,	1,550	691	15	706
undagai	•••	•••		• • •	. r	1,744	935	16	951
unnedah		• • • •	•••	•••	ı	2,085	804	33	837
he Gwydir	·			•••	I	1,684	592	11	603
Cartley	• • •		•••	• • • •	1	2,012	1,062	25	1,087
he Hasting	s and l	Manniı	ıg		2	2,379	†	15 48	**************
he Hawkes	bury		·		I	2,025	1,601	48	1,649
he Hume			٠		2	2,777	*	4	
he Hunter		• • •			1	1,274	518	, 19	537
he Upper	Hunter				2	2,668	1,652	15	1,667
llawarra					ı	1,711	1,105	23	1,128
nverell	•••				r		988	29	1,017
		. ***	•••	•••	I	1,779		12	
Kiama Na Masles		• • • •	•••	•••	1 1	1,379	. 917	. 16	929 1,062
he Maclea		• • • •	•••	•••	: 1	1,894	1,046		1
last Macqu		•••	•••	• • •	2	2,062	*	*************	
Vest Macqu		• • •	•••	•••	I	1,080	*		•••••
last Maitlai		• • •	•••	•••	. I	984	*	*******************	***************************************
Vest Maitla	nd	• • •	• • •	• • •	ı	1,214	944	. 9	953 883
Aolong .	• • •	•••	•••			1,859	866	17	
Ionaro	• • •	•••	•••	٠٠.		2,736	1,658.	29	. 1,687
Iorpeth	•••	• • •		•••	I	1,162	· 88ı	. 23	904
Indgee		• • •			3	4,982	2,424	21	2,445
he Murray					2	2,942	1,705	40	- 1,745
he Murrun	abidge	·			1 - 3	4,876	2,632	47	2,679
he Namoi						1,987	740	20	769
he Nepean					I,	1,474	1,025	15	1,040
Tewcastle		•••	• •••		2	3,372	†		-,
lew Englar		•••			_	3,372 3,923	1,907	24	1,931
Tewtown		• • • • • • • • • • • • • • • • • • • •		•••	. 2	3,812	2,409	20	2,429 -
Forthumber	dand				2		2,509	2 I	2,530
range .		•••	•••	•••	2	3,563	841	32	873
		•••	•••	•••		2,702		120	2,768
addington	•••	••••	•:•	•••		4,546	2,648		2,700
arramatta atricks Pla	ing	•••	•••	• • • •	1	1,538	1,156	· 33	. 1,189
		•••	•••	• • •	1 _ 1	1,561	1,023	23	1,046
ueanbeyan	•••	• • •	•••	• • •		1,679	809	14	823
ledfern	•••	•••	•••	• • •		5,947	3,499	34	3,533
he Richmo	nd	•••	•••	• • •	I	2,924	1,732	47	1,779
hoalhaven	•••	<i>.</i>	•••	• • •	1	1,942	1,509	21	1,530
t. Leonard		•••			2	3,082	1,877	49	1,926
last Sydney		•••	•••	• • •	4	8,045	4,666	53	4,719
outh Sydne		٠	• • •		4	7,905	4,523	. 191	4,714
Vest Sydne	y		•••		4	9,330	5,250	166	5,416
amworth	٠	·			. 2	3,015	1,366	2 I	1,387
enterfield.					·I	1,385	*	************	
umut		•••		,	1	1,854	1,119	16	1,135
Wellington			•••			1,268	660	24	684
Ventworth						2,977	1,020	- 24	1,044
Wollombi	•••				1	1,347	825	18	843
Yass Plains					1	2,002	1,111	.39	1,150
Young	•••	•••	•••	•••			2,693	.39 50	2,743
	•••	•••	•••	••		3,518	2,093		21/43
							1		_

\* Not contested. | Not stated in return received from Returning Officer

# REGISTERED ELECTORS AND VOTERS IN BOROUGHS AND MUNICIPAL DISTRICTS.

No. 156.—RETURN showing the Number of REGISTERED ELECTORS AND VOTERS in the several Boroughs and Municipal Districts of the Colony, for the Municipal Year ending Monday, 4th February, 1884.

			Elector	rs on tl	ne Roll.			Electo	rs who	al Ye	t the l	ast Anı		-		rds ed in.			ar.
	Ele	ectors e	ntitled	to	Tota	al Num	ber.	Nun	ber wh	o recor	ded	Tota	l Num	ber.	Wards ion of A st Elec	er of Wards contested in.	f Alde	ber of a esentin	War ipality
	One Vote.	Two Votes.	Three Votes.	Four Votes.		Non resi- dent.	Total.	One Vote.	Two Votes,	Three Votes.	Four Votes.	Resi- dent.	Non- resi- dent.	Total.	Number of for Electi men at la	Number Election co	Number of Aldermen elected.	Total Number of Alder- men representing the Municipality.	Number of Wards Kunicipality.
BOROUGHS. Albury Alexandria Armidale Ashfield Balmain Bathurst Burwood Camperdown Central Illawarra Cudgegong	461 416 206 1,020 3,441 1,178 440 246 91 221	240 123 130 543 679 442 318 251 76 156	59 37 80 181 230 158 116 63 31 35	33 17 34 53 110 46 34 21 10	717 570 380 1,324 3,940 1,758 608 470 203 419	76 23 70 473 520 66 300 111 8	793 593 450 1,797 4,460 1,824 908 581 211 436	97 320  248 39 	90 107  214 80  	35 25  68 7 	24 12  34 3	244 450  .541 123 	2 14  23 6	246 464  564 129 	 3 4 4 3 3 3	 1  2 2 1 2 2	3333443333	9 12 12 9 9 9	 1  3 4 4 3 3 3
Darlington The Glebe Goulburn Grafton Hill End Hunter's Hill Kiama. Marrickville East Maitland West Maitland Morpeth Mudgee Newcastle Newtown North Willoughby	108 301 859 424 213 255 185 750 296 951 200 240 1,510 851 410	154 622 450 243 107 129 590 173 304 67 141 915 1,055	35 48 251 94 81 11 53 84 342 24 56 210 213 227 70	14 164 45 32 1 18 16 225 24 28 14 30 94 121 222	187 1,188 1,368 280 56 296 389 1,240 480  265 430 2,609 	137 150 80 500 182 137 25 667 56  40 37 120	324 1,338 1,448 780 238 433 414 1,907 536 305 467 2,729 2,240 585	51 58 75 57  87 52  88 299  121 242	102 65 90 46  39 21  64 156  113 244	35 46 33 12  18 12  22 42  38 39	6 35 19 2  6 3  11 20  20 12	137 164 217 91  135 88  183  292 530	57 40 26 15  2	194 204 217 117  150 88  185 517  292 537	1 4 3 4  3 3 3  1 4 3 2 2	1 1 1 1 1  2 1 1  	53433333334334333	12 9 12 9 12 9 9 9 9 9 12 9 12 9	1 4 3 4 3 3 3 1 4 4 3 2 3
Orange Paddington Partamatta Petersham Plattsburg Randwick Redfern Richmond Shellharbour Singleton East St. Leonards St. Leonards Tamworth Victoria Wagga Wagga Wallsend Waterloo Waverley Windsor Wollongong	334 851 1,072 437 406 585 381 101 189 122 411 534 414 602 182 623 231 247	272 1,697 390 320 57. 177 660 52 97 106 275 227 223 164 250 16 574 270 102	321 103 160 211 93 304 9 49 36 63 75 69 121 107 99 29	167 39 80 64 134 6 11 35 63 59 24 34 34 57 3 65 58	661 1,420 428 244 1,359 207 251 295 551  810 344  633 860 441 271 339	37 184  61 675 120 33 7 71 30  64 69 95 32	698 3,036 1,604 997 489 919 1,479 240 258 366 581 773 844 418 790 633 928 1,050 366 371	173  40  69 52  175 136	31         	9   17   6 27   33 58	21         	212  127  105 139  396 193	7         	216   134  105 151  435 315	3 3 4 3 3 4 3 3 4 3 3 3 3 3 3 3 3 3 3 3	2 3 2 2	4 3 3 3 4 3 . 3 6 2 3 3 3 3 3 3 3 3 3 3 3 3 3	9 12 9 9 9 9 9 9 9 9 9 9 9 9 9 9 9 9 9 9	3 4 3 4 1 2 3 1 1 1 1 3 3
Total MUNICIPAL DISTRICTS.	343 23,656	590 14,656	4,697	2,357			1,364 45,366						··-			1		9	
West Botany Blayney Blayney Bourke Broughton Creek and Bomaderry Froughton Vale Campbelltown Canterbury Carcoar Casino Contral Shoalhaven Concord Cooma Cooma Coonamble Deniliquin Dubbo Five Dock Forbes Gerringong Glen Innes Gulgong Hamilton Hay Inverell Lambton Leichhardt Lismore Liverpool Macdonald Town Manly Molong Muswellbrook North Illawarra Nowra Nowra Numba Penrith Prospect and Sherwood Ryde St. Peter's Tenterfield Ulladulla Ulmarra Uralla Waratah Wellington Wentworth Wickham Yass	4822 2988 170 197 404 810 164 458 226 227 179 60 60 60 60 60 60 60 60 60 60 60 60 60	106	38 17 777 19 29 52 52 52 52 52 52 52 52 52 52 52 52 52	14 8 8 8 8 40 20 21 4 4 23 40 14 14 18 18 18 18 18 18 18 18 18 18 18 18 18	187 93 263 263 264 1119 91 111 91 1 184 1155 156 157 157 158 158 158 158 158 158 158 158 158 158	323 323 323 344 100 722 488 80 81 222 200 31 323 32 32 32 32 32 32 32 32 32 32 32 32	387 525 363 368 476 1,209 301 595 483 445 183 240 256 106 585 9423 676 380 227 116 380 227 156 158 158 158 158 158 158 158 158	422 50 50 50 50 50 50 50 50 50 50 50 50 50	24 19 50 40 97 31 38 26 30 159 44  30 32 53 75 53 75	14 15  87 22  19  5 15  13 13 13 12 29	144 166 2 2	93 97 96 49 511 80  87 183  86 147 111 229	133 6 622 2 2 4 4	146 174 189 703 95 101 96 50 516 84  87 183 133 147 111			3 3 3 3 1 3 2 2 2	66666666666699999	
Young Total		4,360	1,088	610	<u>-</u>		18,00	7	-	· · ·	-	_	- <del></del>		<u> </u>			-	

Note, -Many of the returns were incomplete, and did not contain the desired information:

#### VACCINATION.

No. 157.—RETURN showing the Number of Persons Vaccinated by the Government Vaccinators in the Colony of New South Wales during the Year 1883.

Districts.		Under 1	year of age			From 1	to 5 years.			From 5	to io years			Over	10 years.	•		<u>-</u>	otal.	
	Males.	Females.	Total.	Successful.	Males.	Females.	Total.	Successful.	Males.	Females.	Total.	Successful.	Males.	Females.	Total:	Successful.	Males.	Females.	Total.	Successful.
Sydney and Suburbs	56	58	114	111	69	61	130	127	25	27	52	51					150	146	296	289
Country Districts.															1		 		,	
Bega	}	1	ı	ı	3	r	4	4	3	, 6	9	9					6	8	14	14
Bombala	i	. 5	13	13	8	12	20	20	10	11	21	21	•••				26	28	54	54
Deniliquin	1	6	17	16	10	9	19	18	ı	4	5	5	<u>.</u>	•••••			22	19	41	39
Lower Clarence	I	1	2	2	6	6	. 12	12	1	3	4	3 .		••••			8	10	18	17
Parkes	J	6	11	11	, II	7	18	18	18	20	38	38			•••••		34	33	67	67
Wagga Wagga	<u> </u>	14	25	25	30	23	53	53	23	40	63	63		•••••			64	77	141	141
Wollongong	7	. 2	9	9	12	6	18	18			•••••					ļ	19	8	. 27	27
Total for the Country Districts	43	35	78	77	80	64	-144	143	56	84	140	139			••••	••••	179	183	362	359
·								Sum	MARY.											
, ,		Under 1	year of age.			, From 1	to 5 years.			From 5 t	to 10 years.			Over	10 years.			T	otal.	·· <del>-</del>
	Males.	Females.	Total.	Successful.	Males.	Females.	Total.	Successful.	Males.	Females.	Total.	Successful.	Males.	Females.	Total.	Successful.	Males.	Females.	Total.	Successful.
Sydney and Suburbs	56	58	114	111	69	бı	130	127	25	27	52	51					150	146	296	
Country Districts	43	35	78	77	80	64	144	143	56	84	140	139					179	183	290 362	289 359
				l i		Í										1	,,	-	3	339

Total for the Colony .....

No. 158.—RETURN of Lands Sold, otherwise than Conditionally, in the Year ended 31st December, 1883.

Districts.	G		, Lo	ots.	<u> </u>			Area.		Total Price.	Deposits
Districts.	Counties.	Town.	Suburban.	Country.	Total.	Town.	Suburban.	Country.	Total.	Total Price.	forfeited.
SETTLED DIS	STRICTS.	No.	No.	No.	No.	a. r. p.	a. r. p.	a. r. p.	a. r. p.	£ s. d.	£ s. d.
,	Argyle		40	ı	41		48 2 34½	90 0 o	138 2 342	895 13 0	••••
*************************	Bathurst	. 4.		12	i 6	$2 2 22\frac{3}{4}$		2,038 3 15	2,041 I 374	2,379 13 2	
• • • • • • • • • • • • • • • • • • • •	Bligh	1 :	3	3	10	1 3 30	12 3 6	216 0 0	230 2 36	308 15 O	
	Brisbane	i	}	7	7	- 3 3		753 0 30	753 0 30	1,061 7 3	
*******	Camden	1		l	22	11 0 0		,,,,,,,,,,,,,,,,,,,,,,,,,,,,,,,,,,,,,,,	11 0 0	116 18 0	***************************************
***************************************	Cools	i	50		102	27 1 27	474 2 21 <del>1</del>	•••••	502 0 8 <del>1</del>	4,165 13 11	
	One hand and	1	-	į.	118	ا خ ا		206 0 34	242 3 223	4,175 0 3	l.
***************************************	T 1	1		13		"				158 0 0	•••••
***************************************	0	1 .			2		6 0 0		2,	7 0	
***************************************	Georgiana	43	3	3	49	20 0 10	600	141 2 0	167 2 10	., .	2,70
***************************************	Gloucester	4		. I	5	I O 12&		14 0 0	15 0 12½	115 13 0	
******	Hunter	I	I	•••••	, 2	0 2 0	. 3 3 33		4 I 33	20 0 0	•••••
***************************************	King	15		2	17	7 1 34	•••••	99 0 0	106 1 34	359 I б	
	Macquarie			I	ı			39 0 0	39 0 0	78 o o	
***************************************	Murray			2	2			100 0 0	100 0 0	125 0 0	••••
***************************************	Northumberland		11	7	18		48 2 30	327 3 0	376 1 30	909 13 5	
•••••	Phillip '	16	3	2	21	5 3 4 3	600	4 0 0	15 3 4 <del>3</del>	100 17 7	
••••••	Roxburgh	21	7		. 28	12 1 17	9 3 8	***	22 0 25	303 10 9	
•••••	St. Vincent	3	11	2	16	I I 263	22 0 0	4 0 0	27 I 26 <del>3</del>	10б 14 О	
********	Wellington		2	10	12		400	155 2 35 <sup>1</sup>	159 2 351	240 10 0	1 15 3
********	Westmoreland		. 3	2	5		600	42 0 0	48 o o	97 0 0	
Total, Ser	TTLED DISTRICTS	290	τ34	70	494	128 1 13½	642 2 123	4,388 0 344	5,159 0 20½	16,200 8 10	4 2 3
PASTORAL DI	STRICTS.	1			İ						
Albert	Barrona								•••••		
- <b>f</b>	Booroondarra			I	1			40 0 0	40 0 0	42 0 0	
	Delalah	· • • • • • • • • • • • • • • • • • • •	••••							••••	• • • • • • • • • • • • • • • • • • •
•	Evelyn	40 .	13		53	9 3 20	31 1 19		. 41 0 39	498 12 1	••••
l .	Farnell	ļ						• • • • • • • • • • • • • • • • • • • •			
	Fitzgerald					1					• • • • • • • • • • • • • • • • • • • •
ł	Irrara									******	••••
	Killara			***	<u> </u>	l		•••			
1	Mootwinge			3	3	·		322 0 0	322 0 0	322 0 0	
	Poole	<b> </b>		<b></b>							
	Ranken									********	••••
	Tandora									*** *** * * * * * * * * * * * * * * * *	
	Thoulcannia				,						••••
<b>i</b> .	Tongowoko									•••••	
	Ularara										
•	Werunda			•••						• • • • • • • • • • • • • • • • • • • •	· · · · · · · · · · · · · · · · · · ·
	Woore			I	1			80 o o	80 o o	84 0 0	
	Yancowinna '				•••••			***************************************	•		
	Yangnulgra			******							
	Yantara									,	
	Young			r	ı			50 0 0	50 0 0	75 0 0	
Albert and Warrego	Landsborough									,,,,,,,,,,,,,,,,,,,,,,,,,,,,,,,,,,,,,,,	
Bligh	777			. 8	8			2,501 1 2	2,501 1 2	2,787 16 6	
<b>3</b>	Gowen			7	7			955 0 0	955 0 0	1,418 5 0	
	Leichhardt		15	32	47		301 0 0	6,252 0 0	6,553 0 0	8,281 2 0	
1	Lincoln			I,	7/			24 0 0	24.00	36 0 0	
<u>l</u> .	1	1		-, I	- (					J	

# LAND SALES—continued. No. 158 (continued).—RETURN of LANDS Sold, otherwise than Conditionally, &c.—continued.

Districts	G. with		Lo	ots.			•	Area.		m-4-3 % *	Deposits
Districts.	Counties.	Town.	Suburban.	Country.	Total.	Town.	Suburban.	Country.	Total.	Total Price.	forfeited.
PASTORAL DISTRIC	TS—continued.	No.	No.	No.	No.	a. r. p.	a. r. p.	a. r. p.	a. r. p.	£ s. d.	£ s. d.
Bligh—continued	( DT ·	_		1	1			40 0 0	40 0 0	41 0 0	
8	Gregory			24	24	••••••		5,751 1 0	5,751 1 0	6,415 18 9	************
Bligh and Wellington	Buller			*******				3,73"	373	-74-0 9	***********
Clarence	. Clarence	1 -4	r8	3	115	41 1 0	34 1 26	244 0 2	319 2 28	2,255 I O	7 0 0
***************************************	Richmond	1 2.	21		86	44 2 321	24 3 26 ½	-44 0 -	69 2 19	2,053 6 6	
	Dana	89	20	12	121	42 0 19	83 0 27	1,462 3 0	1,588 o 6	7,976 3 9	************
Clarence and Macleay	Titamom	1	1 1	i e	ľ	, .		185 0 0	185 0 0	231 5 0	**********
Clarence and New England	Oli	•••••		3	3		************	40 0 0	40 0 0	40 0 0	
Omichee and rew England	T)lea			_	1	••••••••	*************			'	**********
	A 1	1		I	_			, , , , , ,		•	**********
Douling	α.•	••••••		I	Ī	• • • • • • • • • • • • • • • • • • • •	***********	41 0 0	41 0 0	51 5 0	•
Darling	Caira	*******		6	6	•••••	••••••	1,855 2 0	1,855 2 0	2,319 7 6	•••••
	Kilfera	••••••		. 2	2		***********	200 0 0	200 0 0	200 0 0	•••••
•	Manara	•••••	•••••	7	7		••••••	958 0 0	.958 0 0	1,012 1 0	*********
	Menindie	••••••		2	2			170 0 0	170 0 0	212 10 0	•••••
	Perry			•••••			•••••			***************************************	•••••
•	Taila			9	9		*************	841 0 0	841 0 0	84100	•••••
	Tara			4	4	• • • • • • • • • • • • • • • • • • • •	***********	770 0 0	770 0 0	780 o o	•••••••
· ·	Wentworth	8		6	14	4 0 3		1,200 0 0	1,204 0 3	1,549 0 0	
	Windeyer			5	5			1,080 0 0	1,080 0 0	1,085 0 0	
Darling and Albert	Livingstone	1									*********
Gwydir	. Benarba			28	28		***********	5,069 2 0	5,069 2 0	6,164 16 3	•••••
	Burnett		]	9	0	***********		954 3 0	954 3 0	1,111 7 6	***************************************
,	Courallie			26	80	27 0 0	*************	5,871 2 0	5,898 2 0	7,260 3 İ	
	7.5		1 1	18	18				2,130 0 0	3,084 18 4	
	1 0 1	1			7		***************************************	, , ,	, 0	1,390 16 3	***********
Gwydir and New England	A	′		7		***********	************	, ,,	, 1, 0	2,448 0 10	••••••
- i	. Arrawatta			14	14			2,157 0 0	, ,,		
Lachlan	Bland			17	112	30 0 44	***********	3,784 2 0	3,814 2 43	6,385 8 7	1 0 0
	Blazland			5	5	*******	· · · · · · · · · · · · · · · · · · ·	1,334 3 0	1,334 3 0	1,334 15 0	
	Bourke			20	59	19 2 0		3,517 2 0	3,537 0 0	4,017 5 10	1 1 3
	Clarendon	72	5	32	109	27 3 36	8 3 17	1,770 3 9	1,807 2 22	5,457 7 2	**********
	Cooper	64		32	96	29 3 31		8,609 2 0	8,639 I 31	10,792 14 6	••••
•	Dowling	7		2	9	3 I 2		582 0 0	585 1 2	1,007 9 8	••••••••••••••••••••••••••••••••••••••
	Forbes	•••••		8	8	••••••		1,190 0 0	1,190 0 0	1,591 5 0	•••••••
	Franklin			8	8	• • • • • • • • • • • • • • • • • • • •		1,929 1 0	1,929 1 0	2,029 10 0	
	Gipps			9	9			2,241 2 20	2,241 2 20	2,808 12 6	•••••
	Harden	. 23	10	9	42	920	118 0 26	471 0 35	598 3 21	1,246 7 9	
	Monteagle	Ĭ Ă	13	9	26	í 1 16	22 I 37½	810 1 12	834 0 251	1,030 13 9	
	Mossgiel		li	15	15			4,067 I O	4,067 1 0	4,715 11 3	•••••••
•	Mouramba,	1 44	11	4	59	22 2 0	73 3 39	730 0 0	826 1 39	1,670 16 0	6 0 6
	Nicholson	•••••		3			73 3 39	890 0 0	890 0 0	971 O O	*********
	Qu	27	1	19	3 46	11 3 39		7,632 3 0	7,644 2 39	, 11,253 1 0	************
•	J *** 1.	1			45		2 0 0		2 0 0	16 0 0	
Lachlan and Murrumbidgee	707		i - I	6	6	************	, i	1,857 3 0		1,958 3 9	**********
T: 1 TO 1 :	1 D 1'	4		-	-	T 0 00			,,	1,895 8 0	
Liverpool Plains	TO111	1	22	5	31	I 3 20	561 0 0		1,142 3 20		•
	Buckland			2	2			56 1 12	56 1 12	21	***********
	Darling	7 .	15	I	23	4 0 0	20 1 10	640 0 0	664 1 10	930 3 6	••••••
·	Denham			4	4		••••	1,072 0 0	1,072 0 0	1,200 0 0	• • • • • • • • • • • • • • • • • • • •
	Jamieson	********		13	13			2,846 2 0	2,846 2 0	3,309 7 6	• • • • • • • • • • • • • • • • • • • •
	Nandewar			57	57			4,200 1 19	4,200 1 19	4,796 11 2	
	Parry		3		ī		100		100	4 19 0	
•	_		l i			1				i	

LAND SALES—continued.

No. 158 (continued).—RETURN of LANDS Sold, otherwise than Conditionally, &c.—continued.

	Districts.	Counti		,	Lo	ots.	·			Area.			Deposits
	Districts.	Counti		Town.	Suburban.	Country.	Total.	Town.	Suburban.	Country.	Total.	Total Price.	forfeited.
CT.	PASTORAL DISTRIC	TS—continued.		No.	No.	No.	No.	a. r. p.	a. r. p.	a. r. p.	a. r. p.	£ s. d.	£ s. d.
596	Liverpool Plains—continued	Pottinger				19	19	1		3,116 3 0	3,116 3 0	3,839 6 9	
73	<del>-</del>	White				7	7			955 1 0	955 1 0	1,265 11 8	***************************************
2	Liverpool Plains and New England	.Inglis		. 27		5	32	13 0 29		346 1 0	359 1 29	1,314 3 11	
	1	Dudley		1		2	2			147 3 0	147 3 0	162 15 0	-
П	-	Raleigh	•••	1	16	l <b></b>	16		40 0 0	]	40 0 0	269 0 0	i .
	Monaro	Auckland	•••		38	1	. 50	4 2 0	701 3 14	60 3 20	767 0 34		••••••
		Beresford	•••	1 =		3 6	7	0 2 0	1	494 0 0	494 2 0	5,759 15 5 621 10 0	
		Cowley					i -			1	1		
		Dampier	•••	1	6	I	38	17 1 24	18 o 6	27 2 20	73 1 20		
		Wallace	•••	-		10	10	1		37 3 30 633 1 0		779 12 11	***********
		Wellesley		. 48	i .	l .	I .	22 2 22		633 1 0		672 17 6	***********
	Murrumbidgee	I TD I		1 -		9	57	<sup>2</sup> 3 3 33		1	1,632 3 33	2,412 6 6	***********
•	Murrumbiagee	Buccleuch	•••	ı		3	3		***************************************	· <u>-</u>	840 0 0	972 0 0	**********
		( O- 3-1)		1.		_	_	***********			48 1 30	60 17 6	
	, ,	D	•••	1 -		9	9			1,220 2 0	1,220 2 0	1,340 10 0	
	}	α11	•••	-6	15	6	32	2, 2 2	217 2 16	1,566 3 0	1,786 3 18	2,433 15 0	• • • • • • • • • • • • • • • • • • • •
		тт	•••		9		33	8 3 3	20 0 33	691 3 32	720 3 28	1,137 15 0	
1		3/61/2 - 31	•••	ı		24	25	0 2 0		1,752 3 17	1,753 1 17	2,184 0 11	
- 1			•••	] -		6	. 31	13 1 23		1,051 2 0	1,064 3 23	1,347 7 0	· · · · · · · · · · · · · · · · · · ·
ļ	•	Selwyn	•••	· ] I	2	16	19	0 1 0	400	1,267 1 30	1,271 2 30	1,784 9 6	
į	,	Townsend	•••		5	. 40	45	••••••	9830	9,222 3 10	9,321 - 2 10	11,134 19 1	
1		Urana	•••	. 11	•••••	49	60	5 2 15	••••	5,144 0 0	5,149 2 15	· 8,077 7 5 5,508 6 8	11 17 6
	•	Wakool				29	29			4,830 0 u	4,830 0 0	5,508 6 8	• • • • • • • • • • • • • • • • • • • •
i		Wynyard	•••	. 20	11	26	57	10 2 33	56 0 12	1,569 3 21	1,636 2 26	2,624 15 3	
	New England	Clarke				1	1			·81 o o	81 0 0.	121 10 0	
1		Gough	•••	. 5	23	7	35	2 1 8	558 2 30	694 2 0	, 1,255 1 38	2,887 17 9	
	4	Hardinge	•••			4	4			325 0 0	7 325 0 0	336 0 0	*******
		Hawes				2	2			138 3 0	138 3 0	173 8 9	*******
		Sandon		. 46	13	16	75	18 I 25½	66 3 7	1,304 0 6	1,389 0 38½	4,084 15 9	• • • • • • • • • • •
	New England and Macleay	Vernon			7	7	14		11 1 14	638 1 30	649 3 4	787 6 6	
	Warrego	Cowper				3	3			670 0 0	670 0 0	680 o o	
		Culgoa	•••										
		Finch		. 53		19	72	26 2 0		7,839 0 0	7,865 2 0	· 8,928 14 0	
	· .	Gunderbooka		1									
		Narran		. 24		3	27	12 0 0		515 0 0	527 0 0	1,578 15 0	**********
	,	Robinson		1		ĭ	4	I 2 0		134 0 0	135 2 0	191 0 0	
	*	Yanda		_						-3+ - +	-33		
	Warrego and Wellington	Canbelego	•••			2	2			230 0 0	230 0 0	230 0 0	
4	Wellington	Ashburnham		1 46	11	17	74	18 0 17½	2I I 4½	1,119 3 24	1,159 1 6	2,171 1 5	
		Clyde	•••	1 .		31	.31			8,953 2 0	8,953 2 0	10,157 12 6	
		Cunningham	•••	1	15	5	.51 51	13 3 17	170 0 38	1,071 0 0	1,255 0 15	2,818 18 . 7	
		Flinders	•••		-3	J	1	13 3 1/		40 0 0	40 0 0	46 0 0	•••••••••••••
		Narromine	•••		2		- 2		12 2 0		12 2 0	•	
		Gordon	•••		1	3	4		2 0 0	138 2 0	140 2 0	37 10 0 173 0 9	*******
		Oxley		6	10	27	173		25 3 20	5,287 1 0	5,380 0 15		
		Kennedy		1	10	-		66 3 35		5,20/ 1 0		16,689 17 0	141 17 6
		•	•••										
	TOTAL, PASTORAL D		***		349	952	2,582	591 3 84	3,307 3 221	159,396 3 1	.163,296 I 31\$	240,781 13 11	168 16 9
i	Total, Settled Dis	TRICTS	•••	. 290	134	70	494	128 1 13½	642 2 12 <del>4</del>	4,388 0 344	5,159 0 20½	16,200 8 10	423
		•							,				<u>`</u>
	General T	OTAL	•••	. I,57I	483	1,022	3,076	720 0 214	3,950 I 354	163,784 3 35 <del>1</del>	168,455 2 121	256,982 2 9	172 19 0
					ι Ι		l	l j			<u> </u>		

#### LAND SALES—continued.

No. 159.—DECENNIAL RETURN of Lands Sold otherwise than conditionally.

		Extent	of Land Sold.		Make I Duigo	Total Amount actually received in the Year, inclusive of
Year.	Town Lots.	Suburban Lots.	Country Lots.	Total.	Total Price.	Conditional Purchases and Interest on same, &c.
	a. r. p.	a. r. p.	a. r. p.	a. r. p.	£ s. d.	£ s. d.
1874	621 2 221	2,089 2 35 <sup>3</sup> 4	700,046 2 33 <del>3</del>	702,758 0 0	735,766 12 0	*1,111,040 19 2
1875	490 2 3112	3,415 0 24½	1,131,368 0 13	1,135,273 3 29	1,171,937 16 3	†1,760,570 9 7
1876	691 o o½	4,358 2 10½	1,868,009 3 113	1,873,059 1 224	1,971,292 8 3	2,513,403 13 0
1877	548 3 14	1,522 2 214	2,148,687 2 361	2,150,759 0 19	2,196,922 4 ·8	2,967,857 2 1
1878	710 0 9½	1,586 2 23 <del>3</del>	1,208,395 3 12½	1,210,692 2 5\frac{3}{4}	1,441,004 3 1	2,076,011 7 1
1879	455 1 191	2,049 0 22 <del>3</del>	474,689 3 13	477,194 1 15	590,368 3 7	1,386,687 I 6
1880	516 3 38½	1,920 2 244	623,674 3 15 <del>3</del>	626,112 1 384	722,732 17 2	1,382,026 3 8
1881	623 0 161	2,769 2 31	1,325,513 3 313	1,328,906 2 39 <sup>1</sup> 4.	1,484,897 10 6	2,483,338 4 3
1882	449 I 10¼	1,645 2 25½	1,027,903 2 391	1,029,998 2 35	1,252,596 15 1	2,455,041 1 5
1883	720 0 213	3,950 I 354	163,784 3 35 <del>1</del>	168,455 2 121	256,982 2 9	1,269,478 19 2

#### CONDITIONAL PURCHASES.

No. 160.—RETURN showing the number of Acres sold conditionally in the Years 1862 to 1883 inclusive, together with the amount realized for deposit, for balance of purchase money, for interest, and the gross amount realized in each Year.

_	Sold (	Conditionally.		Amount realized.		Gross Amount
Year.	Number of Selections.	Area.	For Deposit.	For Balance of Purchase Money.	For Interest.	realized.
1362 to }	45,497	a. r. p. 3,598,978 o 12	£ s. d.	£ s. d.	£ s. d.	£ s. d.
1872 )			33,,,,			
1873	13,417	1,391,719 0 0	347,930 0 0	38,354 0 4	54,402 3 3	440,686 3 7
1874	14.510	1,586,282 0 0	396,570 10 0	43,642 14 6	63,344 8 1	503,557 12 7
1875	14,517	1,756,678 0 0	439,169 11 1	58,647 , 2 10	75,918 14 10	573,735 8 9
1876	12,654	1,984,212 0 0	496,053 8 2	68,834 1 5	99,328 14 8	664,216 4 3
1877	12,009	1,699,816 0 0	424,954 0 0	71,852 15 6	126,657 8 9	623,464 4 3
1878	12,602	1,588,247 3 18	398,728 11 1	*70,835 5 5 -	160,581 1 1	630,144 17 7
1879	7,540	924,136 1 0	232,285 2 9	†124,161 15 i	171,147 17 11	527,594 15 9
1880	8,583	1,147,001 2 39	293,112 17 7	‡155,452 <b>7</b> 0	204,634 2 7	653,199 7 2
1881	14,220	2,329,202 0 15	592,965 16 1	§221,555 18 10	253,356 14 0	1,067,878 8 11
1882	14,607	2,392,219 3 0	621,617 1 11	239,587 13 0	287,526 13 9	1,148,741 8 8
1883	10,725	1,621,947 3 12	424,968 0 10	¶195,590 19 1	310,676 6 7	931,235 6 6
Total	. 180,881	22,020,440 2 16	5,568,099 8 13	1,449,850 12 2	1,997,807 13 6	9,015,767 13 9

#### LANDS GRANTED.

No. 161.—RETURN of Lands set apart for Religious and Public Purposes in the Year 1883.

County.	Place.		o, of Grants der 100 acres.	100	of Grants acres and over.	County.	Place.		o. of der 10			100 a	of Grants acres and over.
		No.	Area.	No.	Area.			No.	A	rea.		No.	A rea.
SETTLED	DISTRICTS.		a. r. p.		]	Other parts of t	he Colony—contd.			r. 1			
Argyle	Collector	1				Cooper	Narrandera	. т			o		
Bathurst	Cowra	I					,qo	1			0		
Camden		1					Whitton	ī			8		
	Woodhill	I				Cunningbam	Condoublin	ī			0	•••	
Cook	Katoomba	1				Dampier	Wapengo	ī	,	0		•••	ļ
	Mount Victoria	- T	I 2 0			Denison	Tocumwall	ı		1		•••	
Cumberland	La Perouse	I				Dudley	Willawarrin	I	2			•••	
0 444.001.444	Parramatia	1			•••	Gough	Inverell	I		_	0	•••	• • • •
	Port Hacking	1			…	Gough	Middle Creek		-	0	- 1	•••	
Durham	Clarence Town	I		1	•••		Shannon Wala	I		0	- 1	••• .	1.
- william	do	I			•••	Gowen	Shannon Vale Timor	1	•		0	•••	
Georgiana	Arthur	I		 		Harden	Cootamundra			0	- 1		
Good grana	Myanga Creek	1				Harden		1		0 2	- 1	•••	
Hunter	Duamani	1				Timesla	Wallendbeen	1		1 1		•••	•••
	Buerami	I				Lincoln	Ballarah	1	2	0		•••	•••
King	Farrington			•••	·		Eschol	1	3	I 2		•••	
Murray	Hill	1	/ 3 3-		···	35 . 1.	Medway	I	2	0	0		
37 /1 1 1 1	Rossi	1			•••	Menindie	Menindie	۱,	0	2	0		
Northumberland.	Newcastle	I				Monteagle	Lower Stony Creek	1	2	0	0		
Phillip	Cooyal Diggings	I					Two-mile	1	2	0	0		
	Rylstone	I		1	186a.	Nandewar	Willowdale	I	I	0	0		•••
~	Wyaldra Creek	1				Narromine	Willandra	1	2	0	0		
St. Vincent	Conjola	1	7 3 18			Oxley	Warren	I	10	0	0		
Wellington	Molong	r	93 2 24			Parry	Spring Creek	I	2	0	0		
	Wellington	1	2 3 11			Richmond	Casino	1	4	0	ן ל		
Westmoreland	Mount Stromboli	1	2 0 0	٠			do	I		3 3			
į				—			Tatham	1	8	r	8 l		
Total, Set	tled Districts	24	213 0 37	1	186a.	Rous	Lismore	1	0	1 3			
				ļ			Tweed River (N'th Arm)		8	2 1			
Other parts of th	ae Colony—					· [	Wardell	I		1			
Ashburnham	Eugowra			I	160a.	Sandon	Black Mountain	1		0	- 1		•••
	Bob's Creek	1			·		Uralla	ī			5		
Baradine	Pilliga	r				Wellesley	Nimmitabel	1		-	5		,
Boyd	Warangesda	1	2 0 0			White	Molly	ī			5		•••
Bland	Balowrie	ī				Wynyard	South Gundagai	Î		3 2	- I		
	Temora	1	5 1 8			J – J , —	Wagga Wagga	I	3	0 3			•••
Buckland	Quirindi	Ī					~~66~ · · · · 66~· · · · · ·		<u> </u>	y 3!		···	
Caira				и	1464a.	Total of Grant	ts under 100 acres	50	217	2 2	2 -		78040
	Paika	1	2 0 0			Total of Grant	ts 100 acres and over		1824			3	1824a.
Clarence		1				TOULUL OI GIAII	200 acres and over	3	1024	0 (	1		
	Ulmarra	1	68 3 36		1 }	Total of C	Frants		0.7.0.2		-		
Clarendon		1	2 0 0			Settled Districts-	A I COLLING	53	2135	2 2	٦		***
	Junee Reefs	1	2 0 0			Total of Grant	s under 100 acres		213		- -		
, [	Oura	I	2 0 0			Total of Grant	is 100 acres and over	24					•••
<i>'</i>	Wantiool	1	2 0 0			TOTAL OF CLAIM	2 100 acres and over	1	100	0 (	۱ ر		***
Clarke	Ben Lomond	1	2 0 0		•••	motal of C	1 manta				_ _		
CIRIAG	Chandler					TOTAL OF C	rants	25	399	0 3	7	•••	• • •
Cooper		1	2 0 0			· m.	OTAL				_ -		
Cooper	Narrandera	••••	******	I	200a.	T	JTAL	78	2534	32	5	•••	
- 1	, ,			j l	1	1		- 1			1	- 1	

#### LANDS ALIENATED AND UNALIENATED.

No. 162.—RETURN showing the areas Alienated and Unalienated in each of the following Counties, which comprise the Old Settled Districts of New South Wales, now First-class Settled Districts, on the 31st December, 1883.

. Co	ounties	s (which	comprise t	the Old	l Settled	District	s of New	South 1	Wales).			Area Alienated.	Area Unalienated.
		····	•					<del></del>		,		Acres.	Acres.
Argyle	• • •	•••		•••	•••	•••	•••	•••	•••	•••	•••	443,832	805,448
Bathurst	• • •				•••	•••		•••	•••	•••		528,212	662,188
Bligh	•••	•••	•••	• • •		•••	• • •	• • •	•••			282,538	794,582
Brisbane			•••		•••	•••	***		• • •	•••		476,669	1,023,651
Camden		•••			•••	•••					•••	464,987	1,015,333
Cook						•••	•••			•••	•••	180,478	869,682
Cumberland												501,394	413,486
Durham					•••		•••	•••	• • •	•••		919,811	435,389
Georgiana			•••		•••	•••						441,825	789,695
Gloucester					•••							745,656	1,148,744
Hunter					•••	• • •						89,100	1,226,740
King							·					178,669	961,331
Macquarie						• • •		:				188,970	1,336,790
Murray												429,983	1,007,257
Northumberla	nd	•••			• • •	•••						508,017	991,623
Phillip			•••			•••	•••		•••			150,492	884,558
Roxburgh					•••							199,790	772,370
St. Vincent						•••		•••				358,518	1,375,242
Wellington			•••				•••					242,486	817,514
Westmoreland			***	•••	•••			•••				115,173	1,144,427
							-						
	•		Total									7,446,600	18,476,050

#### LANDS—continued.

#### LANDS ALIENATED AND UNALIENATED.

No. 163.—RETURN showing the areas Alienated and Unalienated in each County in the remaining portion of New South Wales, on 31st December, 1883.

(Comprising of	Coun the r the C	ties emaining olony).	g portion		Arca Alienated.	Area - Unalienated.	(Comprising of	Counti- the ren the Col	nainin	g portio	n	Area Alienated.	Area Unalienate
					Acres.	Acres.						Acres.	Acres.
rrawatta					105,888	1,245,792				•••		7,621	1,060,219
shburnhan			• • •	•••	74,168	1,431,112		•••	•••	•••	• • • •	15,727	1,018,51
	•••	•••	•••	•••	82,305	1,185,055	Killara Landsboroug	 h	•••	•••	:::	2,180 2,297	1,697,66
aradine arrona		•••			33.718	1,307,722 1,361,020	Leichbardt					166,400	1,953,27
enarba			•••		96,081	-1,613.919						50,626	1,319,61
eresford	•••				61,980	.839,140	Livingstone		•••	•••	•••	5,149	2,339,81
land	•••				167,195	1,420,005		• • •	•••	•••	•••	14,062	2,541,45
laxland	•••	•••	•••	•••	33,201	2,534,479				•••		2,500 <sup>,</sup> 161,483	1,513,02
ooroondarr ourke	a.		•••		455 133,738	1,455.545 1,084,822		• • •		•••		61,714	729,39 822,76
oyd					514,664	427,416	Mootwinge		•••			1,072	2,190,28
					34,292	805,388	Mossgiel			• • •		48,263	2,601,33
luckland		•••		• • • •	401,776	654,124	Mouramba		• • •	• • •	•••	2,929	1,506,19
uller	•••	• • •	• • •	• • • •	6,462	900,618		• • •	•••	•••	•••	79,266	1,129,04
urnett adell	•••		•••	•••	165,524	1,122,476 280,887		•••	•••			104,979 68,855	724,36 688,90
adell aira	•••	•••			282,313 313.590	1,268,490		•••				20,210	2,283,79
		••••			4,614	1,531,386	// ·		,			23,041	1,129,23
					12,238	929,842	Nicholson				•••	178,068	1,161,45
larence	• • •				76,313	763,127	11	• • •	•••	•••		54,318	707,28
	• • •		•••		187,047	750,353		• • •	• • •	•••	•••	379,234	402,12
live	•••	•••	• • •	•••	20.937 56,153	972,343 1,817,767	ll 35 3"				•••	15,713	1,807,00
lyde ooper					424,954	1,367,046	II					409,299	1,249,58
ourallie					254,286	1,013,214	11	•••				3,726	988,55
owley					20,191	717,089		•••				3,212	2,526,96
owper	•••	• • • •			4,609	2,412,031	ll		•••	•••	••••	59,234	637,08
ulgoa	•••	•••	• • •	•••	1,060	1,524,700	il ⊶	•••	•••			2,768 136,652	1,945,23
unninghan Iampier	ı	•••	•••	• • •	105,105 31,707	1,362,415 982,353	الیہ ۔		•••		:::	174,707	716,17
arling		• • • •			64,137	857,463	Selwyn			•••		45,101	1,122,25
elalah		•••	•••		40	1,320,920	II ~		• • •			139,296	1,447,90
enbam)				• • •	51,088	775.752	Sturt	•••	• • •	•••		559,303	437,17
enison.	•••	• • •	. •••	• • • •	173,738	626,262		•••	•••	•••		32,523	1,646,83
Oowling Orake	•••	• • •	•••	• • • •	39,689 68,648	1,295,671	DD	•••		••••	:::]	24,068	1,331,20
Drake Dudley	•••	• • •		• • • •	22,883	842,712 954,117	Thoulcannia			•••		40	011,32
Evelyn					41	2,210,559	Tongowoko					*********	1,658,88
wenmar					55,870	1,152,130			•••	•••	•••	1,289,990	819,45
arnell	<i>,</i>		•••	•••		2,121,920	Ularara	•••	•••	• • •	•••	i,013,681	.1,239,04
inch	•••	•••	•••		61,287 · 220	2,580,633	II	•••				94,523	747,59 942,78
Pitzgerald Pitzrov	•••				. 14,561	825,119	Wakool					785,689	1,047,27
linders					12,086	1,879,114	Waljeers			•••		146,173	1,126,14
`orbes		•••			48,491	842,399	Wallace -				•	55,484	1,306,43
ranklin	• • •			•••	137,777	760,783	Waradgery		•••	•••	•••	512,968	1,323,10
ipps	• • •	•••	•••	•••	177,635	1,396,125	Wellesley Wentworth	•••	• • •	•••	•••	136,619 51,237	805,46 2,181,08
lordon . lough	•••		,	•••	43,893 142,114	887,947 1,058,486	II		•••	•••	•••	51,237	1,914,88
rougn Foulburn					151,710	728,930	White			•••	•••	8,425	1,261,3
łowen	• • •				71,167	1,047,553	Windeyer	•••		•••	•••	16,952	1,959,36
regory	•••	•••	•••	•••	233,658	1,926,982		• • •	•••	***	•••	200	1,725,76
fresham		•••	•••	•••	7,532	760,468	Wynyard Yancowinna	•••	• • • •	•••	•••	120,740 2,053	995,42 1,605,62
fundabook: Larden					553 149,844	1,504,727 860,636	11	/	•••	•••		3,992	2,027,70
Iardinge		•••		•••	43,054	1,021,906	Yangnulgra			•••		2,311	1,799,93
Iawes -	•••				30,173	993,827	Yantara	•••		•••		190	2,078,53
Iume	• • •	•••	•••	•••	377,632	574,698	Young	•••	•••	•••	•	4,470	1,756,8
nglis	•••	•••	•••	. • •	44,515	447,005					}		
rrara amieson		•••		•••	40 99,241	1,277,759	ľ	Total				13,331,223	156,628,27

LANDS—continued.

No. 164.—Return showing the Area alienated in virtue of Volunteer Land Orders, from 1870 to 1883 inclusive.

										•		•			Year in	which the	certificate is	sued.					
L	and Dis	trict.			Co	ounty.			1870.	1871.	1872.	1873.	1874.	1875.	1876.	1877.	1878.	1879.	1880.	1881.	1882.	1883.	Area in Acres
					,				acres.	acres.	acres.	acres.	acres.	acres.	acres.	acres.	acres.	acres.	acres.	acres.	acres.	acres.	acres.
Albury	•••			•••	Hume		•••		•••••	150		1,300	1,550	300	50	50	50		,		:		3,450
					Selwyn	•••						50											50
				'	Goulburn				••••			150	300	150				50	100				750
					Urana			•••					. 50							<b>,</b>			50
Armidale	•••	•••		•••	Clarke		•••				!		}				200		ļ <b>.</b>		ļ	·	200
		•		• • • •	Fitzroy	•••	•••			·			\ \				50						50
					Inglis				•••••									50	150				200
					Hardinge	•••										100		50					150
					Sandon			<b>;··</b>	50	100													150
Balranald					Caira			•••			i		1 -		50	50	150	150		100			500
L all allalu	•••	•••	•••	•••	Taila	•••	•••	•••	•••••			•••••			1	1	100	150	1		į.		250
Bathurst					Goorgions	•••	•••	•••			••••		••••	•••••		******	i	1 '		•••••	•••••		50
Dadaurst	•••	•••	•••	•••	Georgiana	•••	• • •	•••	*****		******	•••••					50			•••••		•••••	
				-	Roxburgh Bathurst	• • •	•••	•••		50	•••••	•••••	•••••	•••••	•••••				100	•••••		•••••	50
TD						•••	•••	•••	*****			• •••••	••••		******	-50				• • • • • • • • • • • • • • • • • • • •			150
Bega	•••	•••	•••	• • •	Dampier	•••	•••	. • • •	•••••			,				• • • • • • • • • • • • • • • • • • • •		50		•		•••••	50
				`	Auckland	•••	•••	•••		150				•••••		******		•••••				ž	150
Berrima	•••	•••	• • •	•••	Camden		• • •	•••	•••••	••••···		50	100			50	50		50	450	50		800
Bingara	• • •	•••	• • •	• • •		• • •	• • •	•••		l		•••••		• • • • • • • • • • • • • • • • • • • •	• • • • • • • • • • • • • • • • • • • •	100	50	50	50				250
Bombala	•••	•••	•••	• • •	Wellesle <del>y</del>	• • •	• • •	•••			••••		,		100	••••	200	200	50	50		•••••	600
Boorowa	•••	•••	•••	·	Harden	•••	••	• • •	*****	.50					300	'50	*****	•••••				••••	400
					King	• • •	• • •						<b></b>					50	••••			• • • • • •	50
Bourke	•••	•••		•••	Clyde	• • •		•••						••••			100	200					300
					Cowper	• • •	•••					••••						• · · • • •	50				50
Braidwood		•••		•••	St. Vincent				150	100	50				50								350
					Murray			• • • • • • • • • • • • • • • • • • • •			50												50
Brewarrina		•••	• • • •		Clyde								1							50		*****	50
					Narran					l		l					<b>.</b>	50					50
Brisbane Wat	ter (G	osford)			Northumber	rland				l <b></b>								550	100	150			800
Camden	•••				Westmorela		•••	•••					50		50								100
Carcoar	•••	•••		•••	d	•••		•••											100		·		100
Cassilis		·	•••	• • • • • • • • • • • • • • • • • • • •	Bligh	•••		•••	250	1,000	200	1,300	500	1,600	1,900	600	100	200	200	. 50			7,900
Caobilib	•••	•••	•••		Brisbane	•••	•	• •••	400				, ,,,,,,	200	150	350	50		100				1,250
Cooma					Beresford	•••			•	300	200	400	100	200	50	330	100		100				1,450
	•••	•••	•	••••	Wallace			•••		50	100	50	50	i	1 -	F	i						250
Coonabarabra	n				Napier	•••	•••	•••	•••••	-		_	50		•••••	• • • • • • • • • • • • • • • • • • • •			l l				150
COOHAGATAGIA	<b>3</b> 11	•••	•••	•••	Gowen	•••	•••	•••	*****	•••••	• • • • • • • • • • • • • • • • • • • •	******		50	• • • • • •	•••••	7	50		1		1	200
					Leichhardt	•••	•••	•••		•••••		•••••	150			******			50			******	100
Jaanamble					Ewenmar	•••	•••	•••	•••••		50		50	******	******		••••		200	250	•••••	******	450
Coonamble	•••	•••	• • •	• • • •		•••	•••	•••		••••		******	••••		••••				1	250		******	
	1					•••	•••	•••	• • • • • •		•••••	•••••			•••••	50		50	350	• • • • • • • • • • • • • • • • • • • •			450
α -					Gowen	•••	•••	•••	• • • • • •					******	•••••	50	*****			······		•••••	50
Cowra	•••	•••	•••	•••	Forbes	•••	•••	•••	•••••	!		!	50	} ·····	50		•••••	50		! ••••••			150
n 11 ·				٠.,	Bathurst	•••	•••	•••	•••••	• • • • • • • • • • • • • • • • • • • •		******		******		•••		50				•••••	50
Deniliquin	•••	•••	•••	•••	Townsend	•••		•••		•••••		950	4,350	150	2,000	450	500	50	150	50		•••••	8,650
					Wakool	•••		••••	• • • • • • • • • • • • • • • • • • • •				300		550	50							900
•					Cadell	•••	•••	••••	•••••			· · · • • •	300		50	1	•		100	*****			450
					Urana	<i>:</i>	•••					1,000	50									<b></b>	1,050

LANDS—continued.

No. 164 (continued).—Return showing the Area alienated in virtue of Volunteer Land Orders—continued.

														Year in w	hich the Ce	ertificate issu	ued.					
I	and Dis	tricts			Counti	es.		1870.	1871.	1872.	1873.	1874.	1875.	1876.	1877.	1878.	1879.	1880.	1881.	1882.	1883.	Area in Acres.
					,			acres.	acres.	acres.	acres.	acres.	acres.	acres.	acres.	acres.	acres.	acres.	acres.	acres.	acres.	acres.
Dubbo					Canbelego										50			250				300
Dubbo	•••	•••	•••	• • • • •	Gregory							400		50	100		750	850				2,150
					Ewenmar		•••	l		ł	50			50	150	1,150	250	200	100	ļ		1,950
					Narromine		•••	ĺ			100	200	900	150	·	200	50	50	500			2,150
					Leichhardt			1				••••	100				50					150
					7 1 .	• • •										50	l					50
					α3		•••				50							1	<b>.</b>			50
m 1					Cunningham	•••	•••			•••••		150	750	450	100	50	150	800				2,450
Forbes	•••	•••	•••	• • •	17 1	•••	•••	•••••		•••••			400	150				l	·	l		550
						•••	• • • •	• • • • • • • • • • • • • • • • • • • •				1,150	700	400	100	950	100		50			4,050
	•				Gipps	•••				50	550	50	1 .	50		1						100
					Ashburnham	•••	• • •			•••••	•••••	1 -	•••••		• • • • • • • • • • • • • • • • • • • •	******	1					150
					Forbes		•••	•••••		•••••		150	100	7.50	250	350	50		50			1,200
Glen Innes	• • •	• • •	•••	• • •	Gough	•••		•••••	50		•••••	i	i	150	350		l	l .				200
		•			Gresham	•••	•••		}				•••••	50	200	150	•••••		i			300
					Drake	•••	<b>'</b>			•••••				100	1		700	•••••	******	i		100
					Clarke	• • •	•••			•••••							100		******		1	1
Foulburn					Argyle	••• ,		200	50	• • • • • •		50	300	150	• • • • • • • • • • • • • • • • • • • •	250	150					1,150
•.					Georgiana	• • •		150		• • • • •		•••••					50		· • • • • • • • • • • • • • • • • • • •			
Frafton				• • •	Drake			50	400	•••••	•••••	100	150	200	100		,	50			•••••	1,050
					Fitzroy	• • •	• • •	••••			50			100	50	••••	50				•••••	250
					Clarence	•••	• • •			•••						50	*****	•••••				50
Grenfell			***	•••	Bland		•••										50		•••••			50
Fundagai					Clarendon				150					• • • • • •	•••••			250	100			500
					Harden		• • • •			••••			•••				50				••••	50
					Wynyard					••••						50	50	50				150
					Buccleuch	•••				100							• • • • • • • • • • • • • • • • • • • •					100
Gunnedah					Pottinger	•••							50	150		100	50.	300	50			700
o anne ann			,		Buckland										100	500	200	200			••••	1,000
					Nandewar		• • • • • • • • • • • • • • • • • • • •	l	1					•••		50		150				200
					Gowen		•••		1			1						50				50
Gunning					King											100	50					150
т: О	:	•••	•••	•••	Sturt	•••				100				100		100			50			350
нау	•••	•••	•••	•••	Boyd	•••				150		250	700	1,400	1	500	450	250				3,700
					777 . 3			1,400			250、	100	750	50		400	250	450		50		3,700
					Blaxland			-,400				1	, , , , ,				50					50
					m	•••							150	50	50							250
					337 1			•••••		t				400	250	150		100				900
						•••	•••							250	300	250	100					900
					G	•••	•••	•••••		l .	150		200		50							400
					3T' 1 1	••• ,	•••		••••	•••••	1			l	1		50					50
					(T) -1	•••	•••	•••••	ļ	•••••		• • • • • • • • • • • • • • • • • • • •				50						50
					Taila	•••	•••	•••••		•••••		450		200	600		100	100	500			2,550
Hartley		• • •	• • •	• • •	Cook	•••.	•••	••••				450	250		1	350		!		ì	l	
Inverell	• • •			• • •	Gough	•••	•••		50	100	150	200	50	• • • • • • • • • • • • • • • • • • • •	50	150			******	•••••	••••	750 200
					Hardinge	•••	•••			• • • • • • • • • • • • • • • • • • • •	200	•••••	•••••		••••		• • • • • • • • • • • • • • • • • • • •					50
					Arrawatta			1			50			1			*****	1	1		*****	1 50

LANDS—continued.

No. 164 (continued).—Return showing the Area alienated in virtue of Volunteer Land Orders—continued.

						•									Year in	which the C	Certificate is	sued.					
. La	and Dist	rict.			Co	unty.			1870.	1871.	1872.	1873.	1874.	1875.	1876.	1877.	1878.	1879.	1880.	1881.	1882.	1883.	Area in Acre
<u> </u>			<del>. · · · · · · · · · · · · · · · · · · ·</del>					Ĩ	acres.	acres.	acres.	acres.	acres.	acres.	acres.	acres.	acres.	acres.	acres.	acres.	acres.	acres.	acres.
Macleay River	r (Wes	t K.emi	osey)		Macquarie				•••••	•••••							50					ļ	50
•	•	•	,		Dudley		• • •			50		150					• • • • • • • • • • • • • • • • • • • •		50				250
Mitchell (Wile	cannia)	1	<b></b>		Young	•••	•••	•••									50						50
Moama	′		′		Cadell								4,100	400	150			l	550	50		• • • • • • •	5,250
				- 1	Townsend									50								•••	50
Molong					Wellington								50	,				· · · · · •	••••		-,		50
				- 1	Ashburnham	L			•••									50			••••		. 50
					Gordon			• • •						100	[	50	50	50	100				350
Moree			•••		C414									,						50			50
					TD	•••		•••				l							·	50			50
•				- 1	O 111														150	50			200
Mudgee					T01 '1'			•••	50	50		550			150	100	250	150					1,300
ruugeo	•••		• • •	• • • • • • • • • • • • • • • • • • • •	Wellington	•••		1	-	_			l	i			150	-5-	50				200
Aurrurundi									•••••	1,450		f .	50	150	100	1.	l	1				•••••	1,900
Murrurunui	•••	•••	• • •	• • • • •	70 . 1	•••	•••		•••••			150	_	-	200	100			1		ľ		300
					70 11 3	•••	• • •							•••••	,	,		*****	•••••	50	••••		1,350
				į	TO 1	• • •	•••	••••	450	300					100		450				•••••		
Ausclebrook	•••	•••	• • •	• • • •		• • •	• • • •		200	200	100	100	300	150	200	150	50	•		• • • • • •	•••••		1,450
				i		• • •	• • •	•••}	•••••	•••••	•	•••••		• • • • • • • • • • • • • • • • • • • •	100	50.		• • • • • • • • • • • • • • • • • • • •	100		•		250
	*			i		• • •		••••			• • • • • • • • • • • • • • • • • • • •		50	•••••	650	50			•••••		•••••	•••••	750
Varrabri		•••	• • •	• • • •		• • •	•••	إا	•••	50		700	200	50	50		550	350	200	150	50		2,350
				- 1		• • •	•••				50	450		50	••	•••••		50	••••	•••••		•••	600
				- 1	Baradine						••••		••••			•••••		•••••	•••••	50	• • • • • •	•••••	50
				1			• • •							•		•••••	50	• • • • • •				• • • • • •	50
Varrandera				]	Cooper											600	300	250	350				1,500
				- 1	Mitchell		•••									150		•••••	100		•••••	••••	250
				ĺ	Boyd								<i>.</i>				100	150	300	100		•••••	. 650
Vewcastle					Northumberl	and							<b></b>					50		350			400
Orange					D-41				50				( 										50
Paterson		•••			D1	•••							· · · · · ·	100	150								250
atricks Plain					Doubles	···			350		100	100	50	200	550		200	200					1,750
	~	•••	•••		TT4	•••				50		50			,,,,,						•••		100
Parramatta		•			Cumberland														100				100
Penrith		٠	•••		α 1	• • •										500	2,000	1,100	350	550	200	•••••	. 4,700
Port Stephens		•••	• • • •		Q1			•••							50					550		•••••	50
			•••		3.6	• • •	•••			200	· • • • • • • • • • • • • • • • • • • •		`••••	100	_	•••••		200	•••••		•••••		1,150
(ueunbeyan	•••	•••	• • • •	••••	0-1	•••	• • •	•••	550		•••••	50	•••••		•••••		. 50		•••••	•••••	••	******	
or.1	(C:	· · · · · ·			D	• • •	•••	••••				******	•••••			50		* = 0	****	•••••	•	•••••	50
Richmond Riv	rer (Ua:	sino)	•••	•••		• • •	. •••		50	500	50	100		50	50	50	200	150	100	•••••			1,300
						•••	•••		•••••	100	•••••	50	200	400	500	350	2,150	500	100	•••••		•••••	4,350
				ŀ		• • •	•••	•••	•••••	250	450	50		200	600	650	150	100	:	*		•••••	2,450
						• • •	•••	•••	•		•••••	•••••	•••••		150	•••••	•••••	•••••		• • • • • • •		•••••	150
Rylstone	• • •				Philip	• • •		••••	50		• • • • • • • • • • • • • • • • • • • •	250	50	650	150	i	300	50					1,500
							•••		300							•	{					•••,•••	300
cone		•••	•••		Brisbane		• • •			100	50	550	200	200	400	200	50	100				···················	1,850
					Durham								100					50	,				150

No. 164 (continued).—Return showing the Area alienated in virtue of Volunteer Land Orders—continued.

LANDS—continued.

· · · · · · · · · · · · · · · · · · ·	and Di	9011CF*																				
					Count	у.		1870.	1871.	1872.	1373.	1874.	1875.	1876.	1877.	1878.	1879.	1880.	1881.	1882.	1883.	Area in Acr
	·					-		acres.	acres.	acres.	acres.	acres.	acres.	acres.	acres.	acres.	acres.	acres.	acres.	acres.	acres.	acres.
hoalhaven					St. Vincent						50.	50	50	, , , , , , , , , , , , , , , , , , ,					ł			150
amworth		•••			D-44:	•••	•••	250	400	550	1,500	600	850			i					••••	4,150
. WILL WOLL OIL	•••	•••	•••	• • • • • • • • • • • • • • • • • • • •	NT I	•••	•••	650	150	400	100		50				•••••	••••	******			
			•		TD 1.1 3	•••	•••		•	-	1	100		••••	•••€••	•••••	200				• • • • • • • • • • • • • • • • • • • •	1,350
		•		ĺ	D	•••	•••	50	500	····	350	50	50				į.	50		1		1,300
				1	Daulia	•••	• • • •	*****	450	50	•••••	1	•••••	50	50		50	50	50		•••••	1
enterfield				. }	A	•••	• • • •	50		******		400			• • • • • • • • • • • • • • • • • • • •	••••				· ····		50
emerneiu	•••	•••	•••	• • • •	Arrawatta	•••	•••		•••••	••••	• • • • • •	400	•••••	••••	•••••	•••••	••••	7.50	•••	••••		400
Tuoma				-	Gough	•••	• • • •				******						400	150	600			150
Jrana	•••	•••	•••	••••	Urana	•••	•••			• • • • • •		*****	. 100	3,900	3,300	1,150	400	1,350	600	100		10,900
				i	Boyd	•••	•••	••••			•••••		50,	•••••	•••••		•••••		•••••			50
					Hume	• • •	• • •			50	•••••		<b>·</b>	100	••••		•••••	50	•••••	******		200
				ŀ	Wynyard	• • •	•••	•••••	•••••		••••		•••••	100	•••••	••••	1		•••••			100
Vagga Waggs	a	•••	•••	•••	Wynyard		•••	50	350	800	1,400	1,550	750	450	100	350	350	200	100	•••••		6,450
					Urana	•••	•••	200	850	450	500	850	250	50	50	******	•••••					3,200
					Clarendon		• • •	•••••	•••••	• • • • • •	100	•••••			• • • • • • • • • • • • • • • • • • • •	••••		•••	•••••	•••••	•••••	100
				- 1	Mitchell	•••	• • • •	250		•••••	50	350	50	800	•••••	• • • • • • • • • • • • • • • • • • • •				••••		1,500
					Cooper	•••	• • • •	•••••			50		••••	•••••		••••						50
				,	Bourke	•••	• • • •	•••••			••••	•••••	••••			•••••		50		•••••		50
				- 1	Hume	•••			•••••	50		•••••		•••••						•••••	*****	50
Valcha	•••	•••	•••	•••	Vernon				•••••					•••••			950	650			`	1,600
Walgett	•••		• • •		Narran				••••	••••							100		•••••			100
				1	Finch	•••			·			50	150	200			250	150				800
2				1	Benarba	• • •							<b></b>		••••		• • • • • • • • • • • • • • • • • • • •	150				150
Varialda	•••	•••		•••	Courallie				•••••			1,400	50	150	100	550	300	400				2,950
					Burnett					***	500	25C	250		250	150	200	400	50		*** ***	2,050
•					Benarba								250	300	100	300	100	250		<b></b>		1,300
					Stapylton				• • • • • • • • • • • • • • • • • • • •	100				50		100		50				300
					Arrawatta		• • • •	250	100		100	150	200			******	100	100				1,000
					Murchison			150	250	150	1,000				150							1,700
Vellington		***	•••	.:.	Gordon							· · · · · ·		50						••••		50
		•		]	Bligh											100	100					200
Ventworth					Taila												100	50				150
					Tara	•••												50			•••••	50
					Wentworth													50				50
Vindsor					Cook	•••			•••••	••••						50						. 50
	•••	•••	•••		Cumberland	•••			••••								50					50
oung					Monteagle				•••••		1	300	50	50								400
omp	•••	•••	•••	• • • •	TT3	•••	)	50		150							1	l.				200
	•				narden	•••	•••	30	·····									******				250
					Total			6,650	9,000	4,700	15,850	22,800	14,200	20,550	11,750	17,600	12,050	12,900	4,800			153,200

# REVENUE FROM LANDS AND GOLD FIELDS.

No. 165.—RETURN showing the amount of Revenue derived from Lands and Gold Fields in the Colony of New South Wales in the Year 1883, under the Lands Alienation Act of 1861.

Description.	No. of Lots.	Area S	old.	Average price per acre.	Total Amour of Sales.	at .	Amount rec	eived.	Balar remaining	
Sold at Auction { Town Suburban Country Improved lots sold to owners of im-	1,427 <b>42</b> 0 226	a. 675 3,800 25,825	r. p. o 14 3 24 2 234	£ s. d. 50 13 14 5 14 6 1 11 10	34,193 11 21,766 8	1.	£ 74,549	s. 9		s. d
provements	658 30 67	103,774 5 611	I 19 <sup>1</sup> / <sub>4</sub> I 12 <sup>1</sup> / <sub>4</sub> 2 32	1 2 6 254 12 10½ 1 13 3	1,017 7	ŏ 3	116,690 1,356 1,017	7 7	5 6 3	
Rescission of reservation from water frontage Selected after auction Provisional pre-emptive rights Sold conditionally	10 209 23 10,725	38 5 31,380 2,338 1,621,947	2 18 <sup>3</sup> / <sub>4</sub> 0 22 <sup>1</sup> / <sub>2</sub> 3 19 0 0 3 12	2 18 8  126 12 3½  1 3 10½  1 0 11½  1 0 0	650 17 37,479 0	9	650 37,47.9 2,446 424,068	17 0 8	5 9 - 9 101,196,979	15 8
GENEBAL TOTAL	13,801		1 241		1,878,929 19		659,271		01,219,658	
Balances received on Conditional Purch	nases		•••				195,590 310,676	19 6	7	
		TOTAL AN	соинт Н	RECEIVED		£	1,165,538	16	8	
UNDER	THE '	CROWN	LAND	S OCCUPATI	ION ACT O	F 186	ı."			
Number.						Es	timated are		Rent and Assess receive	ment
4,329 Pastoral Leases in Second-cla	ss Distr	icts .		•	'	i	quare miles 200,008		£ 264,173	s. d.
21,626 Annual Leases		••• •			• ••• •		29,312		60,955	
25,955				TOTAL					325,128	τ6 <b>8</b>
				LOIRD	•••	1	229,320		325,120	
	U	NDER TH	E "GO	LD FIELDS		1	229,320		325,120	
Leases for Mining purposes other than	·	NDER TH	E_"GO						£ 8,221	s. d.
Auriferous Leases Miners' Rights	Gold 		E_"GO						£ 8,221 2,640 4,560	s. d. 4 5 3 0
Auriferous Leases	Gold 			LD FIELDS	ACT."				£ 8,221 2,640 4,560 7,84 1,573	s. d. 4 5 3 0 0 0 5 0 0 15 0
Auriferous Leases	Gold 			LD FIELDS	ACT."				£ 8,221 2,640 4,560 784 1,573 1,342	s. d. 4 5 3 0 0 0 5 0 0 15 0 0 11 9
Auriferous Leases	Gold 			LD FIELDS	ACT."				£ 8,221 2,640 4,560 7,84 1,573	s. d. 4 5 3 0 0 0 5 0 0 15 0 0 11 9
Auriferous Leases	Gold 			LD FIELDS	ACT."				£ 8,221 2,640 4,560 784 1,573 1,342	s. d. 4 5 3 0 0 0 5 0 0 15 0 0 11 9
Auriferous Leases Miners' Rights  Miners' Rights  Susiness Licenses  Mineral Licenses  Fees for Escort and conveyance of Gol  Forfeited Deposits  Forfeited Deposits	Gold d, &c.			··· ··· ··· ··· ··· ··· ··· ··· ··· ··	ACT."				£ 8,221 2,640 4,560 7,84 1,573 1,342 19,121	s. d. 4 5 3 0 0 0 0 5 0 0 15 0 0 11 9 11 9 2 s. d. 11 9 0
Auriferous Leases	Gold d, &c.	MI		··· ··· ··· ··· ··· ··· ··· ··· ··· ··	ACT."			   £	£ 8,221 2,640 4,560 ,784 1,573 1,342 19,121 £ 172 9,886 477	s. d. 4 5 3 0 0 0 5 0 0 15 0 0 15 0 17 9 2 s. d. 19 0 0 2 0
Auriferous Leases Miners' Rights Business Licenses Mineral Licenses  Fees for Escort and conveyance of Gol  Forfeited Deposits Licenses to cut Timber Quit Rents Fees on Transfers Fees on Deeds	Gold d, &c.			··· ··· ··· ··· ··· ··· ··· ··· ··· ··	ACT."				£ 8,221 2,640 4,560 ,784 1,573 1,342 19,121 £,172 9,886	s. d. 4 5 3 0 0 0 0 5 0 0 11 9 2 s. d. 19 0 0 2 0 0 10 0
Auriferous Leases Miners' Rights Business Licenses Mineral Licenses Mineral Licenses Fees for Escort and conveyance of Gol  Forfeited Deposits Licenses to cut Timber Quit Rents Fees on Transfers	Gold d, &c.	MI		ANEOUS	ACT."			£	£ 8,221 2,640 4,560 784 1,573 1,342 19,121  £ 172 9,886 477 1,053 3,957 13,759	s. d. 4 5 3 0 0 0 0 15 0 0 15 0 0 15 0 0 15 0 0 15 0 0 15 0 0 15 0 0 15 0 0 15 0 0 15 0 0 0 15 0 0 0 0
Auriferous Leases Miners' Rights Business Licenses Mineral Licenses  Fees for Escort and conveyance of Gol  Forfeited Deposits Licenses to cut Timber Quit Rents Fees on Transfers Fees on Deeds	Gold d, &c.	MI		ANEOUS	ACT."			£	£ 8,221 2,640 4,560 784 1,573 1,342 19,121 £,172 9,886 477 1,053 3,957	s. d. 4 5 3 0 0 0 0 15 0 0 15 0 0 15 0 0 15 0 0 15 0 0 15 0 0 15 0 0 15 0 0 15 0 0 15 0 0 0 15 0 0 0 0
Auriferous Leases Miners' Rights Business Licenses Mineral Licenses  Fees for Escort and conveyance of Gol  Forfeited Deposits Licenses to cut Timber Quit Rents Fees on Transfers Fees on Deeds	Gold d, &c.	MI	SCELL	ANEOUS	ACT."			£	£ 8,221 2,640 4,560 784 1,573 1,342 19,121  £ 172 9,886 477 1,053 3,957 13,759	s. d. 4 5 3 0 0 0 0 15 0 0 15 0 0 15 0 0 15 0 0 15 0 0 15 0 0 15 0 0 15 0 0 15 0 0 15 0 0 0 15 0 0 0 0
Forfeited Deposits Licenses to cut Timber Quit Rents Fees on Transfers Fees on Deeds Sundry Collections  Under Lands Alien Total Receipts Under Lands Alien	Gold d, &c.	MI	SCELL	ANEOUS.	ACT."			£	£ 8,221 2,640 4,560 784 1,573 1,342 19,121  £ 172 9,886 477 1,053 3,957 13,759	s. d. 4 5 3 0 0 0 0 15 0 0 15 0 0 17 0 0 0 0
Auriferous Leases Miners' Rights Business Licenses Mineral Licenses Mineral Licenses  Fees for Escort and conveyance of Gol  Forfeited Deposits Licenses to cut Timber Quit Rents Fees on Transfers Fees on Deeds Sundry Collections  Under Lands Alien Occup Gold Miscellaneous	Gold d, &c.	MI   MI  REC	SCELL	ANEOUS.	ACT."			£	£ 8,221 2,640 4,560 784 1,573 1,342  19,121  £ 172 9,886 477 1,053 3,957 13,759 29,306  £ 1,165,538 325,128 19,121	s. d. 4 5 3 0 0 0 0 5 0 0 15 0 0 0 15 0 0 0 15 0 0 15 0 0
Auriferous Leases	Gold d, &c.  ation A pation A Fields	MI   MI  RE(	SCELL	ANEOUS.	ACT."	     £1,533	       	£	£ 8,221 2,640 4,560 7,84 1,573 1,342 19,121  £ 172 9,886 477 1,053 3,957 13,759 29,306  £ 1,165,538 325,128 19,121 29,306	s. d. 4 5 3 0 0 0 0 5 0 0 15 0 0 0 15 0 0 0 15 0 0 15 0 0
Auriferous Leases	Gold d, &c.  ation A pation A Fields	MI   MI  RE(	SCELL	ANEOUS.	ACT."	     £1,533	     	£	£ 8,221 2,640 4,560 7,84 1,573 1,342 19,121  £ 172 9,886 477 1,053 3,957 13,759 29,306  £ 1,165,538 325,128 19,121 29,306	s. d. 4 5 3 0 0 5 0 0 15 0 0 17 9 2 0 10 0 0 3 8 3 0 16 8 16 8 16 8 16 8 16 8 16 8 16 8 16

# LEASED LANDS.

No. 166.—DECENNIAL RETURN of LANDS LEASED for Pastoral Purposes.

Year.	Fourtee Lea	n Years'		Years' ases.	Annual	Leases.	Total Area of Land	Aı	mual Rent Payable (	on	Total Annual Rent Payable
	No. of Leases.	Area Leased.	No. of Leases.	Area Leased.	No. of Leases.	Area Leased.	Leased.	Fourteen Years' Leases.	Five Years' Leases.	Annual Leases.	
		Square miles.		Square miles.		Square miles.	Square miles.	£ s. d.	£ s. d.	. £ s. d.	£ s. d.
1874.			4,240	270,321	15,406	15,784	286,105	******	186,820 8 8	33,020 5 0	219,840 13 8
1875		•••••	4,219	215,643	16,520	i7,076	232,719		182,486 11 11	35,787 9 4	218,274 I 3
1876			4,235	216,174	18,394	21,316}	237,4901	<u></u>	171,157 6 2	44,229 5 8	215,386 11 10
1877	·		4,279	218,314	18,307	22,946	241,260		176,356 0 0	47,762 12 11	224,118 12 11
1878		•••••	4,321	211,737	16,484	20,208 <u>‡</u>	231,945 <sup>1</sup>	************	168,327 0 0	43,125 12 11	211,452 12 11
. 1879			4,323	208,177	18,542	23,233	231,410	************	162,556 0 0	50,020 4 5	212,576 4 5
1880			4,329	208,295	18,176	23,693	231,988	***************************************	158,805 5 0	49,382 13 9	208,187 18 9
1881	•••••		4,336	200,609	19,261	25,474	226,083		214,499 15 10	53,546 16 2	268,046 12 0
1882	·····		4,337	199,748	20,662	28,008	227,756	· ••••••••••••••••••••••••••••••••••••	248,721 0 10	58,227 12 11	306,948 13 9
1883		******	4,329	200,008	21,626	29,312	229,320		264,173 14 2	60,955 2 6	325,128 16 8

Note:—Also leased for special purposes in the year 1881, 279 leases; area leased, 7,716 acres; total annual rent payable, £2,490 18s.

In 1882, under Occupation of Lands Office, 288 leases; area leased, 3,959 acres; rent payable, £1,985 11s.

Sydney: Thomas Richards, Government Printer.—1884.

1883.

NEW SOUTH WALES.

# VITAL STATISTICS.

# TWENTY-SEVENTH ANNUAL REPORT

FROM

THE REGISTRAR-GENERAL, ON VITAL STATISTICS.

Printed in accordance with Resolutions of both Houses of Parliament.



SYDNEY: THOMAS RICHARDS, GOVERNMENT PRINTER.

1883.

[1s 9d.]

### VITAL STATISTICS.

THE REGISTRAR-GENERAL TO THE HONORABLE THE COLONIAL SECRETARY.

TRANSMITTING ABSTRACTS OF

### MARRIAGES, BIRTHS, AND DEATHS,

FOR THE YEAR 1882:

#### WITH PREFATORY REPORT.

Sir,

Registrar-General's Department, Sydney, 4 June, 1883.

I have the honor to submit to you the detailed Abstracts of Marriages, Births, and Deaths, which were registered in the Colony during the year 1882.

The estimated population of the Colony on 31st December, 1882, was 817,468 persons; the per-repulation centage of males being 54.97, and of females 45.03. These figures show an actual increase of 36,203 persons on the estimated population at the end of the previous year. The natural increases to the population for the year, that is the excess of births over deaths, was 16,886 persons. The natural increase for the decade was 147,775 persons. The excess of arrivals over departures amounted to 19,317 persons.

ESTIMATED Population of the Colony of New South Wales for the Year 1882.

	Males.	Females.	Total.	Males.	Females.	Total.
	:					
Births during the year	15,087	14,615	29,702			
Arrivals by sea	32,687	14,602	47,289	:		
	<del></del>	<del></del>		47,774	29,217	76,991
Deaths during the year	7,596	5,220	12,816			
Departures by sea	20,114	7,858	27,972			
	<del> </del>			27,710	13,078	40,788
	•			· 		·
Increase during the year		• ;•• • • • • • • • • • • • • • • • • •		20,064	16,139	36,203
Estimated Population, 31st December, 1881			1	429,278	351,987	781,265
Estimated Population on 31st December, 1882				449,342	368,126	817,468
Estimated Population on 31st December, 1882	•••••••			449,342	368,126	817,468

Marriages, Births, and Deaths. The number of Marriages celebrated in the Colony during the year 1882 was 6,948, being an increase of 664 on the number in the previous year. Births registered in the year numbered 29,702, which show an excess of 709 on the Births of the preceding year. The number of Deaths registered was 12,816, being an increase of 1,280 on the figures for 1881.

(A.)

Table showing the Marriages, Births, and Deaths registered in the Colony of New South Wales during each Quarter of the year 1882.

Mariages   Males   Females   Total	Deaths.		
31 March	Males.	Females.	Total.
31 March			
30 June			
30 September	378	306	684
Total 1,953 1,877 1,877 3,754  Suburbs—  31 March 259 698 685 1,383 30 June 293 747 711 1,458 30 September 275 756 776 1,532 31 December 282 769 734 1,503  Total 1,109 2,970 2,906 5,876  Country Districts— 31 March 987 2,469 2,385 4,854 30 September 965 2,703 2,633 5,336 31 December 977 2,551 2,474 5,025  Total 3,886 10,240 9,832 20,072  New South Wales— 31 March 1,709 3,691 3,504 7,195 30 June 1,793 3,705 3,568 7,273	345	269 <sup>.</sup>	614
Total	338	266	604
Suburbs—  31 March	350	. 273 .	62;
31 March       259       698       685       1,383         30 June       293       747       711       1,458         30 September       275       756       776       1,532         31 December       282       769       734       1,503         Total       1,109       2,970       2,906       5,876         Country Districts—         31 March       957       2,517       2,340       4,857         30 June       987       2,469       2,385       4,854         30 September       965       2,703       2,633       5,336         31 December       977       2,551       2,474       5,025         Total       3,886       10,240       9,832       20,072         New South Wales—         31 March       1,709       3,691       3,504       7,195         30 June       1,793       3,705       3,568       7,273	1,411	1,114	2,52
31 March			
30 June       293       747       711       1,458         30 September       275       756       776       1,532         31 December       282       769       734       1,503         Total       1,109       2,970       2,906       5,876         Country Districts—         31 March       957       2,517       2,340       4,857         30 June       987       2,469       2,385       4,854         30 September       965       2,703       2,633       5,336         31 December       977       2,551       2,474       5,025         Total       3,886       10,240       9,832       20,072         New South Wales—       3,691       3,504       7,195         30 June       1,793       3,705       3,568       7,273			66
30 September       275       756       776       1,532         31 December       282       769       734       1,503         Total       1,109       2,970       2,906       5,876         Country Districts—       31 March       957       2,517       2,340       4,857         30 June       987       2,469       2,385       4,854         30 September       965       2,703       2,633       5,336         31 December       977       2,551       2,474       5,025         Total       3,886       10,240       9,832       20,072         New South Wales—       31 March       1,709       3,691       3,504       7,195         30 June       1,793       3,705       3,568       7,273	364	303 288	66
Total   1,109   2,970   2,906   5,876	316		60
Total 1,109 2,970 2,906 5,876  Country Districts—  31 March 957 2,517 2,340 4,857 30 June 987 2,469 2,385 4,854 30 September 965 2,703 2,633 5,336 31 December 977 2,551 2,474 5,025  Total 3,886 10,240 9,832 20,072  New South Wales—  31 March 1,709 3,691 3,504 7,195 30 June 1,793 3,705 3,568 7,273	279.	247	52
Country Districts—  31 March 957 2,517 2,340 4,857  30 June 987 2,469 2,385 4,854  30 September 965 2,703 2,633 5,336  31 December 977 2,551 2,474 5,025  Total 3,886 10,240 9,832 20,072  New South Wales—  31 March 1,709 3,691 3,504 7,195  30 June 1,793 3,705 3,568 7,273	379	321	70
31 March       957       2,517       2,340       4,857         30 June       987       2,469       2,385       4,854         30 September       965       2,703       2,633       5,336         31 December       977       2,551       2,474       5,025         Total       3,886       10,240       9,832       20,072         New South Wales—         31 March       1,709       3,691       3,504       7,195         30 June       1,793       3,705       3,568       7,273	1,338	1,159	2,49
31 March       957       2,517       2,340       4,857         30 June       987       2,469       2,385       4,854         30 September       965       2,703       2,633       5,336         31 December       977       2,551       2,474       5,025         Total       3,886       10,240       9,832       20,072         New South Wales—         31 March       1,709       3,691       3,504       7,195         30 June       1,793       3,705       3,568       7,273			
31 March       957       2,517       2,340       4,857         30 June       987       2,469       2,385       4,854         30 September       965       2,703       2,633       5,336         31 December       977       2,551       2,474       5,025         Total       3,886       10,240       9,832       20,072         New South Wales—         31 March       1,709       3,691       3,504       7,195         30 June       1,793       3,705       3,568       7,273		1	:
30 June		0.0	2.72
30 September     965     2,703     2,633     5,336       31 December     977     2,551     2,474     5,025       Total     3,886     10,240     9,832     20,072       New South Wales     1,709     3,691     3,504     7,195       30 June     1,793     3,705     3,568     7,273	1,316	818	2,13
31 December 977 2,551 2,474 5,025  Total 3,886 10,240 9,832 20,072  New South Wales— 31 March 1,709 3,691 3,504 7,195 30 June 1,793 3,705 3,568 7,273	1,109	772 672	2,07 1,78
Total	1,122	685	1,80
Total	-,2		, ,,,,,
31 March     1,709     3,691     3,504     7,195       30 June     1,793     3,705     3,568     7,273	4,847 <sup>.</sup>	2,947	7,79
31 March     1,709     3,691     3,504     7,195       30 June     1,793     3,705     3,568     7,273			
30 June	0		
	2,058	1,427	3,48
30 Берьешьег 1,717 3,947 3,000 7,827	1,961	1,329	3,29
ar Dagamban	1,726	1,185	2,91
31 December	1,851	1,279	3,13
Total 6,948 15,087 14,615 29,702	7,596	5,220	12,81

### MARRIAGES.

Comparing the number of Marriages with the estimated population at the middle of the year, we find that the rate per 1,000 was 8.71, being the highest rate of any one year of the decade, and 86 in advance of the average rate of the same period. The marriage rate for Sydney for the year was 17.80, that of the previous year being 17.41, and the average for the ten years 14.68. In the Suburbs the rate for the year was 8.65, showing an advance of 1.74 on that of the previous year and on that of the average rate of the decade. The Country Districts had a marriage rate for the year of 6.94, which is slightly over the figures of the previous year and also over the average of the ten years.

TABLE showing the number of Marriages registered in the Colony of New South Wales during each Quarter of the years 1873 to 1882.

			i the year	1	· · · · · · · · · · · · · · · · · · ·			
		Estimated Population at the middle of the year.	31 March.	30 June.	30 Sept.	31 Dec.	Total.	Ratio per 1,000 living.
	ſ1873. <b></b>	83,000	316	346	299	297	1,258	15:15
	1874	86,213	277	339	306	302	1,224	14'19
,	1875	89,796	324	324	297	287	1,232	13'72
	1876	93,269	321	349	296	298	1,264	13.22
	1877	97,235	339	344	350	310	1,343	13.81
Sydney	1878	102,056	358	386	350	324	1,418	13.89
	1879	107,603	341	350	342	384	1,417	13.17
	1880	113,455	4 <u>1</u> 6	398	381	408	1,603	14'13
	1881	104,966*	437	471	470	449	1,827	17.41
	1882	109,694	493	513	477	470	1,953	17.80
			<del></del>			<del></del>	<del></del>	1,00
			3,622	3,820	3,568	3,529	14,539	
	(i873	65,738	90	. 65	69	92	316	4 <sup>.</sup> 8o .
	1874	68,2,81	. 80	81	77	75	313	4.28
,	1875	71,119	102	114	101	109	426	5 99
	1876	73,872	113	101	117	132	463	6 <sup>.</sup> 26
Suburbs	1877	77,014	114	157	125	160	556	7.21
Suburbs	1878	80,833	158	149	172	153	632	7.81
	1879	85,226	214	187	183	165	749	8 <sup>.</sup> 78
•	1880	89,861	181	162	206	181	730	8.15
	1881	122,687*	203	216	204	225	848	6.91
	[1882	128,214	259 ·	293	275	282	- 1,109	8 65
*			1,514	1,525	1,529	1,574	6,142	ļ
,	(1873	400,479	729	710	685	686	2,810	7'01
	1874	415,976	689	729	707	681	2,806	6.74
	1875	433,264	786	731	740	690	2,947	6·8o
,	1876	450,025	832	713	687	671	2,903	6.45.
	1877	469,163	791	773	777	754	3,095	6.58
Country Districts	1878	492,427	. 812	828	815	812	3,267	6.63
	1879	519,190	812	813	847	753	3,225	6.51
	1880	547,426	851	822	746	820	3,239	5'92
	1881	535,353*	881	945	888	. 895	3,609	6.74
,	[1882	559,469	957	987	965	977	3,886	6.94
			8,140	8,051	7,857	7,739	31,787	
	[1873	549,217	1,135	1,121	1,053	1,075	4,384	7:98
•	1874	570,470	1,046	1,149.	1,090	1,058	4,343	7.61
F	1875	594,179	1,212	1,169	1,138	1,086	4,605	7'75
	1876	617,166	1,266	1,163	1,100	1,101	4,630	7.51
	1877	643,412	1,244	1,274	1,252	1,224	4,994	7.76
New South Wales	1878	675,316	1,328	1,363	1,337	1,289	5,317	7:87
	1879	712,019	1,367	1,350	1,372	1,302	5,391	7.57
•	1880	750,742	1,448	1,382	1,333	1,409	5,572	7.42
I	1881	763,006*	1,521	1,632	1,562	1,569	6,284	8.53
i H	1882	797,377	1,709	1,793	1,717	1,729	6,948	8.71
!  i · · ·			13,276	13,396	12,954	12,842	52,468	
			- ري-	-3/390	,934	,545	2-,400	

<sup>\*</sup> This population is calculated on the basis of the Census taken 3rd April, 1881.

Marriages of Denominations The percentage of Marriages celebrated by each of the undermentioned Denominations and Registrars during the year is as follows:—Church of England, 3984; Roman Catholic, 1893; Presbyterian, 1374; Wesleyan, 1013; Congregational, 743; Primitive Methodist, 193; Baptist, 114; Hebrew, 031; German Evangelical, 020; Christians, 007; Independent, 003; Registrars' Offices, 625.

CC.

						·	.1.		, ` <u> </u>	
Denomination.	1873.	1874.	1875.	1876.	1877.	1878.	1879.	1880.	1881.	1882.
Church of England	1,547	1,572	1,618	1,759	1,869	2,098	2,182	.2,252	2,487	2,768
Roman Catholic	992	837	953	921	990	1,009	982	1,021	1,171	1,315
Presbyterian	914	886	906	761	854	821	722	768	872	955
Wesleyan	462	518	502	487	509	556	605	618	651	704
Primitive Methodist	60	60	93	101	110	94	111	101	146	134
Congregationalist	164	180	186	232	243	291	331	364	433	516
Baptist	44	52	- 46	39	70	. 89	90	93	85	79
Christian Israelite			<b></b>						<i></i>	
Unitarian	3	ı	I	,.,	•	ı	ı			
Hebrew	10	10	11	14	20	20	22	17	.27	22
Protestant Episcopal	2	5	16	<u> </u>	. 3	7	2	2	••••	<b>.</b>
Catholic and Apostolic				•	•••••	<b>.</b>		******	2	
German Evangelical	7	14	17	19	20	1,1	13	9	1,3	14
Christians			4	4	3	11	7	9	3	. 2
Welsh Church		• •	•••••	*****	••••		1		••••	
Independent			•••••		<b></b> .		•••••	, ,,,,,,	•••	2
Free Christian Church		·	2	2.	••••				2	3
Registrars' Offices	179	. 208	250	275	303	309	322	318	392	434
Total	4,384	4,343	4,605	4,630	4,994	5,317	5,391	5,572	6,284	6,948
Total	4,384	4,343	4,605	4,630	4,994	5,317	5,391	5,572	6,284	6

### MARRIAGE Table of Increase and Decrease.

Denomination.	1881.	1882.	1881, per cent.	1882, per cent.	Increase per cent.	Decrease per cent.
						]
Church of England	2,487	2,768	39 <sup>1</sup> 57	39.84	0.27	
Roman Catholic	1,171	1,315	18.68	i8.93	0.52	
Presbyterian	872	955	i3 <sup>.</sup> 87	13'74		0,13
Wesleyan	651	-704	10,36	10,13		0.53
Primitive Methodist	146	134.	2.32	1 93		0.39
Congregationalists	433	516	6.89	7'43	0'54	
Baptist	8 <sub>5</sub>	79 ·	1,32	1'14		0,51
Hebrew	27	22	0.43	0.31		0.15
Protestant Episcopal	***	•••				
German Evangelical	13	14	0'20	0,50		
Christians	3	5	0'04	0.02	0,03	
Independent—unconnected		. 2		0.03	0.03	
Holy Catholic and Apostolic	. 2		0.03			• 0.03
Free Christian Church	2		0.03			0.03
Registrars' Offices	. 392	434	6.23	6'25	0.02	
	6,284	6,948	100,00	100,00	1.14	1.14

During the year there were 13,896 persons married. The percentage of the social condition of Bachelors, Spinsters, &c. these was as follows:—Bachelors, 45.99; spinsters, 45.37; widowers, 4.00; and widows, 4.62. There were also 2 divorced men and 2 divorced women who again entered the state of matrimony.

Table of Bachelors, Spinsters, &c.

	No. of Marriages.	Bachelors.	Spinsters.	Widowers.	Widows.	Divorced Men.	Divorced Women.
Sydney	1,953	1,766	1,720	186	232	I	· I
Suburbs	1,109	1,026	1,030	83	79		
Country Districts	3,886	3,599	3,554	286	331	ı	I
	6,948	6,391	6,304	555	642	2	2

During the year 1882 there were 2,114 minors who were married. Of these 159 were males and Minors, &c 1,955 females, so that out of the total number of persons married more than 15 per cent. were minors. From the total number of persons married in Sydney we find minors formed 11 67 per cent. The Suburbs show a percentage of 12 76, and the Country Districts 17 70. Out of the total number of minors married there were 2 males and 62 females who were not able to sign their names to the Registers.

TABLE of Minors.

•	No. of		Minors.	7
	Marriages.	Males.	Females.	Total.
Sydney	1,953	47	409	456
Suburbs	1,109	21	262	283
Country Districts	3,886	91	1,284	1,375
	6,948	159	1,955	2,114

TABLE of Minors and Marks.

		17	. 17
- 1		1 1	
••••	•••••	· 2	. 2
	2	. 43	45
-		60	64
			2 43

There were 782 persons married in the Colony during the year 1882 who were unable to sign their Marks names. These figures give a percentage of 5.63 to the total number married. The percentage of the previous year was 6.94. The following table gives the number of marriages celebrated in Sydney, Suburbs, and Country Districts respectively, and the number of those who signed their names or affixed their marks to the Registers:—

	No. of		Signatures.			Marks.			
	Marriages.	Males.	Females.	Total.	Males.	Females.	Total.	Marks per cent.	
Sydney	1,953	1,852	1,813	3,665	101.	140	241	6.14	
Suburbs	1,109	1,078	1,063	2,141	31	46	77	3'47	
Country Districts	3,886	3,664	3,644	7,308	222	242	464	6.00	
	6,948	6,594	6,520	13,114	354	428	782	*********	

### BIRTHS.

The total number of births registered in the Colony in the year 1882 was 29,702, being at the rate of 37.25 per 1,000 of estimated population. The mean rate for the last ten years was 37.87. Male births numbered 15,087, and those of females 14,615, being 50.80 and 49.20 per cent. respectively. • The birth-rate of the City amounted to 34.22 per 1,000, being 1.42 lower than the figures of the previous year, and 0.80 lower than the average of the previous ten years. Suburban births show a rate of 45.83 per 1,000, being 3.68 higher than the preceding year, and also over the rate of the decade by 1.76. In the Country Districts the birth-rate for the year was 35.87, which is 1.64 lower than the rate of the previous year, and 1.48 lower than the average rate of the decade.

(D.)
Table showing the number of Births registered in the Colony of New South Wales during each Quarter of the years 1873 to 1882.

1				, 1	•	· 1	
	Estimated Population at the middle of the year.	31 March.	30 June.	30 Sept.	31 Dec.	Total.	Ratio per 1,000 living.
(1873	83,000	760	755	826	724	3,065	36.92
1874	86,213	762	775	824	760	3,121	36.50
1875	89,796	748	858	797	, 759	3,162	32,51
1876	93,269	838	865	873	734	3,310,	35 48
1000	97,235	818	796	896	889	3,399	34.95
Sydney 1878	102,056	846	851	956	831	3,484	34.13
1879	107,603	857	943	1,007	907	3,714	34.21
1880	113,455	870	985	960	920	3,735	32.02
1881	104,966	938	920	946	937	3,741	35.64
1882	109,694	955	961	959	879	3,754	34.55
		8,392	8,709	9,044	8,340	34,485	
			<u> </u>		<del></del>		
[1873	65,738	696	700	710	657	2,763	42.03
1874	68,281	637	713	729	708	2,787	40.80
1875	71,119	685	740	7 <sup>8</sup> 5	698	2,908	40.89
1876	73,872	721	772	832	733	3,058	41,39
Suburbs	77,014	, 719	821	868	838	3,246	42.12
1878	80,833	854	900	1,014	906	3,674	45.45
1879	85,226	955	1,009	1,130	1,053	4,147	48.66
1880	89,861	1,026	1,197	1,182	1,214	4,619	51.40
1881	122,687	1,178	1,250	1,387	1,356	5,171	42.12
1882	128,214	1,383	1,458	1,532	1,503	5,876	45'83
		8,854	9560	10,169	9,666	38,249	
(1873	400,479	3,755	3,509	4,202	4,150	15,616	38.99
1874	415,976	3,824	3,903	4,331	4,212	16,270	30.11
, 1875	433,264	3,893	4,113	4,282	4,170	16,458	37.98
1876	450,025	4,091	4,048	4,505	4,286	16,930	37.62
1877	469,163	4,083	4,220	4,657	4,246	17,206	36·67
Country Districts	492,427	4,262	4,414	5,006	4,488	- 18,170	36.89
1879	519,119	4,419	4,639	5,127	4,887	19,072	3 <sup>6</sup> .73
1880	547,426	4,694	4,934	5,088	5,092	19,808	36.18
. 1881	535,353	4,860	4,813	5,181	5,227	20,081	37.21
(i882,,,		4,857	4,854	5,336	5,025	20,072	35 <sup>.8</sup> 7
		42,738	43,447	47,715	45,7 <sup>8</sup> 3	179,683	
(1873	549,217	5,211	4,964	5,738	5,531	21,444	39.04
1874		5,223	5,391	5,884	5,680	22,178	38.87
1875		5,326	5,711	5,864	5,627	22,528	37.92
1876		5,650	5,685	6,210	5,753	23,298	37.75
N. G. (1 W.)	.643,412	5,620	5,837	6,421	5,973	23,851	37.05
New South Wales 1878		5,962	6,165	6,976	6,225	25,328	37.20
1879	ſ	6,231	6,591	7,264	6,847	26,933	37.82
1880	1	6,590	7,116	7,230	7,226	28,162	.37.21
1881	763,006	6,976	6,983	7,514	7,520	28,993	37.99
1882	797,377	7,195	7,273	7,8,27	7,4.07	29,702	37'25
		59,984	61,716	66,928	63,789	252,417	

There were 1,261 illegitimate births registered in the Colony during the year 1882, consisting of Illegitimates. 635 males and 626 females. The percentage of these births to total number of births was 4.24. The number registered in Sydney was 440, in the Suburbs 161, and in the Country Districts 660. In proportion to the total number of births registered in each of these divisions, we find the percentage of illegitimate births to be as follows:—Sydney, 11.72; Suburbs, 2.74; and Country Districts, 3.28. The high percentage of these births in Sydney is caused by the number registered from the Benevolent Asylum, which contributes nearly one half of the total of these births.

(E.)
TABLE showing the number of CHILDREN born out of WEDLOCK in the Colony of New South Wales, from 1st January, 1873, to 31st December, 1882.

Year.		Sydney.			Suburban.			Country Districts.			Total.		
i car.	Males.	Females.	Total.	Males.	Females.	Total.	Males.	Females.	Total.	Males.	Females.	Total.	
							[				]		
1873	. 98	101	199	42	44	86	293.	311	604	433	456	889	
1874	117	124	24:1	40	48	88	305	301	606 .	462	473	935	
1875	132	128	260	41 ·	44	85	321	281	602	494	453	947	
1876	170	136	306	43	45	88	309	247	556	522	428	950	
1877	161	144	305	34	43	77	315	292	607	510	479	989	
1878	165	152	317	54	54	108	317	279	596	536	485	1,021	
1879	195	194	389	. 65	52	117	345	364	709	605	610	1,215	
1880	204	207	411	69	81	150	351	314	665	624	602	1,226	
1881	203	222	425	84	83	167	353	318	671	640	623	1,263	
1882	220	220	440	75	86	161	340	320	660	635	626	1,261	
	1,665	1,628	3,293	547	580	1,127	3,249	3,027	6,276	5,461	5,235	10,696	

The births of 425 twin children were registered during the year 1882. No case of triplets is Twins. recorded.

(F.)

Table showing the number of Triplets and Twins born in the Colony of New South Wales, from
1st January, 1873, to 31st December, 1882.

Year.		Tri	plets.		Twins.				
rear.	No. of Cases.	Males.	Females.	Total.	No. of Cases.	Males.	Females.	Total.	
				,					
1873	i		3	3	189	204	173	377*	
1874	4	9	3	12	177	182	171	353*	
1875	· 1		3	. 3	200	180	219	399*	
1876	. <b>1</b>	ı	·	2*	195	188	193	381‡	
1877		******		*****	200	222	193	415§	
1878		3	ı	, 4†	196	195	197	392†	
1879	2	1	, 5	6	203	206	198		
1880	_	_		·	. •			404†	
•	*****	• • • • • • • • • • • • • • • • • • • •		******	224	230	218	448	
1881	4	8	4	12	224 .	219	227	446	
1882	*****				213	217	208	425*	
								<u>-</u>	
	. 15	22	20	42	2,030	2,043	1,997	4,040	
· .				'	, 5-	, 43	-1991	77-7-	

<sup>\*</sup>One still-born. † Two still-born. ‡ Nine still-born. § Three still-born. § Two still-born.

### DEATHS.

The number of Deaths registered in the year 1882 was 12,816, being 1,280 more than in the previous year. The death rate at per 1,000 of estimated population was 16:07. This rate is 0.95 in excess of that of the preceding year, and 0.37 higher than the mean death rate for the decade. The deaths of males numbered 7,596, and of females 5,220, being 59:27 and 40:73 per cent. respectively The death rate for the City was 23:02, for the Suburbs 19:47, and for the Country 13:93. The deaths in the City Hospitals are included in the City death rate. The death rate for Sydney, for the year 1882, was 1:63 higher than that of the previous year, but 0:50 lower than the average of the decade. The Suburban rate was 2:31 over the rate of the previous year, but 0:19 under the average of the ten years. In the Country the death rate was 0:51 in excess of that of the preceding year, and 0:52 in advance of the average of the decade.

(G.)
Table showing the number of Deaths registered in the Colony of New South Wales, during each
Quarter of the Years 1873 to 1882.

			1873 to				<del></del>
	Estimated Population at the middle of each year.	31 March.	30 June.	30 Sept.	30 Dec.	Total.	Ratio per 1,000 living.
Sydney  Sydney  [1873 1874 1875 1876 1877 1878 1879 1880 1881 1882	83,000 86,213 89,796 93,269 97,235 102,056 107,603 113,455 104,966 109,694	468 460 900 758 525 644 624 590 600 684	430 401 560 699 519 584 530 540 520	408 492 562 565 419 540 468 680 530 604	494 724 651 469 537 553 644 930 596 623	1,800 2,077 2,673 2,491 2,000 2,321 2,266 2,740 2,246 2,525	21.68 24.09 29.76 26.70 20.57 22.74 21.05 24.24 21.39 23.02
		6,253	5,397	5,268	6,221	23,139	
Suburbs	65,738 68,281 71,119 73,872 77,014 80,833 85,226 89,861 122,687 128,214	213 298 533 516 331 414 405 498 637 667	248 291 332 505 375 481 428 460 502 604	249 262 295 332 258 349 346 465 428 526	287 348 487 332 357 407 469 757 539 700	997 1,199 1,647 1,685 1,321 1,651 1,648 2,180 2,106 2,497	15:16 17:56 23:15 22:81 17:15 20:42 19:33 24:26 17:16 19:47
•		4,512	4,226	3,510	4,683	16,931	
Country Districts	400,479 415,976 433,264 450,025 469,163 492,427 519,190 547,426 535,353 559,469	1,326 1,350 1,749 1,738 1,987 1,895 1,828 1,589 1,932 2,134	1,180 1,409 1,879 1,954 1,765 1,953 1,605 1,621 1,803 2,072	1,169 1,309 1,452 1,739 1,450 1,447 1,418 1,426 1,650 1,781	1,139 1,308 1,371 1,586 1,346 1,496 1,435 1,675 1,799 1,807	4,814 5,376 6,451 7,017 6,548 6,791 6,286 6,311 7,184 '7,794	12.02 12.92 14.89 15.59 13.95 13.77 12.10 11.51 13.42 13.93
		17,528	17,241	14,841	14,962	64,572	
New South Wales	549,217 570,470 594,179 617,166 643,412 675,316 712,019 750,742 763,006 797,377	2,007 2,108 3,182 3,012 2,843 2,953 2,857 2,677 3,169 3,485	1,858 2,101 2,771 3,158 2,659 3,018 2,563 2,621 2,825 3,290	1,826 2,063 2,309 2,636 2,127 2,336 2,232 2,571 2,608 2,911	1,920 2,380 2,509 2,387 2,240 2,456 2,548 3,362 2,934 3,130	7,611 8,652 10,771 11,193 9,869 10,763 10,200 11,231 11,536 12,816	13'85 15'16 18'12 18'13 15'34 15'94 14'32 14'96 15'12
		28,293	26,864	23,619	25,866	104,642	
	ł					}	

### INFANTILE MORTALITY.

The deaths of children, under 5 years of age, which were registered during the year 1882, numbered 5,452, being 42:54 per cent. of the total number of deaths registered. This proportion is slightly higher than that of the preceding year, and 0:46 lower than the average of the decade. The percentage for the year for Sydney is 39:21; for the Suburbs, 54:26; and for the Country Districts, 39:86. Comparing these results with those of the previous year, we find an increase in Sydney of 1:46 per cent., a small decrease in the Suburbs, and a decrease of 0:42 in the Country.

The average infantile mortality of the ten years for Sydney and Country Districts is 2.95 and 0.28 per cent. respectively in excess of the year's percentage, and there is scarcely any variation for the Suburbs.

(H.)	INFANTILE	MORTALITY.
------	-----------	------------

		Total	Percentage of total		Sydne	y	•	Suburb	98.	C	ountry Di	stricts.
Year.	Total Deaths of the year.	Deaths under 5 years.	Deaths under 5 years to Deaths of the year.	Total Deaths of year.	Deaths under 5 years.	Percentage of Deaths under 5 years to total Deaths.	Total Deaths of year.	Deaths under 5 years.	Percentage of Deaths under 5 years to total Deaths.	Total Deaths of year.	Deaths under 5 years.	Percentage of Deaths under 5 years to total Deaths
1873	7,611	2,924	38.42	1,800	719	39-94	997	510	51 15	4,814	1,695	85.62
1874	8,652	3,768	43.55	2,077	929	44 72	1,199	672	56·04	5,376	2,167	40.31
1875	10,771	4,958	46.03	2,673	1,264	47.29	1,647	913	55.43	6,451	2,781	43.10
1876	11,193	4,670	41.72	2,491	1,024	41.10	1,685	917	54.42	7,017	2,729	38-89
1877	9,869	4,293	43:49	2,000	815	40.75	1,321	723	54 73	6,548	2;755	42.07
1878	10,763	4,884	45.37	2,321	1,022	44.00	1,651	920	55.72	6,791	2,942	43.32
1879	10,200	4,369	42.83	2,266	899	39.67	1,648	902	54.73	6,286	2,568	40:85
1880	11,231	4,910	43.71	2,740	1,293	47·19	2,180	1,276	58.23	6,311	2,341	87.09
1881	11,536	4,889	42:38	2,246	848	37.75	2,106	1,147	54.46	7,184	2,894	40.28
1882	12,816	5,452	42.54	2,525	990	39.21	2,497	1,355	54.26	7,794	3,107	39.86
	104,642	45,117		23,139	9,803		16,931	9,335		64,572	25,979	
Mean of 10 years	10,464	4,511		2,313	980		1,693	933		6,457	2,597	

The proportion which infant deaths at each year bear to the total deaths registered in the Colony during the year 1882 is as follows:—

Under 1 year			•••		•••	•••	`		30.40
From 1 to 2 years	š			•••	•••	•••	•••	•••	7.41
" 2 to 3 "		***	•••,	•••	•••				2.44
"3 to 4 "		***	•••	•••	•••	•••	,•••		1.39
"4 to 5 "	•	•••	•••		•				0.88

The percentage of infant deaths at each year to the total number of deaths registered in Sydney, Suburbs, and Country Districts respectively was as follows:—

								Sydney.	Suburbs.	Country.
Unde	er 1 year				•••	•••		29.18	41 17	27.35
Fron	1 to 2	year	s			· ·	:	6.37	9.49	7.08
"	2 to 3	,,	'			•••	•••	<b>2</b> ·13··	1.84	2.73
,,	3 to 4	,,	•••	•••	•••	•••		0.87	0.80	1.70
,,	4 to 5	,,	•••			•••		1.54	1.72	0.98

TABLE

Table showing the Deaths at all Ages from 1 to 100 years, in Sydney, Suburbs, and the Country Districts, for the year ended 31st December, 1882.

	Under 1 year.	1 to 2 years.	2 to 3 years.	3 to 4 years.	4 to 5 years.	5 to 10 years.	10 to 15 years.	15 to 20 years.	20 to 25 years.	25 to 30 years.	30 to 35 years.	35 to 40 years.	40 to 45 years.	45 to 50 years.	50 to 55 years.	55 to 60 years.	60 to 65 years.	65 to 70 years.	70 to 75 years.	75 to 80 years.	80 to 85 years.	85 to 90 years.	90 to 95 years.	95'to 100 years.	100 years and upwards.	Age unspecified.	Grand Total.
Males— Sydney	399				6		17	26		, 1	76						52			1	13						1411
Suburbs  Country Districts		115 289	26 116	13 57	12 41	- 1		- 1							49 247	i				29 185	20 167				. 1		1338 4847
`Total	2121	488	165	81	59	186	128	182	278	289	277	310	336	369	379	269	425	303	314	242	200	- 59	25	10	4	97	7596
Females— Sydney	338	Į		11														28	35	22	11	7	4		1	16	1114
Suburbs Country Districts				11 76		-				44 128		38 106	. 1			27 71	. 43 86		•	22 73	20 40	7 19	 9	1	1		1159 2947
Total	1776	462	148	98	54	151	108	137	199	222	210	228	166	193	158	137	179	158	164	117	71	33	13	2	3	33	5220

Table showing the Births and Deaths of Males and Females registered in each Ward of the City of Sydney, from the 1st January to the 31st December, 1882, distinguishing the Deaths under 5 years of age.

							Dea	ths.			
Wards.	Population Census 1881.		Births.		τ	Inder 5 years	g.	A	bove 5 years		Total Deaths.
	1001.	Males.	Females.	Total.	Males.	Females.	Total.	Males.	Females.	Total.	
1. Gipps	10,983	184	200	384	51	39	90	67	40	107	197
2. Bourke	5,300	34	44	78	8	, 16	24	320	187	507	†531
3. Brisbane	7,219	-93	95	188	30	21	51	42	. 31	73	124
4. Macquarie	8,083	116	124	240	30	26	56	40	40	80	136
5. Cook	25,537	517	525	1,042	140	127	267	144	142	286	553
6. Fitzroy	15,880	233	242	475	58	60	8ir	123	78	201	‡319
7. Phillip	11,075	361	295	656	106	85	191	64	49	113	§304
8. Denison	15,780	339	352	691	100	93	193	88	8o	168	361
Totals	*99,857	- 1,877	1,877	3,754	523	467	990	888	647	1,535	2,525

\* Exclusive of the Islands in Port Jackson and shipping. † 373 of these deaths occurred in the Sydney Hospital, and 74 in the Hyde Park Asylum. † St. Vincent's Hospital, 51 deaths; Sydney Gaol, 18; and Lunatic Reception House, Darlingurst, 5. § Benevolent Asylum, 68.

	Population, Census 1881,	Births.	Deaths under 5 years.	Deaths.
r. Sydney	103,379	3,754	990	2,525
2. Balmain		808	161	298
Leichhardt	16,929	71	19	30
3. Glebe	10,856	508	153	259
4. Newtown	15,745	746	. 209	.372
5. Redfern		695	174	285
6. Waterloo	23,638	569	145	231
7. Paddington	)	573	116	233
Randwick		.44.	6	19
Waverley	} 20,220	105	19	54
Woollahra	}	132	21	48
8. Canterbury		<b>(</b> 470	114	213
9. Petersham	22,434	693	130	260
10. St. Leonards	}	<b>5</b> 411	75	. 168
Manly	11,010	51	13	27

Death under 5 years to Births in each Wards.

55.48 53.46 25.82 26.48 44.31 30.92 25.00 32.94 27.34 38.25 23.58 27.93 47.65 46.81

5.09 25.20 35.00 31.75 25.74 30.48 25.26 30.77

|46 71 |43 24 |50 27 |49 71 |48 61 |51 65 |48 25 |52 06 |46 85 |41 18 |22 45 |22 94 |33 21 |29 29 |24 65 |29 77 |26 44 |39 61 |26 27 |23 33 |44 56 |53 05 |66 07 |58 92 |50 70 |57 63 |54 79 |76 08 |56 08 |56 67 | 1 72 | 1 86 | 2 33 | 2 20 |

Ward.

\*2. Bourke .....

1873. 1874.

45.39 52.34 56.13 42.13

39.86 | 56.73 | 49.05 | 45.15

. 39 14 47 53 46 91 40 97 38 34

10.74 9.44 12.50

Deaths under 5 years to total Deaths in each Ward.

51.40

9.05

44.60

57.72 42.64

6.41

4.69

45:04

49.39

4.52 36.52 36.21

1875. 1876. 1877.

6.57

53.77 61.16 58.27 58.27 52.25 55.45 54.48 57.68

53.84 57.14 61.59 49.82 58.95 64.16 58.76 65.22 63.09

Pencentage of-

48.28 23.95 30.62 41.00 34.65 20.56 26.67 23.12 31.96 19.98 25.62 44.54 50.07 70.37 59.47 39.35 48.09 42.44 55.41

62.83 23.09 27.55 38.28 28.25 27.44 34.62 27.27 35.71 23.48 29.11 42.89 48.22 62.15 56.71 46.54 53.96 46.41

 $|39 \cdot 02|36 \cdot 73|44 \cdot 58|31 \cdot 19|36 \cdot 99|23 \cdot 11|28 \cdot 72|39 \cdot 48|33 \cdot 48|21 \cdot 41|26 \cdot 78|22 \cdot 08|30 \cdot 20|20 \cdot 44|24 \cdot 84|59 \cdot 03|60 \cdot 42|84 \cdot 16|81 \cdot 72|55 \cdot 85|68 \cdot 62|60 \cdot 12|67 \cdot 75|65 \cdot 53|67 \cdot 16|2 \cdot 15|2 \cdot 37|2 \cdot 28|37 \cdot 29|37 \cdot 29|37 \cdot 29|37 \cdot 29|37 \cdot 29|37 \cdot 29|37 \cdot 29|37 \cdot 29|37 \cdot 29|37 \cdot 29|37 \cdot 29|37 \cdot 29|37 \cdot 29|37 \cdot 29|37 \cdot 29|37 \cdot 29|37 \cdot 29|37 \cdot 29|37 \cdot 29|37 \cdot 29|37 \cdot 29|37 \cdot 29|37 \cdot 29|37 \cdot 29|37 \cdot 29|37 \cdot 29|37 \cdot 29|37 \cdot 29|37 \cdot 29|37 \cdot 29|37 \cdot 29|37 \cdot 29|37 \cdot 29|37 \cdot 29|37 \cdot 29|37 \cdot 29|37 \cdot 29|37 \cdot 29|37 \cdot 29|37 \cdot 29|37 \cdot 29|37 \cdot 29|37 \cdot 29|37 \cdot 29|37 \cdot 29|37 \cdot 29|37 \cdot 29|37 \cdot 29|37 \cdot 29|37 \cdot 29|37 \cdot 29|37 \cdot 29|37 \cdot 29|37 \cdot 29|37 \cdot 29|37 \cdot 29|37 \cdot 29|37 \cdot 29|37 \cdot 29|37 \cdot 29|37 \cdot 29|37 \cdot 29|37 \cdot 29|37 \cdot 29|37 \cdot 29|37 \cdot 29|37 \cdot 29|37 \cdot 29|37 \cdot 29|37 \cdot 29|37 \cdot 29|37 \cdot 29|37 \cdot 29|37 \cdot 29|37 \cdot 29|37 \cdot 29|37 \cdot 29|37 \cdot 29|37 \cdot 29|37 \cdot 29|37 \cdot 29|37 \cdot 29|37 \cdot 29|37 \cdot 29|37 \cdot 29|37 \cdot 29|37 \cdot 29|37 \cdot 29|37 \cdot 29|37 \cdot 29|37 \cdot 29|37 \cdot 29|37 \cdot 29|37 \cdot 29|37 \cdot 29|37 \cdot 29|37 \cdot 29|37 \cdot 29|37 \cdot 29|37 \cdot 29|37 \cdot 29|37 \cdot 29|37 \cdot 29|37 \cdot 29|37 \cdot 29|37 \cdot 29|37 \cdot 29|37 \cdot 29|37 \cdot 29|37 \cdot 29|37 \cdot 29|37 \cdot 29|37 \cdot 29|37 \cdot 29|37 \cdot 29|37 \cdot 29|37 \cdot 29|37 \cdot 29|37 \cdot 29|37 \cdot 29|37 \cdot 29|37 \cdot 29|37 \cdot 29|37 \cdot 29|37 \cdot 29|37 \cdot 29|37 \cdot 29|37 \cdot 29|37 \cdot 29|37 \cdot 29|37 \cdot 29|37 \cdot 29|37 \cdot 29|37 \cdot 29|37 \cdot 29|37 \cdot 29|37 \cdot 29|37 \cdot 29|37 \cdot 29|37 \cdot 29|37 \cdot 29|37 \cdot 29|37 \cdot 29|37 \cdot 29|37 \cdot 29|37 \cdot 29|37 \cdot 29|37 \cdot 29|37 \cdot 29|37 \cdot 29|37 \cdot 29|37 \cdot 29|37 \cdot 29|37 \cdot 29|37 \cdot 29|37 \cdot 29|37 \cdot 29|37 \cdot 29|37 \cdot 29|37 \cdot 29|37 \cdot 29|37 \cdot 29|37 \cdot 29|37 \cdot 29|37 \cdot 29|37 \cdot 29|37 \cdot 29|37 \cdot 29|37 \cdot 29|37 \cdot 29|37 \cdot 29|37 \cdot 29|37 \cdot 29|37 \cdot 29|37 \cdot 29|37 \cdot 29|37 \cdot 29|37 \cdot 29|37 \cdot 29|37 \cdot 29|37 \cdot 29|37 \cdot 29|37 \cdot 29|37 \cdot 29|37 \cdot 29|37 \cdot 29|37 \cdot 29|37 \cdot 29|37 \cdot 29|37 \cdot 29|37 \cdot 29|37 \cdot 29|37 \cdot 29|37 \cdot 29|37 \cdot 29|37 \cdot 29|37 \cdot 29|37 \cdot 29|37 \cdot 29|37 \cdot 29|37 \cdot 29|37 \cdot 29|37 \cdot 29|37 \cdot 29|37 \cdot 29|37 \cdot 29|37 \cdot 29|37 \cdot 29|37 \cdot 29|37 \cdot 29|37 \cdot 29|37 \cdot 29|37 \cdot 29|37 \cdot 29|37 \cdot 29|37 \cdot 29|37 \cdot 29|37 \cdot 29|37 \cdot 29|37 \cdot 29|37 \cdot 29|37 \cdot 29|37 \cdot 29|37 \cdot 29|37 \cdot 29|37 \cdot 29|37 \cdot 29|37 \cdot 2$ 

Total Deaths to Births in each Ward.

1874. | 1875. | 1876. | 1877. | 1878. | 1879. | 1880. | 1881. | 1882. | 1873. | 1874. | 1875. | 1876. | 1877. | 1878. | 1879. | 1880. | 1881. | 1882. | 1873. | 1874. | 1875. | 1876. | 1877. | 1878. | 1879. | 1880. | 1881. | 1882.

46.27 58.38

|45 68 |20 96 |29 71 |37 37 |23 04 |22 66 |24 25 | 16 94 |36 60 |22 52 |23 44 |46 17 |56 76 |66 58 |54 68 |44 09 |56 00 |44 39 |63 40 |52 82 |51 30 | 1 31 | 2 38 | 2 82 | 2 41 | 2 00 | 2 50 | 2 07 | 2 74 | 1 79 | 1 79

 $|41 \cdot 13|$   $|8 \cdot 91|$   $|41 \cdot 99|$   $|38 \cdot 01|$   $|36 \cdot 47|$   $|39 \cdot 13|$   $|30 \cdot 43|$   $|27 \cdot 55|$   $|36 \cdot 72|$   $|31 \cdot 05|$   $|27 \cdot 13|$   $|47 \cdot 43|$   $|74 \cdot 02|$   $|77 \cdot 49|$   $|80 \cdot 78|$   $|70 \cdot 87|$   $|58 \cdot 10|$   $|61 \cdot 77|$   $|75 \cdot 66|$   $|68 \cdot 95|$   $|65 \cdot 96|$   $|2 \cdot 03|$   $|2 \cdot 86|$   $|2 \cdot 89|$   $|2 \cdot 83|$ 

9.66	10.02	
1.81	1.72	
1.77	1.68	
1.61	2.16	
2.06	2.01	
2.10	2.74	
1.85	2.29	
	<u> </u>	

Total Deaths to Population in each Ward (Census, 1861 and 1871.)

2.24 2.02 1.91 2.35

7.43 8.46

2.25 2.47

54.76 37.22 46.34 2.07 2.66 3.54 3.42 2.81 3.59 3.57

9.89 9.26

* The Infirmar	v is situated	in Rourks	Ward

(J.)

																			Percer	ntage o	f—											•								٠.
Ward.		Deaths	unde	r 5 yea	rs to t	otal De	aths in	each	Distric	t.		Death	s unde	er 5 ye	ars to	Births	s in ea	ch Dis	trict.			To	otal De	aths t	o Birtl	hs in e	ach D	istrict.			1	Cotal	Deatl	s to Censu	Popula 18, 187	ation 1 and	in ea d 1881	ch Di	strict	
	1873.	1874.	1875	. 1876	1877	1878.	1879.	1880.	1881.	1882.	1873.	1874.	1875.	1876.	1877.	1878.	1879.	1880.	1881.	1882.	1873.	1874.	1875.	1876.	1877.	1878.	1879.	1880.	1881.	1882.	873. 1	874.	1875.	.876.	1877.	1878.	1879.	i880.	1881.	1882.
1. Sydney	39.94	44.72	47 29	41 10	40.70	44.00	39.67	47.19	37.75	39.21	23 49	29.76	39.97	30.93	23.24	29.33	24.20	34.62	22.67	26.10	58.72	66.55	84.53	75.25	58.84	66.62	61.01	73.09	60·04	67 · 26	2.36	2.72	3.50	3.27	2.62	3.05	2.97	3.59	2.17	2.44
2. Balmain * Leichhardt	57.62	64.62	61.43	63.05	52.94	64.35	55.03	62.41		54·02 63·33			33.24	34 13		27.04	17.63	24 52		19·92 26·83	32.77	38.78	54.12	54.13	34.45	42.02	32.03	39.00		36·88) 42·25	1.71 2	2.13	3.05	2.94	2.22	3·14	2.74	3 83	1.74	1.93
3. Glebe	49.07	57.44	63.52	53.25	56.52	, ,		56.00	1	1 1							23.96				35·29	48·62	52.64	53.00	46.45	49.09	43.36	58:30	ŀ	ĺĺ	1.88	2.46	2.77	2.95	2.51	2.85	2.97	4.21	1.81	2.38
4. Newtown	52.41	57.83	52.90	53 55	57.17	51.37	55.60	58.33	58.53	56.18	19 95	23.13	39.24	27.83	24.73	25.24	25.74	27.04	24.17	28.01	38.05	40.00	74.19	51.97	43.34	49.14	46.29	46.36	41.29	49.86	1.83	2.09	3.69	2.66	2.59	3.24	3.15	3.94	1.82	2.36
5. Redfern	55.15	57.00	60.90	54.16	60 00	58.94	58.62	61.42	57.40	61.05	22.75	23.72	32.00	27:95	23.23	25.35	24.54	27.52	25.41	25.03	41.25	41.63	52.50	51.61	38.70	42.97	41.84	44.80	44.26	41.00	2.03	2 21	2.72	2.96	2.22	2.68	3.07	3.42	อ.บร	2.18
*6. Waterloo	57.14	67.54	68.04	55·34	57.92	67.20	56.84	64.31	54.76	62.77	24.43	33.44	36.87	32.30	26.53	31.65	23.72	31.01	21.45	25.48	42.76	49.50	54.19	58:35	45.81	47.09	41.73	44.00	39 18	40.50	2·10	2.39	3.08	3.26	2.60	2.95	3.12		- 200	2 10
7. Paddington	44.56	51.04	54.06	54.64	52.90	55.26	54.14	56.80	48.57	49.78	16.14	26.07	32:33	33.48	19.29	23.06	20 28	34.42	20.20	20.24	36 14	51.07	59.87	66.06	36.47	41 51	37.47	60.60	41 58	40.66	1.31	.98	2.27	2.77	١. ١					1
* Randwick)										31.57						23.06	25.00	30.00	15:38	13.63	•••	•,•				54.76	50.00	53.33	65.38	43 18				•.•	1.69	2.19	2.15	3.35	1 52	1.75
* Waverley }	40.00	33.33	32.26	20.68	36.84	43.48	53 25	56.86	43.87	35·18	13.33	17.64	37:03	13.04	18.18	22.95	18.56	30.36	30.38	18.09	33.33	53.00		63.04	49.35	47.54	41.42	56.82	46.83	51.42		. 04	1.79	1.68	) [					
* Woollahra)							٠			43.75				· • • .			,.		14.01	15.90	••	••							41.12	36.36										
ts. Concord	50.00	40.10	44.70	55.00	58.25	59 17	55.73	58.49	55.32	53.52	15:33	13.12	23.89	37.42	32.08	35.86	26.98	31.74	29:34	24.25	30.26	32.50	53.46	68:10	55.08	60.61	48.41	54.27	53.05	45 31	1.30	l·47	2.41	3·15 ·	2.92	3.41	3.46	4.52	1.65	2.10
†9. St. George	37 .09	48.43	39.00	53.60	45.55	41.12	50.86	53.27	52.18	50.00	11.16	16.06	21·10	26.80	17·89	15.68	16.43	22.00	16.10	18.75	30.10	33.16	54 13	50.00	39.29	38·15	32.31	40.60	30.87	37.50	1.16	l·19	2.21	2:36	1.88	2:32	2.12	3·31 )	. T.09	2 10
10. St. Leonards * Manly		44.94	35.90	50 00	50.00	50.46 40.00		l				19:51	13.40		l	ļ		l	١.	18 <sup>-</sup> 24 25 <sup>-</sup> 49	!	43.41	37:32	50·4Ì		.5	35·00 57·14		1	40·87 52·94		L·73	1.52	2 38	1.52	2.28	2.12	2.82	1.51	1.77

<sup>\*</sup> Waterloo was not created a separate Registry District till January, 1872; Randwick a Sub-district of Paddington in September, 1872, and Waverley, Sub-district of Paddington, 1st August, 1876; Woollahra, a Sub-district of Paddington, 1st August, 1878; Manly, a Sub-district of St. Leonards, 1st July; Leichhardt a Sub-district of Balmain, 1st July, 1882. † By Census of 1881, Concord was included in the Electoral District of Canterbury, and St. George in that of Petersham.

Lo

The assigned causes of deaths registered during the year 1882 were distributed in the several classes as follows:—

•				No of deaths.	Percentage to total deaths.
Zymotic Diseases			 	2,616	20.41
Constitutional do	•••	•••	 •••	1,332	12.72
Local do			 	5,182	40.43
Developmental do			 •••	2,402	18.73
Violent deaths			 	904	7.08
Unspecified or undefin	ied		 •••	80	0.63

Under the *Zymotic Class* we find Diarrhea caused 826 deaths, of which 684 were those of children under two years of age. Typhoid and Infantile Fever carried off 450 persons, of whom 325 were between the ages of five and forty-five. Diphtheria proved fatal in 175 cases, nearly all of which occurred to children between one and ten years of age. Whooping Cough numbered 109 cases. Croup was the occasion of 173 deaths; Dysentery, 162; Cholera, 86; and Alcoholism, 121.

Constitutional Diseases.—The complaints which caused the largest number of deaths in this class were as follows:—Dropsy, 175; Cancer, 215; Tumour, 40; Tabes Mesenterica, 161; Phthisis, 917; Hydrocephalus, 35.

Under the head of *Local Diseases* is included more than 40 per cent. of total deaths, of which the most prominent are as follows:—Cephalitis, 169; Apoplexy, 199; Paralysis, 172; Epilepsy, 92; Convulsions, 741; Brain Disease, &c., 236; Heart Disease, &c., 565; Bronchitis, 681; Pleurisy, 72; Pueumonia, 696; Congestion of Lungs (pulmonary), 160; Enteritis, 352; Liver Disease, 145; Nephritis, 110.

The class of *Developmental Diseases* produced 289 cases of death from Premature Birth, 312 from Teething, 91 from Childbirth, 882 from Old Age, and 776 from Atrophy and Debility. The whole of these last-mentioned deaths were of children under three years of age.

In the class of deaths under the head of Accidents or Negligence we find the following causes:—
Fractures and Contusions, 351; Burns and Scalds, 96; Drowning, 216; Poison, 38; Sunstroke, 36;
Suffication, 29; Wounds, 38. Homicidal deaths numbered 20, and there were 55 deaths described as Suicides. There were also 16 violent deaths not classed.

(K.

·		(K.)								
	1873. Per- centage.	1874. Per- centage.	1875. Per- centage.	1876. Per- centage.	1877. Per- centage.	1878. Per- centage.	1879. Per- centage.	1880. Per- centage.	1881. Per- centage.	1882. Per- centage.
CLASS I.—ZYMOTIC DISEASES. Order 1.—Miasmatic Diseases—Small-pox, Scarla-										
tina, Measles, Diphtheria, Dysentery, Fevers, &c	15'52	20'09	27.13	26.36	19.85	22.66	18.37	17.09	16.08	17.22
&c3.—Dietic Diseases — Privation, Scurvy,	0.46	0'34	0.53	. 0*44	0.56	0,51	0,31	0.36	0.56	0.34
Delirium Tremens, &c4.—Parasitic Diseases, Thrush, Worms, &c	0.58	0.42 0.42	0,33 1,66	2'31 0'42	2.24 0.25	2°28 0°46	1.23 0.42	0,30	1,00 0,45	2'13 0'42
	17.85	22.38	29.46	29.23	23.27	25.61	20.63	19,39	18.75	20'41
CLASS II.—CONSTITUTIONAL. Order 1.—Diathetic Diseases — Gout, Dropsy, Cancer, &c		2:62		-1-0	0		0			
2.—Tubercular Diseases—Scrofula, Phthisis, Hydrocephalus, &c	4 <sup>.2</sup> 7 8 <sub>.7</sub> 8	3 <sup>.</sup> 69	3°24 8°22	3.28 2.83	3.78 8.67	3 <sup>.</sup> 39	3.38	3.49 0.56	3.83	3.68 3.68
	13.02	12.43	11.46	11.41	12.45	11.80	13.37	13.02	13.81	12.2
CLASS III.—LOCAL. Order 1.—Nervous—Apoplexy, Paralysis, Insanity, Convulsions, Cephalitis, Brain Disease,										
&c	15.20	14.62	12.13	11.22	12.65	13.56	13,23	13.34	13.36	12.82
Heart Disease, &c	5.99	5.73	4.61	4.79	4.84	4.99	5.92	5.34	4.96	4.49
Asthma, Pleurisy, &c	10.87	11.34	10.13	10.00	10.87	10.03	10.53	13.49	13:14	13.66
nitis, Hernia, &c	7.12	6.31	6.64	6.36	7.27	7.07	7:35	6.24	7.17	6.43
&c	1.00	1.68	1.62	. 1.80	1.92	1.43	2,35	1.87	2.06	1.86
Diseases, &c. 7.—Joints—Arthritis, Ostitis, Periostitis,	0.5	0.12	0.51	0.24	oʻ08	0.02	0,11	0.15	0.10	0.14
&c. 8.—Integumentary—Phlegmon, Ulcer, Skin		0.11	0.18	0.18	0.11	0.10	0.19	0.10	0.13	0,15
Diseases, &c	0.06	0,13	0,10	0'20	<b>0</b> .19	0'12	0,10	0.18	0.13	0,31
	41.26	40.09	35.62	35.51	37.87	37.37	39.81	41.37	41.11	40.43

### (K-continued.)

1873. Per- centage.	1874. Per- centage.	1875. Per- centage.	1876. Per- centage.	1877. Per- centage.	1878. Per- centage.	1879. Per- centage.	1880. Per- centage.	1881, Per- centage.	1882. Per- centage.
4'32	<b>4.</b> 36	4.68	4'23	6.58	5.63	4.89	4.40	4 25	5.02
6.42	6.52 2.13 9.00	0.98 4.96 5.57	1.56 2.45 4.98	5.08 2.03	0.80 5.00 5.03	0.72 6.46 5.60	6.00 6.00	6.25 6.25	0.43 6.88 6.02
18.24	16.76	16.19	12.03	17.90	17.36	17.67	17.61	17.94	18.43
	6.84	- 6.03	6.34	6'72	6.83	7.41	6.87	6.60	6.32
0.24	0.58	0,12	 0'24	0,51	 0'21	0.16	0.28	0.10	0.16 0.19
0.02	0.03	0.02	0.03	0.01	0.01	0,01	0.13	0.03	0.13
8.57	7.80	6.74	7.03	7.55	7.28	8.03	7.91	7.84	7.08
0.43	0.24	0.20	0.00	0,06	oʻ58	0'49	0.64	0,22	0.63
	Per-centage.  4'32 0'74 6'42 7'06 18'54  7'82 0'24 0'46 0'05 8'57	Per-centage. Per-c	Per-centage. Per-c	Pér- centage. centage. centage. centage.  4'32 4'36 4'68 4'23 0'74 1'00 0'98 1'26 6'42 5'13 4'96 5'45 7'06 6'27 5'57 4'98  18'54 16.76 16'19 15'92  7'82 6'84 6'02 6'34 0'24 0'28 0'15 0'24 0'46 0'65 0'48 0'42 0'05 0'03 0'02 0'03 0'07  8'57 7'80 6'74 7'03	Per-centage. centage.	Pér- centage. centage. centage. centage. centage. centage.  4'32 4'36 4'68 4'23 6'28 5'63 0'74 1'00 0'98 1'26 1'03 0'80 6'42 5'13 4'96 5'45 5'08 5'51 5'03 18'54 16.76 16'19 15'92 17'90 17'36  7'82 6'84 6'02 6'34 6'72 6'83 0'24 0'28 0'15 0'24 0'21 0'21 0'46 0'65 0'48 0'42 0'61 0'23 0'05 0'03 0'02 0'03 0'01 0'01 8'57 7'80 6'74 7'03 7'55 7'28	Per- centage. centage	Per-centage   Per-centage	Per centage   Per centage

(L.)

Period.	No. of Deaths.	Mean	Mean Height	Ra	in.
i citou.	TO OF DOMINE	Temperature.	Barometer.	Depth.	Days.
T		71.6	29.963	2.23	13
January February	235	70 9	30.025	6.53	15
March	197	69.9	30:077	3,31	14
April	177	64.6	30'123	5.42	13
Мау	185	58.7	30.080	6.64	13
June	177	53.8	30.153	.5'53	11
July	173	22.1	30,182	4.53	13
August	186	55.8	30'120	2.96	10
September	168	59.2	30'027	4.45	13
October	191	63·1	30'024	4.07	13
November	194	66.4	29,929	3'17	12
December	236	70.3	29.918	1.87	12
Mean of 12 months	192	63.07	30,049	4.27	12

From the above Table we find the mean number of deaths registered in each month during the past ten years; also the mean temperature, mean height of barometer, and rainfall.

I have the honor to be, Sir,
Your obedient servant,

EDWD. GRANT WARD, Registrar-General.

## INDEX TO TABLES.

		•				<u> </u>		
					-			
·							٠.	
Births—						·		
Quarterly Abstract (1882)				•••				4
, , (1873 to 1882)								8
Children out of Wedlock	•••	•••				•••	•••	9
Triplets and Twins	•••	•••	•••	•••	•••	•••	•••	9
To Alia' Clalana	•••	•••	•••	•••	•••		•••	17
T., 1 TO	· · · ·	•••	•••	•••	•••	•••	•••	17
In each Ward of the City, in propo	ntion to	Donth	a ka	•••	•••	•••	•••	13
In each Suburban District	rmon to	19 Califf	s, œc	•••	•••	****	••,•	13
At Sea, Registered in the Colony	•••	••••	•••	•••	•••	•••	•••	60
, ,		•••	***	•••	•••	•••	•••	12
In each Ward of the City	•••	•••	•••	•••	•••	•••	•••	14
1 1 2								
Deaths—					•			
Quarterly Abstract (1882)				•••	•••	•••		41
" " (1873 to 1882)	•••	•••	•••		•••			10 ·
In the Colony	•••		•••					17
In each District	•••			•••	•••	·	•••	17
In each Ward of the City, in propo	rtion to	Births	s, &c.		•••	•••	•••	13
In each Suburban District		• • •	•••					13
Infants (1873 to 1882)	•••	****	•••	•••			•••	- 11
Males, at Ages, New South Wales,	with Dis	eases :	and Age		٠			20
" City of Sydney,	,,		"					29
" Suburban Districts,		•	"				•••	38
" Country Districts,						•••		47
Females ,, New South Wales,	, ,,		"	•••	•••		•••	23
City of Sydney			"	· · · ·			•••	32
Subunban Districts	"		**	•••	•••		•••	41
Country Districts			"	•••	•••	•••	•••	5.0
Both Sexes , New South Wales,	"		"	•••	•••	,	•••	26
City of Sydney	'n		,,	•••	•••	. :: :	•::	35
Suburban Districts	"		"	•••	. ;**	•••	•••	44
			"	•••	•••	•••	••	53
", " Country Districts, From each cause, in the City of Syc	,, Janes		"	•••	•••.	•••	•••	55 57
	_	•••	*,*;*/	•••	•••	. ***	. •••	
Monthly Mortality  At Sea, registered in the Colony	•••	•••	•••	•••	•••	. <b></b> .	•••	56
	•••	•••	•••	•••	•••	•••	•••	60
Mortality, Temperature, &c Diseases classified (1873, 1874, 1875		 1077 ·	 1 <i>01</i> 70 10:	 70. 10	 00 1001	1 4	•••	15
compared)		10//, .		19, 18	o∪, 1881	l, and 18	882,	. 14
In each Ward of the City		•••	•••	•••	•••	• • • •		12
Deaths from all Ages (from 1 to 100		•••	•••	•••	•••	•••	•••	12
	- J	•••	•••	•••			•••	
Marriages—			•					•
· •		•					-[	
Quarterly Abstract (1882)	•••	•••	•••	•••	•••	•••	•••	4
" " (1873 to 1882)	٠	•••	•••		•••	•••	•••	5
In the Colony	•••	•••	•••	•••	•••	•••	•••	17
In each District	•	•••	•••	•••	•••	•••	•••	17
Denominations (1882)	•••	•••	•••	•••	•••	•••	•••	19
" (1873 to 1882)		•••	•••	•••	•••	•••	•••	6
Registration Districts and District I	-		•••	•••	• •••	•••	•••	60
Temperature, Height of Barometer,	Rain, &	c. (187	'3 to 188	32)	•••			15
							·	
1 1 1 1 1 1	***************************************							

### APPENDIX.

#### A.

Table showing the number of Marriages, Births, and Deaths registered in the Colony of New South Wales, during the Year ended 31st December, 1882.

	Marriages.		Births.			Deaths.	
	marriages.	Males.	Females.	'Total.	Males.	Females.	Total.
Sydney Suburban Districts	1,953 1,109	1,877 2,970	1,877 2,906	3,754 5,876	1,411 1,3 <b>3</b> 8	1,114 - 1,159	2,525 2,497
Metropolitan Country Districts	3,062 3,886	4,847 10,240	4,783 9,832	9,630 20,072	2,749 4,847	2,273 2,947	5,022 7,794
	6,948	15,087	14,615	29,702	7,596	5,220	12,816

B.

Table showing the number of Marriages, Births, and Deaths registered in each District of the Colony of New South Wales, during the Year ended 31st December, 1882.

			Tot	tal.		Births.				· · ·	
District.	Population, Census, 1881.	Mar- riages.	Births.	Deaths.	Inclu Illegitima	ding te Births.	Illegi Bir	timate ths.	Dea	ths.	Excess of Births over Deaths.
					м.	F.	М.	F.	М.	F.	
I.—North-eastern.  1. Richmond River Lismore 2. Tweed River 3. Grafton Maclean Ulmarra 4. Macleay River Bellinger River Nambuccra River 5. Port Macquarie 6. Manning River Barrington 7. Port Stephens 8. Dungog 9. Clarence Town 10. Paterson 11. Raymond Terrace 12. Maitland (West) Upper Hunter Minmi Greta 13. Morpeth	} 9,266  \ 7,744  \ 7,123 \} 9,309 \} 5,945  5,643 4,103 5,703 \} 4,944	\begin{cases} \ 16 \\ 52 \\ 67 \\ 29 \\ 22 \\ \65 \\ 11 \\ 60 \\ 17 \\ 18 \\ 23 \\ 95 \\ 4 \\ 25 \\ 15 \\ 18 \end{cases} \end{cases} \end{cases} \ \ \ \ \ \ \ \ \ \ \ \ \ \ \ \ \ \ \	130 292 39 274 166 85 236 45 39 89 291 47 112 96 41 87 107 116 251 58 54 91 158	22 77 77 91 36 17 59 8 5 20 62 8 24 31 8 24 35 31 143 10 14 28	62 146 22 127 77 40 118 20 22 53 147 23 52 49 19 45 59 127 33 21 39 76	68 146 17 147 89 45 118 25 17 36 144 24 47 22 42 48 51 124 25 33 52 82	1 4 2 1 2 4 2 3 1 1 1 4 12 2 1 1 3	1 1 2 3 3 3 2 1 1 4 8 1 3 6	9 44 48 24 11 29 5 3 14 39 8 10 20 5 12 177 21 79 6 4 13 26	13 33 	108 215 32 183 130 68 177 37 34 69 229 39 922 65 33 63 72 85 108 48 40 63
14. Patrick's Plains 15. Muswellbrook Denman 16. Scone- 17. Murrurundi Total	7,021	$ \begin{array}{c}                                     $	280 90 49 120 70 3,513	92 32 8 37 27	136 44 26 64 39	144 46 23 56 31 1,762	8  1 4 1	6 8 3 1  	20 47 20 6 19 19	45 12 2 18 8	188 58 41 83 43
II.—NORTH MIDLAND.  1. Tenterfield	4,855 6,900 7,186 15,222	$ \begin{cases} 27 \\ 38 \\ 19 \\ 53 \\ 84 \\ 8 \\ 14 \\ 6 \end{cases} $	164 214 112 282 372 111 149 49	46 71 54 52 131 29 38 15	93 102 44 137 206 60 83 24	71 112 68 145 166 51 66 25	1 3 1 7 4 4 2	2 3 2 6 3 1 	31 42 29 34 83 18 28	15 29 25 18 48 11 10 6	118 143 58 230 241 82 111 34
Total  III.—NORTH-WESTERN.  1. Tamworth Gunnedah 2. Nundle 3. Warialda Moree Bingara 4. Cassilis 5. Dubbo 6. Coonabarabran Coonamble	} 13,238 } 5,490  } 13,004 } 2,219	249	387 302 53 103 71 43 71 422 112 90	130 132 9 14 14 10 15 270 37 60	187 165 27 43 39 20 32 230 58 50	200 137 26 60 32 23 39 192 54 40	10 8  1 1 5 1 3	12 4 1 1  1 3 3	76 80 8 9 9 6 6 167 23 34	54 52 1 5 5 4 9 103 14 26	1,017 257 170 44 89 57 33 56 152 75

### B—continued.

	•		"Tota	āl.		Births.					
.District.	Popula- tion, Census,	Mar- riages.	Disthe	Deaths.	Includ Dlegitimat	ling e Births.	Illegiti Birtl		Deat	hs.	Excess of Births over Deaths.
•	1881.		Births.	Deams.	м.	F	'м.	F.	м.	F.	D Caulin.
III.—NORTH-WESTERN—contd.			١								
7. Molong		.28	241	52	126	115	6 2	6	23 53	29 25	189 103
8. Forbes		$\sqrt[3]{\frac{31}{8}}$	181 50	78 19	90   28	$\frac{91}{22}$		4.	13	25 6	31
Parkes		7 21	84	23	47	27	2	1	13.	· ·10	61
9. Walgett		§ 27	1'08	.∻68	55	-53	3	. 7	53	15	40
10. Narrabri	\ \	( 33	140	80	. 72	68	2	7	51	29	60
Total		453	2,458	1,011	1,269	1,189	45	50	624	387	1,447
IV.—METROPOLITAN.											
1. City of Sydney	103,379	1 7	3,754	2,525	1,877	1,877	220	220	1,411	1,114	1,229
2. Balmain	16,929	$\begin{cases} 118 \\ 10 \end{cases}$	808 71	298 30	415	393 37	$\begin{bmatrix} 6 \\ 2 \end{bmatrix}$	8 1	176 20	$\begin{array}{c} 122 \\ 10 \end{array}$	$\begin{array}{c} 510 \\ 41 \end{array}$
Leichhardt	10.856	111	508	259	260	248	17	11	149	110	249
4. Newtown		173	7.46	372	352	394	12	14	186	186	374
5. Redfern		{ 84	695	285	366	329 289	6 8	14 · · 11	$\begin{array}{c} 141 \\ 123 \end{array}$	144 108	410 338
6. Waterloo	. ]	85	569 573	231 .233	.288	285	8	8	118	115	340
Randwick		9	44	19	22	22			13	6	25
Waverley		22	105	54	44	61	1	2	26	28	51
Woollahra		( 48	132	48 213	64 244	68 226	3 3	1 8	25 121	23 92	84 257
8. Canterbury Petersham		152	693	.260	385	308	6	7	137	123	433
9. St. Leonards	13 .	) 90	411	168	195	216	3	1	87	81	243
Manly		} 15	51	27	21	30			16	11	24
Total		3,062	9,630	5,022	4,847	4,783	295	306	2,749	2,273	4,608
V:-EAST MIDLAND.	75.500	168	689	254	334	355	.16	.10	.155	99	435
1. Newcastle		37	280	95	145	135	.6	.2.	56	39	.185
Wallsend	1. /	3 48	353	99	193	160	6	7	57	42	.254
Waratah	)	.( 3	27	11	.12	1.5	2	••••	5 15	9	16
2. Wollombi		$\begin{cases} 9 \\ 6 \end{cases}$	67	24	34	33 12		1	4	.2	14
4. Brisbane Water	11 7	[ §	106	30		56		.1	15	15	76
5. Windsor		37	225	81	120	105	6	7	38	43	144
6. Richmond	)	1 20	136 225	40		68 102	2 2	. 5 . 8.	39	18 42	96
7. Penrith			305	347	1	160	13	8	272	75	
Central Cumberland		( 29	315	113	157	158	8	2	60	53	202
9. Ryde			106	112		56	1 1	.1	70	42	
10. Liverpool	)	( 25	116 107	335		52 56	1	4.3	302	33	64
11. Campbelltown         12. Camden	$\{15,723$		106	50		57	1		32	18	56
13. Picton		( 14	110	55	49	61	. 4	2	34	21	55
Total		608	3,293	.1,776	1,652	1,641	68	61	1,201	575	1,784
VIWEST MIDLAND.		40	344	94	179	165	-5	. 10	60	34	.250
2. Cowra	} 10,402	1 29	134	34	69	65	3	.1	17	17	.100
3. Hartley		51	334	112		165	4 9	3 9	96	48	.225
4. Bathurst	11	$\binom{109}{25}$	310 216			141	7	6	49	30	.13
East Macquarie	12,828	$\frac{1}{16}$	1 .			77	.5	.4	21	.24	.129
-5. Sofala	()	1 7	-64	-29	27	37	1	1	22	7	3
6. Orange	9,472					193	9	.8	82 47	53	13
7. Wellington 8. Tambaroora	6,034	$\begin{vmatrix} -37 \\ 1 \end{vmatrix}$				102			18	3	
Hill End		1 7	1			26			13	. 3	3
9. Mudgee	\ \ 17,97'					168		6		48	.22
Gulgong 10. Rylstone	::: ] ·	28				64 87		5		16 36	
Total		516	2,845	1,00	3 1,443	1,402	59	.64	615	393	1,83
VII.—South-eastern.					100				20	90	10
1. Wollongong	···· } 7,209	$\left. \left. \left. \left. \left. \left. \left. \left. \left. \left. \left. \left. \left. \left$				1			$\begin{array}{c c} 32 \\ 3 \end{array}$	1	
Woonoona	٠٠٠٠١ ر	۰ ۲								21	. 12
3. Berrima			179	6	0 86	93	1		:30		
Robertson		8		1 .	35				. 6		
4. Shoalhaven		$\left\{\begin{array}{c}48\\17\end{array}\right\}$							1. 12		
5 Illadulla		28				1			14	ه   ر	3 9
5. Ulladulla	l )	1 6 20.									
5. Ulladulla 6. Broulee		4 } 4	67	7 1					6		
6. Broulee	{ 11,48	.   1	67	7 1							

### B—continued.

	<u>.</u>	:	Tot	al.	ju Is	Births.			i!		i ·
District.	Popula- tion, Census, 1881.	Mar- riages.	Births.	Deaths:	Inclu Illegitima	ding te Births.	Illegit Birt		· Dea	ths:-	· Excess- of Births over Deaths.
					М.	F!	M).	F.	М.	F.	
VIII.—South Midland.					Fi .						
1. Braidwood	6,948	39	200	77	105	95	5	4.1	50	27	123
2: Cooma	} 10,751	58	279	76	135	144	5	8:	47	29	203
3! Bombala	3 10,701	29	139	34	70	69	3	1.	21	184	105
4! Goulburn	)	(120	307	157	166	141	8、	2:	99	58	150
Argyle	17,204	34	324	96	17.2	152.	9	6:	1 55.	41	228
Crookwell	J)	17	57.	33	. 32	<b>25</b> .		-:	. 23	. 10	24.
5. Albury		90	227	111	117	1110	4	7	70	41.	116
Hume	9,281	40	310	108	145	165	6	5	62	46	202
6: Gundagai	( C 507)	22	145	61	78	67.		4	35	26	84
Adelong	6,531	3. 28	115	43	60	55	2	3	26	17	72
Cootamundra	C COT	.( 31	126	46	66	60	1		24	22	80
7. Tumut	6,685	17	117 176	47 88	61	56	2	2:	33	140	70.
Gunning	\frac{1}{2},893.	13	93	37	91	85	3		51	1 37	88
9: Queanbeyan		43	192	66	. 108	47	1 3	1	18	19	56
10. Burrowa	4,306	19	130	55		84.		41	: 45.	21	126:
Grenfell	1	( 13	108	38	7.2 59	58. 49	$\begin{array}{c c} 1 \\ 1 \end{array}$	11	36	19	751
Temora	5,546	26	113	55	61	52.	3	41	24	14.	709
11: Young	<u>{</u> ;	54	250	123	132	118	4	3:	34	21	58:
Murrumburrah	11,850	3	84.	32	56	28	-	4	79.	44	127
Deterrain our air	7	<u> </u>	04.	34	30	40	•••		22	10	52°
		747	3,492.	1,383	1,832	1,660.	61	59:	854,	529	0.700
,			0,102	1,000	1,002	.1.,0.00.	- 01	09:	0041	529	2,109
IX:-South-western.							Ī. —				
1. Deniliquin	13:	C 36	132.	71	56	76.	3	11	48.	23	61:
Jerilderie	17:	5.	27.	19	19	8-	ı i	1	11	8	8
2. Moama	8,908	3: 7	71:	26	40	31.			13	13	45
3. Moulamein	<b>)</b> .	( 4-	22	2	13.	. 9.	1.		2	,	20
4: Balranald	8,135	17	55	17	26	29	<del>-</del>		11	6.	381
5: Bourke	١ ١	( 45	170	113	75	95.	3	3:	82.	31	57
Cobar	8,125	42	93.	75	50	43.	ľ	1	49	269	18:
6. Нау	*	66	189	105	111	78	7	$\tilde{2}$	62.	43	84
Hillston	*	11	128.	46	70	58.		ī	28.	18	820
7. Wentworth	).	· 25·	76	20	35	41	1		13	7	56
8. Wilcannia	<b>/</b>	30	77	81	40	37.	ī		55	26	
Milparinka	6,149	) 5	10	31	8	2		l	20	ii	
Menindie	)	( 7	39	24	26	13			15	9.	15
9. Wagga Wagga		( 83	351	128	176	175.	2	4:-	. 64.	64	223
Narrandera	18,347	25	145.	54	54	61	.1	2	38		61
Urana	)!	C	43	18	19	24		•••	12.		25
Total		408	1,598	830	818	780	21	15	523	307	793
GRAND TOTAL					ļ	<del></del>	<u>-</u>	ļ		ļ	
GRAND FOTAL		.6;948	29,702	12,816	15,087	14,615	635	626	7,596	5,220	17,172

The deaths in the Districts of Wilcannia, Milparinka, Parramatta, Ryde, and Liverpool exceed the births by 292, which will reduce the excess of births over deaths to 16,880.

\* Included in Balranald.

# C. MARRIAGES—1882.

	<u> </u>	Syd	ney.			Subi	ırbs.		Con	untry	Distric	ets.		То	tal.	
Denominations.	Mar-		Mark	s.	Mar-		Marl	rs!	'Mar-	,	Marl	(S.)	Mar-		Mark	s.
	riages	M.	F.,	Total.	riages.	М	F	T otal.	riages:	м.	F.	Total.	riages:	М.	.F.	Total.
Church of England Romani Catholic Presbyterian Wiesleyan Primitive Methodist Congregational Baptist Hebrew German Evangelical Christians Independent Free Christian Church	776 300, 297. 88 8 317 44. 20 6 2	36. 23. 11. 6 21. 2	47 31 13. 5  35 4	83 54 24 11  56 6 1	409 201 140 108 42 110 8 1 2	15. 15   1 	13 20 2  2 2: 	28 35 2  3 2.	814 518 508 84 89 27, 1 6	110 64 7 13 7, 2	121 68 14 10 5 3 	231 132 21 23 12 5 	1,315 955 704 134 516 79 22 14 2	161 102 18 19 7 24 2	181 119 29 15 5 40 6 1	342 221 . 47 . 34 . 12 . 64 . 8 . 1
Registrars' Offices	95	2_	4	6	87.		7.	7	252_	18	.21.	. 39	3 434	20	32	52
•	1,953	101	140	241	1,109	31	46	77	3,886	222	242	464	6,948	354	428	782

D 1...

DEATHS from all causes of Males, at different ages, registered in New South Wales, from 1st January to 31st December, 1882.

				1				Dece		1, 10		· · · · ·	,			1			1			,
CAUSES OF DEATH.	Under 1 year.	1 to 2 years.	2 to 3 years.	3 to 4 years.	4 to 5 years.	5 to 10 years.	10 to 15 years.	16 to 20 years.	20 to 25 years.	25 to 30 years.	30 to 35 years.	35 to 40 years.	40 to 45 years.	45 to 50 years.	50 to 55 years.	55 to 60 years.	60 to 65 years.	65 to 70 years.	70 to 75 years.	75 years and upwards.	Ages not specified.	Total.
										1												
Class I.—Ordře 1.													}									
1. Small-pox	3	1							· 1	1	1		3	2				,			·	12
1a. Chicken-pox	 1			 1																		
3. Scarlatina		3	 4	2	2	3		2	2		ï		i	·				•••				20
3a. Diphtheria		$\begin{vmatrix} 9 \\ 1 \end{vmatrix}$	16 3	11 2	8 1	26 3	2 1	1		2		"i	1		1	•••						84 12
5. Croup	17 26	. 19 11	19 2	13 3	14 2	10 3	2	2				,					• • • • •					96 47
7. Typhoid (and Infantile																٠					Ì	-
Fever)	12 8	.8 1	5	6	4.	14	9	26 	40 2	40 1	18	20 1	12 2	16 2	12 2	5. 3	1	2	2 2	3 1	-4± 	259 27
9. Metria										]						•••			·			
11. Influenza	7	2			1								1	1	2	1	1		2		1	19 106
12. Dysentery	24 283	8. 71	3 8	1 2	1 2	2 3	 1	1	4 	1	3 1	3 2	2 2	5 5	9 3	3 4	8 8	14 8	8	6 7	 2	418
14. Cholera	16	9	 :					 1	1		1	2	1	2	1	<b>2</b> 	1	1	1	2	1	41
16. Remittent Fever	2					 2	1			 2	 2	 1			 2	۰ 1	2	 1				3 23
17. Rheumatism		1	1				1	5 	1		1											2
	406	145	61	41	35	66	17	38	52	47	28	30	25	34	33	19	22	27	21	20	8	1,175
ORDER 2.			·						<del>.                                    </del>									<del></del>				
1. Syphilis	13		 1	•••		•••	•••		. 1	1				1 2		*	1 2	 5			 1	17 13
3. Hydrophobia					•••	•••																
4. Glanders		<u></u>	••;				<u></u>					····								<u> </u>		
	13		1				···		1	1			···	3	···		3	5	2		1	30
ORDER 3.										3	2	1	1	4	4	1	9	4	1	1	10	42
<ol> <li>Privation</li> <li>Want of Breast-milk</li> </ol>	52	2				1			•••													54
3. Purpura and Scurvy 4. Alcoholism—	.1		•••			•••			1		•••	•••	2	•••	•••	•••	•••	•••	•••			4.
<ul><li>a. Del. Tremens</li><li>b. Intemperance</li></ul>			. •••			•••			1 1	2 4	4 3	8 6	4 7	6 8	. <b>3</b>	 7	7		1	l 1	3	33 53
5. Rickets	ï					•••												:::			:	, 1
	54	2				1			3	9	9	15	14	18	15	8	17	4	3	2	13	187
Order 4.					<u> </u>							<b></b> -	·						i—			
1. Thrush	22	1					•••		•••	,····							•••					23
2a. Hydatid	•••				ï							•••	1	1			•••	2	1			6
	22	1			1	•••	,						1	1				2	1			29
Total, Class I	495	148	62	41	-36	67	17	38	56	57	37	45	40	56	48	27	42	38	27	22	22	1,421
				<del></del>			<u>'</u>			<u> </u>		-	_	<u> </u>				<u> </u>	\ <u>-</u>	_		
CLASS II.—ORDER 1.																				ŀ		
													1	1		2	ļ			2		. 6
1. Gout	6	3	3			1	3	3	2	2	3	2	1	4	11	5	19	9	16	8	4	105
3. Cancer	 2				 1	 1		2	2 2	 2	3 2	1	8 2	12 3	17 1	14	11	19	11	14		118 23
3b. Polypus	,		<b></b>						 1		<b>.</b>			•••								
5. Mortification	2						ï		î	ï	1	1		1	2		i	i		2		14
	10	3	3		1	2	4	5.	8	5	9	8	12	21	, 31	21	36	30	27	26	5	267
Order 2.																				-		
1. Scrofula	59	1 24	1 1	1	1	1		2	1	:::	1											11 - 85
3. Phthisis	10	2	4	3	1	3	6	32	67	76 2	67	58	59	50 2	50	19	10	10	7	1	2	537 9
3a. Hæmoptysis 4. Hydrocephalus	iï	ii			•••																	22
4a. Abscess		ļ ···	1	2								1		1		1	ļ	1		1.		9
	82	38	7	7	2	4	6	34	68	79	72	59	59	53	51	20	10	11	7	2	2.	673
Total, Class II	92	41	10	7	3	6	10	39	76	84	81	67	71	74	82	41	46	41	34	28	.7	940
	<u>l</u>	١.	ι	l	ι	1	1	'	1	<u> </u>	1	1	1	· .	l 	·	1 	1	1	1		

## D 1—continued.

1			<del></del>	. ,			1 1	<u> </u>	1 1	, ,			1	-			r					<del></del> 1
CAUSES OF DEATH.	Under 1 year.	1 to 2 years.	2-to 3 years.	3 to 4 years.	4 to 5 years.	5 to 10 years.	10 to 15 years.	. 15 to 20 years.	20 to 25 years.	25 to 30 years.	30 to 35 years.	35 to 40 years.	40 to 45 years.	45 to 50 years.	50 to 55 years.	55 to 60 years.	60 to 65 years.	65 to 70 years.	70 to 75 years.	75 years and upwards.	Ages not specified.	Total.
CLASS III.—ORDER 1. 1. Cephalitis 2. Apoplexy 3. Paralysis 4. Insanity 5. Chorea 6. Epilepsy 7. Convulsions 8. Brain Disease, &c	40  .2  345 18	13 1   46 4	6   6 6 7	2   1 2 3	2    2	4   6 1 11	8 1  3  5	2 1 1  1  8 13	2 1 2  3  5	3   3  6	.: 3 9 2 :: 3 :: 6	1 7 5 4  1  9	1 5 7 3  5  11	3 15 7 1  6  13	 18 9 7  6  12	 15 13 1 1 1  10	2 21 18  2  7	 14 13 1  4  6	1 7 14  2  8	11 16  1  6	1 1 2	90 122 117 21 1 49 400 158
,	<del>4</del> 00												- 52				30.					996
ORDER 2. 1. Pericarditis	 6		1	 1		2  6	10	.: 6	2 1 3	1 3 12	2 2 14	1 3 16	1 2 30	 6 30	1 5 38	2 33	1 3 37	 2 37	 25	1  20	6	12 29 332
		1	• 1	1		8	10	6	6	16	18	20 	33′	36	44	35	41	.39	25	21		373
ORDER 3.  1. Laryngitis	1 171 2 60	1 41  35	3 14  13	 4 1 2	 2 1 4	2 8 2 12	 4 2 8	 2  11	 4 1 35	3 2 20	 1 2 25	 4 6 26	1 6 5 42	2 5 6 37	 10 7 26	23 2 24	 24 3 28	8 1 20	 15  16	34 2 9	 1  4	10 384 45 457
Lungs, pulmonary 5. Asthma	28	5	1	1	 1		5	1	3	4	2 1 3	4	3	3	2	6	8	1	1 2	2 4	1	91 31
6. Lung Disease, &c	15 279	86	34	1 9	 8	25	$\frac{2}{22}$	1 15	4 48	3i	34	45	63	60	56	5 63	71	34	34	51	$\frac{1}{7}$	1,075
	213		04									<del>4</del> 0					1		34			1,075
ORDER 4.  1. Gastritis	18 90 3  2 2 9  7  7  12 2	8 19 1 1 1 1 1 1 1 1 1	4	4		 6 1  1   1 	1 1 1 	7 4 1  1  1 	8 5 1 1 1 2 1 1	 10 1    1	1 3  2  1 	4 1 1 1 1 3 7	6 2 1 1 1 2 1 7	2 5  1  2 2   7  2 1 1	2 6 1 2 1 1 5 	 4 1 1 1 1    1	5 1 1 1 1 2 2 3 13	1  1    4 2 3	1 3  1 1  1   3	2 2  2    	3        2	37 196 24 10 11 15 26 1  22  27 19 84 2
10. Spicen Disease, &c	149	31	4	4		10	9	15	21	16	9	19	22	35	36	19	29	18	14	8	6	474
ORDER 5.  1. Nephritis 2. Ischuria 3. Nephria 4. Diabetes 5. Stone 6. Cystitis 7. Kidney Disease, &c	1 1 1 	2  3  1	2   1				1	 1 	 4 1  1	1  3   2	9 1	1  6 3  1	4	3  7  1  3	 1 4  1 1	2  7  1 3	3  7 1  2 9	2 1 3  1 4 9	 1 2 1  1	1  6  1 6 2		23 4 68 9 4 19 37
·	4	6.	3		<u></u>	····	3	2	6 	6	10	11	15	14	7	13	22	20	6	16		164
ORDER 7.  1. Arthritis		1						1				 1		1								3 1 2
		2		<u></u>	<u></u>			2	<u></u>			1		1			•••		<u> </u>			6
ORDER 8. 1. Phlegmon	 1 8 	1 1 2										2	2	1	 1		1	1	 2 2	· : : : : : : : : : : : : : : : : : : :	 	 11 12
Total, Class III		192	60	22	12	65	61	53	94	85	94	125	167	192	196	171	214	150	115	130	 23	3,073
Lovar, Class 111	304	[		1	"				"			-20	'	100	1.00				110	100	<i></i>	0,070

					-			· .				,		·	-						
	Greand Totali	Gauses not specified on ill-defined	Sudden death's (bause unascertained)	Total, Class V	Violent Deaths (not classed)	Ohder 5.—Execution: 1: Hanging:		ORDER 4—SUICIDE.  1. Wounds { Ganshot } (Out, Stab)&c 2. Poison	· :	OEDER-3.—HOMICIDE.  It Murder	: :	ORDER 2.— VIOLENT DEATHS IN BATTLE.  Il Gunshot Wounds: 2: Sword and Bayonet Wounds	•	CHASS V.—Orderal.—Acci- Dense or Neglighbore: 11 Fractures& Contusions 12. Wounds { a. Grunshot.} 2. Wounds { b. Cuts} 33. Burns and Sealds 34. Poison 4a. Bite of Snake or Insect 5. Drowning 5. Sunfocation 7. Otherwise	Total, Class IV	ORDER 4. 1: Atrophy and Debility	Order-3.		Glass IV.—Onder 1. It Premature Birth 2: Cyanosis	CAUSES OF DEATH.	
	2;121		:	23	:	:	:		62	ю:	:	:: : .	21	13: :: : <u>4</u> 4: :	659	372:	:	287	162 10  12:	Under 1 year.	,
	488	:	:	10.	:	;	[:		-:	: :	1:		.10	. н <u>ф</u> : ю : ю: : :	97	34	:	63,	63: : : :	1 to 2 years.	
	165	: -	:	32	:	:	] :		=	닏:	1:		:31	15. 29.21	1	1.	:	:		2 to 3 years.	
	.81	:	:	11	1:	:	:		:	: :	:		111	0 LT 4	:	:-	:	;	1111	3 to 4 years.	
	59	:	:	00	:	] : ·			:	: ::	:	: : :	8	2 1 1 1 1 1 1 1 1 1 1 1 1 1 1 1 1 1 1 1	<u>  :                                   </u>	:	<u> </u> :	:	::::::	4 to 5 years.	
	186	<b>1</b>	<u> </u>	47	:	:	:				†: <u> </u>		47	117 3 1 1 1 1 2 2 3	:	1:	:	1:	: : : : <b>:</b>	5 to 10 years.	
	128-	100	:	38	н	: 7	:			: :		: : :	137:	19 11 1 1 1 1 16	<u>                                     </u>	:	<u> </u>	[:]	:::::	10 to 15 years.	D'
	182	:	:	52	]:		:		:	: :	<u> </u> :		52:	25. 25. 26.	<u>  :                                   </u>	[ ;	<u> </u>	<u>                                     </u>	<u> </u>	15 to 20 years.	H
	278	:	:	52	;	:	1	i i i i <sub>H</sub> i	120	, №		i : - :	49.	23	:	<u>  :</u>	:	:		20 to 25 years.	22 conti
	289	129	i :	61	100	н	29.	:::::29:	ω	დ:	[:		53	29 1 1 18 22	:	1:			::::::	25 to 30 years.	22 continued:
_	277	:	: .	65	100	<u>                                   </u>	ဃ	н: :: ю	<u> </u>	≟:	1:	:: -:	58	34 1 1 15 15	:	:	1-:	:		30 to 35 years.	
_	310-	1		72	12	1	4-	: =: ===	1:	: :: ```	1:		65	16 2 2 16 16	:	1:	:	]:		35 to 40 years.	
	336	100	:	56	<u> </u>	;	60	HHHH: 22	12	нн	:	: : :	47	1: œ: 22: 11: 85	<u> </u>	:	:			40 to 45 years.	
	369 -	υ,	:	42	H	:	44	: HØ: H;	-	: بر	<u>  : </u>	:::::	36	26 1 1 1	]:	1:	:			45 to 50 years.	
	379	6	:	47	ట	:	6	121:11	:	: ;	1:	:::::::::::::::::::::::::::::::::::::::	38	22 1 1 1 1	:	:	<b>:</b>	:	:::::	-50 to 55 years.	
	269- 4	. 75	:	28	100	:	οί	:	:	: <b>:</b>	:		21:	12 2 2 2 1 1 1 1 1 1 1 1 1 1 1 1 1 1 1	:	:	:		11111	55 to 60 years.	
	425 3	22	:	8	<u> </u>	:	6	: 4::2	<del></del> ;	<u> </u>	<u> </u> :	1 1 1	33	··· 6: 1441: 10 ··· 10	81		82	:	::::::	60 to 65 years.	
	303 3	μ.	i:	21		:	1	: 2: : 1:	+ 1		:	: : -;	<del>†                                     </del>	: 12: 212: : 9	52 1	:	52			65 to 70 years.	
	314 5	:	:	σ_	:	:	+	i i i +i i	+ 1	::	<u>                                     </u>	<u> </u>	7	: H: : 10: H: : 10	130 3	<u>                                     </u>	130 3	!	::::::	70 to 75 years.	,
	540	:	:	<u></u>	: .	:	:	1 1 1 1 1 1	- !	: :	<u> </u>	: : :	∞		352	:   :	352	:		75 years and upwards.	
_	97	28	:	15	1:	<u> </u>	య	ъ: : : : :		: µ	:	i i i	F	:: <u>4</u> :: 1	22	: 	120	:	::::::	Ages not specified	•
	7,596	52	:	736	16	ယ	4	10 5 11 4	13	2 11	:	:: :	660	322 22 15 38 30 29 20 20	1,374	407	.617	350	162 10  12 166	Total.	

D 2.

DEATHS from all causes of Females, at different ages, registered in New South Wales, from 1st January to 31st December, 1882.

			a	1	i		<u></u>				i	1		·	1	i		i	-	- 1	roi I	1
CAUSES OF DEATH.	Under 1 year.	1 to 2 years.	2 to 3 years.	3 to 4 years.	4 to 5 years.	5 to 10 years.	10 to 15 years.	15 to 20 years.	20 to 25 years.	25 to 30 years.	30 to 35 years.	35 to 40 years.	40 to 45 years.	45 to 50 years.	50 to 55 years.	55 to 60 years.	60 to 65 years.	65 to 70 years.	70 to 75 years.	75 years and upwards.	Ages not specified	Total.
CLASS I.—ORDER I.  1. Small-pox  1a. Chicken-pox  2. Mensles  3. Scarlatina  3a. Diphtheria  4. Quinsy  5. Croup  6. Whooping-cough  7. Typhoid (and Infantile	2  1 3  14 38	1  3 4 8 1 16 12	1  1 2 16  12 6	 3 15 1 16 4	 2 13 1 3	1  2 3 27 3 15 2	 1 5  1	2 2	.22	1   1 	1	2 			 1 							7 19 91 6 77 62
Fever)  8. Erysipélas  9. Metria  10. Carbuncle  11. Influenza  12. Dysentery  13. Diarrhea  14. Cholera  15. Ague  16. Remittent Fever  17. Rheumatism	11 3  12 24 261 22 	7  2 7 69 7  1	7 2  4 3 12 3 	4  2 2 6 1 1	4 2 1	13 , 1 1 4 1 1 1 1	22 1 1 3	25   2  	29 1 3  3 1 1  4	22  9  3 1 	15 1 5  1 2 2 	9  1 2 5 1 	11 6  1 1 1	5 1 2  1 3 	3 1 1 1 1 2 2 	2 1  1 2 3 1 	1   2 8 2   2	  3 7 2 	   9  	 12 1 7 	1    	191 13 27 1 26 56 408 45 1 23
18. Pyæmia												•••		1				'	****		•••	2
	392	139	70	55	26	75	34	32	46	38	28	22	22	14	14	12	15	12	11	12	1	1,070
ORDER 2. 1. Syphilis									1  					1 · · · · · · · · · · · · · · · · · · ·		1 	 1 					13
	10					•••		٠ '	1		···· ′			1		1.	1			'		14
									-		~	-										
ORDER 3.  1. Privation	47	 1 2				 1 					  4	  7	  4	  1			  2	****	 1	 1		.48 .3 .1 .34
•	47	3				1				2	4	7	4		1	2	2	<u> </u>	1	1	1:	-86
ORDER 4. 1. Thrush	14	1	 1 	 1  1	1  1	1 		 1		 1.	: : : : : : : : : : : : : : : : : : : :	:: :: .	1									16 3 6
Total, Class I	463	143	71	56	27	77	34	33	49	41	35	29	27	23	15	115	18	12	12	13	.2	1,195
CLASS II.—ORDER I. 1. Gout 2. Dropsy 3. Cancer 3a. Tumour. 3b. Polypus 4. Noma 5. Mortification	3	4	1	1	2 1  1		2	1	14 11 11  12	 2  1	2 9	2 9  1 2.	2 13 1  1	8 14 4	2 13	1 5 11 1  1	9 12 3	3 6 2 3  1	1 9 9 1  2	6 4		5 70 97 17 1  16
ORDER_2.  1. Scrofula	2 52 11  8	2 21 3  3	1 2 	1  1  2	1	 1 4  1 6	1 12	1 1 40 41	11 11 50 	49	1  64  1 66	50	24  1	26 1  2 29	21	9	7	4	1 2	;1 ;1 (		8 76 380 1 13 8
Total, Class II	79	33	4	3	5.	6	15	42	60	54	78,	64	42,	55:	36	:29	:31	19	: 24	.1:2	.1	692
1	1 -	1	1	1	1	<u>`</u>		1	1 "	1 ~	1 ,	1		1	1	1		\ <b>\</b>	4	1		·

### D 2-continued.

								Z(														<del></del> .
CAUSES OF DEATH.	Under 1 year.	1 to 2 years.	2 to 3 years.	3 to 4 years.	4 to f. years.	5 to 10 years.	10 to 15 years.	15 to 20 years.	20 to 25 years.	25 to 30 years.	30 to 35 years.	35 to 40 years.	40 to 45 years.	45 to 50 years.	50 to 55 years.	55 to 60 years.	60 to 65 years.	65 to 70 years.	70 to 75 years.	75 years and upwards.	Ages not specified.	Total.
CLASS III.—ORDER 1. 1. Cephalitis	27 1  255 15	15    68 1	8   14 2	4   1  1	1   1 1 2	6 1 1 5 1 2	5 1  1  3 	1 2 2  4  5	4 1 1  3 1 5	1 3 1  5 1 4	1 2 4  5  4	2 5 3 2  5  8	5 6 4	 10 2 2  3  2	1 9 8 3 5	9 4 2 1 2.	3 12 7  1  6	 8 9  1  4	4 5 1 3	2 2  3	2	79 77 55 12 1 43 341 78
ORDER 2. 1. Pericarditis 2. Aneurism 3. Heart Disease, &c	298  5		24  2 -2	6	 1 1	17  1 5 —	 8 8	14ø 1 6 7	3  17 20	1  16 17	 13 13	25  17 17	15  16 16	 19 19	29  1 17 18	18  1 26 	 16	 24 24	13  12 12	9  13 13	2 	5 3 233 241
ORDER 3.  1. Laryngitis	5 123 3 49	2 38 2 19	 11 2 14	1 8 9	1 2 1 3	2 8  10	 4 2 9	 4 1 9	 1  7	 2 4 18	1 3  13	 6 4 16	2 3 4 12 2	 6 1 11	 5  10	 4 1 3	 14  10	 16 1 5	20 1 6	17  5	2 1	14 297 27 239 69
5. Asthma	3 212	1 66	31	20	7	23	15	16	1 13	29	20	1 1 31	23	2 1 22	3 21	3  13	26	2 1 27	30	1 27	3	9 20 675
1. Gastritis	23 65 5 1  1 2	23  1 	1 3  	1   	  	1 4 2 	6 1 	5 1 1 	6 4	1 10 8 	2 5 6  1	3 4  2 1	4 1 1 	2 5 3 1  3 1	5 2  1 1	2 2	1 2 2 1 	1 7 1 1 2 1	1  1 	  1		42 156 40 7 2 11 7
9. Stricture of Intestines. 10. Fistula 11. Stomach Disease, &c 12. Pancress Disease, &c 13. Hepatitis 14. Jaundice 15. Liver Disease, &c 16. Spleen Disease, &c	5  2 2				 			2 	 1  1  1	 1  1  6	 1  1 1 1	 1  2 1 10	   4 1 7	:: 1 :: 3 5	  1 1 9	 1  2 2 11	1  1  4	3  2	4 2 1	 1  3 1 2		 17  28 12 61
Order 5.	107	28	5 —	1	1	7	8	9	13	27	18	28	18	28	21	20	12	19	10	8		388
1. Nephritis 2. Ischuria 3. Nephria 4. Diabetes 5. Stone 6. Cystitis 7. Kidney Disease, &c	1 	2  	::	 1  	1 	2	 2  1	1    1	 1 	2 1 	 4 1 	3   1	1  3   1	1  7  3	1  4   2	1 2 3 	2  2 1  2	" " " " "	1  4 2 	 1 1  1		9  42 11  1 12
ORDER 6. 1. Overien Dropsy	<u>1</u> 	3	:	1 	1		3	3	1	3	5	4	5	11	7	6	7	2	7	3		.75
2. Uterus Disease, &c  ORDER 7.									1	4	3	2 2	2	2	<u>1</u>	2	1				•••	18
1. Arthritis					1 2	1	1 1		"i … 1		2 2			1	:::		1					5 1 3 9
ORDER 8. 1. Phlegmon	1 9							 1 1 2	1 			 1 			•••	1 				1 	 1.	 6 11 17
TOTAL, CLASS III		181	62	28	17	56	45	51	65	96	77	108	79	102	97	87	92	94	72	61	6	2,109

## D 2—continued.

	,		<del></del>													•						·1
CAUSES OF DEATH.	Under 1 year.	1 to 2 years.	2 to 3 years.	3 to 4 years.	4 to 5 years.	5 to 10 years.	10 to 15 years.	15 to 20 years.	20 to 25 years.	25 to 30 years.	30 to 35 years.	35 to 40 years.	40 to 45 years.	45 to 50 years.	50 to 55 years.	55 to 60 years.	60 to 65 yéars.	65 to 70 years.	70 to 75 years.	75 years and upwards.	Ages not specified.	Total.
CLASS IV.—ORDER 1. 1. Premature Birth 2. Cyanosis	127 9 3 15 95	51			:::::::::::::::::::::::::::::::::::::::	:: :::::::::::::::::::::::::::::::::::	::					::			::		•••	:: :: ::				127 9 3 15 146
	249	51			•••									• • • •								300
ORDER 2. 1. Paramenia	<del>-</del> -			::		•••		2	2 16	24	13	23	8	 4				: :			 1	3 91
	···		<u> </u>			•••		2	18	24	13	23	9	4	<u> </u>		<u></u> .				1	94
ORDER 3. 1. Old Age															 	1	34	26	50	152	2	265
ORDER 4.  1. Atrophy and Debility		34	2	· •••									 ———									369
Total, Class IV	582	85	2				<u></u>	2	18	24	13	23	9	4		· 1	34	26	50	152	3	1,028
CLASS V.—ORDER 1.—ACCIDENT OR NEGLIGENCE.  1 Fracture & Contusions 2. Wounds {a. Gunshot b. Cuts	1  4  2	2  9 1  7 1	5  2   2 	1  6 1  1 	1  3.  1 	5 2	1  5 1  6	2  3 	1 1  3   2 	3  2 	2  1  1 	 1 1   1	3  3  2 	2  1   1	2  1  3 	2   1 	 2 1  1	 2 1 1  1 	3	 1  	 1   2 	29 1  58 6 9  37 9
	15	20	9	11	 5	12	13	5	7	6	4	4	6	4	6	4	4	5	6	1	3	150
ORDER 2.— VIOLENT DEATHS IN BATTLE 1. Gunshot Wounds 2. Sword and Bayonet Wounds 3. Otherwise																				:::	: ::	
,		•••		<u></u>									•••			•••		<u></u>				
ORDER 3.—HOMICIDE.  1. Murder  2. Manslaughter								1  1					1 1	1 1					•••		::	5 2 7
ORDER 4.—SUICIDE.  1. Wounds { Gunshot Cut, Stab,&c 2. Poison								1 1  		1	1		  1	1 1 	1 1	 1		1			:::	 5 4 2
ORDER 5.—EXECUTION. 1. Hanging	<u> </u>			<u> </u>					···		1 					1		1				11
Violent Deaths (not classed)							•••										•••			,		
Total, Class V	19	20	9	11	5	12	13	8	7	7	5	4	8-	7	8	5	4	6	6	• 1	3	168
Sudden Deaths (cause uncertained)				<u></u>									<i></i>									
Causes not specified or ill- defined	Ì				.,.		1	1		<sub>.</sub>	2		1	2	2			1	<b></b>	   •••	18	28
GRAND TOTALS	1776	462	148	98	54	151	108	137	199	·	210	228	166	193	158	137	179	158	164	239	33	5220
· ·-																						

D135-7

Deaths from all causes, of Both Sexes, at different ages, registered in New South Wales, from 1st January to 31st December, 1882.

				`	1			1	1	<del></del>						,						
CAUSES OF DEATH.	Under 1 Kear.	1 to 2 years.	2 to 3 years.	3 to 4 years.	4 to 5 years.	5 to 10 years.	10 to 15 years.	15 to 20 years.	20 to 25 years.	25 to 30 years.	30 to 35 years.	35 to 40 years.	40 to 45 years.	45 to 50 years.	50 to 55 years.	55 to 60 years.	60 to 65 years.	65 to 70 years.	70 to 75 years.	75 years and upwards.	Ages not specified.	Total.
	[	1		)	1	]				1		· ·		1	)		[	1				]
CLASS I.—ORDER 1.															. :							
1. Small-pox	5	2	1			1		2	3	2	2		3	2								23
la. Chicken-pox	٠							···		•••							•••	<i>:</i> ···	,			
2: Measles	1 1	4	1: 6	1 1· 5	4	6	ï	 4	·1 3							•••			•••			10 39
3a. Diphtheria	10-	17	32	26	21	53	7	1		3	1	2	$\begin{vmatrix} 1 \\ 1 \end{vmatrix}$		2							175
4. Quinsy		2	3	3	2	6	i				•••	1							•••			18
5. Croup	31	35	31	29	17	25	3	2		]				ļ								173
6. Whooping-cough	64	23	8	7	2	5														•••		109
7. Typhoid (and Infantile Fever)	23	15	1:2	10	8	27	31	51	69	62	33	29	23	21	15	7	2	2	2	3	5	450
8: Erysipelas	11	1	. 2				î		3	ī	1	1	3	3	3	4	1	lī	2	2		40
9: Metria									3	9	5	1	6	2	1					٠		27
LO. Carbuncle			Ì •••		Ì •••	j <u>.</u>	•••								1							1
11. Influenza	19	15	6	2	1 1	1 3		·.·	 7	1		1	1 3	1 6	3	2 5	1	177	2	2 7	1	45
12: Dysentery 13: Diarrhœa	48 544	140	20	8	4	7	2	1 2	1	3	4 3	5 7	3	8	11 5	7	10 16	17 15	9 15	14	 2	162 826
14. Cholera	38	16	3	1		i			2	ĭ	3	3	2	2	i	3	3	3	1.	2	lī	. 86
15. Ague				1			ļ İ	1	1	•••					1							4
16. Remittent Fever	3	1			1	3	1								•••		;					9
17. Rheumatism		1 1	2			1	4	6	5	3	$\frac{3}{1}$	2	1	$egin{array}{c} 2 \\ 1 \end{array}$	4.	$\frac{2}{1}$	4	1	. 1	2	•••	44
10. Бужши					<u></u>	···	•••		•••				····		•••							4
	798	284	131	96	61	141	51	70	98	85	56	52	47	48	47	31	37	39	32	32	9	2,245
On 01	<del></del>	1	\				<u> </u>				_						l			<u> </u>		
ORDER 2! 1. Syphilis	23					١		l	2	1				2		1	1					30
2. Stricture of the Urethra			i			:::				l				. 2	•••		3	5	2		1	14
3. Hydrophobia			l														<i>.</i>					
4. Glanders								•••												٠		
		1-	-					—														
	23		1			•••	• • • •	•••	2	1				4	•••	1	4	5	2		1	44
ORDER 3.																						
1. Privation						1				3	2	1	1	4.	4	1	9	4	1	1	10	42
2. Want of Breast Milk	99	3												·		·						102
3. Purpura and Scurvy	1	2	• • •			1	•••	•••	1	•••	•••	•••	2	•••	• • •							7.
4. Alcoholism— a. Del. Tremens		l	l						1	2	4	8	4	7	3		1	ĺ	1		3	34
b: Intemperance			:::				···		3	6	7	13	11	15	9		9		2	2	1	87
5. Rickets	1	{								• • •	97979											1
•	101	5		<del></del>	_	${2}$	<u> </u>			11	13	22	18	26	16	10	19	4	4	3	14	273
							···									10	13	4	4		14	2/3
ORDER 4.		Ι.																				
1. Thrush	36	2		•••	1	:		•••													,	39
2. Worms, &c		٠	1	1	1	1	•••	 1	•••.	1	3		2	1	·			 2	1		•••	3
20. Hydabid				•••					•••								•••					12
	36	2	1	1	2	1		1		1	3		2	1 .	l		•	2	1			54
	050		100			144	F1	<del></del> -	105	98	79	74		70		49						0.010
Total, Class I	958	291	133	97	63	144	51	71	1:05	98	72	74	6,7	79	63	42	60	50	39	35	24	2,616
• •																		1				
		İ																				
CLASS II.—ORDER 1.			1									ĺ	,	7				3	, ,	6	1	1,,
1. Gout	9	7	4		2	1	5	4	6	4	5	4	$\begin{vmatrix} 1 \\ 3 \end{vmatrix}$	$egin{array}{c} 1 \ 12 \end{array}$	13	$\begin{vmatrix} 3 \\ 10 \end{vmatrix}$	28	15	1 25	14	 4	11 175
AUNUT		į.					,	2	3		12	13	21	26	30	25	23	21	20	. 18	1	215
3. Cancer			1 .		2	î			3	4	2	1	3	7	1	ì	8	4	ĩ			40
3. Cancer	2					,		• • •	ï	•••		1										1
3. Cancer	2 	:::																				1
3. Cancer 3a. Tumour 3b. Polypus 4. Noma	2 			·•·				•••			2	1 3	1 1	1 1	12	1 1	1 1	2	2	3		
3. Cancer	2  4	:::			¨ï		 1	•••	3	2	2	3	1	1	2	1	1	2	2	3		
3. Cancer 3a. Tumour 3b. Polypus 4. Noma 5. Mortification	2 			·•·		ı						3 22	29	47	46	40	$\frac{1}{60}$	$\frac{2}{45}$				30
3. Cancer 3a. Tumour 3b. Polypus 4. Noma 5. Mortification	2  4			 1	¨ï		 1	•••	3	2						ļ <sup>i</sup>		2	2	3	<u></u>	30
3. Cancer 3a. Tumour 3b. Polypus 4. Noma 5. Mortification ORDER 2.	2  4			 1	¨ï		 1	•••	3	2		22		47		40	60	45	49	37	5	473
3. Cancer 3a. Tumour 3b. Polypus 4. Noma 5. Mortification  ORDER 2. 1. Scrofula 2. Tabes Mesenterica	2  4 15 	7.	4	1 1 1 1	 5 1	2 1 1	6 1 	6	3 16 2 1	10	21	22	29	47	46	40	60	2	49	37	<u></u>	30 473 ———————————————————————————————————
3. Cancer 3a. Tumour 3b. Polypus 4. Noma 5. Mortification  ORDER 2. 1. Scrofula 2. Tabes Mesenterica 3. Phthisis	2  4 15 111 21	7 · · · · · · · · · · · · · · · · · · ·	4	1 1 1	 1 5	2	1 6 1	6	3 16 2	10  125	21 2  131	22  108	29	47  76	46  71	40	60	45	49	37	5	30 473 
3. Cancer 3a. Tumour 3b. Polypus 4. Noma 5. Mortification  ORDER 2. 1. Scrofula 2. Tabes Mesenterica 3. Phthisis 3a. Hœmoptysis.	2  4 15 	7 ··· 3 45 5	4 1 2 6	1 1 1 4	1 5 1  1	1 1 7	1 6 1  18	3  72	3 16 2 1 117	2 10  125 2	21 2  131 4	22  108 	29	47  76 3	46  71 1	40  28	60	45  14	49	3 37  2 	5	19 161 917 10
3. Cancer 3a. Tumour 3b. Polypus 4. Noma 5. Mortification  ORDER 2. 1. Scrofula 2. Tabes Mesenterica 3. Phthisis 3a. Hemoptysis. 4. Hydrocephalus	15 	3 45 5	4 1 2 6	1 1 1 4 1	1 5 1  1	1 1 7 	1 1  18 	 6  72 	3 16 2 1 117 	 125 2	21 2  131 4 	22  108 	29	47  76 3	46  71 1	 28	60	2 45  14 	49	3 37  2 	5	19 161 917 10 35
3. Cancer 3a. Tumour 3b. Polypus 4. Noma 5. Mortification  ORDER 2. 1. Scrofula 2. Tabes Mesenterica 3. Phthisis 3a. Hœmoptysis.	2  4 15 	7 ··· 3 45 5	4 1 2 6	1 1 1 4	1 5 1  1	1 1 7	1 6 1  18	3  72	3 16 2 1 117	2 10  125 2	21 2  131 4	22  108 	29	47  76 3	46  71 1	40  28	60	45  14	49	3 37  2 	5	19 161 917 10 35
3. Cancer 3a. Tumour 3b. Polypus 4. Noma 5. Mortification  ORDER 2. 1. Scrofula 2. Tabes Mesenterica 3. Phthisis 3a. Hemoptysis. 4. Hydrocephalus	15 	3 45 5	4 1 2 6	1 1 1 4 1	1 5 1  1	1 1 7 	1 1  18 	3  72 	3 16 2 1 117 	 125 2	2 2  131 4 	22  108 	29	47  76 3	46  71 1	 28	60	2 45  14 	49	3 37  2 	5	19 161 917 10 35 17
3. Cancer 3a. Tumour 3b. Polypus 4. Noma 5. Mortification  ORDER 2. 1. Scrofula 2. Tabes Mesenterica 3. Phthisis 3a. Hemoptysis 4. Hydrocephalus	2  4 15 111 21  19 1	7 · · · · · · · · · · · · · · · · · · ·	1 2 6 	1 1 1 4  1 2	1 5 1  1 	1 1 7 	1 6 1  18 	 6 -3  72 	3 16 2 1 117 	10  125 2  1	2 2  131 4 	22  108  1 109	29  83  1	 76 3	 71 1	 28  2	60	2 45  14  1	2 49  8 	3 37  2  1	5  3 	19 161 917 10 35 17 1,159
3. Cancer 3a. Tumour 3b. Polypus 4. Noma 5. Mortification  ORDER 2. 1. Scrofula 2. Tabes Mesenterica 3. Phthisis 3a. Hæmoptysis 4. Hydrocephalus 4a. Abscess	15 4 111 21  19 1 156	3 45 5 14 	1 2 6  1	1 1 1 4  2	1 5 1  1  3	1 1 7  1 10	1 6 1  18  	6 -3  72  	3 16 2 1 117   120	10  125 2  1 128	2 131 4  1 138	22  108  1 109	29  83  1 84	47 76 3 3 82	71 1 	40  28  2 30	17  17	2 45  14  1 15	2   49     8     1   9	37  2  1 3	5  3  	19 161 917 10 35 17 1,159
3. Cancer 3a. Tumour 3b. Polypus 4. Noma 5. Mortification  ORDER 2. 1. Scrofula 2. Tabes Mesenterica 3. Phthisis 3a. Hemoptysis. 4. Hydrocephalus	15 4 111 21  19 1 156	7 · · · · · · · · · · · · · · · · · · ·	1 2 6 	1 1 1 4  1 2	1 5 1  1 	1 1 7 	1 6 1  18 	6 -3  72  	3 16 2 1 117   120	10  125 2  1 128	2 131 4  1 138	22  108  1 109	29  83  1	47 76 3 3 82	71 1 	 28  2	60	2 45  14  1	2 49  8 	3 37  2  1	5  3 	19 161 917 10 35 17

### D 3—continued.

CAUSES: OF DEATH.	Under 1 year.	1 to 2 years.	2 to 3 years.	3 to 4 years.	4 to 5 years.	5 to 10 years.	10 to 15 years.	15 to 20 years.	20 to 25 years.	25 to 30 years.	30 to 35 years.	35 to 40 years.	40 to 45 years.	45 to 50 years.	50 to 55 years.	55 to 60 years.	60 to 65 years.	65 to 70 years.	70 to 75 years.	75 years and upwards.	Ages not specified.	Total.
CLASS III.—ORDER 1. 1. Cephalitis	67 1  2  600 33	28 1   114 5	14 20 8	6	3   1 1 4	10 1 1  1 11 2 13	13 2  1  6  5	3 3 3  5  13	6 2 3  6 1 10	4 4 4 1  8 1	1 5 13 2  8 	3 12 8 6  6	1 10 13 3  5	3 25 9 3  9	1 27 17 10  9	24 17 3 1 2 	5 33 25  3 	22 22 1  5 	1 11 19 1  2  11	13 18  3	 .3   1  2	169 199 172 33 2 92 741 236
	703	148	42	14	9	39	27	27	28	32	39	52	47	64	81:	59.	79	60	45	43	16	1,644
ORDER 2. 1. Pericarditis	11		3	1		2 1 11	18	1 12	5 1 20	2 3 28	2 2 27	1 3 33	1. 2 46	6 49	1 · 6 55	 3 59	1 3 53	 2 61	37	1 33		17 32 565
ORDER 3.	11	1	3		1	14	18	1:3	26	33	31	37	49	55	62	-62	-57	63	37	34	6	614
1. Laryngitis	294 5 109	3 79 2 54	3 25 2 27 4	1 12 1 11	1 4 2 7	16 2 22 22	 8 4 17	6 1 20 2	5 1 42	5 6 38	1 4 2 38	10 10 42 7	3 9 9 54 5	2 11 7 48 6	15 7 36	27 3 27	38 13 38	24 .2 25	35 1 22	51 2 14	 3  5	24 681 72 696
5. Asthma	2 18				1		$\begin{bmatrix} 1 \\ 2 \end{bmatrix}$		1 5	   4	1 5	5 2	3	5	10 2 7	8 6 5	9 3 6	6 3	13 13	6 44 1	4 · · · · · · · · · · · · · · · · · · ·	160 40 77
	491	152	65	29	15	48	37	31	61	60	54	76	86	82	77	76	97	61	-64	78	10	1,750
ORDER 4.  1. Gastritis 2. Enteritis 3. Peritonitis 4. Ascites 5. Ulceration of Intestines 6. Hernia 7. Ileus 8. Intussusception 9. Stricture of Intestines 10. Fistula 11. Stomach Disease, &c. 12. Pancreas Disease, &c. 13. Hepatitis 14. Jaundice 15. Liver Disease, &c. 16. Spleen Disease, &c.	155 8 1 2 -3 11 1	12 42 -1  1  1    59	1 7	5	1 	1 10 3 1 1 1 1 17	10 3  1 1      1 2	12 5 2  1  1  2 4	14, 9 1 1 1 2 3 1 2 3 34	1 20 9 2 43	3 8 6 1 2 2 1 1 3 27	3 7 5 1 1 3 1 1 2 · 5 1 17 47	 10 3 2 1 1 2   5 1 14 	1  8  5 5 16 1	2 11 3 2 1 2 6 1 	2 6 1 1   1  3 2 21 	1 7 3 2 1 1 2  3  4 1.7	1 13 2 1 2 2 2 2 	2 '3 2 1 2 4 5 5 24	2 2 3 1 3 3 3 16	1	79 1352 64 17 13 26 33 6 39 55 31 145 2
ORDER 5.  1. Nephritis 2. Ischuria	1 1 2  1 	3  5  1 	2   1 	1  	 1  	2   	1  3  2	1  2  2	5 1 	1  5 1  2	13 1 1  	1  9 3  2	5  8 2  1 4	14 11 12 6	1 1 8  1 3	3  1 3	5  9 .2  2 11	2 1 4 1 1 4 10	1 1 6 3  1	1  7 1 1 7 2		32 4 110 20 4 20 49
Order 6.		<u> </u>			<del></del> -	<u>-</u>	<u> </u>		<u> </u>				120	20	14	19	29		-13	19		-239
Ovarian Dropsy     Uterus Disease, &c						•••		• • • • • • • • • • • • • • • • • • • •	1 - 1	1 3 4	3	2 2	1 1 2	1 1 2	1	2 2	1					14 18
ORDER 7. 1. Arthritis		1  1 -2			1  1 -2	1	1	1 1 	 1  1		2	  1		1  '1 -2								8 2 5
ORDER 8.		<u> </u>	<u></u>	<u> </u>	<u></u>				<u> </u>				<u></u>				<u>'1</u>					15
1. Phlegmon 2. Ulcer 3. Skin Disease, &c.	12 17 19	 1 1 2	 					$\frac{1}{2}$	1 1			3  3	2	1 	 1 1	1 	'1 	1 	2 2 2	" "	 1 1	17 23 40
TOTAL, CLASS III	1485	373	1:22	:50	; <b>2</b> 9	121	106、	104	159	181	171	231	246	296	293	258	306	244	187	191	29	5,182

## D 3—continued.

1												ì						$\overline{}$				<u> </u>
CAUSES OF DEATH.	Under 1 year.	1 to 2 years.	2 to 3 years.	3 to 4 years.	4 to 5 years.	5 to 10 years.	\$ ¦	15 to 20 years.	20 to 25 years.	25 to 30 years.	30 to 35 years.	35 to 40 years.	40 to 45 years.	45 to 50 years.	50 to 55 years.	55 to 60 years.	60 to 65 years.	65 to 70 years.	70 to 75 years.	75 years and upwards.	Ages not specified.	Total.
CLASS IV.—ORDER 1.  1. Premature Birth 2. Cyanosis 3. Spina Bifida 4. Other Malformations 5. Teething	289 19 3 27 198	  114				•••											•••					289 19 3 27 312
•	536	114																	····			650
ORDER 2. 1. Paramenia								 2	2 16	<u> </u>	13	23	1 8	 4							ï	3 91
		<u></u>						2	18	24	13	23	9	4.							1	94
ORDER 3. 1. Old Age	•••				···										·	1	115	78	180	504	4	882
ORDER 4.  1. Atrophy and Debility		68	3					2		24	13	23				 1		78	180	504		776 2,404
Total, Class IV	1,241	162									. 15		-	- 44						-	-	2,404
CLASS V.—ORDER 1.— ACCIDENT OR NEGLIGENCE.  1. Fractures & Contusions 2. Wounds { a. Gunshot. b. Cuts 3. Burns and Scalds 3a. Sunstroke	 4 8 	2  12 1	6  13 2	3  1 10 1	2 5	22 3 1 5	20  1 5	26 6  5	24 7 1 3	29 1 1 3 2	36 1 1 3	36 2 1 3 3	33 1 1 3 2	28 1 1 1 2	24  2 1	14  2 1	20 1  3 5	9  4 2 3	6  4 	4  2 1	6  1 1	351 23 15 96 36
4. Poison 4a. Bite of Snake or Insect 5. Drowning 6. Suffocation	2  1 20	2 11 2	2  17 	1  5 1	1  4	1  25  1	1 22 	2  15 	1 17 	4 19 	2 15 1	17 1 1 2	2  10 	1  5 1	4  12  1	2  4  1	7 	3 1	 1	 1 1	6 	38  216 29 6
7. 00207 1120 11111111	36	30	40	22	13	59	50	57	56	59	62	<del></del>	53	40	44	25	37	22	1:3	9	14	810
ORDER 2.— VIOLENT DEATHS IN BATTLE. 1. Gunshot Wounds 2. Sword and Bayonet Wounds	;				•••																	
3. Otherwise								···			<u>:</u>	···	· · · ·						•••			
ORDER 3.—HOMICIDE. 1. Murder 2. Manslaughter	2		1					1	  2		i		1 2	 2							1	7 13
	6	<u> </u>	1	<u></u>		···	•••	` 1	2	3	1		3	2		•••	<u></u>				1	
OBDER 4.—SUICIDE.  1. Wounds { Gunshot Cut,Stab,& 2. Poison 3. Drowning 4. Hanging 5. Otherwise								 1 1 	i	2 1 	2  1  1	1 1  1 	2  1 1 2 1	 1 3 1 	1 1 2 2 1	 1 1 2 	 4  2	1  1 2 	1 		 1   2	6 10 13 9 13 4
		<u> </u>		<u> </u>		ļ		2	1	3	4	4	7	6	8	. 6	6	4	1		1	55
ORDER 5.—EXECUTION. 1. Hanging	-	ļ								1	1	1							ļ.,.		, 	3
Violent Deaths (not classed							1			2	2	2	1	1	3	2	1	1				16
Total, Class V	42	30	41	22	13	59	51	60	59	68	70	76	64	49	55	33	44	27	14	9	18	904
Sudden Deaths (cause ur așcertained)																		•••			.,.	
Causes not specified of ill-defined		_!				1	3	1		2	2	1	.3	7	8	2,	2	2		 770	46 130	80
GRAND TOTAL	3,89	7  950 	313	179	113	337	236	319	477	511	487	536	502	564	537	406	004	461	478	179	130	12,810

E 1.

Deaths from all causes, of Males, at different ages, registered in Sydney, from 1st January to 31st

December, 1882.

									,	1882	٠.					_						
CAUSES OF DEATH.	Under 1 year.	1 to 2 years.	2 to 3 years.	3 to 4 years.	4 to 5 years.	5 to 10 years.	10 to 15 years.	15 to 20 years.	20 to 25 years.	25 to 30 years.	30 to 35 years.	35 to 40 years.	40 to 45 years.	45 to 50 years.	50 to 55 years.	55 to 60 years.	60 to 65 years.	65 to 70 years.	70 to 75 years.	75 years and upwards.	Ages not specified.	Total.
CLASS I.—ORDER 1.  1. Small-pox 1a. Chicken-pox 2. Measles 3. Scarlatina 3a. Diphtheria 4. Quinsy 5. Croup 6. Whooping-cough 7. Typhoid (and Infantile Fever) 8. Erysipelas 9. Metria 10. Carbuncle 11. Influenza		1 3 1	2  1 	  1 1  2 2 	  2 1 	  1  4	    1 	   1  5 	1     9 	   14 	   5	  1  4. 	3    6 1 	2     3 1 	5 :: ::				  1	   1 		9 1 1 2 14 7 62 3
12. Dysentery 13. Diarrhea 14. Cholera 15. Ague 16. Remittent Fever 17. Rheumatism 18. Pyæmia  Order 2. 1. Syphilis	61 1 74 8	10 2 1 20	3 	6	3	  1  6	1    2	··· ·· ·· ·· ·· ·· ·· ·· ·· ·· ·· ·· ··	1  1   12		1    6	   5	    10	 2 1  1  10	2  1   8	1    1	1  1   2	3    3	1 2    4	 2 1  1  5	::	7 85 6 2  3 1 203
2. Stricture of the Urethra 3. Hydrophobia	8		•••					::	 1				::	1  1					•••			1  10
2. Want of Breast Milk 3. Purpura and Scurvy 4. Alcoholism—  a. Del. Tremens b. Intemperance 5. Rickets	16 1	2							1 1 	1 2	3 1 	6 1 7	2 4, 	 5 4 	1 1  2	 2 	i 				1 	18 1 20 17 1 57
ORDER 4.  1. Thrush	5																					5 5
Total, Class I	105	22	6	6	3	6	2	6	15	17	10	12	16	20	10	3	3	3	4	5	1	275
CLASS II.—ORDER 1.  1. Gout 2. Dropsy 3. Cancer 3a. Tumour 3b. Polypus 4. Noma 5. Mortification	3  1	2    						 1   1	1	1  1   2	 1 3 2   6	1 3 1 	1 	1 4   1 6	5 1 	4.	3  	2 3  	3	2 1   3		15 29 9  2 55
ORDER 2. 1. Scrofula 2. Tabes Mesenterica 3. Phthisis 3a. Hœmoptysis 4. Hydrocephalus 4a. Abscess	15 1 	 5  1  6	2	1  1 2			 1   1	7	21	 29 2  1	 19 3  	 17  1	14	 15 2  	14	 4  1	 5   5	2   2		  1	2  	1 20 154 7 1 6
Total, Class II	22	8	3	2			1	8	22	34	28	23	15	23	20	9	10	7	3	4	2	244

### E 1—continued.

CAUSES OF DEATH.	Under i year.	1 to 2 years.	2 to 3 years.	3 to 4 years.	4 to 5 years.	5 to 10 years.	10 to 16 years.	15 to 20 years.	20 to 25 years.	25 to 30 years.	30 to 35 years.	35 to 40 years.	40 to 45 years.	45 to 50 years.	50 to 55 years.	55 to 60 years:	60 to 65 years.	65 to 70 years.	70 to 75 years.	75 years and upwards.	Ages not specified.	Total.
CLASS III—ORDER 1. 1. Cephalitis 2. Apoplexy 3. Baralysis 4. Insanity 5. Chorea 6. Epilepsy 7. Convulsions 8. Brain Disease, &c.	6  2  50 1	5 : : : : : : : : : : : : 8	1   4 	1   1 	2 2	2   1 1 		1    	1 1   1	2  1  1  2	 1 1   	 1  1  2	1 2  2  	 6   1  2	 6  1  2	6 2	 4. 2  1  1	 4 2  1  7	1 1 1   	 3   3		23 33 11 4  9 59 14 153
Order 2.  A. Pericarditis	 2 2				::	1  1 2	4. 4. 4.	 1 1	1 1 2	1 1 3 5	1  5	 2 4	1  5	 2 11 13	 1 12 13	 10 10	 6 6	 1 3 4	 3 3	:: 5 5	1	4 8 77 
Order 3.  1. Laryngitis	34  6 5	1 10  6. 2	1 1 2	1	 1 	 1	1 1	 1  2	2 5	6 1	 1  6	3 7 2 1	1  2 7	1 3 5	 1 2 9	 2  3	 4  4  1	 1  3 2 	3  4	 7 1 	  	4 72 9 77 16 4 5
Order 4. II. Gastritis	45 15 5	19	51	1	1	1	3	3	10	7	7	14	10  2	11 	13	6	9	·6 				187 21 19
3. Peritonitis 4. Ascites 15. Wiceration of Intestines 6. Hernia 7. Ileus 98. Intussusception 19. Stricture of Intestines 110. Fistula 11. Stomach Disease, &c 12. Pancreas Disease, &c 13. Hepatitis 14. Jaundice	1  2 .2	1					1		3		1		1 	1  1  			1 		1 1 	1 1		7 4 1 5 3 1  5  5  4 5
115. Liver Disease, &c 16. Spleen Disease, &c	  33	<u>i8</u>					1	1	7	2	1  4	2 2	6	3 .: 8	3	5	-5		1  4	3	•••	19  94
ORDER 5. 1. Nephritis 2. Ischuria 3. Nephria 4. Diabetes 5. Stone 6. Cystitis 7. Kidney Disease, &c		:2	1					 1 	 4. 1 	1	 5 	3	2 2 1	1  3   	1	1 1 1	 1 1  3	1  1  1	 1 	1  3  1 		6  28 2 1 3 11
ORDER 71Arthritis		:2  1				•••								.1						5		1  1
ORDER 8. 1. Phlegmon 2. Ulcer 3. Skin-Disease, &c		1							•••			 1	 1									 3 2
Total, Class III	140	40	12	3	3	'8	8	7	28	22	24	1 29	35	48	40	32	33	21	18	 28	2	581

### E 1—continued.

CAUSES OF DEATH.	Under I year.	1 to 2 years.	2 to 3 years.	3 to 4 years.	4 to 5 years.	5 to 10 years.	10 to 15 years.	15 to 20 years.	20 to 25 years.	25 to 30 years.	30 to 35 years.	35 to 40 years.	40 to 45 years.	45 to 50 years.	50 to 55 years.	55 to 60 years.	60 to 65 years.	65 to 70 years.	70 to 75 years.	75 years and	Ages not specified.	Total.
CLASS IV.—ORDER 1. 1. Premature Birth 2. Cyanosis 3. Spina Bifida 4. Other Malformations 5. Teething	29 . 6  6 11 52	  7																			1	29 6  6 18
ORDER 3.			-									•••	•••		   		3	5	7	7:		22
ORDER 4.  1. Atrophy and Debility  Total, Class IV		7							···								3	 5	7	7	,	84
CLASS V.—ORDER 1.— ACCIDENT OR NEGLIGENCE. 1. Fractures & Contusions 2. Wounds { a. Gunshot.			1 			4  1    1	3 2 5	4.  1   5	5 3 8	7 1 2 10	7 1 2 10	11   5 	6 1 7	5 1 1 7	5	2     1	1			1		61  3 1 1 1  16 2 3
ORDER 2.— VIOLENT DEATHS IN BATTLE. 1. Gunshot Wounds 2. Sword and Bayonet Wounds																						
ORDER 3.—HOMICIDE. 1. Murder 2. Manslaughter	2 2		1  1			****				1 1	1			1		::						4 2 6
ORDER 4.—SUICIDE.  1. Wounds { Gunshot Cut, Stab, &c. 2. Poison					:::				1		1	 1 	 1  1	 2 	 1 	  1						1 2 2 2 2 2 
Order 5.—Execution. 1. Hanging	•••			::	···				1				2	2							•••	9
Violent Deaths, not classed (Open Verdicts—Found drowned, &c.)	3					 -7	1 6	: 5	::	2	2	2	1	1	3	2	1	1			•••	16
Causes not specified or ill-defined					•••	···		5	9	13 2	14	19	10	3	10 3	1	1	<u>1</u>			15	27
GRAND TOTALS	<b>3</b> 99	84	23	11	6	21	17	26	74	88	76	84	77.	105	83:	51	52	37	32	45	20	1,411

E 2.

CAUSES OF DEATH	Under 1 year.	1 to 2 years.	2 to 3 years.	3 to 4 years.	4 to 5 years.	5 to 10 years.	10 to 15 years.	15 to 20 years.	20 to 25 years.	25 to 30 years.	30 to 35 years.	35 to 40 years.	40 to 45 years.	45 to 50 years.	60 to 65 years.	55 to 60 years.	60 to 65 years.	65 to 70 years.	70 to 75 years.	75 years and upwards.	Ages not specified.	Total.
								.														
CLASS I.—ORDER 1.		1		•		1		2	1	1			ļ									
a. Chicken-pox										]	:::							•••				
Measles		1																				
a. Diphtheria			2	i	$\begin{bmatrix} 1 \\ 2 \end{bmatrix}$	1						1										
Quinsy								,														<b></b>
. Croup		3	1	1	1	•••		•••	•••		[	.;.	•••		••• }	•••	•••		٠			
. Whooping-cough	۱ "	•			•••	•••		•••														
Fever)	2	1	1	1	1		2	4	5	3	3	4	4		. 2	1						8
Erysipelas	1		1	:::				····	ï		1		ï		}		••• •••			1		
. Carbuncle												}										
. Influenza	2	 1		•••		. •••				•••		1				 1	•••	 1	1.	1		
. Dysentery	65	14	3									4		ï			 4	2	4	2		۱ و
. Cholera	4	2				1				1							1	, 1		·		1
Ague	•••	 1	· j		Ì								:::	***		::: Í			:::			· · ·
. Rheumatism	•••								•••										1	1		
. Pyæmia			•••				·			٠.٠.				1								
	79	25	8	3	5	4	2	6	7	5	4	10	5	2	2	2	5	4	6	5		18
			_																	-		
Order 2. Syphilis	7											<b>.</b>		`		1						
. Stricture of the Urethra		:::										·					•••					١
. Hydrophobia			···		•••	•••											•••				•••	
. Glanders	•••						<u> </u>		•••			•••	•••		<u></u>						<u> </u>	
•	7									٠			;			. 1						
ORDER 3.																						
Privation		l						·		•••								<b></b>				١.,
2. Want of Breast Milk	6	1									•••	·	•••	,	•••							1
. Purpura and Scurvy		1				•••	•••	•••	•••		•••	•••	••• 、	•••	••••	•••						
a. Del. Tremens										:		·		1								
b. Intemperance			'	•••	•••				2	2	3 ′	6	2	4.	.:.	1	1			1		•:
	6	2							2	2	3	6	2	. 5		1	1			1		
•		<u> </u>				·													-			
ORDER 4. L. Thrush	1								l								<b></b>					
2. Worms, &c			1	1										•••								[
2a. Hydatid										•••		•••	٠	•••	• • • •	•••	···					
•		4			_		<del></del>				-											
	1		1	1					•••	•••	• • • •	•••	1	• • • •		1	1					
Total, Class I		27	1 9	1 4	5	4.	2	6	9	7	7	16	7	7	2	4	6	4	6	6		2
		<del> </del>			<u> </u>	ļ		ļ		l	ļ						6	4	6	6		2:
Total, Class I  CLASS II.—Order 1.	93	<del> </del>			<u> </u>	ļ		ļ		l	ļ					4	6	,.	6	6	-	2
Total, Class I  CLASS II.—Order 1.  Gout	93	27	9	4	5	4.	2	6	9	7	7	16	7	7	2	4		1				
Total, Class I  CLASS II.—Order 1.  Gout	93	27	9	4	5	4.	2	6	9	7	7	16	7	7	2	4		,.	-			
Total, Class I  CLASS II.—ORDER 1.  Gout	93	27	9 1	<u>4</u>		4.	2	6	9	7	 3	16  1 4	7 1 6	7  3 1	 4	1 1 2	 2 3	1 1	 2 3			
Total, Class I  CLASS II.—ORDER 1.  Gout  Dropsy  Cancer  A Tumour  Polypus	93	27	9 1	4.  	  1	4.		6	9	7	 3	16  1 4	7  1 6 	 3 1	 4	1 1 2	 2 3 	1 1	 2 3 			
Total, Class I  CLASS II.—ORDER 1.  Gout  Dropsy  Cancer  a. Tumour  b. Polypus  Noma	93	27	9 1	<u>4</u>		4.	2	6	9	7	 3	16  1 4	7 1 6	7  3 1	 4	1 1 2	 2 3	1 1	 2 3			
Total, Class I  Class II.—Order 1. Gout Dropsy Cancer	93	1	9	4.  	  1	4.		6	9   1 	7 1 		16  1 4.  1	7  1 6 	 3 1 	 4. 	1 1 2 	 2 3 	1 1	 2 3 			
Total, Class I  CLASS II.—ORDER 1  Gout  Dropsy  Cancer  a. Tumour  b. Polypus  Noma	93	1	9	-4- 	5   1 	4.	2	6	9	7 1 	 3 	16  1 4.  1	7  1 6  	7 3 1 	2  4 	1 1 2 	 2 3  	1 1	 2 3 			23
Total, Class I  CLASS II.—ORDER 1.  . Gout  . Dropsy  3. Cancer  3c. Tumour  3b. Polypus  4. Noma  5. Mortification  Order 2.	93	27  1  	9	-4- 	5   1 	4.	2	6	9	7 1 	3 	16  1 4.  1	7  1 6  	7 3 1 		1 1 2 	 2 3  	1 1	3    5			
Total, Class I  CLASS II.—ORDER 1.  1. Gout 2. Dropsy 3. Cancer 3a. Tumour 3b. Polypus 4. Noma 5. Mortification  ORDER 2.  1. Scrofula	93	27  1   1	9		  1  1	4.		6	9 1	1   1	 3 	16  1 4  1 7	7  6   7	3 1   4	4 4	4 1 2 	 2 3   5	1 1	3    5			
Total, Class I  CLASS II.—ORDER 1.  . Gout	93	27  1  	9	4	5   1   1	4.	2	6	9	7  1    1	3 	16  1 4  1  7	7  1 6   7	3 1  		1 1 2 	3    5	1 1	3    5			
Total, Class I  CLASS II.—ORDER 1.  . Gout  2. Dropsy  3. Cancer  3a. Tumour  3b. Polypus  4. Noma  5. Mortification  ORDER 2.  1. Scrofula  2. Tabes Mesenterica  3. Phthisis  3a. Hoemoptysis	93 2 2 11 12	27 1  1 1 6 2	9  1  1  1		 1  1	   1			 1  ·1 1 12	7  1  1  15	7 3 3 3 122	16 1 4 1 1 7	7 	7 3 1   4		1 1 2   4	2 3 5 5 2	1 1 2	2 3 5			1
Total, Class I  CLASS II.—ORDER 1. Gout Dropsy Cancer Tumour Dropsy Noma Mortification ORDER 2. Scrofula Tabes Mesenterica B. Phthisis C. Hemoptysis L. Hydrocephalus	93 2 2 1111 2 4	27 1  1 1 6 2 1	9 1 	   	 1  1  1	   			9 1 	7 1 1	3     22 	16 1 4 1 7	7  6   7  14	 3 1   4	4 4 4	1 1 2   4	2 3 5 	1 1 1   2	2 3 5			1
Total, Class I  CLASS II.—ORDER 1.  . Gout 2. Dropsy 3. Cancer	93 2 2 111 2 4 1	27 1 1 6 2 1	1 1 1	   	  1  1	    1			9  1  1 1 12 	7 1 1 15	3  3  3  22 	16 1 4 1 7 26	7 1 6 7 14 1	3 1   4	4 4 6	4	2 3 5	1 1   2	 2 3   5			11
Total, Class I  CLASS II.—ORDER 1. Gout Dropsy Cancer Tumour Dropsy Noma Mortification ORDER 2. Scrofula Tabes Mesenterica B. Phthisis C. Hemoptysis L. Hydrocephalus	93 2 2 111 2 4 1	27 1  1 1 6 2 1	9 1 	   	 1  1  1	   			9 1 	7 1 1	3     22 	16 1 4 1 7	7  6   7  14	 3 1   4	4 4 4	1 1 2   4	2 3 5 	1 1 1   2	 2 3   5			1

E 2—continued.

1,																		,				
CAUSES OF DEATH.	Under 1 year.	1 to 2 years.	2 to 3 years.	3 to 4 years.	4 to 5 years.	5 to 10 years.	10 to 15 years.	15 to 20 years.	20 to 25 years.	25 to 30 years.	30 to 35 years.	35 to 40 years.	40 to 45 years.	45 to 50 years.	50 to 55 years.	55 to 60 years.	60 to 65 years.	65 to 70 years.	70 to 75 years.	75 years and upwards.	Ages not specified.	Total.
CLASS III.—ORDER 1. 1. Cephalitis		5   4	4.   5	2   	1   1 	2	2  	  2 	1 1 1 1	1 2 1 	2  2  2	1 1.  1  2	 1 2  	7 1  3	1 1  2  1	4	1 3 5  1  2	1 1    2	 1    2	 1    2	 2   	25 24 14  11 51 17
	45	9	9	2	2	3	2	2	4.	6	6	5	3	11	5	4.	12	4	3	3	2	142
Onder 2. 1. Pericarditis	 2 2					 2 2	2	 1 1	1 2 3	 4. 4.	 1 1	 6 6	:: 3	7	 4 4	 1 7 8	 5 5	 3	2	 1		1 1 52 54
ORDER 3.  1. Laryngitis 2. Bronchitis 3. Pleurisy 4. Pneumonia 4a. Congestion of the Lungs, pulmonary 5. Asthma	29  5 . 4	 8 1 1	 1  2	1 2		 1	 2	 1  2	  1	 1 5	 1  	 2 5 1	2 1  4	 1 1	 2  4	   2	 8  2	 4 1 1	 2  2	 3  1		4 61 5 38
6. Lung Disease, &c		 	1	<u></u>					  ——			1			2		 ——	 		1		5
ORDER 4.  1. Gastritis	5 2 1	1 1	1 				2  2 1 	3	1  1 	  	1  3 	2 1 	9	1  1 	9  1 	1 1 		1 1 	1	5 		28 31 9 1
6. Hernia 7. Ileus 8. Intussusception 9. Stricture of Intestines 10. Fistula 11. Stomach Disease, &c 12. Pancreas Disease, &c 13. Hepatitis	i.										•••	1    1		2   	 1 	   1  2	  1	1 1 	2	    1	•••	4 1 2   4 
15. Liver Disease, &c 16. Spleen Disease, &c	31	2	1				3		1  2	3	1  4	3  8	3  4	1  8	 4  6	11 	  1	4	1  4	1  2	::: :::	7 20  94
ORDER 5.  1. Nephritis						1 	•••	 1 		 1 	1 	 2 	1 	 2 	1 3 	1  1 1 	 1 		1  3 			3  16 2 
7. Aldney Disease, &c	···					1		1		1	. 1	2	 1	2	 4	3	1		4		<del></del>	21
ORDER 6. 1. Ovarian Dropsy 2. Uterus Disease, &c										1 1			1	1 1	1	1	 1		::	: :		4, 5
ORDER 7. 1. Arthritis					  1						2 		<u> </u>				  1					9  2 <sub>2</sub>
Order 8. 1. Phlegmon					1							  1		::			<u>1</u> 		::			<u>4</u> <u>1</u>
3. Skin Disease, &c	2			 			 	1		 	 	1					 				···	$\frac{3}{4}$
Total, Class III		22	16	5	3	8	9	8	10	22	16	32	21	33	29	29	32	16	17	11	2	461
	<u>.                                    </u>	·	<u> </u>	<u> </u>	·	<u> </u>		·		·		•	·				·	·		· · · ·		<u></u>

### E 2—continued.

1	<del>, :</del>	<del>,</del>		,														,				
CAUSES OF DEATH.	Under 1 year.	1 to 2 years.	2 to 3 years.	8 to 4 years.	4 to 5 years.	5 to 10 years.	10 to 15 years.	15 to 20 years.	20 to 25 years.	25 to 30 years.	30 to 35 years.	. 35 to 40 years.	40 to 45 years.	45 to 50 years.	50 to 55 years.	55 to 60 years.	60 to 65 years.	65 to 70 years.	70 to 75 years.	75 years and upwards:	Ages not specified.	Total.
CLASS IV.—ORDER 1. 1. Premature Birth 2. Cyanosis 3. Spina Bifida 4. Other Malformations 5. Teething	25 5  5 5	   9		: : : : : : : : : : : : : : : : : : :	••• ••• •••				::				:::::::::::::::::::::::::::::::::::::::	::						: : : : :	.: :/: ::	25 5  5 14
	40	9																			•••	49
ORDER 2. 1. Paramenia				::		::		••• ••• •••	1 2 3	: 3	 1	 2 2	:::								•••	1 8 9
ORDER 3.	•••			:	·	•••	·	•••					<u>:</u>			<u>í</u>	5	2	5	27		40
Order 4.  1. Atrophy and Debility  Total Class IV	56	5	2		 	:	<b></b>	<u> </u>		 Q	<u></u>							2				63
Total, Class IV		14	2			•••	·		3	3		_ <del>2</del>				1	5	2	, 5 ——	27		161
CLASS V.—OEDER 1.—ACCIDENT OR NEGLIGENCE.  1. Fracture & Contusions 2. Wounds { a. Gunshot } b. Cuts 3. Burns and Scalds 4. Poison 4a. Bite of Snake or Insect 5. Drowning 6. Suffocation 7. Otherwise		1  1  	1  1  	 1  	  	2    1 	::		 1   	1	1	1 	 1  	: : : : : : : : :				 1 1 	1  1 			7 10 2 1 3
	4	3	2	1	1	3	 		1	1	1	1	1					2	2			23
ORDER 2.— VIOLENT DEATHS IN BATTLE 1. Gunshot Wounds 2. Sword and Bayonet Wounds 3. Otherwise											: :: :: :: :: :: :: :: :: :: :: :: :: :			::								
		<del>                                     </del>						<u> </u>				-					<del>                                     </del>					
Order 3.—Homicide.  1. Murder	4												"i 1	1			 				 	4 2 6
Order 4.—Suicide.  1. Wounds { Gunshot Cut, Stab,&c 2. Poison 3. Drowning 4. Hanging 5. Otherwise										 1   1	 1   1											2    2
ORDER 5.—EXECUTION. 1. Hanging											•••			 		<u></u>						
Violent Deaths (not classed)							٠		·				<b></b>							,		,,,
Total, Class V	8	3	2	1	1	- 3			1	2	2	1	2	1				2	2			31
Causes not specified or ill- defined		 									2		1	2	2			1			14	22
GRAND TOTALS	338	77	31	11	10	18	12	27	37	50	55	84	53	55	43	39	50	28	35	45	16	1,114

E 3.

Deaths from all causes, of Both Sexes, at different ages, registered in Sydney, from 1st January to 1st December, 1882.

1										, 100												ı
CAUSES OF DEATH.	Under 1 year.	1 to 2 years.	2 to 3 years.	3 to 4 years.	4 to 5 years.	5 to 10 years.	10 to 15 years.	15 to 20 years.	20 to 25 years.	25 to 30 years.	30 to 35 years.	35 to 40 years.	40 to 45 years.	45 to 50 years.	50 to 55 years.	55 to 60 years.	60 to 65 years.	65 to 70 years.	70 to 75 years.	75 years and upwards.	Ages not specified.	Total.
CLASS I.—ORDER 1.  1. Small-pox  1a. Chicken-pox  2. Measles  3. Scarlatina  3a. Diphtheria  4. Quinsy  5. Croup  6. Whooping-cough  7. Typhoid (and Infantile Fever)  8. Erysipelas	 5 8 3	2  1 1  6 2	 2  3	 2 1 2 3	 1 2  3 1	1  1 1  1 	: : : : : : : : : : : : : : : : : : :	2   1  9	2     14	1     17	     8	  1 1   8	3      10	2    3	··· ··· ··· ··· ··· ··· ··· ···	   			:: :: :: :: ::	    1		15  1 3 8 2 20 13
9. Metria 10. Carbuncle 11. Influenza 12. Dysentery 13. Diarrhœa 14. Cholera 15. Ague 16. Remittent Fever 17. Rheumatism 18. Pyæmia	3 126 5	 1 24 4  1  1	6    	9	:: :: :: :: :: 8	  1  1 	 1  		1  1  1  19	   1   	 1    	 1 4   	1     	 3 1  1 1	2  1 	 1 1   	 1 4 2  	 1 5 1  	 2 6   1 	 1  4 1  2 		2  1 14 184 16 2 1 5 2
ORDER 2.  1. Syphilis					:::::::::::::::::::::::::::::::::::::::	:::::::::::::::::::::::::::::::::::::::			1   1		:::	:::::::::::::::::::::::::::::::::::::::		1  1	:::	-1   1		:::				17 1   18
ORDER 3.  1. Privation	1  1	3 1 							 1 3 	 1 4 	3 4 	6 7 	 2 6 	 6 8 	1 1 	:: :: 3 :: 3	  2 			  1	 1  1	25 2 21 39 1
ORDER 4.  1. Thrush	6		 1 	1	:: :: :: :: :: :: :: :: :: :: :: :: ::															:::		6 2  8
CLASS II.—ORDER 1. 1. Gout		49	15  1	10	8					24  2	17 	28	23	27  4		7 1 1	9  4	1 3	10			2 31
3. Cancer 3a. Tumour 3b. Polypus 4. Noma 5. Mortification	1 	3	1		1			1   	1   2	1   3	6 2   9	7 1 1  1	7	5   1	9 1   10	6   8	3 3   10	3 7	6	1    3		55 11  3 103
ORDER 2.  1. Scrofula 2. Tabes Mesenterica 3. Phthisi 3a. Hemoptysis 4. Hydrocephalus 4a. Abscess	2 26 3  4 1	1 11 2  2	 1 2  1	1 1 1		1 1 	2  	20 	 1 33 	 44 2  1	1  41 3  1	43  1	28  1	 23 2	20	 5  1	7	3 		1  1 	2   2	4 40 281 7 7 10
Total, Class II	43	19	5	3	1	3	2	21	34	50	55	56	37	35	30	14	17	10	8	5	2	452

CAUSES OF DEATH.	Under 1 year.	1 to 2 years.	2 to 3 years.	3 to 4 years.	4 to 5 years.	5 to 10 years.	10 to 15 years.	15 to 20 years.	20 to 25 years.	25 to 30 years.	30 to 35 years.	35 to 40 years.	40 to 45 years.	45 to 50 years.	50 to 55 years.	55 to 60 years.	60 to 65 years.	65 to 70 years.	70 to 75 years.	75 years and upwards.	Ages not specified.	Total.
CLASS III.—ORDER 1.  1. Cephalitis	2  88 3	10	5   9	3   1	3    1	4   1 2	2   	1   2 	2 1 2   1 2	3 2 2  1 1 3	 1 3  2  2	1 2  2  2	1 3 2 2  2 	13 1  4  2	7 1  3  3	10	1 7 7  2  3	5 3  1  2	1 2 1   2	3    5	2   	48 57 25 4  20 110 31
	104	17	.14	4	4	7	2	3	8	12	8	. 7	10	20	14	12	20	11	6	10	2	295
ORDER 2.  1. Pericarditis	 4 4					1  3 4	 6 6	 2 2	1 1 3	1 1 7 9	1  6 7	 2 10 12	1  8 	 2 18 20	1 16 17	1 17 18	 ii 11	 1 6 7	 5 5	6	 1 1	5 9 129 143
ORDER 3.  1. Laryngitis	63  11 9	1 18 1 7	1 2  4 3	2   2	 1 	  2	 3	 2  4	 2  5	 1 11 11	 2  6	 3 2 12	3 1 2 11 2	1 1 3 6	 3 2 13	 2  3	 12  6	 5 1 4	 5  6	10 1 1		8 133 14 115
5. Asthma			 1		•••		1	•••	1 2			2 2	:::	1		2 1	1	·		ï	 1	8 10
	85	30	11	<u></u>	1	3	5	6	11	13	8	24	19	14	22	8	19	12	11	13	1	320
ORDER 4.  1. Gastritis	35 10 3 1	7 1 1 	1 			1 	 2 2 	: : : :	3 4	2  	 2 3 	2 1 	 2  1	1 2 1 1	 1 1	1 1 1 		1 2 	1  1 1	1 		49 30 16 5
6. Hernia 7. Ileus 8. Intussusception 9. Stricture of Intestines 10. Fistula 11. Stomach Disease, &c. 12. Pancreas Disease, &c. 13. Hepatitis	2 2 1  2  3	1 						   1	  		  1	1   		3 1	 1  	   1	  1	1  	  2		::	9 4 3
14. Jaundice	5  64	10	  1	::		··· ··· 1	  4	1	 1 	 3  5	1 1  8	1  5  10	2  5 	1 2 4 	6	2 8 	4 6	: : :	1  2  8	1 2  5		11 12 39 
ORDER 5.  1. Nephritis		2 	1   1	: : : : : :	:::::::::::::::::::::::::::::::::::::::	 1  	:::::::::::::::::::::::::::::::::::::::	2  	 4 1 	 2   1	 6 	 5   1	2  3 	1  5   2	1  4   1	1  2 1  1	 1 2 	1 1	1  4  	1  3  1		9  44 4 1 3 11
	<del></del> -	2						2	5	3		6 	6	8	6	6	6	3		5		72
Order 6. 1. Ovarian Dropsy 2. Uterus Disease, &c	•••	-:: 				 —				1 1 2	1	 	1	1	1	 1	 1			 		5
OEDEE 7.  1. Arthritis		 1				:::				 	2 		·	1 								- 3 3
		1	•		1						2			1			1					6
ORDER 8. 1. Phlegmon	 3 	 1 1 2						 1				2  2	1									
Total, Class III	260	62	28	8	6	16	17	15	38	44	40	61	56	81	69	61.	65	37	35	39	=	1,042

E 3—continued.

Class IV.—Order 1.   54	E 3—conunuea.	
1. Pensature Birth	5 to 10 years.  10 to 15 years.  15 to 20 years.  20 to 25 years.  25 to 30 years.  30 to 35 years.  40 to 45 years.  50 to 55 years.  50 to 55 years.  60 to 65 years.  65 to 60 years.  76 to 70 years.  77 years and  175 years and  175 years and	Ages not specified. Total.
Care   Care		54 11 11 32
Carrier   Acoustic		108 1 8
1. Atrophy and Deblity   138   12   2		62
ACCIDENT OR Neclicence.  1. Fractures & Condusions 2. Wounds {a. Gunshot. b. Cuts. S. Burns and Scalds 2. 1 2 1 1 1 1 1 1 1 1 1 1 1 1 1 1 1 1 1		147
ORDER 2	$ \begin{array}{cccccccccccccccccccccccccccccccccccc$	68 3 11 3 17 5 3 111
3. Otherwise		
1. Murder       6       1 <td< td=""><th></th><td></td></td<>		
1. Wounds {Gunshot Cut,Stab, &c	1 1 1 1 1	8 4 12
ORDER 5.—EXECUTION.       1'. Hanging		1 2 4 2 2
(Open Verdicts—Found Drowned, &c.)		11
		16 150
Causes not specified or ill-defined		29 49 36 2,525

F 1.
, at different ages, registered in Suburban Districts, from 1st January to 31st

DEATHS from all causes, of Males, at different ages, registered in Suburban Districts, from 1st January to 31st December, 1882.

1	1	1	1	1	,			ŀ			1	1					,		1			<del>,</del> 1
CAUSES OF DEATH.	Under 1 year.	1 to 2 years.	2 to 3 years.	3 to 4 years.	4 to 5 years.	5 to 10 years.	10 to 15 years.	15 to 20 years.	20 to 25 years.	25 to 30 years.	30 to 35 years.	35 to 40 years.	40 to 45 years.	45 to 50 years.	50 to 55 years.	55 to 60 years.	60 to 65 years.	65 to 70 years.	70 to 75 years.	75 years and upwards.	Ages not specified	Total.
	ļ		]	]			1	]					1		1		}	) .				
CLASS I.—ORDER 1.																					i	
1. Small-pox	1						l	l	.:.	1	1	l					·				l l	3
1a. Chicken-pox																	•••					
2. Measles				• 1			•••		•••			···		٠	•••		•••	•••		•••		1
3a. Diphtheria	 2	 1	1	ï						ï		···					•••			···	:::	6
4. Quinsy		1							•••						•••							1
5. Croup	2	4	2		4			1	• • • •						•••							13
6. Whooping-cough 7. Typhoid (and Infantile	1	•••	1						•••	•••	•••	•••	•••	•••	•••	•••	•••	•••	•••		***	2
Fever)		1		1	<b> </b>	5	1	5	7	3	1	2	2	1	2	2						33
8. Erysipelas	1								2	•••			. •••			•••	•••					. 3
9. Metria				•••	•••		• • • •	•••	•••	•••	•••				• • • •		•••	•••	•••	•••		***
11. Influenza	ï				•••				•••				***							•••		
12. Dysentery	3	1	1			1				1					•••			1	1			9
13. Diarrhea	101 7	19 1	1	1	1	• • • •			•••		1		\ 1 1		1	•••	3	3	1	2	1	136 10
15. Ague						•••		1								•••	::		•••			10
16. Remittent Fever								••••													{	
17. Rheumatism		•••						1	•••	1		1			1	•••						4
18. Pyæmia							···						<u></u>	···					<u> </u>	<u></u>	<u> </u>	
, ,	119	28	6	4	5	6	1	8	9	7	4	3	4	1	4	2	3	4	2	2	1	223
ORDER 2.				<u> </u>	<del> </del>	<u> </u>	<del> </del>					<u> </u>				<u> </u>	-		<del> </del>			
1. Syphilis	4		l	l		l				1												· 5
2. Stricture of the Urethra		•••	1													•••	•••					1
3. Hydrophobia									•••		.;.						•••					
4. Glanders				•••	···			•••	•••	•••	·		···	•••		•••	•••		•••			
	4	:	1						٠ '	1							•••					6
0 0			<u> </u>				-	<del></del>			<del></del>				—		-					
ORDER 3.	•			 																	i l	
2. Want of Breast Milk	18			:			···							:::	•••	•••	•••					 18
3. Purpura and Scurvy													1	<b></b>			, <u>,</u>					1
4. Alcoholism— a. Del. Tremens																					ı l	.
b. Intemperance				:::				 		1		2			2		2			1	:::	8
				·	}														-	ا—'		i
	18	•••							•••	1	l' 	2	1		2		2	•••		1	<u> </u>	27
ORDER 4.																						
1. Thrush	. 2													٠ ،			•••					2
2. Worms, &c	•••						··· 	···					•••			···		••• •••				
20. 11 juanu					•:•		<u> </u>			<u></u>	ļ					····						
	2				•••																	2
Total, Class I	143	28	7	4	5	6	1	8	9	9	4	5	5	1	6	2	5	4	2	3	1	258
										<u> </u>		<u> </u>						<u> </u>	<u> </u>			
•											i										,	
;			-				Ì									ŀ						
CLASS II.—ORDER 1.							ŀ													_		
1. Gout	 1	1	 2		•••						···		": 1	.1 2	 3	2	3		···	1		4 15
3. Cancer					,							ï	1	1		3	2	4	2		¦	14
3a. Tumour	1					•••			1					`								2
3b. Polypus												•••									:   :	
5. Mortification	•••																					,
		1	2					<sup> </sup>	1			1		·	3	5	5	<u></u>	3	2		35
					<u></u>												<u>                                     </u>		<u>°</u>	<u> </u>		
									٠.				}									
ORDER 2. 1. Scrofula	1	1	1	1	1			1														6
2. Tabes Mesenterica	20	11																			:::	31
3. Phthisis	l		1	1		1		11	10	14	13	14	9	7	9	2	2	1	1	ì		103
3a. Hœmoptysis	 2	2				•••	-;-	•••	•••		1				1				• • • •			2 .4
4a. Abscess			•••												 							
ļ . i															<u> </u>	—			<u> </u> -	i		
		14	,2	2	1	1	<u> </u>	12	10	14	14	14	9	7	10	2	2	1	1	1		146
Total, Class II	31	15	4	2	1	1		12	11	14	14	15	11	11	. 13	7	7	5	4	3		181
				i																		
المستخب المستخب المستخب المستخب المستخب	<u> </u>	1			<u></u> _				<u> </u>	l		1	1			,		<u> </u>	1	ı		

F 1—continued.

1		<u>-</u>		<del></del>														<del>,</del>		<del></del>	-	<del></del> 1
CAUSES OF DEATH.	Under 1 year.	1 to 2 years.	2 to 3 years.	3 to 4 years.	4 to 5 years.	5 to 10 years.	10 to 15 years.	15 to 20 years.	20 to 25 years.	25 to 30 years.	30 to 35 years.	35 to 40 years.	40 to 45 years.	45 to 50 years.	50 to 55 years.	55 to 60 years.	60 to 65 years.	65 to 70 years.	70 to 75 years.	75 years and upwards.	Ages not specified.	Total.
CLASS III—ORDER 1.  1. Cephalitis	17    66 .9	3   8 3				1   1  4	3 1   2			1	 1    3	 1 1 1   2	 1  1	1  1  2  4	 4    3	 1 3    4	1 4 3   	 2 4  1  3		1 1 	 1  	26 17 13 2  6 75 48
	92	14	3	2	1	6	6	2		2	4	5	2	8	7	8	9	10	2	3	1	187
ORDER 2. 1. Pericarditis	 4. 4.		 1	 1			 2 2	 1 1			3	1	 7 7	 1 6 7	 1 4	 1 6	 4.	 6 6	 2 2			 4 51 ——————————————————————————————————
ORDER 3.  1. Laryngitis	39  11	7 9	1		  4	1  1	 1 1	1 3	5	1  2	 2 2	 1 2 2	7	 3 1 8	1  4	 7 1 4	 4  7		3 	 8 1 1		1 76 9 72
Lungs, pulmonary 5. Asthma 6. Lung Disease, &c	10 1 10	1	3	 1		/ /	 2	 1	1 1	1	1  1	2 	1	1	2 	2 	1 2					22 4 25
	71	19	4	1	4	2	4	5	7	5	6	7	9	13	7	14	16	2	3	10	•••	209
ORDER 4.  1. Gastritis  2. Enteritis  3. Peritonitis  4. Ascites  5. Ulceration of Intestines  6. Hernia  7. Ileus  8. Intussusception  9. Stricture of Intestines  10. Fistula  11. Stomach Disease, &c  12. Pancreas Disease, &c  13. Hepatitis  14. Jaundice  15. Liver Disease, &c  16. Spleen Disease, &c	 2  1 1 2	9  1 	1 			1 1 	1 1 1 	1 		1 		   1	 1  	1 1 	 1 1  	 1 1 1  	 1 1  	 2     1 	···· ··· ··· ··· ··· ··· ··· ··· ··· ·	1 		3 52 5 2 2 5 3 3 3 5 4 10 1
	43	10	1	1	<u> </u>	2	4	2		1	1	2	2	7	6	3	4	3	2	2		96
ORDER 5.  1. Nephritis 2. Ischuria 3. Nephria 4. Diabetes 5. Stone 6. Cystitis 7. Kidney Disease, &c			1							2 	2  	1	2  1  1	1 2	 1 	 1  1	1 4 2		 1  1	  1	:: ::::::::::::::::::::::::::::::::::::	6  14 1  3 8
		<u></u>	1				1	1		2		2	4	3	1	2	7	3	2	. 1		32
ORDER 7.  1. Arthritis  1a. Ostitis, Periostitis, &c.  2. Joint Disease, &c	 ; 				:::::::::::::::::::::::::::::::::::::::			1   1	:::					:::		::		::			::	1  1
ORDER 8. 1. Phlegmon	 1 3 —						:::		::				1	•••				1	1		•••	 4 3
Total, Class III	214	43	10	5	5	10	17	12	7	11	16	17	25	38	26	34	40	25	1 12	19	1	587

## $F 1_{\overline{1}}$ continued.

(	1	ī -	1	1	1 1		·				i	ı	!	1	· .				<del></del> -		,	i
CAUSES OF DEATH.	Under 1 year.	1 to 2 years.	2 to 3 years.	3 to 4 years.	4 to 5 years.	5 to 10 years.	10 to 15 years.	15 to 20 years.	20 to 25 years.	25 to 30 years.	30 to 35 years.	35 to 40 years.	40 to 45 years.	45 to 50 years.	50 to 55 years.	55 to 60 years.	60 to 65 years.	65 to 70 years.	70 to 75 years.	75 years and upwards.	Ages not specified.	Total.
CLASS IV.—ORDER 1. 1. Premature Birth 2. Cyanosis	32 2		•••					·													•••	32 2
3. Spina Bifida	3 18	15	··· ···	::: :::-	: :: 	··· ···									•••							33
	55 	15							···		<u> </u>							···· ·				70
ORDER 3. 1 Old Age				·								<u>::-</u>	···		,	<u></u>	11	6	8	32		57
ORDER 4.  1. Atrophy and Debility		10					···															118
Total, Class IV	163 	25				•••		···				•••					11	6	8	32		245
CLASS V.—ORDER 1.— ACCIDENT OR NEGLIGENCE. 1. Fractures & Contusions 2. Wounds { a. Gunshot } b. Cuts	••• •••					<b>2</b> 	1 		1 	1	7	1	3	3	<b>2</b>	•••	1	1	1		1	25 1
3. Burns and Scalds 3a. Sunstroke 4. Poison 4a. Bite of Snake or Insect	1 	1 	3 	1	::			1 		 i	 1 	  i		  1	•••	1 					•••	1 7 2 2
5. Drowning	 2 	3  	2 	 	1  	4. 	3 ::	:: :: ::	" " …	1 			::	1 	:::	i 	i 					20 2 
Order 2.—	3	4		2	1	<u>6</u>	4	3	<b>2</b>	3	8	2	3	5	. 2	2	2 <sup>-</sup>	1				
VIOLENT DEATHS IN BATTLE. 1. Gunshot Wounds 2. Sword and Bayonet	<sub>.</sub>	•••					·							.,.	•••	••••	•••					•,•
Wounds		<del></del> 	, ,		<del></del>			-:-	····	 			<u></u>	···   								
Order 3.—Homicide. 1. Murder					: :			·														
ORDER 4.—SUICIDE.  1. Wounds { Gunshot { Cut,Stab,&c										 1			 									1
2. Poison												 1			1 							2
				<u></u>						1		1			1							3
Order 5.—Execution. 1. Hanging			···	<u></u>		·			-:: <u>-</u>	<u></u>												
Violent Deaths, not classed (Open Verdicts—Found drowned, &c.)	\												 									•••
Total, Class V	3	4	5	2	1	6	4	3	2	4	8	3	3	5	3	2	2	1	1		1	63
Causes not specified or ill- defined	···					<u></u>	1	•••				 	1		1	 		 	 	···	1	4
GRAND TOTALS	554	115	26	13	12	23	23	35	29	38	42	40	45	55	49	45	65	41	27	57	4	1,338

F 2.

Deaths from all causes, of Females, at different ages, registered in Suburban Districts, from 1st January to 31st December, 1882.

· · · · · · · · · · · · · · · · · · ·	,	1			1		1				,	<del></del>			1							
CAUSES OF DEATH	Under 1 year.	1 to 2 years.	2 to 3 years.	S to 4 years.	4 to 5 years.	6 to 10 years.	10 to 15 years.	15 to 20 years.	20 to 25 years.	25 to 30 years	30 to 35 years.	35 to 40 years.	40 to 45 years.	45 to 60 years.	50 to 55 years.	55 to 60 years.	60 to 65 years.	65 to 70 years.	70 to 75 years.	76 years and upwards.	Ages not specified.	Total.
CLASS I.—ORDER 1. 1. Small-pox			1						1		1											5
3. Scarlatina 3a. Diphtheria 4. Quinsy 5. Croup 6. Whooping-cough	  1	1 2 1 2	2	" " " 3	"i	3	  1	1														1 2 7 1 8
7. Typhoid (and Infantile Fever) 8. Erysipelas 9. Metria 10. Carbunele	1 1 	1	1			1	7	5  	6	9 8	1  2 	1 1 	1	1 1 	1	1 1 	1					38 2 7
12. Dysentery	80 6 	3 23 2 	4	1  		1 		2  	i   i		1	1 1	1	     		ï		1   3   		1 2 		12 ; 121 ; 10 ; ; 1
18. Pyæmia		36	8	6	1	7	8	8	8	13	5	4	2	3	1	4	1	   4	1	3	 	$\frac{1}{221}$
ORDER 2.  1. Syphilis																   	1 			 		2
	2		···														1			,		3
ORDER 3. 1. Privation	16 														***	     						16
b. Intemperance	16					-:-							2			; 						18
ORDER 4. 1. Thrush											 1							i   			•••	2 1 3
Total, Class I	118	36	8	6	1	7	8	8	8	13	6	4	4	3	1	4.	2		1	3	,	245
CLASS II.—ORDER 1. 1. Gout 2. Dropsy 3. Cancer 3a. Tumour 3b. Polypus 4. Noma 5. Mortification				:::	 1   		       	:::::::::::::::::::::::::::::::::::::::	2		3 3  1	1  1  1	 4    	2 4 1 	 1  	2 2 1 	1 5 1 	1 2	1 2    3	1 2	: : : : : : :	2 14 21 3 
ORDER 2.  1. Scrofula	1 18 6 	1 10 1 	-:			 2	1 2	 11 	1  16 		 17 	13	 4. 	 9 1	 7 	 4  1	 3 	1		: : : :	:::	28   108   1   1
Total, Class II	 	12	::-		1	2	3	11	17 20	11 11	17	13	8	10	7 8	5	3	1 5	2 5	2	: :	144
267						-				-							·				<u> </u>	

F 2—continued.

CAUSES OF DEATH.	Under 1 year.	I to 2 years.	2 to 3 years,	S to 4 years.	4 to 5 years.	5 to 10 years.	10 to 15 years.	15 to 20 years.	20 to 25 years.	25 to 30 years.	30 to 35 years.	35 to 40 years.	40 to 45 years.	45 to 50 years.	50 to 55 years.	55 to 60 years.	60 to 65 years.	65 to 70 years.	70 to 75 years.	75 years and upwards.	Ages not specified.	Total.
CLASS III.—ORDER 1. 1. Cephalitis 2. Apoplexy 3. Paralysis 4. Insanity 5. Chorea 6. Epilepsy 7. Convulsions 8. Brain Disease, &c	11   44 6	6   17	3 1	1	   1	1	1	 1  	2	1  1  1	" " " " " " " " "	 1  3	ï   1	 1 	 2 1  1	 2 2   1	1 6 1 	4 2 1	 2 3  	 1  1 		26 20, 12 2  6 62 20
ORDER 2. 1. Pericarditis	61  3				1  1		 2 2	1  1 1	:::3	2 .:. 4 4	2  5 5	5  1	2 2	 3 3	7 2	5 : : 5 5	::: 3	7  7	 6 6	3 3		148  51 51
ORDER 3.  1. Laryngitis	2 31 2 10 6	1 11  8 	 4 2 1 	2	 1  2	 3 1 	 1 	 2	1	.: 1 2 2 .: 1	1  2	 1 	1 1 1 	1 ::: 1 ::: 1	 1 1	2	.:. 4 .:. 1	:: 4 :: 1 :: 1	 8  1	 4 1 4		4 75 4 42 18 
ORDER 4.  1. Gastritis	24 2  1	9 :::::::::::::::::::::::::::::::::::::	7 	1	3 : : : : : : :	5  2 1 	2	3  1 	1  4 	7	3  1  	2  1  1	3 2 1 	1 2 	1  1		1 1	2 1	   	9		148 1 52 7 2 4
8. Intussusception 9. Stricture of Intestines 10. Fistula 11. Stomach Disease, &c 12. Pancrens Disease, &c 13. Hepatitis 14. Jaundice 15. Liver Disease, &c 16. Spleen Disease, &c	 1				::						i :: :: :: :: :: :: :: :: :: :: :: :: ::		 2	1   2 1 1	 1  2		  I 		  1 	· · · · · · · · · · · · · · · · · · ·		1   11 2 8
Order 5.  1. Nephritis 2. Ischuria 3. Nephria 4. Diabetes	29	9 2	: : : :			 1			-4  	-4-	2  1 	5  1	 1	1 			1  2	:::::::::::::::::::::::::::::::::::::::	2  1 1		::	2° 10 2
5. Stone		2				1	1	1			1	1	1	  1	1		3		2	3	::	1 3 18
1. Ovarian Dropsy 2. Uterus Disease, &c ORDER 7. 1. Arthritis												1 1									::	"1 1 "1
ORDER 8.  1. Phlegmon 2. Ulcer									 1 													1  1 5
3. Skin Disease, &c  Total, Class III	5 5 150	55	11	4	5	11	6	7	1 14		13		14		17	12	26	24	25	20		6 462

### F 2—continued.

1			<del></del>		1 '				_		1 1			_					1	1		<del></del>
CAUSES OF DEATH.	Under 1 year.	1 to 2 years.	2 to 3 years.	8 to 4 years.	4 to 5 years.	5 to 10 years.	10 to 15 years.	15 to 20 years.	20 to 25 years.	25 to 80 years.	30 to 35 years.	35 to 40 years.	40 to 45 years.	45 to 50 years.	50 to 66 years.	56 to 60 years.	60 to 65 years.	65 to 70 years.	70 to 75 years.	75 years and upwards.	Ages not specified.	Total.
CLASS IV.—ORDER 1. 1. Premature Birth 2. Cyanosis 3. Spina Bifida 4. Other Malformations 5. Teothing	31  3 5 23	7	:::::::::::::::::::::::::::::::::::::::	: : : :		::	 	:::														31  3 5 30 69
ORDER 2. 1. Paramenia								2	1 3	3	 1	3		 1								1 13 14
ORDER 3.  1. Old Age  ORDER 4.  1. Atrophy and Debility				::	,							,,,					5	3	6	26		40
Total, Class IV	176	17		<u></u>				2	4	3	1	3		1	,		 5	3	6	26		247
CLASS V.—ORDEWI.—ACCIDENT OR NEGLIGENCE.  1. Fractures & Contusions 2. Wounds { a. Gunshot.} 3. Burns and Scalds 4. Poison 4a. Bite of Snake or Insect 5. Drowning 6. Suffocation 7. Otherwise		2   	1   	 1   	 1  		i	 1 				  1	  1	1	1    							3  5  1  3 3 
Order 2.— VIOLENTDEATHS IN BATTLE.  1. Gunshot Wounds 2. Sword and Bayonet Wounds 3. Otherwise							::	::	::					::								
Order 3.—Homicide.  1. Murder						 	::-		::									•••				
ORDER 4.—SUICIDE.  1. Wounds { Gunshot Cut, Stab,&c 2. Poison			:::			::		: : : :	:::					111 111 111 111		  1						
Order 5.—Execution. 1. Hanging									 		 					1						1
Violent Deaths (not classed)									<u></u>					-:-							1	
Total, Class V	3	2	1	1	1		1	1				1	1	1	1	1		1	<u></u>			16
Sudden deaths (cause unascertained)  Causes not specified or ill-defined			   											:   :								
GRAND TOTAL	474	122	20	11	8	20	19	29	46	44	41	38	27	38	27	27	43	37	37	51		1,159

F 3.

Deaths from all causes of Both Sexes, at different ages, registered in Suburban Districts, from 1st January to 31st December, 1882.

									-	. ,			<del> </del>									
CAUSES OF DEATH.	Under 1 year.	1 to 2 years.	2 to 3 years.	3 to 4 years.	4 to 5 years.	6 to 10 years.	10 to 15 years.	15 to 20 years.	20 to 25 years.	25 to 30 years.	30 to 35 years.	35 to 40 years.	40 to 45 years.	46 to 50 years.	50 to 55 years.	65 to 60 years.	60 to 65 years.	65 to 70 years.	70 to 75 years.	75 years and upwards.	Ages not specified.	Total.
CLASS L-ORDER 1.						]																
1. Small-pox 1a. Chicken-pox 2. Measles 3. Scarlatina 3a. Diphtheria	3   2	 1 1 3	1   1	 1  2	   1	: : : 3		 1	1	1	2							::				8  2 2 13
4. Quinsy 5. Croup 6. Whooping-cough 7. Typhoid (and Infantile Fever)	2 2 1	2 4 2 2	 4 1	 3 	4	2 :: 6	1  8	1 		12		3	3	2	3							21 5 71
8. Erysipelas	2 : : 1	  4	  1	  1	: : : :	  1	:::		2	3 	2  	1 		1 	::	1	:::	:: 2	  1	  1		5 7  1 21
13. Diarrhœs 14. Cholera 15. Ague 16. Remittent Fever 17. Rheumstism 18. Pyæmia		42 3 	 	2  	1 	1		2	1  	   2	2 1 	1  1	1 2 	  1	1	1	s : : :	6 : : :	2  	4	I	257 20 1 1 6
10. Typemia	217	64	14	10	6	13	9	16	17	20	9	7	6	4	 5	6	4	 8	3	 5	1	444
ORDER 2.  1. Syphilis			1 			: : :		::		1	::::	  	: : :	:::			1			:::		7 2 
Order 3.	-6		1							1		•••					1		•••			9
1. Privation 2. Want of Breast-milk 3. Purpura and Scurvy 4. Alcoholism— a. Del. Tremons	34			 	•••				••• ••• •••				 1				 		***	***	 	34 1
b. Intemperance	34	 	::: 		***				···	- i - 1	::-	2 2	2		2 	 	2			1 1		10 45
ORDER 4. 1. Thrush 2. Worms, &c. 2a. Hydatid	4			•••							  1		:::								::	41
Total, Class I	261.	 64	15	10	6	13	9	16	17	22	10	9	9	4	7	6	7	 8	3	6	1	5 503
CLASS II.—ORDER 1.								   														
1. Gout 2. Dropsy 3. Cancer 3a. Tumonr 3b. Polypus 4. Noma. 5. Mortification	1 1 	1	2		1  		i 		 2  1  1		3	 2  1	1 5 	1 4 5 1 	3 1 	2 2 5 1 	 4 7 1 	1 2 4 	1 3 2 	1 2 1 	:::	6 29 35 5 
	3	1	2		1		1	\	4		4	3	6	11	4	10	12	8	6	4		80
ORDER 2.  1. Scrofula	38 12  3	2 21 1  2	1  1 	1 1 	1	3 	1  2 	1  22 	1 26 	25 	30 1	27 	 13 	 16 1	 16 1	 6 	 5 	2 	 2 	i	•••	10 59 211 3
4a. Abscess																1			1			
Total, Class II	55 58	26	4	2	2	3	3 -4	23 23	27 31	25  25	31 35	30	13 19	28	$\begin{array}{ c c c }\hline 17 \\ \hline 21 \\ \hline \end{array}$	7 17	5 17	10	9	1 		290 370

F 3—continued.

	<u> </u>						<del></del>	• • •	·	<del></del> ;	<del></del>			<del></del>								<del></del> ,
CAUSES OF DEATH.	Under 1 year.	1 to 2 years.	2 to 3 years.	3 to 4 years.	4 to 5 years.	5 to 10 years.	10 to 15 years.	15 to 20 years.	20 to 25 years.	25 to 30 years.	30 to 35 years.	35 to 40 years.	40 to 45 years.	45 to 50 years.	50 to 55 years.	55 to 60 years.	60 to 65 years.	65 to 70 years.	70 to 75 years.	75 years and upwards.	Ages not specified	Total.
CLASS III.—ORDER 1.  1. Cephalitis 2. Apoplexy 3. Paralysis 4. Insanity 5. Chorea 6. Epilepsy 7. Convulsions 8. Brain disease, &c.	28   110 15	9    25 4	3	1   	    2	2  1  5	4 1    2	 1   2	2   1 	 2   2 	 2   1  3	 1 1 2  1	;;;;;;;;;;;;;;;;;;;;;;;;;;;;;;;;;;;;;;	1  2  2  4	 6 1  1  5	3 5 5	2 10 4   3	 6 6  1  4	 2 3    2	 2 2  1  1	1	52 37 25 4  12 137 68
	153	38	7	3	2	8	7	3	4	4	6	10	4	9	14	13	19	17	7	6	1	335
ORDER 2. 1. Pericarditis 2. Aneurism 3. Heart Disease, &c	7			 1 1	 1 1	:::	 4	 2 2	 3 	 5	 8 8	 1 1 2	9 9	 1 9	 6 7	1 11 12	7	 13	 8 8	 6 6		 102 106
		<u> </u>								<u> </u>		<del></del> -										
ORDER 3.  1. Laryngitis 2. Bronchitis 3. Pleurisy 4. Pneumonia 4a. Congestion of the Lungs, pulmonary 5. Asthma	16 1	1 18  17 2	1 4  2	 2	 1  6	 2  4 1	 1 2 	1  5	5	 2 1 4 3	1 2 4 1	 2 3  2	 1 8 	 4 1 9	 1  5	9 1 4 2	8  8 2 1	 4 1 2	ii ii 1	 12 1 2 4	•••	5 151 13 114 40 4
6. Lung Disease, &c	11	1	3	1	•••	•••	2	2	_1	2	_1		1	2			2	1.	•••	<u> </u>		30
	123	39	11	3	7	7	6	8	8	12	9	9	12	16	9.	16	21	9	13	19		357
ORDER 4.  1. Gastritis	58 2  1 1 1   2  2 2 2 1	18  1  	1	2   		3 2	1 1 1	 1 1   	4	3 1	1 1 	 1 1  1   1 	2 2 1 2 2 1 2 1 1	2 3   1  3 2	1 1 1 1 1 1 5	\ 1 1 1	2 2 1	 4  1  	 2   1 	1 ,		4 . 104 12 4 5 7 4 1  3  16 6 18
	72	19	1	2		. 5	4	3	4	5	3	. 7	8	15	11	3	9	6	4	4	•••	185
ORDER 5.  1. Nephritis 2. Ischuria 3. Nephria 4. Diabetes 5. Stone 6. Cystitis 7. Kidney Disease, &c.		2 	1			i 	  2			2  	3	1  2  	2  1  1	2 2	 1  1	1  1	6  2 	   3	 2 1  1	 1 1  2		8  24 3  4 11
	·	2	1			1	2	2		2	3	3	5	4	2	2	10	3	4	4		50
ORDER 6. 1. Ovarian Dropsy 2. Uterus Disease, &c		•••										ï										<sub>1</sub>
ORDER 7.			<del></del> ,														-		-			
1. Arthritis								1	1								•••					1 1 2
1. Phelgmon	8								i 				i					i	ï			 5 8
,	9			<u> </u>				<u></u>	1				1					1	1			13
Total, Class III	364	98	21	9	10.	21	23	19	21	28	29	32	39	54	43	46	66	49	37	39	1	1,049

F 3—continued.

			<del></del>		· · · · · ·	,		<del></del> -	٠,		1 - 1	· · ·	· · · · · · · · · · · · · · · · · · ·	· ·	1				l	<del></del>	ند ا	<del></del> -
CAUSES OF DEATH.	Under 1 year.	1 to 2 years.	2 to 3 years.	3 to 4 years.	4 to 5 years.	5 to 10 years.	10 to 15 years.	15 to 20 years.	20 to 25 years.	25 to 30 years.	30 to 35 years.	35 to 40 years.	40 to 45 years.	45 to 50 years.	50 to 55 years.	55 to 60 years.	60 to 65 years.	65 to 70 years.	70 to 75 years.	75 years and upwards.	Ages not specified.	Total.
CLASS IV.—ORDER 1.  1. Premature Birth 2. Cyanosis 3. Spina Bifida 4. Other Malformations 5. Teething	63 2 3 8 41						: : : : : :				::	::	::	 		`,			:::::::::::::::::::::::::::::::::::::::	•••		63 2 3 8 63
	117	22					-:					•••	•••						,	·		139
ORDER 2. 1. Paramenia								2	1 3		 1			ï					·			1 13
								2	4	3	1	3		1			,					14
ORDER 3. 1. Old Age			.,.	···						<u></u>			:-			•••	16	9	14	58		97
ORDER 4.  1. Atrophy and Debility		20	·:·				· •••			-:-			•••	•••								242
Total, Class IV	339	42		•••	•••			2	4	3	1	3		_1			16	9	14	58		492
CLASS V.—ORDER 1.—ACOIDENT OR NEGLIGENCE.  1. Fractures & Contusions  2. Wounds { a. Gunshot b. Cuts  3. Burns and Scalds  3a. Sunstroke  4. Poison  4a. Bite of Snake or Insect b. Drowning 6. Suffocation 7. Otherwise	 T 	3  3 	1  3   2 	 2   1 	  1  1	2    4	 1  3 	 1  2   1 	1    1	1  1  1 	7  1  	1   1  1	3   1 	4   1  1	3	 1   1	1    1	1    1 	1    		1	28 1 1 12 2 3  23 5
	6	6	6	3	2	6	5	4.	2	3	8	3	4	6	3	2	2	2.	1		1	75
ORDER 2.— VIOLENT DEATHSIN BATTLE.  1. Gunshot Wounds 2. Sword and Bayonet Wounds 3. Otherwise					:::		:			:			:	:	- : :		:			:::		
<b>\</b>						•••							<b></b>									
OBDER 3.—HOMICIDE. 1. Murder 2. Manslaughter								;; ; ; ; ; ; ; ; ; ; ; ; ; ; ; ; ; ; ;						::	::					:::		
ORDER 4.—SUIGIDE.  1. Wounds { Gunshot Cut,Stab,&c 2. Poison 3. Drowning 4. Hanging 5. Otherwise	•••							:::::::::::::::::::::::::::::::::::::::		1 		  1 			 1 	  1 						 1  3 
,							···			1						<u> </u>				···		4
OEDER 5.—EXECUTION.  1. Hanging									·				′							<u></u>		•••
Total, Class V	6	6	6	3	2	6	5	4.	2	4	8	4	4	6	4	3	2	2	1		1	79
Causes not specified or ill- defined	·-		 				i			 			1		1	 	•••				1	4
GRAND TOTAL	1028	237	46	24	20	43	42	64	75	82	83	78	72	93	76	72	108	78	64	108	4	2497

G: 1.—
DEATHS from all causes of Males, at different ages, registered in the Country Districts, from 1st January to 31st December, 1882.

1	· · · · · · · · · · · · · · · · · · ·	· · · · · ·	<del></del>	,			1	1		51, I		1					,			:	<del></del>	<del> ,</del>
CAUSES OF DEATH.	Under 1 year.	1 to 2 years.	2 to 3 years.	3 to 4 years.	4.to 5 years.	5 to 10 years.	10 to 15 years.	15 to 20 years.	20 to 25 years.	25 to 30 years.	30 to 35 years.	35 to 40 years.	40 to 45 years.	45 to 50 years.	50 to 55 years.	55 to 60 years.	60 to 65 years.	65 to 70 years.	70 to 75 years.	75 years and upwards.	Ages not specified.	Total:
CLASS I.—ORDER I.  1. Small-pox 1a. Chicken-pox 2. Measles 3. Scarlatina 3a. Diphtheria 4. Quinsy 5. Croup 6. Whooping-cough 7. Typhoid (and Infantile Fever)	11	1 2 8  12 10	 4. 15 3 15 1 1	2 9 1 13 1	2 8 1 8 1	 3 26 3 9 3	  2 1 2  7	2 1  	2    24	1	1    		 1 1 		  1 		   1				4	 2 19 77 9 69 38
8. Erysipelas 9. Metria 10. Carbuncle 11. Influenza 12. Dysentery 13. Diarrhœa 14. Cholera 15. Ague 16. Remittent Fever 17. Rheumatism 18. Pyæmia	6 20 121 8  2	1  2 7 42 6  	2 4  1 	1 1 1 	1 1 1 	1 3  1 	1 1 1	1  4  24	31	1    1 	 2   2 1	1  3 2 2  	1  1 2 1   	1  1 5 3 1  	2 7 2 1  1 	3  1 3 2  1 	1  1 7 5   2 	1  13 2 1  1 	1  2 6 3 1  	1	1 1 1 	21  18 90 197 25  3 16 1
ORDER 2.  1. Syphilis														1 1			1 2  	 5  5	2		ï : 1	3 11   14
ORDER 3. 1. Privation	 18   18					1 1			1	3  1 1	2  1 2 5	1  2 3	1 2 3 7	4 1.4.	4,  2 5	1   5	9  1 4 14	4,	1  1 1	1   1	10  2  12	13 28 103
ORDER 4.  1. Thrush	15  15 247	1 1 98	49		 1 1 28				32			28	 1 1	 1 1 35				 2 2 31	1 21		20	16  6 22 888
CLASS II.—ORDER I. 1. Gout 2. Dropsy 3. Cancer 3a. Tumour 3b. Polypus 4. Noma 5. Mortification	 2    1		1   		1 	1  1  	3   1	3 1 	2 1 1  1 1	1  1  1	2    1	1	1 6 2 9	1 7 3 	8 12   2	5 7	14 9 2  1	 7 12 1  1 21	 15 6 	1 5 13 2 21	 4 1 	2 75 75 12  1 12
ORDER 2. 1. Scrofula 2. Tabes Mesenterica 3. Phthisis 3a. Hæmoptysis 4. Hydrocephalus 4a. Abscess	 24 3  9	 8 2 	 1 1 	 1 1  1	 1 	1  2 	:::5 :::::::::::::::::::::::::::::::::	1  14 	1  36 	33	1 35 	27 	 36 	 28  1	 27 	 13  	 3 	 7  1	 6 		ə :: : : : : : : : : : : : : : : : : :	34 280  17 3
Total, Class II	36	18	3	3	2	-3 -5	5 9	15 19	37 43	33	36· 39	27 29	36 45	29 40	27 49	13 25	3 29	8 29	6 27	21	5	515

### G 1—continued.

-	- 1	. 1	•	-1	. 1	Ī	•		i	1	I			 ]	1		1					ਾਲ ।	
	CAUSES OF DEATH.	Under 1 year.	1 to 2 years.	2 to 3 years.	3 to 4 years.	4 to 5, years.	5 to 10 years.	10 to 15 years.	15 to 20 years.	20 to 25 years.	25 to 30 years.	30 to 35 years.	35 to 40 years.	40 to 45 years.	45 to 50 years.	50 to 55 years.	55 to 60 years.	60 to 65 years.	65 to 70 years.	70 to 75 years.	75 years and upwards.	Ages not specified.	Total.
	CLASS III.—ORDER 1.  1. Cephalitis 2. Apoplexy 3. Paralysis 4. Insanity 5. Chorea 6. Epilepsy 7. Convulsions 8. Brain Disease, &c.	17    229 8	5 1   35 1	5    1 4	1   1 1 4	    1	1   4  7	5   3  3	1 1  1  6	1  1  3  4	1  2  1  4	 1 8 2  3  3	1 5 4 3   7	3 7  2  11 23	2 9 6 1  3  7	 8 9 7  5  7	 8 10 1 1 1  4	1 13 13   1  5	 8 7 1  2  3	 6 13  2  6	 9 12  1  2	  1  2	41 72 93 15 1 34 266 96
	Order 2.																	_		   .			
	1. Pericarditis	:::	 1 —			:::	1  5	 4 4	 4 4	2  2 4	2 8 10	1 2 6	1  12 	18 2 20	3 13 16	1 3 22 26	1 17 18	$ \begin{array}{c c} 1 \\ 3 \\ 27 \\ \hline 31 \end{array} $	1 28 29	20	1 12 13	:: 5 5	8 17 204 
	•							_				  .	_		<u> </u>	<u>-</u> -		-		-			
	ORDER 3.  1. Laryngitis	1 98 2 43	24  20	1 13  11	3 1 2	 2 	2 7 2 10	 4 1 6	  6	 2 1 25	 2 2 12	  17	 4 17	 6 3 28	1 1 2 24	8 5 13	14 1 17	16 3 17	7  16	9  12	 19  8	 1  4	5 236 27 <b>3</b> 08
-	Lungs—Pulmonary. 5. Asthma 6. Lung Disease, &c	13 1. 5	1  3		1 	 1	 ':; 1	4. 	1	2  1	2·  1	. 1 1 2	2 1	2 3 2	4 3 1	4 2 4	4 3 4	6 1 3	1 	1 2	4	1	53 23 27
	o =	163	48	 25	7	3	22	15	7	31	19	21.	24	44	36	36	43	46	26	24	33	6	679
	ORDER 4.  1. Gastritis	51 2  1  6   3  7	2 10 1	3	3		4 1 1 7	3	7 3 1	5 2 1 1 1 2 1 1 1	7 1 1 3 1 13	1 2	4 1 1 1 1 1 2 4 15	4 1 1 1 2 1 1 5	1 2 5 1 7 1	2 6 1 1 4	4 1 6	4 1 1 2 2 2 2 2 2	3 1 1 1 4 1 3 14	1 3	1 1	3	13 125 12 4 5 7 20 14 18 10 55 1
		-	-	-	<u> </u>		<u> </u>			<del></del>		<u> </u>		-		-	-						
	ORDER 5.  1. Nephritis 2. Ischuria 3. Nephria 4. Diabetes 5. Stone 6. Cystitis 7. Kidney Disease, &c.	1 1	2  1  1					1  1 		   1	1    1	 2  1 	 2 3 	 3 1  1	1  2  1 	 2  1	2  5   1	2  2   6	1 3  4 5	 1  1	 3  1 4 2		11 4 26 6 3 13 18
		4	4		<u></u>			2		1	2	3	5	6	5	4	8	10	14	3	10		. 81
	ORDER 7.  1. Arthritis		1						1  1				 1										1 1 1 3
	Order 8.  1. Phlegmon	ì											 1 		1 	 1 1		1		 1 2		:::	
	Total, Class III	ļ	109	38	14	4	47	36	34	59	52	54		107				141	104	85	83	20	1,905

### G 1-continued.

CAUSES OF DEATH.	l year.	ears.	ears.	ears.	ears.	years.	to 15 years.	15 to 20 years	to 25 years.	to 30 years.	to 35 years.	years.	years.	to 50 years.	years.	to 60 years.	to 65 years.	70 years.	years.	a and	Ages not specified.	
	Under 1 year.	1 to 2 years.	2 to 3 years.	3 to 4 years.	4 to 5 years.	5 to 10 years.	10 to 15	15 to 20	20 to 25	25 to 30	30 to 35	35 to 40 years.	40 to 45 years.	45 to 50	50 to 55 years.	55 to 60	60 to 65	65 to 70	70 to 75 years.	75 years and upwards.	Ages no	Total.
CLASS IV.—ORDER 1.																	1					
1. Premature Birth 2. Cyanosis	2		,																			101 2
3. Spina Bifida 4. Other Malformations 5. Teething	3	41					:												•••			
o. recoming	180	41		1		<u> </u>			···		···						····					115 221
ORDER 2.	·		-						\	-		-			-	-	-			-		
1. Paramenia 2. Childbirth (see Metria)								·								•••		:				
	:					· i	:															<sub>iš,</sub>
ORDER 3.					•			,			a								-			
1. Old Age								•••				<u> </u>	<u> </u>	···			67	41	115	313	2	538
ORDER 4. 1. Atrophy and Debility	187	17	1					}														205
Total, Class IV	367	- 58	1		•	•••									<b></b>	ļ	67	41	115	313	2	964
CLASS V.—ORDER 1.—Acci-					·																	
DENT OR NEGLIGENCE.  1. Fractures & Contusions			1	2	1	11 3	15	22 5	17	21	20	24	23	18	15	10	18	8	2	3	5	236
2. Wounds $\begin{cases} a. \text{ Gunshot} \\ b. \text{ Cuts} \end{cases}$ 3. Burns and Scalds	 4 3	2		1 3	 2		1 1	2	1	1	1 1 1 1	2 1 2	1	1 1	     1	1 1	1 	2	1	 1		21 12 29
3a. Sunstroke		2	2 2		1	1	1	3	3	1 2	2	3	2 2	2	1 4	1 1	1	1 2	2	Î	1	27 26
4a. Bite of Snake or Insect 5. Drowning 6. Suffocation	 10	1	13	3	3	 19	11	11	iï	15	13 1	11 1	7	2	9	2	5	2		1	4	143
7. Otherwise	·											1	ï					1	1			16 2
	17	6	25	9	7	34	28	44	39	40	40	47	37	24	.30	16	30	16	6	7	10	512
Order 2.— Violent Deaths in Battle																						
1. Gunshot Wounds 2. Sword and Bayonet		•••	•••	•••	<b></b>  -			***	•••												··· .	
Wounds					-::	<u> </u>							•••	 							•••	
				·	·	<u></u>	·				 	:			•••					<b>.</b> i.		.,
Order 3.—Homicide. 1. Murder				· · · ·		·							1								1	. 2
2. Manslaughter	···	<u></u>	••• - <del></del>						2	2		 	.1					 			···	5
		<u></u>					·		2	2		•••							····			7
ORDER 4.—SUICIDE.  1. Wounds { Gunshot Cut, Stab,&c	•••				·••						1	1	2		1						*	5
2. Poison	•••				•••	·	···			1		1	 1			·2 1	··· 4	1	·		1	7 6
4. Hanging	•••	•••		: : :			 	•••			i		1	"i	1 1 1	1	2 	2 	•••	•••	 2	3 7 4
							•••			1	2	2	4	2	4	4	6	3	1		3	32
ORDER 5.—EXECUTION. 1. Hanging						:				1	1	1										3
Violent Deaths (not classed)		···					···	-										 				
Total, Class V	17	6	25	9	7	34	28	44	41	44	43	50	43	26	34	20	36	19	7	7	14	554
Causes not specified or ill- defined			•••		•••	1	1						·	2	2	1	1	1			12	21
GRAND TOTALS	<u> </u>	<u></u>	116	57	<del></del>	 142						186	214							 438	73	4,847
		·		<u> </u>	<u> </u>				<u> </u>										i			

G 2.

Deaths from all causes, of Females, at different ages, registered in the Country Districts, from 1st January to 31st December, 1882.

I										188												
CAUSES OF DEATH.	Under 1 year.	1 to 2 years.	2 to 3;years.	3 to 4 years.	4 to 5 years.	5 to 10 years.	10 to 15 years.	15 to 20 years.	20 to 25 years.	25 to 80 years.	30 to 85 years.	35 to 40 years.	40 to 45 years.	45 to 50 years.	50 to 55 years.	55 to 60 years.	60 to 65 years.	65 to 70 years.	70 to 75 years.	75 years and upwards.	Ages not specified.	Total.
CLASS I.—ORDER 1.  1. Smell-pox  1a. Chicken-pox  2. Measles  3. Scarlatina  3a. Diphtheria  4. Quinsy  5. Croup  6. Whooping-cough  7. Typhoid (and Infantile Fever)  8. Erysipelas  9. Metria  10. Carbuncle  11. Influenza  12. Dysentery  13. Diarrhea  14. Cholera  15. Ague  16. Remittent Fever  17. Rheumatism  18. Pyæmia	1 3 14 32 8 1 12 16 116 12			3 13 12 4 3 2 1 5 1 1 2	3		13 1	16    	18 12  18 12  1  3  4 	10  10  6  	      11 12   1 	 1  4  1 1	6 1 5 1 1 15	    1 1 1  					    44		1	 5 15 77 5 63 53 119 7 18 1 25 37 188 25 19 
ORDER 2.  1. Syphilis									1 		· · · · · · · · · · · · · · · · · · ·		•••	1				•••	* * *	•••		 
Order 3. 1. Privation	25 	 1 				 1	***					  1		3		  1	  1		  1			 25 2  10
ORDER 4.  1. Thrush	11   11 252	1  1 80	54	  46	1  1 21	 1  1 66		 1 1 19	32	 1 1 21	 2 2 22	::::	;;· 1 1 16	  13					  5		  2	13 1 5 19 719
CLASS II.—ORDER 1.  1. Gout 2. Dropsy 3. Cancer 3a. Tumour 3b. Polypus 4. Noma 5. Mortification	1    1 2	3 :: :: :: :: :: :: :: :: :: :: :: :: ::		   1	 1   1		 1  	1   	 2 1   1	 1 2  1	: 01:00: : : : : : : : : : : : : : : : :	1.4	 3 1  1 6	3 9 3 	 2 8   10	 7  1	 6 4 2  	1 3 2 3 	5 6 1  2 14	 5 3  1		1 40 50 12  10
ORDER 2.  1. Scrofula	23 3  3	5  2 	2	1	 1	1	9	1 16  17	22	23  23	25	ii	6	9  2 11	8	4	2	2			 1 	1 28 145  6 2

Total, Class III		ORDER 8.  1. Phiegmon		ORDER 7.  1. Arthritis		Orden 6. 1. Ovarian Dropsy 2. Uterus Disease, &c		6. Cystitis 7. Kidney Disease, &c	Orden 5.  1. Nephritis 2. Ischuria		14. Jaundice		8. Intussusception 9. Stricture of Intestines	4. Asottes 5. Ulceration of Intestines 6. Hernia 7. Ileus			Lungs, pul.  Asthma  Lung Disease	4. Pneumonia 4a. Congestion of the			Onder 2.  1. Pericarditis		CLASS III.—Order 1.  1. Cephalitis	CAUSES OF DEATH.	
363	ಲು	22 12	] ;	:::	] :		ير	:::		47	: 3 : 3			203.1.1	<b>⊥</b> 83 .3	120	19		63	:	:::	192	11 1 1  173	Under 1 year.	
104	. :	::;	1:	: i i	:		<del>  _</del>	: : :		17	3 3 3 3				· · · · · · · · · · · · · · · · · · ·	35	<u>പ</u> . ധ	10	- 15 1 1 2 1	. :		51	. B	1 to 2 years.	-
35	:	į : ;	:		:	13.5	<b>:</b>	: ; :	::::::	44	: <u> </u>	<u>; ; ;</u>	::		: w.:	18	i. : <b>i</b>	16	ကောင်း	120	19:	H.	12 00	2 to 3 years.	-
19	:	1 1 1	3			.: : .	, <sub>12</sub> ,	; ; ;	i eli	:	1 3 1 3	: : :	: :	: : : :	1.11	15		~7.	7.H	:		, <b>ယ</b>	<u> </u>	3 to 4 years.	-
9	•			ii ke	:	1.3 :	-		1 14			:::	:.,⊢,		:::	4.	: : <b>:</b>	<u>, p</u>	<u>, , , , , , , , , , , , , , , , , , , </u>	. :	1:1	120	pā pā i i i i	4 to 5 years.	
37	:	: : :	-	: : : <u></u>	:	. 3 :	<b>:</b> ,	:::		4	1 3 3 3	: : :	::	3 : 3	H8H	16	, н	6	712	4.	∞ ⊢.:	12	нё оны нь о	5 to 10 years.	
30	:	1 1 3	, <u>, , , , , , , , , , , , , , , , , , </u>	::н			120	i, i, i	, <b>to</b> .:	. o.		:::	:::	:	. 4	11		ත. t	No. co.	4	E, : 4	7	: : : : : : : : : : : : : : : : : : :	10 to 15 years.	G
36	1	i eş	3	1:1:	. :	3.:	با	: : :	::::	∞	: : : <sub>K</sub>	· : ;	:::	1 1 1 1	<b>⊢</b> 51:	10	Д .	. o.	ω, .	ອາ	<u> </u>	11	் கூட் நூ	15 to 20 years.	Ī,
41	:		. 33	i i i	į.	ļ.:	н	: :	i Hi	7		.; <sub>E</sub> .:	::.		∞ ‰ :	11	լ ։ 2	~	E -:	14	 12	7	со.: 10,5 ± ; : дд	20 to 25 years.	-continued.
57	. :		3		120.	ю:	2	: : :	<u>н</u> н.	20	: <b>№</b> : ⊢	а: <sub>—</sub> :	: : :		<b>78</b> ₽.	16	р: р.	12	⊢ μ.:	9	oo.: μ-	. <b>co</b> ,	w.i	25 to 30 years.	nuea
<b>\$</b>	i.		3		2	, ko:	သ	: :	H-100	12	. : Д.: .}	: μ:	: :	<u> </u>	248	16	2: ⊢	. Ц:	120	7	7: ::	. oo	м: м:: мнн -	30 to 35 years.	
61	:	:::	:		<u></u>	₩:	1	<u></u>		15	: o,	.: <sub>ре</sub> .:	:	<b>μ:</b> : :	ω.μ. <sub>μ.</sub>	19	. : 10	10	No01	10	10	15	. வி. வி. டி.வ நட்ட	35 to 40 years.	
44	:	: : :		: : :	<u>ببر</u>	<u></u> :	3	يس ا	: p: p.	&	.: o>	.: : :	: :		. 10:	11	. : : :	 9	<u>:</u>	11	 11	10	ம். : : : ம். ம்.	40. to 45. years.	
53	:	: ; :	یبر ا	<b>⊢</b> ∷ :	:		8	ယ	. o.:	12	: op : :	: <u>-</u> .	<b>:</b> : ,	<u>:</u>	. ω :	16	; <sub>jeg</sub> :	10	σ.:	9	ဖွ္း ႏ	7	∾:::: №: w.:	45 to 50 years.	
51	:	::::	: ]	:::	:	::	2	⊭::	i <sub>H</sub> i i	10	. : ∞.⊢.:	:::	<u>:</u> : ,	μi: i i'	<b>4.</b> 4	10	н: н	σ.:	ω:	12	11	17	2 2 6 6 1	50 to 55 years.	
8	1	: <u> </u>  :		. : ; ;	-	: بــ	w_	:::	& E∷:	9	: 4: :	i, i i	: : :	i i i, i	: нн	9	. :	.თ. ⊦	- 120.	14	14	9	. பட் பட் ம.ம ம	55 to 60 years.	
34	:	: : :	}	:::	:	3:	ယ	10: :	i i i i i i	6	: ట : :	: : :	:::		ннн	10	р: н	6:	. 10	8	∞: i;	7	<b>2011 11 11 20 11</b>	60 to 65 years.	
54	:	:::	::	::::	:	::	2	<b>1</b> :::	: -::	. 12	.: №: ₩		::::	 	14:	. 15	: 21	. ه	. oo :	14	 14	11	ı: ı: : 6 s:	65 to 70 years.	
30	:	: : :	.:	:::	:	<b>:</b> :	_	: ; ;	e:::	4	: : : -	.: 69	: : :	ب : :	: : :	16	Ерр	ώ F	10	4	::4	οįτ	1::::::::::::::::::::::::::::::::::::::	70 to 75 years.	
30	. p-u	: µ:	<b>:</b>	:::	:	ļ: <b>:</b>	]:		3:::	4	· :	: н.;	1 1	р::	: : :	13	::::	ω:	10	9	9::::	ယ	, <b>-: -: : -:</b> :	75 years and upwards.	1
4	<u> </u>	н 🤃	<b> </b> :	:::	:	::		: : :	: : : :		::::	: : :	:::	. : : :	: : :	ယ	:::	· -:	2:	:	: : :	:		Ages not specified.	
1,186	7	٠ <u>٠</u> 4 د	4	<b>.</b>	8	8:	36	9	4 16 7	205	33 30	13	: 100	4 U W T	13 93 24	394	35 10	165	6 161	136	4 2 130	396	28 33 29 10 1 26 228	Total.	

### G 2-continued.

CAUSES OF DEATH.	Under 1 year.	1 to 2 years.	2 to 3 years.	3 to 4 years.	4 to 5 years.	5 to 10 years.	10 to 15 years.	15 to 20 years.	20 to 25 years	25 to 30 years.	30 to 35 years.	35 to 40 years.	40 to 45 years.	45 to 50 years.	50 to 55 years	55 to 60 years.	60 to 65 years.	65 to 70 years.	70 to 75 years.	76 years and upwards.	Ages not specified.	Total.
CLASS IV.—ORDER 1. 1. Premature Birth 2. Cyanosis 3. Spina Bifida 4. Other Malformations 5. Teething	71 4  5 .67	  35																				71 4  5 102
ORDBE 2. 1. Paramenia									 11 11	18	11 11	18	1 8 9	 3 -3							1	1 70 71
ORDER 3. 1. Old Age ORDER 4. 1. Atrophy and Debility	163	19		::					•							···	24	21	39	99	2	185
Total, Class IV	310	54	•••					···.	11	18	11	18	9	. 3			24	21	39	99	3	620
CLASS V.—OEDER 1.—ACCIDENT OR NEGLIGENCE.  1. Fractures & Contusions 2. Wounds { a. Gunshot. } b. Cuts 3. Burns and Scalds 4. Poison 4a. Bite of Snake or Insect 5. Drowning 6. Suffocation 7. Otherwise	1  2  2  1 2 	1  6 1  7 	3  1  2  6	1  4 1 1  1	3	3  5  1 	1  4 1  6 	 1  3 	1 1  2   2 	 2  1 	1 1 1 3	1      1 2	1 2 1 1 4	1 1 3	1 1 3 5	2  1  1	 2 1  1 	 1  1 	2  2  	 1   	 1  2  3	19 1 1 43 4 8 33 3 1 1
OEDER 2.— VIOLENTDEATHS IN BATTLE. 1. Gunshot Wounds 2. Sword and Bayonet Wounds 3. Otherwise								 														
ORDER 3.—HOMICIDE.  1. Murder								1							•••						···	1
ORDER 4.—SUICIDE.  1. Wounds { Gunshot Cut, Stab,&c 2. Poison								1 1			:::::::		  1	1 1	1 1			  1				  3 4 1
Order 5.—Execution. 1. Hanging			   	••••		 	···   	2					1	<b>2</b> 		 		1 —			···	8
Violent Deaths (not classed)							<u></u>				••• ••• •			:							<u></u>	
Total, Class V  Sudden deaths (cause unascertained)	8	15	6	9	-3 	9 	12	7	6	5	3	2	5	<u>5</u>	7	4	4	3.		1	3	121
Causes not specified or ill-defined						···	1	 1			···		•••								4	6
GRAND TOTAL	964	263	97	76	36	113	77	81	116	128	114	106	86	100	88	71	86	93	92	143	17	2,947

G 3.

Deaths from all causes, of Both Sexes, at different ages, registered in the Country Districts, from 1st January to 31st December, 1882.

1		, .		,	,			<del></del>	1.		1 .		ī			<u>.</u>		1	,			<del></del> ·
	ļ					.	ன்	8	100	pr.	86	, pi	si si	zi	55	, .	, s	, si	bi bi		Ages not specified	
,	Under 1 year:	j.	irs.	rrs.	ET.S.	to 10 years.	to 15 years.	to 20 years.	to 25 years.	to 30 years.	to 35 years.	to 40 years.	to 45 years.	to 50 years.	to 55 years.	55 to 60 years.	to 65 years.	to 70 years.	70 to 75 years.	years and upwards.	spec	
CAUSES OF DEATH.	11.1	2 years.	3 years.	to 4 years.	to 5 years.	0 36	15 3	20 3	25 3	30 3	35 3	40	45 3	50 3	55 3	60 3	65 3	67	75 3	ars	not	
	Jude	٤.	3	\$	9	\$	10 to	15 to	20 to	25 to	30 to	35 to	40 to	45 to	50 to	5	60 to	65 to	2 2	75 ye	ges	Total.
	1 1		. 61	,   %	. 41	, re	! <del></del>	!	1 61	61	m	1 00	1 4	1 4	1 20	1 70	1 60	1. 6		12-	! ⋖	<u>  ;F</u>
	-										ļ	١,	·						ł	ŀ		1
CLASS I.—ORDER 1.								-				ł	ĺ	l					l			
1. Small-pox		•••												•••								
1a. Chicken-pox	ï	2	ï			2	:::		1	:::	ļ								:: <b>:</b>			7
3. Scarlatina	1	5	6	5	3	5	1	3	3		1		1									34
3a. Diphtheria	8	14	29	22	18	49	7	1	•••	2		1	1		2	•••	•••		•••			154 14
5. Croup	24	25	24	25	10	22	2															132
6. Whooping-cough	54	19	7	5	1	5			<b>.</b>	1						}						91
7. Typhoid (and Infantile Fever)	19	11.	9	6	7	17	20	32	42	33	23	18	10	16	5	3	.1	2	2	2	5	283
8. Erysipelas	8	1	i		ļ		ĭ		ĩ	1		ĩ	2	2	3	3	'ĩ	ī	ī	ī		28
9. Metria							'		2	6	3		5	1.	1					•••		18
10. Carbuncle		4	4	2	ï	$\begin{bmatrix} \ddot{i} \end{bmatrix}$	•••	l		] :::		ï	1	1 1	1 3	2	1		2	1	ı "ï	1 43
12. Dysentery	36	10	5	2	1	` 2		1	6		3	4.	3	6	9	4	9	14	6	6	<b></b>	127
13. Diarrhœa	237 20	74	9	$\begin{array}{ c c c c c c c c c c c c c c c c c c c$	3	6	1			3	$\begin{array}{ c c } 1 \\ 2 \end{array}$	2 2	2	5 1	4 1	5	9	4 2	7	6	$\begin{vmatrix} 1 \\ 1 \end{vmatrix}$	385 50
15. Ague				1						<u>.</u>			•••									1
16. Remittent Fever	2				1	1	1		ن: ا								;					5
17. Rheumatism		1	2.			2	4	5	5	1	3	1	1		3	2	4	1	···		••• 	35
			.	·		<b> </b>		<u> </u>		<u> </u>			<u> </u>						<u> —</u>			
	428	175	103	77	47	118	38	.42	62	46	37	30	26	32	32	22	26	24	19	17	8	1,409
ORDER 2.																						
1. Syphilis	1 2								1					2			1	ي				6
2. Stricture of the Urethra 3. Hydrophobia						•••		•••						1	•••		2	5 	2		1	11
4. Glanders												•		···	···			•••				
	2		-						1					3	<del></del>		3	5	2		1	17
								<u>,</u>		···	<u> </u>									<u> </u>		
ORDER 3.		Ì		}						_						_				١.	•	40
1. Privation						1	•••		<i>:</i> ···	3	2	1	1	4.	4	1	9	4	1	1	10	42 43
3. Purpura and Scurvy		1		•••		ï			1				1		•			•••			•••	4
4. Alcoholism—		٠.											_		•		,		,		2	13
a. Del. Tremens b. Intemperance		:::			•••					1	3	2 4	2 3	7	2 6	6	1 5	•••	1 2		1	38
5. Rickets				•••					•••	···					•••			•••	•••			
	43	1	<b></b>		<b></b> -	2			1	5	6	7	7.	12	12	7	15		4	1	13	140
					<u> </u>	<u> </u>				<u> </u>		<u> </u>	<u> </u>			<u> </u>						
ORDER 4. 1. Thrush	26	2			1																	29
2. Worms, &c				•••		i ï			• • • •	• • • •			•••	: <i>::</i>				•••			•••	1
2a. Hydatid				•••	1			1	•••	1	2		2	1	•••	•••		2	1		•••	11
	26	2			2	1		1		1	2		2	1				2	1			41
Total, Class I	499	178	103	77	49	121	38	43	64	52	45	37	 35	48		29	44	35	26	18	22	1,607
Total, Olass I	-100	110	-00					<del></del>					-50		### 							
	<b> </b> `																			;		].
CLASS II.—ORDER 1.	1	ŀ																				
1. Gout									:	 2	 4	 2	1			 7	20	1 10	 20	1 10	 4	3 115
2. Dropsy		3	1		1	1	4	4	4. 2	z 	3.	4	9	4. 16	10 20	7 14	13	14	12	16	1	125
3a. Tumour					.1	1			1.	3			3	6			4	4	1			24
3b. Polypus				····,				•••	 1			•••			•••							"1
5. Mortification	2			1	1		1		2	2	ï	1	1		2	1	1	1	2	3		22
	5	3.	1	1	3		5		10	7	8	7	15	26	32	22	38	30	35	30	5	290
_		<u> </u>	<u> </u>	<u> </u>		<u> </u>	<u> </u>			<u> </u>		<u> </u>		<u>,</u>								
ORDER 2. 1. Scrofula						1		2	1		1:											5
2. Tabes Mesenterica	47	13	1	ï	···									•••							•••	62
3. Phthisis	6	2	3	2	1	3	14	30	58	56	60	38	42	37	35	17	5	9	6		1	425
3a. Hæmoptysis 4. Hydrocephalus	12	10		•••	1		····		•••		•••		•••		•••				•••		•••	23
4a. Abscess				1					•••.	•••		•••		3	•••		,	1				5
•	65	25	4	4	2	4	14	32	59	56	61	38	42	40	35	17	5	10	6		1	520
		<u>                                     </u>			<u> </u>												<u> </u>					
Total, Class II	70	28	5	5.	5	6	19	37	69	63	69	45	57	66	67	39	43	40	41	30	6	810
	, · `				: "		,							-	,							
																	,					. 1

### G 3-continued.

CAUSES OF DEATH.	Under 1 year.	1 to 2 years.	2 to 3 years.	3 to 4 years.	to 5 years.	to 10 years.	10 to 15 years.	15 to 20 years.	20 to 25 years.	25 to 30 years:	30 to 35 years.	35 to 40 years.	40 to 45 years.	45 to 50 years.	50 to 55 years.	55 to 60 years.	60 to 65 years.	65 to 70 years.	70 to 75 years.	75 years and upwards.	Ages not specified.	Total.
CLASS III.—ORDER 1. 1. Cephalitis	28 1   402 15	9 1   82 1	6	2   2 1 2	   1	4 1 1 .:. 9 .:.	7 1  1  6 	2 3 2  3 	2 1 1  5  7	1 2 1  5	1 2 10 2 5 5	2 9 7 4 3 10	6 11  2  14	2 12 6 3  9	1 14 15 9  5	 11 12 3 1 2	2 16 14  1	11 13 1  3 	 7 15 1  2  7	9 13 2 3	   1	69 105 122 25 2 60 494 137
	446	93	21	. 7	3	24	18	21	16	16	25	35	33	35	53	34	40	32	32	27	3	1,014
ORDER 2. 1. Pericarditis 2. Aneurism 3. Heart Disease, &c		 1 1	 2 			1 1 8 10	 8 8	1  8	4  14	1 2 16	1 2 13	1  22 23	 2 29 31	 3 22 25	1 4 33 38	 1 31	1 3 35 35	 1 42 43	 24 24	1 21 22	 5	12 19 334 365
ORDER 3.  1. Laryngitis	$\begin{array}{c c} 161 \\ 2 \\ 78 \end{array}$	1 43 1 30	$\begin{array}{c} 1 \\ 19 \\ 2 \\ 21 \end{array}$	1 10 1 9	1 3 1 1	4 14 2 16	7 3 12	3  12	 3 1 32	3 3 24	 2  28	 5 6 27	 7 4 37	1 6 2 34	 11 5 18	16 2 20	 18 3 23	 15  20	19 1 15	 29  11	3 5	11 397 39 473
Lungs, Pulmonary. 5. Asthma 6. Lung Disease, &c	32 1 7	4	•••	1	 1	 2	4	2	4  2	3  2	2 1 4	4 1	2 3 2	4 4 1	5 2 5	6 4 4	7 1 4	3 3	3	2 4	1	88 28 37
	283	83	43	22	7	38	26.	17	42	35	37	43	55	52	46	52	56	41	40	46	9	1,073
ORDER 4.  1. Gastritis		5 23  1 	6	3	1	1 6 1 	7	12 4 1  1  2	7 5 1 1 2 3 1 1	1 15 8 2 4 3	2 5 3  1 2 	1 5 4 1 1 1 1  2  3 1 9	6 1 1 2  1 1 1 8	1 5 2 1  3  6  10	2 10 2  1 5  	1 5 	1 5 1 1 1 2 2 2 2 11	7 2 1 2  1  7 1 5	1 3 1 2 3 2	1 2 2	3	26 218 36 8 7 10 25 2  27  28 13 88 1
ORDER 5.  1. Nephritis 2. Ischuria 3. Nephria 4. Diabetes 5. Stone 6. Cystitis 7. Kidney Disease, &c.	1 1 2 2 1	30 3  1 		1 	1  1 		9 1  3 	1		1 1 1 	16  4 1 1	30  2 3  1	1 4 1  1 2	1 7  1	37	2 6 2  1	3 2  8	1 1 4  4 6	12  1  2	3  1 4 2	6	15 4 42 13 3 13 27
	5	5		1	1.		4	_1	2	4	6	6	9	13	6	11	13	16	4	10	;	117
ORDEE 6. 1. Ovarian Dropsy 2. Uterus Disease, &c	•••					•••	• • • •		 1	2		ï	 1	•••		 1					•••• . ! •••	8
	•••				•••	<u></u>			1	2	2	1	1		•••	1					14.0	8
ORDER 7. 1. Arthritis	674 <b>6</b>	1	 		1	1  1	1	 1 			•	1	•••	 1								4 1 2
Order 8. 1. Phlegmon	6		•••			::		ï	•••			1 1 		1  1	1	1 	" " "		 1 2	 1	1	8 10
Total, Class III	861	213	73	33°	13	84	66	70	100	109	102	1 140	151	1 159	181	151	175	158	3 115	1 113	24	3,091

### G 3-continued.

1	<del>,</del>	<del></del>	<del>.</del> .							nnue				-								
CAUSES OF DEATH.	Under 1 year.	.1 to 2 years.	2 to 3 years.	3 to 4 years.	4 to 5 years.	5 to 10 years.	10 to 15 years.	15 to 20 years.	20 to 25 years.	25 to 30 years.	30 to 35 years.	35 to 40 years.	.40 to 45 years.	45 to 50 years.	50 to:55 years.	55 to 60 years.	60 to 65 years.	65 to 70 years.	70 to 75 years.	75 years and upwards.	Ages not specified.:	Total.
CLASS IV.—ORDER 1. 1. Premature Birth 2. Cyanosis 3. Spina Bifida 4. Other Malformations. 5. Teething	6  8 141	76									****						•••					172 6  8 217
ORDER 2. 1. Paramenia	327	76			:::		/		ii 11	18	11	18	1 8	3							1	1 70 71
ORDER 3. 1. Old Age							 										91	62	<u> </u>	412	4	723
ORDER 4.  1. Atrophy and Debility  Total, Class IV		36 112	1	;··	 			,	11	18	11	18	9	3			91	62	154	412		387
CLASS V.—ORDER 1.— ACCIDENT OR NEGLIGENCE. 1. Fractures & Contusions 2. Wounds { a. Gunshot.	 4 5  2	1  8 1 2  8 1 	4  8 2 2  15 	3  1 7 1 1  4 1 	i  5 1  3 	14 3  5  1  20 	16  1 4 1 1  17 	22 5  3 1  14 	18 7 1 2 3 1  13 	21 1  2 1 4  16 	21 1 2 2 2 2  13 1 	24 2 1 3 2 3  11 1 2	24 1 1 2 2 2  8  1	19 1 1 1 2  3 	16  2 1 4  12 	12  1 1 1 2  3 	18 1  3 5 1  6 	8 3 1 3 2 1	4  3  2  1 	3  2 1  1 1	5  1 1  6 	255 22 12 72 31 34  176 19 3
ORDER 2.— VIOLENT DEATHS IN BATTLE.  1. Gunshot Wounds 2. Sword and Bayonet Wounds 3. Otherwise	•••									•••			•••	•••								
Order 3.—Homicide.  1. Murder 2. Manslaughter	***		•••	***	:::			1	 Ž	2 2			1 1 2								1 	3 5 
ORDER 4.—SCIOIDE.  1. Wounds { Gunshot Cut, Stab; &c 2. Poison							.9.	1 1 1 		2 2	1  1 	1 1 2	2  1 1 1	1 1 1 1	1 2 1 1 6	 2 1 1 	 4  2  6	 1  2 	 1 	•••	 1   2	5 8 9 6 8 4
Order 5.—Execution. 1. Hanging			::	···		: : :		-;-	 	1		1										3
Violent Deaths (not člassed) (Open Verdicts—Found Drowned, &c.)			::			•••	•••		111											·		
Total, Class V  Causes not specified or ill-defined	25	21	31	<u>†8</u>	10	43	40 	5Î	47	50 	46	52	48	31	41	24	4Ö	21	11	8	17	675
GRAND TOTAL	2132	552	213	133	77	1 255	2 165	202	291	291	273	292	300	2 309	335	$\frac{1}{244}$	1 394	318	347	 581	90	7,794

Ĥ.

SUMMARY of DEATHS, of BOTH SEXES, registered in the Colony of New South Wales, during each Month of the year 1882, classified under the heads of the several causes of Death.

	Janus	ary.	Febr	uary.	Mar	ch.	Ap	ril.	Ma 	y.	Jun	e.	Jul	y.	Aug	ust.	Septer	nber.	Octo	ber.	Nove	mber.	Decer	nber.	Tot	al.	tal.	of ths of
CAUSES OF DEATH.	Males.	Females.              Females.	Males.	Females.	Males.	Females.	Males.	Females.	Males.	Females.	Males.	Females.	Males.	Females.	Males.	Females.	Males.	Females.	Grand Total	Percentage of total Deaths of								
I.—Zymotic Diseases.								<u>`</u>		<u></u>		i	1	i	1	<u>,</u>												
1. Miasmatic Diseases—(Scarlatina, Diphtheria; Dysentery, Fevers, &c.) 2. Enthetic Diseases—(Syphilis, Gonorrhœa, &c.) 3. Dietic Diseases—(Privation, Scurvy, Delirium Tremens, &c.) 4. Parasitic Diseases—(Thrush, Worms, &c.)	2 28		2	2	$164 \\ 1 \\ 22 \\ 1$	<sub>8</sub>	119 4 12 1	1	133 1 14 1	2	94 2 12 8	84  3 1	56 4 19 1	66 1 8 3	62 2 10 3	51 2 9	43 2 7 1	40 2 6	67 5 15	64 2 9	86 2 13 3	77 1 8 1	3	1,	1175 30 187 29	14	2,245 44 273 54	0· 2·
Total	149	133	143	120	188	150	136	115	149	129	116	88	80	78	77	62	53	48	88	75	104	87	138	110	1421	1195		
II.—Constitutional Diseases.  1. Diathetic Diseases—(Gout. Dropsy, Cancer, &c.)  2. Tubercular Diseases—(Scrofula, Phthisis, Hydrocephalus, &c.)	27 50	19 35								17 41		15 33	21 49	24 37	18 76	8 45	22 33				18 58	17 34	18 75	21 44	267 673	206 486	473 1,159	
Total	77	54	76	58	87	63	92	67	67	 58	82	48	70	61	94	53	55	<del></del> 57	71	<del></del> 57	76	51	93	65	940	692		
III.—LOCAL DISEASES.  1. Diseases of the Nervous System—(Apoplexy, Paralysis, Insanity,					770	<del></del> _																						
Cephalitis) 2. Diseases of the Organs of Circulation—(Pericarditis, Aneurism, Heart				-	112		66	· [	1	28		62	68	54				60			75						1,644	
Disease) Diseases of the Respiratory System—(Bronchitis, Pneumonia, Asthma,	32				27		22		31	19		18	32	30		24		22				18	35			- 1	614	
Pleurisy, &c.)					57		72	İ	98		114	71	132	ľ	139	1	106	61			81	34				ĺ	1,750	
Hernia, &c.)  Diseases of the Urinary Organs—(Nephritis, Ischuria, Diabetes, &c.)  Diseases of the Organs of Generation—(Ovarian Dropsy, Uterus	-	38 6	39 5	40 3	49 19		51 13	35 2	48 15	33 7	33 9	30 12	30 14	9	21 12	22 7	26 13	19 6	31 17	33 3	45 19	37 5	50 15		474 164	388 75	862 239	
Disease, &c.)	2	2 1		2			 1					2	:::	3		3 2		1	1	$_{1}^{2}$				· 1		18 9	18 15	
&c.)	3		3			4		3	2	2			1	1	. 2	1	2		4	2	5	2	1	2	23	17	40	0
Total	269	189	199	164	264	166	225	168	272	156	272	196	277	196	298	173	247	169	236	194	257	159	257	179	3073	2109	.	
IV.—DEVELOPMENTAL DISEASES.  1. Diseases of Children—(Cyanosis, Teething, &c.)  2. Diseases of Adults—(Paramenia, Childbirth, &c.)  3. Diseases of Old People—(Old Age, &c.)  4. Diseases of Nutrition—(Atrophy, Debility)		29 12 15 47	36  51 44		40  42 34		35  59 29	8 16	63	26 5 35 23	67	24 9 32 25	17  45 16	20 10 25 16	30  63 32	25 11 31 29	48	14 12 22 29	41	8 17	 52	28 3 17 32	28  39 51	2 13	350  617 407	300 94 255 369	650 94 882 776	0· 6:
TotalV.—Violence.	123	103	131	84	116	87	123	82	143	89	120	90	78	71	125	96	90	.77	99	86	108	80	118	83	1374	1028		
1. Accident or Negligence—(Fractures, Contusions, Burns, Drowning, Suffocation, Wounds, &c.) 2. Violent Deaths not classed 3. Homicide—(Murder and Manslaughter) 4. Suicide—Poison, Drowning, Hanging, &c.) 5. Execution—(Hanging)	68 1	12  1 	83 1  4	15  1 5	54 1 5 2	12  1	48 2 1 3	16	39 1 1 5	 1 1	49 3 2 1	14  1	59  4	 1	35 3  6	17 1 1	58 1 2 2	15  1	47  1 5	9  1 	61 1  1	12   2	59 2 1 1 2	15	660 16 13 44 3	150  7 11	810 16 20 55 3	0.
Total	79	13	88	21	62	13	54	16	46	10	55	15	63	6	44	19	63	16	53	10	64	14	65	15	736	168	•	
Unspecified		2	4	2	6	5	3	1	4	1	1		4		3	2	5	1	5	2	1		16	12	52	28	80	0.
Totals from all causes	697	494	641	449	723	484	633	449	681	443	646	437	572	412	641	405	513	368	552	424	610	391	687	464	7596	5220	12,816	100

5

I.

Table showing the Deaths which have occurred from the causes stated, in each of the several Wards of the City of Sydney, from 1st January to 31st December, 1882, distinguishing those under Five years of age.

SYDNEY, IFOD										_		_		<u> </u>	-											
	Gip	ps.	Bou	rke.	Brisb	ane	Macq	uarie	Cod	ok.	Fitz	roy.	Phil	lip.	Deni	son.	• 1	Tot	al Dea	ths fr	om ea	ch cau	se in S	Sydne	y. 1	
CAUSES OF DEATH.	Under.	Over.	Under.	Over.	Under.	Over.	Under:	Over.	Under.	Over.	Under.	Over.	Under.	Over.	Under.	Over.	1882.	1881.	1880.	1879.	1878.	1877.	1876.	1875.	1874.	1873.
																				1	Ì			ſ		
CLASS I.—ORDER 1.				3			•																			
1. Small-pox					1	:::	• • • •	•••	1	1		•••		1	2	9	15					4				
2. Measles	•••						 1		1								1 3	6 8	144 16	1 13		4	1 206	162 105	62 37	 5
3. Scarlatina		1			•••		i				1				3		8	9	8	12	17	20	17	36	12	16
4. Quinsy				1	•••	···	 1		1 5	•	 4	•••					$\frac{2}{20}$	3 16	1 20	 40	$\frac{1}{34}$	3 17	3 34	4 27	5 16	2 18
6. Whooping-cough							÷ 		3		ĵ		7		2		13	16	48	3	. 92	15	1		21	12
7. Typhoid (and Infantile Fever)	1	3		38		4	i	1	5	13	1	9		7	4	10	96	58	54	77	103	61	77	75	39	61
8. Erysipelas	1					]			ĭ	3		1				1	7	5	7	6	4	11	19	26	18	4
9. Metria (See Childbirth) 10. Carbuncle						:::				1		•••			•••		2	7	6	3 2	$\frac{2}{1}$	2	11	18	23	9
11. Influenza				• • • •								1					1		2	1			14	6	2	. 1
12. Dysentery			 4	6 14	 5	[ 1	···	1 4	$\frac{3}{42}$	1 4	20		$\frac{1}{27}$	1	 36	1 3	14 184	11 141	23 173	$\begin{array}{c} 29 \\ 158 \end{array}$	35 147	12 157	15 133	29 208	15 159	13 108
14. Cholera	1						í		2	2	<u>-</u>	2	3	. 1	2	1	16	13	19	24	18	16	18	20	17	13
15. Ague 16. Remittent Fever				1	•••	•••	•••		 1	1		• • • • •					2 1	$\frac{1}{2}$	1	1	2	1	24	6		1 3
17. Rheumatism				1		•••	•••			1		1	,	2			5	10	10	16	13	12	11	14	9	9
18. Pyemia				•••	•••	•••		•••		•••		`1			1		2	3	5 1	2	2 1	2	5 1	6		2
19. Parotitis											-:- 				 				-					h		
,	19	6	5	61	6	6	11	8	66	27	27	18	42	12	53	25	392	312	<b>53</b> 9	394	475	337	572	748	440	279
ORDER 2.								1																_		
1. Syphilis				1			1 :		4	ı		1	9	•••	1	 1	17 1	5	10 10	8	9	9	11	9	6	
2. Stricture of the Urethra		ļ	<u></u>								<u>  ::</u>						اِــــــــا			·					<u> </u>	
•			. ···	1		•••	1		4	•••		_1	9	•••	1	1	18	5	20	13	10	12	17	12	9	14
ORDER 3.				]																	·					
1. Privation 2. Want of Breast Milk						•••			 9	•••	 2		 2	• • •	 5		 25	 18		13	 24	31	38	 29	$\frac{1}{22}$	30
3. Purpura and Scurvy		1				•••			ĭ		ľī			•••			2	2	]	2		4	2	2	4	1
4. Alcoholism—		1		11		1		<b>\1</b>		3		3		1			21	1.4	14	16	8	2	.7	17	7	6
a. Del. Tremens b. Intemperance		1 ~		7		4		ì		10		6		î	•••	8	39	46	23	23	31	37	35	20	8	16
5. Rickets			٠			•••	•••	· · · ·			<u> </u>			•••	_1 	- : : :	1	1		•••	1				<u> </u>	. •••
	4	3	1	18		5	2	2	10	13	3	9	2	2	6	8	88	81	43	54	64	74	83	68	42	57
ORDER 4.									_									<u> </u>	<u>-</u>							
1. Thrush					1			٠	1	1	2			•••	2		, 6	1	6	4	. 6			7 2	4	6 2
2. Worms, &c			l ···	• • • •	•••		•••	•.••	$^{1}$	•••		i	1	· · · ·	•••		2	2				1 4	3	2		
20. Hydatid											<b> </b>	<b> </b>										—		9		
	•••				1 			<u> </u>	2		2		1		_2		8	3		7		8	4		<u>7</u>	8
Total, Class I	23	9	6	80	7	11	14	10	82	40	32	28	54	14	62	34	506	401	613	468	561	431	676	837	498	358
ļ.	-	ļ	Γ		$\lceil \rceil$		Ι										.									
				:													.									
CLASS II.—ORDER 1.																							,		:	
1. Gout										2	<b> </b>					l	2	1	2	. 7	4	4	3	3	1	
2. Dropsy		. 4	1	1	ł	ه ا			1			1 6	.В		1	0		29 44	38 52	29 47	,28 41		50 48	$15 \\ 44$	9 49	
3. Cancer			1	14		3	:::	4	1	15	]	6		5 2		3 	55 11	10	8	5	11		40	2	1	2
3b. Polypus				1											٠		1		1	•••	ຸ່		<sub>2</sub>			  . 2
4. Norma		.  L	:::	''i	:::				1::	1	:::				] 		3	2	1 2		4			4	4	
		-		21	1	4		-	2	23	  3  1	16	2	 9	3	5	103	86	104	88	90	96	110	71	 65	85
		2 9	<u>' </u>	ZI	<u> </u>	$\begin{vmatrix} 4 \\ - \end{vmatrix}$	'	4	1 -	Z.		1.6	<u> </u>	_9	L.		103		104							
ORDER 2.	1		١.		1					,	١.		1	•		1	j ,	2	. 3	4.	8	10	7	8	12	16
1. Scrofula		L  3	]	1	ï				ii		1 5		. 7	١	3		40	41	51	59	61	41	60,	57	48	25
3. Phthisis		. 18	}	79		8		116	ı	1 4	3	1	8	22   1		1	$\frac{281}{7}$	234						201	165	153
3a. Hœmoptysis 4. Hydrocephalus				.			1		. 1	rl	1 :		. 2		]		7	9	15	9	11	7	- 19	19		
5. Abscess										2	t <b>l</b>		٠		1		10	. 3	6	7	4	2	1			1
		9 14	ď	. 86	2	10		1 16	3 17	68	3 9	38	3 11	23	7	35	349	293	297	321	263	232	292	285	242	202
- Total, Class II	1	-	-	107		3 14	ļ,	5 20	-	9:	1 10	-	-	32	10	40	452	379	401	409	359	328	402	356	307	287
- 100ml, Glass II	1.1.		1 "	10,	"	1 14	1	1	1"	1 .	<u> </u>	1 .0.	1.	"	1 -	[ "	1	".	1	1.22	1-5-	†	1		15mm	-
26	TT													_												

I—continued.

, <del></del>										r—-	cont	rivu	eu.													1
•	Gip	ba.	Bou	rke.	Brist	ane	Macq	uarie	Coc	ok.	Fitz:	roy.	Phil	lip.	Deni	son.		To	al Dea	ths fr	om ea	ch Ca	ıse in	Sydne	у.	
CAUSES OF DEATH.	Under.	Over.	Under.	Over.	Under.	Over.	Under.	Over.	Under.	Over.	1882.	1881.	1880.	1879.	1878.	1877.	1876.	1875.	1874.	1873.						
CLASS III.—ORDER 1. 1. Cephalitis 2. Apoplexy 3. Paralysis 4. Insanity 5. Chorea 6. Epilepsy 7. Convulsions 8. Brain Disease, &c	2	1 4  1		6 14 9  7	2    14			1 6 2  2		3 7 4  2 		′2 8 5 2  4 1		1 8 2  2		1 6  1 1 2	48 57 25 4  20 110 31	48 74 30  1 27 114 37	53 47 35 2 1 17 157 45	53 54 34  13 118 46		40 2  12 79	3 1 15 112		59 56 23 2  15 116 51	80 55 15 1  12 105 45
	16	8	3	54	16	9	5	12	36	17 -—	14	24	22	16	32	11	295	331	357	318	310	278	293	310	322	313
ORDER 2. 1. Pericarditis	٠	1		1 3 47 51		1 -7 -8		 10 10		2 1 23 26		1 2 13 —		 1 8 —		 1 7 — 8	5 9 129 143		128		102	10 84 ——	115			 87 94
ORDER 3.  1. Laryngitis	1 1 	1 12 		37 37  2	2 1 	1 3 			9 	2 17 6 3 2	3	2 6 4 1 2	1 2 	1 2 	5  1 —	3 1 2	14 115 32 8 10	7 88 28 7 3	11 110 81 10 10	7 93 8 64 25 4 11	10 71 31 5 4	85 74 22 1 10	108 14 82 19 3 11	15 106 13 11 11	\$94 11 8	73 9 15
0 1	10	19		53 —-	6 	6 	7	7	48 —-	41	19	27	20	17 —	19 —	19 —–	320	256	374	212	226	206	243	268	233	184
ORDER 4.  1. Gastritis. 2. Enteritis. 3. Peritonitis. 4. Ascites 5. Ulceration of Intestines 6. Hernia. 7. Ileus 8. Intussusception 9. Stricture of Intestines 10. Fistula. 11. Stomach Disease, &c 12. Pancreas Disease, &c 13. Hepatitis. 14. Jaundice 15. Liver Disease, &c 16. Spleen Disease, &c	1		 1    1	3  1  3 3 13	 1 2   1		1  1  1	3  2  1 1 2	1  1  1	73 1 2 2 1 1 1 9	  1	3 1  2  1  1	  1	1 1 2	12 3     1 	2 1 3 5	1 9 4 3 	27 47 13 7 3 5 9 2 3  5  12 6 18 	58 17 6  10 7 1 2  8  15 8 24	22 7 45	59 7 8 1 5 5 1 3  31 323	22 16 3 4  6 3 2  5  27 5 	29 13 4 2 3 1 2 1  15  31 7 32	23 5	5 41 1	42 5 4 1 2 4 1  19  8 38 
ORDER 5.  1. Nephritis 2. Ischuria 3. Nephria 4. Diabetes 5. Stone 6. Cystitis 7. Kidney Disease, &c		4		1 17 1 1  1 3		1  1  1		  2	 1	1  6 1  1	  	2  6  1  2		 2  1 1		3  4 	9 44 1 3 11 -72	3 1 44 3 1 4 18 —	2 46 4 1 8 15	40 3 2 6 11	1 1 7 8	30 3  5 10	1 3 11	10  32 4 3 8 12 69	2 2 3 18	 2 4
ORDER 6. 1. Ovarian Dropsy 2. Uterus Disease, &c										2	.:.	3 1 -4	 :::			1	4 5	 1 1	3	1 3 4	.1		1 6 7	5 5	 5	2
ORDER 7.  1. Arthritis				1					 1 		:::	2	:::	1	 1		3  3	<del></del>	2	1  3	1 1 	2  2	<u> </u>	$egin{array}{c} 2 \\ \\ 1 \\ -3 \end{array}$	  1	 1 3
ORDER 8. 1. Phlegmon					:::					1	: : :	2	  4			1	 4 5		1 2	3 3	1 3	<sub>2</sub>	3	2 1 2	2	_
Total, Class III	32	54	7	216	27	35	22	42	104	i	46	95		53	70	59	9 1042	930	$\frac{3}{1144}$	953	914	795	912	982	877	787

### ${\bf I--} continued.$

	Gip	ps.	Bou	rke.	Brisl	ane	Macq	uarie	Co	ok.	Fitz	roy.	Phi	llip.	Den	ison.		To	otal De	aths f	rom ea	ach Ca	use in	Sydne		
CAUSES OF DEATH.	Under.	Over.	_				_		Under.	Over.	Under.	<u> </u>	Under.	Over.	Under.	Over.	1882.	1881.	1880.	1879.	1878.	1877.	1876.	1875.	1874.	1873.
CLASS IV.—ORDER I. 1. Premature Birth 2. Cyanosis 3. Spina Bifida 4. Other Malformations	3 7				2	•	4		15 2				16		9			42 7 1 5	52 10	42	57 9 3	48	60 5 3	67 4	28 2 2	37
5. Teething	12				3  5	: : : : : : : : : : : : : : : : : : :		::	9		4		6		20		32 108	19	38	23	30	51	35			32
ORDER 2.  1. Paramenia		 1 	: :		:::					 3	 					1	1	 17	2 20	1			2	1		
Order 3.					- • • • • • • • • • • • • • • • • • • •	•••	::			3		1				4	<del></del>	17	22	9	13	18	19	31	4	3
1. Old Age ORDER 4.		4		22	-::	1				11 —-	<u></u> -	9		5		7	62 ——	63	68	76	78	56	69	61	51	-60
1. Atrophy and Debility Total, Class IV		1—-	<b> </b>	 22	9  14		9 — 15				19 29	l—~	41 66			 11			173 373		ļ			162 371	<u> </u>	
CLASS V.—ORDER 1. ACCIDENT OR NEGLIGENCE. 1. Fractures & Contusions	<u></u>		3	<b></b>						. 4		2		4		. 6		90	66	44		40	35	40		,
2. Wounds $\begin{cases} a$ . Gunshot $b$ . Cuts 3. Burns and Scalds 3a. Sunstroke 4. Poison 4a. Bite of Snake or Insect			 3 	3	 						 1	  1	1	١	 1 	 1	3 11 3 1	 5 9 7 1	7 8 2	11	16 3	1 6 4	22 1	6 10 1 4 1	9 3 1	19
5. Drowning			1	9 1 2	:-				2 		:::				1	2 	17 5 3	12 9	8 10 8	4	11	8	12	10 7	16 2 4	4
ORDER 2— VIOLENT DEATHS IN BATTLE.		8	7	62		4		1	2 	4	1	4	1	5		10 	111	137	109	84	98	75	81	<b>7</b> 9	74	86
Gunshot Wounds     Sword and Bayonet     Wounds     Otherwise				•			: :	::							::	::	;;; ;;;							: : :		
Order 3.—Homicide.	  1		  1						 1				1		  3		 8	···· 5	 9		 6	6		3		
2. Manslaughter	1		 1	1  2	<b> </b>		::		 1		: :	::	 1	``i —		_2	4 	- 4 - 9	$\frac{3}{12}$	5	4	1	8 10	2	8 4 ———————————————————————————————————	- <del>2</del> - 6
ORDER 4.—SUICIDE.  1. Wounds { Gunshot } Cut, Stab,&c. 2. Poison		 1 1		1  2		: : : :	: : : : :		: : : :		:::::::::::::::::::::::::::::::::::::::	 1  1		1	: : : : : .	 1 1	1 2 4 2 2	3  3 2 2	2 2 5 	1 4 3	 4 2 	4 1 3 	1 5 4 2	1 5 4 1 3	 4 2 1 3	 4 1 
high places, &c.) ORDER 5.—EXECUTION.	: : : - : : - :	 2		 3						1 		 2		1		2	 11	13	11	9	7	 	1 14	1 15	10	6
1. Hanging  Violent Deaths not classed																		1					1	1	···	4
(Open Verdicts,— Found drowned, &c.) Total, Class V	  1	3 —- 13		6 73		3 —- 7		1	 3		 1	_2 		<u>-</u>	 	2	16 150	27 187	15 149	20			14	8	[	
Causes not specified or												_			, D								120			102
ill-defined	90	3 107	24	9 507	51	73		80		12  286		201		$\frac{2}{113}$	193	8 1 <b>6</b> 8		51 22 <b>46</b>	2740	29 2266	38 2321		55 2491	19 2 <b>67</b> 3		18

J.

BIRTHS and DEATHS occurring at Sea in the Colony of New South Wales, from 1st January to 31st
December, 1882.

		 	 1		Births.	}		Deaths.	
				Males.	Females.	Total.	Males.	Females.	Total.
Sydney Newcastle	 	 ••••	 •••	10	14	24	56 1	20	76 1

K.
RETURN OF REGISTRATION DISTRICTS, with the Names of the Persons holding the office of District Registrar.

District.	Name of Registrar.	Date of Appointme		District.	. Name of Registrar.	Date o Appointm	
Sydney	The Registrar-General	1 April,	1881	Greta	Thos. Jones	1 April,	188
Balmain	William Parker	1		Scone	H. J. Leary, C.P.S		188
eichhardt	J. S. Hellier	_ ,,	1882	Muswellbrook	T. Foley, C.P.S.	1 April,	
Canterbury	M. B. Young	1 April,		Cassilis	R. B. Hayes, C.P.S	1 ,,	188
Petersham	A. Newman	1 June,	- ",	Murrurundi	G. R. Evans, C.P.S	1 ,,	188
Glebe	F. M. Harvie		1883	Denman	A. Elliott, C.P.S.		188
Newtown	Charles Alfred Newman	1 April,	1881	Wollongong	Alfred A. Turner, C.P.S	1 April,	188
Paddington	Henry Gale	1 ,	- ,,	Woonoona	Edward Ramsay	1 ,,	,,
Randwick	Wm. Bethune, Assistant D.R.	1 "	,,	Inverell	W. C. Cardew, C.P.S	1 "	,,
Waverley	R. T. Orr, do	1 Feb.	1882	Kiama	H. Connell, C.P.S.	1,,	,,
Woollahra	M. A. Byrne, do	1 April,	1881	Kempsey	C. A. Grubb		188
Redfern	Christopher Warburton	1 ,,	,,	Bellinger River	T. C. K. M'Kell, C.P.S	11 Mar.,	188
Waterloo	F. H. B. Salmon	1 "	,,	Nambuccra River	G. Henderson, Assistant D.R	1 April,	188
St. Leonards	Robert Dalzell Ward	1,,	,,	East Maitland	} G. H. Smithers, C.P.S	5 Mar.,	188
Manly	Æ. M. Stephen, Assistant D.R.	1,,	,,	West Maitland	).	′	100
Albury	Chas. A. Conley, Acting	1 Feb.,	1882	Minmi	J. E. Fenwick, Assistant D.R.	1 May,	,
Hume	Chas. A. Come, Acting		, ,	Molong	J. H. Nisbett, C.P.S	1 April,	
Argyle	L. W. A. Mácarthur	1 July, '1		Cooma	A. Salway	29 Sept.,	188
Joulburn	I/ . I		1	Bombala	C. G. Kyle	1 Oct.,	,
Orookwell		1 April,		Morpeth	Jas. Keating	1 April,	188
Iay	G. F. Scott	21 July,	1883	Mudgee	F. S. Isaacs, C.P.S.	1 ,,	,
Balranald	N. Lockhart	22 Feb.,	<b>,,</b> .	Gulgong	C. Coghlan, C.P.S., Assist. D.R.	1 "	:
Bathurst	1) ~ ~ .			Tambaroora	J. S. Willard	1 ,,	
East Macquarie		1 April,	,,	Hill End	W. M. Macfarlane, C.P.S.,	1 Aug.,	18
West Macquarie		10 Tuna	1991	Ruletono	Assistant D.R.	1 April,	10
	J. P. Hayes, Assistant D.R		1881	Rylstone	W. W. Armstrong, C.P.S	1 4 1	
Dubbo		1 April,	1009	Deniliquin	W. H. Hooper	1 ,, 14 June,	1
Burrowa	W. E. Wotton		1883	Moulamein	T. Linton L. S. Donaldson, C.P.S	1 April,	,
Sohon	F. S. Osborn, Assistant D.R.	19 Mar.,	"	Moama Jerilderie		1 Dec.,	
Braidwood	C F Colon	16 Aug., 25 July,	".		A. D. Fowler, Assistant D.R	1 April,	
			1001	Wagga Wagga	E. H. Tompson, C.P.S	l 1 ~ `	10
Camden Campbelltown		1 April, 13 Nov.,		Narranderra Urana	J. D. Osborne, C.P.S.	25 Mar.,	18
			1882 1881	Hillston	N. C. O'Neill, C.P.S.		
Picton		,			F. W. Edwards, C.P.S.	1 1	
Berrima Roboutson		$\begin{array}{cccccccccccccccccccccccccccccccccccc$	"	Coonabarabran Coonamble	R. R. Bailey, C.P.S., Assist. D.R.	7 "	
Robertson		<b>,</b> "	"		C. E. Smith		
Carcoar Cowra	W. B. Simpson	- "	,,	Narrabri Walgett	Jas. Millar, Acting D.R	1 1 "	
The Clarence—	W. B. Simpson	Ι,,	"	Penrith	J. K. Cleeve, C.P.S	l 1 "	:
Maclean	J. W. Madgwick, Assistant D.R.	1 Dec.,		Newcastle	J. Burrows	1 3	1
Ulmarra		1 ,,	,,	New England-	0. Dairons	1 ,,	,
Central Cumberland	) _ ()	•	,,	Armidale	L. S. Gordon	1 Oct.,	18
Parramatta		1 ,,	,,	Walcha	E. Marriott, C.P.S.	1 April,	
Ryde		1 ,,	,,	Uralla	J. M. Sheahan, C.P.S	20 ,,	
Liverpool		1 ,,	"	Bundarra	J. Reynolds		
Durham—		- "	"	Lambton	W. F. Dent, Assistant D.R		18
Clarence Town	J. Lyall	1 June,		Wallsend	Thos. Alnwick, do.		
Dangog	C. G. Smith, C.P.S.	1 April,	"	Orange	W. T. Evans, C.P.S.	1 ,,	
Paterson	W. C. Rodgerson	1 ,,	1883	Patrick's Plains		1,	
Bega	H. C. Robison		1882				18
Eden	J. W. Lees, C.P.S		1883	Casino	M. M. Campbell, C.P.S		18
Ioruya		1 April,		Lismore	W. Carson, C.P.S.	1 ,,	-
Forbes	D. E. Troughton, C.P.S	1 - 4 - 4- 1	1883	Tweed River	Joshua Bray, C.P.S	1 "	
Parkes	W. C. Weston, C.P.S	1 April,		Shoalhaven	Wm. Lovegrove, C.P.S	1 ,,	
Condobolin	J. Kenny		1883	Milton	W. Fraser, C.P.S	19 Jan.,	18
len Innes	,	1 Jan.,	1882	Tamworth	John M'Donald, C.P.S.	1 Oct.,	18
Vegetable Creck	W. E. Henry, C.P.S	29 April,	,,	Nundle	Saml. Kermode	1 "	
stroud	T. Laman, C.P.S		1881	Manilla	D. E. Veness	1 July,	18
Raymond Terrace	C. R. Middleton, C.P.S		1882	Tenterfield	G. Kennedy	20 June,	
Copeland			1883	Adelong	John James, Assistant D.R	1 April,	, 18
Frafton			1881	Tumut	A. B. Hilton		
Frenfell	1		1882	Wellington	F. Marsh, C.P.S.		
emora		1 April,	1881	Wentworth	A. Hibble	1 Mar.,	
dundagai			,,	Wilcannia	W. B. Brown		18
Cootamundra		1 ,,	,,	Menindie	L. F. Layard	1 Jan.,	18
Junnedah		31 Dec.,	,,,	Milparinka	C. M. King		18
Warialda			1882	Wollombi	E. Hinchcliffe	1 July,	18
	. J. Teas	1 April,		M'Donald River,.			18
		1	1882	Brisbane Water	A. T. Kingsmill, C.P.S.	1_,,	
Moree Bingera		1 April,	1881	Yass	A. Money Fisher, C.P.S	22 Feb.,	18
Bingera Lithgow							
Bingera Lithgow Wingham	J. A. Creagh, C.P.S	1 ,,	, ,, ,	Gunning		1 April,	
Bingera Lithgow Wingham Port Macquarie.	J. A. Creagh, C.P.S. R. Maunsell, C.P.S.	1 ,,		Young	T. E. Blomfield, C.P.S	19 Nov.,	18
Bingera Lithgow Wingham	J. A. Creagh, C.P.S. R. Maunsell, C.P.S. W. H. H. Becke, C.P.S	1 ,, 1 ,, 1 ,,	, ,, ,			19 Nov.,	18

1883-4.

NEW SOUTH WALES.

# VITAL STATISTICS.

## TWENTY-EIGHTH ANNUAL REPORT

FROM

THE REGISTRAR-GENERAL, ON VITAL STATISTICS.

Printed in accordance with Resolutions of both Houses of Parliament.



SYDNEY: THOMAS RICHARDS, GOVERNMENT PRINTER.

1884.

### VITAL STATISTICS.

THE REGISTRAR-GENERAL TO THE HONORABLE THE COLONIAL SECRETARY,

TRANSMITTING ABSTRACTS OF

### MARRIAGES, BIRTHS, AND DEATHS,

FOR THE YEAR 1883:

#### WITH PREFATORY REPORT.

Sir.

Registrar-General's Department, Sydney, 11 June, 1884.

I have the honor to submit the general Abstracts of Marriages, Births, and Deaths, registered in the Colony during the year 1883, with my report thereon.

The population of the Colony at the end of the year 1883 is estimated at 869,310 persons; comprising 480,497 males and 388,813 females, being 55.27 per cent. and 44.73 per cent. respectively. The excess of births over deaths was 19,032 persons.

Àrrivals by sea numbered 67,206 persons, and departures in like manner were 34,396 persons, which leaves a balance of 32,810 persons on the side of arrivals. The total increase for the year was 51,842 persons, as against 36,203 persons in the previous year; the difference in favour of the year 1883 being 15,639 persons.

ESTIMATED Population of the Colony of New South Wales on 31st December, 1883.

	Males.	Females.	Total.	Males.	Females.	Total.
,	<del></del>		J	· · · · · · · · · · · · · · · · · · ·	) 	
Births during the year, ended 31st December, 1883	16,014	15,267	31,281		• • •	
Arrivals by sea	46,543	20,663	67,206			
:	<del></del>		<u> </u>	62,557	35,930	98,487
Deaths during same period	7,116	5,133	12,249	,		
Departures by sea	24,286	10,110	34,396			1 .
			<del></del>	31,402	15,243	46,645
					<del></del>	
Increase during the year		<b>:</b> `••••••		31,155	. 20,687	51,842
Estimated Population, 31st December, 1882	·	· · · · · · · · · · · · · · · · · · ·	······	449,342	368,126	817,468
	-					
Estimated Population, 31st December, 1883	••••	• • • • • • • • • • • • • • • • • • • •	• • • • • • • • • • • • • • • • • • • •	480,497	388,813	869,310
<u> </u>		<del></del>		-	<u> </u>	ļ,

The number of marriages registered in the Colony in the year 1883 was 7,405, being 457 in advance of the previous year. This increase is not so large by 207 as that of the year 1882 over 1881.

There were 31,281 births recorded in the year, as against 29,702 in the previous year, being an increase of 1,579 births.

The total number of deaths registered during the year was 12,249, being less by 567 than the deaths of the previous year.

So far as the records of marriages and births are concerned, I believe very few escape registration; but I fear a number of deaths occur of which no account is taken. My attention has been called to this subject for some years past. I am aware that the Registrars exercise great vigilance to ensure the registration of all deaths, and no doubt with some degree of success. In order to remedy the defects of the present system, I advise that the Registration Act (19 Vic. No. 34) be repealed by the substitution of one which would more effectually carry out the objects for which registration is designed.

of all many, where it

ON 151 739 . 6 - 1 150

Table showing the number of Marriages, Births, and Deaths registered in the Colony of New South Wales, during each Quarter of the year 1883.

. Quarter ended—	Marriages.		Births.			Deaths.	
guarest chata	mailiages.	Males.	Females.	Total.	Males.	Females.	Total.
Sydney—						1	
31 March	499	484	459	943	298	260	558
30 June	537	486	443 -	929	299	225	524
i 30 September	481	495	431	. 926	283	220	503
731 December	522	509	449	958	366	282	648
r: Istol	2,039	1,974	1,782	3,756	1,246	. 987	2,233
Suburbs—		,	·				
31 March	319	741	777	1,518	317	300	617
030 June	356	856	791	1,647	378	312	690
130 September	292	815	835	1,650	299	275	.574.
31 December	276	861 	858	1,719	422	412	834
Total	1,243	3,273	3,261	6,534	1,416	1,299	2,715
Country Districts-							
31 March	1,081	2,512	2,405	4,917	1,207	743	, 1,950
30 June	989	2,675	2,504	5,179	1,116	751	1,867
30 September	1,054	2,768	2,656	5,424	1,048	665	1,713
31 December	999	2,812	2,659	´5,47 I	1,083	688	1,771
Total	4,123	10,767	10,224	20,991	4,454	2,847	7,301
New South Wales—							
31 March	1,899	3,737	3,641	7,378	1,822	1,303	3,125
30 June	1,882	4,017	3,738	7,755	1,793	1,288	3,081
30 September	1,827	4,078	3,922	8,000	1,630	1,160	<b>2,</b> 790
31 December	1,797	4,182	3,966	8,148	1,871	1,382	3,253
Total	7,405	16,014	15,267	31,281	7,116	5,133	12,249

#### MARRIAGES.

The decennial table of marriages shows the marriage rate of the Colony for the year 1883 to be 8.80 per 1,000 of estimated population, which is slightly higher than the figures for the previous year. This rate has not been exceeded by any one year in the decade, the average rate of which was 7.92, and this is 0.88 lower than the rate for the year under consideration.

The number of marriages celebrated in Sydney in the year 1883 was 2,039, being an increase of 86 on the preceding year. The rate per 1,000 of estimated population is 0.17 lower; the figures being 17.80 for 1882, and 17.63 for 1883. The average for the ten years is 14.93.

Marriages celebrated in the Suburbs numbered 1,243, as against 1,109 in the previous year. The rate per 1,000 of population is 9.19, which is 0.54 higher than the figures of the previous year. The ten years average stands at 7.35.

In the Country Districts there were 4,123 marriages registered, showing an increase of 237 on the previous year. The rate per 1,000 of population is 6.99, which is about the same as the figures for the previous year, and 0.39 higher than the average of the decade.

TABLE showing the number of Marriages registered in the Colony of New South Wales during each
Quarter of the years 1874 to 1883.

Sydney	<del>,                                      </del>						· · · · · · · · · · · · · · · · · · ·	· ··· · · · · · · · · · · · · · · · ·	<del>,</del>
1874			Population at the middle	31 March.	30 June.	30 Sept.	31 Dec.	Total.	per 1,000 living.
1883	20 20 20	1875 1876 1877 1878 1879 1880	89,796 93,269 97,235 102,056 107,603 113,455 104,966*	324 321 - 339 358 341 416 - 437	339 324 349 344, 386 350 398	297 296 350 350 342 381	287 298 310 , 324 384 408 449	1,224 1,232 1,264 1,343 1,418 1,417 1,603 1,827	7:16 tg 14:19 3:07:13:55 13:55 13:89 9:06:3:17 14:13 17:41
1874			115,642	499	537	481	522	2,039	
1,743	Suburbs	1875 1876 1877 J 1878 1880 1881	71,119 . 73,872 77,014 80,833 85,226 89,861 122,687* 128,214	102 113 114 158 214 181 203	114 101 157 149 187 162 216	101 117 125 172 183 206 204	109 , .132 , 160 , 153 165 , 181, 225 282	426 463 556 632 749 730 848 1,109	5799 5799 5746526 721 7458781 878 55 (1812 691 865
$ \begin{array}{c ccccccccccccccccccccccccccccccccccc$			907			<del></del>		7,069	
$ \begin{array}{c ccccccccccccccccccccccccccccccccccc$	Country Districts	1875 1876 1877 1878 1879 1880 1881	433,264 450,025 .69,163 492,427 519,190 547,426 535,353* 559,469	786 832 791 812 812 851 881	731 713 773 828 813 822 945 987	740 687 777 815 847 746 888 965	690 671 754 812 753 820 895 977	2,806 2,947 2,903 3,095 3,267 3,225 3,239 3,609 3,886	6'74 
New South Wales   1875   594,179   1,212   1,169   1,138   1,086   4,605   7.75     1876   617,166   1,266   1,163   1,100   1,101   4,630   7.75     1877   643,412   1,244   1,274   1,252   1,224   4,994   7.76     1878   675,316   1,328   1,363   1,337   1,289   5,317   7.17     1879   712,019   1,367   1,350   1,372   1,302   5,391   7.57     1880   75,742   1,448   1,382   1,333   1,409     5,572     1881   763,006*   1,521   1,632   1,562   1,569   6,284   8.23     1882   797,377   1,709   1,793   1,717   1,729   6,948   1,871				8,492	8,330	8,226	.,, .8,052	33,100 ,	
14,040 14,157 13,728 13,564 55,489	New South Wales	1875 1876 1877 1878 1879 1880 1881	594,179 617,166 643,412 675,316 712,019 750,742 763,006*	1,212 1,266 1,244 1,328 1,367 1,448 1,521 1,709 1,899	1,169 1,163 1,274 1,363 1,350 1,382 1,632 1,793 1,882	1,138 1,100 1,252 1,337 1,372 1,333 1,562 1,717 1,827	1,086 1,101 1,224 1,289 1,302 1,569 1,729	4,605 4,630 4,994 5,317 5,391 5,572 6,284 6,948 7,405	7.751 7.76 3.11.17.87 7.57 11.37.42 8.23 8.23

<sup>\*</sup> This population is calculated on the basis of the Census taken 3rd April, 1881.

Marriages of Denominations.

The number of marriages celebrated by each religious denomination and at Registrars' Offices for the year 1883, and their respective percentages to the total number of marriages, will be found to be as follows:—Church of England, 2,949 (39.82); Roman Catholic, 1,414 (19.09); Presbyterian, 950 (12.83); Wesleyan, 712 (9.62); Congregationalist, 565 (7.63); Primitive Methodist, 157 (2.12); Baptist, 101 (1.36); Registrars' Offices, 486 (6.57). These numbers leave 72 marriages, which will be found distributed among certain other denominations named in Table C.

(C.)

Denomination.	1874.	1875.	1876.	1877.	`1878.	1879.	1880.′	1881.	1882.	1883.
Church of England	1,572	1,618	1,759	1,869	2,008	2,182	2,252	2,487	2,768	2,949
Roman Catholic	837	953	921	990	1,000	982	1,021	1,171	1,315	1,414
Presbyterian	886	906	761	854	821	722	768	872	955	950
Weslevan	518	502	487	509	556	605	618	651	704	712
Primitive Methodist	60	93	101	110	94	111	101	146	134	157
Congregationalist	180	188 l	232	243	291	331	364	433	516	565
Baptist	52	46	39	70	89	90	93	433 85	79	101
Christian Israelite	I							٠		
Unitarian	1	r			····· 1	т			•••••	•••••
Hebrew	10	11	14	20	20	22			22	5
Protestant Episcopal	5	16	16	3	7	2 2	2	27		24
Catholic and Apostolic	۱ د			٠,	· /	-	-			*****
German Evangelical	. 14	17	10	20	11	****		2		
Christians		4	4		11	13	9	13	14	10
Welsh Church		• 1	• 1	3		7	9	3	2	I
Independent		•••••				I		•••••		•••••
Free Christian Church					····••		•••••		2	12
Emanda Church	••••	2	2	•••	•••••			2	3	. 8
Friends	••••	• • • • • • • • • • • • • • • • • • • •	•••••			•••••	••••	••••	•••	I
Salvation Army	•••	•••••		•••				i		. 3
Bible Christians			•••••				••••			2
Angio-israelite										2
Free Church of England										3
Registrars' Offices	208	250	275	303	309	322.	318	392	434	486 486
	4,343	4,605	4,630	-4,994	5,317	5,391	5,57 2	6,284	6,948	7,405.

MARRIAGE Table of Increase and Decrease.

Denomination.	1882.	1883.	1882, per cent.	1883, per cent.	Increase per cent.	Decrease per cent.
Church of England Roman Catholic Presbyterian Wesleyan Primitive Methodist Congregationalist Baptist Hebrew German Evangelical Christians Independent—unconnected Friends	22 14 5 2	2,949 1,414 950 712 157 565 101 24 10	39.84 18.93 13.74 10.13 .1.93 7.43 1.14 0.31 0.20 0.07	39.82 19.09 12.83 9.62 2.12 7.63 1.36 0.32 0.14 0.12 0.16	0°16  0°19 0°20 0°22 0°01  0°05 0°13	0°02 0°91 0°51
Salvation Army Bible Christians Anglo-Israelite Free Church of England Unitarian Registrars' Offices		3 2 2 3 5 486	6'25	0.04 0.03 0.03 0.04 0.07 6.57	0.04 0.03 0.03 0.04 0.07 0.32	1,20

Bachelors, Spinsters, &c Of the total number of persons married in the Colony during the year 1883, we find that 45.88 per cent. were bachelors, 45.79 per cent. were spinsters, 4.04 per cent. widowers, and 4.17 per cent. widows. There were also 11 divorced men and 5 divorced women married.

Table of Bachelors, Spinsters, &c.

	No. of Marriages.	Bachelors.	Spinsters.	Widowers.	Widows.	Divorced Men.	Divorced Women.
SydneySuburbs	2,039 1,243 4,123	1,844 1,153 3,798	1,830 1,145 3,807	191 87 321	206 96 316	4 3 4	3 2
-	7,405	6,795	6,782	599	618	11	5

From the total number married during the year (14,810), we find 2,289 (15 45) were under the age of twenty-one years. Of the number of minors married, 203, or 8 87 per cent., were males, and 2,006, or 91 13 per cent., were females. There were 110 minors during the year who were unable to sign their names; of these, 9 were males and 101 females.

TABLE of MINORS.

	No. of		Minors.	
	Marriages.	Males.	Females.	Total.
Sydney	2,039	53	415	468
Suburbs	1,243	34	265	299
Country Districts	4,123	116	1,406	1,522
	7,405	203	2,086	2,289

TABLE of MINORS and MARKS.

		Males.	Females.	Total.
Sydney		ı	14	15
Suburbs		3	25	28
Country Districts		5	62	67
	٠. –			<u> </u>
		9 :	101	110

Of the total number of persons married, there were 903, or 6 per cent., who were incapable of signing their names. Of persons married in the city of Sydney, 5 per cent. used marks for signatures; and the same happened in the Suburbs and Country Districts to the extent of 4 per cent. and 7.28 per cent. respectively.

·	No. of	Signatures. Marks.						Marks
,	Marriages.	Males.	Females.	Total.	Males.	Females.	Total.	per cent.
Sydney	2,039	1,958	1,917	3, <sup>8</sup> 75	8r	122	203	5.00
Suburbs	1,243	1,198	1,189	2,387	. 45	54	99	4.00
Country Districts	4,123	.3,830	3,815	7,645	· 293	308	601	7.58
Total	7,405	6,986	6,921	13,907	419	484	903	6.00

### BIRTHS.

There were 31,281 births registered in the Colony in the year 1883, being 1,579 in excess of the births of the previous year. Male births numbered 16,014, and female 15,267, being 51 19 and 48 81 per cent. respectively. The year's birth-rate of the Colony per 1,000 of estimated population was 37 21. This is slightly lower than that for the previous year, and also under the rate of any year (except one) in the decade, the average rate of the decade being 37 68. The rate for Sydney was 32 48, which is 1 74 lower than that for the previous year, and 2 09 under the average rate of the decade. The Suburban birth-rate was 48 34, which is 2 51 in advance of the previous year's rate, and with but one exception the highest of the decade, the average of which is 43 70. In the Country Districts we find the rate to be 35 58, being a shade lower than that for the preceding year, and also lower than any year of the decade, the average of which is 37 01.

Table D, immediately following, shows the number of births registered in the Colony during each quarter of the decade, and the same information is given as regards Sydney, Suburbs, and Country Districts.

Table showing the number of Births registered in the Colony of New South Wales during each Quarter of the years 1874 to 1883.

1		<del></del>		1	1		i .	i
		Estimated Population at the middle of the year.	31 March.	30 June.	30 Sept.	31 Dec.	Total.	Ratio per 1,000 living.
,	C1874	86,213	762	775	824	760	3,121	36.50
	1875	89,796	748	.858	797	759 <sup>,</sup>	3,162	32.51
	1876	93,269	838	865	873	734	3,310	35.48
,	1877	97,235	- 818	796	896	889	3,399~	34 95
•	1878	102,056	846	851	956	831	3,484	34.13
Sydney	1879	107,603	857	.943	1,007	907	3,714	34.21
	1880	.113,455	870	985	960	920	3,735	32.92
	1881	104,966	938	920	946	937	3,741	35.64
	1882	109,694	955	. 961	959	8 <sub>79</sub>	3,754	34.55
}	1883	115,642	943	929	939	958.	3,756	32.48
,	-1003,	3,	913	J-9	, <del>, , , , , , , , , , , , , , , , , , </del>	<del></del>		3-4-
-			8,575	8,883	9,144	.8,574	35,176	
	C1874	68,281	637	713	729	708	2,787	40.80
_	1875	71,119	685	740	785	698	2,908	40.89
	1876	73,872	721	772	832	733	3,058	41.39
	1877	77,014	719	821	868	838	3,246	42.12
	1878	80,833	854	900	1,014	906	3,674	45.45
Suburbs	1879	85,226	955	1,009	1,130	1,053	4,147	48.66
	1880	89,861	1,026	1,197	1,182	1,214	4,619	51.40
	1881	122,687	-1,178	1,250	1,387	1,356	5,171	42'15
e i	1882	128,214	1,383	1,458	1,532	1,503	5,876	45.83
	1883	135,166	1,518	1,647	1,650	1,719	6,534	48:34
		,						
			9,676	10,507	11,109	10,728	42,020	
		- "	• •				<del></del>	
	ſ <sup>18</sup> 74	415,976	3,824	3,903	4,331	4,212	16,270	39,11
	1875	433,264	3,893	4,113	4,282	4,170	16,458	37 98
	1876	450,025	4,091	4,7048	4,505	4,286	16,930	37.62
	r877	469,163	4,083	4,220	4;657	4,246	17,206	36.67
Country Districts	1878	492,427	4,262	4,414	5,006	4,488	18,170 .	36.89
Country Districts	1879	519,119	4,419	4,639	5,127	4,887/	19,072	3 <sup>6.</sup> 73
,	1880	547,426	4,694	4,934	5,088	5,092	19,808	36.18
	1881	535,353	4,860	4,813	5;181	5,227	20,081	37.21
	1882	559,469	4,857	4,854	5,336	5,025	20,072	35 <sup>.8</sup> 7
	C1883	589,806	4,917	5,179	5,424	5,471	20,991	35.28
			43,900	45,117	48,937	47,104	185,058	• = ,
		570,470	5,223	5,391	5,884	- 5,680	22,178	38.87
	1875	594,179	5,326	5,711	5,864	5,627	22,528	37.92
	1876	617,166	5,650	5,685	6,210	5,753	23,298	37.75
	1877	643,412	5,620	5,837	6,421	5,973	23,851	37.05
T 0 11 TT 1	1878	675,316	5,962	6,165	6,976	6,225	25,328	37.20
New South Wales	1879	712,019	6,231	6,591	7,264	6,847	26,933	37.82
	1880	750,742	6,590	7,116	7,230	7,226	28,162	37.21
	1881	763,006	6,976	6,983	7,514	7,520	28,993	37'99
	1882	797,377	7,195	7,273	7,827	7,407	29,702	37 <sup>.2</sup> 5
	L <sub>1883</sub>	840,614	7,378	7,755	€ 8,000	8,148	31,281	37'21
					· .	<del></del>	<del></del>	
1		II	62,151	64,507	69,190 .	66,406	262,254	1

Illegitimates

The number of children born out of wedlock in the Colony during the year 1883 was 1,318. This number forms 4.21 per cent. of the total number of births registered, and is nearly the same as the percentage of the previous year. (E.)

(E.)

Table showing the number of Children born out of Wedlock in the Colony of New South Wales, from 1st January, 1874, to 31st December, 1883.

		Sydney.			Suburban.		Co	ountry Distr	icts.		Total.	
Year.	Males.	Females.	Total.	Males.	Females.	Total.	Males.	Females.	Total.	Males.	Females.	Total.
1874	i 17	124	241	40	48	88	305	301	606	462	473	935
1875	132	. 128	260	41	44	85	321	281	602	494	453	947
1876	170	136	зоб	43	45	88	309	247	556	522	428	950
1877	161	144	305	34	43	77	315	292	607	510	479	989
1878	165	152	317	54	. 54	108	317	279	• 596	536	485	1,021
1879	195	194	389	65	52	117	345	364	709	605	610	1,215
1880	204	207	411	69	81	. 150	351	314	665	624	602	1,226
1881	203	222	425	84	83	167	353	318	671	640	623	1,263
1882	220	220	440	75	86	161	340	320	660	635	626	1,261
1883	240	199	439	118	119	237	342	300	642	700	618	1,318
	1,807	1,726	3,533	623	655	1,278	3,298	3,016	6,314	5,728	5,397	11,125

There were 287 cases of twins recorded in the year 1883, and two instances in which birth was Twins, &c. given to triplets.

(F.)

Table showing the number of Triplets and Twins born in the Colony of New South Wales, from 1st January, 1874, to 31st December, 1883.

Year.		Trij	olets.			Tv	vins.	
	No. of Cases.	Males.	Females.	Total.	No. of Cases.	- Males.	Females.	Total.
							i,	
1874	4	9	3	12	17:7	182	171	353*
1875	ī		3	3	200	180	219	399*
1876	ı	ī	1.	. 2*	195	188	-193	381‡
1877	•••••	•••••			. 209	222	193	415§
1878	2	3	r	4†	. 196	195	197	392†
1879	2	1	5	6	203	206	198	404†
1880	•••••	•••••	••••	·	224	230	218	448
1881	4	8	4	12	224	219	227	446
. 1882		•••••	,		213	217	208	425*
1883	. 2	3	3	6	287,	. 277	297	574 <b>†</b>
		<u> </u>		<del></del>			ļ	<del></del>
	16	25	20	45	2,128	2,116	2,121	4,237

<sup>\*</sup> One still-born

‡ Nine still-born.

§ Three still-born

|| Two still-born.

### DEATHS.

During the year 1883 there were 12,249 deaths recorded in the Colony. Male deaths numbered 7,116 and female deaths 5,133, being 5809 and 4191 per cent. respectively. The death-rate for the year is 1457, which is 150 under the rate of the previous year, and lower than any one year of the decade. It is also 116 under the average rate of the decade. The city records show 2,233 deaths, consisting of 5580 per cent of males and 4420 per cent. of females. The rate per 1,000 of estimated population is 1930.

<sup>†</sup> Two still-born.

This is lower than the rate of the previous year by 3.72, and also 3.98 under the average rate of the decade. The death-rate of the City is raised from deaths which occur in the Hospitals, Asylums, &c. These deaths formed 22 per cent. of the total deaths of the City. The mortality of the Suburbs is shown by the registration of 2,715 deaths, which amounts to 20.08 of estimated population. These figures are in excess of the rate for the previous year by 0.61, but a little under the average of the last ten years. In the Country Districts there were 7,301 deaths registered, which makes the rate per 1,000 of population to be 12.38. This is 1.55 lower than the rate of the previous year, and 1.06 under the figures of the ten years' average.

· (G.)

Table showing the number of Deaths registered in the Colony of New South Wales, during each Quarter of the Years 1874 to 1883.

		Estimated Population at the middle of each year.	31 March.	30 June.	30 Sept.	30 Dec.	Total.	Ratio per 1,000 living.
			<u>'</u>	-	· ·		:	
	1874 1875	86,213 89,796	460 900	401. 560	· 492 562	724 651	2,077 2,673	24 09 29 76
	1876 1877 1878	93,269 97,235 102,056	758 525 644	.699 519 584	565 419 540	469 537 553	2,491 2,000 2,321	26.70 20.57 22.74
Sydney	1879 1880	107,603 113,455	624 590	530 540	468 -680	644 930	2,266 2,740	21.05 24.24
	1881 1882 1883	104,966 109,694 115,642	600 684 558	520 614 524	530 604 503	596 623 648	2,246 2,525 2,233	21.39 23.02 19.30
			6,343	5,491	5,363	6,375	23,572	
	. (1874	68,281		,	262		7 700	
	1875	71,119	298 533 516	291 332 505	295 332	34 <sup>8</sup> · 4 <sup>8</sup> 7 33 <sup>2</sup>	1,199 1,647 1,685	17°56 23'15 22'81
Suburbs	1877	77,014 80,833	331 414	375 481	258 349	357 407	1,321 1,651	17.15 20.42
•	1879 1880 1881	85,226 89,861 122,687	405 498 637	428 460 502	346 465 428	469 757 539	1,648 2,180 2,106	19.33 17.16
	1882	128,214 135,166	667 617	бо4 690	526 574 /	700 834	2,497 2,715	19.47 20.08
*			4,916	<b>4</b> 4,668	3,835	5,230	18,649	-
	1874	415,976	1,350	1,409	1,309	1,308.	.5,376	12 92
	1875 1876 1877	433,264 450,025 469,163	1,749 1,738 1,987	1,879 1,954 1,765	1,452 1,739 1,450	1,371 1,586 1,346	6,451 7,017 6,548	14.89 15.59 13.95
Country Districts	1878	492,427 519,190	1,895 1,828	1,953 1,605	1,447 1,418	1,496 1,435	6,791 6,286	13.77
1 × 1 × 2 × 5	1880 1881 1882	547,426 535,353 559,469	1,589 1,932 2,134	1,621 1,803 2,072	1,426 1,650 1,781	1,675 1,799 1,807	6,311 7,184 7,794	11'51 13'42 13'93
	. [1883	589,806	.1,950	1,867	1,713	1,771	7.301	12.38
		` .	18,152	17,928	15,385	1.5,594	67,059	
	C1874	570,470	2,108	2,101	2,063	2,380	8,652	15'16
	1875	594,179	3,182	2,771	2,309	2,509	10,771	18.13
	- 1877	643,412	3,012 2,843	3,158 2,659	2,636	2,387 2,240	9,869	15 34
New South Wales	] 1878 ] 1879	675,316		3,018 2,563	2,336	2,456 2,548	10,763	15'94
	1880	750,742 763,006	2,677 3,169	2,621 2,825	2,571 2,608	3,362 2,934	11,231 11,536	14.96 15.12
The state of the s	1882	797,377 840,614	3,485 3,125	3,290	2,911 2,790	3,130	12,816	16.07
	.:		29,411	28,087	24,583	27,199	109,280	
4 4 4 4 4 4 4 4 4 4								'

Infantile mortality The total number of deaths registered in the Colony of children under the age of 5 years was 5,304. As compared with these deaths in the previous year, we find a decrease of 148. The percentage of these deaths to the total number of deaths is 43:30. Though there is an actual decrease in the number as compared with the previous year, there is an increase of 0.76 on the percentage of that year. The average percentage of infantile mortality of the decade is 43:49, which is higher by 0.19 than the figures for the year under review. The percentage of these deaths registered in Sydney to total deaths is 42:09, which is 2:88 higher than the previous year, but slightly lower than the average of the ten years.

There

There were 1,455 deaths of children under 5 years of age registered in the Suburbs during the year. As compared with the total number of deaths registered, we have a percentage of 53 59. This is the lowest of any year in the decade, and 0.67 under the figures of the previous year, and also 1.60 lower than the average percentage of the decade. The percentage of these deaths registered in the Country Districts was 39.84, being nearly the same as the previous year's figures, and 0.72 lower than the average percentage of the decade.

#### (H.) INFANTILE MORTALITY.

· I	Į.		Percentage of total	•	Sydne	ey.		Subur	bs.	Co	stricts.	
Į t	Total Deaths of the year.	Total Deaths under 5 years.	Deaths under 5 years to Deaths of the year:	Total Deaths of year.	Deaths under 5 years.	Percentage of Deaths under 5 years to total Deaths.	Total Deaths of year.	Deaths under 5 years.	Percentage of Deaths under 5 years to total Deaths.	Total Deaths of year.	Deaths under 5 years.	Percentage of Deaths under 6 years to total Deaths
1874	8,652	3,768	43.55	2,077	929	44.72	1,199	672	56.04	5,376	2,167	40.31
1875	10,771	4,958	46.03	2,673	1,264	47.29	1,647	913	55.43	6,451	2,781	43·10
1876	11,193	4,670	41 72	2,491	1,024	41 10	1,685	917.	54.42	7,017	2,729	38.89
1877	9,869	4,293	43.49	2,000	815	40.75	1,321	723	54.73	6,548	2,755	42.07
1878	10,763	4,884	45.37	2,321	1,022	44 00	1,651	920	55.72	6,791	2,942	43.32
1879	10,200	4,369	42.83	2,266	899	39.67	1,648	902	54.73	6,286	2,568	40.85
1880	11,231	4,910	43.71	2,740	1,293	47:19	2,180	1,276	58 53	6,311	2,341	37 09
1881	11,536	4,889	42.38	2,246	848	37·75	2,106	1,147	54.46	7,184	2,894	40.28
1882	12,816	5,452	42·54	2,525	990	39:21	2,497	1,355	54-26	7,794	3,107	39 86
1883	12,249	5,304	43.30	2,233	940	42.09	2,715	1,455	53.29	7,301	2,909	39.84
	109,280	47,497		23,572	10,024		18,649	10,280		67,059	27,193	
Mean of 10 years	10,928	47.49		2,357	1,002		1,864	1,028		6,705	2,719	

Comparing infant deaths at each year with the total number of deaths registered in the Colony, we find the following results:—

Under 1 year	•••	i				• • • • • • • • • • • • • • • • • • • •	· · ·		29.31
From 1 to 2 years	š ·			• • • •		•••	•••	***	8:60
" 2 to 3 "	•••	•••	•••		•••		•••		2.51
-,, 3 to 4 ,,	••	•••	•••	•••		•••	• • •	•••	1.63
"4 to 5 "	•••	•••	•••	•••		•••		•••	1.25

Following the same comparison in Sydney, Suburbs, and Country Districts, the following are the percentages:—

						Sydney.	Suburbs.	Country.
•		. ***		•••		29.90	37.27	26.16
From 1 to 2 years	• • •	•••	•••		•••	7.70	11.38	7.83
"2 to 3 "					•••	1.88	$2.65^{\circ}$	2.65
"3 to 4. "				•••		1.48	1.28	1.80
"4 to 5 "	•••		.,,	•••	•••	1.12	0.99	1.38

Table showing the Deaths at all Ages from 1 to 100 years and upwards, in Sydney, Suburbs, and the Country Districts, for the year ended 31st December, 1883.

		Under 1 year.	1 to 2 years.	2 to 3 years.	3 to 4 years.	4 to 5 years.	5 to 10 years.	10 to 15 years.	15 to 20 years.	20 to 25 years.	25 to 30 years.	30 to 35 years.	35 to 40 years.	40 to 45 years.	45 to 50 years.	50 to 55 years.	55 to 60 years.	60 to 65 years.	65 to 70 years.	70 to 75 years.	75 to 80 years.	80 to 85 years.	85 to 90 years.	90 to 95 years.	95 to 100 years.	100 years and upwards.	Age not speci- fled.	Grand Total.
Males— Sydney Suburbs		373 5 <b>3</b> 1		:		10 16		21 15	19 26	1						65 50			38 47		13 26	15 31						1246 1416
Country	Districts	1065	277	106	62	54	134					:		184			155				174					2		4454
Total			512	163	94	80	195	118	144	236	296	264	294	338	310	327	243	343	307	298	213	179	74 	i	l	2	92	7116
Females— Sydney		295		18		- 1		- 1	27	49	49	40			41		1		26	38		14	6	~ 1	. 1	1	13	987
Suburbs	Districts	481 845		•	18 70	47	34 134	23 66		46 128		38 98			37 81	33 64		51 105	34 81	23 88	22 66	14 55	25	2 11		1		1299 2847
Total	••••••	1621	541	145	106	73	181	107	142	223	221	176	204	174	159	139	138	199	141	149	108	83	37	14	4	2	46	5133

TABLE showing the BIRTHS and DEATHS of Males and Females registered in each Ward of the City of Sydney, from the 1st January to the 31st December, 1883, distinguishing the Deaths under 5 years of age.

1						, -		Dea	ths.			
2	Wards.	Population Census 1881;		Births.		1	Jnder 5 year	'S. =	· A	bove 5 years		Total Deaths.
	<b>.</b>	1001.	Males.	Females.	Total.	Males.	Females.	Total.	Males.	Females.	Total.	
3· 4· 5·	Gipps	7,219 8,083 25,537	201 45 75 130 561 249	194 32 84 105 467 210	395 77 159 235 1,028 459	46 18 19 29 133	28 15 22 25 108	74 33 41 54 - 241	57 255 34 41 114 96	31 157 29 26 112	88 412 63 67 226	162 †445 104 121 467 ‡290
7. 8.	Phillip	11,075 15,780 *99,857	329 384 1,974	295 395 1,782	779 3,756	89 131 516	79 97 424	168 228 940	56 77 730	93 48 67 563	104	\$272 372

\* Exclusive of the Islands in Port Jackson and shipping. † 291 of these deaths occurred in the Sydney Hospital, and 72 in the Hyde Park Asylum. † St. Vincent's Hospital, 45 deaths; Sydney Gaol, 13; and Lunatic Reception House, Darlinghurst, 8. § Benevolent Asylum, 62.

	Population Census	Birt	hs.	Deaths under 5 years.	Deaths.
ı. Sydney	_1,03,379	. 3	,756	940	2,233
2. Balmain		5	800	157	275
Leichhardt	16,929	[ ]	190	42	81
3. Glebe	. 10,856		622 .	144	26o
4. Newtown	15,745		853	171	424
5. Redfern	7	5	68o	. 153	275
6. Waterloo	23,638	15	598	185	291
7. Paddington	·h .	[	570	127	- 245
Randwick			72	9	29
Waverley	20,220		154	40	61
Woollahra	. }	[	181	34	77
8. Canterbury		5	551	147	239
9. Petersham	22,434	1	755	168	288
o. St. Leonards	1 7	ς	464	68	. 147
Manly	11,010	1	44	. 10	23

Deaths under 5 years to Births in each Ward.

Ward.

Deaths under 5 years to total Deaths in each Ward.

Percentage of---

Total Deaths to Births in each Ward.

		Deaths	under	r 5 yea.	rs to to	otal D	eaths	in eacl	h Ware	d.		Deat	hs und	der 5 y	ears to	o Birtl	hs in e	ach W	ard:		[		Total	Death	s to Bi	rths ir	each	Ward.				-				1 and			naiu	
	1874	1875.	1876.	1877.	1878.	1879.	1880.	1881.	1882.	1883.	1874.	1875.	1876.	1877.	1878.	1879.	1880.	1881.	1882	1883.	1874.	1875.	1876.	1877.	1878.	1879.	1880.	1881.	1882.	1883.	1874.	1875.	1876.	1877.	1878.	1879.	1880.	1881.	1882.	1883.
	52·34	56.13	42.13	51.40	43.30	38·17	57.72	42.64	45.68	45.68	29.71	37:37	23.04	22.66	24.25	16.94	36.60	22.52	23.44	18.73	56.76	66.28	54.68	44.09	56.00	44.39	63·40	52,82	51.30	41.01	2.38	2.82	2.41	2.00	2.50	2.07	2.74	1.79	1.79	1.47
• •	9.44	12.50	6.57	9.46	9.05	5.43	6.41	4.69	4.52	7.42	36.21	55.09	25.20	35.00	31.75	25.74	30.48	25.26	30.77	42.86	,				≥		:: ,		بيدن	. <u></u> -	8 46	9.89	9.26	8.44	.8.41	9.11	9.49	9.66	10.02	8.40
- 1			1	1		ì	1	1					l		1	ı	1	ł	1		1	-	1	1	58.10				ı		i .I			- (		1 1			I	1
	43.24	50.27	49.71	48.61	51.65	48.25	52.06	46 85	41.18	44.63	22.94	33.21	29.29	24 65	29.77	26 44	39.61	26.27	23.33	22.98	53.05	66.07	58.92	50.70	57.63	54.79	76:08	56:08	56 67	51.49	1.86	2.33	2.20	1.81	1 90	1.80	2.44	1.77	1.68	1.50
• •	61.16	58.27	58.27	52.25	55 45	54.48	57 68	49.39	48.28	51.61	30;62	41.00	34.65	20.56	26.67	23 12	31 ·96	19.98	25.62	23.44	50.07	70.37	59.47	39.35	48 09	42.44	55.41	40:45	53.07	45.43	2.47	3.62	3.37	2.56	2.99	2.96	3.94	1.61	2.16	1.83
	47 '53	46.91	40.97	38.34	39.02	36.73	44.58	31.19	36.99	34.83	28.72	39.48	33.48	21.41	26.78	22.08	30.20	20.44	24 84	22.00	60.42	84.16	81.72	55.85	68.62	60.12	67.75	65 53	67 16	63·18	2.37	2.23	3.09	2.11	2.73	2.45	2.77	2 06	2.01	1.83
	57·14	61.59	49.82	58.95	64.16	58.76	65.22	63.09	62.83	61.76	27.55	38-28	28-25	27 44	34 62	27.27	35.71	23.48	29.11	26-92	48.22	62.15	56.71	46.54	53.96	46.41	54.76	37.22	46:34	43.59	2.66	3.54	3.42	2.81	3.59	3.57	4.23	2.10	2.74	2.45
	56.56	64.53	54.02	54.03	56.42	51.84	60.96	55.48	53.46	61.29	26.48	44.31	30.92	25.00	32.94	27:34	38.25	23.58	27.93	29.27	46.81	68.68	57.24	46.27	58.38	52.73	62.75	42.50	52.24	47:75	1.95	2.92	2.57	2.08	2.92	2.95	3.69	1.85	2.29	2.36

\* The Sydney Hospital is situated in Bourke Ward.

(J.)

				•																Per	centag	e of—	•	,		4	<u>-</u>							<u> </u>							
Ward.		De	aths 1	ınder (	5 years	to to	tal De	aths in	n each	Distri	ćt.		Deat	hs un	der 5 y	ears t	o Birtl	ns-in e	ach D	istrict.			. 1	Total 1	Deaths	to Bi	rths in	each ]	Distric	t.			Tota	Deat	hs to Censu	Popul s, 187	ation 1 and	in ea d 1881.	ch Dis	strict.	
	- 1	1874.	1875.	1876.	1877.	1878.	1879.	1880.	1881.	1882.	1883.	1874.	1875.	1876	1877.	1878	1879.	1880.	1881.	1882.	1883.	1874.	1875	1876	1877	1878	1879	. 1880.	1881.	1882.	1883	1874.	1875.	1876.	1877.	1878.	1879.	1880.	1881.	1882.	188
1. Sydney	4	4.72	47.29	41 10	40.70	44.00	39.67	47.19	37.75	39.21	42.09	29.76	39-97	30.93	23.24	29:33	24.20	34.62	22.67	26.10	25.02	66.55	84.53	75.25	58.84	66 62	61.01	73.09	60.04	67.26	59-45	2.72	3.50	3.27	2.62	3.05	2.97	3 59	2.17	2.44	2.1
2. Balmain * Leichhardt .	- 1	4.62	61.43	63.05	52.94	64.35	55 03		1	54·02 63·33		1	33.24	34.13	18.24	27.04	17.63	24.52	ĺ	19·92 26·83		i .	54.12	54.13	34.45	42.02	32.03	39.00	ŀ	36·88· 42·25	1	2.13	3.05	2.94	2.22	3.14	2.74	3.83	1.74	1.93	2.1
3. Ġlebe	- 1	7.44	63.52	53.25	56·52	50 31	55:30	56.00	57.87	59.07	55:38	27.93	33.44	28.21	26.13	24.69	23.96	32.60				j	52.64	53.00	46.45	49.09	43.36	58.30	i		· ′	i	2.77	2.95	2.51	2.85	2.97	4.21	1.81	2.38	2.3
4. Newtown	5	7.83	52.90	53.22	57.17	51.37	55.60	58.33	58.53	56.18	40.33	23.13	39.24	27.83	24.73	25.24	25.74	27.04	24.17	28.01	20.04	40.00	74-19	51.97	43.34	49.14	46.29	46.36	41.29	49-86	49.70	2.09	3.69	2.66	2.59	3.24	3.15	3.94	1.82	2.36	2.6
5. Redfern	5	7.00	60.90	54.16	60.00	58.94	58 62	61.42	57.40	61.05	55.64	23.72	32.00	27.95	23.23	25.35	24.54	27.52	25.41	25.03	22.50	41.63	52.50	51.61	38.70	42.97	41.84	44.80	44.26	41.00	40.44	2.21	2.72	2.96	2.22	2.68	3.07		2.03	0.10	0.0
*6. Waterloo	6	7.54	68.04	55.34	57.92	67.20	56.84	64.31	54.76	62.77	63.57	33.44	36.87	32.30	26.53	31.65	23.72	31.01	21.45	25.48	30.93	49.50	54.19	58.35	45.81	47.09	41.73	44.00	39:18	40.50	48.66	2.39	3.08	3.26	2.60	2.95	3.12	3.67	2.03	Z-18	2.5
7. Paddington .	5	1.04	54.06	54.64	52.90	55.56	54.14	56 80	48.57	49.78	51.84	26.07	32.33	33.48	19.29	23.06	20.28	34.42	20.20	20.24	22.28	51.07	59.87	66.06	36.47	41.51	37 · 47	60.60	41.58	40.66	42.98	1.98	2.27	2.77				.	1		
* Randwick			••				`			31 57	31.03					23.06	25.00	30.00	15.38	13.63	12.50					54 76	50.00	53.33	65.38	43.18	40.27			٠.	<b>≻1</b> ·69	2.19	2.15	3 35	1 52	1.75	2.0
* Waverley	3	33.33	32.26	20.68	36.84	43.48	53 25	56.86	43.87	35.18	65.57	17.64	37.03	13.04	18.18	22.95	18 56	30.36	30 38	18 09	25 97	53.00		63.04	49.35	47.54	41.42	56.82	46 83	51.42	39.61	1.04	1.79	1.68	.						
* Woollahra							/	:		43.75	44 15			/			`		14 01	15.90	18.78			`					41.12	36.36	42.54								ı ]		
†8. Concord	4	10.10	44 70	55.00	58.25	59.17	55.73	58.49	55.32	53.52	61.50	13.12	23.89	37.42	32.08	35.86	26.98	31.74	29.34	24.25	26.68	32.50	53.46	68.10	55.08	60.61	48.41	54.27	53.05	45 31	43.37	1.47	2.41	3.15	2.92	3.41	3.46	4.52	1.65		0.0
†9. St. George	4	18 43	39.00	53.60	45.55	41 12	50.86	53.27	52.18	50.00	28.33	16.06	21.10	26.80	17.89	15.68	16.43	22:00	16.10	18.75	22.25	33.16	54.13	50.00	39 29	38 15	32.31	40.60	30.87	37.50	38·14	1.19	2.21	2.36	1 88	2.32	2.12	3.31	1.05	2.10	2.3
10. St. Leonards .	4	44.94	35.90	50:00	50:00	50.46	43.01	53.78	41 .30	44.64	46.26	19.51	13.40	25.20	15.60	21.43	15.03	19.69	15.32	18.24	14 65	43.41	37 32	50.41	31 20	42.46	35.00	36 60	37.09	40.87	31.68	1.73	1.52	2.38	1.52	9.90	0.10	2.82		1.77	1.5
* Manly						40.00	56.25	32.00	20.69	48.14	43.48				.:	10.81	32.14	21.62	21.43	25 49	22.73			,		27.03	57.14	67.59		52.94	52-27			,	}	2 28	7.12	2.82	1 91	1.11	T.94

<sup>\*</sup> Waterloo was not created a separate Registry District till January, 1872; Randwick a Sub-district of Paddington in September, 1872; and Waverley, Sub-district of Paddington, 1st August, 1876; Woollahra, a Sub-district of Paddington, 1st August, 1878; Manly, a Sub-district of St. Leonards, 1st July; Leichhardt, a Sub-district of Balmain, 1st July, 1892. † By Census of 1881, Concord was included in the Electoral District of Canterbury, and St. George in that of Petersham.

The following figures show the number of deaths during the year 1883, resulting in the several undermentioned classes:—

<b>:</b>					No. of deaths.	Percentage to total deaths.
Zymotic Diseases	• • •	•••		•••	2,323	18 96
: Constitutional do	•••	•••	··· .	•••	1,668	13.62
Local do	•••		•••		4,912	40:08
Developmental do $\dots$	•••	•••	··.	•••	$2,\!415$	19.73
Violent do	•••	•••		•••	850	6.95
Unspecified or undefined	l	•••	•••	•••	81	0.66

The principal causes of death under the *Zymotic Class* of diseases during the 'year 1883 were as follows:—Measles, 47; Scarlatina, 46; Diphtheria, 235; of this number, 140 were cases of children under 5 years of age. Croup, 220; Whooping Cough, 52; Typhus and Infantile Fever, 397; Influenza, 40; Dysentery, 100; Diarrhæa, 670; Cholera, 80; Rheumatism, 59; Syphilis, 28; Want of Breast Milk, 48; Alcoholism, 81; Delirium Tremens, 13; Thrush, 37. Comparing the number of deaths registered under this class with the previous year's records, we find a decrease of 293.

Under the Constitutional Class we find 1,668 deaths recorded. Phthisis heads the list with 941 cases; next in order comes Cancer, with 215 cases; then Tabes Mesenterica, numbering 189, and Dropsy, 143. There is an increase of 32 in this class on the previous year's figures.

The Local Class of diseases shows a total of 4,912 deaths. The principal causes being as follows:—Cephalitis, 213; Apoplexy, 235; Paralysis, 155; Epilepsy, 92; Convulsions, 690; Brain Disease, &c., 176; Heart Disease, 583; Bronchitis, 620; Pneumonia, 617; Congestion of Lungs (Pulmonary), 121; Gastritis, 168; Enteritis, 293; Peritonitis, 87; Hepatitis, 54; Liver Disease, &c., 132; Nephria, 101. The total deaths in this class are 270 in excess of those for the previous year.

The number of deaths recorded under the *Developmental Class* is 2,415, which is a few in excess of the previous-year's figures. Premature Birth and Teething are credited with 315 and 247 respectively; Atrophy and Debility, 832, of which 721 are deaths of children under 1 year. Old age numbers 868 deaths, of which 186 were from 70 to 75 years of age, and 483 from 75 years and upwards.

Under the class of *Violence* there were 850 deaths during the year. The number of deaths from accident or negligence were as follows:—Fractures and Contusions, 310; Wounds, Gunshot and Cuts, 39; Burns and Scalds, 85; Sunstroke, 21; Poison, 44; Drowning, 213; Suffocation, 35; Snake or Insect Bite, 4.

Homicide shows 17 cases, viz.:—Murder, 9; Manslaughter, 8. There were 54 Suicides, from the following causes:—Wounds, 22; Poison, 6; Drowning, 2; Hanging, 15. Violent deaths (not classified) in which open verdicts were given, 15.

Table K shows the percentage of deaths to total deaths for the last ten years under the different orders in each class of diseases.

(K.)

.*	1874. Per- centage.	1875. Per centage.	1876. Per- centage.	1877. Per- centage.	1878. Per- centage.	1879. Per- centage.	1880. Per- centage.	1881. Per- centage.	1882. Per- centage.	1883 Per- centag
Class I.—Zymotic Diseases.	,									
Order 1.—Miasmatic Diseases—Small-pox, Scarla- tina, Measles, Diphtheria, Dysentery,			-							
2.—Enthetic Diseases—Syphilis, Gonorrhoea,	00.00	27.15	26.36	19.82	22.66	18.37	17.09	16.08	17.2	16.83
3.—Dietic Diseases — Privation Scurvy	10.01	0.53	0'44	0.56	0,51	0.31	o <sup>.</sup> 36	0.56	0.34	0.5
Delirium Tremens, &c	7.50	0.39 1.66	2'31 0'42	2°57 0°59	2 28 0 46	1,23 0,45	0.39	1.99 0.42	2'13 0'42	1.4 0.4
	22.38	29 <sup>.</sup> 46	29.23	23.27	25.61	20.63	19.39	18.75	20,41.	18.9
CLASS II.—CONSTITUTIONAL.					; ·					
Order 1.—Diathetic Diseases — Gout, Dropsy,	2.60	3'24	3·58·	3.78	3 39	. 3.38	3.79	3.83	3.68	2 = 1
2.—Tubercular Diseases—Scrofula, Phthisis, Hydrocephalus, &c.	8.74	8.55	7.83	8.67	841	9.99	9.56	9 98	9.04	3.58
and the second s	12'43	11.46	11.41	12.45	1,1.80	13.37	13.02	13.81	12.45	13.62

### (K-continued.)

	1874.	1875.	1876.	1877.	1878.	1879.	1880.	1881.	1882.	1883.
	Per-	Per-	Per-	Per- centage.	Per-	Per-	Per-	Per-	Per-	Per.
GTIT T				, 1					-,	
CLASS III.—LOCAL. Order 1.—Nervous—Apoplexy, Paralysis, Insanity,										
Convulsions, Cephalitis, Brain Disease,						·				
&c	14.62	12.13	11.22	12.62	13.56	13.23	13.34	13.36	12.82	13.01
Heart Disease, &c	5.73	4.61	4 79	4 <sup>.</sup> 84	4.99	5.92	5 34	4.96	4'79	5'23
3:—Respiratory — Bronchitis, Pneumonia, Asthma, Pleurisy, &c	11'34	10.13	10.00	10.87	10.03	10.53	13.79	13'14	13.66	12.47
4.—Digestive—Gastritis, Enteritis, Perito-							7.11	,	Ī.	1 1
nitis, Hernia, &c	6.31	6.64	6.36	7.57	7, 07	7.35	6.24	7.17	6.73	7 23
&c	. 1.68	1.62	: T.80	1.05	£.43	2.32	1.87	2'06	1.86	1.42
6.—Generation—Ovarian Dropsy, Uterus Diseases, &c:	0.12	0.51	0'24	80°0	0 07	0.11	0.15	0.19	0.14	0:00
7.—Joints—Arthritis, Ostitis, Periostitis,		0			0170	0.76				
&c	.0,11	0.18	0.18	0.11	0,10	0.19	0.10	0.13	0,15	0.11
Diseases, &c	0,13	0,10	0.20	6.16	0,13	0.10	0.18	0,13	0,31	0.10
(6.2 6.4 6.5	40:09	.35.62	35.21	37.87	37'37	39.81	41.37	41'11	40.43	40.08
CLASS TV.—DEVELOPMENTAL. '			t.,							
Order 1.—Children—Cyanosis, Spina-Bifida, Teething, &c	4.36	4.68	4.53	6.28	5.63	4.89	4.40	4'25	4.07	5'00
2.—Adults—Paramenia, Childbirth, &c	1.00	0.98	1'26	1.03	0.80	0.45	0.97	0.89	0.73	0.85
3.—Old People—Old Age, &c	5.13	4.96	5'45	2.08	5.03	6.46 5.60	6.00	6.55	6.88	7.09 6.49
4.—Rubibon—Abophy, Debindy		·		- <del></del>						
	16.76	16.19	15.92	17.90	17.36	17.67	17.61	17.94	18.73	19.73
CLASS V.—VIOLENCE.	].			4			,			
Order 1.—Accident or Negligènce—Fractures Contusions, Burns, Drowning									,	
Suffocation, Wounds, &c	6.84	6.05	6.34	6.72	6.83	7.41	6.87	6.69.	6.35	6.54
2.—Wounds in Battle—Gunshot Wounds 2.—Homicide—Murder and Manslaughter.	0.28	0.12	0.24	0,51	0:21	0.16	0 28	0.10	0.16	0.14
4.—Suicide—Poison, Drowning, Hanging, &c	0.65	0.48	0.42	0.61	0.53	0.45	0.60	0.41	0.44	0.44
5.—Execution—Hanging Unclassified—Violent Deaths	0.03	0.02	0.03	.0.01	0,01	0.01	0.03	0.03	0.03	0'01
		\	·	-	ļ	·	·		· · · ·	<u> </u>
The state of the s	7.80	6.74	7.03	7.55	7.28	8.03	7.91	7.84	7:08	6.95
Unspecified	0.24	0.29	0,00	0.06	0.28	0,49	0.67	0.22	0.63	0.66
	<u> </u>	· · ·	<u> </u>	!	<u> </u>	·	<u>"</u>			<u> </u>

The last table in this report is the following, which gives the mean number of deaths registered in each month of the past ten years, and shows the mean temperature, mean height of barometer, and the rainfall.

		'· ' Birt	ths:	Dea	aths.	Mean	Mean Height	Ë	lain.
	Periods.	Sydney.	Suburbs.	Sydney.	Suburbs.	Temperature.	of Barometer.	Depth.	Days.
January		301	332	234	184	71.7	29'956	2.73	13
February	·	259	296	,199	151	7:08	30.010	5'27	15
		· 297	340	'201	157	69.9	30.083	3.81	13
April	· · · · · · · · · · · · · · · · · · ·	292	336	182	158	64.6	30.134	5'42	13
May	. (::	297	355	188	165	58.6	30.062	7:14	14
June		300	359	179	143	53'5	30 127	4.26	9
July		308	375	178	126	52'2	30,181	3.73	13
August		313	384	. 190	135	55.7	30'124	2.95	9
Septemb	er	• 294	354	.168	123	58.9	30.031	4 92	14
October		`` <u>2</u> 99	, 381,	`197	145	63.0	30 026	4 04	14
	er	283	360	200	181	66:8	29.935	2.47	12
Decembe	r	. 276	338 .	240	197 -	70.5	* 29.912	1 63	12
Mean	of 12 months	. ``293	350	196	155	6 29	30.040	4 05	12

I have the honor to be, Sir,

Your obedient servant,

EDWARD GRANT WARD,

Registrar-General.

# INDEX TO TABLES.

Births—										
Quarterly Abs	tract (1883)	•••		٠	•••					4
	" (1874 to	1883)	•••				•	,	• • •	8
Children out o	f Wedlock	•••	•••	• •••					• • •	. 9
Triplets and T	wins									9
In the Colony	•••			. ,		1.11				17
In each Distric		•••	•••		•••	•••	•••	•••	•••	17
	of the City, in				na ka	•••		•••	•••	
In each Subur		propo.		U Deau	.18, 000.	•••		•••	• • • •	13
	ered in the Col		•••	••••	•	ाप • ऐ	· • • • • • • • • • • • • • • • • • • •	1	•••	13
In each Ward		•	4	•••	•••	// Sisse	· /****	• ••	'•••	60
in each ward	of the City	•••	•••	•••	.***	. •••	•••	•••	•••	12
•						-5			}	
Deaths—	The second				2.7	Service of				
Quarterly Abs	tract (1883)	•••		•••		4.96	•••			• 4
* * * * * * * * * * * * * * * * * * * *	, (1874 to 1	1883)					,			10
In the Colony	•••	•••			• • •	•••			• •	17
In each Distric	t :					•••	. <b>"</b>	5.7321	•••	17,
	of the City, in		tion to	. Death	a & o	- ଏଥିବି ବ		. • • •	• 1	
In each Suburl	or the city, in ] oan District	propor	~	, 1002011	.s, <u>c</u> .c.		•••		•••	13
Infants (1874	-	•••	•••		••••	. V. Pa.	•••	•••	•••	13
	•	 7.1	'/1 T	`••• •	\	••• /		. •••	•••	11
	, New South W		with D	ıseases	and A	ges ,	•••.		•••	20
- 33	City of Sydne		-	**	"		•••	. •••	•••	29
- ,, , ,,	Suburban Dis			"	"	/		••••	•••	38
,,,,,,,,,,,,,,,,,,,,,,,,,,,,,,,,,,,,,,,	Country Distr			,,	,,			•••		47
'Females ,,	New South W	•		<b>,,</b> :	* '	***		•••		23
", "	City of Sydne	у,		"	,,	11	•••	. <b></b>		32
, ,,	Suburban Dist	tricts,		,,	,,,					41
"	Country Distr	icts,		, a ,,	•	6 11.6	• • •	•••		50
Both Sexes "	New South W	ales,		"	, "	11,7.		•	• •	26
. ,,	City of Sydne				,	•••	•••	•••		,
	Suburban Dist			"	"	••••		•••	•••	35
***	Country Distr		-	<b>"</b>	,,,	120.7	. *!*	•••	•••	44
From each caus				" .	"		•••	••••	•••	53
Monthly Morta		-	теу	,	••••′	$L \mathbf{a}^{\bullet \bullet \bullet}_{-}$	•••	•••	•••	57
At Sea, register		•••			4	••• (	•••		•••	56
		1 <b>y</b> ,	•••		• • • • نم سر	•••	•••	•••	•••	60
Mortality, Tem		***	•••	•••	•••	•••	•••	•••	•••	15
Diseases classifi		1876,	1877,	1878, 1	1879, 1	880, 188	31, 188	2, and 1	1883,	
compared)		•••			1	33.**	•,•	•••	•••	14
In each Ward o		•••	. •••	•;•	<b>`•••</b>	• • •		•••		12
Deaths from all	Ages (from 1	to 100	years	and up	wards)	,		•••		12
•				!	•	٠٠٠ <u>)</u>				
larriages—				•	-	′			.	
Quarterly Abst	ract (1889)		•					•		
	•		•••	¥ e •	•••	•••	•••	•••	•••	4
	, (1874 to 18	೦೦ <i>೦)</i>	•••	• ; • .	•••,	•••		* • • • *	·	5
In the Colony	•••	•••	•••	•••	•••	S	•••	•••	•••	17
In each District		•••	•••	•••		***	•••		· -	17
Denominations	•	′	•••	•••	· • • •	•••	•••	•••	.,.	19
	(1874 to 1883)	•••	•••	·	•••	•••	,	•••		6
<b>,</b>							~		1	60
Registration Di					• • • •	•••			• • • •	00
<b>,</b>						383)	•••	•••	•••	
Registration Di						883)	***	•••	•••	15

### APPENDIX.

#### Α.

Table showing the number of Marriages, Births, and Deaths registered in the Colony of New South Wales, during the Year ended 31st December, 1883.

	Marriages.	-	Births.			Deaths.	
·	marriages.	Males.	Females.	Total.	Males.	Females.	Total.
Sydney Suburban Districts	2,039 1,243	1,974 3,273	1,782 3,261	3,756 6,534	1,246 1,416	987 1,299	2,233 2,715
Metropolitan Country Districts	3,282 · 4,123	5,247 10,767	5,043 10,224	10,290 20,991	2,662 4,454	2,286 2,847	4,948 7,301
Total	7,405	16,014	15,267	31,281	7,116	5,133	12,249

The second of th

Table showing the number of Marriages, Births, and Deaths registered in each District of the Colony of New South Wales, during the Year ended 31st December, 1883.

	District.		Popula- tion, Census, 1881.	Mar- riages.	Total.		Births.						
					Births.	Deaths.	Including Illegitimate Births,		Illegitimate Births.		Deaths.		Excess of Births over Deaths.
						•••	М. 2	, ,F. ,	М.	F.	M.	м. Г.	
	I.—North-east	TITO AT	٠. ا					• • • •		'	* 1	•	
1.	Richmond River .		9,266	··14	·112	20	55	57		3	13	7	92
	Lismore	.,,	3,200	₹.74	ni 13681		171.	197	)	2.	.56	· 33	279
	Tweed River		)	$\binom{7}{80}$	42 307	$\begin{array}{c c} 8 \\ \cdot 72 \end{array}$	168	20 139	12	2	6 46	2 26	34 235
0.	Maclean		7,744	24	184	31	87	97	, 1º		- 20	11	153
1.	Ulmarra	• • • • • • • • • • • • • • • • • • •	)	(~16	112	12	58	54	·		9	3	100
4.	Macleay River		7700	53	246	48	123	123	3	2	r <b>2</b> 9.	19	198 26
	Bellinger River Nambucera River.	••••••	7,123	$\begin{cases} 8 \\ 3 \end{cases}$	40	14	21 20	19 20		1	9 4	5 '- 7	20
5.	Port Macquarie			7 13	83.	14	40	43		,	10	4	69
	Manning River			52	324	61	178	146	6	4	32	29	263
7	Port Stephens	· · · · · · · · · · · · · · · · · · ·	1	$\begin{pmatrix} 2\\16 \end{pmatrix}$	35	15	18	17 58	1.	1	8	· 2	99
8.	Dungog		)	( 14	100	21	54	46	1		11	10	79
9.	Clarence Town	· · · · · · · · · · · · · · · · · · ·	5,945	}, 3	37-	13	17	20		1	8	5	24
	Paterson			5	94	25	51	43	i i		12 13	13 8	69 75
11.	Raymond Terrace Maitland (East)			26	96 111	21 38	55 57	54	2	2	25	13	73
	Maitland (West)			96	284	157	142	142	6	3	87,	70	127
Į	Upper Hunter	•••	)	( 2	110		7	4	··· '		• • • • • •		11
	Minmi	::::::::::::::::::::::::::::::::::::::	\ \ \·····	$\frac{10}{14}$	65 122	33 42	<b>37</b> 59	28 63	3	2	. 19 <b>21</b>	14 21	80
13.	Morpeth		4,944	1 27	153	68		77	4	1.	41	27	85
14.	Patrick's Plains	····	7,021	51	240	70	139	101	6	5	47	23	170
I5.	Muswellbrook		)	16	80.	29		38	1		10	19	51
16	Denman		11,321	)6   12	27 120	5 35	12 58	15 62	2	4	1 16	19	22 85
17.	Murrurundi	*. *. *. *. *. *. *. * * * * * * * * *	[]	1.20	69	29		32	ĺ		18	îĭ	40
	4,3	<b>.</b>										410	
				688	3,616	985	1,860	1,756	50	35	573	412	2,631
١,	II.—North Mi	DLAND.	Up.		107		101	1 00			01	14	150
1.	Tenterfield Wellingrove		4,855	41	187 222	35		108	2	2	21 36	33	152 153
	Vegetable Creek		6,900	15	100	38		55		î	25	13"	62
	Inverell				285	49		140	5	8	28	` 21	236
4.	Armidale		1/	88	102	142		208 42	4 3	7	89	53 14	277 82
	Uralla		15,222	10	115	46		54	2		33	13	69
	Bundarra		.[)	( 17	53	5		21	1	1	3	2	48
	Total	·····		305	1,483	404	769	714	17	21	241	163	1,079
	III.—North-wi	ESTERN.					1	7					
1.	. Tamworth		. )	( 91	360	109		177	4	9	69	40	251
	Manilla	•••	13,238	4		18	36	26	-::	1	11	7	44
9	Gunnedah Nundle	•;;•••	. I X	65	277 56	93		126 28	6	9	49 12	44	184
	. Warialda		1	7 0	109	27		53		2	17	10	82
	Moree		5,490	13	88	28	47	. 41		2	20	8	60
1,	Bingera			8	64	14	1	36 27	2	:1	.7	7. 11	50 48
4	. Cassilis		13,004		. 4	5		27			3	2	480
	. Dubbo	· · · · · · · · · · · · · · · · · · ·	. )	113	450	152	245	205	7	11	103	49	298
6	. Coonabarabran Coonamble			{ 18 27.		16 45		29		2	8 28	8 17	46 71
1													

#### B-continued.

-		ĺ	Tot	al.	]	Births.					
District.	Popula- tion, Census,	Mar- riages:			Include Includ		Illegit Birt		Dea	ths:	Excess of Births over
	1881.		· Births.	Deaths.	м.	F.	м.	F.	M.	F.	Deaths.
III.—North-Western—contd. 7. Molong	6,877 7,759 3,490	$ \begin{array}{c} 24 \\ 31 \\ 13 \\ 15 \\ \\ 34 \\ 50 \end{array} $	290 174 46 100 23 117 200	53 54 11 26 5 69 61	133 89 26 50 13 68 115	157 85 20 50 10 49 85	1 7  3  2 4	6  1 2	27 32 9 17 4 39 30	26 22 2 9 1 30 31	237 120 35 74 18 48 139
Total	,	522	2,664	820	1,408	1,256	.43	52	492	328	1,845
IV.—Metropolitan.  1. City of Sydney	103,379 16,929 10,856 15,745 23,638 20,220 22,434 } 11,010	2,039 {142 27 136 171 {65 101 {91 8 51 64 {124 136 {100 27	3,756 800 190 622 853 680 598 570 72 154 181 551 755 464 44	2,233 275 81 260 424 275 291 245 29 61 77 239 288 147	1,974 420 92 327 424 344 298 282 42 78 70 282 380 211 23	1,782 380 98 295 429 336 300 288 30 76 111 269 375 253 21	240 7 17 17 16 14 11 1 2 3 12 12 12	199 10  18 14 21 10 13 1 3 3 3 11 9	1,246 149 42 124 239 135 152 125 36 40 124 143 77	987 126 39 136 185 140 139 120 14 25 37 115 145 70 8	1,523 525 109 362 429 405 307 325 43 93 104 312 467 317 21
Total		3,282	10,290	4,948	5,247	5,043	355	315	2,662	2,286	5,342
V.—EAST MIDLAND.  1. Newcastle Lambton Wallseind 2. Wollombi Millfield 3. M'Donald River 4. Brisbane Water 5. Windsor 6. Richmond 7. Penrith 8. Parramatta Central Cumberland 9. Ryde 10. Liverpool 11. Campbelltown 12. Camden 13. Picton	6,031 8,432 15,256	192	725 414 233 65 34 27 110 194 98 249 350 363 165 178 102 128 90	301 118 87 18 6 5 35 100 22 91 342 122 127 269 45	357 224 113 35 19 15 58 112 53 129 164 187 85 97 42 56 47	368 190 120 30 15 12 52 82 45 120 186 176 80 81 60 72 43	10 8 4 1  2 5 3 1 12 9 1 1 2 2	12 8 4  2 2 2 3 6 3 1 2 1 2	171 73 47 14 4 21 51 268 71 72 248 24 25 27	130 45 40 4 2 1 14 46 10 45 74 51 55 21 21 17 18	424 296 146 47 28 22 75 94 158 8 241 38  57 86
Total		686	3,525	1,775	1,793	1,732	61	48	1,181	594	1,841
VI.—WEST MIDLAND.  1. Carcoar 2. Cowra 3. Hartley 4. Bathurst East Macquarie West Macquarie 5. Sofala 6. Orange 7. Wellington 8. Tambaroora Hill End 9. Mudgee Gulgong 10. Rylstone  Total	8,673 12,828 9,472 6,034 17,977	\begin{cases} \ 42 \\ 15 \\ 58 \\ 111 \\ 27 \\ 22 \\ 6 \\ 88 \\ 33 \\ \\ \\ 82 \\ 30 \\ 17 \end{cases} \end{cases} \end{cases}	347 138 353 285 200 164 46 365 181 19 28 324 105 167	777 444 1066 163 60 511 1130 49 5 21 156 588 588	174 76 180 159 95 76 23 186 75 7 15 164 53 88	173 62- 173 126 105 88 23 179 106 12 13 160 579	6 3 5 7 4 8 3 7 5 4 52	6 4 6 3 1 5 1 7 3 7 5 3 51	40 25 60 98 31 25 2 83 33 5 11 90 35 26	37 19 46 65 29 26 9 47 16  10 66 23 32	270 94 247 122 140 113 35 235 132 14 7 168 47 109
VII.—SOUTH EASTEEN.  1. Wollongong Woonoona	7,209	{ 27 8	195 98	67 24	110	85 59	2	2	42 12	25	128 74
2. Kiama 3. Berrima Robertson 4. Shoalhaven 5. Ulladulla 6. Broulee 7. Eden 8. Bega	8,393	33 40 11 48 16 10 9 53	180 257 72 230 50 143 54 256	59 64 13 69 19 42 16 47	85 140 30 132 24 73 25 130	95 117 42 98 26 70 29 126	1  5  1	1 3   1 3 2	32 33 5 44 6 21 8	27 31 8 25 13 21 8 25	121 193 59 161 31 101 38 209
Total		255	1,535	420	788	747	12	12	225	195	1,115

\* Included in Camden:

B—continued.

		t		Ţoi	al.		Births	•				
	District.	Popula- tion, Census, 1881.	Mar- riages.	Births.	Deaths.	Inclu Illegitima		Illegit Birt	imate .	Dea	ths.	Excess of Births over Deaths.
			:			м.	F.	М.	F.	М.	F.	
2. 3. 4. 5. 6. 7. 8. 9.	VIII.—South Midland. Braidwood Cooma Bombala Goulburn Argyle Crookwell Albury Hume Gundagai Adelong Cootamundra Tumut Yass Gunning Queanbeyan Burrowa Grenfell Barmedman	6,948 10,751 17,204 5,715 9,281 6,531 6,685 7,893 5,459 4,306 25,546	27 { 54 22  104 38 21 700 21 16 41 15 40 17 34 22 21 29	154 286 163 345 65 226 316 126 124 109 167 91 225 150 127 8	61 75 67 143 85 21 99 93 34 28 42 41 57 30 78 45 32	78 151 102 176 168 41 128 155 85 57 77 59 74 42 102 74 66	76 135 61 169 177 24 98 161 81 69 47 50 93 49 123 76 61 536	5 3 12 5 1 8 1 5 6 5 2 1 2 5 4 5	2 3 8 7 1 6 4 5 2 1 3 1 1	37 50 39 80 48 14 53 56 23 17 32 24 30 14 49 29 23 	24 . 25 . 28 . 63 . 37 . 46 . 37 . 11 . 11 . 10 . 17 . 16 . 29 . 16 . 9	93 211 .96 202 260 44 127 223 132 98 82 .68 110 61 147 105 95 85
11.	Temora Young Murrumburrah	11,850	{ 41 11	255 108	94 36	131 51	124 57	4 		55 17	39 19	161 72
2. 3. 4. 5. 6. 7.	Total  IX.—South-Western. Deniliquin Jerilderie Moama Moulamein Balranald Bourke Cobar Hay Hillston Wentworth Wilcannia Milparinka Menindie Wagga Wagga Narrandera Urana	18,347	704	3,634 135 37 66 19 64 221 105 202 152 96 90 20 48 390 132 35	70 9 18 4 25 122 41 107 42 28 59 14 21 106 49 7	1,862 62 19 34 12 33 111 52 106 82 50 47 11 19 190 70 18	73 18 32 7 31 110 53 96 70 46 43 9 29 200 62 17	3 8	5   8 4 5 1  2  7 3 	45 9 8 3 17 89 25 69 28 17 42 12 14 68 26 4	25 10 1 1 8 33 16 38 14 11 17 7 38 23 3 246	2,448 65 28 48 15 39 99 64 95 110 68 31 6 27 284 83 28
	TotalGRAND TOTAL		7,405	31,281	12,249	16,014	15,267	697	615	7,116	5,133	19,124

The deaths in the districts of Merriwa and Liverpool exceed the births by 92, which will reduce the excess of births over deaths to 19,032.

\* Included in Balranald.

C.
MARRIAGES—1883.

		Sydr	ney.		Sub	urban	Distri	cts.	Cor	intry :	Distric	ets.		To	tal.	1
Denominations.	Mar-		Mark	8,	Mar-		Mark	s.	Mar-		Mark	8.	Mar-		Mark	s.
	riages.	М.	F.	Total.	riages.	M.	F:	Total.	riages.	M.	F.	Total.	riages.	M.	F.	Total.
Church of England	833	26	46	72	452	15	17	32	1,664	125	118	243	2,949	166	181	347
Roman Catholic	351	13	28	41	200	14	16	30	863	72	75	147	1,414	99	119	218
Presbyterian		6	9	15	136	1	6	7	589	33	41	74	950	40	56	-96
Wesleyan	79	7	4	11	137	3	1	4	496	18	27	.45	712	28	32	60
Primitive Methodist	12	i		1	39	2	1	3	106	3	4	7	157	.6	5	11
Congregational	359	25	29	54	137	2	5	7	69	5	3	8	565	32	37	69
Baptist			1	1	16				48	1	3	4	101	1	4	5
Hebrew	22	1 ,		.,.					2			•••	24			•••
German Evangelical	1				1			• • • • • • • • • • • • • • • • • • • •	8	1		1	10	1	•••	1
Christians				•••	8			•••				•••	9	•••.		•••
Unitarians	3		•••		2				,		•••	1,11	5			•••
Friends			,		•••					•••		***	1 .1	•••	• • • •	
Salvation Army	3				· · · ·		1	•••		•••	***		.3		•••	
Bible Christians			•••	•••			l :··		2				12 12	2	] … [	'''2
Independent (uncon- nected).		:":							12	2		2		Z		
Anglo-Israelite					,				. 2				2		1	•••
Free Church of England		<b></b>	,						3	1 .,.	1		3			
Registrars' Offices	112	3	5	.8	115	8	8	16	259	33	37	70	486	44	50	94
,	2,039	81	122	203	1,243	45	54	99	4,123	293	308	601	7,405	419	484	908

D 1.

Deaths from all causes, of Males, at different ages, registered in New South Wales, from 1st January to 31st December, 1883.

CAUSES OF DEATH.	Under 1 year.	1 to 2 years.	2 to 3 years.	3 to 4 years.	4 to 5 years.	5 to 10 years.	10 to 15 years.	15 to 20 years.	20 to 25 years.	25 to 30 years.	30 to 35 years.	35 to 40 years.	40 to 45 years.	45 to 50 years.	50 to 55 years.	55 to 60 years.	60 to 65 years.	65 to 70 years.	70 to 75 years.	75 years and upwards.	Ages not specified.	Total.
CLASS I.—ORDER, 1. 1. Small-pox																						
1a. Chicken-pox         2. Measles         3. Scarlatina         3a. Diphtheria         4. Quinsy         5. Croup         6. Whooping-cough	1 12 1 7 2 26 20	5 8 8 4 23 3	 3 24 2 31 3	2 4 19 2 17	1 3 13  18	2 4 21 1 21	 1 8 1 1	2 		 1 	1  2 		 1 2		  1	 1 	1	  1	1 	:::::::::::::::::::::::::::::::::::::::		1 25 24 109 16 140 26
7. Typhus (and Infantile Fever) 8. Erysipelas 9. Metria 10. Carbuncle 11. Influenza	9 10  10	6	5 : : : :	<b>4</b>	1	12   2	16   2	23	30	25 ···· 	23	9   2	9   1	5 2 	11  	2  	2 1  1 1	4.   2 2	2	3 2  2	2  1 	201 17  2 23
12. Dysentery 13. Diarrhœa 14. Cholera 15. Ague 16. Remittent Fever 17. Rheumatism 18. Pyæmia	19 206 26  1 	7 63 9 	3 6 1 	2 1 		2 3 1  3 1	 1  1 2 1	1 2 1 	1  2 3	1  1  2	1 1   4 1	1 3  1 3	1 5 3  1 2	5 5  6 1	4 3 2  3	2 6 1  2	4 5 1  1	12 1  1 	1 8 1 	3 9  	1   1	58 341 49  7 35 8
	351	137	81	51	36	76	34	32	36	31	33	19	26	24	21	14	17	23	13	19	5	1,082
OBDER 2.  1. Syphilis			:::					:::::::::::::::::::::::::::::::::::::::			1 1 		" 1 …		2 	: :::		1 1 	: : :		 	17 3 
1	13										2		1		2			2				20
ORDER 3.  1. Privation	30 3		 				 	••• •••	1 	1  1		  1	3  	1  	1   3	3  1	6 	3  	1  1	1 	4	25 30 4
b. Intemperance									i		 6	12 ——	7	5 	10	- 4 	3	_1		2	3	. 54
	33								2	<del>3</del>	6	13	11 ——	7	14	8	9		2	3	7	123
ORDER 4.  1. Thrush	18	1	1 2 	:::	 	 1 1	 "i	 2			 1	:::	 1	 1	1	::	 	•••	:: :	  	···	20 3 8
Total, Class I	18 415	1	3 	 51	36	78	1 	2 34	38	34	42	32	$\frac{1}{39}$	32	1 	22	26	30	 15	22	12	$\frac{31}{1,256}$
Loui, Olass I										<del></del> -									10			
CLASS II.—ORDER 1. 1. Gout	 3  2 	3 1 	 2 1  	 1   		 1 2 1 	 3 1 1 	 1  	 3  1 	 1 3 1 	 4    2	 5 6 1 	1 4 7 1 	 5 13 1 	 6 16 3 	1 7 12 	 14 22 2   3	 7 16 1  3	 5 13  	 7 10  	 2 1  	2 84 124 15  1 24
	5	6	3	2		5	7	1	4	5	6	14	13	19	30	23	41	27	18	18	3	250
ORDER 2.  1. Scrofula	58 17  16	1 35 8  6 	.:. 4 3 .:. 1 .:. 8	 2   	  2 1	1  5  	1  1  2 4	30 1	 56  1	80 1 	2  70  1	67	1  71   72	1  43 2  2 	34 	 24  2	11	 10  	 4  	1  1  1	 5 1 	14 99 540 4 25 11
Total, Class II		56	11	$-\frac{z}{4}$	3	11	11	32	61	86	79	81	85	67	64	49	52	37	22	$\frac{3}{21}$	9	943
	1	l . *					l			1		•••		l "		1	. <u>-</u>	<u> </u>	l	 		

# .D 1—continued.

CAMSES OF DEATH.	<del></del>	
Cass III.—Order 1.    Company   Comp	ed	
Class III.   Capper	Ages not specified	}
Class III.   Capper	l å	] .
Class III.—Orders 1.  2	1 8	
CLAST III.—CREADER 1.  4. 22 6 4 4 8 6 4 2 2 2 2 2 2 1 1 2 2 1 1 1 1 1	ă l	-;
Cass III.—Oranga 1. 1. Cepladutis	ě	Total.
1. Oppshisis	J.₹ I.	Į E
1. Oppshisis	1 1	1
1. Oppshisis	1	İ
1. Oppshisis		
2. Apoplexy 10 3 2 1 1 1 6 3 7 8 9 9 16 21 12 10 10 10 6 16 1 means 1 1 1 1 1 2 5 5 8 16 10 7 18 15 10 10 10 6 1 means 1 1 1 1 1 2 5 6 2 8 16 10 7 18 15 11 10 10 10 10 6 1 means 2 1 1 1 1 2 1 2 6 2 8 16 10 10 3 11 1 2 10 10 10 10 10 10 10 10 10 10 10 10 10		7:7.4
3. Periodysis		114
4. Imanity	6	135
6. Ceplery 1 1 2 3 3 3 1 1 3 2 5 5 1 1 4 6 2 4 6 8 3 2 1 1 4 1 2 5 6 1 1 3 5 1 1 8 1 1 5 8 1 1 1 5 8 1 1 1 5 8 1 1 1 1		104
5. Chores 6. Epilepyn 1	J L	. 23
6. Epicipey 1	·	
7. Convisions 316 S8 138	] [	45
8. Brain Disease, &c. 10 1 3 1 5 3 4 7 8 8 7 7 6 10 10 0 3 12 8 5 5 3 3 4 6 7 8 8 7 7 6 10 10 0 3 12 8 5 5 8 3 4 6 3 4 3 1 8 1 8 1 8 1 8 1 8 1 8 1 8 1 8 1 8 1	i	390
SS2 84 22 4 9 19 11 9 16 26 22 28 33 88 88 84 40 44 31 43 43	· 1	118
Order   Company   Compan	•••	110
Order   Company   Compan		
1. Perivarditis	7	929
1. Pericarditis	<del></del>  -	·
1. Perivarditis	1 1	;
1. Perivarditis	1" k	ŀ
2. Aneurism 2	ł 1	15
3. Heart Disease, &c. 11,,,, 1 4 8 7 13 10 18 80 88 35 32 39 47 45 28 16  CROWN 3,,,,,,,	F [	32
13       2   4   9   9   13   12   21   85   65   40   83   44   51   51   82   16     Lagragitia   3   4   43   10   10   5   12     3   2   2   4   5   8   10   11   12   15   50   25     3. Pleurisy   2   2   4   5   8   10   11   12   15   50   25     4. Pneumonia   64   29   11   4   8   8   5   11   18   25   17   80   28   30   25   12   13   12   15     4. Congestion of the Lagragitia   1   1   1   1   1   2   2   1   1   1	2	
Cade   State   Cade	F 4	384
Cade   State   Cade	- <u></u> - -	
1. Layragitis	2	431
1. Laryragitis		1
1. Layragitis	[	£
1. Layragitis	1 1	ľ
2. Brownehitis	1 1	13
3. Pleurisy 64. Penumonia 64. 29 11 1 45 8 8 5 11 18 5 11 18 25 17 30 28 30 25 12 12 13 13 28 44. Congestion of the Loung-pulmonary 26, 9 1 1,, 22 12, 1, 2, 2, 2, 1, 2, 2, 2, 1	2	344
44. Congestion of the decision of the Laurgs, pulmonary 26, 9 1 1, 2, 12, 1 2, 13, 12, 8 4 40. Congestion of the Laurgs, pulmonary 26, 9 1 1, 2, 12, 1 2, 1 3, 12, 13, 14, 1 3, 3, 3, 1 1, 1 3, 1 3, 2 4, 4 6. Lung Disease, &c 3 1 1 1 1 1 1 1 1 2, 3, 3, 3 4, 5 4, 4 4, 2 4, 4 2, 4 4, 6 6. Lung Disease, &c 3 1 1 1 1 1 1 1 1 2 2 2 2 1 1 1 2 1 2		
44. Congestion of the Louisian Series of the Louisian Series of the Louisian Series of Lines S	1 8	31
Lougs, pulmonary 266 99 1 22 12 1 1 2 1 3 3 1 1 1 3 2 4 4 6 6. Lung Disease, &c 3 1 1 1 1 1 1 1 1 2 3 3 4 5 4 4 4 2 4 4 2 4 4 6 6. Lung Disease, &c 3 1 1 1 1 1 1 1 2 2 2 2 1 1 1 2 1 2	8	378
5. Asthma 6. Lung Disease, &c.  3 1 1 1 1 1  1 1 2 2 3 3 3 4 4 4 4 2 4  233 82 23 16 20 24 6 15 24 42 27 45 42 49 46 32 44 36 40 40  OBDER 4.  1. Gastritis  43 5 3 4 5 3 4 8 10 5 5 3 2 2 1 3 2 2 1 3 2 2 1 1 2 2 2  3. Peritoniis  65 21 3 4  3 8 3 3 2 3 1 3 5 3 1 2 3 2 2 1 1 2 2 2  4. Astles  5 6 1  6 1  6 1  7 7  8 1 missusception  5 2 2 2 1 1 2 1 2 1 2 1 2 2  10. Fistula Bease, &c.  11. Fistula Bease, &c.  12. Pancrea Disease, &c.  13. Hepatitis  5  14. Augustis  5  15. Augustis  16. C  17. Augustis  18. Augustis  19. Spring Disease, &c.  11. Augustis  11. Spring Disease, &c.  12. Augustis  13. Augustis  14. Augustis  15. Augustis  16. C  17. Augustis  18. Augustis  19. Augustis  19. Augustis  10. Augustis  10. Augustis  10. Augustis  10. Augustis  11. Augustis  11. Augustis  12. Augustis  13. Augustis  14. Augustis  15. Augustis  16. Augustis  17. Augustis  18. Augustis  19. Augustis  10. Augus	_ i	1
5. Asthma 6. Lung Disease, &c.  3 1 1 1 1 1  1 1 2 2 3 3 3 4 4 4 4 2 4  233 82 23 16 20 24 6 15 24 42 27 45 42 49 46 32 44 36 40 40  OBDER 4.  1. Gastritis  43 5 3 4 5 3 4 8 10 5 5 3 2 2 1 3 2 2 1 3 2 2 1 1 2 2 2  3. Peritoniis  65 21 3 4  3 8 3 3 2 3 1 3 5 3 1 2 3 2 2 1 1 2 2 2  4. Astles  5 6 1  6 1  6 1  7 7  8 1 missusception  5 2 2 2 1 1 2 1 2 1 2 1 2 2  10. Fistula Bease, &c.  11. Fistula Bease, &c.  12. Pancrea Disease, &c.  13. Hepatitis  5  14. Augustis  5  15. Augustis  16. C  17. Augustis  18. Augustis  19. Spring Disease, &c.  11. Augustis  11. Spring Disease, &c.  12. Augustis  13. Augustis  14. Augustis  15. Augustis  16. C  17. Augustis  18. Augustis  19. Augustis  19. Augustis  10. Augustis  10. Augustis  10. Augustis  10. Augustis  11. Augustis  11. Augustis  12. Augustis  13. Augustis  14. Augustis  15. Augustis  16. Augustis  17. Augustis  18. Augustis  19. Augustis  10. Augus	1 1	68
6. Lung Disease, &c. 3 1 1 1 1 2 2 2 2 1 1 2 1 2 2 1 2  233 62 23 16 20 24 6 15 24 42 27 45 42 40 46 32 44, 36, 40 40  Gastritis 43 5 1 1 1 1 1 1 2 7 2 2 1  2. Entertris 65 21 3 4 3 3 4 8 10 5 5 5 3 2 2 1 3 5 4 4  3. Peritonitis 6 1 3 3 3 3 2 3 1 3 5 3 1 2 3 2 2 1  5. Ulceration of Intestines	1 1	39
233   82   23   16   20   24   6   15   24   42   27   45   42   40   46   32   44   36   40   40		25
Olimet   4		
Olimet   4	12	898
1.   Castritis   43   5   5   1   1   1   1   1   1   1   2   7   7   2   2   1   1   3   2   2   1   1   3   3   4   3   3   4   3   3   3   4   3   5   3   2   2   1   3   5   4   4   4   3   4   4   4   4   5   5   5   5   5   2   2   1   3   5   5   4   4   4   4   5   5   5   5	""	
1.   Castritis   43   5   5   1   1   1   1   1   1   1   2   7   7   2   2   1   1   3   2   2   1   1   3   3   4   3   3   4   3   3   3   4   3   5   3   2   2   1   3   5   4   4   4   3   4   4   4   4   5   5   5   5   5   2   2   1   3   5   5   4   4   4   4   5   5   5   5	[	
1.   Castritis   43   5   5   1   1   1   1   1   1   1   2   7   7   2   2   1   1   3   2   2   1   1   3   3   4   3   3   4   3   3   3   4   3   5   3   2   2   1   3   5   4   4   4   3   4   4   4   4   5   5   5   5   5   2   2   1   3   5   5   4   4   4   4   5   5   5   5	∯ I	1 :
2. Enteritis		1
2. Enteritis	1.1	68
3. Peritonitis 6 1	1 1	156
-4. Ascites 5. Ulceration of Intestines 1.	$\lfloor \tilde{1} \rfloor$	45
5. Ulceration of Intestines 6. Hermia 7. Ileus 5. S. 2 2 2 2 1 2 1 2 1 2 1 2 2 1 2 1 2 1 2 1	1 ~	8
6. Hernia 1 1	1	. 4
7. Lius	1 1	
8. Intussusception 5   Sheet of Litestines	ļ l	9
9. Stricture of Intestines   1. Stomach Disease, &c.   6	···	19
9. Stricture of Intestines   1. Stomach Disease, &c.   6	[]	6
10. Fistula		
11. Stomach Disease, &c.   1	1 1	2
12   Pancreas Disease, &c.   13   Hepatitis   5	1 1	14
13. Hepatitis		
14. Jaundice		33
16. Spleen Disease, &c		20
16. Spleen Disease, &c	1 1	
Nephritis	.  …	79
ORDER 5.   1. Nephritis		2
ORDER 5.  1. Nephritis	-[	-
ORDER 5.  1. Nephritis	4	` 465
ORDER 5.  1. Nephritis	-[]	-l
ORDER 5.   1. Nephritis	[ ]	1
1. Nephritis	F - [	
2. Ischuria		15
3. Nephria		1 2
4. Diabetes	E 1	58
5. Stone 6. Cystitis 7. Kidney Disease, &c. 1		15
6. Cystitis 7. Kidney Disease, &c. 1k 1		
7. Kidney Disease, &c 1:		16
ORDER 7. 1. Arthritis 1a. Ostitis, Periostitis, &c. 2. Joint Disease, &c.  ORDER 8. 1. Phlegmon 2. Ulcer 3. Skin Disease, &c.  8 1  Total, Class III  784 194 49 25 37 60 39 49 74 101 88 132 166 160 168 146 176 175 132 107	•••	16
Order 8.  1. Phlegmon 2. Ulcer 3. Skin Disease, &c.  8 1  Total, Class III.  784 194 49 25 37 60 39 49 74 101 88 132 166 160 168 146 176 175 132 107		30
Order 8.  1. Phlegmon 2. Ulcer 3. Skin Disease, &c.  8 1  Total, Class III.  784 194 49 25 37 60 39 49 74 101 88 132 166 160 168 146 176 175 132 107	-	·
ORDER 7.  1. Arthritis		142
ORDER 7. 1. Arthritis	-	-
ORDER 7.  1. Arthritis  1a. Ostitis, Periostitis, &c.  2. Joint Disease, &c.  1 1 2 2  1 2 2  1 2 2  1 3  ORDER 8.  1. Phlegmon  2. Ulcer  3. Skin Disease, &c.  8 1  1  Total, Class III  784 194 49 25 37 60 39 49 74 101 88 132 166 160 168 146 176 175 132 107	1. 1	1
1. Arthritis	平 🕆	1
1a. Ostitis, Periostitis, &c.	1 1	Ι 6
2. Joint Disease, &c		1
2. Joint Disease, &c		···.
ORDER 8.  1. Phlegmon  2. Ulcer  3. Skin Disease, &c.  8 1		2
ORDER 8.  1. Phlegmon  2. Ulcer  3. Skin Disease, &c.  8 1		1
ORDER 8. 1. Phlegmon 2. Ulcer		} 8
ORDER 8.  1. Phlegmon 2. Ulcer 3. Skin Disease, &c.  8	أججا	-1
ORDER 8.  1. Phlegmon  2. Ulcer  3. Skin Disease, &c.  8 1 1		1
1. Phlegmon	12.1	1 '
2. Ulcer		1
3. Skin Disease, &c, 8 1 1	1	
Total, Class III		
Total, Class III	1	10
Total, Class III	-	
Total, Class III		14
	-	-
	25	2,887
The state of the s	4	1.
First the second	<del></del>	

#### D 1-continued.

CAUSES OF DEATH	Under 1 year.	1 to 2 years.	2 to 3 years.	3 to 4 years.	4 to 5 years.	5 to 10 years.	10 to 15 years.	15 to 20 years.	20 to 25 years.	25 to 30 years.	30 to 35 years.	35 to 40 years.	40 to 45 years.	45 to 50 years.	50 to 55 years.	55 to 60 years.	60 to 65 years.	65 to 70 years.	70 to 75 years.	75 years and upwards.	Ages not specified.	Total.
CLASS IV.—ORDER 1. 1. Premature Birth 2. Cyanosis 3. Spina Bifida 4. Other Malformations. 5. Teething		  55			1																	177 13 2 16 128
Order 3. 1. Old Age			•••													1	64	49	118	326	8	336 566
ORDER 4. 1. Atrophy and Debility. Total, Class IV		48	2								•••					1	64	49		326		416
CLASS V—ORDER 1. ACCIDENT OF NEGLIGENOE.  1. Fracture & Contusions 2. Wounds { a. Gunshot b. Cuts 3. Burns and Scalds 3a. Sunstroke 4. Poison 4a. Bite of Snakeor Insect 5. Drowning 6. Suffocation 7. Otherwise	1  5   2 10	2  8 1 1  6 2 	7 1 1 8 17	3  5  3 	1  1  	11 1  3 2  23 1	10 7  1  12  30	15 2,  2 2  6 	36 1 1 2 1  12 1 2	32 3 1 2  3 1 21  63	22 4  2 1  15  2	24  1  10  3	21  3  2  11 	25 1  2 5  8 3 	23 1 1  13 1  43	13 1   6  20	10 1 2 1 3 2 1 1	7  1 1 2  2  2	3 1 1  1 1  2  1	5  1  2 1 2	8 1   4 2	272 24 11 38 16 30 3 168 21 11
ORDER 2. VIOLENT DEATHS IN BATTLE 1. Gunshot Wounds 2. Sword and Bayonet Wounds 3. Otherwise																						
ORDEE 3.—HOMICIDE. 1. Murder	1 3 4	•••						 1		1	1	1  1		1	1							. 4 . 6
ORDER 4.—SUICIDE.  1. Wounds { Gunshot Cut, Stab, &c &c }  2. Poison 3. Drowning 4. Hanging					•••				 1  3	5 	3  1 1	1 5 	  5	1 1 1	1  2	1	1	1		1 2	1 	12 10 5 2; 14
5. Otherwise			   						5	6	1	8	6	3	4	3	3	1		4	1	51
Violent Deaths, not classed (Open verdicts — Found drowned, &c.							1	1	1	2			1		3	1	1		1		1	13
Sudden Deaths (cause unascertained)					2		31		63	73		49	44	48		24	25					
Causes not specified or ill- defined		1 512	163	94	80	$\frac{2}{195}$	118	 144	 236	2 296	1 264	 294	4 338	3 310	.3 327	1 243	343	307	298	1 493	92	7,116

D 2.
DEATHS from all causes of Females, at different ages, registered in New South Wales, from 1st January to 31st December. 1883.

							Slst.	Dece	embe	r, 18	383.			· ·			. •		,			
CAUSES OF DEATH.	Under 1 year.	1 to 2 years.	2 to 3 years.	3 to 4 years.	4 to 5 years.	5 to 10 years.	10 to 15 years.	15 to 20 years.	20 to 25 years.	25 to 30 years.	30 to 35 years.	35 to 40 years.	40 to 45 years.	45 to 50 years.	50 to 55 years.	55 to 60 years.	60 to 65 years.	65 to 70 years.	. 70 to 75 years.	75 years and upwards.	Ages not specified.	Total.
CLASS 1.—ORDER 1. 1. Small-pox 1a. Chicken-pox 2. Measles 3. Scarlatina 3a. Diphtheria 4. Quinsy 5. Croup 6. Whooping-cough	2 7	 6 2 9, 1 17 7	 4 3 16  13 2	 9 16 1 13	 2 19  18 1	 2 5 40 1 13	 2  12  2 	  3 	 1 	 i i 		 1  	 1 			 ::: ::: :::		:::::::::::::::::::::::::::::::::::::::		  1		2 22 22 22 126 5 89 26
7. Typhus (and Infantile Fever)	12 15 202 16 	6 1  1 8 82 8  1 	7 1  1 5 3  1 	3   2 2 1 1 	5   1   2	17  1 1 1  2 1	18   1  5	34  1  1   1 	26 1 3  1  1 2 1	20 1 1  1  1  1 4	12 2    1 2	6  1  2 2 1  3 1	8 1 2  1 1  1 2	4   6 1 	10 1  1 1 6  	6 2  2 4  2 2	1  1 1 	3 24 6	 4. 4.	1 2   1 3 1 	3  1   	196 19 11  17 42 329 31 1 5 24 13
	309	149	56	48	48	84	40	42	36	31	17	17	17	12	20	18	- 4	11	8	9	<b>4</b>	980
ORDER 2. 1. Syphilis	6		1   1					.:. .:.	1			1	1   1	1					•••			11   11
ORDER 3.  1. Privation	 18 1		•••		•••	1  2	1 							2 2			. 1.  4.				1	5 18 3
• •	19					3	1	<u> </u>	 	4	4	5	2	5	3	3	5			1	1	56
ORDER 4. 1. Thrush	16  16 350	1  1 150	   57	  48	1  1 49	87		42	 1 1 38	35		23	1 21		23			11		  10	5	17 1 2 20 1067
CLASS II.—ORDER 1. 1. Gout	4 2		 1  	1 1  1  3	1  1  2	2   1	1   	1 	 2  1  3	1  2  3	3  3  6	 2 6 . 3 	 5 . 7  1 	 8 13 2  1	20 3 	7 12 4  1 24	1 7 13 1 1 22	6 11 1 	3 4   1 8	3 4 1 		1 59 91 25 1 2 9
ORDER 2.  1. Scrofula	52 12  18	31 8  5 1	1 3  1 	3	1 1 2 	10	1  13  2	28 1	2 61 	69	52	1  41 1  2	36  1 -37	1  22 1 	12	14	9	2  1	1 4	1	: : 5	10 90 401 3 24 9
Total, Class II		45	6	6	6	13	16 17	30	66	70 76	58	45 · 56	50	48	40	38	10 32	21	13	9	5	725
		J	1	l .	ł.	<u> </u>	L.,	<b>.</b> .	١		ţ	l	}	1	İ	1	1	l	1	1,		ا, ا

#### D 2—continued.

CAUSES OF DEATH.	Under 1 year.	1 to 2 years.	2 to 3 years.	3 to 4 years.	4 to 5 years.	5 to 10 years.	10 to 15 years.	15 to 20 years.	20 to 25 years.	25 to 30 years.	30 to 35 years.	35 to 40 years.	40 to 45 years.	45 to 50 years.	50 to 55 years.	55 to 60 years.	60 to 65 years.	65 to 70 years.	70 to 75 years.	75 years and upwards.	Ages not specified.	Total.
CLASS III.—ORDER 1.  1. Cephalitis	39 8  1 220 5	22 2   65 	5    11 3	6  1  1 2 	2   1 2 1	6 1 1  4  2	6 .: 2 .: : 2 .: 5	 3 1  7  1	4 4 2  5  3	3 3 1 1  3  2	 1 2 1  2  3	1 8 2 3  4  3	1 11 1  4  5	1 11 4 3  5  4	7 2 3 6	1 8 7  2  3	 11 7 1  2  5	1 7 8   1 17	7 1 1 3	 8 8   2 18	1  1   1	99 100 51 10  47 300 58 665
ORDER 2. 1. Pericarditis	 10 10			: : : :	9 : : :   :	1  7 8	2 : 3	;; 8 8	1 1 13 14	 11 11	1 10 10	 18 18	1  19 20	:: 9	1 13 14	 2 16 18	27 27	 12	1 6	 16 16		8 2 199 209
ORDER 3.  1. Laryngitis 2. Bronchitis 3. Pleurisy 4. Pneumonia 4a. Congestion of the Lungs, pulmonary 5. Asthma 6. Lung Disease, &c	2 89  40 16 4 2	4 46  38 5 1	1 15  11 3 	3 6 .: 5 .: .:	 6  2 	5 12  12 1 	 1 1 2 	 4 1 8 1 1	 2 2 17 1 	 2 15 2 1	 1 20 3 	 6 2 17 2 	 2 2 10  2	 5 1 6 1	4 5 3 1	 6  5	24 2 3 1 2 2	 21 2 7 1 1	8 3 7	 18  6 2	 1 . 3	15 276 20 239 53 19 8
ORDER 4.  1. Gastritis	61 6 1 1	94 21 16 	2 5 1 	19	8	30 3 3 1 	9 1 2 2 	1 1 1 3 . 2 1	22 . 3 . 5 . 2 . 1 	20 7 9 1 1	25 1 3 8 :	27 2 2 2 1 	2 2 2  .1 	3 5 2 2 	3 2 2 2 	1 2 2 1	1 3 2 	2 1 1 	23  4  	26  2 1 1 	6  	100 137 42 12 5 6
7. Ileus 8. Intussusception 9. Stricture of Intestines 10. Fistula 11. Stomach Disease, &c. 12. Pancreas Disease, &c. 13. Hepatitis 14. Jaundice 15. Liver Disease, &c. 16. Spleen Disease, &c.	2 1  3  7	1    1	2 ···· ··· ··· ··· ··· ··· ··· ··· ···	1 1 1		" " " " " " " " " " " " " " " " " " "		   	1 1 2 1	 2  3	1   1  6	   1 10	1  1  2	 1  5 1 5	1   5  6	1  2  6	2  1  2  1  4		1  2  1 	  1 		12 4 1  15  21 12 53 1
ORDER 5. 1. Nephritis		40	11 1	8		1	6 	20  1	16 2  2		20 2 1 1	 12	1 1  6	24 1  2	22	13 2  3			10	5 		12 1 1 43
4. Diabetes 5. Stone 6. Cystitis 7. Kidney Disease, &c	   1		1 3			1	1	  1	2   6	   5	  1 5	 1 13	1   8	1 4	  1	2  1 1 9	 1 3	1  1 5	2   5	  		8 1 1 7 7
ORDER 6. 1. Ovarian Dropsy 2. Uterus Disease, &c									1 3		2	1				1					-"i - 1	3 8 11
ORDER 7.  1. Arthritis:				1   1					 2 2								1		 1 1	 1 1		2  4 6
ORDER 8.  1. Phelgmon									 1		 1 1				1  1	 2  2		•••				 3 7
TOTAL, CLASS III	574	224	64	38	14	61	37	57	83	72	73	99	85	79	69	76	108	77	58	67	10	2,025

# D 2—continued.

1		1			,				· · · ·	nuec	· ·			•								
CAUSES OF DEATH.	Under 1 year.	1 to 2 years.	2 to 3 years.	3 to 4 years.	4 to 5 years.	5 to 10 years.	10 to 15 years.	15 to 20 years.	20 to 25 years.	25 to 30 years.	30 to 35 years.	35 to 40 years.	40 to 45 years.	45 to 50 years.	50 to 55 years.	55 to 60 years.	60 to 65 years.	65 to 70 years.	70 to 75 years.	75 years and upwards.	Ages not specified.	Total.
CLASS IV.—ORDER 1. 1. Premature Birth 2. Cyanosis 3. Spina Bifida 4. Other Malformations 5. Teething	. 3	  49				•••																138 3 3 12 119
	226	49								••••											•••	275
ORDER 2. 1. Paramenia								 1	1 17	25	 16	 21	 16	· <sub>2</sub>				•••			 5	1 103
	•••							1	18	25	16	21	16	2					•••.		. 5	104
ORDER 3.	•••			•••1												1	46	28	68	157	2	302
ORDER 4.  1. Atrophy and Debility		55	6			···							 		 		•••				•••	416
Total, Class IV	581	104	6			•••		1	18	25	16	21	16	2		1	46	28	68	157	7	1097
CLASS V.—ORDER 1.—  ACCIDENT OR NEGLIGENCE.  1. Fractures & Contusions  2. Wounds $\begin{cases} \alpha \text{ Gunshot.} \\ b \text{ Cuts.} \end{cases}$ 3. Burns and Scalds  4. Poison  4a. Bite of Snake or Insect  5. Drowning  6. Suffocation  7. Otherwise	 3 	2  7  2  5 2	1  3 1 1  4 1	2  6  1  5	3  	5  3 2 1  6 1	1  4   7 	3  5 	3  3 1 2  4 	1 2 1 1 1 2 	5  1  1 	1		6 1 1	1   1 1	 1  	1  1  1 	 1  3 	1	1  2  1 	 2   1 	38 1 3 47 5 14 1 45 14 1
-	19	18	11	14	4	18	12	12	14	8	. 8	2	•••	8	3	2	3	4	1	5	3	169
ORDRE 2.—VIOLENT DEATHS IN BATTLE. 1. Gunshot Wounds 2. Sword and Bayonet Wounds				•••												::	•••			•••	•••	
					•••					<u>  ::-</u>								<u></u>				
ORDER 3.—HOMICIDE.  1. Murder 2. Manslaughter	3	•••							"i 1		···	1 	···	1	"i 1					••	•••	5 2 7
ORDER 4.—SUICIDE.  1. Wounds {Gunshot Cut,Stab,&c 2. Poison				•••								 1 		:::	  1							 1  1
		<del></del>	—					—		<u> </u> -	<del></del>	2	<u> </u>		1		<del> </del>		<u> </u>			3
Order 5.—Execution.		•••			···			:	···	<u> </u>				::			•••				···	
Violent Deaths (not classed) Open Verdicts—Found Drowned, &c	1								1			•••	•••			]	•••			, <u>.</u>		2
Total, Class V	23	18	11	14	4	18	12	12	16	8	8	5		9	5	2	3	4	1	5	3	181
Causes not specified or ill- defined	3		1			2			2	5	···		2	3	2	i i	1		1		16	38
GRAND TOTAL	1621	541	145	106	73	181	107	142	223	221	176	204	174	159	139	138	199	141	149	248	46	5133
														,								

D 3.

DEATHS from all causes, of Both Sexes, at different ages, registered in New South Wales, from 1st January, to 31st December, 1883.

			1		,						1009		1									
CAUSES OF DEATH.	Under 1 year.	1 to 2 years.	2 to 3 years.	3 to 4 years.	4 to 5 years.	5 to 10 years.	10 to 15 years.	15 to 20 years.	20 to 25 years.	25 to 30 years.	30 to 35 years.	35 to 40 years.	40 to 45 years.	45 to 50 years.	50 to 55 years.	55 to 60 years.	60 to 65 years.	65 to 70' years.	70 to 76 years.	75 years and upwards.	Ages not specified	Total.
CLASS I.—ORDER 1.  1. Small-pox 1a. Chicken-pox 2. Measles 3. Scarlatina 3a. Diphtheria 4. Quinsy 5. Croup 6. Whooping-cough 7. Typhus (and Infantile Fever) 8. Erysipelas 9. Metria 10. Carbuncle 11. Influenza 12. Dysentery 13. Diarrhœa 14. Cholera 15. Ague 16. Remittent Fever 17. Rheumatism 18. Pyæmia	3 19 1 16 3 39 36	11 10 17 5 40 10 12 1 2 15 145 17 1	6 6 6 40 2 44 5 12 1 4 11 4 1 1 1	2 13 35 3 30 7 2 4 2 1			2 1 20 1 3 344 2 1 1 1 1 7 1	5 1 1 1 1 3 1 2 3		45 1 1 1 1 2 6	35 2 35 2 1 1 1 5	1 15 23 51 166	 2 2  17 1 2 6 3  2 4	         			  1  3 1  5 6 1 	    7   2 4 18 1  			    5  1 1 	347 46 235 21 229 52 397 36 11 2 40 100 670 80 1 12 59 21
ORDER 2.  1. Syphilis	19		137 1	99			74  		72 - 1 		1 1 	1	1 1 	1  	2 			1 1 			9	28 3 
ORDER 3. 1. Privation	 48 4					1 2	1		1 	1  1 2			3 	3  3	1  3	3	7 	3  1	1	1	4	31 30 48 7 13
b. Intemperance           ORDER 4.           1. Thrush           2. Worms, &c.	52 34	2	1 2	::	 ii	3	1	:::	1 2 	3 7 	10	17 18	13	6 12 	17	7 11 	7 14 	5		3 4 	8	81 179 37 4
2a. Hydatid	765	 2 288	3 141 —	99	85	1 2 165	1 1 76	2 2 76	1 76	69	1 1 63	55	$\begin{array}{c} 2 \\ \hline 2 \\ \hline 60 \\ \hline \end{array}$	1 50	1 64	43	35	41	23	32	17	10 -51 2,323
CLASS II.—ORDER 1. 1. Gout 2. Dropsy 3. Cancer 3a. Tumour 3b. Polypus 4. Noma 5. Mortification	4.	3 ···1 ··· 1 1	2 1 1 	2 1 1	 1  1 	3 2 1  2 8	 1 1  2	1  1  	5 2 7	2 3 3  3	3 : 2 12	7 12 4  2 25	1 9 14 1 1 	13 26 3  1	10 36 6  5	1 14 24 4  4	1 21 35 2  4 -63	 13 27 2  3	8 17  1 26	10 14 1  1 26	 2 1   	3 143 215 40 1 3 33
ORDER 2.  1. Scrofula 2. Tabes Mesenterica 3. Phthisis 3x. Homoptysis 4. Hydrocephalus 4a. Abscess	7 110 29  34	1 66 16  11 1	1 7.3 2	: 5 :: :: ::	1 1 2  2 1	1  15 	2  14  4	 58 1 	2  117  1	 149 1 	2  122  1	1  108 1  2	1 107	2  65 3  2	46	 38  2	1  20 	 12  1	1  8 	1  2  1	 10 1 	24 189 941 7 49 20
Total, Class II	192	95 101	13 17	10	7 9.	16 24	28		120	151 162	125 137		135	$\frac{72}{115}$	47 104	87	84	13 58	9 35	30	14	1,668

D 3—continued.

American A Committee Committee	· -2 -5 -3		1 1 2 33	<del></del>	ĭ · 1	-0Y		······· 7			1	******	- :/-	er 25 5	. Academ		<del>c satisfy</del>	40.24	27-	-	1 - 1 - 1	
CAUSES OF DEATH.	Under 1 year.	1 to 2 years.	2 to 3 years.	3 to 4 years.	4 to 5 years.	5 to 10 years.	10 to 15 years.	15 to 20 years.	20 to 25 years.	'25 to 30 years.	30 to 35 years.	35 to 40 years.	.40 to 45 years.	45 to 50 years.	50 to 55 years.	55 to 60 years.	60 to 65 years.	65 to 70 years.	70 to 75 years.	75 years and upwards.	Ages not specified	Total.
CLASS III.—ORDER 1. 1. Cephalitis	83 18 1  2 536 15	44 5  123 1	11  24 6	10 1 1 2	6 2 : : : : : : : : 2	14 2 1  9	12 3  3	4 3 1  8	6 5 1 1 9 1	5 9 3 3 9	2 4 7 3 4	3 15 4 9  8	1 20 9 3  10 	2 20 20 6  8	2 16 12 5  16	3 24 12  2 1 13	1 32 20 2  8	2 19 23  4  13	1 17 11 1  2 	.: 18 24 .: 2 .: 7	1 6 1 	213 235 155 33  92 690 176
	655	173	41	14	15	33	26	21	34	39	31	49	55	66	56	55	66	61	43	51	10	1,594
ORDER 2.  1. Pericarditis	2 21	1		•••	1	1 11	3	2 15	1 26	2 21	3 1 28	1 4 48	53 57	 5 44	1 1 45	1 5 55	2 2 74 78	1 5 57 63	2 3 34 39	32 32	 2 2	23 34 583
	<u>23</u>	1	~		2	12	1 <u>4</u> ——	17	27	23	32	53 ——	65 ——	49	47	61	-78 			- 3Z		
ORDER 3.  1. Lazyngitis	5 223 2 104 42	4 89 67 14	25 25 22 4	3 16  9 5	4 11  8 4	6 24 1 20 2	1 1 9 2	4 4 19 1	: 15 33 55 92	2 9 40 6	3 3 37 4	 10 5 47 5	7 3 38 3	13 5 36 2	2 14 2 30 4	17 1 17 3	47 47 15 2	36 3 20 4	1 28 3 19 3	1 43  14 6	2 2 11 3	28 620 51 617 121
5. Asthma	5	1	i	1 1	1	1		. 1	1 	2	3. 2.	2	1	1	3	Ž	4.	2	1.	2		33
	386	176	54	35	28	. 54	15	31	46	62	52	72	58	63	59	44	78	68	63	66	18	1,528
ORDER 4.  1. Gastritis	1 7 6	26 37 1  1  	2812	4 5  1 1 	1 3 	4. 6 4 2 1	1 6 5     1 	1 19 6 2 1  1	4. 15. 4. 1 2 2. 1. 2. 1 2. 1. 2. 1.	12 12 12 1 1 1 2 5 3	289:::2:::1::2::7::	3 5 5 1 1 2	4.4.53 1111 1.12 5 22	3 7 5 3 1 2 1 6 1 17 1	10 3 3 2  3 2  1 2  10 2 15	1 5 2 1 1 1	3 8 5 2 1 4 2 2 1 12	4 5 3 1  5 1 1  1  3 1 1  1	 8 2 1  1 1  2  3 2 7	1 22 1	1 1 1	168 293 87 20 9 15 31 10 1, 22 29 
	278	67	15	13	5	-18	14	32	33	37	31	34	51	47	53	34	41	39	27	13	4	886
ORDER 5.  1. Nephritis	1	•••	1	141		1	1 2 	2	2  5 2 	10 1	3 1 4 2 2	 16 2  4	1 12 1 1 2 3	2  1 4	2 1 8 3 2 1 1	10 4 1 3 5	3 6 1 1 	 10 2  5 3	4 1 3 2 1 3	3  4  3 1		27 3 101 23 7 17 37
	3	···	3	 		3	5	3	10	12	12	22	20	14	18	25	17	20	17	11	:	215
ORDER 6. 1. Ovarian Dropsy 2. Uterus Disease, &c		111	•••	: 5.				::: :::	$\begin{bmatrix} 1\\3\\-4 \end{bmatrix}$		2	1	2 2	***		1			•••		ï	3 8 11
ORDER 7.		1				***	**1	141		111		<u> </u>			•••		***				1725	
1. Arthritis	•••	***	•••	1	200	1	1 1 2	2	2	* 1 * * * * * * * * * * * * * * * * * *	191	***	* 4.1 * 4.1 * 4.1 * 4.1 * 4.1	151 200 151 751	2 1 3	*** *** *** ***	1  1	:::	1	1	***	8 6 14
ORDER 8.  1. Phelgmon 2. Ulcer 3. Skin Disease, &c	l	1	• • • • • • • • • • • • • • • • • • • •		1				i		1				i	2	1 1 1	1	205	***	\$00 A	1 6 17
TOTAL, CLASS III	13 1,358	418	113	63	51	121	76	106	157	173	1 161	231	251	239	237	222	284	1 252	190	174	35	4,912

### D 3—continued.

CAUSES OF DEATH.	Under 1 year.	2 years.	ars.	ģ		ož	pi i	20	s.	٠.,				, p	on.	. <b>5</b> 0	, př	iş.	100		ified	
1		1 to 2	2 to 3 years.	3 to 4 years.	4 to 5 years.	5 to 10 years.	10 to 15 years.	15 to 20 years.	20 to 25 years.	25 to 30 years.	30 to 35 years.	35 to 40 years.	40 to 45 years.	45 to 50 years.	50 to 55 years.	55 to 60 years.	60 to 65 years.	65 to 70 years.	70 to 75 years.	75 years and upwards.	Ages not specified.	Total.
2. Cyanosis	315 15 5 28 143	104		•••	" 1 …	•••	•••	•••					•••		•••	***					•••	315 16 5 28 247
	506	104			1				•••					·								611
ORDER 2. 1. Paramenia					•••	•••		1 1	1 17 18	25 25	16 16	21	 16 16	 2 2			•••				 5 5	1 103 104
	· · · ·		-:••			•••	•••													-::		104
ORDER 3. 1. Old Age ORDER 4.						<u></u>				•••		····				2	110	77	186	483	10	868
1. Atrophy and Debility	721	103	8	•••				•••		•••	·		•••	•••							•••	832
Total, Class IV	,227	207	8		1			1	18	25	16	21	16	2		2	110	77	186	483	15	2,415
CLASS V.—ORDER 1. ACCIDENT OR NEGLIGENCE. 1. Fractures & Contusions 2. Wounds { \( \alpha \). Gunshot \( \beta \). Cuts	7	4	1	5	2	16 1	11 7	15 2	39 1 1	33 3	27 4	25  1	21	31 2	24 1 1	13 1	11 1 2	7	4 1 1	6	8	310 25 14
3. Burns and Scalds	8	15	10	11	4	6	4	6	. 4	3	1	2		1		ï	2	2		3	2	85
3a. Sunstroke	 1	1 3	$\begin{array}{c} 1 \\ 2 \end{array}$	 4		5 3	 1	2 3	3	1,	2 2	1	 2	2 5	1 3		3	2	1 1	3		21 44
4a. Bite of Snake or Insect			1	, <b></b>						1					1	,			• • • •	1		. 4
5. Drowning	2 18	11	12 1	8	•••	29 2	19 	11	16 1	23	16	10	11	8	14 1	6	2	5	2	3	5 2	213 35
7. Otherwise	•••								3		2	3					1	1	1	1		12
	37	38	28	28	6	62	42	39	71	71	54	42	37	52	46	22	24	18	11	17	18	763
ORDER 2.— VIOLENT DEATHS IN BATTLE.  1. Gunshot Wounds	•••							<b></b>			···			•••								
2. Sword and Bayonet Wounds						<b>,</b>															<b></b> .	<b> </b>
3. Otherwise	·	•••							<u></u>		<u></u>											···
ORDER 3.—Homicide.	. •••					•••	-:-				•••		<u></u>	<u></u> .		···						••••
1. Murder	4 3			 				ï	 1	1	ï	2		2 	 2							9 8
	7		٠			•••	,,,	1	1	1	1	2	· · · ·	2	2	•		•••				17
ORDER 4.—SUICIDE.  1. Wounds {Gunshot Cut,Stab,&c.										5 1	3	1 5		1	¨ï	1	1	ï	:::		 1	12 10
2. Poison			•••				···	···	1		1 1	1		1 1	•••					2		6 2
4. Hanging	•••		•••						3		1	1	5		3	2						15
, F	····		··· ,				 		1 5	 6	7	10	$\frac{1}{6}$	 3	$\frac{1}{5}$	3	$\frac{2}{3}$	1		1 4	1	9 
Order 5.—Execution. 1. Hanging										1								-				1
Violent Deaths, not classed (Open Verdicts—Found Drowned, &c.)	} 1						1	1	2	2			1		3	1	1		1		1	. 15
Total, Class V	45	38	28	28	6	62	43	41	79	81	62	54	44	<del></del>	56	26	28	19	12	21	20	850
Sudden Deaths (cause un-ascertained)	•••		-			· :	.,,								:::							
Causes not specified or ill-defined	3	1	1		1	4	2	•••	2	7	1		6	6	5	1	1	1	1	1	37	81
GRAND TOTAL3,	,590	1053	308	200	153	376	(	286 i	459	517	440	498	512	469	466	381	542	448	447	 741	138	12,249

E 1.

Deaths from all causes, of Males, at different ages, registered in Sydney, from the 1st January to the 31st December, 1883.

CLASS I.—ORDER 1.  1. Small-pox  1a. Chicken-pox  2. Measles  3. Scarlatina	 1 2			[			15 1	20 to	25 to 30 years.	30 to 35 years.	35 to 40 years.	40 to 45 years.	45 to 50 years.	50 to 55 years.	55 to 60 years.	60 to 65 years.	65 to 70 years.	70 to 75 years.	75 years and upwards.	Ages not specified	Total.
2. Measles 2 3. Scarlatina	1 2						•••	•••		•••											
3a. Diphtheria 2	·	1	1  3	•••	 1	•••	 				••••				•••		•••				1 5 2 8
4. Quinsy	4 	5 1	ï	"i "	 4	•••	•••	•••			•••	•••	7	•••					 		15 1
Fever) 1 8. Erysipelas 2 9. Metria	2 	1	1 		 	3 	·	6 	 	 	3	3	2 	1			1	i 	1 		40 4 
10. Carbuncle          11. Influenza          12. Dysentery          13. Diarrhœa       32	  10		1111			•••		" 1		•••		 2	1	1	 1 1		 1 3	 1	  2	•••	 4 52
14. Cholera       7         15. Ague          16. Remittent Fever          17. Rheumatism	1		1		1	 1		  1	 1		  1	•••	  1		 		1	1 			12  1 6
18. Pyæmia47	20	9	7	1	1 11	 4		8	6	8	4	5	5	<b>2</b>	3		 6	3	3	•••	. 153
ORDER 2. 1. Syphilis			•••		•								· ·	•••	•••		•••	···			8
3. Hydrophobia			::- 	•••	 		· 	:	::: —	 	 		····	· ···	···			···			
ORDER 3. 1. Privation	-		•••				- · ·										· · ·	•••			14
3. Purpura and Scurvy 2 4. Alcoholism— a. Del. Tremens			.,	·   	•••				1					 2 2		···	***				2 3 15
b. Intemperance		\ <u>``</u>						1	1	1	6	2 2	1	4	1	1	· · ·		 		34
ORDER 4. 1. Thrush		2			•••		· • • • • • • • • • • • • • • • • • • •	•••		·		•	· · · · ·		·						4 2
Total, Class I 75	-	2	7		  11	4	 	9	7	: 9	10	 	6	  6	4		 	3	3		6 201
	-						:•														7
CLASS II.—ORDER 1. 1. Gout	1						 1	'		•	 1	 1	" 1.	·····	 1		<sub>2</sub>				1 11
3. Cancer		•••			•••				 1		1 	 	2 	5 	i	5 i	2	2 	i		20 1
4. Noma	:::		 	···			1	···· ····	1		 2	 	 -3	6	 2	9	4	2	1		35
ORDER 2. 1. Scrofula	11 1 1	2  1	" i		1		 5	13	17	 16	 ii	 21	 10 	 2	 6	 3		 2		 1	3 26 109 1
4. Hydrocephalus 5 4a. Abscess	<u> </u>	3	1		1	1 1	 	13	17	17	11	21	1 11	2	6	3		2	::	1	3 149
Total, Class II 23	_	3	1		1	1	6	13	18	17	13	23	14	8	8	12	4	. 4	1	1	184

E 1-continued.

· · · · · · · · · · · · · · · · · · ·	<del></del> -	i	1	1	1 1	<del></del>	<u> </u>			nueu	· 				<del></del>							<del></del> ,
			ŀ			ا ا			, på	<b>5</b> 5	zó l	. m	<sub>p</sub> ,	πô			ri l	m	nî		Ages not specified.	
CAUSES OF DEATH.	Under 1 year.	rrs.	3 years.	years.	5 years.	5 to 10 years.	to 15 years.	to 20 years.	to 25 years.	to 30 years.	35 years.	40 years.	45 years.	50 years.	55 years.	60 years.	to 65 years.	70 years.	70 to 75 years.	75 years and upwards.	pec	-
CAUSES OF DEATH.	H.	to 2 years.	yes	yea	yea	0 ye	15 3	20.3	25 y	30 3	35 y	40 y	45 y	50 y	55 y	60 y	65 y	70 y	75 y	rrs s	octs	
	nde	ţo 5	2 to 3	to 4	2	to 1	육	\$	요	ţo	<b>₽</b>	ಭ	유	ţo.	요	<u>و</u>	\$	2	to	yeg	les I	Total.
	- <del></del>	н	61	60	4	70	유	12	20	55	. ဇ္တ	. 33	8	45	20	55	99	65	20	75	Ag	ŭ
											)	1							1			:
CLASS III.—ORDER 1.			:					. 1														
1. Cephalitis	5	7	1	2	2	1	3	1				1			,	-						94
2. Apoplexy					1		"				3		2	2	1 4	4	5	2	ï	ï	ï	24 26
3. Paralysis											1		[	3	3	1			2	2		12
4. Insanity	•••	***		•••					•••			•••				·			•••	,		{
6. Epilepsy	ï	:::							ï	ï		2	. ***			. '.'		•••	. •••	. ***	•••	5
7. Convulsions	<b>5</b> 9	10	4						ī					***		ï					1	76
8. Brain Disease, &c	1										2	2	· · · · ·	1	1	2		3	1	3		16
. [	66	17	5	2	3	1	3	1	2	1	6	5	2	6	9	8	5	5	4	6	2	159
												<u> </u>							·			
0,,,,,,						ļ.		1.	. 1					- 1			•				i 1	
ORDER 2. 1. Pericarditis		·			<sub>i</sub>				, 1		2						6					
2. Aneurism						***	***	•••	• • • •	2	1	•••	2	1			$egin{array}{c} 2 \\ 1 \end{array}$	1	:::.		:::	8
3. Heart Disease, &c	•••					1	3	1	3	3	8	8	18	6	4	13	9	5	3	2		87
		-								<u> </u>					,	_		<del></del> _		1		
·	···					1	3	1	3	5	11	8	20	7	4	13	12	6	3	2	,,,	99
1							-				-						-					
ORDER 3. 1. Laryngitis							, 1		, }					٠٠						.		
2. Bronchitis	18	iï	1	2	ï	3		•••	•••		ï	 2		ï	2	ï	6	•••	1 6	   		4 61
3. Pleurisy										ï			1		-41			•••		48	:::	2
4. Pneumonia	8	3		1	2		1	1	ï	5	1	7	6	5	3	3	2	ï		1	2	53
4a. Congestion of the Lungs, pulmonary	8	i	1				, 1			1	, ,							,		1		13
5. Asthma										1		•••	•••		2		•••	1			:::	3
6. Lung Disease, &c					¦				 	1		1	••• }		1			1		1		5
	34	15	3	3	3	3	1	1	1	9	$\frac{}{2}$	10	7		12				7	7		147
		10							т_			10	7		12	4	.8	3	7	7	2	141
							1 1							ı								
ORDER 4. 1. Gastritis	13	3			ļ ·		1 1						_						Ì			,
2. Enteritis	13 12	4	ï	ï		•••	"i	3	1 4		•••	 1	$\begin{array}{c c} 1 \\ 1 \end{array}$	•••	1		 2	¨i	ï	•••		19 32
3. Peritonitis	1						1			ï		î	2				1	т.			:::	9
4. Ascites	•••		•••							·				·		1		•••	1			2
5. Ulceration of Intestines 6. Hernia	•••		•••						•••			1	1		• •••				•••	,		2
7. Ileus				:::	:::		:::		ï			 1		•••				•••				$  \cdot \cdot \cdot_2  $
8. Intussusception	•••																				:: <b>:</b>	
9. Stricture of Intestines 10. Fistula	•••								•••				}	•••				.,.				
11. Stomach Disease, &c	1			:::			''i		•••	•••		•••	1	•••	1	,	,	•••	•••	•••		1 4
12. Pancreas Disease, &c	•••		• • •	[ ]										•••			•••	•••			:::	
13. Hepatitis	1	•••										2		•••	2			1				6
15. Liver Disease, &c					,	•••			•••	1		 2		 1	 2	2	 1	1 2	ï	1		$egin{bmatrix} 2 \\ 15 \end{bmatrix}$
16. Spleen Disease, &c									•••												\ :::	1.0
	90	<u> </u>	<del></del>					<u> </u>				<u> </u>				·				<u> </u>		
		7	1	1	•••		3	3	6	2		8	.8	3	7	3	4	5	3	1	Ì	94
		[															-					1
ORDER 5. 1. Nephritis		[				1			1	. !	'			_						1		
2. Ischuria	•••	•••	•••	•••	•••	•••			•••	•••	***	•••		1	1	•••	1	•••			***	3
3. Nephria	•••							ï	1	1	2		 4	2	1	4	ï	2		ï		20
4. Diabetes	•••			•••							ī	1										2
5. Stone	•••	····	•••			•••						•••						•••	1			• 1
7. Kidney Disease, &c	1							ï				ï		1		ï	ï	•••		•••		8
				ļ			ļ	<del> </del>	<u> </u>	<u> </u>			<u> </u>		<b> </b>			<u> </u>			····	
	1		•••	•••			···	2	1	1	3	2	6	4	2	5	3	2	1	1		34
		]				i	ļ —			_	-											
ORDER 7. 1. Arthritis										'										1		
1a. Ostitis Periostitis, &c.	•••	•••	•••		<b>,</b> .	2	•,••	•••	•••	•••	•••	200	4.4.4	.,.	1	•••	**,*	•••	•••		•••	1
2. Joint Disease, &c	•••	•••					i i						•••			•••	•••			•••	•••	1
			<u> </u>	-	<del> </del>			<del> </del>	<u> </u>				<u>-</u>	<u> </u>		<u> </u>	2.00		ļ <u>.</u>		····	
					•••		1					,.,	,	•••	1		· • • •					2
					-			i -	1				l						-	1	1-	<u> </u>
ORDER 8.		l	1	[. ·	1.	1		1											•			1
1. Phelgmon	•••																			1		
3. Skin Disease, &c	2	ï		:::	:::									•••			1 1				•••	1
		<b> </b>	<u> </u>						•••	.					•••				ļ		•••	4
			1	1											,	1	2	1	1	1	1	ا - ا
	2	1		.,	1		1	1			1				•••	•••	4				•••	5
		40	·	·	·	ļ	·	·		-	·		·	<del> </del>		-		-	·	-	-	-
Total, Class III	132		9	6	6	5	11	8	13	18	22	33	43	26	35	33	34	21	18	17	4	534

#### E 1—continued.

CAUSES OF DEATH.	year.	ars.	ars.	ars.	ars.	ears.	years.	years.	to 25 years.	to 30 years.	to 35 years.	to 40 years.	years.	50 years.	55 years.	years.	years.	years.	years.	and ds.	Ages not specified.	
CAUSES OF DEATH.	Under 1 year.	1 to 2 years.	2 to 3 years.	3 to 4 years.	4 to 5 years.	5 to 10 years.	10 to 15 years.	15 to 20 years.	20 to 25	25 to 30	30 to 35	35 to 40	40 to 45 years.	45 to 50	50 to 55	55 to 60 years.	60 to 65 years.	65 to 70 years.	70 to 75 years.	75 years and upwards.	Ages not	Total.
																-						
CLASS IV.—ORDER 1. 1. Premature Birth 2. Cyanosis 3. Spina Bifida 4. Other Malformations	5 1 5				1			•••	•••					***	***					144		32 6 1 5
5. Teething	51	10			1		•••	···					···					,			***	18 62
		-		,	<u> </u>	-					<u> </u>				<u> </u>							
ORDER 3. 1. Old Age			•••		<u></u>			 								1	5	5	5	13	***	29
ORIER 4.										,	-											93
1. Atrophy and Debility Total, Class IV		9			1									•••		1	 5	5	5	13	****	184
				-	-				<u> </u>	_								<del></del>	<u> </u>			
CLASS V.—ORDER 1.— ACCIDENT OR NEGLIGENCE. 1. Fractures & Contusions				1		3	2	1	6	6	7	2	3	3	8	. 2	2	2	1		1	50
2. Wounds $\begin{cases} a. \text{ Gunshot} \\ b. \text{ Cuts} \end{cases}$ . 3. Burns and Scalds			 1		1											•••	ï		•••	•••		 1 2
3a. Sunstroke						1					 1				 1				•••	•••		1 2
4a. Bite of Snake or Insect 5. Drowning					•••	i		 1		6			i		•••			,			***	12
6. Suffocation	4	1											•••	•••	1	,	•••					6 2
	4	1	1	1	1	5	2	2	6	12	11	4	4	3	10		3	2	1		1	76
Order 2.—													·				· -			-		
VIOLENT DEATHS IN BATTLE. 1. Gunshot Wounds 2. Sword and Bayonet		•••	· ·		•••	•••						•••		•	•••			••••	i ·	•••	***	•6.4
Wounds							•					•••	•••	•••						***		
					·							•••	•••	•••								•••
ORDER 3.—Homicide. 1. Murder	. 1				••••		•••	•••		1		•	•••	essi	٠٠,	3		•••	•••	•••	161	2
2. Manslaughter	3 	v.,	***				•••	1 1		1	1		::. :::	•••	1 -1	,				***		8
									<u> </u>			<del></del>					<del></del> .		<u> </u>			
ORDER 4.—SUICIDE.  1. Wounds { Gunshot Cut,Stab,&c.			111.		is.					2 	3	 2		1			1					7 2 2
2. Poison	•••				•••			 	1		1 1	• •••		1	•••		•••	· · · ·	*** * 1314 -			2 2 2
4. Hanging										:::`		ï	2			√ 					•••	1
				•••					1	2	5	3	2	2	•••	:	1				•••	16
Order 5.—Execution. 1. Hanging	•••		· •••	***	•••					¥		•••		•••			***				•••	
Violent Deaths, not classed (Open Verdicts—Found Drowned, &c.)	}	•••	•••		•••		1	1	1	2			1	•••	3	1	1		1	•••	1	13
Total, Class V	8	1	1	1	1	5	3	4	8	17	17	7	7	5	14	3	5	2	2	•••	2	113
Causes not specified, or ill- defined		1		•••	1	1	2			2	1		4	2	2				 		14	30
GRAND TOTALS	373	94	24	15	10	23	21	19	43	62	66	63	84	53	65	49	57	38	32	34	21	1,246

E 2.

DEATHS from all causes, of Females, at different ages, registered in Sydney, from 1st January to 31st December, 1883.

CAUSES OF DEATH.	Under 1 year.	1 to 2 years.	2 to 3 years.	3 to 4 years.	4 to 5 years.	5 to 10 years.	10 to 15 years.	15 to 20 years.	20 to 25 years.	25 to 30 years.	30 to 35 years.	35 to 40 years.	40 to 45 years.	45 to 50 years.	50 to 55 years.	55 to 60 years.	60 to 65 years.	65 to 70 years.	70 to 75 years.	75 years and upwards.	Ages not specified.	Ţotal.
CLASS I.—ORDER 1.  1. Small-pox 1.a. Chicken-pox 2. Measles 3. Scarlatina 3a. Diphtheria 4. Quinsy 5. Croup 6. Whooping-cough 7. Typhoid (and Infantile	 1   1 2	1	 2  1 	 1 1 5	2 5	1 1 1	1  2													  1 		 5  5 3 19 2
Fever).  8. Erysipelas.  9. Metria.  10. Carbunele.  11. Influenza.  12. Dysentery.  13. Diarrhæa.  14. Cholera.  15. Ague.  16. Remittent Fever.  17. Rheumatism.  18. Pyæmia.	  1 33 4  	  19 3   27	···· ··· ··· ··· ··· ··· ··· ··· ··· ·		   1  	3     	4     1 	9 1	8 8	7     7	1 1	1 2	2 2	 1 	1  1 2 	3   1		3    	   1 2   	  1  		37 1  4 65 7  2 2
ORDER 2.  1. Syphilis	2		::::		:::	::		:,::	1   1			1	1   1	::				:::::::::::::::::::::::::::::::::::::::				5   5
ORDER 3.  1. Privation	6				:::::::::::::::::::::::::::::::::::::::		:: ::	: 2 : : : :		  1 2	  2	:: :: 3		1  1 1			1  2			  1	:::::::::::::::::::::::::::::::::::::::	2 6  2 15
ORDER 4.  1. Thrush	4		•••	:::::::::::::::::::::::::::::::::::::::	•••					:::::::::::::::::::::::::::::::::::::::	 	•••			•••		•••		:::			4
Total, Class I  CLASS II.—ORDER 1.	54	27	4		8	6	8	10	9	10	3	<u>-6</u>	4	4	7	5	3	4	3	3		186
1. Gout 2. Dropsy 3. Cancer 3a. Tumour 3b. Polypus 4. Noma 5. Mortification	4  1			 1  	•••		1   	1	•••	1 	•••	3 1 	3	3 2 1 	 2 8  	2 7 	 1 3 	 2  	i 	2  		16 29 4 
ORDER 2.  1. Scrofula	5  17 2  5	 4  1		1  1  	1 1	 3 	1  2  1	 7 1 	 20 	 20 	 18 	 11  1	 13 	6 .: .: 5 .: .:	 5 	.: 3 .: ::	1  3 	 1 	1  3 	 1 		3 23 118 1 7 2
Total, Class II	24	5	1	1 2	2	3	4 <sub>1</sub> 5	9	20	21	18	16	13 16	5 11	5 15	3 12	8	1 3	5	3		204

 ${\bf E}\ 2--continued.$ 

1	<del></del>			1 .			<del>-</del>	1			1	<del></del> -	<del>.</del>									
CAUSES OF DEATH.	Under 1 year.	1 to 2 years.	2 to 3 years.	3 to 4 years.	4 to 5 years.	5 to 10 years.	10 to 15 years.	15 to 20 years.	20 to 25 years.	25 to 30 years.	30 to 35 years.	35 to 40 years.	40 to 45 years.	45 to 50 years.	50 to 55 years.	55 to 60 years.	60 to 65 years.	65 to 70 years.	70 to 75 years.	75 years and upwards.	Ages not specified.	Total.
CLASS III.—ORDER 1. 1. Cephalitis 2. Apoplexy 3. Paralysis 4. Insanity 5. Chorea 6. Epilepsy	1 40 2	11	  3	2   1 2	       2   1		1	1	3    2	1 1	 1 2    1	 4.  1	 4   1  2	 3 2  2  1	1 1 	 1 1  1  1	 1  1  3	 2 1  	 1    2	 1 2    1		17 26 12  8 58 22
	51	15	. 5	5	3	1	. 3	1	5	2	4	.6	7	8	8	4	5	3	3	4	,	143
ORDER 2. 1. Pericarditis	.l						•••	 1	1	3	1 4 5	 4	4	4	3	 1 2	9	 2 2	3	3		1 1 43 45
ORDER 3.  1. Laryngitis	22 7	6			1 	1		  1	2		2			3	1	       1	2  2	5 2	3  1	7		 51  33
Lungs, pulmonary 5. Asthma 6. Lung Disease, &c	. 1		3	1	1 2	2		1	2	2	2	3	3	3	2	1	2 6	8	4	7		11 1 2 98
1. Gastritis 2. Enteritis 3. Peritonitis 4. Ascites 5. Ulceration of Intestine 6. Hernia 7. Ileus	. 12 2 	2 2 	71 .77 .71	 			1 1 	2 1 	2	1 3 1 	 2 	1 1 1 	1	1 	 1 1 							15 23 11 3 
8 Intussusception 9 Stricture of Intestine. 10 Fistula	. 1 s	1													1		1  1 		 1			 1   4 2
ORDER 5.	28	5	1		•••		2	3	3	5	3  5	7	3	5	4		3	2	2			78
1. Nephritis 2. Ischuria 3. Nephria 4. Diabetes 5. Stone 6. Cystitis 7. Kidney Disease, &c			1						2 1 	1 		3 	4   	1 		1  1 	1	i i 				15 1 1  1 2
Order 6. 1. Ovarian Dropsy 2. Uterus Disease, &c			<u>1</u> 	::				•••	3	1	1	4	4	1	•••	2	1	1	<u>                                     </u>	:		19
· · · · · · · · · · · · · · · · · · ·			···	• • •					1		_···   	·		···		:	•••			···		1
ORDER 7.  1. Arthritis					•••									·			1		1			1 1
ORDER 8. 1. Phlegmon						•••					-		• •••		 1							2 1 
Total, Class III	112	33	10	6	5	3	5	6	15	13	17	24	21	21	18	10	25	 16	13	14		387
1052-	701	<del></del>			<del> '</del>	<del>-,\</del>	···············		1			!			<u> </u>				<del>  </del>	1	٠	<del>11 - 11  </del>

E 2—continued.

	<del></del> ;		1	· 1				- 1	- 1			1			. 1	1	i				ė l	<sub>1</sub>
CAUSES OF DEATH.	Under 1 year.	1 to 2 years.	2 to 3 years.	3 to 4 years.	4 to 5 years.	5 to 10 years.	10 to 15 years.	15 to 20 years.	20 to 25 years.	25 to 30 years.	30 to 35 years.	35 to 40 years.	40 to 45 years.	45 to 50 years.	50 to 55 years.	55 to 60 years.	60 to 65 years.	65 to 70 years.	70 to 75 years.	75 years and upwards.	Ages not specified.	Total.
			· [	1						1		'	1								1	.
CLASS IV.—ORDER 1.  1. Premature Birth 2. Cyanosis 3. Spina Bifida 4. Other Malformations. 5. Teething	23 2  1 10	  i								  										X		23 2  1 11
	36	·1					···											<u></u>	<u>.:.</u>		•••	37
ORDER 2. 1. Paramenia		::			 				2	1 1	 2 2	 2 2	 2 2					·	•••			 9
X		····	···: ——	···														····	··· <u>·</u>			
ORDER 3.										···						1	6	2	16	23		48
ORDER 4.	56	11	1				٠.	.					··	•••			<b>.</b>	 :				68
1. Atrophy and Debility	92	12	1					···-	2	1	··· 2						<del></del>	2	16	23		162
Total, Class IV					 		<u></u>	<u>, . ,</u>		<u> </u>		_		.		_		 				
CLASS V.—ORDER 1.— ACCIDENT OR NEGLIGENCE.  1. Fractures & Contusions	1	1		2	•••	•••		•						2			1	·· ·	: :			7
2. Wounds { a. Gunshot b. Cuts								 1											·			1
3. Burns and Scalds 3a. Sunstroke	•••	· ::.					•••												: :	* }		
4a. Bite of Snake or Insect		:::	 1	•••	•••			 1		 		·						 1				
5. Drowning	•••			•••			·	···									 	::				
7. Otherwise		1	1	····2			· 	-··- 2		···-	 						<del></del>	1				11
								_		<del></del>								-				
Order 2.— VIOLENT DEATHS IN BATTLE 1. Gunshot Wounds 2. Sword and Bayonet Wounds								-    		  	:			  								
·				,,.														İ				
Order 3.—Homicide. 1. Murder	3 						:: 	 	 1	: 	 :		·	1 	ï	·	 				 	5 2
	3		<u>.:.</u>	·::.	·				1		·	· 1	· . : 	·· 1			·.:.	<u></u>		<u></u>	·`	7
ORDER 4.—SUICIDE.  1. Wounds {Gunshot Cut,Stab,&c		:::																				
2. Poison	٠	`::. :				.:.	·	·		'i		·				·	·	::. :::				
4. Hanging				·			 :															
	,	ļ																				•••:
ORDER 5:—EXECUTION:	***			·····			• • • • • • • • • • • • • • • • • • • •	*:	·		·			:	·							
Violent Deaths, not classed (open verdicts, found drowned, &c.)	l								1		· ·						· 			<u></u>		2
Total; Class V		1	. 1	2			·::.	2	2	·		1	·	3	1	*::-	1	1			·	20
Causes not specified or ill defined	. 3		1		·	-1			1	4	·;		-1	2	1		·		1	-	13	28
GRAND TOTALS		78	181	18	15	13	18	27	49	49	40	49	44	41	42	28	43	26	38	43	13	987

**E**:3. (

DEATHS from all causes, of Both Sexes, at different ages, registered in Sydney, from 1st January to 1st December, 1883.

			1	1		1	1	.	<u> </u>	<u> </u>		1	]	1		1.	-	1 .	<u> </u>	T -	led.	<del></del>
CAUSES OF DEATH.	Under 1 year.	2 years.	3 years.	ears.	ears.	years.	to 15 years.	20 years.	25 years.	30 years.	35 years.	35 to 40 years.	40 to 45 years.	50 years.	to 55 years.	60 years.	60 to 65 years.	65 to 70 years.	75; years.	and ds.	Ages not specified.	•
,	nder 1	to 2 y	to 3 y	to 4 years.	to 5 years.	5 to 10 years.	to 15	1 23	23	1 2	요	to 40	to 45	2	to 55	55 to 60	to 65	to 70	.70 to 75	75 years and	es not	Total.
	D	<u> </u>	61	00	1	ıc	1 2	151	-   & 	25	8	1 88	<u> </u>   各	45	<u> </u>	1 53	9	- 69	<u>₽</u>	],2:	- Ag	<u> </u>
CLASS I.—ORDER 1.						-														. .		
1. Small-pox				,								ŀ					ļ		Ĭ ::.			,
1a. Chicken-pox	1 3	2	3	''i			1							•••				1	****			10
3. Scarlatina		2	2	4	 2	∴. 2		1							:						1	· · · 2
4. Quinsy				1		1														1		13 3
5. Croup	$\begin{vmatrix} 1 \\ 2 \end{vmatrix}$	8	$\begin{vmatrix} 6 \\ 1 \end{vmatrix}$	6	6.	5	2													· ···		34
. 7. Typhoid (and Infantile Fever)	1	2	1	2		7	.7	9	14	12	7	4	5	2	2		ļ	2		]. *		77
8. Erysipelas	2													:	ı		<b>:</b>		ï	ï		5
10. Carbuncle								•••														•••
11. Influenza	 1					i			ï			·		1	·			 1				
13. Diarrhœa	65	29			1	:						·	. 2	1	3	1 4	.,.	6	3	3	,	8 117
14. Cholera	11	4		1		1											•••	1	1			19
16. Remittent Fever 17. Rheumatism							1 1	,	1	1	2	1		1		·			·	]		1 -8
18. Pyæmia						1		1						1		1		:			:::	4
	89	47	13	15	9	17	12	11	16	13	9	6	7	6	7	7		10	6	5		305
ORDER 2.					•				-		-	-				-	-	1	-	-		
1. Syphilis	10								1			1	1						<b></b>			13
3. Hydrophobia		,											ļ								:::	
4. Granuers	<u>`</u>			···			ļ	<u> </u>	<u> </u>			•••	···							•••		
	10		.,.	<u> </u>		٠,٠			1	<u></u>		1.	1		•	·		1		::.	•••	13
ORDER 3. 1. Privation														1		_	1			ł ···.		2
2. Want of Breast Milk					:::					;							í					20
<ol> <li>Purpura and Scurvy</li> <li>Alcoholism—</li> </ol>	. <b>2</b>	•••		•••					•••		•••				·		i					2
a Del. Tremens b Intemperance					•••				1	2 2	3			1 2	2 4					ı		5 30
	22	-						 	-1	4	3	9	3	4	6	 	4	···		1		59
		-	-	<u> </u>			<u> </u>	<u> </u>		<u> </u>		-	-							-	<u> </u>	
Order 4. 1. Thrush																	ŀ					
2. Worms, &c			2	•••										,						···		8 2
2a. Hydatid		<u></u>				•••						<u></u>							•••			
	8		2			• • • • • • • • • • • • • • • • • • • •																· 10
Total, Class I	129	47.	15	15	9	17	12	11	18	17	12	16	11	10	13	9	4	10	6	6		387
						_																
CLASS II.—ORDER 1.		٠.			ļ															•	• •	
1. Gout	 6						 1	 1				 1	 1	 4	 2	$egin{array}{c} 1 \ 2 \end{array}$	 4	 2	 ·1	 2		1 27
3. Cancer				1				 1		 2		4	4	4 1	13	8	8	4	2	1	•••	49
3b. Polypus 4. Noma		.:.	٠					.:.						٠		·:						5
5. Mortification	 1					·::.						' ';		 	 1		 1					
	7			1			1	2		2		6	5	9.	16	11	13	6	3	3		85
ORDER 3.					- <del></del>													<del>`</del>				
1. Scrofula 2. Tabes Mesenterica	2 29	 15	 2	2	1	1	• 1					•		• • • • • • • • • • • • • • • • • • • •			1	1000	1	٠	٠	. 6
3. Phthisis	4	1		٠	1	3	2	12	33	37	34	22	34	15	7	9	6	î	 5	ï		49 227
3a. Hœmoptysis4. Hydrocephalus	 10	2	 2					1	·									i		-1.	1	2 14
4a. Abscess				:			2				1	1		1	·::.	·:		:	:			5
	45	18	4	2	2	4	5	13	33	37	35	23	34	16	7	9	7	··1·	· 6·	1	-1	303
Total, Class II	52	18	. 4	3	2	4	6	15	33	.39	35	29	39	25	23	20	-20	7	9	4	1	388
		-	-	-	-				- 5				,	_0		-0	20			- Tar	, î. 4.1	1
							<del></del>			\		···							!	ا ــــــــــــــــــــــــــــــــــــ		

#### E 3—continued.

CAUSES OF DEATH.	Under 1 year.	1 to 2 years.	2 to 3 years.	3 to 4 years.	4 to 5 years.	5 to 10 years.	10 to 15 years.	15 to 20 years.	20 to 25 years.	25 to 30 years.	30 to 35 years.	35 to 40 years.	.40 to 45 years.	45 to 50 years.	50 to 55 years.	55 to 60 years.	60 to 65 years.	65 to 70 years.	70 to 75 years.	75 years and upwards.	Ages not specified.	Total.
CLASS III.—ORDER 1.  1. Cephalitis	13    2 99 3	11    21	3    7	4   1 2	2 1   2 1	1    1	4  1   1	1 1 	 3   1 1 2	 1 1  1 	3 	1 4   3 	 6  1  2	5 5 2 2	1 8 4    4	5 2  1 1 3	 5 1  1  3	 4 1   3	 2 2    3	 2 4    4	 1    1	41 52 24  13 134 38
	117	32	10	7	6	2	6	2	7	.3	10	11	9	14	17	12	10	8	7	10	2	302
ORDER 2.  1. Pericarditis				::		 1 1	3	 2 2	4	 2 6 8	3 ·1 12 16	 12	2 22 22 24	 1 10 11	 7 7	1 15 16	2 1 18 21	 1 7 8	 6 6	 5 5		5 9° 130 144
ORDER 3.  1. Laryngitis	40  15 11	17  9 2	1 · 1 · 1 3	 2  1 1	2  2 1	4  1	 1	  2	 3	 1 7	 1  3	 2  9 1	 1 9	4 :: 5 ::	2 5  4	1  4	 8  4	 5  3 2	1 9  1	 11  1	 2	4 112 2 86 24
5. Asthma	1									1		 1			2 1		 2	 1	••• •••	 1		4 7
,	67	28	<del></del>	4	<b>5</b>	5	1	2	3	11	4	13.	10	9	14		14	11	11	14	- <u>-</u>	239
ORDER 4.  1. Gastritis	24 3   	5 6	2 	1   			2 2  	5 1 	1 6   1 	 1 4 1 	22	2 2 1 1  1	2 1 2  1 	 1 2   	1 1 1 	 1 	 2 1  1  1	 1   2 	1  1  			34 55 20 5 2 3 2 1 1
11. Stomach Disease, &c. 12. Pancreas Disease, &c. 13. Hepatitis	1  2 	1 	::		:::		1  		  1	  1	:: :: :: :: ::	3 :: 5 ::	1  4 	:: : : 5 :-	1  3  3	  2	 i i 	 1 1 2	 1  2 	1	•••	10 4 30 
	<u>57</u>	12	<u>2</u> 	<u>1</u>			5	6	9	7		15 —	<u>-</u>	8	11	3	7		_ <del>5</del>	1		172
ORDER 5.  1. Nephritis 2. Ischuria 3. Nephria 4. Diabetes 5. Stone 6. Cystitis 7. Kidney Disease, &c.			 1   					 1   1 2	3 1 	 2    2	 2 1  1 4	 3 1  2 -6	8  2	1  3  1	1  1   	 5  1 1	1  2   1	3  	 1  1	 1   		35 35 1 1 10 
ORDER 6. 1. Ovarian Dropsy 2. Uterus Disease, &c					····										- <u>-</u>						•••	<u>1</u>
				···					1						·							1
ORDER 7.  1. Arthritis							 1 1								1   1		1  		 1 1			2 2 4
ORDER 8.  1. Phlegmon		1 1		::: :::											 1  1		1 1 1 2					2 4 
TOTAL, CLASS III	244	73	19	12	11	. 8	16	14	28	31	39	57	64	47	53	43	59	37	31	31	4	921

E 3—continued.

CAUSES OF DEATH.    Table   Ta	1 36  1 36	55, 8 1 6 29 99 9 9 77 161 346
1. Premature Birth   55	1 36  1 36	8 1 6 29 99  9 9 9 77
ORDER 2.  1. Paramenia	1 36 1 36	9 9 77 161
2. Childbirth (see Metria)	1 36	9 77 7
ORDER 3. 1. Old Age	1 36	77
Order 4.  1. Atrophy and Debility  Total, Class IV	1 36	161
Total, Class IV 227 31 1 1 2 1 2 2 2	1 36	
CLASS V.—ORDER 1. ACCIDENT OR NEGLIGENCE. 1. Fractures & Contusions 1 1 2 3 4 2 2 1 6 6 7 9 9 9 7		
2. Wounds {a. Gunshot b. Cuts 3. Burns and Scalds 3 1 .		57  1 3 1 2  15 6 2 87
Order 2.— Violent Deaths in Battle. 1. Gunshot Wounds		
Order 3.—Homicide. 1. Murder		7 8 15
Order 4.—Suicide.  1. Wounds {Gunshot Cut,Stab,&c		7 2 2 2 2 2 1
Order 5.—Execution.  1. Hanging		16
Violent Deaths, not classed	-	15
Total, Class V		133
Causes not specified or ill- defined	27	58
Grand Total 668 172 42 33 25 36 39 46 92 111 106 112 128 94 107 77 100 64 70	77 34 2	2,233

F 1.

Deaths from all causes, of Males, at different ages, registered in Suburban Districts, from the 1st January to the 31st December, 1883.

CAUSES OF DEATH.	Under 1 year.	to 2 years.	to 3 years.	3 to 4 years.	4 to 5 years.	5 to 10 years.	10 to 15 years.	15 to 20 years.	20 to 25 years.	to 30 years.	30 to 35 years.	35 to 40 years.	40 to 45 years.	45 to 50 years.	50 to 55 years.	55 to 60 years.	60 to 65 years.	65 to 70 years.	70 to 75 years.	75 years and upwards.	Ages not specified.	Total.
·	Þ		61	63	কা	10	1 1	H	%	25	ਲ 	86	4	44	ŭ	120	© 1	80	7.	7	! <b>4</b> !	
CLASS I.—ORDER 1. 1. Small-pox	 																•					
1a. Chicken-pox					٠	•••		•••	•••						•••		•••					
2. Measles 3. Scarlatina	3	3	1		1	1		•••				,	•••		•••	•••				 ?		5
3α. Diphtheria	2	1	$\frac{2}{1}$	2	4	6	1 	;··		•••					•••		•••		fi	****		18 1
5. Croup	5	6	8	4	4	3					•••								•••	•••		.30
6. Whooping-cough 7. Typhus (and Infantile	3	•••	'		•••		•••	•••	•••	•••			•••		•••	··· į		•••				
Fever)	 1	1	•••	2		3	1	7	5	6	10	3	3	1						1		48 2
9. Metria				,						•••							<i>,</i>				1	
10. Carbuncle			•••			•••	•••						1		• • • • •							1
12. Dysentery	4 76	20	 2	1		1		 1				 1	 1				 1	 5	 1	 1		4 111
14. Cholera	. 8	3	¨ 1										1		2		•••					15
15. Ague 16. Remittent Fever			•••		••• •••		•••		•••	•••	٠		1									1
17. Rheumatism	 1						1	, ,	1	•••	1 1	1	$egin{array}{c} 2 \ 1 \end{array}$	1	3		'	1		•••		11 3
10. 1 jamia	<u> </u>	'		9	9	14	3	8	6	6	12	5	10	3	10		<u>·</u>	6	1	2	<del>-</del>	260
	103	36 —	15 			T.#												<u> </u>				
ORDER 2. 1. Syphilis	3			.,.	•••				٠						. 1	<i>,</i>	,		•••			· 4
2. Stricture of the Urethra			•••	:	•••							•••						•••	•••			
3. Hydrophobia					•••						•••						•••		· •••			
	- 3		·						<del></del>				···		1		·		•••			4
	<u>'</u>			<u> </u>							_				—		_	-				<del></del>
ORDER 3. 1. Privation								·														
2. Want of Breast Milk 3. Purpura and Scurvy	6.1						•••		•••		•••									···   		6 1
4. Alcoholism—	• •	•••	•••			•••							•••	•••							-	
a. Del. Tremens b. Intemperance						···				•••	1	 1	1	3	2	1				1		10
	7			<del></del>				<u> </u>	—	ļ	1	1	1	3		1			<u> </u>	1		17
	<u> </u>			<u> </u>	<u> </u>										<u> </u>			- <del>`</del>				
ORDER 4, 1. Thrush	3		·			l		,		[. i					•••				·		•••	3
2. Worms, &c						1								•••				:::			•••	1
2a. 11 yuanu		<u> </u>		···	<u></u>	<u> </u>	•••								<del></del> -		<b> </b> -					- 5
	. 3	;			<u></u>	2			•••					- <del></del> -	···							- <u>-</u>
Total, Class I	116	36	15	9	9	16	3	8	6	6	13	6	11	6	. 13	1	1	6	. 1	3	1	286
,																						
																						٠. ا
CLASS II.—ORDER 1.	1				1					-											.	
1. Gout				 1			 2					i	1	 1	 1		 1	 2		1	 1	1 13
2. Dropsy	1	::. <b>.</b>	:::				,	···		ï	:::		1	1	3	2	4	2	2	1		17
3a. Tumour	1			.,,			1		1				1		1							
3b. Polypus 4. Noma 5. Mortification			***				   1			•		 1			·:i			2		 1	•••	
5. Mortineation		···			<u> </u> -								<u> </u>		6	2	5	6	2	3	1	42
	. 2	ļ		1			4	<u></u>	1	1		2	4		°	_ Z			<u> </u>	-		-12
ORDER 2. 1. Scrofula	1						<b>.</b>	,	l ,				`		 	l						1
2. Tabes Mesenterica	14	12	1	1										10	9	   5	i	·			 2	28 139
3. Phthisis		3	• • • •			1			15	21	16	18	19									•••
4. Hydrocephalus		1			···										···							3 1
G		<u> </u>	<u>-</u>	<u> </u>					15	21	16	18	19	10	9	5	1	2			2	172
	26	-16	1	1	1	1		8		<u> </u>							<u> </u>		2	3	3	214
Total, Class II	28	16	1	2	1	1	4	8	16	22	16	20	23	12	15	7	6	8	2	"	, s	214

F 1—continued.

CAUSES OF DEATH.	Under 1 year.	1 to 2 years.	2 to 3 years.	3 to 4 years.	4 to 5 years.	5 to 10 years.	10 to 15 years.	15 to 20 years.	20 to 25 years.	25 to 30 years.	30 to 35 years.	35 to 40 years.	40 to 45 years.	45 to 50 years.	50 to 55 years.	55 to 60 years.	60 to 65 years.	65 to 70 years.	70 to 75 years.	75 years and upwards.	Ages not specified.	Total.
CLASS III.—ORDER 1. 1. Cephalitis 2. Apoplexy 3. Paralysis 4. Insanity 5. Chorea 6. Epilepsy 7. Convulsions 8. Brain Disease, &c	18 4   61 2	7 2   18  27	3 4 7		  1	2 2 4	1 1 2		1 1  1  3	2 3 1 1  3 	1 1  1 3	1 1 2 1 6	1 6	2 2 1  1	1 1 1 3	3 1  2	 6 4   1	5 3 2	1 2 1	3   	1 	37 39 16 6  7 83 16
ORDER 2. 1. Pericarditis	3					 1	2	2 2		4	4	3	5	1 6	3	1 5	6	1 11 12	4	5		3 2 64 69
ORDER 3.  1. Laryngitis	1 36  14 8 1	10 7 3	 5	2  1	1  		1 		1 1 	1 1 5	 1  3	 2	 2 1 2	 2 ,3  1	 4  1	3  1 1	3 1	1	34  1 2	1 3  1	  1 1	3 65 3 56 20 7
ORDER 4.  1. Gastritis	14 27 1	1 9 1	6 		3 1 1 	1  2 	<u>i</u>	 2 1	 1 	1 1	5 1 1	1	5  1 2	6   1	6 L 	 	 1	2	 1 	1	1 	21 44 10 3
5. Ulceration of Intestines 6. Hernia 7. Ileus 8. Intussusception 9. Stricture of Intestines 10. Fistula 11. Stomach Disease, &c 12. Pancreas Disease, &c 13. Hepatitis 14. Jaundice	1  2  2  1 3					1			1			 1  	 1    2		   1	1     1			   1	   1		1 1 4 2  3  8
15. Liver Disease, &c	51	11	1	1	2	4		3	2	4	3	2	5	6.	 J.  4	6	3	2 2	1 2  5	3	1	23 1 1 125
2. Ischuria 3. Nephria 4. Diabetes 5. Stone 6. Cystitis 7. Kidney Disease, &c.	1				.::				1	2 	1	1  1 2	 1   1 2	2 1	 1 1   2	 1  2	1	··· ··· 2 ··· 2		 1  1 		 11 3  3 5
ORDER 7.  1. Arthritis		•••				1							·		1							1  1
ORDER 8. 1. Phelgmon 2. Ulcer 3. Skin Disease, &c.	2				: 																	2
Total, Class III	202	59	14	4	6	11	5	9	9	29	16	16	29	28	19	26	26	28	20	22	4	582

### F 1—continued.

1			1	1			<u>:</u>			1	1		i			,	<del></del>	<u>1</u>	·		<u></u>	
CAUSES OF DEATH.	Under 1 year.	1 to 2 years.	2 to 3 years.	3 to 4 years.	4 to 5 years.	5 to 10 years.	10 to 15 years.	15 to 20 years.	20 to 25 years.	25 to 30 years.	30 to 35 years.	35 to 40 years.	40 to 45 years.	45 to 50 years.	50 to 55 years.	55 to 60 years.	60 to 65 years.	65 to 70 years.	70 to 75 years.	75 years and upwards.	Ages not specified.	Total.
CLASS IV.—ORDER 1. 1. Premature Birth 2. Cyanosis 3. Spina Bifida 4. Other Malformations 5. Teething	41 6 1 1 5	8												•••	•••			::	···			41 6 1 1 23
, Order 3. 1. Old Age	•••								•••								10	4	3	32		49
ORDER 4.  1. Atrophy and Debility  Total, Class IV	119	20	1							-:-		···					10	4		32	•••	140
CLASS V.—ORDER 1.— ACCIDENT OR NEGLIGENCE. 1. Fractures & Contusions 2. Wounds { a. Gunshot } b. Cuts 3. Burns and Scalds 3a. Sunstroke 4. Poison 4a. Bite of Snake or Insect 5. Drowning 6. Suffocation	 2	 1  1 1	 1  1 	 1   1	:::	2   1  5	1    2	    1	3   1  2 	1   1 	3 2    1	2    1	4.    1	1 1   1  2	1    1	3     1	1   	 1  		1 1	:::::::::::::::::::::::::::::::::::::::	23 3 1 3 1 4  19 5
7. Otherwise  ORDER 2.— VIOLENT DEATHS IN BATTLE. 1. Gunshot Wounds	2	2		2		9	3	1	7	3	6	3	5	5	2	4	2	1		<u>2</u>	•••	61
2. Sword and Bayonet Wounds	•••														····							
ORDER 3.—HOMICIDE. 1. Murder	···													···					•••			
ORDER 4.—SUICIDE.  1. Wounds { Gunshot Cut,Stab,&e. 2. Poison									1	1	1	1 ···· ··· ··· ··· 1	  1 1		1 1					1		2 1 3 2
Order 5.—Execution. 1. Hanging														•••	,,,					•••	•••	
Violent Deaths, not classed (Open Verdicts—Found Drowned, &c)	\\ \\ \\ \\ \\ \\ \\ \\ \\ \\ \\ \\ \\							 1		4	7	4	7	5								69
Causes not specified, or ill-defined		2				1				4		46				1				1	1	4
GRAND TOTALS	531	141	33	17	16	38	15	26	39	61	52	46	70	51	50	39	45	47	26	64	9	1,416

F 2.

DEATHS from all causes, of Females, at different ages, registered in Suburban Districts, from 1st January to 31st December, 1883.

1			1	,	1			1		er, 1		·						<del></del>				
CAUSES OF DEATH.	Under 1 year.	1 to 2 years.	2 to 3 years.	3 to 4 years.	4 to 5 years.	5 to 10 years.	10 to 15 years.	.15 to 20 years.	20 to 25 years.	25 to 30 years.	30 to 35 years.	35 to 40 years.	40 to 45 years.	45 to 50 years.	50 to 55 years.	55 to 60 years.	60 to 65 years.	65 to 70 years.	70 to 75 years.	75 years and ) upwards.	Ages not specified.	Total.
CLASS I.—ORDER 1.  1. Small-pox  1a. Chicken-pox  2. Measles	 2	 2				2								::								
3. Scarlatina 3a. Diphtheria 4. Quinsy 5. Croup 6. Whooping-cough 7- Typhoid (and Infantile		1  4	4. 2	2 2  1	1 2  2	6  2	1 	1 												  		$egin{array}{cccc} 3 & & & \\ 20' & & & \\ 1 & & 15 & \\ & 2 & & \end{array}$
Fever)	1   1 1	1 1 	2	1  		3  	3 : : : :	6	3 1	4	5	2	2   	2  	5  	2		   1	   1	1 1 		45. 3  1 6
13. Diarrhœa  14. Cholera  15. Ague  16. Remittent Fever  17. Rheumatism  18. Pyæmia	86 3   1	33	2 1 	1			1	1,  	1  1 1	  3		1   1	 	. 3  1	1  1	  1	  1	2		2		134 6  1 9 7
ORDER 2.  1. Syphilis	105	45	11	7	7	15	6	8	8	9	5	5	4.	6	7	3	1	3	1	4	•••	260
2. Stricture of the Urethra 3. Hydrophobia			1	::::	···		::- ::- ::-	:::						;;; ;;;		 					::-	3
ORDER 3.  1. Privation	 6 1	•••		• • • • • • • • • • • • • • • • • • • •		 1		:: ::				 				 			•••	)		 6 2
b. Intemperance Order 4.	7			::	::-	1	: : : : : : : : : : : : : : : : : : :	::			1	·:: 	1		1		1			::.	•••	12
1. Thrush 2. Worms, &c. 2a. Hydatid	2   2				::	····	::		 1  1			•••								:::		2  1 3
Total, Class I  Class II.—Order 1.		45	12	7	7	16	6	8	9	9	6	5,	5	6	8	3	2	3	1	4		278
1. Gout 2. Dropsy 3. Cancer 3a. Tumour 3b. Polypus 4. Noma 5. Mortification			1 	i  	••• ••• ••• •••	1   1			"i … … …	1 	2  2 	2  	1 1 	1 4 	4. 	1 3 	1         1	1 3 1 	1 1 	1 		1 10 22 8 1 
ORDER 2. 1. Scrofula	1 13		1 	1		2			2	2	4s,	2	4	5	4.	4	7	5	2	1		45 4 28
3. Phthisis 3a. Ecomoptysis 4. Hydrocephalus 4a. Abscess	6 4 24	3 1 23	1	  1	1  1	1	4	9	16   18	24	10	13 1 	8  1	8 1  10	5   5	3	2	1 1			:::	116 2 7 3 160
Total, Class II	24	23	2	2	· 1	3	4	9	19	26	14	16	13	15	9	7	9	6	2	1		205

#### F 2—continued.

			,	· · · · · ·						inuec								,				,
CAUSES OF DEATH.	Under 1 year.	1 to 2 years.	2 to 3 years.	3 to 4 years.	4 to 5 years.	5 to 10 years.	10 to 15 years.	15 to 20 years.	20 to 25 years.	25 to 30 years.	30 to 35 years.	35 to 40 years.	40 to 45 years.	45 to 50 years.	50 to 55 years.	55 to 60 years.	60 to 65 years.	65 to 70 years.	70 to 75 years.	75 years and upwards.	Ages not specified.	Total.
CLASS III.—ORDER 1.         1. Cephalitis         2. Apoplexy         3. Paralysis         4. Insanity         5. Chorea         6. Epilepsy         7. Convulsions         8. Brain Disease, &c	12 2   35	8 1   14 	   2	2  1  	1   1 	1   	 1  1  2	 1   4 	1   3 	.: :: :: 3	   2 	1 3 1  1 	 2  2 	 3 1  1  2	 2   1 	 3 3  1	 4 2  1 	1 2 2  	3 1 	3 3 		29 29 16  21 51
•	50	23	3	3	2	1	6	7	4	3	3	7	4	7	4	7	8	5	4	6		157
ÖRDER 2.           1. Pericarditis	4	 1 1	:::::::::::::::::::::::::::::::::::::::	::		3	 "i 1	 4. 4.	 4. 4.	: : 3	:: 3 -3	7	:: : 5 	 3 	 2 2	3	 8 8	 4, 4	::	 2 2		 57 57
ORDER 3.  1. Laryngitis	 25  12 5 1 2	3 9  12 1 	 4  1  9	1  1  3	::::::::::::::::::::::::::::::::::::::	2 4 6	 1  1 	1 1 1 	 1  4 	2 1 	 2  	2 2 1 	 3  1 	 1  1  	  1  1	 1  1  	10  1 1 	 4 1 	 1  1 	4 2 	  1 	4 64 4 51 13 5 3
ORDER 4.  1. Gastritis	16 22     2	6 8	1	1		1 1		2 2   	1 1 1	'3 '4 '1	3	2 1 1 1     1 2	 1  1  1 	1 1    1  1	1 2 1 1	 1     	   1   1 	1 1	2 	2 		26 43 14 5 1 4 2 4 3 8
Order 5.  1. Nephritis 2. Ischuria 3. Nephria 4. Diabetes 5. Stone			1  	 			 1 1	-44 	2  	 3 	1  	 3 	3 :: :: :: ::		 1 	 1 2	3  1 	-4 	3			2  10 3
6. Cystitis			   1		•••									•••		•••	 1			•••	•••	<sub>2</sub>
,,,			2							3								<u> </u>				
ORDER 6. 1. Ovarian Dropsy 2. Uterus Disease, &c											<u></u>				<u>1</u>	:			:::			
ORDER 7.  1. Arthritis													•••	:::								
ORDER 8. 1. Phlegmon	· 3					•••									•••	1  1						 1 3
Total, Class III		63	17	8	2	12	11	18	15	22	14	29	16	16	13	18	33	18	9	16	1	493

## F 2—continued.

CAUSES OF DEATH.	Under 1 year.	1 to 2 years.	2 to 3 years.	3 to 4 years.	4 to 5 years.	5 to 10 years.	10 to 15 years.	15 to 20 years.	20 to 25 years.	25 to 30 years.	.30 to 35 years.	35 to 40 years.	40 to 45 years.	45 to 50 years.	50 to 55 years.	55 to 60 years.	60 to 65 years.	C5 to 70 years.	70 to 75 years.	75 years and upwards.	Ages not specified.	Total.
CLASS IV.—ORDER 1. 1. Premature Birth 2. Cyanosis	37  2 4 14	   7					 	:::		: : : :	•••			•••							,  	37  2 4 21
<del>-</del>	57	7						···	·	•••									<u></u>			64
ORDER 2. 1. Paramenia			· ′		•••	•••			1	4	 2	 2	 1	•••								 10
			•••						1	4	2	2	1									10
ORDER 3.	····		•••	•••		•••				<b>-</b>		•••		•••	·		7	6	10	22		45
ORDER 4.  1. Atrophy and Debility	140	28	4			•••											 				·	172
Total, Class IV	197	35	4				···-			4		2	1				7	6	10	22		291
CLASS V.—ORDER 1.— ACCIDENT OR NEGLIGENCE.  1. Fractures & Contusions 2. Wounds $\begin{cases} a \text{ Gunshot} \\ b \text{ Cuts} \end{cases}$ 3. Burns and Scalds		  1	1  1			1  			1 	 2	1 				1 				 	  1.		6  2 5 1
8a. Sunstroke           4. Poison           4a. Bite of Snake or Insect           5. Drowning           6. Suffocation           7. Other wise	  2	1	 2 	1		 1 1	1 	1	1 	1  1 	1 	•••						i 				10 3
	2	2	4	1	1	3	2	2	2	4	2	•••			1			1	1	1		29
ORDRE 2.—VIOLENT DEATHS IN BATTLE. 1. Gunshot Wounds 2. Sword and Bayonet Wounds	•••	• • •		***	•••	•••	***							•••								
0. O'0001 Willo				····	•••																	,
Order 3.—Homicide.  1. Murder							,															
					···											<u></u>						
Order 4.—Suicide.  1. Wounds { Gunshot   Cut,Stab,&c 2. Poison							•••								  1							  1
:	• • • •														1							1
ORDER 5.—EXECUTION. 1. Hanging	•••	•••			 			···	·			· · · ·		<u></u>	 							***
Violent Deaths (not classed) Open Verdicts—Found Drowned, &c	.,,-																				···	
Total, Class V	2	2	4	1	1	3	2	2	2	4	2			•••	2			1	1	1		30
Causes not specified or ill- defined							•••	141							1		•••				1	2
GRAND TOTAL	481	168	39	18	11	34	23	37	46	65	38	52	35	37	33	28		34	23	44	2	1,299

F 3.

DEATHS from all causes, of Both Sexes, at different ages, registered in Suburban Districts, from 1st January, to 31st December, 1883.

}	1	ī	<del></del>	1	1	<del></del>		1	, I	ber,	1	l.	1	L /		· ·			1		·	
CAUSES OF DEATH.	Under 1 year.	1 to 2 years.	2 to 3 years.	3 to 4 years.	4 to 5 years.	5 to 10 years.	10 to 15 years.	15 to 20 years.	20 to 25 years.	25 to 30 years.	30 to 35 years.	35 to 40 years.	40 to 45 years.	45 to 50 years.	50 to 55 years.	55 to 60 years.	60 to 65 years.	65 to 70 years.	70 to 75 years.	75 years and upwards.	Ages not specified.	Total.
CLASS I.—ORDER 1.  1. Small-pox  1a. Chicken-pox  2. Measles  3. Scarlatina  3a. Diphtheria  4. Quinsy  5. Croup	 5  5 1	 4 3 2 	 1 6 1 10	2 4	 1 1 6 	2 1 12	1  2 	1											•••			 13 8 38 2 45
6. Whooping-cough 7. Typhus (and Infantile	1 1  1 5 162 11 	2 1 2 53 4	2   4 2	3    1 1	2   	6 1	4 2	13    2 	8 1 1 1 2	10    1  3	15	5 2 2	5  1 1 2 1 	3 1   3  3 	10  2 1 	2	  1.	    7	  1 1 	2 1   3 	1  1 	93 5  1 2 10 246 20  2
18. Fyæmia	208	81	26	16	16	1 29	9	16	1 14	1 15	1 17	$\frac{1}{10}$	14	9	17	$-\frac{1}{3}$	$\frac{1}{2}$	9	 2	6	 1	10 520
ORDER 2.  1. Syphilis 2. Stricture of the Urethra 3. Hydrophobia 4. Glanders	5		1		::										1						;; :::	7
ORDER 3.  1. Privation	12 2 				·	 1				•••	2			3								 12 3  14
Order 4.	. 14					1					2	1	2	3	3	1	1	•••		1		29
1. Thrush	5   5					$-\frac{1}{2}$		•••	 1 1													5 1 2 8
Total, Class I	232	81	27 	16	16	32	9	16	15 —	15	19	11	16	12	21	4	3	9	2	7	1	564
CLASS II.—ORDER 1.  1. Gout  2. Dropsy  3. Cancer  3a. Tumour  3b. Polypus  4. Noma  5. Mortification	1   		 1 	2 2	:::::::::::::::::::::::::::::::::::::::	 1   1	 2  1  1	::	 1   	 1  1  1	 2  2 	1 2   1	1 3 2 1 1 	2 5 	 7 1  1	3 3 	1 1 9   1 -12	 3 5 1  2	 1 3  	 2   1	1  	2 23 39 12 2  9
ORDER 2.  1. Scrofula	2 27 15  6 	 25 9  4 1	2 2	2   	 1  1 2	 2  	4 4	 17  	2  31  	 45  	26 	 31 1 	 27  1	1  18 1 	14	8  8	3  	 2  1		41 	 2  	5 56 255 2 10 4
Total, Class II	52	39	3	4	2	4	8	17	35	48	30	36	36	27	24	14	15	14	4	4	3	419

#### F 3—continued.

CAUSES OF DEATH.	Under 1 year.	1 to 2 years.	2 to 3 years.	3 to 4 years.	4 to 5 years.	5 to 10 years.	10 to 15 years.	15 to 20 years.	20 to 25 years.	25 to 30 years.	30 to 35 years.	35 to 40 years.	40 to 45 years.	45 to 50 years.	50 to 55 years.	55 to 60 years.	60 to 65 years.	65 to 70 years.	70 to 75 years.	75 years and upwards.	Ages not specified.	Total.
CLASS III.—ORDER 1. 1. Cephalitis	•••	15 3   32 	3   6 1	2 1 3	1 1 1 3	3   2  	3  1  1  3	1 1  4  3	2 1   4  	2 3 1 1  6 	 1 1  2  2	2 4 1 2  2  2	6 1  2  1	 5 3 1  1  3	1 3  1  1	6 4  1  2	10 6  1  2	1 7 7 . 5 2	1 5 1   1	7 6   	 1  	66 68 32 6  28 134 27
ORDER 2. 1. Pericarditis 2. Aneurism 3. Heart Disease, &c	  7	 1 1				4.	:: :3	2  6	4.	7	7 7	10	10	1 9 10	· 5	1 8	14	1 15 16	 4. 4.	7		3 2 121 126
ORDER 3. 1. Laryngitis	61	3 19  19 4  1	5	1 2  2 1 	1 1  1 	 2  4  1	 1 1  1	 1 1  	2 5 1 8	1 1 7 3 	 1  5  7	2 4 2 	5 1 3 9	1 2 4 1 	4 1 1 2 8	4 2 1 7	 11  3 1 2 	 5 1 1 	 4 1 1 2 1 	1 7 3	 1 2 	7 129 7 107 34 12 6
ORDER 4.  1. Gastritis	30 49 1  1  2 	7 17 1  	1 2 1 1	1	1	1 3   1 		3 2  	 1 1   	 4 5  1 	1 1 4   1 	2 1 2   1 	 1 3  1 1 	 1 2   	1 1   	 1  1  1	1 1 1 1 1	 1 1  	3   1 	1 2	1   	47 87 24 8 2 1 8 4 
13. Hepatitis 14. Jaundice	91	25	4	 1  3	2	6		7	4	1  14	 1  8	9	2  5  14	1 4 1 10	3  2  8	1  5  8	 3  6	 4.  6	1 1 2  8	1  5	   1	7 31 1 239
1. Nephvitis 2. Ischuria 3. Nephvita 4. Diabetes 5. Stone 6. Cystitis 7. Kidney Disease, &c	1		1   1 2			:::	 1 1  		1    1	5 : : : 5	1  1  	3 1  1 5	 1   1 2	 2   1 3	 2 1  	 2 2  2 6	2 1	  2  2	:::::::::::::::::::::::::::::::::::::::	 1  .1 	:::::::::::::::::::::::::::::::::::::::	2  21 6  3 7
ORDER 7.  1. Arthritis  1.a. Ostitis, Pericstitis, &c.  2. Joint Disease, &c						1		:::		:::::::::::::::::::::::::::::::::::::::	::				1	: : : .	:::				:::::::::::::::::::::::::::::::::::::::	1  1 2
ORDER 8.  1. Phlegmon	5 5	122	31	12	8	23		27	24		30		  45		32	 1  1 44		   46	29	38	· · · · · · · · · · · · · · · · · · ·	1 5 6 1,075

#### F 3—continued.

.																						
CAUSES OF DEATH	Under 1 year.	1 to 2 years.	2 to 3 years.	3 to 4 years.	4 to 5 years.	5 to 10 years.	10 to 15 years.	15 to 20 years.	20 to 25 years.	25 to 30 years.	30 to 35 years.	35 to 40 years.	40 to 45 years.	45 to 50 years.	50 to 55 years.	55 to 60 years.	60 to 65 years.	65 to 70 years.	70.to 75 years.	75 years and upwards.	Ages not specified.	Total.
CLASS IV.—ORDER 1. 1. Premature Birth 2. Cyanosis 3. Spina Bifida 4. Other Malformations. 5. Teething	6 3 5 29								•••	•••											•••	78 6 3 5 44
	121	15								۰۸							,					136
ORDER 2. 1. Paramenia										-	2	2	 1									
		-						<u> </u>	_ 1	4	2	2	1			<u></u>			<u> </u>		<u></u>	10
ORDER 3. 1. Old Age		ļ		ļ	ļ				<u></u>			<u></u>					17	10	13	54		94
ORDER 4.  1. Atrophy and Debility		-	5	 	ļ			 		ļ				 								312
Total, Class IV	380	63	5	ļ				<u></u>	1	4	2	2	1				17	10	13	54		552
CLASS V—ORDER 1.  ACCIDENT OR NEGLIGENCE  1. Fracture & Contusions  2. Wounds { a. Gunshoi             b. Cuts             3. Burns and Scalds             3a. Sunstroke             4. Poison  4a. Bite of Snake or Insect             5. Drowning  6. Suffocation             7. Otherwise	t t t	 2  2  2  4	1  2  3  	 1  2 	1    	3  1  6 2	1  1  3  5	  1  2 	4  1  3  1	1  2  1 1  2 	4. 2  1  1  8	2 1 3	4 1 5	1 1  1  2 	2   1  3	3   1  4	1	1 1 2	1	1  1  		29 3 3 8 2 6  29 8 2
ORDER 2. VIOLENT DEATHS IN BATTLE		-										-				<u> </u>		<b>-</b>				
Gunshot Wounds     Sword and Bayonet     Wounds     Otherwise												•••			•••						•••	
																	•••					
ORDER 3.—HOMICIDE.  1. Murder																					•••	
ORDER 4.—SUICIDE.						<u> </u>		-			-								<u> </u>	<del></del> -	ļ	
1. Wounds (Gunshot 2. Poison &c 3. Drowning										1			•••	•••						1		1
4. Hanging 5. Otherwise					•••			••• ••• •••	1 		  1		 1 1		2 					•••		4 2
				•••					1	1	1	1	2		2				 	1	 	9
ORDER 5.—EXECUTION. 1. Hanging			`				•••															
Violent Deaths, not classed (Open verdicts — Found drowned, &c.											,					``						
Total, Class V.	4	4	- 6	3	1	12		3	10	8	9	4	7	5	5	 4	 2	 2	 1	<u>4</u>		99
Sudden Deaths (cause un- ascertained)			<u></u>		-										J					4		99
Causes not specified or ill- defined						1						<del>.,.</del>			744	•••		***		<u></u>	***	<u> </u>
GRAND TOTALS			72	35	27	72	38	63	85	$\frac{\dots}{126}$	90	98	105	88	83	67	96	81	49	$\frac{1}{108}$	11	2,715
		·	<u> </u>				-   - <del></del>	-			·	!		أستوا	- 							

G 1.

DEATHS from all causes, of Males, at different ages, registered in the Country Districts, from 1st January to 31st December, 1883.

)																				<del></del>		<del></del> 1
CAUSES OF DEATH.	Under 1 year.	I to 2 years.	2 to 3 years.	3 to 4 years.	4 to 5 years.	5 to 10 years.	10 to 15 years.	15 to 20 years.	20 to 25 years.	25 to 30 years.	30 to 35 years.	35 to 40 years.	40 to 45 years.	45 to 50 years.	50 to 55 years.	55 to 60 years.	60 to 65 years.	65 to 70 years.	70 to 75 years.	75 years and upwards.	Ages not specified.	Total.
				1												_				1		
CLASS I.—ORDER. 1.  1. Small-pox  1a. Chicken-pox  2. Measles  3. Scarlatina  3a. Diphtheria  4. Quinsy  5. Croup  6. Whooping-cough  7. Typhus (and Infantile)	7 1 3 2 21 17	2 3 7 4 13 3	 1 2 2 1 18 2	 1 4 14 2 12 	 3 9  13	2 3 14 1 17	  1 7 1 1	 1 		 1	 1  2 		  1 2		(	 1 	  1 	  1	  1 			 14 17 83 15 95 22
Fever)	8 7  10 15 98 11  1	3   1 7 33 5  	4 3 4 1	1   1  	1	5 2 2 2 3	12  2  1  1 1	16   1 1 1  	19   .	14   1  1 	6   1 1   2	3  2 1 2  1 1	3   1 2 2 	2 1   4 5   4 	5   4 2  	2   1 5 1  1 	2 1  1 4 4 1 	3  2 1 4  	1  1 6  	2 1  2 3 6  	2   1  1 	113 11  1 22 50 178 22  5 18 3
	201	81	57 ——	35	26	51	27	23	22	19	13	10	11	16	12	11	16	11	9	14	4	669
ORDER 2. 1. Syphilis	2  			••• ••• •••	· : : : : .	::: :::			···	•••	1 1 		1 		1  			1 1 	::: :::			5 3 
,	2						•••				2		1		1	•••		2	•••	•••		8
ORDER 3.  1. Privation	iö 		•••						 	.1 	  4	  1 5	3   1 4	1  1 1	1   1 6	3  1 2	6	3   1	1  1	1   1	4   3	25 10 1 7 29
	10								1	2	4	6	8	3	8	6	8	5	2	2	7.	72
ORDER 4. 1. Thrush 2. Worms, &c. 2a. Hydatid	11	1	1				 1	 2			 1	:::	 "i	 1	 1	:::						13 <sub>7</sub>
	11	1	1				1.	2			1		1	1	1							20
Total, Class I	224	82	58	35	26	51	28	25	23	21	20	16	21	20	22	17	24	18	11	16	11	769
CLASS II.—ORDER 1. 1. Gout 2. Dropsy 3. Cancer 3a. Tumour 3b. Polypus 4. Noma 5. Mortification	1 	3 1 	 2 1  			 1 2 1 	 1 1  		3	 1 2 	 4  	 3 5 1 	 2 5  	3 10 1 	5 8 2 3	 9   3	10 13 2 	 3 12 1 	 5 9 	 6 8 	 1 1  	 60 87 9  1
o. moraneadul	<b> </b>								l							<u> </u>						
ORDER 2.  1. Scrofula	32	1 12 4  4 	3  3 		2	 4. 	1  1  1	 17 	 28  1	3  42 1 	2  38 	38	1  31 	14  23 2  1	 23 	 13  2	7	 8 	14  2 	1 1	 3 	173 10 45 292 3 15 7
,	50	21	4		2	4	3	18	29	43	40	38	32	27	23	15	7	8	2	3	3	372
Total, Class II	51	27	7	1	2	9	6	18	32	46	46	48	39	41	41	34	34	25	16	17	5	545
( <u> </u>	i		<u> </u>	<u> </u>	1	1	ι	1 .			<u> </u>	1	· .	1		1	<u>'</u>	ι			·	

# G 1—continued.

CAUSES OF DEATH.	Under 1 year.	1 to 2 years.	2 to 3 years.	3 to 4 years.	4 to 5 years.	5 to 10 years.	.10 to 15 years.	15 to 20 years.	20 to 25 years.	25 to 30 years.	30 to 35 years.	35 to 40 years.	40 to 45 years.	45 to 50 years.	50 to 55 years.	55 to 60 years.	60 to 65 years.	65 to 70 years.	70 to 75 years.	75 years and upwards.	Ages not specified.	Total.
CLASS III.—ORDER 1.  1. Cephalitis 2. Apoplexy 3. Paralysis 4. Insanity 5. Chorea 6. Epilepsy 7. Convulsions 8. Brain Disease, &c	21 6 -1   196 7	8 1   30 1	2 5 3	2	2 1   2 	5 1  3  5	2  1  1  2	3    1  2	1  1  2  7	3 1 1  2  8	2  3 1  2  5	 6 2 4  1  4	3 7 2  6 	1 5 11 2  3 	 4 7 4  2	2 9 3   6	1 10 9 1  1  2	1 5 12  4  7	 7 8 1  1  6	 5 11  2  2	4	53 70 76 17  33 231 86
-	231 	40	10	2	5	14	6	6	11	15	13	17	24	26	26	20	24	29	23	20	4	566
ORDER 2.  1. Pericarditis 2. Aneurism	2 8			     	 1 1	 2	1  3	4.	10	 3	 6	1 4 19	4 1 15	 3 23	 1 25	 3 21	 1 32	1 3 29	1 3 21		 2	8 22 233
	10				2	2	4	4	10 	3	6	24	20	26	26	24	33	33	25	. 9	2	263
ORDER 3.  1. Laryngitis	2 80 2 42	22  19	8  6	 6  2	3 3.  6	1 9 1 8		 3 10	2 1 16	1 5 15	 2 13	 2 3 21	5  20	7 2 22	 6 2 18	7 1 8	16 2 7	14 1 1 11	10 11	18  6	 2 1 5	6 218 26 26 269
Lungs, pulmonary 5. Asthma 6. Lung Disease, &c	10  3	5		1 1	1  1	1 		i		1	$egin{array}{c} 1 \ 2 \ 2 \end{array}$	3	2	1 5	$\begin{array}{c c} 1 \\ 1 \end{array}$	4	3	2 2	4	3		35 29
o. Bung Disease, &c	139	46	14	10	14	 20	4	 14	20	$\frac{1}{24}$	20	$\frac{1}{32}$	30	37	28	23	31	31	26	$\frac{1}{28}$	8	16 599
ORDER 4.  1. Gastritis	16 26 4  1 5 3  3  3 	1 8	 1   	3	2 	3 1   1  	3 2  	3 2     	5 2 1 1 1	 4 .1  1     1 	4	1 2 1	1 1 2  1  1  1 1 8	2 1  1 2   1 	5 1 1 2 1 2 2 6	3 2     2 1 4	2 3 1 2  2  1 1 5	2 3 2 1  2 1 1  1  2 1 4 1	2 2	1 2 1	1 1	28 80 26 3 1 8 13 4  17  19 14 41 1
	- 66	9		3	3	6	5	6	9	8	8	5	16	14	20	12	17	21	9	4	3	246
ORDER 5.  1. Nephritis 2. Ischuria 3. Nephria 4. Diabetes 5. Stone 6. Cystitis 7. Kidney Disease, &c.		  	::			1  1 	1 ., 1  1		 1   1	 2 1  1	1  1   1	4   	 1 1  2	 1  1 1	1 1 5 2 2 1	 2 2 1 2 1	2  2 1 1  4	 5 1  3 2	3 1 1 1 1 2	3  1  2		12 2 27 10 5 13
		·				2	3		2	4	3	5	4	3	13	8	10	11	11	7		86
ORDER 6. 1. Ovarian Dropsy 2. Uterus Disease, &c					·										···	•••						
ORDER 7.				 				 	<u></u>	 		 	···				 			·   		•••
1a. Ostitis, Periostitis, &c. 2. Joint Disease, &c							1	·	•••			•••			1						•••	
							1	2	<u> </u>						1		<del></del>					4
ORDER 8. 1. Phlegmon 2. Ulcer 3. Skin Disease, &c	· 4	:			1 						·						1 	 1				1 2 4
-	4				1							·	<del></del>				1	1				7
Total, Class III	450	95	26	15	25	44	23	32	52	54	50	83	94	106			116		94	68	17	1,771

#### G 1-continued.

CLIES IV—CHINE I.  1. Permature Brit  1. 1. Permature Brit  1. 2. Gyanes S.  1. 3. 6 37  1. 3. 6 37  1. 4 5 5 7  1. 5 6 18 1 2  1. 6 18 1  1. 6 18 1  1. 7 2 1  1. 6 18 1  1. 6 18 1  1. 6 18 1  1. 6 18 1  1. 6 18 1  1. 6 18 1  1. 7 2 1  1. 8 2 8 8 8 8 8 8 8 8 8 8 8 8 8 8 8 8 8		1	1	 I	1	ì	<u> </u>		1	1	<del></del>	1	1	1	ī	<del></del>	ī				ī	Ϊ́	i
1. Personary Berth		Under 1 year.	1 to 2 years.	유	3 to 4 years.	4 to 5 years.	5 to 10 years.	10 to 15 years.	15 to 20 years.	20 to 25 years.	25 to 30 years.	30 to 35 years.	35 to 40 years.	40 to 45 years.	l 유	50 to 55 years.	55 to 60 years.	60 to 65 years.	.65 to 70 years.	70 to 75 years.	75 years and, upwards.	Ages not specified.	Total.
1. Personary Berth	,																						
ORDER 4	1. Premature Birth 2. Cyanosis 3. Spina Bifida 4. Other Malformations	10 50	  37																•••				1  10 87
1. Attrophy and Debility   163   19   1	Order 3.																	49	40	110	281		488
CLASS V — ORDER 1—  ACUMSMY CON MODIFICATION  1 2 2 1 6 7 14 27 25 12 20 14 21 14 8 7 5 2 4 7 199  2. Wounds { 6. Guanhot	1. Atrophy and Debility		-						<del></del>	<del> </del>		<del> </del>				-		-	-	<del> </del>		-	
ACCIDENT ON NECHICENCE. 1. Fractures & Contusions 1 2 2 1 6 7 7 14 27 25 12 20 14 21 14 8 7 5 2 4 4 7 199 2. Wounds { a. Guashot	, Com, Oans 17		-	<u> </u>	<del></del>	<del></del>		<del></del>		<del> </del> -	<del> </del>		ļ <del></del>	<del> </del>			<del>                                     </del>		-	-	-	-	
ORDER 2.— VIOLENT DEATHS IN BATTLE. 1. Gunshot Wounds 2. Sword and Bayonet Wounds 3. Otherwise  ORDER 3.—HOMICIDE. 1. Murder 2. Manslaughter  ORDER 4.—SUICIDE. 1. Wounds Gunshot 2. Poison 3. Drowning 4. Hanging 5. Otherwise  ORDER 5.—Executions 1. Hanging 1. Wounds 1. Wounds 2. Poison 3. Drowning 4. Hanging 5. Otherwise  ORDER 5.—Executions 1. Hanging 1. Wounds 1.	Accident or Negligence 1. Fractures & Contusions 2. Wounds { a. Gunshot b. Cuts 3. Burns and Scalds 3a. Sunstroke 4. Poison 4a. Bite of Snake or Insect 5. Drowning 6. Suffocation	 5  2 4	7 1 1  5 1	5  1 1 7 	3  2 		1  3 2 1  17 	7  1  10 	2  2 2   4. 	1 1 1 1  10 1	3 1 2  2 1 14 	2  2  11  2	1 1  1  9	3  2  9	2 4  8 1	1 1 2  12 	1   5 	1 1 1  3  2 1	 1 2  2  1	1 1  1 1  2	1 1 1 2 	1 4 2	21 9 33 14 24 3 137 10 7
VICENT DRATHS IN BATTLE   1. Gurshot Wounds   2. Sword and Bayonet   Wounds   3. Otherwise   3			11	14						4.9	40	49		40		.01	14	7.0	.			13	407
1. Murder	VIOLENT DEATHS IN BATTLE. 1. Gunshot Wounds 2. Sword and Bayonet Wounds	•••		 			 	:::	 				•••		<b>,</b>	 			·	: :			
1. Wounds {Gunshot	1. Murder			•••				•••	•••	-··													
Order 5.—Execution. 1. Hanging	1. Wounds {Gunshot Cut,Stab,&c. 2. Poison 3. Drowning 4. Hanging									  2		  1	3  1	  2	i 	1  1	  2		1 		2  1	1 	7 3  9
Order 5.—Execution. 1. Hanging										3	3	1	4	2	ĺ	3	3	. 2	1	<u></u>	3	1	27
Violent Deaths, not classed (Open Verdicts—Found Drowned, &c.)			•••	···	···						1												1
Causes not specified, or ill- defined	Open Verdicts—Found				-;-	·				•••									<u> </u>				·
Causes not specified, or ill- defined	Total, Class V	12	17	14	11	1	30	25	24	47	52	30	38	30	38	34	17	18	12	9	13.	15 ——	
												.:.			1	1		,	1			6	
	GRAND TOTALS	1,065	277		62	54	134	82	99	154	173	146	185	184	206	212	155	241	222	240	395	62	4,454

G 2.

DEATHS from all causes, of Females, at different ages, registered in the Country Districts, from 1st January to 31st December, 1883.

1											000.		<u> </u>	·			<u></u>					
CAUSES OF DEATH.	Under 1 year.	1 to 2 years.	2 to 3 years.	3 to 4 years.	4 to 5 years.	5 to 10 years.	10 to 15 years.	15 to 20 years.	20 to 25 years.	25 to 30 years.	30 to 35 years.	35 to 40 years.	40 to 45 years.	45 to 50 years.	50 to 55 years.	55 to 60 years.	60 to 65 years.	65 to 70 years.	70 to 75 years.	75 years and upwards.	Ages not specified.	Total.
CLASS I.—ORDER 1.  1. Small-pox  1a. Chicken-pox  2. Measles  3. Scarlatina  3a. Diphtheria  4. Quinsy  5. Croup  6. Whooping-cough  7. Typhoid (and Infantile Fever)  8. Erysipelas  9. Metria  10. Carbuncle	2 4 6 8 12 5 9	32 81 97 5	 2 3 11  10 2 5 1	7 13  7 	11 15  11 1 3 	 5 33  10 	11   	 2   19	1	9 1	··· ··· ··· ··· ··· ··· ··· ··· ··· ··	 1    3  1	 1  1 2	    2	4	4. 2	  	   2			   3	 2 10 19 101 1 55 22 114 15 11 
11. Influenza 12. Dysentery 13. Diarrhœa 14. Cholera 15. Ague 16. Remittent Fever 17. Rheumatism 18. Pyæmia	11 13 83 9   	1 6 30 4  1  77	1 3 2  1  41	2 2  1  	   2	1 1   1 	1   3 	1   1 	   1 	1   1 1 		 1 1  2  10	  1 2 	2 1 5	1  3    	1   2  2 	1 1   	1 1 	2 2   	1  1   		16 32 130 18 1 4 13 4
ORDER 2.  1. Syphilis														1  					•••			3 .: .:. 3
ORDER 3.  1. Privation 2. Want of Breast Milk 3. Purpura and Scurvy 4. Alcoholism:— a. Del. Tremens b. Intemperance	 6 				::	1  1 	1	::						1	::	   2					  	3 6 1
ORDER 4. 1. Thrush 2. Worms, &c. :		1 				2							  1							····		11 1 1 1
Total, Class I	10	1 78	41	33	1 34	 6 <b>5</b>	27	24	20	16	 12	12	$\frac{1}{12}$	 8		13	 4	 4	-4	3	 5	603
CLASS II.—ORDER 1.  1. Gout 2. Dropsy 3. Cancer 3a. Tumour 3b. Polypus 4. Noma 5. Mortification ORDER 2.	 2			  1 	 1  1  2	1   		:::::::::::::::::::::::::::::::::::::::	 1  1 	 1   2 3	 1  	2 1 2 	:: 3 3 :: :: :: 6	 4 7 1  1	2 8 3  13	 5 4 1  1 11	6 5	 5 6  	 1 3   1 5	:131 :: :   5		33 40 13  2 5
1. Scrofula	22 4  9  35	14 2  1  17	1 2 ,  3	 1   1	1 1	6	7 1 8	 12   12	25  25 	25  1 26	 24  	1  17  1	 15  	9	2 1	8   8	4	 1   1	1	: : : : : : : : : : : : : : : : : : : :	5   5	3 39 167  10 4 223
Total, Class II	37	17	3	2	3	7	8	12	27	29	26	24	21	22	16	19	15	12	6	5	5	316

#### G 2—continued.

CAUSES OF DEATH.	Under 1 year.	1 to 2 years.	2 to 3 years.	3 to 4 years.	4 to 5 years.	5 to 10 years.	10 to 15 years.	15 to 20 years.	20 to 25 years,	25 to 30 years.	30 to 35 years.	35 to 40 years.	40 to 45 years.	45 to 50 years.	50 to 55 years.	55 to 60 years.	60 to 65 years.	65 to 70 years.	70 to 75 years.	75 years and upwards.	Ages not specified.	Total.
CLASS III.—ORDER 1. 1. Cephalitis	145 2	10 1   40 	3    6 2	2	1  	5 1 1  4 	3   1  2	 1  3 	3 1 2  2  1	3 2  1  2	 1   1	 1 3  2 	1 5 1 1  1	1 5 1 3  2 	 1 1  2  2	1 4 3   2	7 4 1  1	3 5 1	3  1 	 4 3   1	1  - 1   1	53 45 23 10  18 191 25
ORDER 2. 1. Pericarditis						12 1  4 5	2 2	 3	1  8 9	8  5	2  3	8   7	1 1 10 11	 2 2	1  8 9	10  1 11 12	 10 10	 6 6	1  3 4	 11 11	3°	7 1 99 107
ORDER 3.  1. Laryngitis	2	1 31  20 3 1	1 11  6 	2 6  4 3	 5  1	5 9  8 	1  4 1 1	3  6 1 1	1 2 11 1	 2 11 1 1	 1 16 3 	 4 2 13	2 2 4  1	 1 5 1 1	3  4 2	 5  3  1	12 2 1 	12 1 5	 5 2 6 1 3	7  4 2	 1 3 1 	11 161 16 155 29 13 3
ORDER 4.  1. Gastritis	22 27 4 1	13 6  1	19 1 3 1 	3 1 	6	3 2 	1 1 1 	1 9  1	15 3 3 1 	15  3 2 	21 1 3 3 		9 1 2	9 3 4 1 1 	9 3 1 1 1 	9 1 1 1	16 1 3 2 	19 2   1	17 2  1	13	5	388
7. Heus 8. Intussusception 9. Stricture of Intestines 10. Fistula 11. Stomach Disease, &c. 12. Pancreas Disease, &c. 13. Hepatitis 14. Jaundice 15. Liver Disease, &c.	2  3  4		1	1  1 		1 		1	  1 1 1	1  2	1   2		   2	   4 1	1   2  4	  1  2	1  1  3		2 	1		8 1  11  13 7 30
16. Spleen Disease, &c  ORDER 5.  1. Néphritis		21	7.	6		6	4	13 	1 11 2 		10 1 1 1	5  6	1 2	15 1  1	 14 	11 2 	11	5 2	5	3		1 229 10 1 18
4. Diabetes	1				:: :: ::	  1		1	1   3	1	  3	   6	1  4	1 3		1 4		1  1 4	2   5	  1		3 37
ORDER 7. 1. Ostitis, Periostitis, &c.				 			::: :::		3		2 2	1	2			1					1	10
ORDER 8.  1. Phlegmon				1		-,-	:::		2 2  1			:::	.:.			 i	::	.:		1		3 - 4 - 1 4
TOTAL, CLASS III	2		37	24	7	46	21	33	1 53	37	1 42	46	48	42	38	1 48	 50	43	36	37	9	5 1,145

# G 2—continued.

CAUSES OF DEATH.	Under 1 year.	1 to 2 years.	50 3	to 4	4 to 5 years.	5 to 10 years.	10 to 15 years.	15 to 20 years.	20 to 25 years.	1 2	30 to 35 years.	35 to 40 years.	40 to 45 years.	45 to 50 years.	50 to 55 years.	55 to 60 years.	60 to 65 years.	65 to 70 years.	70 to 75 years.	75 years and	apwaras. Ages not specified.	Total.
CLASS IV.—ORDER 1. 1. Premature Birth 2. Cyanosis 3. Spina Bifida 4. Other Malformations 5. Teething	1 1 7	•••														,						1 7
	133	41		.,.			ļ			·		-	·	·	·		· · · · ·	1	T	Ī,	-	174
ORDER 2. 1. Paramenia								 1	1 14		12			2	•••			:::			ر: ا	1
								1	15	20	12	17	13	2			·		<b> </b>		5	85
ORDER 3. 1. Old Age																	33	20	42	112	-	209
ORDER 4.  1. Atrophy and Debility  Total, Class IV		16 57	1				F			20	12	17				 				-	ļ	176
7,		-	<u> </u>			···	···	<u> </u>	15		- 12	17	13.	2	<u></u>	<u> </u>	33	20	42	112	7	644
CLASS V.—ORDER 1. ACCIDENT OR NEGLIGENCE. 1. Fractures & Contusions 2. Wounds $\begin{cases} a. & \text{Grunshot} \\ b. & \text{Cuts} \end{cases}$ 3. Burns and Scalds 4. Poison 4a. Bite of Snake or Insect 5. Drowning 6. Suffocation 7. Otherwise	 3 	1  6  2  4 2		6 4	1 2	4  3 · 2 1  5	3   6 	 3  2  3	2  3 1 2  3	1  1  1	4 1 1	1		1	   1 1	1 	 1   1	   1     1 		1	2   1	25 1 1 41 4 12 1 32 11
	16	15	ļ			<u> </u>					<b> </b> -	ļ	<u> </u>								<u>  ···</u>	
	16	15	6	11	3	15	10	8	12	4	6	2	•••	6	2	2	2	2		4	3	129
ORDER 2.— VIOLENT DEATHS IN BATTLE.  1. Gunshot Wounds 2. Sword and Bayonet Wounds 3. Otherwise															:::							
	•••							•••								•••						
ORDER 3.—HOMICIDE.  1. Murder  2. Manslaughter	···		•••					•••						<i>i</i>								
ORDER 4.—SUICIDE.  1. Wounds {Gunshot Cut,Stab,&c.} 2. Poison							::						::							···		
1 4. Hanging	•••				•••		•••	•••								.: <b>.</b>					ļ	
5. Otherwise					•••		<u>`</u>					1									:::	"1
						"						2										2
ORDER 5.—EXECUTION. 1. Hanging			:								•••											
Violent Deaths, not classed (Open Verdicts—Found Drowned, &c.)	}																		•••			
Total, Class V	16	15	6	11	`3	15	10	8	12	4	6	4		6	2	2	2	2		4,	3	131
Causes not specified or ill- defined						1			1	1			1	1			1				2	8
GRAND TOTAL	845	295	88	70	47	134	66	<b>7</b> 8.	128	107	98	103	95	81	64	82	105	81	88	161	31	2,847

G 3.

DEATHS from all causes, of Both Sexes, at different ages, registered in the Country Districts, from 1st January, to 31st December, 1883.

CAUREN OF DEATH.    2	}	1	<del></del>	<del>:</del>	1	1	<del></del>			<u> </u>	1	1	1	1		<del></del>							
1. Smell-pex 1. Chicken-pox 1. 2	CAUSES OF DEATH.	Under 1 year.	1 to 2 years.	2 to 3 years.	3 to 4 years.	4 to 5 years.	5 to 10 years.	10 to 15 years.'	15 to 20 years.	20 to 25 years.	25 to 30 years.	13	35 to 40 years.	40 to 45 years.	유	50 to 55 years.	유	\$	3	70 to 75 years.	75 years and upwards.	Ages not specified	Total.
10. Carbuncie	1. Small-pox 1a. Chicken-pox 2. Measles 3. Scarlatina 3a. Diphtheria 4. Quinsy 5. Croup 6. Whooping-cough 7. Typhus (and Infantile Fever) 8. Erysipelas 9. Metria	2 11 1 9 2 29 29 29	5 5 15 5 22 10 8	3 5 32 1 28 4 9	1 11 27 2 19 	 4 24  24 1	2 8 47 1 27 	1 18 1 1  23	3   35	1    34	2   23 1	1  2   13	1   6	 2 2   7	   4	1 9	1   6 2	1    3	 1  5	1   	   2 2		2 24 36 184 16 150 44 227 26
Carrier   Carr	10. Carbuncle 11. Influenza 12. Dysentery 13. Diarrhœa 14. Cholera 15. Ague 16. Remittent Fever 17. Rheumatism	21 28 181 20  1	2 13 63 9  1 	 4 7 2  1 1	3  1		3 3 3 	2 1 1   4 1	 1 1 1 1   2 2	   2 2	1 1  1  2 2 	 1 1   2 2	 2 2 3 1  1 3 	1 2 2  1 2	7 .1  4	1 4 5 	3 6 1 	1 5 5 1 	2 2 5 	3 8 	2 4 6 1 	 1  1 	1 38 82 308 40 1 9 31 7
1. Privation	1. Syphilis			, ,	 	 				 		1 		1 			•••		1			•••	8 3 
1. Thrush	1. Privation 2. Want of Breast Milk 3. Purpura and Sourvy 4. Alcoholism— a. Del. Tremens						"i …		•••		1		 1 7	1 4	2 1	1 6	 1 4		 1 1	1 	 1		16 2 8 37
1. Gout	1. Thrush	21	2	1	::	1		1	2			1 1		2 2	1 1	1 1							33 33
Order 2.  1. Scrofula	1. Gout 2. Dropsy 3. Cancer 3a. Tumour 3b. Polypus 4. Noma 5. Mortification	3 3 	3 1  1	2 1 	  1 1	 1 	2 , 1   1	1 1   1		4  1 	2 2   2	5  1  2	6 3  1	5 8  	7 17 2  1	7 16 5  3	13 1  4	16 18 2  2	8 18 1  1	6 12   1	7 11 1 	1 1  	93 127 22  3 21
Total, Class II 88 44 10 3 5 16 14 30 59 75 72 72 60 63 57 53 49 37 22 22 10 861	1. Scrofula 2. Tabes Mesenterica 3. Phthisis 3x. Hæmoptysis 4. Hydrocephalus	3 54 10  18 	1 26 6  5	1 3 3 	1 	1  2	 10 	1  8  2	 29  1	 53  1	 67 1 	2  62 	1  55  1	1  46 	1 32 2 	 25  1	 21  2	,  11  	:: 9 :: ::	3	1  1 	8 .:.	13 84 459 3 25 11
		88	44	10	3	5	16	14	30	59	75	72	72	60	63	57	53	49	37	22	22	10	861

### G 3—continued.

CAUSES OF DEATH.	Under 1 year.	1 to 2 years.	2 to 3 years.	3 to 4 years.	4 to 5 years.	5 to 10 years.	10 to 15 years.	15 to 20 years.	20 to 25 years.	25 to 30 years.	30 to 35 years.	35 to 40 years.	40 to 45 years.	45 to 50 years.	50 to 55 years.	55 to 60 years.	60 to 65 years.	65 to 70 years.	70 to 75 years.	75 years and	Ages not specified.	Total.
CLASS III.—ORDER 1. 1. Cephalitis 2. Apoplexy 3. Paralysis 4. Insanity 5. Chorea 6. Epilepsy 7. Convulsions 8. Brain Disease, &c	12 1  341 9	2   70 1	5    11 5	4	3 1   2 	10 2 1  7  6	5  1  2  4	3 1   4  2	4, 1 2, 1  4,  8	3 5 1 2  2  10	2 : 3 2  2	7 3 7 3 5	1 8 8 3  9	2 10 12 5  5	 5 8 4  4 	3 13 6   8	1 17 13 2  1  3	 4	10 8 1  2  7	9 14  2  3	1 4 1 	115 99 27  51 422
ORDER 2.	403	91	21	4	6	26	12	10	20	23	15	25	36	39	32	30	37	38	28	28	7	931
1. Pericarditis 2. Aneurism 3. Heart Disease, &c	14				1 1	1 6	3  5	·     <del></del>	1 18		 9	1 4 26	5 1 25	3 25	1 1 33	4 32	 1 42	1 3 35	2 3 24	 20	 2	15 23 332
ORDER 3.	16				2	7	8	7	19	8	9	31	31	28	35	36	43	39	29	20	2	370
1. Laryngitis 2. Bronchitis 3. Pleurisy 4. Pneumonia 4a. Congestion of the	122 2 63	1 53  39	1 19  12	2 12  6	3 8 	6 18 1 16	1  7	3 3 16	3 3 27	1 7 26	 1 3 29	 6 5 34	7 2 24	8 3 27	9 2 22	12 1 1 11	28 4 8	26 2 16	15 2 17	25  10	 2 2 8	17 379 42 424
Lungs, pulmonary 5. Asthma 6. Lung Disease, &c	18 2 3	8	     1	3 1 1	2 1	1	2 1 	$egin{array}{c} 1 \\ 2 \\ 1 \end{array}$	2 	$egin{array}{c} 2 \\ 2 \\ 1 \end{array}$	4 2 2	$\begin{bmatrix} 2\\ 3\\ 1 \end{bmatrix}$	2 3 1	6	3 1	2 4	1 4 2	3	7	5	1	64 42
,	214	102	33	25	20	42	11	26	35	39	41	51.	39	46	37	$\frac{2}{32}$	47	$\frac{1}{50}$	43	41	13	987
ORDER 4.  1. Gastritis	53 ·8 ·1 1 7 3 	14 14   1   	1 4 1  1  1 	3 44 1 1	2      	3 5 1 1 1	1 4 3     	1 12 2  1  1 	3 8 3  1      2 1	7 3 1 1 3 1	1 7 3 1 2 3	1 2 1	2 3 2  1  1  3 1 13	3 6 2 1  1 2   5 1 8	8 2 2 1 3 2 4 2 10	1 4 2  1  1  4 1 9	3 6 3 2  3  1 1  1 8	4 3 2 1  3 1 1  1  2 2 5	4 2 1 2 2 1 1 3	2 1   3  1		87 151 43 7 5 11 21 1 18 32 21 71 2
	130	30	9	9	3	12	9	19	20	16	18	10	26	29	34	23	28	26	14	7	3	475
ORDER 5.  1. Nephritis 2. Ischuria 3. Nephria 4. Diabetes 5. Stone 6. Cystitis 7. Kidney Disease, &c	.1					2  1  	1  1 	 1  	2  1 1  1	 3 1  1	2 1 2   1	 10   1	1 3 1 1 2	1  2  1 2	1 1 5 2 2 1 1	2  3 2 1 2 2	2  2 1 1  4	7 2 3 3	4 1 3 1 1 3	3  2   2 1		22 3 45 14 6 13 20
ORDER 6.						3	3	1	5	<u>5</u>	6	11	8		13 ——	12	10	15	16	8		123
<ol> <li>Ovarian Dropsy</li> <li>Uterus Disease, &amp;c</li> </ol>					 	·:::			1 2		 2	1	 2			1		·			 1	3 7
ORDER 7.	····							 	3		2	1   	2			1					1	10
1a. Ostitis, Periostitis, &c. 2. Joint Disease, &c	·	•••		1			1		2						1					 1		5.  3
ORDER 8.				1			1	2	2						1					1		8
1. Phlegmon	 6				1						 1					1 1	1	 1				1 3 8
	6				1				1		1					1	1	1			···	12
Total, Class III	770	223	63	39	32	90	44	65	.05	91	92	129	142	148	152	135	166	169	<b>13</b> 0	105	26	2,916

#### G 3—continued.

CAUSES OF DEATH.	Under 1 year.	1 to 2 years.	2 to 3 years.	3 to 4 years.	4 to 5 years.	5 to 10 years.	10 to 15 years.	15 to 20 years.	20 to 25 years.	25 to 30 years.	30 to 35 years.	35 to 40 years.	40 to 45 years.	45 to 50 years.	50 to 55 years.	55 to 60 years.	60 to 65 years.	65 to 70 years.	70 to 75 years.	75 years and upwards.	Ages not specified.	Total:
CLASS IV.—ORDER 1. 1. Premature Birth 2. Cyanosis	2	  78												,								182 2 1 17 174 2376
ORDER 2. 1. Paramenia								1	1 14	20				 2								1 84
ORDER 3.								1	15				13			,	82	60	152	393-	10	697
ORDER 4.  1. Atrophy and Debility.  Total, Class IV		35 113	2					1	15	20	12	17	13	2		,	82	60	152	 393	15	359
CLASS V.—ORDER 1. ACCIDENT ON NEGLIGENCE. 1. Fracture & Contusions 2. Wounds { a. Gunshot b. Cuts 3. Burns and Scalds 3a. Sunstroke 4. Poison 4a. Bite of Snake or Insect 5. Drowning 6. Suffocation 7. Otherwise	` 1 8  1	3  13 1 3  9 3	 7 1 2 1 8 1	2  10  4  6 	2  2  	10 1  6 4 2  22 	8 7 3 1 16	14 2  5 2 2  7	29 1 1 4 2 3  13 1 2	26 3 1 3  3 1 15 	16 2  1 2  12  2	21  1 2  1  9	14  3  2  9	25 1  1 2 4  8 1	14 1 1 2 1 13 	8 1  1  5 1	7 1 2  3  2 2	5  2 2  3 	2 1 1  1  2	5  2  2 1 3	7 1  2  5 2	224 22 10 74 18 36 4 169 21 8
ORDER 2.— VIOLENT DEATHS IN BATTLE. 1. Gunshot Wounds 2. Sword and Bayonet Wounds 3. Otherwise		32						32		52	35								9			586
OEDER 3.—HOMICIDE. 1. Murder 2. Manslaughter												1		 1			•••		***			2
ORDER 4.—SUICIDE. (Gunshot 1. Wounds { Cut, Stab,			:::::::::::::::::::::::::::::::::::::::							2		1		1		1						3
2. Poison 3. Drowning 4. Hanging 5. Otherwise		•••	:						  2 1	1	  1	3 1  1 1	  2	1  	1  1 1	 2		1	•••	2  1	1  	7 4  9 6
ORDER 5.—EXECUTION. 1. Hanging									3	3 T.	1	6		1	3	3	2			3	1	29
Violent Deaths, not classed (Open Verdicts—Found Drowned, &c.)	 28	32	20	22		45	35	32	59	56	36	42	30	44	36	19	20.					618
Sudden Deaths (cause un- ascertained)  Causes not specified or ill-		vi												•••							•••	
defined	 1,910	 572	 194	 132	 101	$\frac{1}{268}$	148	177	1 282	$\frac{1}{280}$		 288	$\frac{1}{279}$	$\frac{2}{287}$	1 276	237	1 346	303	 328	 556	93	7,301

;	SUMMARY of DEATHS of BOTH SEXES, registered in the Col	lon <b>y</b> (	of N	ew So	uth	Wales	s, dur	ing o	each	mon	th of	the	e yea	r 18	83, cl	lassi	ied un	ler t	he he	eads	of th	e se	veral	cause	s of D	eath.
•		Jan	uary.	Februa	ry.	March.	A	pril.	Ma	ay.	Jui	ie.	Jul	ly.	Augu	st. S	eptember	. Oct	ber.	Nove	nber.	Decem	ber.	Total.	lig.	e of
	CAUSES OF DEATH.	Males.	Females.	Males.	Females.	Males. Females.	Males.	Females.	Males.	Females.	Males.	Females.	Males.	Females.	Males.	Females.	Males. Females.	Males.	Females.	Males.	Females.	Males.	Females.	Males. Females.	Grand Tot	Percentage total Deat the Year.
	I.—ZYMOTIC DISEASES.  1. Miasmatic Diseases—(Scarlatina, Diphtheria, Dysentery, Fevers, &c.	) 120	108	94	89	92 10	5 118	91	129	97	88	71	55	48	58	57	45 4	7 70	77	97	70	116	120 10	082 98	2,06	2 <b>16</b> ·83

H

	Jan	uary.	Febr	uary.	Ma	rch.	Ap	ril.	Ma	ıy.	Ju	ne.	Ju	ly.	Aug	ust.	Septe	mber.	Octo	ber.	Nove	mber.	Decen	nber.	Tot	tal.	_ ;	of hs of
CAUSES OF DEATH.	Males.	Females.      Females.	Males.	Females.	Males.	Females.	Males.	Females.	Males.	Females.	Males.	Females.	Males.	Females.	Males.	Females.	Grand Total	Percentage of total Deaths of the Year.										
I.—ZYMOTIC DISEASES.  1. Miasmatic Diseases—(Scarlatina, Diphtheria, Dysentery, Fevers, &c.)  2. Enthetic Diseases—(Syphilis, Gonorrhea, &c.)  3. Dietic Diseases—(Privation, Scurvy, Delirium Tremens, &c.)  4. Parasitic Diseases—(Thrush, Worms, &c.)	. 18	. 1	3	1	. 2		3	91 3 4 2	129 2 6 2		88  8 4	71  4	55 1 8 2	48  5 1	2	57  3 2	45 1 8 2	47 2 2	70 3 6 2	77 1 4 2	97 1 15 3	70  2 1	116 1 11 11	120 1 7 1	1082 20 123 31	56	2,062 31 179 51	.25
Total		119			ļ	115						ļ <del></del>				62	56	51	81	84	116	73	129	129	1256	1067		}
1. Diathetic Diseases—(Gout, Dropsy, Cancer, &c.)	40				53	41		13 44 ——				17 42			21 62	17 52		15 36			20 77	13 45	14 70		250 693		438 1,230	
Total		65	75	62	75	59	91	57	. <b>7</b> 5	57	83	_ <del>5</del> 9	73	60	83	69	77	51	65	58	97	. 58	84	70	943	725		.
Cephalitis)  2. Diseases of the Organs of Circulation—(Pericarditis, Aneurism, Heart	94	51	71	50	83	53	85	50	70	55	`77	51	76	58	77	72	65	44	- 69	51	74	59	88	71	929	665	1,594	13.01
Disease)	, ,									29	40			1	47	24		18	41	14	<b>3</b> 8		29	l	}		640	5:23
Pleurisy, &c.) 4. Diseases of the Digestive Organs—(Gastritis, Enteritis, Peritonitis, Hernia, &c.)	35						58 63	52 43		46 30	67 34	<b>4</b> 2 <b>2</b> 9		68 33	119 22	85 27	95 22	50 24	104 45	71	71 41	59 37	75 43	45 46	898 465	630 421	1,528 886	12·47 7·23
5. Diseases of the Urinary Organs—(Nephritis, Ischuria, Diabetes, &c.) 6. Diseases of the Organs of Generation—(Ovarian Dropsy, Uterus		48 6	10	7			12	6	8	4	15	10		8	13	9	15	6	11	8	10	5	7		142	73	215	1.75
Disease, &c.) 7. Diseases of the Joints—(Arthritis, Ostitis, Periostitis, &c.) 8. Diseases of Integumentary System—(Phlegmon, Ulcer, Skin Disease,	1			1	1					2			1	2			1		1		1		1	1		11 6	11 14	·09
&c.) Total		1 158		7.20	228		1	163	239	1			1		2	1			3	3	2	1		1	14		24	•19
IV.—Develormental Diseases.	36			24		]	250 	30	259	28	233			193	280	18	239	144	35	24	257	176 27	33		2887 336	2025	611	5.00
2. Diseases of Adults—(Paramenia, Childbirth, &c.) 3. Diseases of Old People—(Old Age, &c.) 4. Diseases of Nutrition—(Atrophy, Debility)	56	4 24 47	44	34 39		7 22 32	37 41	16 25 32	48 25	17 19 38	51 30	17 33 40	66 19	8 22 22	59 16	36 24	41 32	4 24 13	47 30	29 32	39 34	9 17 47	 33 72		566 416	$\frac{104}{302}$	104 8 <b>6</b> 8 8 <b>3</b> 2	·85 7·09 6·79
Total		99	. 98	104	115	83	118	103	98	102	99	107	108	70	99	83	94	53	112	89	98	100	138	104	1318	1097		
1. Accident or Negligence—(Fractures, Contusions, Burns, Drowning, Suffocation, Wounds, &c.) 2. Violent Deaths not classed 3. Homicide—(Murder and Manslaughter) 4. Suicide—(Poison, Drowning, Hanging, &c.) 5. Execution—(Hanging)	72 3 1 3		 3	 1	2		39 2 2 1	10 	40 1  3	16  1	3	1	7		7	16 	28  5	14	44 1 11	,	56  1	23   1	65	15 1 1 1	594 13 10 51	169 2 7 3	763 15 17 54	6·24 ·12 ·14 ·44
Total		17	 80		53	14	44	10		18	35	12	 57	13	57	17	33	14	56	12	62	24	68	18	669	181	1	•01
Unspecified	· 2		1	3	9	5	3	3	3	2	4	5	3		4	5	\ 3	3	4	4	2	2	5		43	38	81	•66
Totals from all causes	687	459	540	417	595	427	639	436	599	452	554	400	538	390	591	454	502	316	592	427	612	433	667	522	7116	5133	12,249	100.00

Table showing the Deaths which have occurred from the causes stated, in each of the several Wards of the City of Sydner, from 1st January to 31st December, 1883, distinguishing those under Five years of age.

Sydner, from	1 75	30 0	anu.	ary		913	3 U J.	Jece	• ш	er,	188		aist	ing	uisi	1111g	tno	se u	naer	T 1V	e ye	ars c	ı ag	e. ——		
a	Gip	pps.	Bou	rke.	Bris	bane	Maç	quarie	Co	ok.	Fit	zroy.	Phi	llip.	Den:	ison.		To	tal De	aths f	rom e	ach ca	use in	Sydn	эу.	
CAUSES OF DEATH.	Under.	Over.	Under.	Over.	Under.	Over.	Under.	Over.	Under.	Over.	Under.	Over.	Under.	Over.	Under.	Over.	1883.	1882.	1881.	1880.	1879.	1878.	1877.	1876.	1875.	1874.
_																										
CLASS I.—ORDER 1.									•									ļ					ł			•
1. Small-pox	·				٠									•••				15	3				4	·		
1a. Chicken-pox	 1	•••	 1	•••			 2			•••		 1	 1		 3	,	1 10		6	144	1			1	162	62
3. Scarlatina	2		1	•••			ï	 1	 3	1	1	•••	1	•••	1 2	1	2 13	3 8	8 9	16 8	13 12	3 17	4 20	206 17		
4. Quinsy 5. Croup	 3			 3	1		 2			1			 5	1	1 6	1 1	3 34	20 20	3 16		 40		3 17	3 34	- 4 - 27	16
<ul><li>6. Whooping-cough</li><li>7. Typhoid (and Infantile</li></ul>	•••			•••			1		•••		1	•••	•••	•••		• • • • • • • • • • • • • • • • • • • •	3	13	16	. 48	3	92	15	1		21
Fever)	2	1		24 1		3		5		13		5 1			3 2	9 1	77 5	96 7	58 5	54 7	77 6	103 4	61 11	77 19		39 18
9. Metria (see Childbirth) 10. Carbuncle			•1•				, ·		•••												3 2	2 1	2	11 	18 	28 
11. Influenza		• • • •				•••				1	•••							1 14	 11	$\frac{2}{23}$	1 29	 <b>3</b> 5	12	· 14		15
13. Diarrhœa	10			13			2 1	1	30 4	1 1	9	2	13 4	1	26 6	5	117 19	184 16		173 19				133 18	208	
15. Ague 16. Remittent Fever						•••			•••									2	1 2	1	1 6	2	1	2 4	6	
17. Rheumatism	• • •			 1				 		4 2		1		. 1		2	8	5	10 3	10 5	16 2	13 2	12 2	11 5	14	9
19. Parotitis						•••									•••			"		ĭ		1		ĭ		
•	18	5	7	46	6	4	9	10	47	24	11	11	24	12	51	20	305	392	312	<b>53</b> 9	394	475	337	572	748	440
Order 2. 1. Syphilis	1			2	1				3		1		4				13	17	5	10	8	9	9	11	9	6
2. Stricture of the Urethra												٠			•••			1		10	5	1	3	6	3	3
	1			2	1				3	•••	1		4.	1			13	.18	5	20	13	10	12	17	12	9
ORDER 3. 1. Privation				1		7	:			1		`					20		1				ļ	17		1
2. Want of Breast Milk 3. Purpura and Scurvy	1				1		2		7		4		1		2		20 2	25 2	18 2	6	 13 2	24	31 4	38 2		22 4
4. Alcoholism—  a. Del. Tremens	_	•••		3	••••	•••			•••		•••	• • • •		***	•••	2	. 5	21	14	14	16		2	7	17	
b. Intemperance 5. Rickets	•••			6		3		4	•••	6		6				4	30	39 1	46	23	23	31 1	37 	35		8
O. THOUSENS	1		4		1	3	 2	4	7		 4	6	1		 2	6	 59	88	81	43	 54	64	i	83	 68	42
Order 4.	_				_	_												-						<del></del>		
1. Thrush	1				·	• • •			2		1		 2		4		8 2	$\frac{6}{2}$	1.	6 <b>5</b>	4	6	3 1		7 2	4
2a. Hydatid					<u> </u>			•••								•••			2		3		4	3		
	1	<u></u>	<u></u>	`	<u></u>		,		2		1	•••	_2		4		10	8	3	11	7	12	8	4	9	7
Total, Class I	21	6	11	58	8	7	11	14	59	31	17	17	31	13	57	26	387	506 ——	401	613	468	561	431	676	837	498
			·								'															
CLASS II.—ORDER 1.																			,							•
1. Gout 2. Dropsy		1		2				 1		   8			: :	 3					1 29	2 38	7 29		4 47	. 3 50	15	1
3. Cancer		4		10 1				2	1 	12	t I	$\frac{12}{2}$		1		7	49 5	55 11	44 10		47	41 11	<b>33</b> 9	48 4	44	49 1
3b. Polypus		<b></b>			l						·							1		1 1		<sub>2</sub>		<sub>2</sub>		
5. Mortification				1	<u> </u>				1			1	<u></u>				3	3	2	2		4	3	3 		4
	3	6	<u></u>	15	<u> </u>	2	<u></u>	3	2	20	·	17		_4	3	10	85 	103	86 	104		90	96	110	71 —	65
Order 2. 1. Scrofula				2				1				·		1	2		6	4	2	3	4	8	10	7	8	12
2. Tabes Mesenterica 3. Phthisis	3		3		3	 11		 11	14 2	43	7	 35	2 1	 13	15 1	 26	49 227			212			41 166	60 202		48 165
3a. Hæmoptysis 4. Hydrocephalus	.,.	٠		1			···			٠	 5		 2	1			2 14	7	<b>4</b> 9	10	5 9	3	6 7	3 19		17
5. Abscess				_2		• • • •	<u> </u>	<u> </u>		2	 	1		]			5	10	3	6	7	4	2	1		
	` 5	17	4	69	3	11		<u> </u> -		1	12		<u> </u>			!	303				321	263	232	292	285	242
Total, Class II	8	23	4	84	3	13	2	15	22	65	1.2	53	.5	19	24	36 	388	452	379	401	409	353	328	402	356	307
1052	l	1	<u> </u>	l ———	1		<u> </u>	l	<u> </u>	<u>t</u>	l	<u> </u>	<u> </u>							l .	<u> </u>		!	l		<del>.,</del>

### ${\bf I--} continued.$

,				•	* —							cont	·inu	·cu·										· ——–			
	ATTORIO OR DELET	Gip	ps.	Bour	ke.	Brist	oane	Маса	uarie	Cod	ok.	Fitz	roy.	Phi	lip.	Den:	ison.		To	tal De	aths i	rom e	ach ca	use in	Sydu	ey.	Ì
CA	AUSES OF DEATH.	Under.	Over.	Under.	Over.	Under.	Over.	Under.	Over.	Under.	Over.	Under.	Over.	Under.	Over.	Under.	Over.	1883.	1882.	1881.	1880.	1879.	1878.	1877.	1876.	1875.	1874.
1. ( 2. 2 3. 1 4. 1 5. ( 6. 1 7. (	ASS III.—ORDER I. Cephalitis Apoplexy Paralysis Insanity Chorea Epilepsy Convulsions Brain Disease, &c	 7	2 1  1	  4	14. 8  2  9	1   8	6 2  1  2	  12 1	1 2   1	  39 1	2 13 5  1  9	 ' 2 12	2 6 3  3 1	  26	1 5  2  4	8   24 2	 4 3  1 1 2	38	31	48 74 30  1 27 114 37	53 47 35 2 1 17 157 45	53 54 34  13 118 46	116 46	50 61 40 2  12 79 34	36	41	2  15 116 51
2.	Order 2. Pericarditis		3  11 14		 8 42				$ \begin{array}{c} 4 \\ -1 \\ 1 \\ \\ 6 \\ 7 \end{array} $		$\neg$	 	19  1 24 	•••	12			302  5 9 130  144	5 9 129	6 9 89	4 8 128	6 8 121	5 10 102 117	 5 10	4 7 115	4 9 107	6 7 91
2. 3. 4. 4a I	ORDER 3.  Laryngitis	1	 3  1		1 5 1 26 1 1 3	3 	  	1 	 3  1	10 7	2  2	5 2 1	 8 1 	3 1 	 8 1 1		1 3 1 	112 2 86 24 4 7	14 115 32 8 10	28 7 3	11 110 81 10 10	7 93 8 64 25 4 11 212	71 31 5 4	6 85 8 74 22 1 10	6 103 14 82 19 3 11 	15 106 13 11 11	$\begin{cases} 9 \\ 94 \\ 11 \\ 8 \\ - \end{cases}$
2. 3. 4. 5. 1 6. 7. 8. 10. 11. 12.	ORDER 4. Gastritis Enteritis Peritonitis Ascites Ulceration of Intestines Hernia Ileus Intussusception Stricture of Intestines Fistula Stomach Disease, &c. Pancreas Disease, &c. Hepatitis	7 3	1 1 1 1	1 1 	1 4 7 1  1	2 2 1 		2	2 1  1	89	19 1 3 4 1 1  2	1 2 1 	— 1	5 9 1 	18 1 1 	4 7	15 4 1 1  1	239 34 55 20 5 2 3 2 1 1 4	49 30 16 5 1 9 4 3 	27 47 13 7 3 5 9 2 3  5	22 58 17 6  10 7 1 2	30 56 16 6 3 4 10 	22 59 7 8 1 5 5 1 3	206 22 16 3 4  6 3 2  5	243 22 29 13 4 2 3 1 2 1  15	35 38 20 4 3 3 8 3 2 7	14 36 13 4 2 3 2 2 2 2 
15.	Jaundice	10	3  9		23	6	1  4	2	1 1  6	19	 5  18		6  23	17		12	3  11			6 18  157	8 24  178	1		28  147	$\frac{7}{32}$ ${162}$		41 1
2. 3. 4. 5.	Nephritis Ischuria Nephria Nephria Diabetes Stone Cystitis Kidney Disease, &c	· <b>'·</b> ·	2		1 14 2 1 	: : : : : :			1		1  5  	:::::::::::::::::::::::::::::::::::::::	8	1	 1 	: : : : :	3 2	35 35 1 10	4 1 3	3 44 3 1 4 18	9 46 4 1 8 15	 40 3 2 6	1	3  5	12  44 1 1 3 11	10  32 4 3 8 12	2 2 3
1. 2.	Order 6. Ovarian Dropsy Uterus Disease, &c			::				::					8				5	53 	72	74  1	 3	1		 	72 1 6	  5	
1a.	ORDER 7. Arthritis Ostitis, Periostitis, &c. Joint Disease, &c		•••	::	1	:::					1			:::		•••	::-		9  3	1 1 1 2	2 2	1  3	1 1	2 2	3 <sub>2</sub>	2 1	
2.	ORDER 8. Phlegmon Ulcer Skin Disease (Eczema, Leprosy, &c.)					:::					1 							-4 2 4		4  2 1	1 2	3 7			1 3		2
	Total, Class III	26	}	9	1 171	 25	1 28	26	26	98	101	38	93	 63	49	73	49	921	9	930	3 1144	10 953	914	795	4	982	877

## I—continued.

,	Gip	ps.	Bou	rke.	Bris	bane	Mace	quarie	Co	ok.	Fit	zroy.	Phi	llip.	Den	ison.		T	otal De	eaths f			use in	. Sydn	ey.	
CAUSES OF DEATH.	er.	Γ	er.		er.	Ī.	F	1.	er.		3r.		).r.		H.	Γ										<u> </u>
	Under.	Over.	Under.	Over.	Under.	Over.	Under.	Over.	Under.	Over	Under.	Over.	Under.	Over.	Under.	Over.	1883.	1882.	1881	1880.	1879.	1878.	1877.	1876.	1875.	1874.
CLASS IV.—ORDER 1. 1. Premature Birth	5				1		6		13	,	6		11		13		 55	54	42	52	42	57	48	60	67	28
2. Cyanosis 3. Spina Bifida	3		1		٠			•••	2				2				8	11		10			6	5	4	
4. Other Malformations 5. Teething					 1				4 3		1 5				1 8		6 29	11	5		3	8	6	5	5	
	 12		 1		 2	 	9		22		12		19		22		99	108	74	110	71	107	113	108	117	87
Order 2.															_					ļ,	·					
1. Paramenia 2. Childbirth (seeMetria)		 1		1			l	 1		 1				 - 2				8		2 20	1 8			$\begin{vmatrix} 2\\17 \end{vmatrix}$	1 30	 4
				1		_:::   		1		1		3		2	!		9			<b> </b>		·				4
ORDER 3.												ļ				-			-			ļ <del>.         </del>				
1. Old Age		2		25		4	<u></u>	3		15		10		_ 7 	,	11	77	62	63	<b>68</b>	76	78	<b>5</b> 6	69	61	51
ORDER 4.  1. Atrophy and Debility	7		. 3		9		,		90		01		45		49		161	147	144	179	129	123	114	130	160	142
Total, Class IV							13	<u> </u>					45  64		64			326		173 373				i		[
							-																			
CLASS V.—ORDER 1.— ACCIDENT OR NEGLIGENCE.				0.4		•												-							40	
1. Fractures & Contusions 2. Wounds $\begin{cases} a \text{ Gunshot.} \\ b \text{ Cuts.} \end{cases}$		3		34		2			•••		٠,٠		2				57	68		66  7		51 2 6	40	35 	40	35 } 4
3. Burns and Scalds 3a. Sunstroke		•••		•••		•••			•••			1	1		1		1 3 1	11 3	9	8 2	3 11 2	16 3	1 6 4	22 1	6 10 1	9
4. Poison 4a. Bite of Snake or Insect	اا							1	•••	1	1 1		•••	•••			2	1	í	•••	2	3	1		4	1
5. Drowning	• • •		1	7		2			1			•••	 1		1 2	5	15 6	17 5	12 9	 8 10		 4 11	15 8	12 6	10 7	16 2
7. Otherwise (Blood- poisoning, Shock, &c.)			•••	•••	•••	••••	1			•••	•••		1	1		1	2	3	4	8	3	2	0	1		4
FB, 1		4				 4	2	 4	2	4		2	4	5	4		87				 84			 81	79	74
Ordre 2.—Violent														<del></del> -			_									
DEATHS IN BATTLE.  1. Gunshot Wounds			:										·				••••							•••.		
2. Sword and Bayonet Wounds	•••	•••		•••					•••				•••	•••	•••		•••				•••	- •••	]	•••	•••	•••
3. Otherwise							•••																			
ORDER 3.—HOMICIDE. 1. Murder			3												1		7	. 8	5	9	. 4	6	6	. 2	3	.8
2. Manslaughter				2	<u>::-</u>	_1		_1	1		1			1	1		8	4	4	3	5	4	I	2 8	3 2	4
			3	5		1			1		_1			1			15		9	12	9	10	7	10	5	12
ORDER 4.—SUICIDE.		-		إ			•									-		,								
1. Wounds {Gunshot Cut,Stab,&c	···			5 1 1		•••	   '''			 1	••••			1		···[	7 2 2 2	1 2 4 2	3  3	2 2 5	$egin{array}{c} 1 \ 4 \ 3 \end{array}$	4 2	4 1 3	5 4	1 5 4	4 2 1
3. Drowning		1		1	•••			 							•••		2 2	2	2 2					2	1	1
5. Otherwise (Falls from high places, &c.)				1					•••		•••	<u></u> מ'		•			1	2	3	2		- 1	4	1	. 1	
		2		10						1		1	7	1		1	16	11	13	11	9	7	10	14	15	10
ORDER 5.—EXECUTION.					`		,									_			1	2					1	
1. Hanging		-		_ <u> </u>	-					_	_		-	$\dashv$	-	1		_		-						-
Violent Deaths (not classed) Open Verdicts—Found	1					6	-								. }		10		,		90	امًا	ا ا		,	
Drowned, &c  Total, Class V		8		2 58		2 7	2	6	3	5	1	3 6	1 5	7	···	15	15 133	16 150	27 187	149	20 122	19 134	15 107	14 120		96
Causes not specified or ill-				╗			4	_			_	٥	9	$\neg$		1		<u>·</u>		}						
defined	74	2 88	33	$\frac{15}{412}$	41	63 63	54	2 67	241	8 226	101	7 189	 168 1	7	228 228	7 144	2233	49 2 <b>52</b> 5	51 2246	60 2740	29 2266	38 2321	2000	·	19 2673 2	15 2077
	- (	1				1		[					1							. [						

BIRTHS and DEATHS occurring at Sea, in the Colony of New South Wales, from 1st January to 31st December, 1883.

		Births.	•		Deaths.	
	Males.	Females.	Total.	Males.	Females.	Total.
Sydney	25	26	51	84	53	137

K.

Return of Registration Districts, with the Names of the Persons holding the office of District Registrat.

District.	Name of Registrar.	Date of Appointmen	t.	District.	Name of Registrar.	Date o	
Sydney Balmain	The Registrar-General William Parker	15 Dec., 18 1 April, 18		Eden	J. W. Lees, C.P.S., Assistant	1 July,	1883
Leichhardt	J. S. Hellier, Assistant D.R		882	Emmaville	W. E. Henry, C.P.S., Assistant	29 April,	1882
Canterbury Ashfield	M. B. Young	1 April, 1		Tanka	D.R.	18 T.1	;
Petersham	George Watson, Assistant D.R. Alfred Newman, Assistant D.R.	1 May, 1 1 June, 1	884 881	Forbes	D. E. Troughton, C.P.S P. Le Jeune, C.P.S	17 July, 1 Jan.,	$1883 \\ 1882$
Glebe	F. W. Artlett, Acting D.R		884	Grafton	Wm. Clarke, C.P.S	1 April.	
Newtown	Charles Alfred Newman	1 April, 1	881	Grenfell	Wm. H. Hazelton, C.L.A	1 Oct.,	1882
Paddington Randwick	Henry Gale	1	"	Greta	Thomas Jones	1 April,	
Waverley	R. T. Orr, do		,, 882	Gulgong	Assistant D.R.	23 May,	1884
Woollahra	H. A. Gelston, do		881	Gundagai	C. W. Weekes, C.P.S	1 Nov.,	1882
Redfern		1 April, 1		Gunnedah	W. C. Lawson	31 Dec.,	188
Waterloo St. Leonards		12 Mar., 1 1 April, 1	884 881	Gunning	J. F. Kenyon, C.P.S., Assistant D.R.	1 April,	"
Manly Adelong	Æ. M. Stephen, Assistant D.R.	1 ,,	"	Hay Hill End	G. F. Scott, C.P.S	21 July, 17 May,	188 188
Albury	Charles A. Conley, Acting D.R.	1 Feb., 1	.882	*****	D.R.		
f Argyle				Hillston Hunter	Michael Hogan, do G. H. Smithers, C.P.S	1 Aug., 5 Mar.,	1882
Goulburn		1 July, 1	883	Inverell	W. C. Cardew, C.P.S	1 April,	
Armidale	L. S. Gordon, C.L.A.	1 Oct., 1	.882	Jerilderie	A. D. Fowler, Assistant D.R	1 Dec.,	188
Balranald	N. Lockhart, C.L.A., Assistant D.R.	22 Feb., 1	.883	Kempsey	C. A. Grubb, C.L.A.	5 July,	188
Barmedman	1	1 Oct.,	,,	Kiama Lambton	Henry Connell, C.P.S		
Bathurst East Macquarie	)	1 April,	"	Lismore	C. Coghlan, C.P.S., Assistant D.R.		188
West Macquarie	) .			Lithgow	W. P. Macdermott	1 "	188
Bega		77 36	.882	Liverpool	William Long, Assistant D.R	1 ,,	,,,
Bellinger River	T. C. K. M'Kell, C.P.S., Assistant D.R.	11 Mar.,	,,,	Lord Howe Island Maclean	W. G. Stevens, Schoolmaster J. W. Madgwick	1 May, 1 Dec.,	188 188
Berrima		1/April, 1	881	Maitland East	G. H. Smithers, C.P.S.	5 Mar.,	188
Bingara	P. Brougham, C.P.S., Assistant			Maitland West	Thomas Hughes	1 Jan.,	188
Bombala	D.R. O. A. Willans, C.L.A., Assistant D.R.	1 May, 1	.884	Manilla	D. E. Veness, Assistant D.R T. J. Thompson, do J. W. Day, Acting D.R	1 July, 1 April, 28 June,	
Bourke		19 Mar., 1	.883	Merriwa	A. M'Rae, C.P.S., Assistant		188
Braidwood		25 July, 1	.883	35030 33	D.R.		
Brewarrina Brisbane Water	tant D.R.		.884	Millfield Milparinka		1 July, 1 April,	<b>1</b> 88
Dissource Tracer.	tant D.R.	1 April, 1	1001	Milton	John T. Hobbes, Assistant D.R.	11 Jan.,	188
Bundarra	Joseph Reynolds, Assist. D.R	1 Feb., 1	1883	Minmi	John E. Fenwick, Assist. D.R	1 May,	188
Burrowa		1 Sept.,	,,,	Moama	L. S. Donaldson, C.P.S., Assis-	1 April,	188
Camden Campbelltown		1 April, 1 13 Nov., 1		Molong	tant D.R. Henry J. Jeffreys, C.L.A	1 Oct.,	188
Carcoar	tant D.R.	1 April, 1		Moree		1 April,	188
Casino	M. M. Campbell, C.P.S	1 ,,	,,	Moruya			"
Cassilis		4 Mar.,	,,		D.R.		
Central Cumberland	Assistant D.R.			Moulamein Silverton	Thomas Linton, Assistant D.R. Wyman Brown, C.P.S., Assis-		190
Parramatta	George Wickham, C.P.S	-	. ,,	MAGEROII	tant D.R.	ZZ Aug.,	100
Clarence Town Cobar	1	1 June, 16 Aug., 1	1883	Mudgee Murrumburrah	F. S. Isaacs, C.P.S. C. Cutliffe, C.P.S., Assistant	1 April, 1 ,,	188
Condobolin		7 July,		Murrurundi	D.R. G. R. Evans, C.P.S	1 ,,	
Cooma	Alfred Salwey, C.L.A	29 Sept., 1	1882	Muswellbrook	T. Foley, C.P.S.	1 "	31
Coonabarabran		1 April, 1	1881	Nambucca River	Edward Leeson, Assistant D.R.	1 July,	188
Cootamundra	tant D.R.	1	"	Narrabri Narrandera	J. S. King, C.P.S., Assistant	1 April, 1 ,,	188
Copeland	1	1 ,, 2 Jan., 1	.,. L883	Newcastle	John Burrowes	1 "	
-	tant D.R.			Nundle	S. Kermode	1 ,,	): 9:
Cowra		1 April, 1	1881	Nymagee	Samuel H. Smith, Assist. D.R.	1 ,,	188
Crookwell	D.R. Walter S. Gunn, C.P.S., Assistant D.R.	1 "	"	Orange Parkes	W. T. Evans, C.P.S., W. C. Weston, C.P.S., Assistant	1 " 1 "	188
Deniliquin Denman	W. H. Hooper	1 ,, 1 Oct., 1	,, 1884	Paterson	W. C. Rodgerson, C.P.S., Assistant D.R.	1 "	188
		, . <b>-</b>		Patrick's Plains	F. J. Robinson	1	188
	D.R.						100
Dubbo	Luke M'Guinn, Assistant D.R.		1884 1881	Penrith	J. K. Cleeve, C.P.S. W. R. Antill, Assistant D.R		,

#### $\mathbf{K--} continued.$

District.	Name of Registrar.	Date of Appointment.	District.	Name of Registrar.	Date of Appointment.
Port Macquarie	R. Maunsell, P.M., Assistant D.R.		Ulmarra Uralla		
Queanbeyan Raymond Terrace	C. H. Emery	22 May, 1883 1 Jan., 1882	Urana Wagga Wagga		
Robertson	R. H. Ducker, Assistant D.R David Moffit, do	1 ,, ,,	Walcha	Edward Marriott, C.P.S., Assistant D.R.	1 , 1883
Ryde Rylstone	G. M. Pope, C.P.S., Assist. D.R. W. W. Armstrong, C.P.S., Assistant D.R.		Walgett Wallsend Warialda	Thomas Alnwick, do	1 ,, ,,
Scone	W. Lovegrove, C.P.S	1 April, 1881	Wellington Wentworth Wilcannia	W. Carson, C.P.S. A. Hibble, C.P.S	1 May, 1884 1 Mar., 1882
Stroud Tambaroora	T. Laman, Č.P.S	1 April, " 1 " "	Windsor Wollombi	W. H. H. Becke, C.P.S Henry Gordon, C.P.S., Assistant	1 April, 1881
Tamworth Taree Temora	J. M'Donald, C.P.S. J. A. Creagh, C.P.S. R. Zouch, C.P.S.	.1, "	Wollongong Woonona		1 April, 1881
Tenterfield	James H. Tompson, C.P.S A. B. Hilton, Assistant D.R	28 Aug., 1883 1 April, 1881	Yass Young	A. Money Fisher, C.P.S	22 Feb., 1882
Tweed River	Joshua Bray, C.P.S., Assistant D.R.	1 ,, ,,			

Sydney: Thomas Richards, Government Printer.—1884.

-1059 T