From: Concord High School P&C Association

**Sent:** Sunday, 5 June 2022 5:52 PM

**To:** Portfolio Committee 3

Subject: RE: Planning and delivery of school infrastructure in New South Wales - Post hearing responses -

25 May 2022

Attachments: TTFM Parent Survey trend report\_2022-04-26\_12-46.pdf; TTFM Student 2021 trend b.pdf

Dear Laura,

On behalf of the P&C at Concord High, I thank the committee for the opportunity to appear before Portfolio Committee No. 3 Education on the 25<sup>th</sup> May 2022.

I have read the transcript and confident that it reads exactly as I presented.

I reported in one of my answers to the Hon. Anthony D'Adam that the recent Tell Them From Me Survey indicates a sharp decrease in student optimism. I would like to table both the student and parent Tell Them From Me surveys to the committee for this enquiry.

I have attached both surveys to this email and would like to highlight specifically pages 6 on the student TTFM survey demonstrating the decrease in student optimism and page 2 of the parent survey which demonstrates a concerning view from parents with a drop in student safety and student inclusion at Concord High.

Regards Kathryn Zerk

Concord High School P&C pandcassociationconcordhigh@gmail.com

## Concord High School Trend Reports

#### Parent Survey

#### Parents feel welcome

# 0.4 7.0 6.0 6.0 6.4 6.2020 August 6.8 NSW Govt Norm 7.4

#### Parents are informed



#### Parents support learning at home



#### School supports learning



#### School supports positive behaviour



#### Safety at school

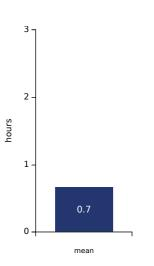


#### Inclusive school



#### Time on homework

#### Time children spend doing homework each day



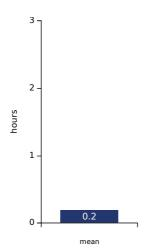
On average, how long does your child spend

each day after school hours and time on the

weekend)

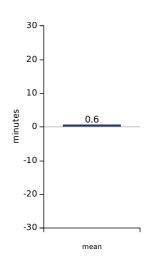
doing homework per week? (Please include time

#### Time parents spend helping their children do homework each day

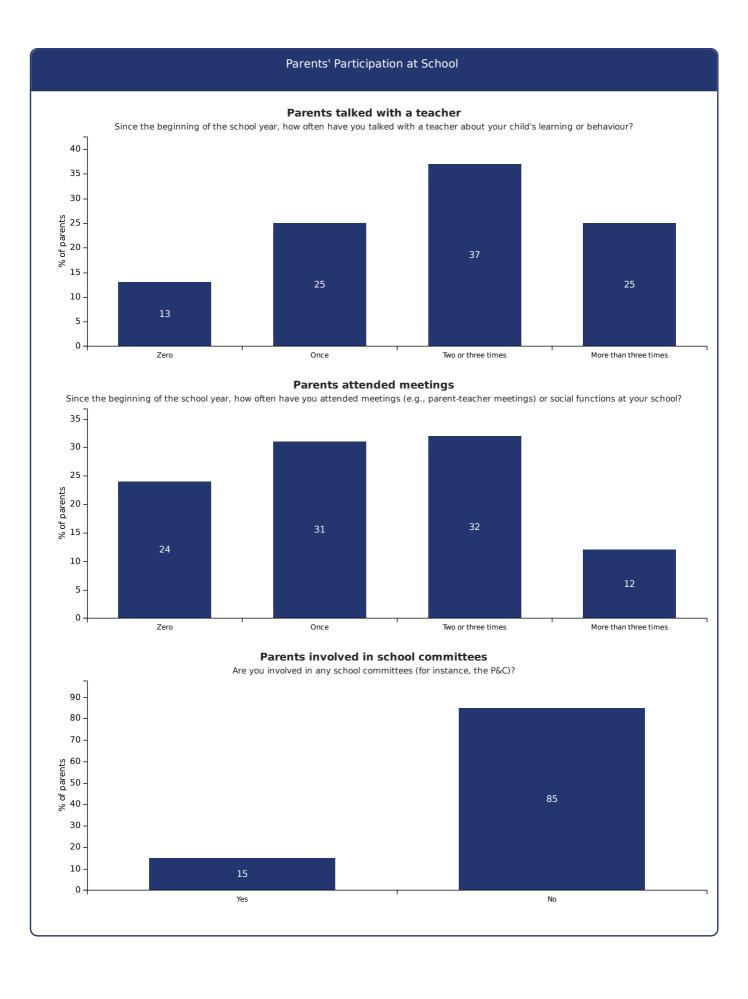


#### On average, how much time do you spend helping your child with homework per week? (Please include time each day after school hours and time on the weekend)

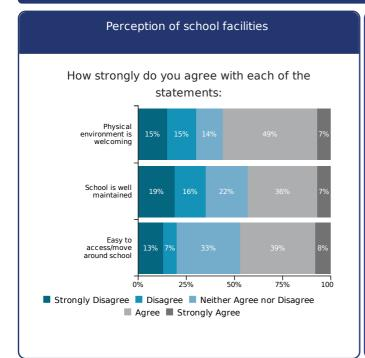
#### Expectation/actual homework time variance

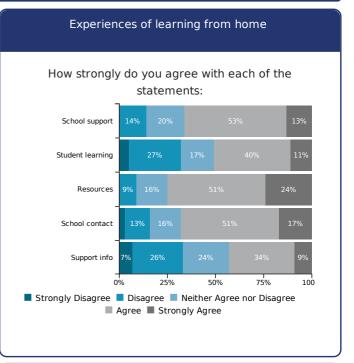


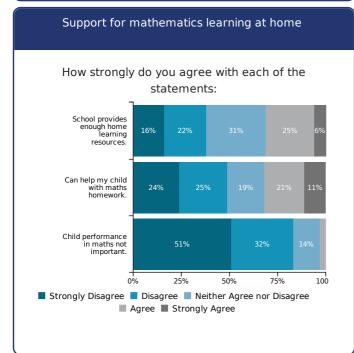
Differences between parents' expectations for homework time versus the actual amount of homework time

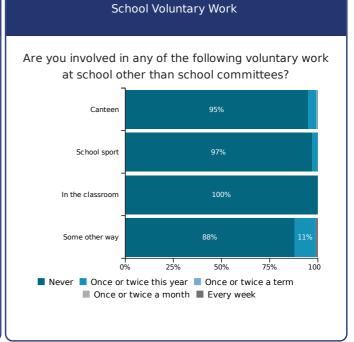


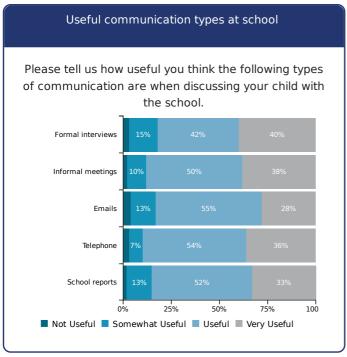
#### Other Measures

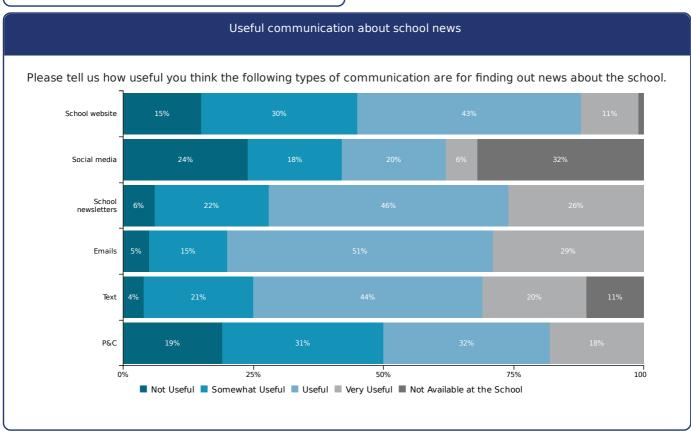


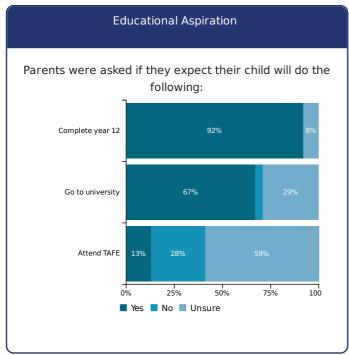


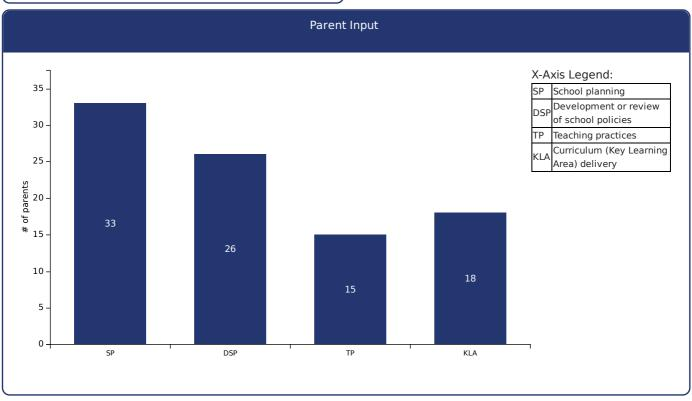


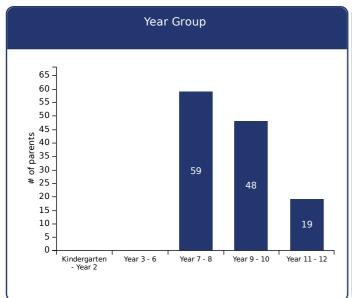


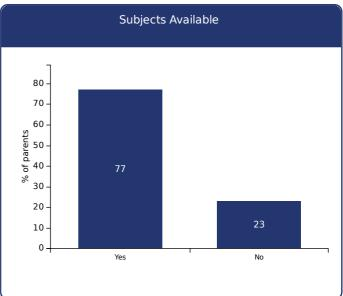


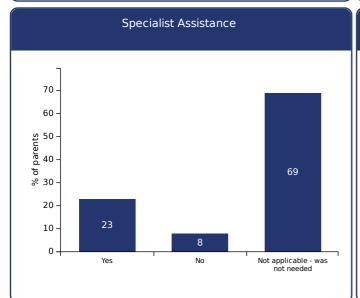


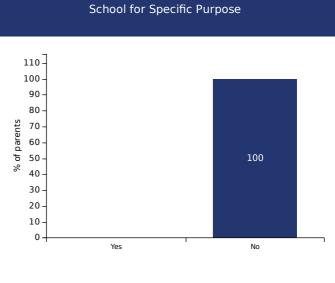


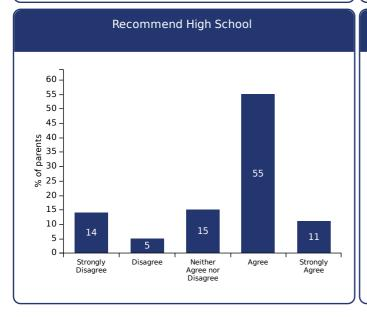


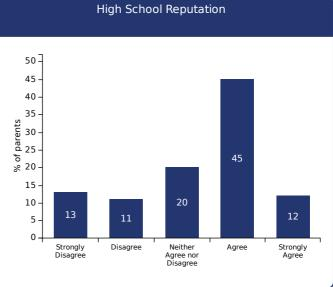


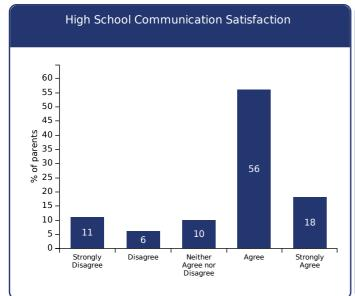


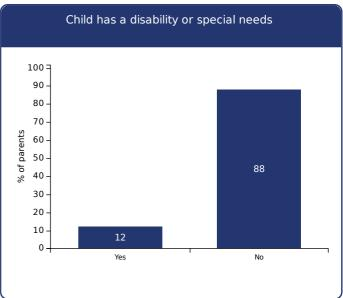















## Concord High School Trend Reports

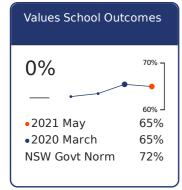
#### Social-Emotional Outcomes

#### 

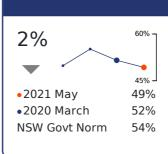






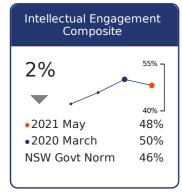






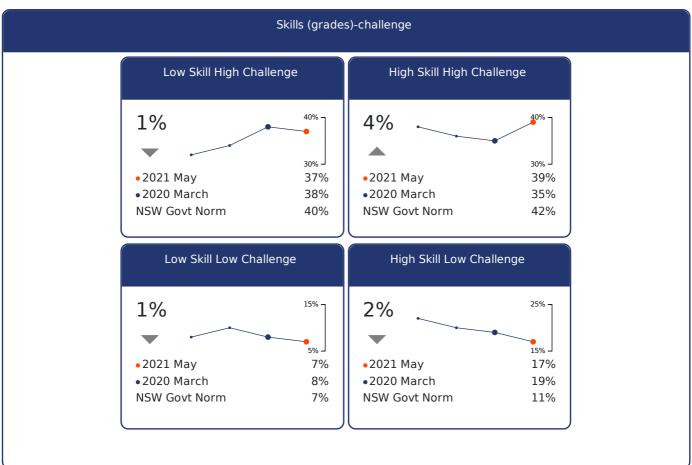
Homework Behaviour

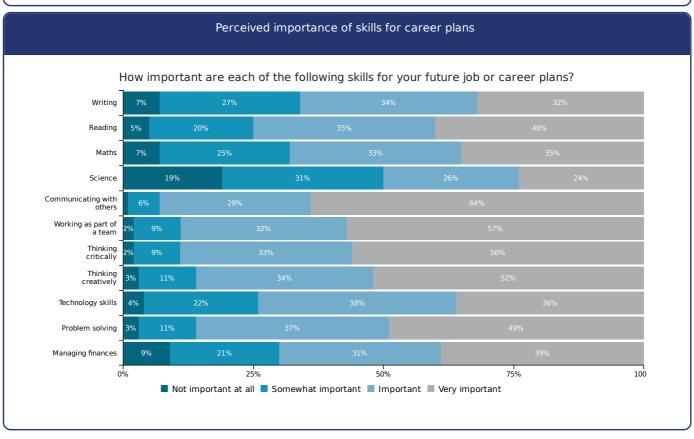




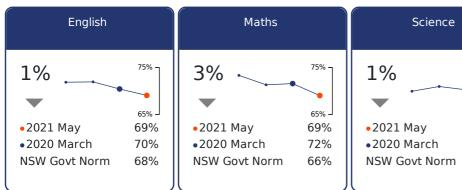









#### **Academic Outcomes**



#### **DRIVERS of Student Outcomes**







•2021 May

•2020 March

NSW Govt Norm

75% -

69%

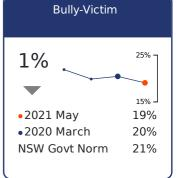
70%

64%

6.7

6.5

6.4



Advocacy at Scii	001
0.0	6.5
	6.0
•2021 May	6.4
•2020 March	6.4
NSW Govt Norm	6.0



Positive Teacher-Student



0.2	7.5
	6.5
•2021 May	7.4
•2020 March	7.2
NSW Govt Norm	7.0

**Expectations for Success** 

Advocacy Outside of School		
0.0	6.5	
•2021 May •2020 March	5.5 6.0 6.0	
NSW Govt Norm	4.5	



Aspirations - Finish Year

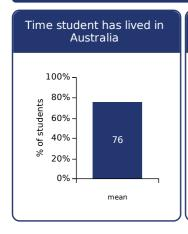


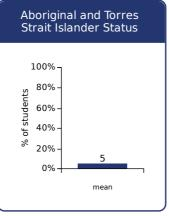
Aspirations - Pursue



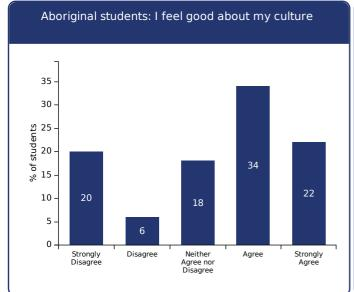
Aspirations - University

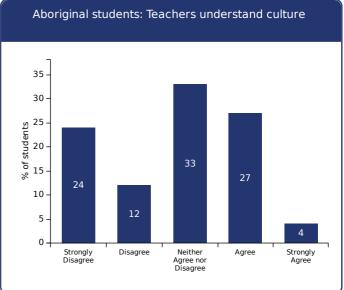
#### **Demographic Factors**

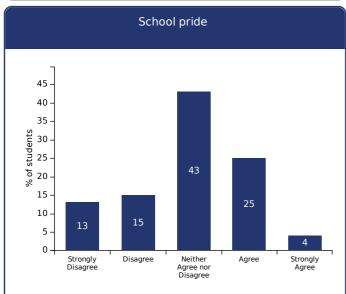


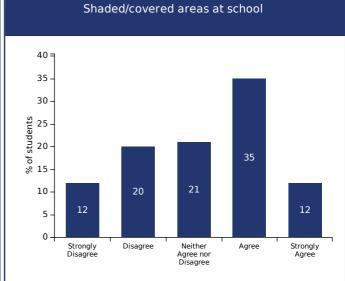


#### NSW DoE Custom Measure(s)





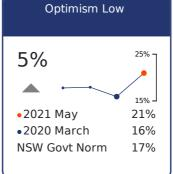


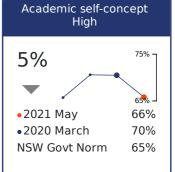


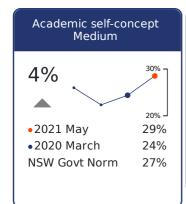




Optimism Medium

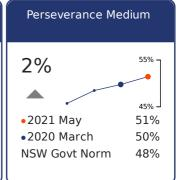






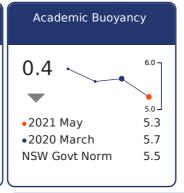


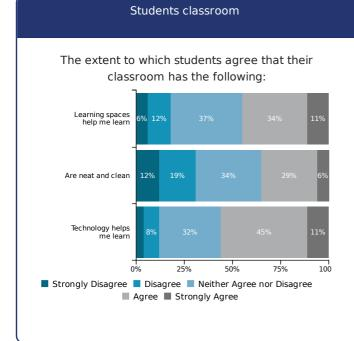


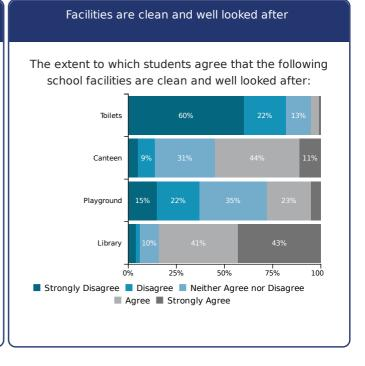












# If students are being bullied or see someone else being bullied, they know where they can go for help. Students know where to seek help if bullied Students know where to seek help if bullied 86% 14% Yes No